The second half belonged to Riley as the Irish center scored 18 of her gamehigh 24 points and grabbed nine of her game-high 14 rebounds after intermission. That included 12 of Notre Dame's first 13 points in the second half as the Irish held off an early Utah run before finishing with the 15-point margin of victory.

The Utes, who came into the game with the nation's top-ranked defense, held the Irish to eight points (seven by Riley) over the first eight minutes of the second half. When Gibbons knocked down a pair of free throws for Utah at the 12:04 mark, the Notre Dame lead was just two at 40-38.

From there, Riley scored Notre Dame's next five points to jump start a 27-10 Irish run to open a 19-point lead, 67-48, with 2:19 left in the game.

The firsh finished the game shooting 47.3 percent (26-55) and outrebounded Utah by a 41-28 margin in the game.

Notre Dame's 15-point margin of victory was its smallest of the NCAA Tournament as the Irish won their first three games by an average of 32.7 points per game.

		3-pt									
Utah	FG-A	FG-A	FT-A	REB	PF	TP	A	то	В	ST	MP
Kristina Anderseon	4-10	1-3	0-0	3-5-8	2	9	1	1	1	1	36
Amy Ewart	2-2	0-0	4-4	0-1-1	4	8	2	3	0	3	33
Lauren Beckman	2-9	0-0	0-0	2-2-4	3	4	0	1	1	0	28
Kelsy Stireman	1-2	0-1	0-0	0-1-1	0	2	3	0	0	0	15
Lindsay Herbert	2-9	0-5	0-0	0-4-4	4	4	0	1	0	1	28
Erin Gibbons	3-10	2-7	6-6	0-5-5	1	14	3	0	0	1	25
Katherine McColl	2-3	0-0	2-2	1-1-2	5	6	1	1	0	0	12
Whitney Sutak	0-1	0-1	0-0	0-0-0	0	0	1	0	0	0	2
Lori Red-Castagnetto	3-7	1-2	0-0	0-1-1	0	7	0	2	0	0	21
Team				1-1-2							
TOTALS	19-53	4-19	12-12	7-21-28	19	54	11	9	2	6	200
		3-pt									
Notre Dame	FG-A		FT-A	REB	PF	тр	Δ	то	R	ST	MP
Ericka Haney	5-7	0-0	0-2	5-3-8	3	10	0	3	1	0	29
Kelley Siemon	3-6	0-0	0-2	1-5-6	2	6	3	2	0	1	31
Ruth Riley	8-12	0-0	8-9	6-8-14	0	24	6	5	1	0	38
Alicia Ratay	4-9	3-6	0-0	1-8-9	1	11	2	ĩ	i	1	34
Niele Ivey	5-13	3-6	2-2	0-2-2	i	15	6	Ô	0	2	37
Le'Tania Severe	0-0	0-0	0-0	0-0-0	i	0	0	0	0	0	1
Jeneka Joyce	0-4	0-3	0-0	0-1-1	i	0	1	0	0	0	16
Karen Swanson	0-0	0-0	0-0	0-0-0	Ô	0	0	0	0	0	10
Monique Hernandez	1-2	0-0	1-4	1-0-1	3	3	0	ĩ	0	0	10
Amanda Barksdale	0-1	0-0	0-0	0-0-0	1	0	0	0	0	0	1
Imani Dunbar	0-1	0-0	0-0	0-0-0	0	0	0	Ő	0	0	1
Meaghan Leahy	0-0	0-0	0-0	0-0-0	0	0	0	0	0	0	1
Team		00	00	0-0-0	0	0	0	0	0	0	-
TOTALS	26-55	6-15	11-18	14-27-41	13	69	18	12	3	4	200
SCORE BY PERI	ODS		1 2	F							
Utah			25 29	-							
Notre Dame			32 37								
nono Damo			02 07								

Officials: Scott Yarbrough, Dennis DeMayo, Carla Fujimoto; Attendance: 8,936

Notre Dame 72 • Vanderbilt 64 (Regional Final)

March 26, 2001

Pepsi Center (Denver, Colo.)

Ruth Riley, Kelley Siemon and Alicia Ratay scored 65 of Notre Dame's 72 points to send the Fighting Irish to the NCAA Final Four for the second time in school history with a 72-64 win over Vanderbilt in the Midwest Regional championship game at Denver, Colo.

The win improved Notre Dame to 32-2, giving the Irish a school record for wins in a season. The loss dropped Vanderbilt to 24-10 on the season. Riley, named the Midwest Region's Most Outstanding Player, scored a season-high and personal NCAA Tournament best 32 points on the night. That gave her the edge in the battle between All-American centers, as she outscored Vandy's Chantelle Anderson who had just 14 points in 24 minutes before fouling out with 6:22 left in the game.

Note Dame and Vanderbilt battled to a 40-40 halftime tie with both teams sizzling from the floor. The Irish shot 63.0%, hitting 17 of 27 from the floor including four of five three-pointers. The Commodores shot 55.2% making 16 of 29 shots.

Ratay, who scored 17 points on the night, led Notre Dame with 15 points in the first half. Vanderbilt's Zuzana Klimesova, who led the Commodores with 27 points, paced Vandy with 15 points of her own in the opening stanza.

In the second half, Riley took over the game scoring 22 points, including 11 in a row after Anderson fouled out to allow the Irish extend a 61-52 lead.

Siemon was eight-for-l1 from the floor to score 16 points while leading the Irish with seven rebounds in the game.

For the game, the Irish shot 55.⁶ percent (29-52) from the floor, while Vanderbilt was held to 41.7 percent (25-60) in the game. The Commodores were just five-for-19 (26.3 percent) from behind the three-point stripe while Notre Dame made fourof six in the game.

Riley was joined on the all-tournament team by teammates Siemon and Ratay while Anderson and Klimesova were selected from Vanderbilt.

Notre Dame's last trip to the Final Four came in 1997 where the Irish lost to Tennessee in the semifinals by an 80-66 score.

		3-pt									
Vanderbilt	FG-A	FG-A	FT-A	REB	PF	TP	A	то	В	ST	MP
Zuzana Klimesova	12-19	0-1	3-4	6-6-12	4	27	2	2	1	2	40
Jenni Benningfield	1-5	1-1	0-0	3-4-7	0	3	2	1	0	1	37
Chantelle Anderson	6-11	0-0	2-3	1-3-4	5	14	1	3	0	1	24
Ashley McElhiney	3-11	2-8	4-4	0-2-2	2	12	7	1	0	1	40
Jillian Danker	3-10	2-5	0-0	2-4-6	2	8	6	2	0	0	35
Juli Colli	0-0	0-0	0-0	0-0-0	0	0	2	1	0	0	10
Hillary Hager	0-4	0-4	0-0	1-0-1	0	0	0	1	0	0	14
Team				2-1-3				2			
TOTALS	25-60	5-19	9-11	15-20-35	13	64	20	13	1	5	200
		3-pt									
Notre Dame	FG-A	FG-A	FT-A	REB	PF	TP	A	то	В	ST	MP
Ericka Haney	2-4	0-0	0-0	3-3-6	3	4	0	0	0	0	34
Kelley Siemon	8-11	0-0	0-1	1-6-7	3	16	5	3	0	1	39
Ruth Riley	11-21	0-0	10-12	4-2-6	2	32	0	1	3	1	34
Alicia Ratay	7-11	3-4	0-0	0-5-5	0	17	1	1	0	1	38
Niele Ivey	1-3	1-1	0-3	0-2-2	2	3	9	4	0	2	38
Jeneka Joyce	0-1	0-1	0-0	0-0-0	0	0	0	1	0	0	8
Monique Hernandez	0-1	0-0	0-0	0-0-0	0	0	0	0	0	0	3
Amanda Barksdale	0-0	0-0	0-0	0-1-1	2	0	0	0	1	0	6
Team				0-2-2							
TOTALS	29-52	4-6	10-16	8-21-29	12	72	15	10	4	5	200
SCORE BY PER	IODS		1 2	F							
Vanderbilt			40 24	4 64							
Notre Dame			40 32	2 72							

Officials: Dennis DeMayo, Angie Lewis, Rick Morris; Attendance: 8,422

Niele Ivey played a critical role in Notre Dame's 2001 NCAA Tournament championship run. The St. Louis, Mo, product averaged nearly three assists for every one turnover during the six-game stretch, including nine assists in a 72-64 Irish victory over Vanderbilt in the Midwest Regional title game.



Notre Dame 90 • Connecticut 75 (National Semifinal) March 30, 2001 Savvis Center (St. Louis, Mo.)

The ultimate setting of the NCAA Final Four was the stage on which BIG EAST Conference rivals Notre Dame and Connecticut met for the third time in 2000-01. The matchup featuring the Irish and Huskies marked the first-ever showdown between the two league powerhouses in NCAA competition.

With the season series tied at 1-1, this game certainly proved to be the most significant in the 13-game series history. Notre Dame had earned its first-ever win over Connecticut on Jan. 15 when the Irish dethroned the top-ranked and defending national champions, 92-76 on the floor of the Joyce Center. The Huskies won the second meeting in the championship game of the BIG EAST tournament, 78-76 on a last-second buzzer-beater.

The third matchup was a tale of two halves as Connecticut led 49-37 at the intermission. The Irish, facing their largest halftime deficit of the season, exploded for 53 second-half points after trailing by as many as 16 points in the first half and prevailed with a convincing 90-75 victory to secure its first-ever appearance in the NCAA championship game. Notre Dame held Connecticut to just 26 second-half points and 23.7-percent shooting in the final 20 minutes while putting together the biggest comeback in NCAA Final Four history.

All five Irish starters scored in double figures with Niele Ivey and Alicia Ratay combining for 41 points. Ivey had a game-high 21 points, while Ratay scored 20 points, grabbed eight rebounds and dished off 5 assists. Ruth Riley chipped in 18 points with Ericka Hamey notching a double-double as she scored 15 ponts and grabbed 10 rebonds. Kelley Siemon was the final Irish starter in double figures as she tossed in 11 points and dished off six assists.

Notre Dame shot 57.1 percent in the second half using a 24-7 run to start the second half. The Irish grabbed its first lead of the game with 12:40 remaining on Ratay's three-pointer. After a couple of lead changes, Ivey's two free throws at the 9:47 mark gave the Irish a lead they would never relinquish as they outscored Connecticut 25-10 in the final nine minutes of the game.

3......

		3-pt									
Connecticut	FG-A	FG-A	FT-A	REB	PF	TP	A	то	В	ST	MP
Diana Taurasi	1-15	0-11	2-3	0-3-3	5	4	5	1	0	2	31
Swin Cash	2-4	0-0	4-8	8-2-10	2	8	2	4	1	1	25
Kelly Schumacher	5-13	0-1	2-3	8-9-17	3	12	4	3	1	0	31
Sue Bird	7-21	4-11	0-0	2-2-4	4	18	4	3	0	1	38
Āsjhα Jones	1-2	0-0	5-8	3-2-5	5	7	2	0	0	0	18
Maria Conlon	3-6	1-3	1-1	1-1-2	3	8	0	1	1	0	9
Morgan Valley	0-0	0-0	0-0	0-0-0	0	0	0	0	0	0	1
Kennitra Johnson	2-9	1-4	3-3	1-1-2	4	8	1	4	0	2	21
Tamika Williams	5-7	0-0	0-0	4-2-6	2	10	0	0	0	2	26
Team				2-0-2							
TOTALS	26-77	6-20	17-26	29-22-51	28	75	18	16	3	8	200
		3-pt									
Notre Dame	FG-A	FG-A	FT-A	REB	PF	TP	A	то	В	ST	MP
Ericka Haney	4-12	0-0	7-9	4-6-10	3	15	1	3	0	0	36
Kelley Siemon	5-12	0-0	1-2	0-4-4	4	11	6	1	0	3	35
Ruth Riley	6-13	0-0	6-10	2-5-7	4	18	0	2	5	0	32
Alicia Ratay	6-10	4-5	4-4	0-8-8	1	20	5	3	0	1	38
Niele Ivey	5-9	3-5	8-8	2-2-4	3	21	3	2	0	5	33
Jeneka Joyce	1-1	1-1	2-3	0-1-1	1	5	1	1	0	1	17
Monique Hernandez	0-0	0-0	0-0	0-0-0	0	0	0	0	0	0	1
Amanda Barksdale	0-1	0-0	0-0	1-0-1	1	0	0	1	0	0	8
Team				5-3-8							
TOTALS	27-58	8-11	28-36	14-29-43	17	90	16	13	5	10	200
SCORE BY PER	IODS		1 2	F							
Connnecticut			49 26	75							
Notre Dame			37 53	90							
Officials: June Courted	nı Meliss	a Barlov	v Grea Sm	all· Attenda	mce.	20.55	1				

Officials: June Courteau, Melissa Barlow, Greg Small; Attendance: 20,551



Ruth Riley cuts down the nets at the Savvis Center after Notre Dame claimed its first NCAA title with a 68-66 win over Purdue on April 1, 2001. Riley was named the Final Four's Most Outstanding Player after collecting 28 points, 13 rebounds and seven blocked shots in the championship game against the Boilermakers.

Notre Dame 68 • Purdue 66 (National Final)

April 1, 2001 Sαvvis Center (St. Louis, Mo.)

It was a storybook ending to a storybook career for center Ruth Riley and her senior teammates as Notre Dame claimed its first-ever basketball national championship with a 68-66 victory over in-state rival Purdue at the Savvis Center in St. Louis. With the score tied 66-66 and 5.8 seconds remaining on the clock, Riley sank two free throws as the Irish staged a second-half comeback and rallied for the win for the second time in three nights. She scored her team's final four points when her layup with 1:01 remaining tied the game for the eighth time.

Riley, who was named Most Outstanding Player of the NCAA Final Four, capped off her sensational career with a 28-point, 13-rebound performance in the championship game. In the process, she became the school's all-time leading rebounder and the first Notre Dame player to grab more than 1,000 rebounds in her career.

After shooting just 35.5 pecent in the first half (11-31), the Irish were nearly flawless in the final 20 minutes as they connected on 60.0 percent of their shots (15-25) from the floor.

St. Louis native Niele Ivey, playing in front of her family and friends, recorded 12 points and four assists and played the entire 40 minutes. Her status was in doubt as to how many minutes she would play after suffering a slight ankle sprain in Notre Dame's semifinal win over Connecticut. Junior Ericka Haney had another outstanding game as she finished with 13 points. Kelley Siemon also netted double figures in her final game in an Irish uniform as she finished with 10 points, nine rebounds and six assists as she also played the entire game.

Purdue was led by Katie Douglas' 18 points, while freshman Shalicia Hurns and Shereka Wright also added 17 points each.

Notre Dame trailed 19-7 with 11:26 remaining in the first half following Douglas' three-pointer, but rallied to close the gap to three points (25-22) with 6:16 left. The two teams traded baskets for the remainder of the first half with the Boilermakers holding a 32-26 halftime advantage.

The Irish started the second half with an 8-0 and grabbed their first lead of the game 34-32 at the 2:20 mark. The Boilermakers countered with a run of their own and led by as many as eight (49-41) with 12:33 remaining in the contest. Notre Dame its second comeback of the game and led 64-63 with 2:07 remaining on Ivey's layup, but Douglas' three-point play after being fouled by Siemon gave Purdue a 66-64 advantage with 1:22 left to play.

	3-pt									
FG-A	FG-A	FT-A	REB	PF	TP	A	то	в	ST	MP
7-13	0-0	3-5	4-3-7	0	17	0	2	1	1	39
6-15	2-4	3-5	2-2-4	2	17	0	2	1	1	34
3-9	0-0	0-0	1-5-6	6	6	2	2	2	1	23
3-9	2-5	0-0	0-2-2	1	8	2	1	0	1	37
6-15	3-6	3-3	1-6-7	2	18	5	6	0	5	40
0-0	0-0	0-0	0-0-0	0	0	0	0	0	0	0
0-3	0-2	0-0	1-1-2	1	0	1	1	0	0	12
0-2	0-0	0-2	3-1-4	4	0	2	1	0	1	11
0-1	0-0	0-0	0-0-0	2	0	0	0	0	0	3
			5-4-9				1			
25-67	7-17	9-15	17-24-41	16	66	12	16	4	10	200
	3-pt									
FG-A	FG-A	FT-A	REB	PF	TP	A	то	В	ST	MP
6-11	0-0	1-2	1-4-5	3	13	2	0	1	1	35
5-11	0-0	0-0	2-7-9	3	10	6	7	0	0	40
9-13	0-0	10-14	6-7-13	3	28	1	3	7	0	35
1-6	1-4	0-0	0-4-4	4	3	2	1	0	1	25
5-13	0-4	2-3	1-4-5	0	12	4	4	1	6	40
0-2	0-2	2-2	0-0-0	1	2	1	0	0	0	20
0-1	0-0	0-0	1-1-2	1	0	0	1	0	0	8
			0-0-0							
26-56	1-10	15-21	11-27-38	14	68	16	15	11	8	200
IODS		1 2	F							
		32 34	66							
		02 0-								
	7-13 6-15 3-9 3-9 6-15 0-0 0-3 0-2 0-1 25-67 FG-A 6-11 5-11 9-13 1-6 5-13 0-2 0-1 26-56	FG-A FG-A 7-13 0-0 6-15 2-4 3-9 0-0 3-9 2-5 6-15 3-6 0-0 0-3 0-2 0-0 0-3 0-2 0-1 0-0 25-67 7-17 FG-A FG-A 6-11 0-0 5-11 0-0 9-13 0-0 1-6 1-4 5-13 0-4 0-2 0-2 0-1 0-0	7-13 0-0 3-5 6-15 2-4 3-5 3-9 0-0 0-0 3-9 2-5 0-0 6-15 3-6 3-3 0-0 0-0 0-0 0-3 0-2 0-0 0-2 0-0 0-0 0-2 0-0 0-0 0-2 0-0 0-0 0-2 0-0 0-0 0-2 0-0 0-0 9 3- pt FT-A FG-A FG-A FT-A 6-11 0-0 0-0 9-13 0-0 10-14 1-6 1-4 0-0 5-13 0-4 2-3 0-2 0-2 2-2 0-1 0-0 0-0 5-13 0-4 2-3 0-2 0-2 2-2 0-1 0-0 0-0 26-56 1-10 15-21 IODS 1 2 1	FG-A FT-A REB 7-13 0-0 3-5 443-7 6-15 2-4 3-5 2-2-4 3-9 0-0 0-0 1.5-6 3-9 2-5 0-0 0-2-2 6-15 3-6 3-3 1-6-7 0-0 0-0 0-0 0-0 0-3 0-2 0-0 0-00 0-3 0-2 0-0 1-1-2 0-2 0-0 0-0 0-00 0-3 0-2 3-14 0-0 0-2 0-0 0-0 54-9 25-67 7-17 9-15 17-24-41 5-11 0-0 0-0 2-7-9 9-13 0-0 10-14 6-7-13 1-6 1-4 0-0 2-7-9 9-13 0-4 2-3 1-4-5 0-2 0-2 2-2 0-0-0 0-1 0-0 0-1-1-2 0-0 0-2 0-2	FG-A FT-A REB PF 7-13 0-0 3-5 4-3-7 0 6-15 2-4 3-5 2-2-4 2 3-9 0-0 0-0 1-5-6 6 3-9 2-5 0-0 0-2-2 1 6-15 3-6 3-3 1-6-7 2 0-0 0-0 0-0 0 0 0 3-9 2-2 0-0 0-2-2 1 4 0-1 0-0 0-0 0 0 0 0 0-3 0-2 0-0 0 1-1-2 1 4 0-1 0-0 0-2 3-14 4 4 0-1 0-0 0-2 3-14 4 0-1 0-0 0-0 2 3-14 4 0-1 0-0 1-2 1 4-5 3 3 3 3 3 3 3 3 3 3	FG-A FT-A REB PF FP 7-13 0.0 3-5 4-3-7 0 17 6-15 2.4 3-5 2-2.4 2 17 3.9 0.0 0.0 1.5.6 6 6 3.9 2.5 0.0 0.22 1 8 6-15 3.6 3.3 1.6-7 2 18 0.0 0.0 0.0 0.0 0 0 0.3 0.2 0.0 1.1-2 1 0 0.3 0.2 0.0 1.1-2 1 0 0.2 0.0 0.2 3.14 4 0 0.1 0.0 0.2 3.14 4 0 0.1 0.0 0.2 3.14 5 1 7 7.7 9.15 1.724.41 16 6 3 0.0 1.14 6 1 3 3 3 3 3 </td <td>FG-A FG-A FT-A REB PF TP A 7-13 0-0 3-5 4-3-7 0 17 0 6-15 2.4 3-5 2.2-4 2 17 0 3-9 0-0 0.00 1.5-6 6 6 2 3-9 2.5 0-0 0.2-2 1 8 2 6-15 3-6 3-3 1-6-7 2 18 5 0-0 0-0 0-0 0.01 10.1 0 1 0-2 0.00 0.22 3-14.4 4 0 2 0-1 0.00 0.2 3-14.4 4 0 2 0 0 0-1 0.00 0.2 3-14.4 4 0 2 0 0 25-67 7-17 9-15 17-24-41 16 1 2 1 6-11 0-0 1-2 1.4-5 3 3</td> <td>FG-A FT-A REB PF TP A TO 7-13 0.0 3-5 4-3-7 0 17 0 2 6-15 2-4 3-5 2-24 2 17 0 2 3-9 0.0 0.0 1-5-6 6 6 2 2 3-9 2-5 0.0 0-22 1 8 2 1 6-15 3-6 3-3 1-6-7 2 18 5 6 0-0 0-0 0.00 1-12 1 0 1 1 0-1 0-0 0.00 1-12 1 0 1 1 0-2 0.0 0.1-12 1 0 1 1 0-2 0.0 0.2 3-1.4 4 0 2 1 0-1 0.0 0.2 3-1.4 4 0 2 1 0-1 0.0 0.2 3-1.4 4 0 2 1 0-1 0.0 0.2 1.4 4 0 0 0 5-11 0.0 1.2 1.4 5 3 13 2 0 5-11</td> <td>FG-A FT-A RTB PF TP A TO B 7-13 0-0 3-5 4-3-7 0 17 0 2 1 6-15 2-4 3-5 2-2-4 2 17 0 2 1 3-9 0-0 0-0 1-5-6 6 6 2 2 2 3-9 2-5 0-0 0-2-2 1 8 2 1 0 6-15 3-6 3-3 1-6-7 2 18 5 6 0 0-0 0-0 0-0 0-0 0</td> <td>FG-A FT-A REB PF TP A TO B ST 7-13 0.0 3-5 4-3-7 0 17 0 2 1 1 6-15 2.4 3-5 2.2-4 2 17 0 2 1 1 3-9 0.0 0.00 1.5-6 6 6 2 2 1 1 3-9 2.5 0.00 0.2-2 1 8 2 1 0 1 6-15 3-6 3-3 1-6-7 2 18 5 6 0 5 0-0 0.00 0.00 0.01 0 10 <</td>	FG-A FG-A FT-A REB PF TP A 7-13 0-0 3-5 4-3-7 0 17 0 6-15 2.4 3-5 2.2-4 2 17 0 3-9 0-0 0.00 1.5-6 6 6 2 3-9 2.5 0-0 0.2-2 1 8 2 6-15 3-6 3-3 1-6-7 2 18 5 0-0 0-0 0-0 0.01 10.1 0 1 0-2 0.00 0.22 3-14.4 4 0 2 0-1 0.00 0.2 3-14.4 4 0 2 0 0 0-1 0.00 0.2 3-14.4 4 0 2 0 0 25-67 7-17 9-15 17-24-41 16 1 2 1 6-11 0-0 1-2 1.4-5 3 3	FG-A FT-A REB PF TP A TO 7-13 0.0 3-5 4-3-7 0 17 0 2 6-15 2-4 3-5 2-24 2 17 0 2 3-9 0.0 0.0 1-5-6 6 6 2 2 3-9 2-5 0.0 0-22 1 8 2 1 6-15 3-6 3-3 1-6-7 2 18 5 6 0-0 0-0 0.00 1-12 1 0 1 1 0-1 0-0 0.00 1-12 1 0 1 1 0-2 0.0 0.1-12 1 0 1 1 0-2 0.0 0.2 3-1.4 4 0 2 1 0-1 0.0 0.2 3-1.4 4 0 2 1 0-1 0.0 0.2 3-1.4 4 0 2 1 0-1 0.0 0.2 1.4 4 0 0 0 5-11 0.0 1.2 1.4 5 3 13 2 0 5-11	FG-A FT-A RTB PF TP A TO B 7-13 0-0 3-5 4-3-7 0 17 0 2 1 6-15 2-4 3-5 2-2-4 2 17 0 2 1 3-9 0-0 0-0 1-5-6 6 6 2 2 2 3-9 2-5 0-0 0-2-2 1 8 2 1 0 6-15 3-6 3-3 1-6-7 2 18 5 6 0 0-0 0-0 0-0 0-0 0	FG-A FT-A REB PF TP A TO B ST 7-13 0.0 3-5 4-3-7 0 17 0 2 1 1 6-15 2.4 3-5 2.2-4 2 17 0 2 1 1 3-9 0.0 0.00 1.5-6 6 6 2 2 1 1 3-9 2.5 0.00 0.2-2 1 8 2 1 0 1 6-15 3-6 3-3 1-6-7 2 18 5 6 0 5 0-0 0.00 0.00 0.01 0 10 <

Officials: Sally Bell, Scott Yarbrough, Lisa Mattingly; Attendance: 20,551



2002 NCAA Tournament

Notre Dame 58 • New Mexico 44 (First Round)

March 15, 2002 Thompson-Boling Arena (Knoxville, Tenn.)

On paper, Notre Dame was listed as the defending national champion, reaching the NCAA tournament for

the seventh consecutive season and ninth time in the 25-year history of the program. In reality, the Irish squad that took the floor against New Mexico in the first round of the 2002 NCAA tournament bore little resemblance to the team which had captivated the nation with its magical run to the title less than a year earlier. Six freshmen replaced a talented core of five seniors, led by 2001 consensus national player of the year Ruth Riley.

Despite having little meaningful postseason experience under its collective belts, seventh-seeded Notre Dame looked like a group of wily veterans, using a record-setting defensive performance to topple the Lobos, 58-44, and advance to the second round in the Midwest Region. With the victory, the Irish extended their school-record winning streak in the NCAA tournament to seven games and picked up at least one conquest in their seventh straight tournament.

The first half was a nail-biting affair with six lead changes and seven ties in the opening 20 minutes. Neither side led by more than five points in the half, but the Lobos shot 51.9 percent in the period to take a 33-30 lead at the intermission. It was an edge they would maintain through the first five minutes of the second stanza.

Trailing 39-36 at the 15:10 mark, Notre Dame put together one of the finest defensive displays in NCAA tournament history, holding New Mexico without a point for the next 12:13 and not allowing the Lobos to hit another field goal until only three seconds remained. The 11 second-half points scored by UNM tied the NCAA Midwest Region record for first and second round games, as the Irish limited their opponents to a woeful 16.7 percent (4-24) from the field in the period.

Junior guard Alicia Ratay led all scorers with 14 points, while freshman sensation Jacqueline Batteast, still recovering from a late-season knee injury, came off the bench to score 13 points and pluck five rebounds. Melissa Forest tallied 12 points in a reserve role to lead New Mexico, which was making just its second NCAA tournament appearance.

The victory was the 20th of the season for Notre Dame, marking the ninth consecutive year in which the Irish had reached the 20-win plateau.

		3-pt									
New Mexico	FG-A	FG-A	FT-A	REB	PF	TP	A	TO	В	ST	MP
Chelsea Grear	1-2	0-0	2-6	0-6-6	3	4	0	5	0	2	34
Lindsey Arndt	2-7	0-0	2-2	1-3-4	1	6	0	3	0	0	27
Jordan Adams	3-8	1-1	0-0	0-1-1	1	7	1	3	1	0	13
Molly McKinnon	2-4	1-1	0-0	1-4-5	3	5	1	0	0	2	17
Mandi Moore	5-11	0-2	0-0	1-3-4	3	10	4	4	0	3	37
Stephanie Shaw	0-6	0-1	0-1	1-0-1	2	0	1	0	0	0	25
Melissa Forest	5-10	2-3	0-0	3-2-5	2	12	0	2	0	1	20
Daja Adams	0-3	0-1	0-0	1-3-4	3	0	0	1	2	0	21
Lauren McLeod	0-0	0-0	0-0	0-0-0	0	0	0	0	0	0	6
Team				2-3-5							
TOTALS	18-51	4-9	4-9	10-25-35	18	44	7	18	3	8	200
		3-pt									
Notre Dame	FG-A	FG-A	FT-A	REB	PF	TP	A	то	В	ST	MP
Ericka Haney	0-3	0-0	0-3	2-4-6	3	0	0	2	1	0	23
Katy Flecky	2-4	0-0	1-2	2-3-5	0	5	2	0	1	2	19
Amanda Barksdale	1-3	0-0	2-2	1-4-5	2	4	0	0	2	0	16
Le'Tania Severe	1-4	0-0	7-8	1-3-4	1	9	3	2	0	3	31
Alicia Ratay	6-16	2-6	0-0	2-3-5	0	14	1	2	0	0	38
Jeneka Joyce	1-3	1-2	0-0	0-1-1	0	3	0	0	0	1	12
Jill Krause	0-0	0-0	0-0	0-0-0	0	0	0	0	0	0	1
Karen Swanson	0-0	0-0	0-0	0-0-0	0	0	0	0	0	0	1
Teresa Borton	4-5	0-0	0-0	1-1-2	3	8	2	2	1	1	19
Jacqueline Batteast	6-12	1-4	0-4	1-4-5	3	13	1	4	1	2	27
Kelsey Wicks	0-0	0-0	0-0	0-0-0	1	0	1	1	0	0	10
Allison Bustamante	1-1	0-0	0-0	0-0-0	0	2	0	0	0	0	3
Team				0-1-1							
TOTALS	22-51	4-12	10-19	10-24-34	13	58	10	13	6	9	200
SCORE BY PER	IODS		1 2	? F							
New Mexico			33 1	44							

Notre Dame 30 28 58

Officials: Yvette McKinney, Mary Watford, Jack Riordan; Attendance: 6,191



Tennessee 89 • Notre Dame 50 (Second Round)

March 17, 2002 Thompson-Boling Arena (Knoxville, Tenn.)

Notre Dame appeared to have many things in its favor heading into a secondround NCAA tournament matchup at sixth-ranked Tennessee. The Irish were playing on St. Patrick's Day, a date on which they held a 3-1 all-time mark. They were coming in as the seventh seed in the Midwest Region, where they had won seven of their previous eight NCAA tournament games. And, they were sporting green jerseys for the sixth time in the history of the program, having won the previous five times they had worn the lucky color.

However, green also described the Irish roster, half of which were freshmen and whom were playing in only their second NCAA tournament game. That inexperience would play a major role against the Lady Vols, as the hosts raced out to a 19-8 lead and never looked back, ending Notre Dame's reign as NCAA champion with an 89-50 victory at Thompson-Boling Arena.

The postseason nerves appeared to catch up with the Irish, as they shot a season-low 28.8 percent (17-59) from the floor and committed a season-high 26 fouls. Tennessee took advantage of Notre Dame's troubles, converting on 27 of 35 free throws (77.1 percent) and owning a 51-37 edge in the rebounding column.

Freshman guard Kelsey Wicks was the only Irish player to score in double figures, finishing with 10 points. Freshman center Teresa Borton was the high rebounder for Notre Dame, collecting six boards in a reserve effort. Three Lady Vols scored in double figures, paced by Kara Lawson's 16 points, and Courtney McDaniel led all players with nine rebounds.

		3-pt									
Notre Dame	FG-A	FG-A	FT-A	REB	PF	TP	A	то	В	ST	MP
Ericka Haney	2-10	0-1	0-0	3-1-4	1	4	0	2	2	1	27
Katy Flecky	0-1	0-0	0-0	0-0-0	4	0	1	0	1	1	6
Amanda Barksdale	1-1	0-0	0-0	0-4-4	4	2	2	3	2	0	16
Le'Tania Severe	3-10	0-0	2-4	3-1-4	4	8	0	7	0	2	29
Alicia Ratay	3-10	0-4	3-4	3-2-5	1	9	0	0	0	1	28
Jeneka Joyce	0-2	0-1	0-0	0-0-0	0	0	0	2	0	0	9
Jill Krause	0-1	0-0	1-2	0-1-1	0	1	0	0	0	0	2
Karen Swanson	1-2	1-2	0-0	0-1-1	0	3	1	2	0	0	4
Teresa Borton	1-4	0-0	1-5	4-2-6	5	3	1	1	1	1	24
Jacqueline Batteast	2-9	0-2	1-3	2-0-2	3	5	0	6	0	2	20
Kelsey Wicks	2-5	2-5	4-4	0-1-1	3	10	0	1	1	0	19
Allison Bustamante	2-4	1-2	0-0	0-1-1	1	5	1	1	0	0	16
Team				1-7-8							
TOTALS	17-59	4-17	12-22	16-21-37	26	50	6	25	7	8	200
		3-pt									
Tennessee	FC A	FG-A	FT-A	REB	РГ	тъ	π	то	D	ST	MP
Gwen lackson	3-5	0-0	2-2	1-5-6	2	8	1	1	1	1	21
Brittany Jackson	3-3	2-3	2-2	3-2-5	1	10	4	1	0	1	18
Shyra Ely	1-2	2-3 0-0	2-4 4-4	2-2-4	1	6	2	1	0	1	10
April McDivitt	2-3	1-2	2-2	0-2-2	3	7	2	0	0	2	14
Kara Lawson	7-18	1-2	1-1	2-2-4	2	16	3	0	1	1	27
Michelle Snow	2-3	0-0	7-8	0-2-2	4	10	1	1	1	1	16
Tasha Butts	2-3 1-3	0-0	7-0 2-2	1-2-3	4	4	2	5	0	2	10
LaToya Davis	0-1	0-0	2-2 0-0	0-0-0	0	4	2	0	0	1	6
Amanda Canon	0-1	0-0		0-0-0	0	0	0	0	0	1	3
Michelle Munoz	0-2 3-6	0-1	0-0 0-0	0-2-2 1-4-5	2	6	0	3	0	0	
				1-4-5 0-3-3	-	-	2	-	Ŭ	-	19
Loree Moore	3-4	0-0	2-2		1	8	-	2	0	2	15
Ashley Robinson	3-6	0-0	2-5	1-0-1	2	8	0	0	0	1	13
Courtney McDaniel	1-2	0-0	3-5	4-5-9	2	5	1	2	0	2	11
Shalon Pillow	0-1	0-0	0-0	0-0-0	2	0	0	1	0	0	5
Team				3-2-5							
TOTALS	29-64	4-13	27-35	18-33-51	23	89	18	17	3	16	200
TOTALS SCORE BY PER		4-13	27-35 1 2		23	89	18	17	3	16	200
		4-13		F	23	89	18	17	3	16	200
SCORE BY PER		4-13	1 2	F 3 50	23	89	18	17	3	16	200

Officials: Yvette McKinney, Tina Napier, Tim Gebhardt; Attendance: 5,799

2003 NCAA Tournament

ACAA WOHEN'S

Notre Dame 59 • Arizona 47 (First Round)

March 23, 2003 Bramlage Coliseum (Manhattan, Kan.)

Respect is a quality that must be earned, rather than simply expected. Notre Dame came into the 2003 NCAA Tournament in search of respect after an up-and-down season that had seen the Irish ranked as high as eighth in the nation at one time. However, a rocky start in BIG EAST

Conference play left Notre Dame scrambling to make up ground late in the year and resulted in many observers tabbing the Irish as a "bubble team" that was fortunate just to be tasting the rarified air of postseason play.

As a No. 11 seed in the East Region, Notre Dame was sent up against Pac-10 Conference runner-up Arizona, the same Wildcat squad that had ousted the Irish on a buzzer-beating shot in Tucson a year earlier. However, Notre Dame had one key factor in its favor — NCAA Tournament experience. Of the 10 players on the Irish roster, seven had already played in the postseason, while much of UA's youthful lineup had never been to the "Big Dance." That turned out to be a critical point as the Irish claimed their eighth consecutive NCAA first-round win, 59-47 over the Wildcats.

Coming into the game, Notre Dame and Arizona had not played in more than a week and the long layoff showed in the first half. The teams combined for 23 turnovers and both posted miserable shooting percentages (UA - .226, ND - .194), resulting in a tight, low-scoring contest. A late 5-0 run by the Wildcats was offset by six consecutive Irish points, giving Notre Dame a 23-21 lead at the break.

The two sides stayed virtually on even terms through the first seven minutes of the second half. Arizona wiped out an early four-point deficit and opened up a 37-34 lead at the 13-minute mark when Krista Warren knocked down a pair of free throws. However, in much the same manner as they won their 2002 NCAA opening round game vs. New Mexico, the Irish relied on their defense to carry the day. Over the next 9:38, Notre Dame held Arizona to a single point, going on a 15-1 run that rocked the Wildcats, who would get no closer than nine points the rest of the way.

Senior guard Alicia Ratay had the most NCAA Tournament experience of any Irish player and it showed, as she lit up Arizona for a game-high 20 points, including a trio of three-point field goals, and added a team-high nine rebounds. Freshman forward Courtney LaVere pitched in with 15 points and seven rebounds in her postseason debut. As a team, the Irish chalked up 16 steals, matching the second-highest NCAA Tournament total in school history.

		3-pt									
Notre Dame	FG-A	FG-A	FT-A	REB	PF	TP	A	то	В	ST	MP
Jacqueline Batteast	1-16	0-0	1-2	4-5-9	2	3	3	6	2	1	33
Courtney LaVere	4-13	0-0	7-9	4-3-7	2	15	1	2	0	3	35
Teresa Borton	4-10	0-0	0-0	3-5-8	2	8	1	0	0	1	28
Le'Tania Severe	1-3	0-0	5-6	1-6-7	2	7	3	4	0	3	33
Alicia Ratay	5-10	3-4	7-8	1-8-9	0	20	1	1	0	4	39
Jill Krause	0-0	0-0	0-0	0-0-0	0	0	0	0	0	0	0+
Karen Swanson	0-0	0-0	0-0	0-0-0	0	0	0	1	0	0	0+
Megan Duffy	1-2	0-0	4-4	0-0-0	2	6	3	3	0	3	25
Katy Flecky	0-1	0-0	0-0	1-0-1	2	0	0	2	1	1	7
Anne Weese	0-0	0-0	0-0	0-0-0	0	0	0	0	0	0	0+
Team				1-1-2							
TOTALS	16-55	3-4	24-29	15-28-43	12	59	12	19	3	16	200
		3-pt									
Arizona	FG-A	FG-A	FT-A	REB	PF	TP	A	то	В	ST	MP
Krista Warren	7-13	0-0	3-3	7-6-13	3	17	0	6	0	2	37
Shawntinice Polk	4-14	0-0	6-8	8-8-16	4	14	2	4	3	6	30
Dee-Dee Wheeler	3-20	1-10	0-0	3-0-3	3	7	1	2	0	2	34
Aimee Grzyb	2-15	0-8	0-0	3-1-4	3	4	4	4	0	1	35
Julie Brase	1-7	1-5	0-0	3-4-7	4	3	3	2	0	3	36
CoCoa Sanford	0-0	0-0	0-0	0-0-0	0	0	0	0	0	0	0+
Natalie Jones	0-3	0-2	0-0	0-0-0	3	0	0	4	0	0	13
Phakisha Peterson	0-0	0-0	0-0	0-1-1	0	0	0	0	0	0	3
Danielle Adefeso	0-1	0-0	2-2	1-1-2	1	2	0	0	1	0	12
Team				3-3-6				1			
TOTALS	17-73	2-25	11-13	28-24-52	21	47	10	23	4	14	200
SCORE BY PER	IODS		1 2	F							
Notre Dame			23 36	59							
Arizona			21 26	47							
Officials: Joe Cunning	nham. Kim	Watt, De	arrell John	son: Attende	ance:	10.73	32				

Officials: Joe Cunningham, Kim Watt, Darrell Johnson; Attendance: 10,732

Notre Dame 59 • Kansas State 53 (Second Round)

March 25, 2003 Bramlage Coliseum (Manhattan, Kan.)

In college athletics, history can be an excellent teacher and sometimes, it can even be a precursor of things to come. The folks in Manhattan, Kan., will now attest to that.

Twice in its previous nine NCAA Tournament appearances, Notre Dame had faced a top-three seed on its home floor in the second round and had come away victorious, turning the trick at Texas in 1997 and Texas Tech in 1998. Ironically, both of those schools are Big XII Conference members, as is Kansas State, which provided the opposition for the Irish in the second round of the 2003 tourney. The eighth-ranked (and No. 3 seeded) Wildcats were considered by many to be a darkhorse contender to reach the Final Four, but by the time night fell on Manhattan, it was Notre Dame's postseason dreams that remained in sharp focus.

Junior guard Le"Tania Severe rang up a team-high 17 points, pacing four Irish players in double figures as Notre Dame shocked a partisan Bramlage Coliseum crowd of more than 11,000 fans with a 59-53 victory over Kansas State, snapping the nation's second-longest home winning streak at 22 games. With the win, the Irish punched their ticket to the NCAA Sweet Sixteen for the fifth time in seven seasons, a feat only seven other schools in the country can match.

Much of the pre-game talk centered around the Wildcats' explosive offense which had averaged more than 75 points per game during the regular season. Meanwhile, Notre Dame had built its fortunes around a sturdy defense that was yielding less than 62 points per contest. Early on, the Irish were getting the better of this matchup, jumping out to a 14-4 lead behind seven early points by Severe. K-State battled back and used a 14-3 run late in the first half to take a 31-28 lead to the locker room. Little did the Wildcat faithful know that their team would never hold such a edge for the rest of the night.

Calling upon its history of strong second-half defensive performances in the NCAA Tournament, Notre Dame spun another masterpiece against Kansas State. The Irish threw a blanket over the Wildcats and held the hosts without a field goal for the first 11:03 of the season half. Actually, the drought stretched a total of 12 minutes and 43 seconds, dating back to the closing moments of the first half. In that time, K-State missed 12 consecutive shots from the floor, had seven turnovers and did not even manage an offensive rebound until the final seven seconds of the run.

However, for all the defensive success the Irish had, they could not put the Wildcats away, opening up just a 40-32 lead midway through the period. Laurie Koehn finally broke the seal for K-State with a three-pointer at the 8:57 mark, but Notre Dame continued to cling to its lead, building the margin up to nine points (48-39) on a free throw by senior guard Alicia Ratay with six minutes to go.

Koehn slowly helped bring the Wildcats back one final time, hitting another three-pointer (her seventh of the game) and two free throws for a 51-49 Irish lead with 1:13 left. K-State then began fouling Notre Dame and forcing the visitors to win the game at the free throw line. The Irish were up to the challenge, hitting all eight of their charities in the final 61 seconds, including six by freshmen (four by guard Megan Duffy) to preserve one of the signature wins of the 2003 NCAA Tournament.



Megan Duffy scored 10 points and canned all four of her free throw attempts in the final 61 seconds to help Notre Dame knock off Kansas State, 59-53 in the second round of the 2003 NCAA Tournament.

NCAA N



		3-pt									
Notre Dame	FG-A	FG-A	FT-A	REB	PF	TP	A	то	в	ST	MP
Jacqueline Batteast	1-10	0-1	0-0	1-4-5	4	2	3	0	2	1	30
Courtney LaVere	5-16	0-1	4-5	6-2-8	3	14	0	4	1	0	32
Teresa Borton	2-3	0-0	0-0	2-4-6	0	4	0	0	1	2	32
Le'Tania Severe	6-11	0-0	5-6	1-7-8	3	17	4	6	0	2	40
Alicia Ratay	3-13	3-6	3-4	0-7-7	0	12	2	2	0	2	39
Megan Duffy	2-3	2-3	4-4	0-5-5	1	10	1	0	0	0	25
Katy Flecky	0-0	0-0	0-0	0-0-0	2	0	0	1	0	1	2
Team				3-0-3							
TOTALS	19-56	5-11	16-19	13-29-42	13	59	10	13	4	8	200
		3-pt									
Kansas State	FG-A	FG-A	FT-A	REB	PF	TP	A	то	В	ST	MP
Megan Mahoney	2-8	0-4	1-2	3-4-7	4	5	5	0	1	1	40
Kendra Wecker	4-15	2-6	0-0	0-7-7	4	10	4	5	0	3	38
Nicole Ohlde	6-10	0-0	3-4	3-8-11	3	15	3	4	2	1	40
Laurie Koehn	7-19	7-17	2-2	0-2-2	0	23	0	2	0	1	38
Chelsea Domenico	0-2	0-2	0-0	1-4-5	3	0	2	1	0	0	37
Brie Madden	0-1	0-0	0-1	1-0-1	2	0	1	0	0	0	4
Amy Dutmer	0-2	0-1	0-0	0-0-0	0	0	0	0	0	0	3
Team				3-0-3				2			
TOTALS	19-57	9-30	6-9	11-25-36	16	53	15	14	3	6	200
SCORE BY PER	IODS		1 2	F							
Notre Dame			28 31	59							
Kansas State			31 22	53							
Officials: Wesley Dear	n Ioe Cun	ninahan	Kim Wa	tt. Attendan	~e· 11	534					

Officials: Wesley Dean, Joe Cunningham, Kim Watt; Attendance: 11,534

Purdue 66 • Notre Dame 47 (Regional Semifinal)

March 30, 2003 University of Dayton Arena (Dayton, Ohio)

For the fourth time in eight seasons, Notre Dame and Purdue squared off in the NCAA Tournament when they met up in the 2003 East Regional semifinals. The Irish had taken two of the previous three encounters, including a memorable two-point win in the 2001 national championship game. The fourth matchup provided much of the same intensity that the first three games had featured, but in the end, Purdue found the winning combination, ending Notre Dame's season, 66-47 at the University of Dayton Arena in Dayton, Ohio.

Seeking to become the lowest seed ever to reach the Elite Eight, the Irish came out cold offensively, misfiring on five of their first six shots from the floor. An early 12-3 Purdue run gave the Boilermakers their largest lead of the first half just over seven minutes into the contest. Still, Notre Dame doggedly pursued their in-state rival throughout the opening period and eventually pulled even at 27-27 on a jumper by senior guard Alicia Ratay with a minute to go in the half. A pair of Boilermaker three-pointers, sandwiched around two Ratay free throws, took some steam out of the Irish comeback and gave Purdue a 33-29 edge at halftime.

Notre Dame had made its name in the 2003 NCAA Tournament on a strong defense, but it was the Boilers who came up with the timely stops early in the second half. Just as in the first half, the Irish struggled to find their shooting eye early in the second frame, going 2-for-10 from the field and turning the ball over four times in that stretch. When the smoke cleared, Purdue had a seemingly comfortable 55-33 lead with 12:36 remaining.

Boxed into a corner, the Irish came fighting back behind their trademark defense, which turned around and held the Boilermakers scoreless over the next 7:15. Meanwhile, the Notre Dame offense managed to slice the Purdue lead to 12 points twice, the second coming on a layup by sophomore forward Jacqueline Batteast at the 4:30 mark. It would be as close as the Irish would come, thanks to another Notre Dame dry spell that resulted in only two points the rest of the way.

Playing in her final game for the Irish, Ratay scored a team-high 16 points, while Batteast plucked a game-high 12 rebounds and blocked four shots. Sophomore center Teresa Borton added 10 rebounds and a career-high five blocks for Notre Dame. Four players scored in double figures for Purdue, led by Erika Valek who carded 19 points.

		3-pt									
Notre Dame	FG-A	FG-A	FT-A	REB	PF	TP	A	то	В	ST	MP
Jacqueline Batteast	4-17	0-0	0-0	7-5-12	2	8	2	3	4	0	37
Courtney LaVere	3-10	0-0	0-0	2-0-2	5	6	0	2	0	0	17
Teresa Borton	4-6	0-0	0-0	3-7-10	4	8	1	0	5	2	29
Le'Tania Severe	1-3	0-0	0-2	1-4-5	3	2	1	6	0	2	33
Alicia Ratay	7-15	0-2	2-2	1-3-4	1	16	1	1	0	1	35
Jill Krause	0-0	0-0	0-1	0-0-0	0	0	0	0	0	0	1
Karen Swanson	0-0	0-0	0-0	0-0-0	0	0	0	0	0	0	1
Megan Duffy	1-5	0-2	2-2	0-1-1	1	4	2	2	0	1	23
Katy Flecky	1-6	0-2	1-2	1-3-4	2	3	2	4	0	2	23
Anne Weese	0-0	0-0	0-0	0-1-1	0	0	0	0	0	0	1
Team				2-0-2							
TOTALS	21-62	0-6	5-9	17-24-41	18	47	9	18	9	8	200
		3-pt									
Purdue	FG-A	FG-A	FT-A	REB	PF	TP	A	то	В	ST	MP
Lindsey Hicks	3-5	0-2	0-0	1-4-5	1	6	0	1	0	2	28
Shereka Wright	5-16	0-0	2-5	5-5-10	1	12	4	4	2	3	35
Mary Jo Noon	4-9	0-0	4-4	1-6-7	1	12	0	3	0	0	29
Beth Jones	3-8	3-4	2-2	1-3-4	3	11	3	1	0	1	32
Erika Valek	7-13	2-3	3-4	0-2-2	2	19	3	2	0	1	38
Missy Taylor	0-0	0-0	0-0	0-1-1	0	0	0	0	1	0	3
Brianna Howard	0-0	0-0	0-0	0-0-0	0	0	0	0	0	0	1
Sabrina Keys	0-0	0-0	0-0	0-1-1	0	0	0	0	0	0	1
Carol Duncan	0-2	0-0	0-0	0-0-0	1	0	0	0	0	0	4
Sharika Webb	0-1	0-0	1-2	1-3-4	1	1	0	2	0	1	11
Emily Heikes	2-3	0-0	1-2	2-1-3	2	5	0	1	0	0	18
Team				2-0-2							
TOTALS	24-57	5-9	13-19	13-26-39	12	66	10	14	3	8	200
SCORE BY PER	IODS		1 2	F							
Notre Dame			29 18	47							
Purdue			33 33	66							
O((: : 1 D 1 T	11 77- 11	· ~	, n .	1 7 11 1							

Officials: Bob Trammell, Tina Napier, Gator Parrish; Attendance: 9,552



NCAA



2004 NCAA Tournament

Notre Dame 69 • SMS 65 (OT) (First Round)

March 21, 2004 Joyce Center (Notre Dame, Ind.)

According to the old saying, "it's not the size of the dog in the fight, but the size of the

fight in the dog." Notre Dame lost sight of that fact for a while in its 2004 NCAA Tournament opener against Southwest Missouri State and it nearly ended the season for the Irish.

Playing before an enthusiastic crowd on its own Joyce Center floor, fifthseeded Notre Dame raced out to an early double-digit lead in the East Region first-round game, only to see the No. 12 seed Lady Bears rally back and force overtime before the Irish prevailed in the extra session, 69-65. It was the first time the Irish had ever been pushed to overtime in NCAA Tournament play, but the end result was an eighth consecutive NCAA opening-round win for Notre Dame.

Junior forward Jacqueline Batteast showed no signs of repeating the misery she endured in the 2003 NCAA Tournament, rolling up a double-double with a game-high 17 points and 11 rebounds. Sophomore forward Courtney LaVere also picked an excellent time to notch her first double-double of the season, logging 11 points and a career-high 13 rebounds, including seven offensive boards. The Irish backcourt also was sharp, as sophomore guard Megan Duffy scored 16 points and senior captain Le"Tania Severe chipped in with 11 points, seven rebounds and five assists while playing a career-best 43 minutes.

Jenni Lingor and Kari Koch shared team-high scoring honors for SMS with 15 points, while lanky post Stephanie Busbey came off the bench to knock down five of six shots and score 10 points.

Notre Dame wasted little time in asserting itself offensively, bolting to an 18-6 lead less than seven minutes into the game. Showing veteran poise from the point guard spot, Duffy scored eight points in that early spurt, banging down a pair of three-pointers. Meanwhile, the Missouri Valley Conference champion Lady Bears appeared shell-shocked by their surroundings, misfiring on seven of their first nine shots. The Irish took advantage of the visitors' struggles and pumped their margin up to 29-13 at the 9:10 mark of the first half on a jumper in the lane by Batteast.

During the ensuing media timeout, SMS coach Katie Abrahamson-Henderson challenged her team to fight through their nerves and her charges responded. The Lady Bears went on a 14-4 run to close out the first half and cut their deficit to a more manageable 33-27 score. The combination of Lingor and Koch accounted for eight points in the rally. SMS stayed within striking distance early in the second half, keeping it at a one or two possession game for the first 10 minutes. The Lady Bears then erupted again, putting together an 11-4 charge that ended with the upstarts holding a 52-50 lead after K.C. Cowgill's layup with 6:36 to play.

After seeing its big lead evaporate completely, Notre Dame wasn't about to pack up and head for the hills. Severe took her captain's title to heart and ripped off five of the next seven Irish points, including two free throws after a controversial technical foul on Abrahamson-Henderson, and Notre Dame was back in front, 57-55 with 3:21 left. SMS guard Morgan Hohenberger, who had been fairly quiet to that point, answered with a pair of clutch baskets, the second coming with her team down by two and 26 seconds remaining. Both sides had a chance to win in the closing seconds, but could not convert.

The overtime period largely belonged to Notre Dame, as the Irish scored the first five points of the bonus stanza. Senior guard Monique Hernandez put Notre Dame ahead for good on a jumper with two minutes gone in the frame. Severe then followed with two crippling drives and assists to LaVere for easy baskets, putting the Irish on top 65-59 with 39 seconds to go. SMS finally got going as Lingor buried a three-pointer six seconds later, but Duffy and Severe each made two free throws in the waning moments as Notre Dame clinched its 11th consecutive 20-win season.

Courtney LaVere scored two crucial baskets in overtime to help Notre Dame edge past Southwest Missouri State in the first round of the 2004 NCAA Tournament.

		3-pt									
SMS	FG-A	FG-A	FT-A	REB	PF	TP	A	то	в	ST	MP
Nicole Lehman	1-1	1-1	0-0	0-3-3	4	3	0	1	0	0	13
Meg Tierney	3-7	0-0	0-0	2-4-6	1	6	1	1	0	0	33
Jenni Lingor	3-10	2-5	7-8	3-2-5	3	15	2	3	0	0	44
Kari Koch	5-18	3-8	2-2	0-5-5	3	15	4	6	0	3	42
Morgan Hohenberger	2-6	0-1	4-4	1-3-4	4	8	4	3	0	1	32
K.C. Cowgill	3-7	1-5	0-0	0-1-1	1	7	2	1	0	2	16
Stephanie Busbey	5-6	0-0	0-0	0-3-3	1	10	2	2	1	0	12
Rachel Martin	0-2	0-1	1-2	0-2-2	0	1	0	1	0	1	6
Sarah Klaassen	0-1	0-0	0-0	1-4-5	1	0	1	0	0	0	27
Team				2-4-6				1			
TOTALS	22-58	7-21	14-16	9-31-40	18	65	16	19	1	7	225
		3-pt									
Notre Dame	FG-A	FG-A	FT-A	REB	PF	TP	A	то	В	ST	MP
Jacqueline Batteast	7-19	0-2	3-5	5-6-11	3	17	2	7	0	3	43
Courtney LaVere	5-10	1-1	0-0	7-6-13	2	11	3	1	3	1	28
Le'Tania Severe	2-10	0-0	7-7	2-5-7	3	11	5	2	0	3	43
Megan Duffy	4-12	2-8	6-7	0-2-2	2	16	3	2	0	2	39
Monique Hernandez	3-6	0-2	0-0	1-2-3	3	6	3	2	0	2	27
Jeneka Joyce	2-12	1-10	1-1	0-1-1	0	6	2	0	0	0	25
Teresa Borton	0-1	0-0	2-2	1-3-4	0	2	0	0	0	0	13
Breona Gray	0-0	0-0	0-0	0-0-0	1	0	0	0	0	-	1
Katy Flecky	0-0	0-0	0-0	0-0-0	1	0	0	0	0	0	3
Crystal Erwin	0-0	0-0	0-0	0-1-1	2	0	0	2	0	0	3
Team				1-3-4				1		_	
TOTALS	23-70	4-23	19-22	17-29-46	17	69	18	17	3	11	225
SCORE BY PERI	ODS		1 2	2 от	1	F					
Southwest Missouri St	αte		27 3	26	6	65					
Notre Dame			33 20	6 10	6	69					

Technical Foul: SMS bench

Officials: Mary Day, Peter Contreras, Lorenzo Alvarez; Attendance: 6,225



urnamen

Hi

ທ

to

H

Notre Dame 59 • Middle Tennessee 46 (Second Round)

March 23, 2004 Joyce Center (Notre Dame, Ind.)

Coming into the 2003-04 season, junior forward Jacqueline Batteast talked about how the added strength she had gained in the offseason would pay dividends for herself and her teammates. Against Middle Tennessee, the South Bend native used that strength to put Notre Dame on her back and almost single-handedly carry the Irish into the Sweet Sixteen.

In one of the greatest individual NCAA Tournament performances ever by a Notre Dame player, Batteast made 13 of 17 shots from the field, scoring 27 points and grabbing 12 rebounds in only 28 minutes as the Irish pulled away for a 59-46 win over Middle Tennessee in an East Region second round game at the Joyce Center. With the victory, the Irish locked up their second consecutive trip to the Sweet Sixteen and their sixth regional semifinal berth in the past eight seasons.

Batteast was the catalyst for a Notre Dame squad that shot a blistering 55.3 percent from the floor, matching the fourth-best NCAA field goal percentage mark in school history. Senior guard Jeneka Joyce complemented Batteast's performance by canning three of four three-point attempts and scoring nine points in 17 minutes of court time. Freshman forward Crystal Erwin also turned in a strong outing — literally — by collecting seven points, five rebounds and four steals while waging a physical battle in the paint.

Unlike its opening-round win over Southwest Missouri State, Notre Dame trailed for much of the first half, falling behind by five points early and later enduring a quartet of four-point deficits. However, the Irish outscored Middle Tennessee, 12-5, in the final five minutes of the first half, grabbing a 29-26 lead at the intermission on a jumper by Batteast and a fastbreak layup by senior guard Monique Hernandez in the waning seconds of the period.

The final 20 minutes proved to be a perfect marriage of Notre Dame's offensive muscle and signature defensive pressure. The Irish went on an 18-1 run to begin the second half, with Batteast scoring 12 points (6-for-7 shooting) and Joyce burying a pair of three-pointers to give Notre Dame a 47-27 lead at the 11:43 mark. On the other end, the Irish held the Blue Raiders without a field goal during the first 9:16 of the stanza before Tia Stovall finally broke the ice with a jumper in the lane. By then, the die had been cast and the final score was the only question remaining. Batteast capped off her stellar night with a foul line jumper at the four-minute junction, allowing her to tie her career-high scoring total and also match the Irish record for most field goals in an NCAA Tournament game (13 by Beth Morgan vs. Alabama in 1997).

3-pt FG-A FG-A REB PF TP A TO B ST MP Middle Tennessee FT-A 0-0 2 18 0 0 2 Krystle Horton 7-14 4-7 3-1-4 1 36 2 Jennifer Justice 1-4 0-0 1-1-2 2 3 3 0 29 1-5 1 Tia Stovall 3-8 0-0 0-0 0-3-3 4 6 2 6 1 2 33 Keisha McClinic 1-10 0-5 0-0 4-3-7 0 2 2 3 0 6 35 Patrice Holmes 4-15 1-8 0-1 2 - 4 - 60 9 5 2 0 3 39 0-0 0-0 0-0 0-0-0 0 0 0 Ditte Jakobsen 0 0 0 5 2-3 0-0 1-3-4 0 Chrissy Givens 4-4 8 1 1 0 20 4 Cartia Bailey 0-0 0-0 0-0 0-0-0 1 0 0 1 0 0 3 3-1-4 Team 1 TOTALS 18-55 2-17 14-16-30 13 46 13 16 1 15 200 8-12 3-pt **Notre Dame** FG-A FG-A FT-A REB PF TP A TO B ST MP 2-10-12 1 27 **Jacqueline Batteast** 13-17 1-1 0-1 1 3 1 1 28 Courtney LaVere 1-6 0-1 1-2 1-3-4 3 3 1 2 3 2 25 Le'Tania Severe 0-0 0-1 1-2 1 - 3 - 41 6 3 0 1 26 1 Megan Duffy 2-40-2 0-0 0-0-0 1 4 2 5 0 0 29 Monique Hernandez 1-2 0-1 0-0 1-2-3 0 2 4 1 0 1 15 Susie Powers 0-0 0-0 0-0 0-0-0 0 0 Ο 2 Ο Ο 4 Jeneka Joyce 3-4 3-4 0-0 0-1-1 0 9 0 0 0 1 17 Teresa Borton 2-5 0-0 0-0 0-1-1 2 1 1 2 0 12 4 Breona Gray 0-0 0-0 0-0 0-0-0 1 0 0 2 Ο Ο 6 Katy Flecky 0-0 0-1 0-1-1 3 2 0 1 - 24 2 0 10 Crystal Erwin 3-6 0-0 1-2 3-2-5 3 7 1 1 Ο 4 25 Anne Weese 0-0 0-0 0-0 0-1-1 0 0 0 0 0 0 3 Team 1-3-4 TOTALS 26-47 4-9 3-8 9-27-36 16 59 19 23 6 10 200 SCORE BY PERIODS 1 2 F 20 26 46 Middle Tennessee Notre Dame 29 30 59

Technical Fouls: Horton (MT), Erwin (ND)

Officials: Bob Trammell, Mary Day, Jack Jones; Attendance: 6,440



Penn State 55 • Notre Dame 49 (Regional Semifinal)

March 27, 2004 Hartford Civic Center (Hartford, Conn.)

Notre Dame did nearly everything it wanted to do in its East Regional semifinal matchup with top-seeded Penn State. The Irish turned the game into a defensive slugfest, keeping the high-powered Lady Lion offense and one of the nation's top scorers, PSU guard Kelly Mazzante, off balance all day long. In the end, it would still not be quite enough.

Mazzante nailed a transition jumper with 46 seconds remaining and Notre Dame missed two shots to tie or take the lead in the final minute as fifth-ranked Penn State squeezed out a 55-49 victory over the Irish at the Hartford Civic Center. It was a bitter pill for Notre Dame to swallow, made even more distasteful by its shooting struggles from the floor (.322) and the foul line (.600).

Junior forward Jacqueline Batteast wrapped up a superb 2004 NCAA Tournament with her third consecutive double-double, amassing game highs of 22 points and 12 rebounds. Senior guard Le⁻Tania Severe ended her Irish career with nine points and a game-high six steals, the latter figure tying for the second-best NCAA tourney mark in school history. Jessica Brungo scored a teamhigh 20 points and Mazzante added 17 points for PSU.

Notre Dame's shooting woes were evident from the outset, as the Irish missed on five of their first six shots. However, Penn State was only able to open up a sixpoint lead, which was quickly erased when Notre Dame went on a 9-0 run behind four points from Severe. The Irish lead ballooned to five points (20-15) before the Lady Lions countered with an 8-2 spurt in the final 3:34 of the period to take a onepoint edge at the break.

In the second half, Notre Dame seemed unfazed by its surroundings or circumstances, regaining a pair of five-point leads, the second at 41-36 on a jumper by sophomore forward Courtney LaVere with 10:24 to play. Penn State responded again with nine of the next 11 points to retake a two-point lead three minutes later. It stayed a one-possession game for either side during the next six minutes with the final tie coming at 49-49 on a Batteast layup at the 1:47 mark.

The Irish had two chances to grab the lead again, but Batteast's jumper with 57 seconds left came up just short and LaVere's putback attempt didn't find the mark. Mazzante then leaked out on the break and hit a pull-up jumper on the baseline to put her team in front for good. She added a steal on Notre Dame's next possession and the Lady Lions locked up the win with two free throws each from Brungo and Tanisha Wright in the final half-minute.

		3-pt									
Notre Dame	FG-A	FG-A	FT-A	REB	PF	TP	A	TO	В	ST	MP
Jacqueline Batteast	8-22	0-2	6-7	5-7-12	0	22	2	2	0	1	39
Courtney LaVere	4-14	0-2	0-2	5-0-5	4	8	0	2	1	0	21
Le'Tania Severe	3-9	0-0	3-4	2-3-5	5	9	0	2	1	6	34
Megan Duffy	0-2	0-1	0-0	1-2-3	2	0	1	1	0	0	28
Monique Hernandez	0-1	0-1	0-0	0-0-0	1	0	0	1	0	1	5
Susie Powers	0-0	0-0	0-0	0-0-0	0	0	0	0	0	0	1
Jeneka Joyce	1-4	1-3	0-0	0-2-2	0	3	0	0	0	0	30
Teresa Borton	2-2	0-0	0-2	1-2-3	0	4	1	1	0	1	19
Katy Flecky	1-4	1-3	0-0	0-1-1	1	3	2	0	0	0	10
Crystal Erwin	0-1	0-0	0-0	0-1-1	1	0	3	0	0	1	13
Team				3-1-4				1			
TOTALS	19-59	2-12	9-15	17-19-36	14	49	9	10	2	10	200
		3-pt									
Penn State	FG-A	FG-A	FT-A	REB	PF	TP	A	то	В	ST	MP
Jessica Brungo	8-19	1-7	3-3	2-4-6	2	20	1	1	1	1	39
Reicina Russell	0-2	0-0	0-1	2-8-10	2	0	0	1	2	0	33
Kelly Mazzante	6-16	3-8	2-4	3-5-8	2	17	0	1	1	3	39
Jess Strom	2-6	2-6	4-4	0-1-1	2	10	6	6	0	0	40
Tanisha Wright	2-4	0-0	2-2	2-4-6	3	6	4	2	0	1	31
Jennifer Brendan	0-0	0-0	0-0	0-1-1	0	0	0	0	0	0	1
Melanie Croser	0-0	0-0	0-0	0-0-0	0	0	0	1	0	0	1
Amanda Brown	0-1	0-0	2-2	2-1-3	1	2	0	0	0	0	13
Ashli Schwab	0-0	0-0	0-0	0-0-0	1	0	0	0	0	0	2
Jennifer Harris	0-0	0-0	0-0	0-0-0	0	0	0	0	0	0	1
Team				2-1-3				2			
TOTALS	18-48	6-21	13-16	13-25-38	13	55	11	14	4	5	200
SCORE BY PERI	ODS		1 2	F							
Notre Dame			22 27	49							
Penn State			23 32	55							

Officials: Bill Titus, Kathleen Lynch, Cameron Inouye; Attendance: 14,253

UNIVERSITY OF NOTRE DAME



2005 NCAA Tournament

Notre Dame 61 UC Santa Barbara 51 (First Round) March 19, 2005

Save Mart Center (Fresno, Calif.)

Entering its NCAA Tempe Region first-round

matchup with 13th-seeded UC Santa Barbara, Notre Dame was well aware of the Gauchos' penchant for pulling off upsets in postseason play. However, the Irish have posted their fair share of big victories in NCAA Tournament action and they knew just how to handle any potential upset from UCSB.

After a tight first half that saw six ties and four lead changes, No. 4 seed Notre Dame came out of halftime on a 16-7 run and went on to register a 61-51 win over Santa Barbara. The victory marked the 10th consecutive year that the Irish won their opening-round game in the NCAA Tournament and the sixth time in the past nine NCAA games that Notre Dame held its opponent to less than 60 points.

Junior guard Megan Duffy led three Irish players in double figures with a game-high 18 points, including nine in the final 1:24 after the Gauchos had tried to make a late rally. Junior forward Courtney LaVere, a Ventura, Calif., native who had been recruited by UCSB, added 10 points, as did sophomore guard Breona Gray. Mia Fisher was the only Santa Barbara player to finish in double figures, ending up with 18 points. Interestingly, both teams' top players — Notre Dame's Jacqueline Batteast and UCSB's Kristen Mann — were held largely in check, as Batteast had eight points and a game-high 10 rebounds, and Mann was limited to seven points on 2-of-14 shooting.

The Irish made the first run of the game, going on a 9-2 run midway through the first half to open up the largest lead by either side in the period (19-12). The Gauchos answered with an 11-2 spurt of their own to retake the lead, staying in front after Kate Bauman's old-fashioned three-point play gave them a 26-23 edge at the 4:04 mark. Bauman then committed a gaffe by getting whistled for a technical foul 15 seconds later, leading to an 8-2 Irish run that gave Notre Dame a 31-28 lead at the half.

The Irish then put together their game-turning run during the first 10 minutes of the second half, building a 47-35 lead with 9:56 remaining. UCSB battled valiantly and got as close as four points (50-46) on Brandy Richardson's layup with 3:10 to go. However, Gray came up with a critical steal and breakaway layup less than a minute later, and following Mann's seventh turnover of the night, Duffy sealed the win by hitting an off-handed baseline jumper as the shot clock expired with 1:24 to go.

Arizona State 70 • Notre Dame 61 (Second Round)

March 21, 2005 Save Mart Center (Fresno, Calif.)

As any basketball fan will tell you, the pendulum of emotion can swing in one direction and then just as quickly, it can reverse course and head the other way. For much of the first half of its NCAA second-round game with Arizona State, Notre Dame had the momentum going its way with a double-digit lead and a stifling defense. Then, the pendulum swung back in the faces of the Irish and it was enough to knock them right out of the NCAA Tournament.

ASU outscored Notre Dame, 27-5 during a 13-minute stretch that crossed between halves and went on to defeat the Irish, 70-61. Notre Dame had been looking to reach the Sweet 16 for the third consecutive season, but instead it wound up allowing its highest postseason point total since 2002.

Junior guard Megan Duffy narrowly missed a career-high scoring performance, finishing with a game-best 24 points, while senior All-America forward Jacqueline Batteast closed out her brilliant career with 20 points and eight rebounds. However, the Irish didn't get any support beyond their top two players, who accounted for all but 17 of Notre Dame's points. The Irish also were hampered by a season-high tying 23 turnovers, not to mention Arizona State's 53.3 percent shooting in the second half.

Things appeared rosy for Notre Dame in the first half, as the Irish erased an early 7-0 ASU advantage by scoring 20 of the next 27 points. A pair of free throws by Duffy gave Notre Dame a 27-14 lead with 3:47 to play in the period. That's when the Sun Devils begam to mount their comeback, going on a 9-1 run to end the frame and trim the Irish lead to five-points by the intermission.

It took all of 93 seconds after halftime for the Notre Dame lead to disappear entirely, and ASU then built its edge up to 41-32 with 10:17 to play. In the midst of the Sun Devil rally, the Irish lost a key cog in their arsenal when freshman guard Charel Allen was fouled on a breakaway layup attempt and wound up suffering a season-ending knee injury.

Trailing by eight with less than four minutes to play, Notre Dame made one final charge, as Batteast hit a jumper and Duffy made two free throws to get within 58-54 at the 2:34 mark. That's where the rally ended, as ASU's Reagan Pariseau hit a jumper of her own on the Sun Devils' next possession and Arizona State wound up converting seven of eight free throws in the final 49 seconds to preserve the win and their first-ever Sweet 16 berth.

clock expired with	1:24 to g											preserve the will d	na men	mate	VOIL	,,,,,,,,,,,,,,,,,,,,,,,,,,,,,,,,,,,,,,,	t to bertin.							
		3-pt												3-pt										
UC Santa Barbara	FG-A		FT-A	REB	PF	TP	A	то	В	ST	MP	Arizona State	FG-A	-		ſ-A	REB	PF	TP	A	то	в	ST	MF
Brandy Richardson	1-4	0-2	0-1		3	2	3	2	0	1	26	Emily Westerberg	2-10	0-0		2-4	1-7-8	2	6	5	4	1	3	3
Autumn Nichols	2-3	0-0	3-4		0		0	3	1	2	24	Aubree Johnson	4-11	0-2		4-4	5-4-9	1	12	2	4	1	1	3
Kristen Mann	2-14	1-4	2-2		0	7	1	7	0	2	39	Kristen Kovesdy	5-8	0-0		0-1	1-2-3	3	10	1	5	0	1	2
Mia Fisher	6-14	0-0	6-6		4	18	1	0	0	2	39	Kylan Loney	6-8	3-5		5-6	1-1-2	3	20	4	3	0	0	3
Karena Bonds	0-4	0-3	0-0		3	0	2	1	0	0	19	Carrie Buckner	1-3	0-0		0-0	1-4-5	4	2	5	0	1	5	2
lessica Wilson	1-5	0-3	0-0		5	2	1	1	1	0	21	Reagan Pariseau	1-4	0-2		2-2	0-0-0	2	4	1	1	0	3	2
Kate Bauman	3-3	0-0	3-3		1	9	0	2	1	0	13	Lauren Stagg	0-1	0-0		0-0	0-0-0	1	0	0	1	0	0	- 5
Sha'Rae Gibbons	0-0	0-0	0-0		0	0	1	0	0	0	1	Betsy Boardman	2-4	1-3		0-0	1-2-3	2	5	0	1	0	0	- 6
Erin O'Bryan	2-5	2-5	0-0		3	6	2	2	0	1	18	Amy Denson	5-13	1-1		0-0	7-1-8	1	11	1	3	0	0	2
Brittanie Taylor-James	0-0		0-0		0	0	0	0	0	0	0+	Jenny Thigpin	0-0	0-0		0-0	0-0-0	0	0	0	0	0	0	
Kat Suderman	0-0	0-0	0-0	0-0-0	0	0	0	0	0	0	0+	Team					1-1-2	-	-	-	-			
Γeam				3-1-4				1				TOTALS	26-62	5-13	13	17	18-22-40	10	70	10	22	2	13	20
FOTALS	17-52	3-17	14-16	13-21-34	19	51	11	19	3	8	200	TOTALS	20-02	5-13	13	-17	18-22-40	19	70	19	22	3	13	20
		3-pt												3-pt										
lotre Dame	FG-A	FG-A	FT-A	REB	PF	TP	A	то	В	ST	MP	Notre Dame	FG-A	FG-A	FT	F-A	REB	PF	TP	A	то	В	ST	M
acqueline Batteast	4-14	0-2	0-3	1-9-10	2	8	3	3	1	1	38	Jacqueline Batteast	8-19	0-0		4-4	3-5-8	1	20	1	4	3	1	3
Courtney LaVere	5-10	0-0	0-1	2-5-7	3	10	2	2	0	0	29	Courtney LaVere	2-6	0-1		4-6	1-1-2	4	8	0	5	3	3	3
Teresa Borton	2-2	0-0	0-0	2-1-3	4	4	0	2	1	0	22	Teresa Borton	3-5	0-0		0-0	3-5-8	1	6	0	2	2	4	2
Megan Duffy	4-8	2-3	8-10	1-2-3	2	18	3	4	0	2	37	Megan Duffy	6-12	3-6	ę	9-10	0-3-3	0	24	4	5	1	4	3
Breona Gray	4-8	0-0	2-4	1-0-1	2	10	2	1	0	3	28	Breona Gray	1-6	0-0		1-2	1-0-1	1	3	0	2	0	1	2
Tulyah Gaines	0-1	0-0	0-0	1-0-1	0	0	0	3	0	1	8	Tulyah Gaines	0-1	0-0		0-0	0-1-1	4	0	2	2	0	1	1
Charel Allen	1-6	0-1	5-6	0-1-1	1	7	0	1	0	2	19	Charel Allen	0-2	0-0		0-0	0-0-0	2	0	0	0	0	2	
Melissa D'Amico	1-1	0-0	0-0	1-0-1	0	2	0	0	0	0	5	Crystal Erwin	0-0	0-0		0-0	1-3-4	4	0	0	3	0	1	1
Crystal Erwin	1-2	0-0	0-0	3-3-6	3	2	1	1	0	0	14	Team					2-3-5							
leam				2-3-5								TOTALS	20-51	3-7	18	-22	11-21-32	17	61	7	23	9	17	20
TOTALS	22-52	2-6	15-24	14-24-38	17	61	11	17	2	9	200		IODS		1	2	F			-		-		
SCORE BY PERI	ODS		1	2 Г								Arizona State			23	47	-							
UC Santa Barbara				23 51								Notre Dame			28	33								
Notre Dame				30 61								Officials: Sally Bell, Be	everly Rol	herts. Mi				mce.	2.598	}				
	(LICOD	,										Children Sany Dell, De			, D	uchi			2,000					

Technical Foul: Bauman (UCSB)

Officials: Denny Mayer, Mary Struckhoff, Connie Perkins; Attendance: 2,108





1992 - Midwest Region (First Round)

March 18 – #5 UCLA 93, #12 Notre Dame 72 Pauley Pavilion; Westwood, Calif.

1994 – East Region (First Round)

March 16 – #10 Minnesota 81, #7 Notre Dame 76 Joyce Center; Notre Dame, Ind.

1996 - Midwest Region (Second Round)

March 15 – #12 Notre Dame 73, #5 Purdue 60 Lubbock Municipal Coliseum; Lubbock, Texas March 17 – #4 Texas Tech 82, #12 Notre Dame 67 Lubbock Municipal Coliseum; Lubbock, Texas

1997 – NCAA Final Four East Region (Champion)

March 15 – #6 Notre Dame 93, #11 Memphis 62 Frank Erwin Center; Austin, Texas March 17 – #6 Notre Dame 86, #3 Texas 83 Frank Erwin Center; Austin, Texas March 22 – #6 Notre Dame 87, #2 Alabama 71 Frank McGuire Arena; Columbia, S.C. March 24 – #6 Notre Dame 62, #5 George Washington 52 Frank McGuire Arena; Columbia, S.C. March 28 – #3 Tennessee 80, #6 Notre Dame 66 (*Final Four*) Riverfront Coliseum; Cincinnati, Ohio

1998 – Midwest Region (Regional Semifinal)

March 13 – #9 Notre Dame 78, #8 SMS 64 Lubbock Municipal Coliseum; Lubbock, Texas March 15 – #9 Notre Dame 74, #1 Texas Tech 59 Lubbock Municipal Coliseum; Lubbock, Texas March 21 – #4 Purdue 70, #9 Notre Dame 65 Lubbock Municipal Coliseum; Lubbock, Texas

1999 - West Region (Second Round)

March 15 – #5 Notre Dame 61, #12 St. Mary's (Calif.) 57 Pete Maravich Assembly Center; Baton Rouge, La. March 17 – #4 LSU 74, #5 Notre Dame 64 Pete Maravich Assembly Center; Baton Rouge, La.

2000 – Mideast Region (Regional Semifinal)

March 17 – #2 Notre Dame 87, #15 San Diego 61 Joyce Center; Notre Dame, Ind. March 19 – #2 Notre Dame 95, #7 George Washington 60 Joyce Center; Notre Dame, Ind. March 25 – #3 Texas Tech 69, #2 Notre Dame 65 The Pyramid; Memphis, Tenn.

2001 – NCAA CHAMPION Midwest Region (Champion)

March 17 – #1 Notre Dame 98, #16 Alcorn State 49 Joyce Center; Notre Dame, Ind. March 19 – #1 Notre Dame 88, #8 Michigan 54 Joyce Center; Notre Dame, Ind. March 24 – #1 Notre Dame 69, #5 Utah 54 Pepsi Center; Denver, Colo. March 26 – #1 Notre Dame 72, # 3 Vanderbilt 64 Pepsi Center; Denver, Colo. March 30 – #1 Notre Dame 90, #1 Connecticut 75 (*Final Four*) Savvis Center; St. Louis, Mo. April 1 – #1 Notre Dame 68, #3 Purdue 66 (*Championship*) Savvis Center; St. Louis, Mo.

2002 - Midwest Region (Second Round)

March 15 – #7 Notre Dame 58, #10 New Mexico 44 Thompson-Boling Arena; Knoxville, Tenn. March 17 – #2 Tennessee 89, #7 Notre Dame 50 Thompson-Boling Arena; Knoxville, Tenn.

2003 – East Region (Regional Semifinal)

March 23 – #11 Notre Dame 59, #6 Arizona 47 Bramlage Coliseum; Manhattan, Kan. March 25 – #11 Notre Dame 59, #3 Kansas State 53 Bramlage Coliseum; Manhattan, Kan. March 30 – #2 Purdue 66, #11 Notre Dame 47 University of Dayton Arena; Dayton, Ohio

2004 – East Region (Regional Semifinal)

March 21 – #5 Notre Dame 69, #12 SMS 65 (OT) Joyce Center; Notre Dame, Ind. March 23 – #5 Notre Dame 59, #13 Middle Tennessee 46 Joyce Center; Notre Dame, Ind. March 27 – #1 Penn State 55, #5 Notre Dame 49 Hartford Civic Center; Hartford, Conn.

2005 - Tempe Region (Second Round)

March 19 – #4 Notre Dame 61, #13 UC Santa Barbara 51 Save Mart Center; Fresno, Calif. March 21 – #5 Arizona State 70, #4 Notre Dame 61 Save Mart Center; Fresno, Calif.

Overall NCAA Tournament record: 22-11 (.667) NCAA Final Four record: 2-1 (.667) Home: 6-1 (.857) Away: 3-4 (.429) Neutral: 13-6 (.684)

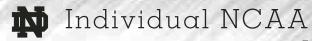
<u>Notes</u>: Numbers listed are teams' regional seeds ... beginning in 2005, regions named according to their regional sites.



Points	
36	Beth Morgan vs. Alabama, 3/22/97
32	(East Region Semifinal at Columbia, S.C.) Ruth Riley vs. Vanderbilt, 3/26/01
2	(Midwest Region Final at Denver, Colo.)
9	Katryna Gaither at Texas, 3/17/97
9	(East Region Second Round at Austin, Texas) Beth Morgan at Texas, 3/17/97
	(East Region Second Round at Austin, Texas)
8	twice (last: Ruth Riley vs. Purdue, 4/1/01 (National Championship at St. Louis, Mo.))
Reboun	• •
6	Katryna Gaither vs. George Washington, 3/24/97
0	(East Region Final at Columbia, S.C.)
4	Ruth Riley vs. Utah, 3/24/01
4	(Midwest Region Semifinal at Denver, Colo.) Kelley Siemon vs. George Washington, 3/19/00
	(Mideast Region Second Round at Notre Dame, Ind.)
3	six times (last: Courtney LaVere vs. SMS, 3/21/04 (East Region First Round at Notre Dame, Ind.))
Taniata	
Assists	Mollie Peirick at Texas Tech. 3/15/98
•	(Midwest Region Second Round at Lubbock, Texas)
1	Mollie Peirick vs. Alabama, 3/22/97
)	(East Region Semifinal at Columbia, S.C.) Niele Ivey vs. Vanderbilt, 3/26/01
	(Midwest Region Final at Denver, Colo.)
	Mollie Peirick vs. Southwest Missouri State, 3/13/98 (Midwest Region First Round at Lubbock, Texas)
}	five times (last: Niele Ivey vs. Michigan, 3/19/01
	(Midwest Region Second Round at Notre Dame, Ind.))
Blocks	
	Ruth Riley vs. Purdue, 4/1/01
5	(National Championship at St. Louis, Mo.) Teresa Borton vs. Purdue, 3/30/03
	(East Region Semifinal at Dayton, Ohio)
	Ruth Riley vs. Connecticut, 3/30/01 (National Semifinal at St. Louis, Mo.)
	Amanda Barksdale vs. Alcorn State, 3/17/01
	(Midwest Region First Round at Notre Dame, Ind.)
	four times (last: Jacqueline Batteast vs. Purdue, 3/30/03 (East Region Semifinal at Dayton, Ohio))
Steals	(East negron sommar at Day (on, Onlo))
nears	Niele Ivey vs. Southwest Missouri State, 3/13/98
	(Midwest Region First Round at Lubbock, Texas)
	Le'Tania Severe vs. Penn State, 3/27/04
	(East Region Semifinal at Hartford, Conn.) Niele Ivey vs. Purdue, 4/1/01
	(National Championship at St. Louis, Mo.)
	Niele Ivey vs. Texas Tech, 3/25/00 (Mideast Region Semifinal at Memphis, Tenn.)
	Jeannine Augustin vs. Memphis, 3/15/97
	(East Region First Round at Austin, Texas)
	three times (last: Niele Ivey vs. George Washington, 3/19/00 (Mideast Region Second Round at Notre Dame, Ind.))
Tield G	oals Made
3	Jacqueline Batteast vs. Middle Tennessee, 3/23/04
	(East Region Second Round at Notre Dame, Ind.)
3	Beth Morgan vs. Alabama, 3/22/97
1	(East Region Semifinal at Columbia, S.C.) Ruth Riley vs. Vanderbilt, 3/26/01
,	(Midwest Region Final at Denver, Colo.)
1	Katryna Gaither at Texas, 3/17/97 (East Region Second Round at Austin, Texas)
.0	five times (last: Ruth Riley vs. Southwest Missouri State, 3/13/98
	(Midwest Region First Round at Lubbock, Texas))
Field G	oals Attempted
22	Jacqueline Batteast vs. Penn State, 3/27/04 (East Begion Semifinal at Hartford Conn.)

13	Jacqueline Batteast vs. Middle Tennessee, 3/23/04
	(East Region Second Round at Notre Dame, Ind.)
13	Beth Morgan vs. Alabama, 3/22/97
	(East Region Semifinal at Columbia, S.C.)
11	Ruth Riley vs. Vanderbilt, 3/26/01
	(Midwest Region Final at Denver, Colo.)
11	Katryna Gaither at Texas, 3/17/97
	(East Region Second Round at Austin, Texas)
10	five times (last: Ruth Riley vs. Southwest Missouri State, 3/13/98
	(Midwest Region First Round at Lubbock, Texas))

22	Jacqueline Batteast vs. Penn State, 3/27/04
	(East Region Semifinal at Hartford, Conn.)
22	Beth Morgan vs. Alabama, 3/22/97
	(East Region Semifinal at Columbia, S.C.)
21	Ruth Riley vs. Vanderbilt, 3/26/01
	(Midwest Region Final at Denver, Colo.)
21	Beth Morgan vs. Tennessee, 3/28/97
	(National Semifinal at Cincinnati, Ohio)
21	Beth Morgan vs. Minnesota, 3/16/94
	(East Region First Round at Notre Dame, Ind.)



1.000 (8-8)	Rosanne Bohman at Texas, 3/17/97
	(East Region Second Round at Austin, Texas)
1.000 (6-6)	Ruth Riley vs. Alcorn State, 3/17/01
.875 (7-8)	(Midwest Region First Round at Notre Dame, Ind.) Ruth Riley vs. San Diego, 3/17/00
.073 (7-0)	(Mideast Region First Round at Notre Dame, Ind.)
.818 (9-11)	Katryna Gaither at Texas Tech, 3/17/96
.010 (0 11)	(Midwest Region Second Round at Lubbock, Texas)
.765 (13-17)	Jacqueline Batteast vs. Middle Tennessee, 3/23/04
	(East Region Second Round at Notre Dame, Ind.)
	oint Field Goals made
6	Sheila McMillen vs. Purdue, 3/21/98
	(Midwest Region Semifinal at Lubbock, Texas)
6	Beth Morgan vs. Alabama, 3/22/97
	(East Region Semifinal at Columbia, S.C.)
4	three times (last: Alicia Ratay vs. Connecticut, 3/30/01
	(National Semifinal at St. Louis, Mo.))
Three-P	oint Field Goals Attempted
11	Beth Morgan at Texas Tech, 3/17/96
	(Midwest Region Second Round at Lubbock, Texas)
10	Jeneka Joyce vs. Southwest Missouri State, 3/21/04
	(East Region First Round at Notre Dame, Ind.)
10	Sheila McMillen vs. Purdue, 3/21/98
	(Midwest Region Semifinal at Lubbock, Texas)
10	Beth Morgan vs. Alabama, 3/22/97
	(East Region Semifinal at Columbia, S.C.)
	Sheila McMillen vs. Saint Mary's (Calif.), 3/13/99
9	(West Region First Round at Baton Rouge, La.)

.800 (4-5) Alicia Ratay vs. Connecticut, 3/30/01 (National Semifinal at St. Louis, Mo.) four times (last: Jeneka Joyce vs. Middle Tennessee, 3/23/04 .750 (3-4)

600	three times (last: Niele Ivey (3-5) vs. San Diego, 3/17/00 (Mideast Region First Round at Notre Dame, Ind.))
	(East Region Second Round at Notre Dame, Ind.))
/00 (0 1)	Total times (last. Jeneka Joyce vs. Filadie Tennessee, 0/20/0

Free Throws Made

14	Beth Morgan at Texas, 3/17/97
	(East Region Second Round at Austin, Texas)
10	four times (last: Ruth Riley vs. Purdue, 4/1/01
	(National Championship at St. Louis, Mo.))
Free '	Throws Attempted
18	Beth Morgan at Texas, 3/17/97
	(East Region Second Round at Austin, Texas)
14	Ruth Riley vs. Purdue, 4/1/01
	(National Championship at St. Louis, Mo.)
13	Michelle Marciniak at UCLA, 3/18/92
	(Midwest Region First Round at Westwood, Calif.)
12	Ruth Riley vs. Vanderbilt, 3/26/01
	(Midwest Region Final at Denver, Colo.)
12	Niele Ivey vs. George Washington, 3/19/00
	(Mideast Region Second Round at Notre Dame, Ind.)
Free '	Throw Percentage (min. 6 made)

1.000 (10-10) Beth Morgan vs. Alabama, 3/22/97 (East Region Semifinal at Columbia, S.C.) 1.000 (8-8) Niele Ivey vs. Connecticut, 3/30/01 (National Semifinal at St. Louis, Mo.) 1.000 (8-8) Katryna Gaither vs. Tennessee, 3/28/97 (National Semifinal at Cincinnati, Ohio) 1.000 (7-7) Le'Tania Severe vs. Southwest Missouri State, 3/21/04 (East Region First Round at Notre Dame, Ind.) .900 (9-10) Megan Duffy vs. Arizona State, 3/21/05 (Tempe Region Second Round at Fresno, Calif.)

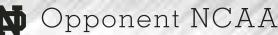
Most Po	ints (Game) Fig	eld
98	vs. Alcorn State, 3/17/01	
95	(Midwest Region First Round at Notre Dame, Ind.) vs. George Washington, 3/19/00 35	
	(Mideast Region Second Round at Notre Dame, Ind.) 34	
93 90	vs. Memphis, 3/15/97 (East Region First Round at Austin, Texas) vs. Connecticut, 3/30/01 (National Semifinal at St. Louis, Mo.) 32	
88	vs. Michigan, 3/19/01 (Midwest Region Second Round at Notre Dame, Ind.)	
Most Po	ints (One Half)	eld
55 (2nd)	vs. Alabama, 3/22/97 (East Region Semifinal at Columbia, S.C.) 71	
53 (2nd) 52 (2nd)	vs. Connecticut, 3/30/01 (National Semifinal at St. Louis, Mo.) vs. George Washington, 3/19/00 70	
52 (ZIIU)	(Mideast Region Second Round at Notre Dame, Ind.)	
52 (2nd)	vs. Memphis, 3/15/97 (East Region First Round at Austin, Texas) 67	
51 (2nd)	vs. Alcorn State, 3/17/01 (Midwest Region First Round at Notre Dame, Ind.)	
Fowest	Points (Gamo)	eld
47	vs. Purdue, 3/30/03 (East Region Semifinal at Dayton, Ohio)	6 (28-4
49	· · ·	3 (32-5
50		3 (29-5 2 (26 /
58	(Midwest Region Second Round at Knoxville, Tenn.) .553 vs. New Mexico, 3/15/02	3 (26-4
50		3 (26-4
59	three times (last: vs. Middle Tennessee, 3/23/04 (East Region Second Round at Notre Dame, Ind.))	ıree
Fowost	Points (One Half)	
18 (1st)	vs. Purdue, 3/30/03 (East Region Semifinal at Dayton, Ohio) 6	
22 (1st)	vs. Penn State, 3/27/04 (East Region Semifinal at Hartford, Conn.)	
23 (1st)	vs. Arizona, 3/23/03 (East Region First Round at Manhattan, Kan.)	ıree
23 (2nd)	at Tennessee, 3/17/02 (Midwest Region Second Round at Knoxville, Tenn.) 23	
Reboun	ds	
62	vs. Alcorn State, 3/17/01 20	
	(Midwest Region First Round at Notre Dame, Ind.)	
54	vs. George Washington, 3/19/00	
	(Mideast Region Second Round at Notre Dame, Ind.) 18	
53	(Mideast Region Second Round at Notre Dame, Ind.)18vs. George Washington, 3/24/9717	
	vs. George Washington, 3/24/97 [7] (East Region Final at Columbia, S.C.)	
53 51 47	vs. George Washington, 3/24/97 (East Region Final at Columbia, S.C.) vs. Memphis, 3/15/97 (East Region First Round at Austin, Texas)	ıree
51 47	vs. George Washington, 3/24/97 (East Region Final at Columbia, S.C.) vs. Memphis, 3/15/97 (East Region First Round at Austin, Texas) vs. Alabama, 3/22/97 (East Region Semifinal at Columbia, S.C.) .750) (8-12
⁵¹ 47 Assists	vs. George Washington, 3/24/97 (East Region Final at Columbia, S.C.) vs. Memphis, 3/15/97 (East Region First Round at Austin, Texas) vs. Alabama, 3/22/97 (East Region Semifinal at Columbia, S.C.) .750 .727) (8-12 7 (8-11
51 47	vs. George Washington, 3/24/97 (East Region Final at Columbia, S.C.) vs. Memphis, 3/15/97 (East Region First Round at Austin, Texas) vs. Alabama, 3/22/97 (East Region Semifinal at Columbia, S.C.) vs. Memphis, 3/15/97 (East Region First Round at Austin, Texas) vs. Alcorn State, 3/17/01) (8-12 7 (8-11
51 47 Assists 25 22	vs. George Washington, 3/24/97 (East Region Final at Columbia, S.C.) vs. Memphis, 3/15/97 (East Region First Round at Austin, Texas) vs. Alabama, 3/22/97 (East Region Semifinal at Columbia, S.C.) 750 vs. Memphis, 3/15/97 (East Region First Round at Austin, Texas) vs. Alcorn State, 3/17/01 (Midwest Region First Round at Notre Dame, Ind.)) (8-12 7 (8-11) (6-12
51 47 Assists 25	vs. George Washington, 3/24/97 (East Region Final at Columbia, S.C.) vs. Memphis, 3/15/97 (East Region First Round at Austin, Texas) vs. Alabama, 3/22/97 (East Region Semifinal at Columbia, S.C.) 750 727 vs. Memphis, 3/15/97 (East Region First Round at Austin, Texas) vs. Alcorn State, 3/17/01 (Midwest Region First Round at Notre Dame, Ind.)) (8-12 7 (8-12) (6-12
51 47 Assists 25 22	vs. George Washington, 3/24/97 (East Region Final at Columbia, S.C.) vs. Memphis, 3/15/97 (East Region First Round at Austin, Texas) vs. Alabama, 3/22/97 (East Region Semifinal at Columbia, S.C.) Th .750 vs. Memphis, 3/15/97 (East Region First Round at Austin, Texas) vs. Alcorn State, 3/17/01 (Midwest Region First Round at Notre Dame, Ind.) vs. Michigan, 3/19/01 (Midwest Region Second Round at Notre Dame, Ind.) vs. Sam Diego, 3/17/00) (8-12 7 (8-11) (6-12
51 47 Assists 25 22 21	vs. George Washington, 3/24/97 (East Region Final at Columbia, S.C.) vs. Memphis, 3/15/97 (East Region First Round at Austin, Texas) vs. Alabama, 3/22/97 (East Region Semifinal at Columbia, S.C.) vs. Memphis, 3/15/97 (East Region First Round at Austin, Texas) vs. Alcorn State, 3/17/01 (Midwest Region First Round at Notre Dame, Ind.) vs. Michigan, 3/19/01 (Midwest Region Second Round at Notre Dame, Ind.) 33) (8-12 7 (8-11) (6-12
51 47 Assists 25 22 21 20	vs. George Washington, 3/24/97 (East Region Final at Columbia, S.C.) vs. Memphis, 3/15/97 (East Region First Round at Austin, Texas) vs. Alabama, 3/22/97 (East Region Semifinal at Columbia, S.C.) vs. Alabama, 3/22/97 (East Region First Round at Austin, Texas) vs. Alcorn State, 3/17/01 (Midwest Region First Round at Notre Dame, Ind.) vs. Michigan, 3/19/01 (Midwest Region Second Round at Notre Dame, Ind.) vs. Sam Diego, 3/17/00 (Mideast Region First Round at Notre Dame, Ind.) vs. Middle Tennessee, 3/23/04 (East Region Second Round at Notre Dame, Ind.)) (8-12 7 (8-11) (6-12
51 47 Assists 25 22 21 20	vs. George Washington, 3/24/97 (East Region Final at Columbia, S.C.) vs. Memphis, 3/15/97 (East Region First Round at Austin, Texas) vs. Alabama, 3/22/97 (East Region Semifinal at Columbia, S.C.) vs. Alabama, 3/22/97 (East Region First Round at Austin, Texas) vs. Alcom State, 3/17/01 (Midwest Region First Round at Notre Dame, Ind.) vs. Michigan, 3/19/01 (Midwest Region Second Round at Notre Dame, Ind.) vs. Sam Diego, 3/17/00 (Mideast Region First Round at Notre Dame, Ind.) vs. Middle Tennessee, 3/23/04 (East Region Second Round at Notre Dame, Ind.) 24) (8-12 7 (8-11) (6-12
51 47 Assists 25 22 21 20 19	vs. George Washington, 3/24/97 (East Region Final at Columbia, S.C.) vs. Memphis, 3/15/97 (East Region First Round at Austin, Texas) vs. Alabama, 3/22/97 (East Region Semifinal at Columbia, S.C.) vs. Memphis, 3/15/97 (East Region First Round at Austin, Texas) vs. Alcorn State, 3/17/01 (Midwest Region First Round at Notre Dame, Ind.) vs. Michigan, 3/19/01 (Midwest Region Second Round at Notre Dame, Ind.) vs. Sam Diego, 3/17/00 (Mideast Region First Round at Notre Dame, Ind.) vs. Middle Tennessee, 3/23/04 (East Region Second Round at Notre Dame, Ind.) 24 23 vs. Purduo, 4/1/01 (National Championship at St. Louis, Mo.)	0 (8-12 7 (8-11 0 (6-12
51 47 Assists 25 22 21 20 19 Blocks	vs. George Washington, 3/24/97 (East Region Final at Columbia, S.C.) vs. Memphis, 3/15/97 (East Region First Round at Austin, Texas) vs. Alabama, 3/22/97 (East Region Semifinal at Columbia, S.C.) vs. Memphis, 3/15/97 (East Region Semifinal at Columbia, S.C.) vs. Memphis, 3/15/97 (East Region First Round at Austin, Texas) vs. Alcorn State, 3/17/01 (Midwest Region First Round at Notre Dame, Ind.) vs. Michigan, 3/19/01 (Midwest Region Second Round at Notre Dame, Ind.) vs. Sam Diego, 3/17/00 (Mideast Region First Round at Notre Dame, Ind.) vs. Middle Tennessee, 3/23/04 (East Region Second Round at Notre Dame, Ind.) 23 vs. Purdue, 4/1/01 (National Championship at St. Louis, Mo.) vs. Arizona State, 3/21/05	0 (8-12 7 (8-11 0 (6-12
51 47 Assists 25 22 21 20 19 Blocks 11	vs. George Washington, 3/24/97 (East Region Final at Columbia, S.C.) vs. Memphis, 3/15/97 (East Region First Round at Austin, Texas) vs. Alabama, 3/22/97 (East Region Semifinal at Columbia, S.C.) vs. Alabama, 3/22/97 (East Region Semifinal at Columbia, S.C.) vs. Memphis, 3/15/97 (East Region First Round at Austin, Texas) vs. Alcorn State, 3/17/01 (Midwest Region First Round at Notre Dame, Ind.) vs. Michigan, 3/19/01 (Midwest Region Second Round at Notre Dame, Ind.) vs. San Diego, 3/17/00 (Mideast Region First Round at Notre Dame, Ind.) vs. Middle Tennessee, 3/23/04 (East Region Second Round at Notre Dame, Ind.) 24 23 vs. Purdue, 4/1/01 (National Championship at St. Louis, Mo.)	0 (8-12 7 (8-11 0 (6-12
51 47 Assists 25 22 21 20 19 Blocks 11 9	vs. George Washington, 3/24/97 (East Region Final at Columbia, S.C.) vs. Memphis, 3/15/97 (East Region First Round at Austin, Texas) vs. Alabama, 3/22/97 (East Region Semifinal at Columbia, S.C.) vs. Memphis, 3/15/97 (East Region First Round at Austin, Texas) vs. Alcorn State, 3/17/01 (Midwest Region First Round at Notre Dame, Ind.) vs. Michigan, 3/19/01 (Midwest Region Second Round at Notre Dame, Ind.) vs. Sam Diego, 3/17/00 (Mideast Region First Round at Notre Dame, Ind.) vs. Sam Diego, 3/17/00 (Mideast Region First Round at Notre Dame, Ind.) vs. Middle Tennessee, 3/23/04 (East Region Second Round at Notre Dame, Ind.) vs. Arizona State, 3/21/05 (Tempe Region Second Round at Fresno, Calif.) vs. Purdue, 3/30/03 (East Region Semifinal at Dayton, Ohio) four times (last: vs. Alcorn State, 3/17/01	0 (8-12 7 (8-11 0 (6-12
51 47 Assists 25 22 21 20 19 Blocks 11 9 9 8	vs. George Washington, 3/24/97 (East Region Final at Columbia, S.C.) vs. Memphis, 3/15/97 (East Region First Round at Austin, Texas) vs. Alabama, 3/22/97 (East Region Semifinal at Columbia, S.C.) vs. Memphis, 3/15/97 (East Region First Round at Austin, Texas) vs. Alcorn State, 3/17/01 (Midwest Region First Round at Notre Dame, Ind.) vs. Michigan, 3/19/01 (Midwest Region Second Round at Notre Dame, Ind.) vs. San Diego, 3/17/00 (Mideast Region First Round at Notre Dame, Ind.) vs. Middle Tennessee, 3/23/04 (East Region Second Round at Notre Dame, Ind.) vs. Middle Tennessee, 3/23/04 (East Region Second Round at Notre Dame, Ind.) vs. Arizona State, 3/21/05 (Tempe Region Second Round at Fresno, Calif.) vs. Purdue, 3/30/03 (East Region Semifinal at Dayton, Ohio)	0 (8-12 7 (8-11 0 (6-12
51 47 Assists 22 21 20 19 Blocks 11 9 8 8 Steals	vs. George Washington, 3/24/97 (East Region Final at Columbia, S.C.) 17 vs. Memphis, 3/15/97 (East Region First Round at Austin, Texas) Th vs. Alabama, 3/22/97 (East Region Semifinal at Columbia, S.C.) Th vs. Memphis, 3/15/97 (East Region First Round at Austin, Texas) 750 vs. Memphis, 3/15/97 (East Region First Round at Austin, Texas) 750 vs. Memphis, 3/15/97 (East Region First Round at Austin, Texas) 500 vs. Alcorn State, 3/17/01 (Midwest Region First Round at Notre Dame, Ind.) Fr vs. Michigan, 3/19/01 (Midwest Region Second Round at Notre Dame, Ind.) 750 vs. Sam Diego, 3/17/00 (Mideast Region First Round at Notre Dame, Ind.) 28 vs. Middle Tennessee, 3/23/04 25 24 vs. Purdue, 4/1/01 (National Championship at St. Louis, Mo.) 757 vs. Purdue, 3/30/03 (East Region Semifinal at Dayton, Ohio) 760 four times (last: vs. Alcorn State, 3/17/01 36 (Midwest Region First Round at Notre Dame, Ind.) 36	0 (8-12 7 (8-11 0 (6-12
51 47 Assists 25 22 21 20 19 Blocks 11 9 9 8	vs. George Washington, 3/24/97 (East Region Final at Columbia, S.C.) 17 vs. Memphis, 3/15/97 (East Region First Round at Austin, Texas) Th vs. Alabama, 3/22/97 (East Region Semifinal at Columbia, S.C.) Th vs. Memphis, 3/15/97 (East Region First Round at Austin, Texas) 750 vs. Memphis, 3/15/97 (East Region First Round at Austin, Texas) 750 vs. Memphis, 3/15/97 (East Region First Round at Austin, Texas) 500 vs. Michigan, 3/19/01 (Midwest Region First Round at Notre Dame, Ind.) Fr vs. Michigan, 3/19/01 (Midwest Region First Round at Notre Dame, Ind.) 750 vs. Middle Tennessee, 3/23/04 25 24 vs. Purdue, 4/1/01 (National Championship at St. Louis, Mo.) 24 vs. Purdue, 3/30/03 (East Region Semifinal at Dayton, Ohio) Fr four times (last: vs. Alcom State, 3/17/01 36 (Midwest Region First Round at Notre Dame, Ind.) 36 vs. Southwest Missouri State, 3/13/98 32	0 (8-12 7 (8-11 0 (6-12
51 47 Assists 22 21 20 19 Blocks 11 9 8 8 Steals	vs. George Washington, 3/24/97 (East Region Final at Columbia, S.C.) 17 vs. Memphis, 3/15/97 (East Region First Round at Austin, Texas) Th vs. Alabama, 3/22/97 (East Region Semifinal at Columbia, S.C.) Th vs. Memphis, 3/15/97 (East Region First Round at Austin, Texas) 750 vs. Memphis, 3/15/97 (East Region First Round at Austin, Texas) 750 vs. Memphis, 3/15/97 (East Region First Round at Austin, Texas) 500 vs. Alcorn State, 3/17/01 (Midwest Region First Round at Notre Dame, Ind.) Fr vs. Michigan, 3/19/01 (Midwest Region Second Round at Notre Dame, Ind.) 750 vs. Sam Diego, 3/17/00 (Mideast Region First Round at Notre Dame, Ind.) 28 vs. Middle Tennessee, 3/23/04 25 24 vs. Purdue, 4/1/01 (National Championship at St. Louis, Mo.) 757 vs. Purdue, 3/30/03 (East Region Semifinal at Dayton, Ohio) 760 four times (last: vs. Alcorn State, 3/17/01 36 (Midwest Region First Round at Notre Dame, Ind.) 36	0 (8-12 7 (8-11 0 (6-12
51 47 Assists 25 22 21 20 19 Blocks 11 9 8 8 Steals 20 17	vs. George Washington, 3/24/97 (East Region Final at Columbia, S.C.)17vs. Memphis, 3/15/97 (East Region First Round at Austin, Texas) vs. Alabama, 3/22/97 (East Region Semifinal at Columbia, S.C.) Th 750 777vs. Memphis, 3/15/97 (East Region Semifinal at Columbia, S.C.) Th 750 727vs. Memphis, 3/15/97 (East Region First Round at Austin, Texas) vs. Alcorn State, 3/17/01 (Midwest Region First Round at Notre Dame, Ind.) Fr 730 730vs. Michigan, 3/19/01 (Midwest Region First Round at Notre Dame, Ind.) Fr 730 730vs. Sam Diego, 3/17/00 (Mideast Region First Round at Notre Dame, Ind.) Fr 730vs. Middle Tennessee, 3/23/04 (East Region Second Round at Notre Dame, Ind.)24 23vs. Purdue, 4/1/01 (National Championship at St. Louis, Mo.) vs. Arizona State, 3/21/05 (Tempe Region First Round at Notre Dame, Ind.) Fr 36vs. Southwest Missouri State, 3/17/01 (Midwest Region First Round at Notre Dame, Ind.)36vs. Southwest Missouri State, 3/13/98 (Midwest Region First Round at Lubbock, Texas) vs. Arizona State, 3/21/05 (Tempe Region Second Round at Lubbock, Texas)30vs. Southwest Missouri State, 3/13/98 (Midwest Region First Round at Lubbock, Texas)30) (8-12 7 (8-11)) (6-12 *ee
51 47 Assists 25 22 21 20 19 Blocks 11 9 9 8 8 Steαls 20	vs. George Washington, 3/24/97 (East Region Final at Columbia, S.C.) 17 vs. Memphis, 3/15/97 (East Region First Round at Austin, Texas) vs. Alabama, 3/22/97 (East Region Semifinal at Columbia, S.C.) Th 750 vs. Memphis, 3/15/97 (East Region First Round at Austin, Texas) vs. Alcorn State, 3/17/01 (Midwest Region First Round at Notre Dame, Ind.) Fr 33 vs. Michigan, 3/19/01 (Midwest Region First Round at Notre Dame, Ind.) Fr 33 vs. San Diego, 3/17/00 (Mideast Region First Round at Notre Dame, Ind.) 28 vs. Middle Tennessee, 3/23/04 (East Region Second Round at Notre Dame, Ind.) 24 vs. Purdue, 4/1/01 (National Championship at St. Louis, Mo.) Fr 45 vs. Purdue, 3/30/03 (East Region Semifinal at Dayton, Ohio) four times (last: vs. Alcorn State, 3/17/01 (Midwest Region First Round at Notre Dame, Ind.)) 36 vs. Southwest Missouri State, 3/13/98 (Midwest Region First Round at Notre Dame, Ind.)) 36 vs. Southwest Missouri State, 3/13/98 (Midwest Region First Round at Lubbock, Texas) vs. Arizona State, 3/21/05 (Tempe Region Second Round at Fresno, Calif.) vs. Arizona, 3/23/03 30) (8-12 7 (8-11) 0 (6-12 *ee
51 47 Assists 25 22 21 20 19 Blocks 11 9 8 8 Steals 20 17	vs. George Washington, 3/24/97 (East Region Final at Columbia, S.C.) 17 vs. Memphis, 3/15/97 (East Region First Round at Austin, Texas) Th vs. Alabama, 3/22/97 (East Region Semifinal at Columbia, S.C.) Th vs. Memphis, 3/15/97 (East Region First Round at Austin, Texas) 750 vs. Memphis, 3/15/97 (East Region First Round at Austin, Texas) 750 vs. Memphis, 3/15/97 (East Region First Round at Austin, Texas) 500 vs. Alcorn State, 3/17/01 (Midwest Region First Round at Notre Dame, Ind.) Fr vs. Michigan, 3/19/01 (Midwest Region Second Round at Notre Dame, Ind.) 8 vs. Sam Diego, 3/17/00 (Midwest Region First Round at Notre Dame, Ind.) 28 vs. Middle Tennessee, 3/23/04 25 24 vs. Purdue, 4/1/01 (National Championship at St. Louis, Mo.) 24 vs. Purdue, 3/30/03 (East Region Semifinal at Dayton, Ohio) Fr four times (last: vs. Alcorn State, 3/17/01 36 (Midwest Region First Round at Notre Dame, Ind.) 36 vs. Southwest Missouri State, 3/13/98 30 vs. Southwest Missouri State, 3/13/98 30 vs. Arizona State, 3/21/05 Fr vs. Arizona State, 3/23/03 32 vs. Arizona State, 3/) (8-12 7 (8-11)) (6-12 *ee *ee
51 47 Assists 25 22 21 20 19 Blocks 11 9 8 Steals 20 17 16	vs. George Washington, 3/24/97 (East Region Final at Columbia, S.C.) 17 vs. Memphis, 3/15/97 (East Region First Round at Austin, Texas) Th vs. Alabama, 3/22/97 (East Region Semifinal at Columbia, S.C.) Th vs. Memphis, 3/15/97 (East Region First Round at Austin, Texas) 750 vs. Memphis, 3/15/97 (East Region First Round at Austin, Texas) 727 vs. Memphis, 3/15/97 (East Region First Round at Austin, Texas) 727 vs. Memphis, 3/15/97 (East Region First Round at Notre Dame, Ind.) 730 vs. Alcorn State, 3/17/01 (Midwest Region Second Round at Notre Dame, Ind.) Fr vs. Sam Diego, 3/17/00 (Mideast Region First Round at Notre Dame, Ind.) 28 vs. Middle Tennessee, 3/23/04 25 24 vs. Purdue, 4/1/01 (National Championship at St. Louis, Mo.) 24 vs. Purdue, 3/30/03 (East Region Semifinal at Dayton, Ohio) Fr four times (last: vs. Alcorn State, 3/17/01 36 (Midwest Region First Round at Notre Dame, Ind.) 36 vs. Southwest Missouri State, 3/13/98 30 vs. Arizona State, 3/21/05 Fr (Tempe Region First Round at Lubbock, Texas) 30 vs. Arizona 3/23/03 (East Region First Round at Manhattan, Kan.) 380 <td>1 1</td>	1 1

ls Made

	36	vs. Alcorn State, 3/17/01 (Michae et Barrier, First Barriel et Natur Dama, Jud.)
	35	(Midwest Region First Round at Notre Dame, Ind.) vs. Memphis, 3/15/97 (East Region First Round at Austin, Texas)
	34	vs. Michigan, 3/19/01 (Midwest Region Second Round at Notre Dame, Ind.)
	32	vs. Alabama, 3/22/97 (East Region Semifinal at Columbia, S.C.)
	30	vs. Southwest Missouri State, 3/13/98 (Midwest Region First Round at Lubbock, Texas)
	Field Go	als Attempted
	71	at UCLA, 3/18/92
	70	(Midwest Region First Round at Westwood, Calif.) vs. Southwest Missouri State, 3/21/04
	67	(East Region First Round at Notre Dame, Ind.) vs. Minnesota, 3/16/94
		(East Region First Round at Notre Dame, Ind.)
		al Percentage (min. 20 made)
	.636 (28-44)	vs. San Diego, 3/17/00 (Mideast Region First Round at Notre Dame, Ind.)
	.593 (32-54)	vs. Alabama, 3/22/97 (East Region Semifinal at Columbia, S.C.)
	.558 (29-52)	vs. Vanderbilt, 3/26/01 (Midwest Region Final at Denver, Colo.)
	.553 (26-47)	vs. Middle Tennessee, 3/21/04 (East Region Second Round at Notre Dame, Ind.)
	.553 (26-47)	at LSU, 3/15/99 (West Region Second Round at Baton Rouge, La.)
		oint Field Goals Made
	8	four times (last: vs. Connecticut, 3/30/01 (National Semifinal at St. Louis, Mo.))
	6	twice (last: vs. Utah, 3/24/01
		(Midwest Region Semifinal at Denver, Colo.))
	23	vs. Southwest Missouri State, 3/21/04
		(East Region First Round at Notre Dame, Ind.)
	20	at Texas Tech, 3/17/96 (Midwest Region Second Round at Lubbock, Texas)
	18	vs. Michigan, 3/19/01 (Midward Barian Second Bound at Natva Dama, Ind.)
	18	(Midwest Region Second Round at Notre Dame, Ind.) vs. Purdue, 3/21/98 (Midwest Region Semifinal at Lubbock, Texas)
	17	at Tennessee, 3/17/02 (Midwest Region Second Round at Knoxville, Tenn.)
	Three-Po	oint Field Goal Percentage (min. 5 made)
	.750 (8-12)	vs. Alabama, 3/22/97 (East Region Semifinal at Columbia, S.C.)
	.727 (8-11)	vs. Connecticut, 3/30/01 (National Semifinal at St. Louis, Mo.)
	.500 (6-12)	vs. George Washington, 3/19/00 (Mideast Region Second Round at Notre Dame, Ind.)
	Free Th	rows Made
	33	vs. George Washington, 3/19/00 (Mideast Region Second Round
	28	at Notre Dame, Ind.) <i>(tied school record)</i> vs. Connecticut, 3/30/01 (National Semifinal at St. Louis, Mo.)
	25	vs. Purdue, 3/15/96 (Midwest Region First Round at Lubbock,
	24	Texas) vs. Arizona, 3/23/03 (East Region First Round at Manhattan, Kan.)
	23	at Texas, 3/17/97 (East Region Second Round at Austin, Texas)
	Free Th	rows Attempted
	45	vs. George Washington, 3/19/00 (Mideast Region Second Round at Notre Dame, Ind.)
	36	vs. Connecticut, 3/30/01 (National Semifinal at St. Louis, Mo.)
	36	vs. San Diego, 3/17/00 (Mideast Region First Round at Notre Dame, Ind.)
	32	vs. Purdue, 3/15/96
	30	(Midwest Region First Round at Lubbock, Texas) vs. Alcorn State, 3/17/01
	30	(Midwest Region First Round at Notre Dame, Ind.)
	Free Th	row Percentage (min. 15 made)
	.880 (22-25)	at UCLA, 3/18/92 (Midwest Region First Round at Westwood, Calif.)
	.864 (19-22)	vs. Southwest Missouri State, 3/21/04 (East Region First Round at Notre Dame, Ind.)
	.852 (23-27)	at Texas, 3/17/97 (East Region Second Round at Austin, Texas)
	.842 (16-19)	at Kansas State, 3/25/03

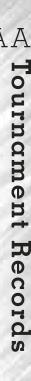
(East Region Second Round at Manhattan, Kan.)






- Most Points (Individual): 31 by Chamique Holdsclaw (Tennessee), 3/28/97 (National Semifinal at Cincinnati, Ohio)
- Most Points (Team, Game): 92 by UCLA, 3/18/92 (Midwest Region First Round at Westwood, Calif.)
- Most Points (Team, One Half): 56 (2nd) by UCLA, 3/18/92 (Midwest Region First Round at Westwood, Calif.)
- Fewest Points (Team, Game): 44 by New Mexico, 3/17/02 (Midwest Region First Round at Knoxville, Tenn.)
- Fewest Points (Team, One Half): 11 by New Mexico, 3/17/02 (Midwest Region First Round at Knoxville, Tenn.) (tied NCAA Midwest Region first & second round game record)
- Most Rebounds (Individual): 17 by Kelly Schumacher (Connecticut), 3/30/01 (National Semifinal at St. Louis, Mo.)
- Most Rebounds (Team): 64 by UCLA, 3/18/92 (Midwest Region First Round at Westwood, Calif.)
- Most Assists (Individual): 13 by Vanessa Wallace (Texas), 3/17/97 (East Region Second Round at Austin, Texas)
- Most Assists (Team): 23 by UCLA, 3/18/92 (Midwest Region First Round at Westwood, Calif.)
- Most Blocks (Individual): 6 by Tajama Abraham (George Washington), 3/24/97 (East Region Final at Columbia, S.C.)
- Most Blocks (Team): 7, twice (last: by Purdue, 3/15/96 (Midwest Region First Round at Lubbock, Texas))
- Most Steals (Individual): 6, three times (last: by Keisha McClinic (Middle Tennessee), 3/23/04 (East Region Second Round at Notre Dame, Ind.))
- Most Steals (Team): 17 by George Washington, 3/19/00 (Mideast Region Second Round at Notre Dame, Ind.)
- Most Field Goals Made (Individual): 13 by Chamique Holdsclaw (Tennessee), 3/28/97 (National Semifinal at Cincinnati, Ohio)
- Most Field Goals Made (Team): 34, twice (last: by Texas, 3/17/97 (East Region Second Round at Austin, Texas))
- Fewest Field Goals Made (Team): 15 by Alcorn State, 3/17/01 (Midwest Region First Round at Notre Dame, Ind.)
- Most Field Goals Attempted (Individual): 25 by Chamique Holdsclaw (Tennessee), 3/28/97 (National Semifinal at Cincinnati, Ohio)
- Most Field Goals Attempted (Team): 83 by UCLA, 3/18/92 (Midwest Region First Round at Westwood, Calif.)
- Fewest Field Goals Attempted (Team): 48 by Penn State, 3/27/04 (East Region Semifinal at Hartford, Conn.)
- Highest Field Goal Percentage (Individual min. 6 made): .875 (7-8) by Carla Littleton (Texas), 3/17/97 (East Region Second Round at Austin, Texas)
- Highest Field Goal Percentage (Team min. 20 made): .523 (34-65) by Texas, 3/17/97 (East Region Second Round at Austin, Texas)
- Lowest Field Goal Percentage (Team): .211 (15-71) by Alcorn State, 3/17/01 (Midwest Region First Round at Notre Dame, Ind.)

- Most Three-Point Field Goals Made (Individual): 7 by Laurie Koehn (Kansas State), 3/25/03 (East Region Second Round at Manhattan, Kan.)
- Most Three-Point Field Goals Made (Team): 9, twice (last: by Kansas State, 3/25/03 (East Region Second Round at Manhattan, Kan.))
- Fewest Three-Point Field Goals Made (Team): 1 by UCLA, 3/18/92 (Midwest Region First Round at Westwood, Calif.)
- Most Three-Point Field Goals Attempted (Individual): 17 by Laurie Koehn (Kansas State), 3/25/03 (East Region Second Round at Manhattan, Kan.)
- Most Three-Point Field Goals Attempted (Team): 41 by Alcom State, 3/17/01 (Midwest Region First Round at Notre Dame, Ind.)
- Fewest Three-Point Field Goals Attempted (Team): 5 by UCLA, 3/18/92 (Midwest Region First Round at Westwood, Calif.)
- Highest Three-Point Field Goal Percentage (Individual min. 3 made): .750 (3-4), three times (last: by Erika Valek (Purdue), 3/30/03 (East Region Semifinal at Dayton, Ohio)
- Highest Three-Point Field Goal Percentage (Team min. 5 made): .556 (5-6) by Purdue, 3/30/03 (East Region Semifinal at Dayton, Ohio)
- Lowest Three-Point Field Goal Percentage (Team): .080 (2-25) by Arizona, 3/23/03 (East Region First Round at Manhattan, Kan.)
- Most Free Throws Made (Individual): 10 by Amy Jalewalia (UCLA), 3/18/92 (Midwest Region First Round at Westwood, Calif.)
- Most Free Throws Made (Team): 27 by Tennessee, 3/17/02 (Midwest Region Second Round at Knoxville, Tenn.)
- Fewest Free Throws Made (Team): 3 by George Washington, 3/24/97 (East Region Final at Columbia, S.C.)
- Most Free Throws Attempted (Individual): 12, twice (last: by Petra Dubovcova (George Washington), 3/19/00 (Mideast Region Second Round at Notre Dame, Ind.))
- Most Free Throws Attempted (Team): 35, twice (last: by Tennessee, 3/17/02 (Midwest Region Second Round at Knoxville, Tenn.))
- Fewest Free Throws Attempted (Team): 9, twice (last: by Kansas State, 3/25/03 (East Region Second Round at Manhattan, Kan.))
- Highest Free Throw Percentage (Individual min. 6 made): 1.000 (6-6), five times (last: by Mia Fisher (UC Santa Barbara), 3/19/05 (Tempe Region First Round at Fresno, Calif.)
- Highest Free Throw Percentage (Team min. 15 made): .810 (17-21) by Southwest Missouri State, 3/13/98 (Midwest Region First Round at Lubbock, Texas)
- Lowest Free Throw Percentage (Team): .300 (3-10) by George Washington, 3/24/97 (East Region Final at Columbia, S.C.)







Le'Tania Severe scored 11 points and dished out six assists in a 2003 win at Arizona State.

ALASKA-ANCHORAGE

ALASI	XA-ANCHORAG		
	Dame leads 1-0 0-0, Away: 1-0, Ne	eutral: O	-0
<u>Date</u> 3/20/81 * North	<u>Site</u> Anchorage, Alaska * ern Lights Tournament	W	<u>Score</u> 59-58
ADRIA			
	leads 1-0		
	0-0, Away: 0-0, Ne	eutral: O	
<u>Date</u> 3/7/80 * - AIAW	<u>Site</u> Upland, Ind. * <i>Midwest Regional</i>	L	<u>Score</u> 59-73
ALAB			
Alaban	na leads 3-1		
Home:	0-1, Away: 0-1, Ne	eutral: 1	-1
<u>Date</u>	Site		<u>Score</u>
1/16/83	Notre Dame, Ind.	L	56-71
2/13/85	Tuscaloosa, Ala.	L	62-67
12/3/94	Irvine, Calif. *	L	87-105
3/22/97	Columbia, S.C. !	W	87-71
* - UCI/N	ewport Beach Marriott C	Classic	
! - NCAA	Tournament (East Regio	onal Semifi	nal)
ALCO	RN STATE		
	Dame leads 1-0		•
Date	1-0, Away: 0-0, Ne Site	eutral: U	
	Notre Dame, Ind.	w	<u>Score</u> 98-49
	Tournament (First Roun		30-43
ARIZO			
	Dame leads 3-1		
	1-0, Away: 0-1, Ne	eutral: 2	-0
Date	Site		Score
12/3/88	Richmond, Va. *	W (ot)	85-81
11/20/00	Notre Dame, Ind.	W	95-65
11/24/01	Tucson, Ariz.	L	70-72
3/23/03	Manhattan, Kan. ^	W	59-47
	ors Women's Classic		
A NCAZ	Tournament (First Pour	2	

^ – NCAA Tournament (First Round)

ARIZO	NA STATE		
	a State leads 2-1		
	0-0, Away: 1-1, Ne	utral: (0-1
<u>Date</u>	Site		Score
1/27/83	Tempe, Ariz.	L	57-82
12/7/02	Tempe, Ariz. *	W	81-52
3/21/05	Fresno, Calif. ^	L	61-70
	Zeneca Hoops for the Cur		11
	A Tournament (Second Ro	ouna)	
ARMY	,		
Notre I	Dame leads 1-0		
Home:	1-0, Away: 0-0, Ne	utral: (0-0
<u>Date</u>	<u>Site</u>		<u>Score</u>
11/26/01	Notre Dame, Ind.	W	89-57
AUBU	RN		
	Dame leads 1-0		
	0-0, Away: 0-0, Ne	utral	1-0
Date	Site		Score
11/14/04	Boulder, Colo. *	W	77-64
* - WBCA			
AIIGI	STANA		
	Dame leads 1-0 1-0, Away: 0-0, Ne		
Date	Site	uurai: (<u>Score</u>
1/13/83	Notre Dame, Ind.	W	87-66
	· · · · · · · · · · · · · · · · · · ·	vv	07-00
BALL	STATE		
	ate leads 2-1		
Home:	1-0, Away: 0-1, Ne	utral: (D-1
<u>Date</u>	Site		<u>Score</u>
2/11/81	Muncie, Ind.	L	61-79
3/6/81	Bloomington, Ind. *	L	69-76
1/28/82	Notre Dame, Ind.	W	60-57
$^{-}$ AIAW	State Tournament		
BOST	ON COLLEGE		
Notro	Dame leads 10.4		

Notre Dame leads 10-4 Home: 7-0, Away: 3-4

Home: 7-0, Away: 3-4, Neutral: 0-0				
<u>Date</u>	Site		Score	
12/30/83	Chestnut Hill, Mass. *	L	55-59	
1/6/96	Notre Dame, Ind.	W	80-51	
1/7/97	Chestnut Hill, Mass.	W	61-57	
2/12/97	Notre Dame, Ind.	W	91-64	
1/17/98	Chestnut Hill, Mass.	L	76-78	
12/30/98	Chestnut Hill, Mass.	L	65-78	
2/3/99	Notre Dame, Ind.	W	74-59	
2/5/00	Notre Dame, Ind.	W	72-59	
2/3/01	Chestnut Hill, Mass.	W	81-65	
2/10/02	Notre Dame, Ind.	W	60-44	
1/29/03	Chestnut Hill, Mass.	L	48-76	
1/31/04	Notre Dame, Ind.	W	52-50	
2/2/05	Notre Dame, Ind.	W	64-57	
2/15/05	Chestnut Hill, Mass.	W	54-47	
* – Nike C	hristmas Classic			
BOSTON UNIVERSITY				
Boston University leads 1-0 Home: 0-1, Away: 0-0, Neutral: 0-0				

B

Home: 0-1, Away: 0-0, Neutral: 0-0					
<u>Date</u>	Site		<u>Score</u>		
1/19/86	Notre Dame, Ind.	L	72-74		
BOWLING GREEN					

Notre Dame leads 2-0 Home: 1-0, Away: 1-0, Neutral: 0-0					
<u>Date</u>	Site		<u>Score</u>		
1/26/95	Notre Dame, Ind.	W	92-67		
11/23/96	Bowling Green, Ohio	W	85-70		
BRAD	LEY				
	Dame leads 1-0 0-0, Away: 1-0, Neı	utral: (D-O		
<u>Date</u>	Site		Score		
2/18/83	Peoria, Ill.	W	68-57		
BRIGHAM YOUNG					
Notre Dame leads 1-0					

Home: 0-0, Away: 0-0, Neutral: 1-0 DateSite12/5/87Green B* - Phoenix Classic Score Green Bay, Wis. * W 81-69

BROWN

	Dame leads 1-0 0-0, Away: 1-0, Ne	utral: O	-0		
<u>Date</u> 12/5/93 * – Brown	<u>Site</u> Providence, R.I. * PowerBar Tournament	w	<u>Score</u> 58-54		
BUTL	BUTLER				

Notre I	 Dame leads 19-6		
	10-3, Away: 7-3,		2-0
<u>Date</u>	Site		<u>Score</u>
12/1/80	Notre Dame, Ind.	L	51-60
12/10/81	Indianapolis, Ind.	L	58-67
12/2/82	Notre Dame, Ind.	W	80-73
1/30/85	Indianapolis, Ind.	W	79-40
2/28/85	Notre Dame, Ind.	W	99-36
1/29/86	Indianapolis, Ind.	W	91-40
2/26/86	Notre Dame, Ind.	W	77-48
1/21/89	Indianapolis, Ind.	W	61-40
3/5/89	Notre Dame, Ind.	W	88-65
1/9/90	Notre Dame, Ind.	W	74-59
2/13/90	Indianapolis, Ind.	W	59-46
3/10/90	Dayton, Ohio *	W	67-66
1/7/91	Indianapolis, Ind.	W	80-64
2/12/91	Notre Dame, Ind.	W	94-62
3/9/91	Dayton, Ohio *	W	62-52
1/23/92	Indianapolis, Ind.	L	63-77
2/22/92	Notre Dame, Ind.	W	79-70
1/30/93	Indianapolis, Ind.	L	70-82
3/4/93	Notre Dame, Ind.	L	69-80
1/22/94	Notre Dame, Ind.	L	62-65
2/10/94	Indianapolis, Ind.	W	82-80
2/10/95	Notre Dame, Ind.	W	68-56
11/18/97	Notre Dame, Ind.	W	71-65
11/18/98	Indianapolis, Ind.	W	71-60
12/1/99	Notre Dame, Ind.	W	77-57
* - MCC 1	Tournament		
~~~~			

#### CEDARVILLE

	ame leads 1-0 )-0, Away: 0-0, 1	Neutral:	1-0	
<u>Date</u>	Site		<u>Score</u>	
12/1/79	Upland, Ind. *	W	73-60	
* – Taylor Invitational				

#### **CENTRAL FLORIDA**

	Dame leads 0-0, Away:		Neutral:	0-0
<u>Date</u>	Site			<u>Score</u>
11-25-89	Orlando, Fla.	*	W	81-61
* – Rotary	v Classic			

#### **CENTRAL MICHIGAN**

Central Michigan leads 1-0 Home: 0-1, Away: 0-0, Neutal: 0-0						
<u>Date</u>	Site		<u>Score</u>			
12/21/83	Notre Dame, Ind.	L	69-72			
CHICAGO						
Notre Dame leads 1-0						

Home:	0-0, Away:	1-0,	Neutral:	0-0
<u>Date</u>	Site			<u>Score</u>
1/24/80	Chicago, Ill.		W	70-61

#### **CHICAGO STATE**

Notre Dame leads 2-0					
Home:	0-0, Away: 0-0, 1	Neutral: 2	2-0		
<u>Date</u>	Site		<u>Score</u>		
1/13/79	DeKalb, Ill. *	W	78-55		
1/11/80	DeKalb, Ill. #	W	68-61		
* – North	ern Illinois Tournamer	1t			
#– Huski	ie Invitational				

#### CINCINNATI

	Dame leads 1-0 1-0, Away: 0-0, No	eutral: (	0-0
<u>Date</u> 2/13/82	<u>Site</u> Notre Dame, Ind.	W	<u>Score</u> 67-58
CLAR	K		
Notre 1	Dame leads 1-0		

	1-0, Away: 0-0, N	eutral: (	)-0
<u>Date</u>	Site		<u>Score</u>
11/1/78	Notre Dame, Ind.	W	81-51



178

#### **CLEVELAND STATE**

Notre 1	Dame	leads	5-0		
Home:	3-0, A	way:	2-0,	Neutral:	0-0
Date	Site	-			S

<u>Date</u>	Site		Score
1/20/87	Notre Dame, Ind.	W	85-68
2/17/88	Cleveland, Ohio	W	87-69
1/9/95	Notre Dame, Ind.	W	90-66
2/16/95	Cleveland, Ohio	W (ot)	83-79
11/26/02	Notre Dame, Ind.	W	107-65

#### COLORADO

Colorado leads 3-0 Home: 0-0, Away: 0-1, Neutral: 0-2			
Score			
53-76			
70-91			
i) 63-67			

# - Seattle Times Husky Classic

#### ! – WBCA Classic

#### **COLORADO STATE**

Notre Dame leads 3-1 Home: 2-0, Away: 1-1, Neutral: 0-0			
Site		Score	
Fort Collins, Cold	). L	66-72	
Notre Dame, Ind.	W	46-45	
Fort Collins, Cold	. W	63-59	
Notre Dame, Ind.	W	69-47	
	<b>0, Away: 1-1,</b> <u>Site</u> Fort Collins, Colo Notre Dame, Ind. Fort Collins, Colo	<b>0, Away: I-1, Neutral:</b> <u>Site</u> Fort Collins, Colo. L Notre Dame, Ind. W Fort Collins, Colo. W	

#### CONCORDIA

	ame leads 1-0		•
	1-0, Away: 0-0, I	leutral: U	
<u>Date</u>	Site		Score
12/6/80	Notre Dame, Ind.	W	82-51
CONNI	ECTICUT		
Connec	ticut leads 17-4		
Home: 2	2-5, Away: 1-9, N	leutral: 1·	-3
<u>Date</u>	Site		<u>Score</u>
1/18/96	Notre Dame, Ind.	L	64-87
2/24/96	Storrs, Conn.	L	79-86
3/5/96	Storrs, Conn. *	L	54-71
2/9/97	Storrs, Conn.	L	49-72
3/4/97	Storrs, Conn. *	L	77-86
12/6/97	Notre Dame, Ind.	L	59-78
2/21/98	Storrs, Conn.	L	61-73
3/2/98	Piscataway, N.J. *	L	53-73
12/8/98	Notre Dame, Ind.	L	81-106
3/2/99	Piscataway, N.J. *	L	75-96
2/26/00	Hartford, Conn.	L	59-77
1/15/01	Notre Dame, Ind.	W	92-76
3/6/01	Storrs, Conn. *	L	76-78
3/30/01	St. Louis, Mo. #	W	90-75
1/21/02	Hartford, Conn.	L	53-80
1/20/03	Notre Dame, Ind.	L	52-73
2/23/03	Storrs, Conn.	L	59-77
1/13/04	Notre Dame, Ind.	W	66-51
1/12/05	Notre Dame, Ind.	L	50-67
1/30/05	Storrs, Conn.	W	65-59
3/7/05	Hartford, Conn. *	L	54-67
* – BIG EA	ST Tournament		
#-NCAA	Tournament (National	Semifinal)	

2/5/85

3/6/85

CREIG	HTON		
	Dame leads 1-0 0-0, Away: 0-0, Ne	utral: 1	-0
<u>Date</u> 1/9/82 * – Dial C	<u>Site</u> Minneapolis, Minn. * Classic	W	<u>Score</u> 69-48
DAVII	DSON		
	Dame leads 1-0 0-0, Away: 0-0, Ne Site Charlotte, N.C.	eutral: 1 W	-0 <u>Score</u> 85-37
DAYT	ON		
	Dame leads 22-6 10-3, Away: 11-3, 1	Neutral	: 1-0
<u>Date</u> 3/6/83 3/3/84	<u>Site</u> Notre Dame, Ind. Dayton, Ohio	W (ot) W	<u>Score</u> 68-64 63-57

w

W

Dayton, Ohio

Notre Dame, Ind.

1/19/89

2/2/89

2/15/90

3/6/90

1/3/91

2/14/91

1/29/92

2/20/92

3/13/92

81-66

72-57

Notre Dame, Ind.

Notre Dame, Ind.

Notre Dame, Ind.

Notre Dame, Ind.

Cincinnati, Ohio *


Detroit, Mich.

Detroit, Mich.

Detroit, Mich.

Detroit, Mich.

2/5/86	Notre Dame, Ind.	L	58-61
3/8/86	Dayton, Ohio	w	66-62
1/28/87	Notre Dame, Ind.	L	54-55
3/7/87	Dayton, Ohio	W	59-48
2/13/88	Notre Dame, Ind.	W	60-58
3/12/88		W	77-64
	Dayton, Ohio		
1/28/89	Notre Dame, Ind.	W	72-57
2/23/89	Dayton, Ohio	L	55-67
1/23/90	Dayton, Ohio	W	85-60
	Notre Dame, Ind.	W	
3/1/90			76-47
3/9/90	Dayton, Ohio *	W	67-59
1/21/91	Notre Dame, Ind.	W	79-49
2/28/91	Dayton, Ohio	L	76-79
3/8/91	Dayton, Ohio *	w	81-61
1/9/92	Notre Dame, Ind.	W (2ot)	76-70
2/8/92	Dayton, Ohio	L	62-63
3/12/92	Cincinnati, Ohio *	W	74-55
1/7/93	Dayton, Ohio	W	72-60
	-		
2/13/93	Notre Dame, Ind.	W	92-80
3/8/93	Notre Dame, Ind. *	L	74-78
1/4/94	Dayton, Ohio	W	63-55
1/2/95	Notre Dame, Ind.	W	80-63
12/13/03	Notre Dame, Ind.	W	78-41
12/9/04	Dayton, Ohio	W	65-39
* – MCC 1	Tournament		
DELA	VART		
	re leads 1-0		
Home:	0-0, Away: 0-0, N	eutral: O	1
Date	Site		Score
12/20/80	Philadelphia, Pa. *	L	56-70
	Holiday Tournament	_	
DEPAU	JL		
DoPaul	leads 14-9		
Ueruu	5-5, Away: 4-8, N	ll- 0	1
		eutral: U	
<u>Date</u>	Site		<u>Score</u>
			FO 00
1/30/79	Chicago, III.	L	53-82
	Chicago, Ill. Notre Dame, Ind.		53-82 55-60
2/27/82	Notre Dame, Ind.	L	55-60
2/27/82 2/27/83	Notre Dame, Ind. Chicago, Ill.	L W	55-60 52-50
2/27/82 2/27/83 1/21/84	Notre Dame, Ind. Chicago, Ill. Chicago, Ill.	L W L	55-60 52-50 46-62
2/27/82 2/27/83 1/21/84 1/30/84	Notre Dame, Ind. Chicago, Ill. Chicago, Ill. Notre Dame, Ind.	L W L W	55-60 52-50 46-62 78-62
2/27/82 2/27/83 1/21/84	Notre Dame, Ind. Chicago, Ill. Chicago, Ill.	L W L	55-60 52-50 46-62
2/27/82 2/27/83 1/21/84 1/30/84 1/27/85	Notre Dame, Ind. Chicago, Ill. Chicago, Ill. Notre Dame, Ind. Chicago, Ill.	L W L W L	55-60 52-50 46-62 78-62 64-72
2/27/82 2/27/83 1/21/84 1/30/84 1/27/85 2/24/85	Notre Dame, Ind. Chicago, Ill. Chicago, Ill. Notre Dame, Ind. Chicago, Ill. Notre Dame, Ind.	L W L W L W	55-60 52-50 46-62 78-62 64-72 68-57
2/27/82 2/27/83 1/21/84 1/30/84 1/27/85 2/24/85 1/26/86	Notre Dame, Ind. Chicago, Ill. Chicago, Ill. Notre Dame, Ind. Chicago, Ill. Notre Dame, Ind. Notre Dame, Ind.	L W L U W W W	55-60 52-50 46-62 78-62 64-72 68-57 55-53
2/27/82 2/27/83 1/21/84 1/30/84 1/27/85 2/24/85	Notre Dame, Ind. Chicago, Ill. Chicago, Ill. Notre Dame, Ind. Chicago, Ill. Notre Dame, Ind. Notre Dame, Ind. Chicago, Ill.	L W L W W W W	55-60 52-50 46-62 78-62 64-72 68-57
2/27/82 2/27/83 1/21/84 1/30/84 1/27/85 2/24/85 1/26/86	Notre Dame, Ind. Chicago, Ill. Chicago, Ill. Notre Dame, Ind. Chicago, Ill. Notre Dame, Ind. Notre Dame, Ind.	L W L U W W W	55-60 52-50 46-62 78-62 64-72 68-57 55-53
2/27/82 2/27/83 1/21/84 1/30/84 1/27/85 2/24/85 1/26/86 2/23/86 1/18/87	Notre Dame, Ind. Chicago, Ill. Chicago, Ill. Notre Dame, Ind. Chicago, Ill. Notre Dame, Ind. Notre Dame, Ind. Chicago, Ill. Notre Dame, Ind.	L W L W W W W	55-60 52-50 46-62 78-62 64-72 68-57 55-53 73-58
2/27/82 2/27/83 1/21/84 1/30/84 1/27/85 2/24/85 1/26/86 2/23/86 1/18/87 2/21/87	Notre Dame, Ind. Chicago, Ill. Chicago, Ill. Notre Dame, Ind. Chicago, Ill. Notre Dame, Ind. Chicago, Ill. Notre Dame, Ind. Chicago, Ill.	L W L W W W L W	55-60 52-50 46-62 78-62 64-72 68-57 55-53 73-58 68-80 53-44
2/27/82 2/27/83 1/21/84 1/30/84 1/27/85 2/24/85 1/26/86 2/23/86 1/18/87 2/21/87 1/20/88	Notre Dame, Ind. Chicago, Ill. Chicago, Ill. Notre Dame, Ind. Chicago, Ill. Notre Dame, Ind. Chicago, Ill. Notre Dame, Ind. Chicago, Ill. Chicago, Ill.	L W L W W W L W L L	55-60 52-50 46-62 78-62 64-72 68-57 55-53 73-58 68-80 53-44 77-80
2/27/82 2/27/83 1/21/84 1/30/84 1/27/85 2/24/85 1/26/86 2/23/86 1/18/87 2/21/87 1/20/88 2/28/88	Notre Dame, Ind. Chicago, Ill. Chicago, Ill. Notre Dame, Ind. Chicago, Ill. Notre Dame, Ind. Chicago, Ill. Notre Dame, Ind. Chicago, Ill. Chicago, Ill. Notre Dame, Ind.	L W L W W W L L L	55-60 52-50 46-62 78-62 64-72 68-57 55-53 73-58 68-80 53-44 77-80 68-69
2/27/82 2/27/83 1/21/84 1/30/84 1/27/85 2/24/85 1/26/86 2/23/86 1/18/87 2/21/87 1/20/88 2/28/88 1/24/89	Notre Dame, Ind. Chicago, Ill. Chicago, Ill. Notre Dame, Ind. Chicago, Ill. Notre Dame, Ind. Notre Dame, Ind. Chicago, Ill. Notre Dame, Ind. Chicago, Ill. Notre Dame, Ind. Chicago, Ill.	L W L W W W L W L L	55-60 52-50 46-62 78-62 64-72 68-57 55-53 73-58 68-80 53-44 77-80
2/27/82 2/27/83 1/21/84 1/30/84 1/27/85 2/24/85 1/26/86 2/23/86 1/18/87 2/21/87 1/20/88 2/28/88	Notre Dame, Ind. Chicago, Ill. Chicago, Ill. Notre Dame, Ind. Chicago, Ill. Notre Dame, Ind. Chicago, Ill. Notre Dame, Ind. Chicago, Ill. Chicago, Ill. Notre Dame, Ind.	L W L W W W L L L	55-60 52-50 46-62 78-62 64-72 68-57 55-53 73-58 68-80 53-44 77-80 68-69
2/27/82 2/27/83 1/21/84 1/30/84 1/27/85 2/24/85 1/26/86 2/23/86 1/18/87 2/21/87 1/20/88 2/28/88 1/24/89 3/24/89	Notre Dame, Ind. Chicago, Ill. Chicago, Ill. Notre Dame, Ind. Chicago, Ill. Amarillo, Texas *	L W L W W W L L L L	55-60 52-50 46-62 78-62 64-72 68-57 55-53 73-58 68-80 53-44 77-80 68-69 62-83 69-77
2/27/82 2/27/83 1/21/84 1/30/84 1/27/85 2/24/85 1/26/86 2/23/86 1/18/87 2/21/87 1/20/88 2/28/88 1/24/89 3/24/89 1/27/90	Notre Dame, Ind. Chicago, Ill. Chicago, Ill. Notre Dame, Ind. Chicago, Ill. Notre Dame, Ind. Notre Dame, Ind. Chicago, Ill. Notre Dame, Ind. Chicago, Ill. Notre Dame, Ind. Chicago, Ill. Amarillo, Texas * Notre Dame, Ind.	L W L W W U L L L L L L	55-60 52-50 46-62 78-62 68-57 55-53 73-58 68-80 53-44 77-80 68-89 62-83 69-77 64-71
2/27/82 2/27/83 1/21/84 1/30/84 1/27/85 2/24/85 1/26/86 2/23/86 1/18/87 2/21/87 1/20/88 2/28/88 1/24/89 3/24/89 1/27/90 1/11/91	Notre Dame, Ind. Chicago, Ill. Chicago, Ill. Notre Dame, Ind. Chicago, Ill. Amarillo, Texas * Notre Dame, Ind. Chicago, Ill.	L W L W W U L L L L L L W	55-60 52-50 46-62 78-62 64-72 68-72 55-53 73-58 68-80 53-44 77-80 68-69 62-83 69-77 64-71 81-66
2/27/82 2/27/83 1/21/84 1/30/84 1/27/85 2/24/85 1/26/86 2/23/86 1/18/87 2/21/87 1/20/88 2/28/88 1/24/89 3/24/89 3/24/89 1/27/90 1/11/91 2/11/92	Notre Dame, Ind. Chicago, Ill. Chicago, Ill. Notre Dame, Ind. Chicago, Ill. Notre Dame, Ind. Chicago, Ill. Notre Dame, Ind. Chicago, Ill. Chicago, Ill. Notre Dame, Ind. Chicago, Ill. Amarillo, Texas * Notre Dame, Ind. Chicago, Ill. Notre Dame, Ind.	L W L W W U L L L L L L L L L	$\begin{array}{c} 55{\text{-}}60\\ 52{\text{-}}50\\ 46{\text{-}}62\\ 78{\text{-}}62\\ 64{\text{-}}72\\ 68{\text{-}}57\\ 55{\text{-}}53\\ 73{\text{-}}58\\ 68{\text{-}}80\\ 53{\text{-}}44\\ 77{\text{-}}80\\ 68{\text{-}}69\\ 62{\text{-}}83\\ 69{\text{-}}77\\ 64{\text{-}}71\\ 81{\text{-}}66\\ 49{\text{-}}62\end{array}$
2/27/82 2/27/83 1/21/84 1/30/84 1/27/85 2/24/85 1/26/86 2/23/86 1/18/87 2/21/87 1/20/88 2/28/88 1/24/89 3/24/89 1/27/90 1/11/91	Notre Dame, Ind. Chicago, Ill. Chicago, Ill. Notre Dame, Ind. Chicago, Ill. Amarillo, Texas * Notre Dame, Ind. Chicago, Ill.	L W L W W U L L L L L L W	55-60 52-50 46-62 78-62 64-72 68-72 55-53 73-58 68-80 53-44 77-80 68-69 62-83 69-77 64-71 81-66
2/27/82 2/27/83 1/21/84 1/30/84 1/27/85 2/24/85 1/26/86 2/23/86 1/18/87 2/21/87 1/20/88 2/28/88 1/24/89 3/24/89 3/24/89 1/27/90 1/11/91 2/11/92	Notre Dame, Ind. Chicago, Ill. Chicago, Ill. Notre Dame, Ind. Chicago, Ill. Notre Dame, Ind. Chicago, Ill. Notre Dame, Ind. Chicago, Ill. Chicago, Ill. Notre Dame, Ind. Chicago, Ill. Amarillo, Texas * Notre Dame, Ind. Chicago, Ill. Notre Dame, Ind.	L W L W W U L L L L L L L L L	$\begin{array}{c} 55{\text{-}}60\\ 52{\text{-}}50\\ 46{\text{-}}62\\ 78{\text{-}}62\\ 64{\text{-}}72\\ 68{\text{-}}57\\ 55{\text{-}}53\\ 73{\text{-}}58\\ 68{\text{-}}80\\ 53{\text{-}}44\\ 77{\text{-}}80\\ 68{\text{-}}69\\ 62{\text{-}}83\\ 69{\text{-}}77\\ 64{\text{-}}71\\ 81{\text{-}}66\\ 49{\text{-}}62\end{array}$
2/27/82 2/27/83 1/21/84 1/30/84 1/27/85 2/24/85 1/26/86 2/23/86 1/18/87 2/21/87 1/20/88 2/28/88 1/24/89 3/24/89 1/27/90 1/11/91 2/11/92 1/25/93 1/11/94	Notre Dame, Ind. Chicago, Ill. Chicago, Ill. Notre Dame, Ind. Chicago, Ill. Notre Dame, Ind. Chicago, Ill. Notre Dame, Ind. Chicago, Ill. Notre Dame, Ind. Chicago, Ill. Amarillo, Texas * Notre Dame, Ind. Chicago, Ill. Notre Dame, Ind. Chicago, Ill. Notre Dame, Ind. Chicago, Ill. Notre Dame, Ind.	L W L W W U L L L L L L W L L W	55-60 52-50 46-62 78-62 68-57 55-53 73-58 68-80 53-44 77-80 68-69 62-83 69-77 64-71 81-66 49-62 55-71 77-63
2/27/82 2/27/83 1/21/84 1/30/84 1/27/85 2/24/85 1/26/86 2/23/86 1/18/87 1/20/88 2/28/88 1/24/89 3/24/89 1/27/90 1/11/91 2/11/92 1/25/93 1/11/94 1/16/95	Notre Dame, Ind. Chicago, Ill. Chicago, Ill. Notre Dame, Ind. Chicago, Ill. Notre Dame, Ind. Chicago, Ill. Notre Dame, Ind. Chicago, Ill. Notre Dame, Ind. Chicago, Ill. Amarillo, Texas * Notre Dame, Ind. Chicago, Ill. Notre Dame, Ind. Chicago, Ill. Notre Dame, Ind. Chicago, Ill. Notre Dame, Ind. Chicago, Ill. Notre Dame, Ind. Chicago, Ill.	L W L W W U L L L L L L W L L W L	55-60 52-50 46-62 78-62 68-57 55-53 73-58 68-80 53-44 77-80 68-69 62-83 69-77 64-71 81-66 49-62 55-71 77-63 87-96
2/27/82 2/27/83 1/21/84 1/30/84 1/27/85 2/24/85 1/26/86 2/23/86 1/18/87 2/21/87 1/20/88 2/28/88 1/24/89 3/24/89 1/27/90 1/11/91 2/11/92 1/25/93 1/11/94 1/16/95 12/31/01	Notre Dame, Ind. Chicago, Ill. Chicago, Ill. Notre Dame, Ind. Chicago, Ill. Notre Dame, Ind. Chicago, Ill. Notre Dame, Ind. Chicago, Ill. Notre Dame, Ind. Chicago, Ill. Amarillo, Texas * Notre Dame, Ind. Chicago, Ill. Notre Dame, Ind.	L W L W W U L L L L L W L L W L W	$\begin{array}{c} 55{\text{-}}60\\ 52{\text{-}}50\\ 46{\text{-}}62\\ 78{\text{-}}62\\ 64{\text{-}}52\\ 55{\text{-}}53\\ 73{\text{-}}58\\ 68{\text{-}}80\\ 53{\text{-}}44\\ 77{\text{-}}80\\ 68{\text{-}}69\\ 62{\text{-}}83\\ 69{\text{-}}77\\ 64{\text{-}}71\\ 81{\text{-}}66\\ 49{\text{-}}62\\ 55{\text{-}}71\\ 81{\text{-}}66\\ 49{\text{-}}62\\ 55{\text{-}}71\\ 87{\text{-}}96\\ 79{\text{-}}50\\ \end{array}$
2/27/82 2/27/83 1/21/84 1/30/84 1/27/85 2/24/85 1/26/86 2/23/86 1/18/87 2/21/87 2/21/87 1/20/88 2/28/88 1/24/89 3/24/89 1/27/90 1/11/91 2/11/92 1/25/93 1/11/94 1/16/95 12/31/01 12/11/02	Notre Dame, Ind. Chicago, Ill. Chicago, Ill. Notre Dame, Ind. Chicago, Ill. Notre Dame, Ind. Chicago, Ill. Notre Dame, Ind. Chicago, Ill. Notre Dame, Ind. Chicago, Ill. Amarillo, Texas * Notre Dame, Ind. Chicago, Ill. Notre Dame, Ind. Chicago, Ill. Notre Dame, Ind. Chicago, Ill. Notre Dame, Ind. Chicago, Ill. Notre Dame, Ind. Chicago, Ill.	L W L W W U L L L L L L W L L W L	55-60 52-50 46-62 78-62 68-57 55-53 73-58 68-80 53-44 77-80 68-69 62-83 69-77 64-71 81-66 49-62 55-71 77-63 87-96
2/27/82 2/27/83 1/21/84 1/30/84 1/27/85 2/24/85 1/26/86 2/23/86 1/18/87 2/21/87 1/20/88 2/28/88 1/24/89 3/24/89 1/27/90 1/11/91 2/11/92 1/25/93 1/11/94 1/16/95 12/31/01	Notre Dame, Ind. Chicago, Ill. Chicago, Ill. Notre Dame, Ind. Chicago, Ill. Notre Dame, Ind. Chicago, Ill. Notre Dame, Ind. Chicago, Ill. Notre Dame, Ind. Chicago, Ill. Amarillo, Texas * Notre Dame, Ind. Chicago, Ill. Notre Dame, Ind.	L W L W W U L L L L L W L L W L W	$\begin{array}{c} 55{\text{-}}60\\ 52{\text{-}}50\\ 46{\text{-}}62\\ 78{\text{-}}62\\ 64{\text{-}}52\\ 55{\text{-}}53\\ 73{\text{-}}58\\ 68{\text{-}}80\\ 53{\text{-}}44\\ 77{\text{-}}80\\ 68{\text{-}}69\\ 62{\text{-}}83\\ 69{\text{-}}77\\ 64{\text{-}}71\\ 81{\text{-}}66\\ 49{\text{-}}62\\ 55{\text{-}}71\\ 81{\text{-}}66\\ 49{\text{-}}62\\ 55{\text{-}}71\\ 87{\text{-}}96\\ 79{\text{-}}50\\ \end{array}$
2/27/82 2/27/83 1/21/84 1/30/84 1/27/85 2/24/85 1/26/86 2/23/86 1/18/87 2/21/87 2/21/87 2/21/87 2/21/87 2/28/88 1/24/89 3/24/89 3/24/89 1/27/90 1/11/91 2/11/92 1/25/93 1/11/94 1/16/95 12/31/01 12/11/02 * - NWIT	Notre Dame, Ind. Chicago, Ill. Chicago, Ill. Notre Dame, Ind. Chicago, Ill. Notre Dame, Ind. Chicago, Ill. Notre Dame, Ind. Chicago, Ill. Notre Dame, Ind. Chicago, Ill. Amarillo, Texas * Notre Dame, Ind. Chicago, Ill. Notre Dame, Ind. Chicago, Ill.	L W L W W U L L L L L W L L W L W	$\begin{array}{c} 55{\text{-}}60\\ 52{\text{-}}50\\ 46{\text{-}}62\\ 78{\text{-}}62\\ 64{\text{-}}52\\ 55{\text{-}}53\\ 73{\text{-}}58\\ 68{\text{-}}80\\ 53{\text{-}}44\\ 77{\text{-}}80\\ 68{\text{-}}69\\ 62{\text{-}}83\\ 69{\text{-}}77\\ 64{\text{-}}71\\ 81{\text{-}}66\\ 49{\text{-}}62\\ 55{\text{-}}71\\ 81{\text{-}}66\\ 49{\text{-}}62\\ 55{\text{-}}71\\ 87{\text{-}}96\\ 79{\text{-}}50\\ \end{array}$
2/27/82 2/27/83 1/21/84 1/30/84 1/27/85 2/24/85 1/26/86 2/23/86 1/18/87 1/20/88 2/28/88 1/24/89 3/24/89 1/27/90 1/11/91 2/11/92 1/25/93 1/11/94 1/16/95 12/31/01 12/11/02 * – NWIT DETRE	Notre Dame, Ind. Chicago, Ill. Chicago, Ill. Notre Dame, Ind. Chicago, Ill. Notre Dame, Ind. Chicago, Ill. Notre Dame, Ind. Chicago, Ill. Notre Dame, Ind. Chicago, Ill. Amarillo, Texas * Notre Dame, Ind. Chicago, Ill. Notre Dame, Ind. Chicago, Ill.	L W L W W U L L L L L W L L W L W	$\begin{array}{c} 55{\text{-}}60\\ 52{\text{-}}50\\ 46{\text{-}}62\\ 78{\text{-}}62\\ 64{\text{-}}52\\ 55{\text{-}}53\\ 73{\text{-}}58\\ 68{\text{-}}80\\ 53{\text{-}}44\\ 77{\text{-}}80\\ 68{\text{-}}69\\ 62{\text{-}}83\\ 69{\text{-}}77\\ 64{\text{-}}71\\ 81{\text{-}}66\\ 49{\text{-}}62\\ 55{\text{-}}71\\ 81{\text{-}}66\\ 49{\text{-}}62\\ 55{\text{-}}71\\ 87{\text{-}}96\\ 79{\text{-}}50\\ \end{array}$
2/27/82 2/27/83 1/21/84 1/30/84 1/27/85 2/24/85 1/26/86 2/23/86 2/23/86 1/18/87 2/21/87 1/20/88 2/28/88 1/24/89 3/24/89 1/27/90 1/11/91 2/11/92 1/25/93 1/11/94 1/16/95 12/31/01 12/11/02 * - NWIT DETR( Notre I	Notre Dame, Ind. Chicago, Ill. Chicago, Ill. Notre Dame, Ind. Chicago, Ill.	L W L W W W L L L L L W L L W L L W L L	55-60 52-50 46-62 78-62 64-72 55-53 73-58 68-80 53-44 77-80 68-69 62-83 69-77 64-71 81-66 81-66 81-62 55-71 77-63 87-96 79-50 59-75
2/27/82 2/27/83 1/21/84 1/30/84 1/27/85 2/24/85 1/26/86 2/23/86 2/23/86 1/18/87 2/21/87 1/20/88 2/28/88 1/24/89 3/24/89 1/27/90 1/11/91 2/11/92 1/25/93 1/11/94 1/16/95 12/31/01 12/11/02 * - NWIT DETRO Notre I Home:	Notre Dame, Ind. Chicago, Ill. Chicago, Ill. Notre Dame, Ind. Chicago, Ill.	L W L W W W L L L L L W L L W L L W L L	55-60 52-50 46-62 78-62 64-72 68-57 55-53 73-58 68-80 53-44 77-80 68-69 62-83 69-77 64-71 81-66 81-66 81-66 255-71 77-63 87-96 79-50 59-75
2/27/82 2/27/83 1/21/84 1/30/84 1/27/85 2/24/85 1/26/86 2/23/86 2/23/86 1/18/87 2/21/87 1/20/88 2/28/88 1/24/89 3/24/89 3/24/89 3/24/89 3/24/89 3/24/89 3/24/89 3/24/89 3/24/89 3/24/89 3/24/89 1/27/90 1/11/91 2/11/92 1/25/93 1/11/94 1/16/95 12/31/01 12/11/02 * - NWIT DETR( Notre I Home: Date	Notre Dame, Ind. Chicago, Ill. Chicago, Ill. Notre Dame, Ind. Chicago, Ill.	L W L W W W U L L L L L L L L L L L L L	55-60 52-50 46-62 78-62 64-72 68-57 55-53 73-58 68-80 53-44 77-80 68-69 62-83 69-77 64-71 81-66 49-62 55-71 77-63 87-96 79-50 59-75
2/27/82 2/27/83 1/21/84 1/30/84 1/27/85 2/24/85 1/26/86 2/23/86 2/23/86 1/18/87 2/21/87 1/20/88 2/28/88 1/24/89 3/24/89 1/27/90 1/11/91 2/11/92 1/25/93 1/11/94 1/16/95 12/31/01 12/11/02 * - NWIT DETRO Notre I Home:	Notre Dame, Ind. Chicago, Ill. Chicago, Ill. Notre Dame, Ind. Chicago, Ill.	L W L W W W L L L L L W L L W L L W L L	55-60 52-50 46-62 78-62 64-72 68-57 55-53 73-58 68-80 53-44 77-80 68-69 62-83 69-77 64-71 81-66 81-66 81-66 255-71 77-63 87-96 79-50 59-75
2/27/82 2/27/83 1/21/84 1/30/84 1/27/85 2/24/85 1/26/86 2/23/86 2/23/86 1/18/87 2/21/87 1/20/88 2/28/88 1/24/89 3/24/89 3/24/89 3/24/89 3/24/89 3/24/89 3/24/89 3/24/89 3/24/89 3/24/89 3/24/89 1/27/90 1/11/91 2/11/92 1/25/93 1/11/94 1/16/95 12/31/01 12/11/02 * - NWIT DETR( Notre I Home: Date	Notre Dame, Ind. Chicago, Ill. Chicago, Ill. Notre Dame, Ind. Chicago, Ill.	L W L W W W U L L L L L L L L L L L L L	55-60 52-50 46-62 78-62 64-72 68-57 55-53 73-58 68-80 53-44 77-80 68-69 62-83 69-77 64-71 81-66 49-62 55-71 77-63 87-96 79-50 59-75
2/27/82 2/27/83 1/21/84 1/30/84 1/27/85 2/24/85 1/26/86 2/23/86 1/18/87 2/21/87 1/20/88 2/28/88 1/24/89 3/24/89 1/27/90 1/11/91 2/11/92 1/25/93 1/11/94 1/16/95 12/31/01 12/11/02 * - NWIT DETRO Notre I Hone: Date 1/21/83	Notre Dame, Ind. Chicago, Ill. Chicago, Ill. Notre Dame, Ind. Chicago, Ill.	L W L W W W U L L L L L L L L U U U L U U U U	55-60 52-50 46-62 78-62 68-57 55-53 73-58 68-80 53-44 77-80 68-69 62-83 69-77 64-71 81-66 49-62 55-71 77-63 87-96 79-50 59-75
2/27/82 2/27/83 1/21/84 1/30/84 1/27/85 2/24/85 1/26/86 2/23/86 1/18/87 1/20/88 2/28/88 1/24/89 3/24/89 3/24/89 1/27/90 1/11/91 2/11/92 1/25/93 1/11/94 1/16/95 12/31/01 12/11/02 * - NWIT <b>DETR</b> ( Notre I Home: Date 1/21/83 2/14/84 2/18/84	Notre Dame, Ind. Chicago, Ill. Chicago, Ill. Notre Dame, Ind. Chicago, Ill. Notre Dame, Ind. Chicago, Ill. Notre Dame, Ind. Chicago, Ill. Notre Dame, Ind. Chicago, Ill. Amarillo, Texas * Notre Dame, Ind. Chicago, Ill. Notre Dame, Ind. Chicago, Ill.	L W L W W W U L L L L L L L U U U U U U	55-60 52-50 46-62 78-62 68-57 55-53 73-58 68-80 53-44 77-80 68-69 62-83 69-77 64-71 81-66 49-62 55-71 81-66 49-62 55-71 87-96 79-50 59-75
2/27/82 2/27/83 1/21/84 1/30/84 1/27/85 2/24/85 1/26/86 2/23/86 2/23/86 1/18/87 2/21/87 1/20/88 2/28/88 1/24/89 3/24/89 3/24/89 1/27/90 1/11/91 2/11/92 1/25/93 1/11/94 1/16/95 12/31/01 12/11/02 * - NWIT <b>DETTRO</b> <b>Notre I</b> Home: Date 1/21/83 2/14/84 2/18/84 1/19/85	Notre Dame, Ind. Chicago, Ill. Chicago, Ill. Notre Dame, Ind. Chicago, Ill.	L W L W W W W U L L L L L L U U L L U U U L U U U U	55-60 52-50 46-62 78-62 64-72 55-53 73-58 68-80 53-44 77-80 68-69 62-83 69-77 64-71 81-66 49-62 55-71 77-63 87-96 79-50 59-75
2/27/82 2/27/83 1/21/84 1/30/84 1/27/85 2/24/85 1/26/86 2/23/86 2/23/86 1/18/87 2/21/87 1/20/88 2/28/88 1/24/89 3/24/89 3/24/89 3/24/89 3/24/89 3/24/89 3/24/89 3/24/89 3/24/89 3/24/89 1/27/90 1/11/91 2/11/92 1/25/93 1/11/94 1/16/95 12/31/01 12/11/02 * - NWIT <b>DETR(</b> <b>Notre I</b> Home: Date 1/21/83 2/14/84 1/19/85 2/17/85	Notre Dame, Ind. Chicago, Ill. Chicago, Ill. Notre Dame, Ind. Chicago, Ill. Notre Dame, Ind. Detroit, Mich. Detroit, Mich. Notre Dame, Ind.	L W L W W W W L L L L L L L L L L L L L	55-60 52-50 46-62 78-62 64-72 68-57 55-53 73-58 68-80 53-44 77-80 68-69 62-83 69-77 64-71 81-66 49-62 55-71 77-63 87-96 79-50 59-75
2/27/82 2/27/83 1/21/84 1/30/84 1/27/85 2/24/85 1/26/86 2/23/86 2/23/86 1/18/87 2/21/87 1/20/88 2/28/88 1/24/89 3/24/89 3/24/89 3/24/89 3/24/89 1/27/90 1/11/91 2/11/92 1/25/93 1/11/94 1/16/95 12/31/01 12/11/02 * - NWIT <b>DETR</b> ( <b>Notre I</b> Home: Date 1/21/83 2/14/84 1/19/85 2/17/85 1/17/86	Notre Dame, Ind. Chicago, Ill. Chicago, Ill. Notre Dame, Ind. Chicago, Ill. Amarillo, Texas * Notre Dame, Ind. Chicago, Ill. Notre Dame, Ind. Notre Dame, Ind. Notre Dame, Ind. Notre Dame, Ind. Notre Dame, Ind. Notre Dame, Ind.	L W L W W W W L L L L L L L L L L L L V V L L W L L W L V V L W V L V W V V V V	55-60 52-50 46-62 78-62 64-72 68-57 55-53 73-58 68-80 53-44 77-80 68-69 62-83 69-77 64-71 81-66 49-62 55-71 77-63 87-96 79-50 59-75
2/27/82 2/27/83 1/21/84 1/30/84 1/27/85 2/24/85 1/26/86 2/23/86 1/18/87 1/20/88 2/28/88 1/24/89 3/24/89 1/27/90 1/11/91 2/11/92 1/25/93 1/11/94 1/16/95 12/31/01 12/11/02 * - NWIT DETEC Notre I Hone: Date 1/21/83 2/14/84 2/18/84 2/18/85 2/17/85	Notre Dame, Ind. Chicago, Ill. Chicago, Ill. Notre Dame, Ind. Chicago, Ill. Notre Dame, Ind. Notre Dame, Ind. Detroit, Mich. Notre Dame, Ind. Detroit, Mich.	L W L W W W U L L L L L L L U U L L U U U L U U U L U U U U U U U U U U U U U U U U U U U U	55-60 52-50 46-62 78-62 64-72 55-53 73-58 68-80 53-44 77-80 68-69 62-83 69-77 64-71 81-66 49-62 55-71 77-63 87-96 79-50 59-75
2/27/82 2/27/83 1/21/84 1/30/84 1/27/85 2/24/85 1/26/86 2/23/86 2/23/86 1/18/87 2/21/87 1/20/88 2/28/88 1/24/89 3/24/89 3/24/89 3/24/89 3/24/89 1/27/90 1/11/91 2/11/92 1/25/93 1/11/94 1/16/95 12/31/01 12/11/02 * - NWIT <b>DETR</b> ( <b>Notre I</b> Home: Date 1/21/83 2/14/84 1/19/85 2/17/85 1/17/86	Notre Dame, Ind. Chicago, Ill. Chicago, Ill. Notre Dame, Ind. Chicago, Ill. Amarillo, Texas * Notre Dame, Ind. Chicago, Ill. Notre Dame, Ind. Notre Dame, Ind. Notre Dame, Ind. Notre Dame, Ind. Notre Dame, Ind. Notre Dame, Ind.	L W L W W W W L L L L L L L L L L L L V V L L W L L W L V V L W V L V W V V V V	55-60 52-50 46-62 78-62 64-72 68-57 55-53 73-58 68-80 53-44 77-80 68-69 62-83 69-77 64-71 81-66 49-62 55-71 77-63 87-96 79-50 59-75
2/27/82 2/27/83 1/21/84 1/30/84 1/27/85 2/24/85 1/26/86 2/23/86 1/18/87 1/20/88 2/28/88 1/24/89 3/24/89 1/27/90 1/11/91 2/11/92 1/25/93 1/11/94 1/16/95 12/31/01 12/11/02 * - NWIT DETEC Notre I Hone: Date 1/21/83 2/14/84 2/18/84 2/18/85 2/17/85	Notre Dame, Ind. Chicago, Ill. Chicago, Ill. Notre Dame, Ind. Chicago, Ill. Notre Dame, Ind. Notre Dame, Ind. Detroit, Mich. Notre Dame, Ind. Detroit, Mich.	L W L W W W U L L L L L L L U U L L U U U L U U U U U U U U U U U U U U U U U U U U	55-60 52-50 46-62 78-62 64-72 55-53 73-58 68-80 53-44 77-80 68-69 62-83 69-77 64-71 81-66 49-62 55-71 77-63 87-96 79-50 59-75



Danielle Green posted a double-double with 20 points and 15 rebounds as Notre Dame defeated No. 6 Duke in 1998.

1/14/93	Notre Dame, Ind.	W	80-55
2/20/93	Detroit, Mich.	W	68-55
1/29/94	Notre Dame, Ind.	W	80-67
2/24/94	Detroit, Mich.	W	87-76
1/14/95	Detroit, Mich.	W	67-65
2/25/95	Notre Dame, Ind.	W	83-62
* - MCC 1	lournament		
DUKE			-42
	Dame leads 4-1		7.58
	2-0, Awαy: 1-1, Ne	utral:	L-O
<u>Date</u>	Site		<u>Score</u>
3/22/86	Amarillo, Texas *	W	74-67
2/6/88	Durham, N.C.	W	78-66
11/22/97	Durham, N.C.	L	62-80
11/21/98	Notre Dame, Ind.	W	84-57
11/17/04 * – <i>NWIT</i>	Notre Dame, Ind. ^	W	76-65
^ - Presec	ason WNIT (Semifinal)		
DUQU	ESNE		1.12
Notre I	Dame leads 2-0		
		و دامسارد	10
Home:	1-0, Away: 1-0, Ne	utral: (	
Home: Date	1-0, Away: 1-0, Ne <u>Site</u>		Score
<b>Home:</b> <u>Dαte</u> 2/6/93	1-0, Away: 1-0, Ne <u>Site</u> Notre Dame, Ind.	w	<u>Score</u> 95-67
Home: <u>Date</u> 2/6/93 3/1/93	<b>1-0, Away: 1-0, Ne</b> <u>Site</u> Notre Dame, Ind. Pittsburgh, Pa.		Score
Home: <u>Date</u> 2/6/93 3/1/93	1-0, Away: 1-0, Ne <u>Site</u> Notre Dame, Ind.	w	<u>Score</u> 95-67
Home: <u>Date</u> 2/6/93 3/1/93 EAST Notre Ι	1-0, Away: 1-0, Ne Site Notre Dame, Ind. Pittsburgh, Pa. CAROLINA Dame leads 2-0	w w	<u>Score</u> 95-67 91-63
Home: Date 2/6/93 3/1/93 EAST Notre I Home:	1-0, Away: 1-0, Ne Site Notre Dame, Ind. Pittsburgh, Pa. CAROLINA Dame leads 2-0 1-0, Away: 1-0, Ne	w w	<u>Score</u> 95-67 91-63
Home: Date 2/6/93 3/1/93 EAST Notre I Home: Date	1-0, Away: 1-0, Ne <u>Site</u> Notre Dame, Ind. Pittsburgh, Pa. CAROLINA Dame leads 2-0 1-0, Away: 1-0, Ne <u>Site</u>	W W	<u>Score</u> 95-67 91-63 <b>)-0</b> <u>Score</u>
Home: <u>Date</u> 2/6/93 3/1/93 <b>EAST</b> <b>Notre I</b> Home: <u>Date</u> 12/30/82	1-0, Away: 1-0, Ne <u>Site</u> Notre Dame, Ind. Pittsburgh, Pa. CAROLINA Dame leads 2-0 1-0, Away: 1-0, Ne <u>Site</u> Notre Dame, Ind.	W W utral: ( W	Score 95-67 91-63 <b>D-0</b> Score 52-50
Home: <u>Date</u> 2/6/93 3/1/93 <b>EAST</b> <b>Notre I</b> Home: <u>Date</u> 12/30/82 1/5/84	1-0, Away: 1-0, Ne <u>Site</u> Notre Dame, Ind. Pittsburgh, Pa. <b>CAROLINA</b> Dame leads 2-0 1-0, Away: 1-0, Ne <u>Site</u> Notre Dame, Ind. Greenville, N.C.	W W	<u>Score</u> 95-67 91-63 <b>)-0</b> <u>Score</u>
Home: <u>Date</u> 2/6/93 3/1/93 <b>EAST</b> <b>Notre I</b> Home: <u>Date</u> 12/30/82 1/5/84 <b>EASTE</b>	1-0, Away: 1-0, Ne Site Notre Dame, Ind. Pittsburgh, Pa. CAROLINA Dame leads 2-0 1-0, Away: 1-0, Ne Site Notre Dame, Ind. Greenville, N.C. CRN MICHIGAN	W W utral: ( W	Score 95-67 91-63 <b>D-0</b> Score 52-50
Home: <u>Date</u> 2/6/93 3/1/93 EAST Notre I Home: <u>Date</u> 12/30/82 1/5/84 EASTH Notre I	1-0, Away: 1-0, Ne Site Notre Dame, Ind. Pittsburgh, Pa. CAROLINA Dame leads 2-0 1-0, Away: 1-0, Ne Site Notre Dame, Ind. Greenville, N.C. CRN MICHIGAN Dame leads 2-0	w w w w	Score 95-67 91-63 <b>D-0</b> <u>Score</u> 52-50 66-50
Home: Date 2/6/93 3/1/93 EAST Notre I Home: Date 12/30/82 1/5/84 EASTE Notre I Home:	1-0, Away: 1-0, Ne Site Notre Dame, Ind. Pittsburgh, Pa. CAROLINA Dame leads 2-0 1-0, Away: 1-0, Ne Site Notre Dame, Ind. Greenville, N.C. CRN MICHIGAN Dame leads 2-0 1-0, Away: 1-0, Ne	w w w w	Score 95-67 91-63 D-0 Score 52-50 66-50
Home: <u>Date</u> 2/6/93 3/1/93 <b>EAST</b> <b>Notre I</b> Home: <u>Date</u> <b>Notre I</b> Home: <u>Date</u>	1-0, Away: 1-0, Ne <u>Site</u> Notre Darne, Ind. Pittsburgh, Pa. <b>CAROLINA</b> Dame leads 2-0 1-0, Away: 1-0, Ne <u>Site</u> Notre Darne, Ind. Greenville, N.C. <b>CRN MICHIGAN</b> Dame leads 2-0 1-0, Away: 1-0, Ne <u>Site</u>	W w utral: ( W W	Score 95-67 91-63 D-0 Score 52-50 66-50 D-0 Score
Home: <u>Date</u> 2/6/93 3/1/93 <b>EAST</b> <b>Notre I</b> Home: <u>Date</u> 12/30/82 1/5/84 <b>EASTI</b> Notre I Home: <u>Date</u> 12/15/82	1-0, Away: 1-0, Ne Site Notre Dame, Ind. Pittsburgh, Pa. CAROLINA Dame leads 2-0 1-0, Away: 1-0, Ne Site Notre Dame, Ind. Greenville, N.C. CRN MICHIGAN Dame leads 2-0 1-0, Away: 1-0, Ne Site Notre Dame, Ind.	w w w w	Score 95-67 91-63 D-0 Score 52-50 66-50 D-0 Score 75-58
Home: <u>Date</u> 2/6/93 3/1/93 <b>EAST</b> <b>Notre I</b> Home: <u>Date</u> <b>Notre I</b> Home: <u>Date</u>	1-0, Away: 1-0, Ne <u>Site</u> Notre Darne, Ind. Pittsburgh, Pa. <b>CAROLINA</b> Dame leads 2-0 1-0, Away: 1-0, Ne <u>Site</u> Notre Darne, Ind. Greenville, N.C. <b>CRN MICHIGAN</b> Dame leads 2-0 1-0, Away: 1-0, Ne <u>Site</u>	W W W W W W W W	Score 95-67 91-63 D-0 Score 52-50 66-50 D-0 Score
Home: <u>Date</u> 2/6/93 3/1/93 <b>EAST</b> <b>Notre I</b> Home: <u>Date</u> 12/30/82 1/5/84 <b>EASTI</b> Notre I Home: <u>Date</u> 12/15/82	1-0, Away: 1-0, Ne Site Notre Dame, Ind. Pittsburgh, Pa. CAROLINA Dame leads 2-0 1-0, Away: 1-0, Ne Site Notre Dame, Ind. Greenville, N.C. CRN MICHIGAN Dame leads 2-0 1-0, Away: 1-0, Ne Site Notre Dame, Ind.	W W W W W W W W	Score 95-67 91-63 D-0 Score 52-50 66-50 D-0 Score 75-58

#### 2005-06 WOMEN'S BASKETBALL

76-67

71-57

99-58

86-72

87-53

87-62

86-70

66-58

85-44

W

W

W

W

W

W

W

W

W

# All-Time

Series



Notre Dame pulled out a one-point win over Illinois State in 1983, thanks to a team-high 14 points from Laura Dougherty.

#### **EVANSVILLE**

## Notre Dame leads 18-1

Home: 9	-0, Away: 8-1,	Neutral:	1-0
<u>Date</u>	Site		<u>Score</u>
1/27/84	Notre Dame, Ind.	W	77-56
3/10/84	Evansville, Ind.	W	80-68
2/1/85	Notre Dame, Ind.	W	74-53
3/3/85	Evansville, Ind.	W	72-70
2/2/86	Evansville, Ind.	W	76-55
2/28/86	Notre Dame, Ind.	W	73-57
1/12/89	Evansville, Ind.	W	75-65
2/9/89	Notre Dame, Ind.	W	71-55
3/10/89	Dayton, Ohio *	W	75-66
1/29/90	Notre Dame, Ind.	W	79-45
2/3/90	Evansville, Ind.	W	70-58
11/26/90	Notre Dame, Ind.	W	83-65
2/2/91	Evansville, Ind.	W	73-56
2/13/92	Notre Dame, Ind.	W	78-62
2/24/92	Evansville, Ind.	W	79-65
1/28/93	Evansville, Ind.	L	69-73
3/6/93	Notre Dame, Ind.	W	74-62
1/20/94	Notre Dame, Ind.	W	93-48
2/12/94	Evansville, Ind.	W	89-62
* - MCC To	urnament		

FAIRFIELD

	Dame leads 1-0 0-0, Away: 0-0, N	eutral: ]	L <b>-O</b>
<u>Date</u>	Site		Score
12/28/87	Villanova, Pa. *	W	75-62
* - Wildc	at Tournament		
FORD	НАМ		
	Dame leads 1-0		
Home:	1-0, Away: 0-0, N	eutral: (	)-0
<u>Date</u>	Site		Score
11/27/00	Notre Dame, Ind.	W	89-44

	2.11	1.11	
FLORI	DA INTERNAT	TIONAL	
Notre Dame leads 1-0 Home: 0-0, Away: 1-0, Neutral: 1-0			
Date	Site	ieutiui. 1-	Score
12/19/99	Miami, Fla.	W	68-62
FRANK	LIN		
	ı leads 1-0		
Home: 0 Date	- <b>0, Away: 0-0, N</b> Site	leutral: 0-	
3/3/79	<u>Site</u> Terre Haute, Ind. *	L	<u>Score</u> 64-69
* – IAIAW 1	ournament		
GEORG	ETOWN		
	ame leads 19-2		
	0-0, Away: 7-1,	Neutral: 2	
<u>Date</u> 1/6/83	<u>Site</u> Washington, D.C.	W	<u>Score</u> 78-68
12/8/84	Notre Dame, Ind.	W	72-49
12/2/88	Richmond, Va. *	L	60-70
12/30/92	Notre Dame, Ind.	W (ot)	78-72
12/30/93 1/21/96	Washington, D.C. Notre Dame, Ind.	W W	83-62 92-61
2/10/96	Washington, D.C.	Ŵ	81-63
1/25/97	Notre Dame, Ind.	W	67-63
3/3/97	Washington, D.C. !	W	83-43
1/6/98 2/18/98	Washington, D.C. Notre Dame, Ind.	W W	69-44 80-54
1/2/99	Washington, D.C.	W	93-61
1/8/00	Washington, D.C.	W	82-60
1/29/00	Notre Dame, Ind.	W	87-56
2/24/01 3/4/01	Notre Dame, Ind. Storrs, Conn. !	W W	65-53 89-33
2/23/02	Washington, D.C.	W	86-66
2/5/03	Notre Dame, Ind.	W	74-49
1/7/04	Washington, D.C.	L	73-76
2/4/04	Notre Dame, Ind.	W	66-52
2/12/05 * - Investor	Notre Dame, Ind. s Women's Classic	W	72-58
	ST Tournament		
GEORG	E WASHINGT	ON	
	ame leads 2-0 -0, Away: 0-0, N	Laurdeneulle 1	•
Date	-0, Away: 0-0, N Site	ieutrai: 1-	Score
3/24/97	Columbiα, S.C. *	W	62-52
3/19/00	Notre Dame, Ind. !	W	95-60
	ournament (East Reg ournament (Second 1		
GEORG		iouna)	
	leads 2-1		
Home: 0	-1, Away: 0-1, N	leutral: 1-	0
<u>Date</u>	Site		Score
12/8/91	Athens, Gα.	L (ot)	86-90
12/21/92 11/24/00	Notre Dame, Ind. Madison, Wis. *	L W	75-81 75-73
	vs. Cancer Challeng		/0/0
GEORG	IA TECH		
Notre D	ame leads 1-0		
	-0, Away: 1-0, N	leutral: Ο-	
<u>Date</u> 11/30/96	<u>Site</u> Atlanta, Ga. *	W	<u>Score</u> 76-69
	t Inn Downtown Clas		70 00
GOSHE	N		
Notre D	ame leads 6-0		
	-0, Away: 2-0, N	leutral: 2-	
<u>Dαte</u> 2/13/78	<u>Site</u> Goshen, Ind.	W	<u>Score</u> 62-57
2/13/78 2/10/79	Notre Dame, Ind.	W	62-57 68-64
2/9/80	Goshen, Ind.	w	52-49
2/23/80	Angola, Ind. *	W	61-54
3/1/80 2/5/81	Notre Dame, Ind. # Notre Dame, Ind.	W W	80-66 86-44
	Notre Dame, Ind.	vv	00-44

25/81 Notre Dame, Ind. W 86-44 * - North District Tournament # - Indiana Division III Tournament (at Saint Mary's) GRACE Notre Dame leads 2-0 Home: 1-0, Away: 0-0, Neutral: 1-0 Date Site Score

Julio	DILO		DCOIC
/31/78	Notre Dame, Ind.	W	68-25
2/23/80	Angola, Ind. *	W	61-45
– North	District Tournament		

1.1	1000	- 74	1.1
GREEN	VILLE		
Notre D	ame leads 1-0		
Home: U Date	<b>D-O, Away: 0-O, Ne</b> Site	eutral: 1	Score
3/6/80	Upland, Ind. *	W	55-51
	Midwest Regional		
HAWA			
	leads 1-0 )-0, Away: 0-0, Ne	eutral: O	-1
<u>Date</u>	Site		<u>Score</u>
3/22/81	Anchorage, Alaska * rn Lights Tournament	L	55-61
	<b>NGTON</b>		
	ame leads 4-0		
Home: (	)-0, Away: 2-0, Ne	eutral: 2	
<u>Dαte</u> 2/24/78	<u>Site</u> Rensselear, Ind. *	W	<u>Score</u> 62-52
12/9/78	Huntington, Ind. #	w	74-66
2/12/80	Huntington, Ind.	W	70-64
2/29/80 * – North I	Notre Dame, Ind. % District Tournament	W	52-46
# – Hunting	gton Tournament		
	na State Tournament at	Saint Mar	y's
IDAHO			
Idaho le	eads 1-0 )-0, Away: 0-0, Ne	autral: 0	-1
<u>Dαte</u>	<u>Site</u>	futiui. u	<u>Score</u>
3/21/86	Amarillo, Texas *	L (ot)	65-67
* – <i>NWIT</i>			
ILLINC			
	leads 4-1 l-1, Away: 0-3, Ne	eutral: O	-0
<u>Date</u>	Site		Score
11/6/78	Champaign, Ill.	L	60-81
2/28/81 2/16/82	Notre Dame, Ind. Champaign, Ill.	L L	53-88 53-83
11/24/98	Notre Dame, Ind.	w	101-92
11/27/99	Champaign, Ill.	L	67-77
	DIS-CHICAGO		
	ame leads 9-2 1-1, Away: 5-1, Ne	eutral: O	-0
<u>Date</u>	<u>Site</u>		Score
2/19/80	Chicago, Ill.	L	59-71
1/18/81 1/23/83	Notre Dame, Ind. Chicago, Ill.	L W	61-78 88-61
2/27/84	Chicago, Ill.	W	77-58
1/14/85	Notre Dame, Ind.	W	70-49
2/10/86 2/18/87	Chicago, Ill. Notre Dame, Ind.	W W	67-42 90-53
3/2/88	Chicago, Ill.	W	79-50
12/9/92	Chicago, Ill.	W	76-71
11/27/93 2/12/95	Notre Dame, Ind. Notre Dame, Ind.	W W	93-50 73-57
	IS STATE		
	ame leads 2-1		
_	l-1, Awαy: 1-0, Ne	eutral: O	
<u>Date</u> 2/19/83	<u>Site</u> Normal <i>.</i> Ill.	W	<u>Score</u> 48-47
2/8/84	Notre Dame, Ind.	L	59-61
11/12/04	Notre Dame, Ind. *	W	92-73
- Preseas	son WNIT (First Round)		
	ame leads 5-3		
	3-2, Away: 2-1, N	eutral:	0-0
<u>Date</u>	Site	/ >	<u>Score</u>
3/9/83 12/9/86	Notre Dame, Ind. Notre Dame, Ind.	W (ot) L	63-61 71-80
12/21/87	Bloomington, Ind.	L	59-62
1/3/89	Notre Dame, Ind.	W	56-49
12/6/89 12/6/90	Bloomington, Ind. Notre Dame, Ind.	W L	75-67 76-79
11/24/95	Bloomington, Ind.	W	82-73
12/11/96	Notre Dame, Ind.	W	71-63
INDIA	NA TECH		

#### INDIANA TECH

Notre Dame leads 1-0 Home: 0-0, Away: 1-0, Neutral: 0-0				
<u>Date</u>	Site		<u>Score</u>	
2/15/78	Fort Wayne, Ind.	W	68-51	



UNIVERSITY OF NOTRE DAME

2

180

IONA			
IONA	ame londs 1.0	1.8	
	)ame leads 1-0 0-0, Away: 0-0, Ne	utral: 1	-0
<u>Date</u>	Site		Score
12/19/80	Philadelphia, Pa. *	W	69-65
* – Penn H	Holiday Tournament		
IOWA			
	Dame leads 1-0		-
	0-0, Away: 1-0, Ne	utral: 0	
<u>Date</u> 11/17/96	<u>Site</u> Iowa City, Iowa *	W	<u>Score</u> 61-50
	son WNIT (Second Roun	d)	
IOWA 9	STATE		
Notre D	Dame leads 1-0		
	1-0, Awαy: 0-0, Ne	utral: O	-0
<u>Date</u>	Site	w	Score
2/6/83	Notre Dame, Ind.	vv	69-58
IPFW			
	)ame leads 3-0 2-0, Away: 1-0, Ne		•
Date	Site	utral: 0	Score
1/24/78	Notre Dame, Ind.	W	68-39
1/24/79	Fort Wayne, Ind.	W	49-41
12/21/03	Notre Dame, Ind.	W	82-54
-	5 MADISON		
	Madison leads 2-0		-
Home: <u>Dαte</u>	0-0, Away: 0-0, Ne Site	utral: U	-2 Score
<u>1/3/86</u>	<u>Sne</u> Coral Gables, Fla. *	L	51-53
	Philadelphia, Pa. #	L	49-65
* – Burger	King Classic		
	loseph's Invitational		
KANS	AS STATE		
	ame leads 1-0		•
Date	0-0, Away: 1-0, Ne Site	utral: U	-U <u>Score</u>
3/25/03	Manhattan, Kan. *	W	59-53
* – NCAA	Tournament (Second Ro	und)	
KENT	STATE		
Notre D	ame leads 1-0		
_	1-0, Away: 0-0, Ne	utral: 0	
<u>Dαte</u> 11/15/96	<u>Site</u> Notre Dame, Ind. *	W	<u>Score</u> 66-41
	son WNIT (First Round)	**	00-41
LaSAL			
	e leαds 5-4		
	2-2, Away: 1-3, Ne	utral: 1	-0
<u>Date</u>	Site		<u>Score</u>
1/6/85	Philadelphia, Pa. Notre Dame, Ind.	L L	66-71
1/5/92 1/2/93	Philadelphia, Pa.	L	65-86 63-69
2/4/93	Notre Dame, Ind.	W	61-58
1/15/94	Philadelphia, Pa.	W	92-73
2/17/94 3/6/94	Notre Dame, Ind. Indianapolis, Ind. *	L W	75-85 79-55
1/21/95	Notre Dame, Ind.	W	87-65
2/18/95	Philadelphia, Pa.	L	68-84
* – MCC To	ournament		
LIBER	TY		
Notre D	Dame leads 2-0		-
_	0-0, Away: 0-0, Ne	utral: 2	
<u>Dαte</u> 11/24/89	<u>Site</u> Orlando, Fla. *	W	<u>Score</u> 113-35
12/5/99	Richmond, Va. #	W	85-68
* – Rotary		•	
	ovia Women's Basketball	Invitation	al
LSU			
LSU lec	rds 2-1		•
<u>Home:</u> <u>Date</u>	1-0, Away: 0-2, Ne <u>Site</u>	utral: 0	-U <u>Score</u>
3/2/92	<u>Baton Rouge, La.</u>	L	62-72
12/19/93	Notre Dame, Ind.	W	82-80
3/15/99 * - NCAA	Baton Rouge, La. * Tournament (Second Ro	L und)	64-74
	10000000000000000000000000000000000000	uuu/	

#### **LOUISIANA TECH**

	ma Tech leads 2-1 0-1, Away: 0-1, Ne	utral:	1-0
Date	Site		Score
2/11/83	Notre Dame, Ind.	L	39-81
1/12/84	Ruston, La.	L	56-83
12/28/90	Philadelphia, Pa. *	W	71-66
* – Texac	o-Hawk Classic		

#### LOUISVILLE

Louisville leads 2-1 Home: 0-1, Away: 1-0, Neutral: 0-1				
<u>Date</u>	Site		Score	
3/22/91	Amarillo, Texas *	L	75-80	
1/15/92	Notre Dame, Ind.	L	53-64	
2/21/94	Louisville, Ky.	W	69-54	

#### 54 * – NWIT LOYOLA (ILL.) Notre Dame leads 20-3 Home: 10-1, Away: 9-2, Neutral: 1-0 <u>Date</u> Site <u>Score</u> Notre Dame, Ind. 2/4/83 W 80-61 1/18/84 Notre Dame, Ind. L 56-59 3/8/84 Chicago, Ill. 53-64 L 2/20/85 Notre Dame, Ind. W 84-59 2/26/85 Chicago, Ill. W 64-63 1/23/86 Notre Dame, Ind. W 75-54 2/21/86 W 79-67 Chicago, Ill. Notre Dame, Ind. 12/13/86 65-62 W 11/28/87 Chicago, Ill. W 67-61 2/18/89 Chicago, Ill. L 77-108 3/2/89 Notre Dame, Ind. W 77-57 3/11/89 Dayton, Ohio * W 75-53 1/16/90 Notre Dame, Ind. W 85-72 2/6/90 Chicago, Ill. W 75-63 1/15/91 Chicago, Ill. W 66-55 2/5/91 Notre Dame, Ind. W 81-61 Notre Dame, Ind. 2/1/92 W 78-66 2/27/92 W Chicago, Ill. 73-66 2/16/93 Notre Dame, Ind. W 76-50 2/18/93 Chicago, Ill. W 74-60 2/5/94 Chicago, Ill. W 81-67 3/3/94 W 84-75 Notre Dame, Ind. W 2/4/95 Chicago, Ill. 92-76 * – MCC Tournament LOYOLA (MD.) Notre Dame leads 2-0 Home: 1-0, Away: 1-0, Neutral: 0-0 <u>Date</u> <u>Site</u> <u>Score</u> 12/21/91 Notre Dame, Ind. W 84-49 12/19/92 Baltimore, Md. w 55-48 LOYOLA MARYMOUNT Notre Dame leads 1-0 Home: 0-0, Away: 1-0, Neutral: 0-0 <u>Date</u> <u>Site</u> <u>Score</u> 1/3/87 Los Angeles, Calif. W 78-40 MANCHESTER

11/30/79

2/15/80

* – Taylor Invitational

Notre Dame leads 1-0 Home: 0-0, Away: 1-0, Neutral: 0-0				
<u>Date</u>	Site		<u>Score</u>	
2/9/78	Manchester, Ind.	W	74-49	
MARIO	N			
Series Home:	tied 2-2 1-1, Awαy: 0-1, N	eutral: I	-0	
<u>Date</u>	Site		Score	
2/18/78	Notre Dame, Ind.	W	62-50	
2/16/79	Marion, Ind.	L	63-65	

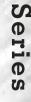
Upland, Ind. *

Notre Dame, Ind.

W

L





All-Time



Krissi Davis rang up 21 points and 10 rebounds to help Notre Dame topple 11thranked Louisiana Tech, 71-66, at the Texaco-Hawk Classic in 1990.

#### MARQUETTE

	Dame leads 26-4 15-1, Away: 10-3, N	leutral:	1-0
<u>Date</u>	Site		Score
2/3/78	Milwaukee, Wis.	L	41-66
2/3/79	Notre Dame, Ind.	W	60-57
2/2/80	Notre Dame, Ind.	L	46-67
1/10/81	Milwaukee, Wis.	L	55-62
1/10/82	Minneapolis, Minn. *	W	50-36
1/30/82	Notre Dame, Ind.	W	60-43
2/25/83	Milwaukee, Wis.	W	74-50
11/22/83	Notre Dame, Ind.	W	96-63
12/13/85	Milwaukee, Wis.	W	90-46
1/13/86	Notre Dame, Ind.	W	75-42
1/31/87	Notre Dame, Ind.	W	95-60
2/28/87	Milwaukee, Wis.	W	77-53
1/26/88	Notre Dame, Ind.	W	88-51
2/20/88	Milwaukee, Wis.	W	79-69
12/7/88	Notre Dame, Ind.	W	70-66
12/9/89	Milwaukee, Wis.	W	87-67
1/18/90	Notre Dame, Ind.	W	81-64
12/21/90	Notre Dame, Ind.	W	109-56
1/19/91	Milwaukee, Wis.	W	91-73
11/27/91	Notre Dame, Ind.	W	83-68
12/1/92	Milwaukee, Wis.	L	62-66
12/1/93	Notre Dame, Ind.	W	90-76
2/1/95	Milwaukee, Wis.	W	87-66
12/8/95	Notre Dame, Ind.	W	84-62
1/2/00	Notre Dame, Ind.	W	75-60
12/21/00	Milwaukee, Wis.	W	75-56
12/22/01	Notre Dame, Ind.	W	60-33
12/31/02	Milwaukee, Wis.	W	75-68
1/1/04	Notre Dame, Ind.	W	72-64
12/19/04	Milwaukee, Wis.	W	50-47
* – Dial C	lassic		

#### 2005-06 WOMEN'S BASKETBALL

68-60

61-62

# All-Time N

Series



In just her fourth collegiate game, Alicia Ratay scored a career-high 32 points on 12-of-15 shooting as the Irish blitzed North Carolina in 1999.

	and leads 3-1		
	0-2, Away: 1-1, Ne	eutral: (	
<u>Date</u>	Site		Score
1/8/83	College Park, Md.	L	62-84
11/26/83	Notre Dame, Ind. *	L	57-75
l/9/85 l/10/87	College Park, Md. Notre Dame, Ind.	W I.	49-40 48-69
	Dame Thanksgiving Cla	-	40-03
	ACHUSETTS		
	Dame leads 1-0		
	0-0, Away: 0-0, Ne	eutral:	
<u>Date</u>	Site		<u>Score</u>
3/25/95	Amarillo, Texas *	W	90-72
– NWIT			
MEMP	DLIC		
WI PIWI	nis		
Notre 1	Dame leads 1-0	utral:	L <b>-0</b>
Notre 1		eutral: 1	
Notre I Home:	Dame leads 1-0 0-0, Away: 0-0, Ne	eutral: 1 W	Score
Notre I Home: Date 3/15/97	Dame leads 1-0 0-0, Away: 0-0, Ne <u>Site</u>	W	1 <b>-0</b> <u>Score</u> 93-62
Notre I Home: Date 3/15/97 - NCAA	Dame leads 1-0 0-0, Away: 0-0, Ne Site Austin, Texas *	W	Score
Notre I Home: Date 3/15/97 - NCAA MIAM	Dame leads 1-0 0-0, Away: 0-0, Ne Site Austin, Texas * 1 Tournament (First Roun	W	Score
Notre I Home: Date 3/15/97 * – NCAA MIAM Notre I	Dame leads 1-0 0-0, Away: 0-0, Ne Site Austin, Texas * 1 Tournament (First Roun I (FLA.)	W d)	<u>Score</u> 93-62
Notre I Home: Date 3/15/97 * – NCAA MIAM Notre I	Dame leads 1-0 0-0, Away: 0-0, Ne Site Austin, Texas * 1 Tournament (First Roun I (FLA.) Dame leads 14-3	W d)	<u>Score</u> 93-62
Notre I Home: Date 3/15/97 - NCAA MIAM Notre I Home:	Dame leads 1-0 0-0, Away: 0-0, Ne Site Austin, Texas * 1 Tournament (First Roun I (FLA.) Dame leads 14-3 6-2, Away: 7-1, Ne	W d)	<u>Score</u> 93-62
Notre I Home: Date 3/15/97 - NCAA MIAM Notre I Home: Date	Dame leads 1-0 0-0, Away: 0-0, Ne Site Austin, Texas * Tournament (First Roun I (FLA.) Dame leads 14-3 6-2, Away: 7-1, Ne Site Coral Gables, Fla. * Notre Dame, Ind.	W eutral: 1 W L	<u>Score</u> 93-62 L-O <u>Score</u> 59-53
Notre I Home: 3/15/97 - NCAA MIAM Notre I Home: Date 1/5/86 2/7/87 1/7/88	Dame leads 1-0 0-0, Away: 0-0, Ne Site Austin, Texas * Tournament (First Roun I (FLA.) Dame leads 14-3 6-2, Away: 7-1, Ne Site Coral Gables, Fla. * Notre Dame, Ind. Coral Gables, Fla.	W eutral: 1 W L W	<u>Score</u> 93-62 1-0 <u>Score</u> 59-53 61-62
Notre I Home: Date 3/15/97 - NCAA MIAM Notre I Home: Date 2/7/87 L/7/88 L/27/96	Dame leads 1-0 0-0, Away: 0-0, Ne Site Austin, Texas * 1 Tournament (First Roun I (FLA.) Dame leads 14-3 6-2, Away: 7-1, Ne Site Coral Gables, Fla. * Notre Dame, Ind. Coral Gables, Fla. Coral Gables, Fla.	W eutral: 1 W L W W W	Score 93-62 93-62 93-62 <u>Score</u> 59-53 61-62 83-68 67-50
Notre I Home: Date 3/15/97 - NCAA MIAM Notre I Home: Date 1/5/86 2/7/87 L/27/96 2/20/96	Dame leads 1-0 0-0, Away: 0-0, Ne Site Austin, Texas * A Tournament (First Roun I (FLA.) Dame leads 14-3 6-2, Away: 7-1, Ne Site Coral Gables, Fla. * Notre Dame, Ind. Coral Gables, Fla. Notre Dame, Ind.	W eutral: 1 W L W W W W	Score 93-62 93-62 59-53 61-62 83-68 67-50 86-70
Notre I Home: Date 3/15/97 - NCAA MIAM Notre I Home: Date 1/5/86 2/7/87 1/7/88 1/27/96 2/20/96 1/29/97	Dame leads 1-0 0-0, Away: 0-0, Ne Site Austin, Texas * 1 Tournament (First Roun I (FLA.) Dame leads 14-3 6-2, Away: 7-1, Ne Site Coral Gables, Fla. * Notre Dame, Ind. Coral Gables, Fla. Coral Gables, Fla. Notre Dame, Ind. Coral Gables, Fla.	W eutral: 1 W L W W W W W W	Score 93-62
Notre I Home: Date 3/15/97 - NCAA MIAM Notre I Home: Date 1/5/86 2/7/97 1/7/88 1/27/96 2/20/96 2/20/96 1/29/97 1/29/97	Dame leads 1-0 0-0, Away: 0-0, Ne Site Austin, Texas * Tournament (First Roun I (FLA.) Dame leads 14-3 6-2, Away: 7-1, Ne Site Coral Gables, Fla. * Notre Dame, Ind. Coral Gables, Fla. Notre Dame, Ind. Coral Gables, Fla. Notre Dame, Ind. Coral Gables, Fla.	W eutral: 1 W L W W W W W W W W	Score 93-62 93-62 <b>Score</b> 59-53 61-62 83-68 67-00 86-70 86-70 72-71 75-47
Notre I Home: Date 3/15/97 - NCAA MIAM Notre I Home: Date 1/5/86 2/7/87 1/7/88 1/27/96 2/20/96 1/29/97	Dame leads 1-0 0-0, Away: 0-0, Ne Site Austin, Texas * 1 Tournament (First Roun I (FLA.) Dame leads 14-3 6-2, Away: 7-1, Ne Site Coral Gables, Fla. * Notre Dame, Ind. Coral Gables, Fla. Coral Gables, Fla. Notre Dame, Ind. Coral Gables, Fla.	W eutral: 1 W L W W W W W W	<u>Score</u> 93-62

3/5/00	Notre Dame, Ind.	W	83-68
	Storrs, Conn. !	W	67-52
2/20/01	Notre Dame, Ind.	W	81-43
1/2/02	Coral Gables, Fla.	W	69-65
1/11/03 1/28/04	Notre Dame, Ind. Coral Gables, Fla.	L W	70-80 59-50
2/25/04	Notre Dame, Ind.	W	93-58
	r King Classic		00 00
	ST Tournament		
MIAM	I (OHIO)		
	leads 4-1		
	1-2, Away: 0-1, No	eutral: O	-1
Dαte	Site		Score
1/17/81	Notre Dame, Ind.	L	53-93
2/6/82	Oxford, Ohio	L	61-65
12/10/82	Notre Dame, Ind.	W	64-59
2/17/91	Notre Dame, Ind.	L	65-69
12/28/94 * Sogttl	Seattle, Wash. * e Times Husky Classic	L	76-79
	-		
MICHI			
	tied 6-6		_
	5-1, Away: 1-4, No	eutral: U	
<u>Dαte</u> 1/20/79	<u>Site</u> Ann Arbor, Mich.	L	<u>Score</u> 66-93
1/20/79	Notre Dame, Ind.	L (ot)	60-66
2/20/81	Ann Arbor, Mich.	L	65-96
1/24/82	Notre Dame, Ind.	w	71-48
12/12/82	Ann Arbor, Mich.	W	62-58
12/9/83	Notre Dame, Ind.	W	66-50
12/2/84	Ann Arbor, Mich.	L	64-75
12/5/85	Notre Dame, Ind.	W	76-71
12/13/91 12/12/92	Ann Arbor, Mich. Notro Damo, Ind	L W	75-86 62-54
3/19/01	Notre Dame, Ind. Notre Dame, Ind. *	W	62-54 88-54
12/2/01	Grand Rapids, Mich.		63-78
	Tournament (Second Re		
	n's College Basketball S		
місні	GAN STATE		
Michig	an State leads 8-4	L	
	2-4, Away: 2-4, No		-0
<u>Date</u>	Site		<u>Score</u>
2/26/81	East Lansing, Mich.	L	45-76
3/6/82	Notre Dame, Ind.	L	59-68
2/3/84 12/20/84	East Lansing, Mich. Notre Dame, Ind.	L W	72-73 71-59
1/24/88	East Lansing, Mich.	W	57-55
12/13/89	Notre Dame, Ind.	L	48-64
12/7/94	Notre Dame, Ind.	L	73-75
	East Lansing, Mich.	L (ot)	83-87
12/21/95		W	75-64
12/21/98	East Lansing, Mich.		
12/21/98 12/11/99	Notre Dame, Ind.	W	84-54
12/21/98 12/11/99 11/26/03	Notre Dame, Ind. East Lansing, Mich.	W L	84-54 63-92
12/21/98 12/11/99 11/26/03 12/2/04	Notre Dame, Ind. East Lansing, Mich. Notre Dame, Ind.	W L L (ot)	84-54
12/21/98 12/11/99 11/26/03 12/2/04	Notre Dame, Ind. East Lansing, Mich.	W L L (ot)	84-54 63-92
2/21/98 12/11/99 11/26/03 12/2/04 MIDDI Notre I	Notre Dame, Ind. East Lansing, Mich. Notre Dame, Ind. LE TENNESSEE Dame leads 1-0	W L L (ot)	84-54 63-92 73-82
12/21/98 12/11/99 11/26/03 12/2/04 MIDDI Notre I Home:	Notre Dame, Ind. East Lansing, Mich. Notre Dame, Ind. LE TENNESSEE Dame leads 1-0 1-0, Away: 0-0, No.	W L L (ot)	84-54 63-92 73-82
2/21/98 2/11/99 1/26/03 2/2/04 MIDDI Notre I Home: Date	Notre Dame, Ind. East Lansing, Mich. Notre Dame, Ind. LE TENNESSEE Dame leads 1-0 1-0, Away: 0-0, No. Site	W L L (ot) eutral: 0	84-54 63-92 73-82
2/21/98 2/11/99 1/26/03 2/2/04 MIDDI Notre I Home: Date 3/23/04	Notre Dame, Ind. East Lansing, Mich. Notre Dame, Ind. LE TENNESSEE Dame leads 1-0 1-0, Away: 0-0, No. Site Notre Dame, Ind. *	W L L (ot) : eutral: 0 W	84-54 63-92 73-82
12/21/98 12/11/99 11/26/03 12/2/04 MIDDI Notre I Home: Date 8/23/04 r - NCAA	Notre Dame, Ind. East Lansing, Mich. Notre Dame, Ind. LE TENNESSEE Dame leads 1-0 1-0, Away: 0-0, Note Site Notre Dame, Ind. * Tournament (Second Ro	W L L (ot) : eutral: 0 W	84-54 63-92 73-82
2/21/98 2/11/99 11/26/03 2/2/04 MIDDI Notre I Home: Date 3/23/04 T = NCAA MINNI	Notre Dame, Ind. East Lansing, Mich. Notre Dame, Ind. LE TENNESSEE Dame leads 1-0 1-0, Away: 0-0, Note Site Notre Dame, Ind. * Tournament (Second Ro ESOTA	W L L (ot) : eutral: 0 W	84-54 63-92 73-82
12/21/98 12/11/99 11/26/03 12/2/04 MIDDI Notre I Home: Date 3/23/04 * - NCAA MINNI Minnes	Notre Dame, Ind. East Lansing, Mich. Notre Dame, Ind. LE TENNESSEE Dame leads 1-0 1-0, Away: 0-0, Note Site Notre Dame, Ind. * Tournament (Second Ro ESOTA tota leads 1-0	W L L (ot) eutral: 0 W ound)	84-54 63-92 73-82
12/21/98 12/11/99 11/26/03 12/2/04 MIDDI Notre I Home: Date 3/23/04 * - NCAA MINNI Minnes Home:	Notre Dame, Ind. East Lansing, Mich. Notre Dame, Ind. LE TENNESSEE Dame leads 1-0 1-0, Away: 0-0, Notre Dame, Ind. * Tournament (Second Ro ESOTA ota leads 1-0 0-1, Away: 0-0, Notre Dama - 100,	W L L (ot) eutral: 0 W ound)	84-54 63-92 73-82 -0 <u>Score</u> 59-46
12/21/98 12/11/99 11/26/03 12/26/04 <b>MIDDI</b> Notre I Home: Date 3/23/04 * - NCAA <b>MINNII</b> Minnes Home: Date	Notre Dame, Ind. East Lansing, Mich. Notre Dame, Ind. LE TENNESSEE Dame leads 1-0 1-0, Away: 0-0, Note Site Notre Dame, Ind. * Tournament (Second Ro ESOTA ota leads 1-0 0-1, Away: 0-0, Note Site	W L L (ot) eutral: 0 W ound) eutral: 0	84-54 63-92 73-82 -0 <u>Score</u> 59-46
12/21/98 12/11/99 11/26/03 12/26/03 12/26/04 MIDDI Notre I Home: 20:16 3/23/04 - NCAA MINNI Minnes Home: 20:16 9/16/94	Notre Dame, Ind. East Lansing, Mich. Notre Dame, Ind. LE TENNESSEE Dame leads 1-0 1-0, Away: 0-0, Na Site Notre Dame, Ind. * Tournament (Second Ra ESOTA ota leads 1-0 0-1, Away: 0-0, Na Site Notre Dame, Ind. *	W L L (ot) eutral: 0 w ound) eutral: 0 L	84-54 63-92 73-82 -0 <u>Score</u> 59-46
12/21/98 12/11/99 11/26/03 12/26/03 12/26/03 12/26/03 12/26/03 <b>MIDDI</b> Notre I Home: Date 27/23/04 - NCAA MINNI Minnes Home: Date 3/16/94 - NCAA	Notre Dame, Ind. East Lansing, Mich. Notre Dame, Ind. LE TENNESSEE Dame leads 1-0 1-0, Away: 0-0, Notre Dame, Ind. * Tournament (Second Ro ESOTA ota leads 1-0 0-1, Away: 0-0, Notre Dame, Ind. * Tournament (First Rour	W L L (ot) eutral: 0 w ound) eutral: 0 L	84-54 63-92 73-82 -0 <u>Score</u> 59-46
12/21/98 12/11/99 11/26/03 12/26/03 12/26/04 <b>MIDDI</b> Notre I Home: 2/23/04 * - NCAA MINNI Minnes Home: Date 3/16/94 * - NCAA MISSO	Notre Dame, Ind. East Lansing, Mich. Notre Dame, Ind. LE TENNESSEE Dame leads 1-0 1-0, Away: 0-0, Notre Site Notre Dame, Ind. * Tournament (Second Ro ESOTA Site Notre Dame, Ind. * Tournament (First Rour DURI	W L L (ot) eutral: 0 w ound) eutral: 0 L	84-54 63-92 73-82 -0 <u>Score</u> 59-46
12/21/98 12/11/99 11/26/03 12/26/03 12/26/04 MIDDI Notre I Home: 2/23/04 - NCAA MINNI Minnes Home: 2/26/94 - NCAA MISSO Notre I	Notre Dame, Ind. East Lansing, Mich. Notre Dame, Ind. LE TENNESSEE Dame leads 1-0 1-0, Away: 0-0, Na Site Notre Dame, Ind. * Tournament (Second Ra ESOTA ota leads 1-0 0-1, Away: 0-0, Na Site Notre Dame, Ind. * Tournament (First Rour. DURI Dame leads 1-0	W L L (ot) eutral: 0 W ound) eutral: 0 L nd)	84-54 63-92 73-82 <b>)-0</b> <u>Score</u> 59-46 <b>)-0</b> <u>Score</u> 76-81
12/21/98 12/11/99 11/26/03 12/26/03 12/26/03 12/26/03 12/26/03 12/26/03 12/26/03 12/26/03 12/26/04 12/26/04 12/26/04 12/26/04 12/26/04 12/26/04 12/26/04 12/26/04 12/26/04 12/26/04 12/26/04 12/26/04 12/26/04 12/26/04 12/26/04 12/26/04 12/26/04 12/26/04 12/26/04 12/26/04 12/26/04 12/26/04 12/26/04 12/26/04 12/26/04 12/26/04 12/26/04 12/26/04 12/26/04 12/26/04 12/26/04 12/26/04 12/26/04 12/26/04 12/26/04 12/26/04 12/26/04 12/26/04 12/26/04 12/26/04 12/26/04 12/26/04 12/26/04 12/26/04 12/26/04 12/26/04 12/26/04 12/26/04 12/26/04 12/26/04 12/26/04 12/26/04 12/26/04 12/26/04 12/26/04 12/26/04 12/26/04 12/26/04 12/26/04 12/26/04 12/26/04 12/26/04 12/26/04 12/26/04 12/26/04 12/26/04 12/26/04 12/26/04 12/26/04 12/26/04 12/26/04 12/26/04 12/26/04 12/26/04 12/26/04 12/26/04 12/26/04 12/26/04 12/26/04 12/26/04 12/26/04 12/26/04 12/26/04 12/26/04 12/26/04 12/26/26 12/26/26 12/26/26 12/26/26 12/26/26 12/26/26 12/26/26 12/26/26 12/26/26 12/26 12/26/26 12/26/26 12/26/26 12/26/26 12/26/26 12/26/26 12/26 12/26/26 12/26/26 12/26/26 12/26/26 12/26/26 12/26/26 12/26/26 12/26 12/26 12/26 12/26 12/26 12/26 12/26 12/26 12/26 12/26 12/26 12/26 12/26 12/26 12/26 12/26 12/26 12/26 12/26 12/26 12/26 12/26 12/26 12/26 12/26 12/26 12/26 12/26 12/26 12/26 12/26 12/26 12/26 12/26 12/26 12/26 12/26 12/26 12/26 12/26 12/26 12/26 12/26 12/26 12/26 12/26 12/26 12/26 12/26 12/26 12/26 12/26 12/26 12/26 12/26 12/26 12/26 12/26 12/26 12/26 12/26 12/26 12/26 12/26 12/26 12/26 12/26 12/26 12/26 12/26 12/26 12/26 12/26 12/26 12/26 12/26 12/26 12/26 12/26 12/26 12/26 12/26 12/26 12/26 12/26 12/26 12/26 12/26 12/26 12/26 12/26 12/26 12/26 12/26 12/26 12/26 12/26 12/26 12/26 12/26 12/26 12/26 12/26 12/26 12/26 12/26 12/26 12/26 12/26 12/26 12/26 12/26 12/26 12/26 12/26 12/26 12/26 12/26 12/26 12/26 12/26 12/26 12/26 12/26 12/26 12/26 12/26 12/26 12/26 12/26 12/26 12/26 12/26 12/26 12/26 12/26 12/26 12/26 12/26 12/26 12/26 12/26 12/26 12/26 12/26 12/26 12/26 12/26 12/26 12/26 12/26 12/26 12/26 12/26 12/26 12/26 12/26 12/26 12/26 12/26 12/26 12/26 12/26 12/	Notre Dame, Ind. East Lansing, Mich. Notre Dame, Ind. LE TENNESSEE Dame leads 1-0 1-0, Away: 0-0, Na Site Notre Dame, Ind. * Tournament (Second Ra ESOTA ota leads 1-0 0-1, Away: 0-0, Na Site Notre Dame, Ind. * Tournament (First Rour. DURI Dame leads 1-0 0-0, Away: 0-0, Na	W L L (ot) eutral: 0 W ound) eutral: 0 L nd)	84-54 63-92 73-82 <b>)-0</b> <u>Score</u> 59-46 <b>)-0</b> <u>Score</u> 76-81
12/21/98 12/11/99 11/26/03 12/2/04 MIDDI Notre I Home: Date 3/23/04 * - NCAA MINNI Minnes Home: Date 3/16/94 * - NCAA MISSO Notre I Home: Date	Notre Dame, Ind. East Lansing, Mich. Notre Dame, Ind. LE TENNESSEE Dame leads 1-0 1-0, Away: 0-0, Na Site Notre Dame, Ind. * Tournament (Second Ro ESOTA ota leads 1-0 0-1, Away: 0-0, Na Site Notre Dame, Ind. * Tournament (First Rour URI Dame leads 1-0 0-0, Away: 0-0, Na Site	W L L (ot) eutral: 0 W ound) eutral: 0 L nd)	84-54 63-92 73-82 <b>)-0</b> <u>Score</u> 59-46 <b>)-0</b> <u>Score</u> 76-81
12/21/98 12/11/99 11/26/03 12/2/04 <b>MIDDI</b> Notre I Home: Date 3/23/04 * - NCAA <b>MINNI</b> Minnes Home: Date 3/16/94 * - NCAA <b>MISSO</b> Notre I Home: Date 1/2/82	Notre Dame, Ind. East Lansing, Mich. Notre Dame, Ind. LE TENNESSEE Dame leads 1-0 1-0, Away: 0-0, Na Site Notre Dame, Ind. * Tournament (Second Ro ESOTA ota leads 1-0 0-1, Away: 0-0, Na Site Notre Dame, Ind. * Tournament (First Rour URI Dame leads 1-0 0-0, Away: 0-0, Na Site Kansas City, Mo.	W L L (ot) eutral: 0 W ound) eutral: 0 L nd)	84-54 63-92 73-82 -0 <u>Score</u> 59-46 -0 <u>Score</u> 76-81
2/21/98 12/11/99 11/26/03 12/26/03 12/26/03 12/26/03 12/26/03 12/26/04 12/26/04 12/26/04 12/26/24 12/262 12/262 12/262 12/262	Notre Dame, Ind. East Lansing, Mich. Notre Dame, Ind. LE TENNESSEE Dame leads 1-0 1-0, Away: 0-0, Note Site Notre Dame, Ind. * Tournament (Second Rate ESOTA Site Notre Dame, Ind. * Tournament (First Rourd Dame leads 1-0 0-0, Away: 0-0, Note Site Kansas City, Mo. ANA	W L L (ot) eutral: 0 W ound) eutral: 0 L nd)	84-54 63-92 73-82 -0 <u>Score</u> 59-46 -0 <u>Score</u> 76-81
12/21/98 12/11/99 11/26/03 12/2/04 MIDDI Notre I Home: Date 3/23/04 * - NCAA MINNI Minnes Home: Date 3/16/94 * - NCAA MISSO Notre I Home: Date 1/2/82 MONTA	Notre Dame, Ind. East Lansing, Mich. Notre Dame, Ind. LE TENNESSEE Dame leads 1-0 1-0, Away: 0-0, Na Site Notre Dame, Ind. * Tournament (Second Ra ESOTA ota leads 1-0 0-1, Away: 0-0, Na Site Notre Dame, Ind. * Tournament (First Rour URI Dame leads 1-0 0-0, Away: 0-0, Na Site Kansas City, Mo. ANA a leads 1-0	W L L (ot) eutral: 0 W ound) eutral: 0 L nd) Eutral: 1 W	84-54 63-92 73-82 <b>-0</b> <u>Score</u> 59-46 -0 <u>Score</u> 76-81 -0 <u>Score</u> 60-53
Notre I Home: Date 3/23/04 * - NCAA MINNI Minnes Home: Date 3/16/94 * - NCAA MISSO Notre I Home: Date 1/2/82 MONT. Montan Home:	Notre Dame, Ind. East Lansing, Mich. Notre Dame, Ind. LE TENNESSEE Dame leads 1-0 1-0, Away: 0-0, Na Site Notre Dame, Ind. * Tournament (Second Ra ESOTA ota leads 1-0 0-1, Away: 0-0, Na Site Notre Dame, Ind. * Tournament (First Rour URI Dame leads 1-0 0-0, Away: 0-0, Na Site Kansas City, Mo. ANA ta leads 1-0 0-0, Away: 0-0, Na	W L L (ot) eutral: 0 W ound) eutral: 0 L nd) Eutral: 1 W	84-54 63-92 73-82 -0 <u>Score</u> 59-46 -0 <u>Score</u> 76-81 -0 <u>Score</u> 60-53
12/21/98 12/11/99 11/26/03 12/2/04 MIDDI Notre I Home: Date 3/23/04 * - NCAA MINNI Minnes Home: Date 3/16/94 * - NCAA MISSO Notre I Home: Date 1/2/82 MONT. Montam	Notre Dame, Ind. East Lansing, Mich. Notre Dame, Ind. LE TENNESSEE Dame leads 1-0 1-0, Away: 0-0, Na Site Notre Dame, Ind. * Tournament (Second Ra ESOTA ota leads 1-0 0-1, Away: 0-0, Na Site Notre Dame, Ind. * Tournament (First Rour URI Dame leads 1-0 0-0, Away: 0-0, Na Site Kansas City, Mo. ANA a leads 1-0	W L L (ot) eutral: 0 W ound) eutral: 0 L nd) Eutral: 1 W	84-54 63-92 73-82 <b>-0</b> <u>Score</u> 59-46 -0 <u>Score</u> 76-81 -0 <u>Score</u> 60-53
12/21/98 12/11/99 11/26/03 12/26/03 12/26/03 12/26/03 12/26/03 12/26/03 12/26/04 12/26/04 12/26/24 16/94 16/94 16/94 16/94 16/94 16/94 16/94 16/94 16/94 16/94 16/94 16/94 16/94 16/94 16/94 16/94 16/94 16/94 16/94 16/94 16/94 16/94 16/94 16/94 16/94 16/94 16/94 16/94 16/94 16/94 16/94 16/94 16/94 16/94 16/94 16/94 16/94 16/94 16/94 16/94 16/94 16/94 16/94 16/94 16/94 16/94 16/94 16/94 16/94 16/94 16/94 16/94 16/94 16/94 16/94 16/94 16/94 16/94 16/94 16/94 16/94 16/94 16/94 16/94 16/94 16/94 16/94 16/94 16/94 16/94 16/94 16/94 16/94 16/94 16/94 16/94 16/94 16/94 16/94 16/94 16/94 16/94 16/94 16/94 16/94 16/94 16/94 16/94 16/94 16/94 16/94 16/94 16/94 16/94 16/94 16/94 16/94 16/94 16/94 16/94 16/94 16/94 16/94 16/94 16/94 16/94 16/94 16/94 16/94 16/94 16/94 16/94 16/94 16/94 16/94 16/94 16/94 16/94 16/94 16/94 16/94 16/94 16/94 16/94 16/94 16/94 16/94 16/94 16/94 16/94 16/94 16/94 16/94 16/94 16/94 16/94 16/94 16/94 16/94 16/94 16/94 16/94 16/94 16/94 16/94 16/94 16/94 16/94 16/94 16/94 16/94 16/94 16/94 16/94 16/94 16/94 16/94 16/94 16/94 16/94 16/94 16/94 16/94 16/94 16/94 16/94 16/94 16/94 16/94 16/94 16/94 16/94 16/94 16/94 16/94 16/94 16/94 16/94 16/94 16/94 16/94 16/94 16/94 16/94 16/94 16/94 16/94 16/94 16/94 16/94 16/94 16/94 16/94 16/94 16/94 16/94 16/94 16/94 16/94 16/94 16/94 16/94 16/94 16/94 16/94 16/94 16/94 16/94 16/94 16/94 16/94 16/94 16/94 16/94 16/94 16/94 16/94 16/94 16/94 16/94 16/94 16/94 16/94 16/94 16/94 16/94 16/94 16/94 16/94 16/94 16/94 16/94 16/94 16/94 16/94 16/94 16/94 16/94 16/94 16/94 16/94 16/94 16/94 16/94 16/94 16/94 16/94 16/94 16/94 16/94 16/94 16/94 16/94 16/94 16/94 16/94 16/94 16/94 16/94 16/94 16/94 16/94 16/94 16/94 16/94 16/94 16/94 16/94 16/94 16/94 16/94 16/94 16/94 16/94 16/94 16/94 16/94 16/94 16/94 16/94 16/94 16/94 16/94 16/94 16/94 16/94 16/94 16/94 16/94 16/94 16/94 16/94 16/94 16/94 16/94 16/94 16/94 16/94 16/94 16/94 16/94 16/94 16/94 16/94 16/94 16/94 16/94 16/94 16/94 16/94 16/94 16/94 16/94 16/94 16/94 16/94 16/94 16/94 16/94 16/94 16/94 16/94 16/94 16/94 16/	Notre Dame, Ind. East Lansing, Mich. Notre Dame, Ind. LE TENNESSEE Dame leads 1-0 1-0, Away: 0-0, Note Site Notre Dame, Ind. * Tournament (Second Ro ESOTA ota leads 1-0 0-1, Away: 0-0, Note Site Notre Dame, Ind. * Tournament (First Rour URI Dame leads 1-0 0-0, Away: 0-0, Note Site Kansas City, Mo. ANA ta leads 1-0 0-0, Away: 0-0, Note	W L L (ot) eutral: 0 W ound) eutral: 0 L nd) Eutral: 1 W eutral: 0	84-54 63-92 73-82 -0 <u>Score</u> 59-46 -0 <u>Score</u> 76-81 -0 <u>Score</u> 60-53
2/21/98 2/11/99 1/26/03 2/2/04 MIDDI Notre I Home: Date //23/04 - NCAA MINNI Minnes Home: Date //16/94 - NCAA MISSO Notre I Home: Date //2/82 MONT. Home: Date //2/82	Notre Dame, Ind. East Lansing, Mich. Notre Dame, Ind. LE TENNESSEE Dame leads 1-0 1-0, Away: 0-0, Note Site Notre Dame, Ind. * Tournament (Second Ro ESOTA ota leads 1-0 0-1, Away: 0-0, Note Site Notre Dame, Ind. * Tournament (First Rour Dame leads 1-0 0-0, Away: 0-0, Note Site Kansas City, Mo. ANA ta leads 1-0 0-0, Note Site Kansas City, Mo. ANA ta leads 1-0 0-0, Note Site Seattle, Wash. *	W L L (ot) eutral: 0 W ound) eutral: 0 L nd) Eutral: 1 W eutral: 0	84-54 63-92 73-82 -0 <u>Score</u> 59-46 -0 <u>Score</u> 76-81 -0 <u>Score</u> 60-53

W

W

76-54

83-68

Coral Gables, Fla.

Notre Dame, Ind.

1/22/00

2/22/00

MOUN	IT ST. JOSEPH		
	Dame leads 2-0		
	1-0, Away: 1-0, N	eutral: O	
<u>Date</u>	Site	w	<u>Score</u> 78-76
1/26/80 2/5/82	Notre Dame, Ind. Cincinnati, Ohio	W	78-76
	IT ST. MARY'S	vv	70-54
	St. Mary's leads 1	-0	
	0-0, Away: 0-0, N		-1
Date	Site		Score
12/19/81	Philadelphia, Pa. *	L	44-57
* – Penn I	Holiday Tournament		
NEBR	ASKA		
	tied 1-1		_
	1-1, Away: 0-0, N	eutral: O	
<u>Date</u>	<u>Site</u>	T (0, 1)	Score
2/25/82		L (2ot) W	88-98
	Notre Dame, Ind. * son WNIT (Second Rour		73-57
NEW I	MEXICO		
Notro I	Dame leads 1-0		
	0-0, Away: 0-0, N	eutral: 1	-0
Date	Site		Score
3/15/02	Knoxville, Tenn. *	W	58-44
* – NCAA	Tournament (First Rou	nd)	
NORT	h carolina		
	Dame leads 2-0		
	0-0, Away: 0-0, N	eutral: 2	
<u>Date</u>	Site		Score
12/4/99	Richmond, Va. #	W	99-86
12/3/00	Lake Buena Vista, Fl		, 78-55
	ovia Women's Basketba Elite Classic	11 Invitation	al
	H CAROLINA S	TATE	
	Dame leads 1-0 0-0, Away: 0-0, N	eutral: 1	-0
Date	Site		Score
<u>11/20/96</u>	Ruston, La. *	W	64-53
	ason WNIT (Third Place		01 00
NORT	HEAST MISSOU	JRI STA	TE

-			
	ast Missouri Sta 0-0, Away: 0-0,		-
<u>Date</u>	Site		<u>Score</u>
1/12/80	DeKalb, Ill. *	L	43-77
* – Huskie	e Invitational		

#### **NORTHERN ILLINOIS**

#### Notre Dame leads 8-5

Home:	4-1, Away: 4-3, N	eutral: (	)-1
<u>Date</u>	Site		Score
2/11/78	Notre Dame, Ind.	L	58-65
1/12/79	DeKalb, Ill. *	W	62-60
12/12/81	Notre Dame, Ind.	W	67-52
12/12/84	DeKalb, Ill.	W	71-60
12/15/85	Notre Dame, Ind.	W	88-65
1/13/87	DeKalb, Ill.	L	71-81
2/24/87	Notre Dame, Ind.	W	82-66
1/14/88	Notre Dame, Ind.	W	89-66
3/9/88	DeKalb, Ill.	L	74-95
3/23/91	Amarillo, Texas #	L	82-84
2/23/95	DeKalb, Ill.	W	58-51
3/10/95	DeKalb, Ill. %	L	64-87
12/30/04	DeKalb, Ill.	W	73-49
* – Northe	ern Illinois Tournament		
# – NWIT			
% – <i>M</i> CC	Tournament		

#### NORTHWESTERN

Notre Dame leads 2-1 Home: 1-0, Away: 1-1, Neutral: 0-0				
Date	Site	neutral: 0-0	Score	
12/7/83	Evanston, Ill.	L	74-78	
11/30/87	Notre Dame, Ind.	W	69-49	
11/29/88	Evanston, Ill.	W	75-63	

NORTH	IWESTERN STA	TE	1
Northw	estern State leads	1-0	677
	0-0, Away: 0-0, Ne	utral: (	
<u>Date</u> 3/24/95	<u>Site</u> Amarillo, Texas *	L	<u>Score</u> 93-103
* – NWIT OAKLI	AND		
	ame leads 1-0		
Home:	l-0, Away: 0-0, Ne	utral: (	)-0
<u>Dαte</u> 12/9/87	<u>Site</u>	W	Score
	Notre Dame, Ind.	vv	100-51
OHIO			
	ame leads 1-0 0-0, Away: 0-0, Ne	utral: ]	-0
<u>Date</u>	Site		Score
11/29/96	Atlanta, Ga. *	W	95-82
	rt Inn Downtown Classic		
OHIO S			
Series t Home:	1ed 1-1 1-0, Awαy: 0-1, Ne	utral: (	)-0
Date	Site		Score
1/4/97	Columbus, Ohio	L W	67-74
	Notre Dame, Ind. * son WNIT (Championship		66-62
OKLAI			
	ma leads 1-0		
	0-0, Away: 0-0, Ne	utral: (	
<u>Dαte</u>	<u>Site</u> Seattle, Wash. *	L	<u>Score</u> 54-57
12/30/86 * – Seattle	Times Classic	L	54-57
	OMINION		
-	ninion leads 5-1		
	l-1, Awαy: 0-3, Ne	utral: (	)-1
<u>Date</u>	Site	Ŧ	Score
12/29/83 1/10/89	Chestnut Hill, Mass. * Notre Dame, Ind.	L L	57-71 65-82
1/12/90	Norfolk, Va.	L	61-62
2/23/91	Notre Dame, Ind.	W	70-58
3/7/92 1/2/94	Norfolk, Va. Norfolk, Va.	L L	76-85 67-76
	hristmas Classic	_	
PACIF	IC		
	ame leads 1-0		_
Home: ( Date	<b>D-O, Away: 0-O, Ne</b> Site	utral: ]	
<u>Date</u> 3/23/95	Amarillo, Texas *	W	<u>Score</u> 88-74
* – NWIT			
PACIF	IC LUTHERAN		
Notre D	ame leads 1-0		
Home: I Date	<b>D-O, Away: 1-O, Ne</b> Site	utral: (	J-O <u>Score</u>
3/12/80	Tacoma, Wash. *	W	57-48
* – AIAW I	National Tournament		
PENNS	SYLVANIA		
	ame leads 1-0		
Home: U <u>Dαte</u>	<b>D-O, Away: 1-O, Ne</b> <u>Site</u>	utral: L	J-U <u>Score</u>
12/18/81	Philadelphia, Pa. *	W	62-47
* – Penn H	loliday Tournament		
PENN	STATE		
	ate leads 4-0		
<u>Date</u>	D-1, Away: O-1, Ne Site	utral: (	J-Z Score
11/22/91	Notre Dame, Ind.	L	70-86
1/19/93	University Park, Pa.	L	66-87
12/1/95 3/27/04	Kona, Hawaii * Hartford, Conn. !	L L	77-86 49-55
* – Kona V	Vomen's Basketball Clas	sic	
	Tournament (East Region	nal Semif	inal)
PITTS	BURGH		
	ame leads 15-0		•
Home: I	<b>6-0, Awαy: 8-0, Ne</b> Site	utral: ]	Score
2/7/96	Notre Dame, Ind.	W	90-51
2/17/96	Pittsburgh, Pa.	W	89-51
1/18/97	Notre Dame, Ind.	W	65-49

12/31/97	Pittsburgh, Pa.	W	66-46
2/15/98	Notre Dame, Ind.	W	75-60
1/16/99	Pittsburgh, Pa.	W	81-72
1/18/00	Pittsburgh, Pa.	W	67-53
2/9/00	Notre Dame, Ind.	W	81-74
2/7/01	Notre Dame, Ind.	W	72-58
2/27/01	Pittsburgh, Pa.	W	82-63
2/5/02	Pittsburgh, Pa.	W	68-56
2/26/03		W	77-69
	Notre Dame, Ind.		
3/8/03	Piscataway, N.J. *	W	73-65
2/21/04	Pittsburgh, Pa.	W	72-68
2/5/05	Pittsburgh, Pa.	W	75-47
* – BIG E	AST Tournament		
DDOV	DENCE		
	Dame leads 13-0		
Home:	6-0, Away: 7-0, Ne	utral: (	)-0
<u>Date</u>	Site -		Score
1/14/86	Providence, R.I.	W	90-80
12/7/96		w	91-75
	Notre Dame, Ind.		
2/16/97	Providence, R.I.	W	97-74
1/24/98	Notre Dame, Ind.	W	109-60
1/10/99	Notre Dame, Ind.	W	79-56
1/30/99	Providence, R.I.	W	97-59
2/1/00	Providence, R.I.	W	90-60
1/31/01	Notre Dame, Ind.	Ŵ	64-44
1/5/02	Notre Dame, Ind.	w	72-66
1/19/02	Providence, R.I.	W	69-41
2/16/03	Providence, R.I.	W	67-61
2/14/04	Notre Dame, Ind.	W	81-51
2/9/05	Providence, R.I.	W	75-57
PURD	ITE		
	e leads 13-5		
	3-4, Away: 0-7, Ne	utral: 2	
<u>Date</u>	<u>Site</u>	_	<u>Score</u>
11/26/84	Notre Dame, Ind.	L	59-62
11/30/85	West Lafayette, Ind.	L	54-71
12/1/91	West Lafayette, Ind.	L	66-80
12/4/92	Notre Dame, Ind.	L	41-74
12/8/93	West Lafayette, Ind.	L	59-66
11/30/94	Notre Dame, Ind.	Ĺ	83-87
	Lubbock, Texas *	W	73-60
3/15/96			
12/5/96	West Lafayette, Ind.	L	58-73
12/10/97	Notre Dame, Ind.	W	77-71
3/21/98	Lubbock, Texas #	L	65-70
12/8/99	West Lafayette, Ind.	L	61-71
12/9/00	Notre Dame, Ind.	W	72-61
4/1/01	St. Louis, Mo. %	W	68-66
12/6/01	West Lafayette, Ind.	L	57-70
	-		
1/4/03	Notre Dame, Ind.	L	54-71
3/30/03	Dayton, Ohio ^	L	47-66
1/4/04	West Lafayette, Ind. +	L	63-76
1/16/05	Notre Dame, Ind. +	W	86-69
* – NCAA	Tournament (First Round	1)	
#-NCAA	Tournament (Midwest Re	egional S	emifinal)
	A Tournament (National C		
	Tournament (East Regio		
	AST/Big Ten Challenge		
	UE-CALUMET		
	Dame leads 2-0		
_	1-0, Away: 1-0, Ne	utral: (	
<u>Date</u>	Site		<u>Score</u>
1/18/78	Hammond, Ind.	W	50-46
2/7/80	Notre Dame, Ind.	W	79-38
RICE			
	tied 1-1		n_n
_	1-0, Away: 0-1, Ne	utral: (	
<u>Date</u>	Site		<u>Score</u>
12/31/00	Notre Dame, Ind.	W	80-40
12/28/01	Houston, Texas	L	61-72
RICHN	IOND		
Notre I	Dame leads 1-0		
	0-0, Away: 0-0, Ne	utral: 1	1-0
Date	Site		Score
3/25/89	Āmarillo, Texas *	W	51-46
* – NWIT			





Katryna Gaither was named the CBS/ Chevrolet Player of the Game in Notre Dame's 1997 game at Ohio State.

#### RUTGERS

RUIG	LNS		
Rutger	s leads 12-9		
Home:	5-2, Away: 3-7, N	eutral: 1	-3
<u>Date</u>	Site		Score
11/27/82	Chicago, Ill. *	L	74-81
1/9/86	Piscataway, N.J.	L	61-69
11/29/86	Notre Dame, Ind.	L	50-71
11/28/95	Notre Dame, Ind.	W	66-54
2/3/96	Piscataway, N.J.	L	62-73
1/21/97	Notre Dame, Ind.	W	76-61
3/2/97	Storrs, Conn. !	W	86-58
12/3/97	Piscataway, N.J.	L	67-80
2/24/98	Notre Dame, Ind.	W	71-64
2/13/99	Piscataway, N.J.	L	57-77
3/1/99	Piscataway, N.J. !	W	68-61
2/19/00	Piscataway, N.J.	W (ot)	78-74
3/6/00	Storrs, Conn. !	L (ot)	72-81
1/6/01	Notre Dame, Ind.	W	67-46
2/17/01	Piscataway, N.J.	L	53-54
2/16/02	Piscataway, N.J.	W	57-52
1/18/03	Notre Dame, Ind.	L	61-64
2/28/04	Piscataway, N.J.	L	55-69
3/7/04	Hartford, Conn. !	L	45-51
1/23/05	Notre Dame, Ind.	W	63-47
2/19/05	Piscataway, N.J.	L	48-59
* – Orang	e Crush Classic		
! – BIG EA	AST Tournament		
ST. AM	IBROSE		
	Dame leads 4-0		
Home:	4-0, Away: 0-0, N	eutral: 0	-0
<u>Date</u>	Site		Score
1/18/80	Notre Dame, Ind.	W	54-52
2/7/81	Notre Dame, Ind.	W	56-49
12/20/86	Notre Dame, Ind.	W	66-50
12/12/87	Notre Dame, Ind.	W	86-73
ST. FR	ANCIS (ILL.)		
Notre I	Dame leads 2-1		1975
Home:	1-1, Away: 1-0, N	eutral: O	-0
<u>Date</u>	Site		Score
12/11/80	Notre Dame, Ind.	L	54-57
1/13/82	Joliet, Ill.	W	61-57
12/4/82	Notre Dame, Ind.	W	86-42



Ericka Haney was one of six Notre Dame players to score in double figures in a 1999 win over St. John's, tallying 16 points.

# ST. FRANCIS (IND.)

	Dame leads 1-0 0-0, Away: 0-0, No	outral	1-0
		cultul.	
<u>Date</u> 2/25/78	Site Baumalaan Ind. *	w	<u>Score</u> 61-45
	Rensselear, Ind. *	vv	61-45
– North I	District Tournament		
ST. JO	HN'S		
	Dame leads 15-0		
	7-0, Awαy: 7-0, N	eutral: ]	
Date	Site		<u>Score</u>
1/4/96	Jamaica, N.Y.	W	74-48
1/24/96	Notre Dame, Ind.	W	66-53
2/2/97	Jamaica, N.Y.	W	75-47
1/10/98	Jamaica, N.Y.	W	77-57
2/12/98	Notre Dame, Ind.	W	76-44
2/28/98	Piscataway, N.J. *	W	94-57
1/23/99	Notre Dame, Ind.	W	99-60
1/26/00	Jamaica, N.Y.	W	69-49
2/12/00	Notre Dame, Ind.	W	94-51
1/9/01	Jamaica, N.Y.	W	84-49
2/13/02	Notre Dame, Ind.	W	66-31
1/14/03	Jamaica, N.Y.	W	71-42
2/12/03	Notre Dame, Ind.	W	76-48
2/17/04	Jamaica, N.Y.	W	69-56
1/26/05	Notre Dame, Ind.	W	72-65
* - BIG E	AST Tournament		
	SEDU'S (IND )		

#### ST. JOSEPH'S (IND.)

	) 2-0, Away: 2-3, N	eutral: O	-0
Date	Site		<u>Score</u>
12/6/77	Rensselear, Ind.	W	79-67
3/5/78	Rensselear, Ind. *	L	64-65
2/13/79	Rensselear, Ind.	L	62-67
2/24/79	Rensselear, Ind. #	W (ot)	70-69
1/16/80	Notre Dame, Ind.	W	72-64
2/17/81	Rensselear, Ind.	L	64-84
12/2/81	Notre Dame, Ind.	W	78-44
* - IAIAW	Tournament		
#- North	District Tournament		

 100	Ser 1	1000	1.11
SAINT	JOSEPH'S (PA	.)	
Series t	-		-
	0-0, Away: 1-1, No	eutral: O	
<u>Dαte</u> 1/24/87	<u>Site</u> Philadelphia, Pa.	L	<u>Score</u> 57-71
12/29/90	Philadelphia, Pa. *	W	72-53
* – Texaco	Hawk Classic		
SAINT	LOUIS		
	ame leads 6-1		
	3-1, Away: 3-0, No	eutral: O	
<u>Date</u> 1/20/80	<u>Site</u> Notre Dame, Ind.	L	<u>Score</u> 49-65
1/14/89	St. Louis, Mo.	W	43-03 79-54
2/11/89	Notre Dame, Ind.	W	78-34
2/1/90	Notre Dame, Ind.	W	84-50
2/20/90 1/31/91	St. Louis, Mo. St. Louis, Mo.	W W	78-48 97-48
2/19/91	Notre Dame, Ind.	W	87-47
SAINT	MARY'S (CALI	<b>F.</b> )	
Notre D	ame leads 1-0	-	
	0-0, Away: 0-0, No	eutral: 1	
<u>Date</u> 3/13/99	<u>Site</u> Baton Rouge, La. *	w	<u>Score</u> 61-57
	Tournament (First Rour		01-57
	MARY'S (IND.)		
	ame leads 10-0		
	5-0, Away: 4-0, No	eutral: 1	-0
<u>Date</u>	Site		<u>Score</u>
2/6/78 2/20/78	Notre Dame, Ind. Notre Dame, Ind. *	W W	61-51 69-59
12/11/78	Notre Dame, Ind.	W	71-54
1/27/79	Notre Dame, Ind. *	W	70-43
2/23/79	Rensselear, Ind. #	W	61-49
12/4/79 1/30/80	Notre Dame, Ind. * Notre Dame, Ind.	W W	81-45 73-56
12/8/80	Notre Dame, Ind.	w	71-52
1/28/81	Notre Dame, Ind. *	W	59-44
12/8/81 * – at Sair	Notre Dame, Ind.	W	92-29
	District Tournament		
SAN D	IEGO		
Notre D	ame leads 1-0		
Home:	1-0, Away: 0-0, No	eutral: O	
<u>Dαte</u> 3/17/00	<u>Site</u> Notre Dame, Ind. *	w	<u>Score</u> 87-61
	Cournament (First Round		07-01
	IEGO STATE		
	ego State leads 1.	0	
	0-0, Away: 0-0, No		
<u>Date</u> 3/21/81	Site Analysis Alexandria *	L	<u>Score</u> 34-71
	Anchorage, Alaska * m Lights Tournament	Г	34-71
	RANCISCO		
-	ame leads 2-0		
	1-0, Away: 1-0, No	eutral: O	-0
<u>Date</u>	<u>Site</u>		Score
12/28/97 11/28/98	Notre Dame, Ind. San Francisco, Calif.	W W	62-47 74-43
	A CLARA		71 10
	lara leads 1-0		
	0-0, Away: 0-0, No	eutral: O	-1
<u>Date</u>	Site		<u>Score</u>
3/21/91 * – <i>NWIT</i>	Amarillo, Texas *	L	65-81
	I HALL		
	)ame leads 14-3 7-1, Away: 6-2, No	eutral: 1	-0
<u>Date</u>	Site		<u>Score</u>
12/11/93	Notre Dame, Ind.	L L (at)	55-62
11/26/94 1/2/96	South Orange, N.J. South Orange, N.J.	L (ot) W (ot)	60-65 88-79
3/4/96	Storrs, Conn. *	W	69-58
1/2/97	South Orange, N.J.	W	87-47
2/22/97 1/31/98	Notre Dame, Ind. Notre Dame, Ind	W W	75-61 91-35
1/31/98	Notre Dame, Ind. South Orange, N.J.	W	91-35 87-47

South Orange, N.J.

2/6/99	Notre Dame, Ind.	W	77-49
1/11/00	Notre Dame, Ind.	W	80-52
1/21/01	South Orange, N.J.	W	72-47
1/9/02	Notre Dame, Ind.	W	79-45
2/2/02	South Orange, N.J.	W	65-60
3/1/03	Notre Dame, Ind.	W	62-60
2/8/04	South Orange, N.J.	L	45-51
1/2/05	Notre Dame, Ind.	W W	54-33
3/1/05 *	South Orange, N.J. AST Tournament	vv	41-35
	H CAROLINA		
	Carolina leads 2-0		
Date	0-1, Away: 0-1, Ne Site	utral: u	Score
1/31/81	Notre Dame, Ind.	L	48-124
2/20/82	Columbia, S.C.	Ĺ	54-76
	H DAKOTA	-	0170
	Dakota leads 2-0 0-1, Away: 0-1, Ne	utral 0	.0
Date	Site	uurui. u	<u>Score</u>
1/14/80	Vermillion, S.D.	L	61-76
11/22/80	Notre Dame, Ind.	L	60-67
SOUTI	H FLORIDA		
	-		
	Dame leads 2-0 1-0, Away: 1-0, Ne	utral: 0	.0
Date	Site		Score
12/13/97	Notre Dame, Ind.	W	73-50
12/19/98	Tampa, Fla.	W	83-63
SOUT	HERN ILLINOIS		
	RDSVILLE		
	Dame leads 1-0		
	0-0, Away: 0-0, Ne	utral: 1	-0
<u>Date</u>	Site		Score
1/11/80	DeKalb, Ill. *	W	65-51
* – Huskie	e Invitational		
* – Huskie <b>SMU</b>	e Invitational		
SMU Series	tied 1-1		
SMU Series Home:	tied 1-1 1-0, Away: 0-1, Ne	utral: 0	
SMU Series Home: Date	tied 1-1 1-0, Away: 0-1, Ne <u>Site</u>		<u>Score</u>
SMU Series Home: Date 1/17/82	tied 1-1 1-0, Away: 0-1, Ne <u>Site</u> Notre Dame, Ind.	W	<u>Score</u> 76-70
<b>SMU Series Home:</b> Dαte 1/17/82 1/15/84	<b>tied 1-1 1-0, Away: 0-1, Ne</b> <u>Site</u> Notre Dame, Ind. Dallas, Texas	W L	<u>Score</u> 76-70 63-64
<b>SMU</b> <b>Series Home:</b> <u>Date</u> 1/17/82 1/15/84 <b>SOUTI</b>	tied 1-1 1-0, Away: 0-1, Ne Site Notre Dame, Ind. Dallas, Texas HWEST MISSOU	W L	<u>Score</u> 76-70 63-64
SMU Series Home: Date 1/17/82 1/15/84 SOUTI Notre I	tied 1-1 1-0, Away: 0-1, Ne Site Notre Dame, Ind. Dallas, Texas HWEST MISSOU Dame leads 2-0	U RI STA	<u>Score</u> 76-70 63-64
SMU Series Home: Date 1/17/82 1/15/84 SOUTI Notre I Home:	tied 1-1 1-0, Away: 0-1, Ne Site Notre Dame, Ind. Dallas, Texas HWEST MISSOU Dame leads 2-0 1-0, Away: 0-0, Ne	U RI STA	<u>Score</u> 76-70 63-64 <b>XTE</b>
SMU Series Home: Date 1/17/82 1/15/84 SOUTI Notre I Home: Date	tied 1-1 1-0, Away: 0-1, Ne Site Notre Dame, Ind. Dallas, Texas HWEST MISSOU Dame leads 2-0 1-0, Away: 0-0, Ne	U RI STA	<u>Score</u> 76-70 63-64 <b>XTE</b> -0 <u>Score</u>
SMU Series Home: Date 1/17/82 1/15/84 SOUTI Notre I Home:	tied 1-1 1-0, Away: 0-1, Ne Site Notre Dame, Ind. Dallas, Texas HWEST MISSOU Dame leads 2-0 1-0, Away: 0-0, Ne Site Lubbock, Texas *	W L T <b>RI ST#</b> sutral: 1 W	<u>Score</u> 76-70 63-64 <b>XTE</b>
SMU Series 5 Home: Date 1/17/82 1/15/84 SOUTI Notre I Home: Date 3/13/98 3/21/04	tied 1-1 1-0, Away: 0-1, Ne Site Notre Dame, Ind. Dallas, Texas HWEST MISSOU Dame leads 2-0 1-0, Away: 0-0, Ne	W L Eutral: 1 W W (ot)	Score 76-70 63-64 <b>XTE</b> -0 <u>Score</u> 78-64
SMU Series Home: Date 1/17/82 1/15/84 SOUTI Notre I Home: Date 3/13/98 3/21/04 * - NCAP	tied 1-1 1-0, Away: 0-1, Ne Site Notre Dame, Ind. Dallas, Texas HWEST MISSOU Dame leads 2-0 1-0, Away: 0-0, Ne Site Lubbock, Texas * Notre Dame, Ind. *	W L Eutral: 1 W W (ot) ad	Score 76-70 63-64 <b>XTE</b> -0 <u>Score</u> 78-64
SMU Series Home: Date 1/17/82 1/15/84 SOUTI Notre I Home: Date 3/13/98 3/21/04 * - NCAP NOTE: Sci	tied 1-1 1-0, Away: 0-1, Ne Site Notre Dame, Ind. Dallas, Texas HWEST MISSOU Dame leads 2-0 1-0, Away: 0-0, Ne Site Lubbock, Texas * Notre Dame, Ind. * A Tournament (First Rour	W L CRIST CUTRAL: 1 W W (ot) ad) ouri State	Score 76-70 63-64 <b>XTE</b> -0 <u>Score</u> 78-64 69-65
SMU Series f Home: Date 1/17/82 1/15/84 SOUTI Home: Date 3/13/98 3/21/04 * - NCAP NOTE: Sci SOUTI	tied 1-1 1-0, Away: 0-1, Ne Site Notre Dame, Ind. Dallas, Texas HWEST MISSOU Dame leads 2-0 1-0, Away: 0-0, Ne Site Lubbock, Texas * Notre Dame, Ind. * A Tournament (First Rour hool now known as Miss	W L CRIST CUTRAL: 1 W W (ot) ad) ouri State	Score 76-70 63-64 <b>XTE</b> -0 <u>Score</u> 78-64 69-65
SMU Series Home: Date 1/17/82 1/15/84 SOUTI Notre I Home: Date 3/13/98 3/21/04 * - NCAP NOTE: Sci SOUTI Notre I Home:	tied 1-1 1-0, Away: 0-1, Ne Site Notre Dame, Ind. Dallas, Texas HWEST MISSOU Dame leads 2-0 1-0, Away: 0-0, Ne Site Lubbock, Texas * Notre Dame, Ind. * A Tournament (First Rour hool now known as Miss HWEST TEXAS	W L FRI STA Sutral: 1 W W (ot) ad) ouri State STATE	Score 76-70 63-64 <b>XTE</b> -0 <u>Score</u> 78-64 69-65
SMU Series f Home: Date 1/17/82 1/15/84 SOUTI Notre I Home: Date SOUTI Notre I Home: Date Date	tied 1-1 1-0, Away: 0-1, Net Site Notre Dame, Ind. Dallas, Texas HWEST MISSOU Dame leads 2-0 1-0, Away: 0-0, Net Site Lubbock, Texas * Notre Dame, Ind. * A Tournament (First Rour hool now known as Miss HWEST TEXAS Dame leads 1-0 0-0, Away: 0-0, Net Site	W L CRISTA Cutral: 1 W W (ot) ouri State STATE	Score 76-70 63-64 <b>ATE</b> -0 <u>Score</u> 78-64 69-65
SMU Series f Home: Date 1/17/82 1/15/84 SOUTI Notre I Home: Date 3/13/98 3/21/04 * - NCA2 NOTE: Sci SOUTI Notre I Home: Date 1/4/86	tied 1-1 1-0, Away: 0-1, Net Site Notre Dame, Ind. Dallas, Texas HWEST MISSOU Dame leads 2-0 1-0, Away: 0-0, Net Site Lubbock, Texas * Notre Dame, Ind. * A Tournament (First Rour hool now known as Miss HWEST TEXAS Dame leads 1-0 0-0, Away: 0-0, Net Site Coral Gables, Fla. *	W L CRISTA Cutral: 1 W W (ot) ouri State STATE	Score 76-70 63-64 <b>XTE</b> -0 <u>Score</u> 78-64 69-65
SMU Series f Home: Date 1/17/82 1/15/84 SOUTI Notre I Home: Date 3/13/98 3/21/04 * - NCAA NOTE: Sci SOUTI Notre I Honre I Honre I Hate 1/4/86 * - Burger	tied 1-1 1-0, Away: 0-1, Ne <u>Site</u> Notre Dame, Ind. Dallas, Texas <b>HWEST MISSOU</b> Dame leads 2-0 1-0, Away: 0-0, Ne <u>Site</u> Lubbock, Texas * Notre Dame, Ind. * A Tournament (First Rour hool now known as Miss <b>HWEST TEXAS</b> Dame leads 1-0 0-0, Away: 0-0, Ne <u>Site</u> Coral Gables, Fla. *	W L TRI STA Cutral: 1 W W (ot) ad) ouri State STATE Cutral: 1 W	Score 76-70 63-64 <b>ATE</b> -0 <u>Score</u> 78-64 69-65
SMU Series f Home: Date 1/17/82 1/15/84 SOUTI Notre I Home: Date 3/13/98 3/21/04 * - NCAP NOTE: Sci SOUTI Notre I Home: Date 1/4/86 * - Burger NOTE: Sci	tied 1-1 1-0, Away: 0-1, Ne Site Notre Dame, Ind. Dallas, Texas HWEST MISSOU Dame leads 2-0 1-0, Away: 0-0, Ne Site Lubbock, Texas * Notre Dame, Ind. * A Tournament (First Rour hool now known as Miss HWEST TEXAS Dame leads 1-0 0-0, Away: 0-0, Ne Site Coral Gables, Fla. * King Classic hool now known as Texa	W L TRI STA Cutral: 1 W W (ot) ad) ouri State STATE Cutral: 1 W	Score 76-70 63-64 <b>ATE</b> -0 <u>Score</u> 78-64 69-65
SMU Series f Home: Date 1/17/82 1/15/84 SOUTI Notre I Home: Date 3/21/04 * - NCA2 NOTE: Sci SOUTI Notre I Home: Date 1/4/86 * - Burger NOTE: Sci SPRIN	tied 1-1 1-0, Away: 0-1, Net Site Notre Dame, Ind. Dallas, Texas HWEST MISSOU Dame leads 2-0 1-0, Away: 0-0, Net Site Lubbock, Texas * Notre Dame, Ind. * A Tournament (First Rour hool now known as Miss HWEST TEXAS Dame leads 1-0 0-0, Away: 0-0, Net Site Coral Gables, Fla. * King Classic hool now known as Texa IG ARBOR	W L TRI STA Cutral: 1 W W (ot) ad) ouri State STATE Cutral: 1 W	Score 76-70 63-64 <b>ATE</b> -0 <u>Score</u> 78-64 69-65
SMU Series f Home: Date 1/17/82 1/15/84 SOUTI Notre I Home: Date 3/13/98 3/21/04 * - NCA2 NOTE: Sci SOUTI Notre I Home: Date 1/4/86 * - Burger NOTE: Sci SPRIN Spring	tied 1-1 1-0, Away: 0-1, Ne <u>Site</u> Notre Dame, Ind. Dallas, Texas <b>HWEST MISSOU</b> Dame leads 2-0 1-0, Away: 0-0, Ne <u>Site</u> Lubbock, Texas * Notre Dame, Ind. * A Tournament (First Rour hool now known as Miss <b>HWEST TEXAS</b> Dame leads 1-0 0-0, Away: 0-0, Ne <u>Site</u> Coral Gables, Fla. * King Classic hool now known as Texa <b>G ARBOR</b> Arbor leads 1-0	W L ERISTA Eutral: 1 W W (ot) ad ouri State STATE Eutral: 1 W s State	Score 76-70 63-64 <b>ATE</b> -0 <u>Score</u> 78-64 69-65
SMU Series f Home: Date 1/17/82 1/15/84 SOUTI Notre I Home: Date 3/13/98 3/21/04 * - NCAP NOTE: Sci SOUTI Notre I Home: Date 1/4/86 * - Burger NOTE: Sci SPRIN Spring Home:	tied 1-1 1-0, Away: 0-1, Ne Site Notre Dame, Ind. Dallas, Texas HWEST MISSOU Dame leads 2-0 1-0, Away: 0-0, Ne Site Lubbock, Texas * Notre Dame, Ind. * A Tournament (First Rour hool now known as Miss HWEST TEXAS Dame leads 1-0 0-0, Away: 0-0, Ne Site Coral Gables, Fla. * King Classic hool now known as Texa G ARBOR Arbor leads 1-0 0-0, Away: 0-0, Ne	W L ERISTA Eutral: 1 W W (ot) ad ouri State STATE Eutral: 1 W s State	Score 76-70 63-64 <b>XTE</b> -0 <u>Score</u> 78-64 69-65
SMU Series Home: Date 1/17/82 1/15/84 SOUTI Notre I Home: Date 3/13/98 3/21/04 * - NCAA NOTE: Sci SOUTI Notre I Home: Date 1/4/86 * - Burger NOTE: Sci SPRIN Spring Home: Date	tied 1-1 1-0, Away: 0-1, Net Site Notre Dame, Ind. Dallas, Texas HWEST MISSOU Dame leads 2-0 1-0, Away: 0-0, Net Site Lubbock, Texas * Notre Dame, Ind. * A Tournament (First Rour hool now known as Miss HWEST TEXAS Dame leads 1-0 0-0, Away: 0-0, Net Site Coral Gables, Fla. * King Classic hool now known as Texas IG ARBOR Arbor leads 1-0 0-0, Away: 0-0, Net Site	W L FRISTA Sutral: 1 W W (ot) ad) ouri State STATE SUTRAL: 1 W s State	Score 76-70 63-64 <b>XTE</b> -0 <u>Score</u> 78-64 69-65 -0 <u>Score</u> 68-43
SMU Series f Home: Date 1/17/82 1/15/84 SOUTI Notre I Home: Date 3/13/98 3/21/04 * - NCA2 NOTE: Sci SOUTI Notre I Home: Date 1/4/86 * - Burger NOTE: Sci SPRIN Spring Home: Date 3/8/80	tied 1-1 1-0, Away: 0-1, Net Site Notre Dame, Ind. Dallas, Texas HWEST MISSOU Dame leads 2-0 1-0, Away: 0-0, Net Site Lubbock, Texas * Notre Dame, Ind. * A Tournament (First Rour hool now known as Miss HWEST TEXAS Dame leads 1-0 0-0, Away: 0-0, Net Site Coral Gables, Fla. * King Classic hool now known as Texa IG ARBOR Arbor leads 1-0 0-0, Away: 0-0, Net Site Upland, Ind.*	W L ERISTA Eutral: 1 W W (ot) ad ouri State STATE Eutral: 1 W s State	Score 76-70 63-64 <b>XTE</b> -0 <u>Score</u> 78-64 69-65
SMU Series f Home: Date 1/17/82 1/15/84 SOUTI Notre I Home: Date 3/13/98 3/21/04 * - NCAA NOTE: Sci SOUTI Notre I Home: Date 1/4/86 * - Burger NOTE: Sci SPRIN Spring Home: Date 3/8/80 * - AIAW	tied 1-1 1-0, Away: 0-1, Net Site Notre Dame, Ind. Dallas, Texas HWEST MISSOU Dame leads 2-0 1-0, Away: 0-0, Net Site Lubbock, Texas * Notre Dame, Ind. * A Tournament (First Rour hool now known as Miss HWEST TEXAS Dame leads 1-0 0-0, Away: 0-0, Net Site Coral Gables, Fla. * King Classic hool now known as Texas (G ARBOR Arbor leads 1-0 0-0, Away: 0-0, Net Site Upland, Ind.* Midwest Regional	W L FRISTA Sutral: 1 W W (ot) ad) ouri State STATE SUTRAL: 1 W s State	Score 76-70 63-64 <b>XTE</b> -0 <u>Score</u> 78-64 69-65 -0 <u>Score</u> 68-43
SMU Series f Home: Date 1/17/82 1/15/84 SOUTI Notre I Home: Date 3/13/98 3/21/04 * - NCAA NOTE: Sci SOUTI Notre I Home: Date 1/4/86 * - Burger NOTE: Sci SPRIN Spring Home: Date 3/8/80 * - AIAW 1	tied 1-1 1-0, Away: 0-1, Net Site Notre Dame, Ind. Dallas, Texas HWEST MISSOU Dame leads 2-0 1-0, Away: 0-0, Net Site Lubbock, Texas * Notre Dame, Ind. * A Tournament (First Rour hool now known as Miss HWEST TEXAS Dame leads 1-0 0-0, Away: 0-0, Net Site Coral Gables, Fla. * King Classic hool now known as Texa IG ARBOR Arbor leads 1-0 0-0, Away: 0-0, Net Site Upland, Ind.* Midwest Regional FORD	W L FRISTA Sutral: 1 W W (ot) ad) ouri State STATE SUTRAL: 1 W s State	Score 76-70 63-64 <b>XTE</b> -0 <u>Score</u> 78-64 69-65 -0 <u>Score</u> 68-43
SMU Series f Home: Date 1/17/82 1/15/84 SOUTI Notre I Home: Date 3/13/98 3/21/04 * - NCA2 NOTE: Sci SOUTI Notre I Home: Date 1/4/86 * - Burger NOTE: Sci SPRIN Spring Home: Date 3/8/80 * - AIAW I Stanfor	tied 1-1 1-0, Away: 0-1, Net Site Notre Dame, Ind. Dallas, Texas HWEST MISSOU Dame leads 2-0 1-0, Away: 0-0, Net Site Lubbock, Texas * Notre Dame, Ind. * A Tournament (First Rour hool now known as Miss HWEST TEXAS Dame leads 1-0 0-0, Away: 0-0, Net Site Coral Gables, Fla. * King Classic hool now known as Texa IG ARBOR Arbor leads 1-0 0-0, Away: 0-0, Net Site Upland, Ind.* Midwest Regional FORD rd leads 2-0	W L FRISTA Futral: 1 W W (ot) ouri State STATE Futral: 1 W s State	Score 76-70 63-64 <b>XTE</b> -0 <u>Score</u> 78-64 69-65 -0 <u>Score</u> 68-43
SMU Series f Home: Date 1/17/82 1/15/84 SOUTI Notre I Home: Date 3/13/98 3/21/04 * - NCA2 NOTE: Sci SOUTI Notre I Home: Date 1/4/86 * - Burger NOTE: Sci SPRIN Spring Home: Date 3/8/80 * - AIAW 1 Stanfor Home:	tied 1-1 1-0, Away: 0-1, Net Site Notre Dame, Ind. Dallas, Texas HWEST MISSOU Dame leads 2-0 1-0, Away: 0-0, Net Site Lubbock, Texas * Notre Dame, Ind. * A Tournament (First Rour hool now known as Miss HWEST TEXAS Dame leads 1-0 0-0, Away: 0-0, Net Site Coral Gables, Fla. * King Classic hool now known as Texa IG ARBOR Arbor leads 1-0 0-0, Away: 0-0, Net Site Upland, Ind.* Midwest Regional FORD rd leads 2-0 0-1, Away: 0-1, Net	W L FRISTA Futral: 1 W W (ot) ouri State STATE Futral: 1 W s State	Score 76-70 63-64 <b>XTE</b> -0 <u>Score</u> 78-64 69-65 -0 <u>Score</u> 68-43
SMU Series f Home: Date 1/17/82 1/15/84 SOUTI Notre I Home: Date 3/13/98 3/21/04 * - NCA2 NOTE: Sci SOUTI Notre I Home: Date 1/4/86 * - Burger NOTE: Sci SPRIN Spring Home: Date 3/8/80 * - AIAW I Stanfor	tied 1-1 1-0, Away: 0-1, Net Site Notre Dame, Ind. Dallas, Texas HWEST MISSOU Dame leads 2-0 1-0, Away: 0-0, Net Site Lubbock, Texas * Notre Dame, Ind. * A Tournament (First Rour hool now known as Miss HWEST TEXAS Dame leads 1-0 0-0, Away: 0-0, Net Site Coral Gables, Fla. * King Classic hool now known as Texa IG ARBOR Arbor leads 1-0 0-0, Away: 0-0, Net Site Upland, Ind.* Midwest Regional FORD rd leads 2-0	W L FRISTA Futral: 1 W W (ot) ouri State STATE Futral: 1 W s State	Score 76-70 63-64 <b>XTE</b> -0 <u>Score</u> 78-64 69-65 -0 <u>Score</u> 68-43
SMU Series f Home: Date 1/17/82 1/15/84 SOUTI Notre I Home: Date 3/13/98 3/21/04 * - NCAA NOTE: Sci SOUTI Notre I Home: Date 1/4/86 * - Burger NOTE: Sci SPRIN Spring Home: Date 3/8/80 * - AIAW 1 Stanfor Home: Date	tied 1-1 1-0, Away: 0-1, Net Site Notre Dame, Ind. Dallas, Texas HWEST MISSOU Dame leads 2-0 1-0, Away: 0-0, Net Site Lubbock, Texas * Notre Dame, Ind. * A Tournament (First Rour hool now known as Miss HWEST TEXAS Dame leads 1-0 0-0, Away: 0-0, Net Site Coral Gables, Fla. * King Classic hool now known as Texa (G ARBOR Arbor leads 1-0 0-0, Away: 0-0, Net Site Upland, Ind.* Midwest Regional FORD rd leads 2-0 0-1, Away: 0-1, Net Site	W L CRISTA Contral: 1 W W (ot) ouri State STATE Contral: 1 W ss State L Contral: 0 L	Score 76-70 63-64 <b>XTE</b> -0 Score 78-64 69-65 -0 Score 68-43
SMU Series f Home: Date 1/17/82 1/15/84 SOUTI Notre I Home: Date 3/13/98 3/21/04 * - NCA2 NOTE: Sci SOUTI Notre I Home: Date 1/4/86 * - Burger NOTE: Sci SPRIN Spring Home: Date 3/8/80 * - AIAW J Stanfor Home: Date 1/4/86	tied 1-1 1-0, Away: 0-1, Net Site Notre Dame, Ind. Dallas, Texas HWEST MISSOU Dame leads 2-0 1-0, Away: 0-0, Net Site Lubbock, Texas * Notre Dame, Ind. * A Tournament (First Rour hool now known as Miss HWEST TEXAS Dame leads 1-0 0-0, Away: 0-0, Net Site Coral Gables, Fla. * King Classic hool now known as Texa (G ARBOR Arbor leads 1-0 0-0, Away: 0-0, Net Site Upland, Ind.* Midwest Regional FORD rd leads 2-0 0-1, Away: 0-1, Net Site Stanford, Calif.	W L FRISTA Sutral: 1 W W (ot) ouri State STATE Sutral: 1 W s State Cutral: 0 L	Score 76-70 63-64 ATE -0 Score 78-64 69-65 -0 Score 68-43 -1 Score 56-61

#### Notre Dame leads 18-2 mo. 9.0 Away: 8.1 Noutral: 1.1

Home: 9	-U, Away: 0-1,	Neutral:	1-1
<u>Date</u>	Site		Score
1/16/88	Notre Dame, Ind.	W	81-64
2/4/89	Syracuse, N.Y.	L	56-63
12/8/90	Notre Dame, Ind.	W	71-66
12/31/91	Syracuse, N.Y.	W	81-60
1/10/96	Notre Dame, Ind.	W	91-52
3/3/96	Storrs, Conn. *	W	70-55
1/15/97	Syracuse, N.Y.	W	72-45
2/6/97	Notre Dame, Ind.	W	90-73
1/21/98	Syracuse, N.Y.	W	87-69
1/26/99	Syracuse, N.Y.	W	94-61
2/17/99	Notre Dame, Ind.	W	82-60
1/15/00	Notre Dame, Ind.	W	71-56
2/14/01	Syracuse, N.Y.	W	75-61
1/29/02	Notre Dame, Ind.	W	71-46
3/3/02	Piscataway, N.J. *	L	79-84
3/4/03	Syracuse, N.Y.	W	62-54
1/21/04	Syracuse, N.Y.	W	64-35
3/2/04	Notre Dame, Ind.	W	54-33
1/5/05	Notre Dame, Ind.	W	75-58
1/19/05	Syracuse, N.Y.	W	74-61
* – BIG EA	ST Tournament		

#### TAYLOR

INITAL				
	Dame leads 2-0 2-0, Away: 0-0, N	eutral: (	)-0	
<u>Date</u>	Site		Score	
1/14/81	Notre Dame, Ind.	W	77-71	
2/10/82	Notre Dame, Ind.	W	79-41	

#### TEMPLE

Series (	ied 2-2		
Home:	2-0, Awαy: 0-2, Ne	utral:	0-0
<u>Date</u>	Site		Score
12/29/89	Philadelphia, Pa.	L	61-70
12/28/91	Philadelphia, Pa.	L	69-80
12/21/93	Notre Dame, Ind.	W	83-51
12/14/02	Notre Dame, Ind.	W	84-61
TENN	ESSEE		
	see leads 16-0		
	0-6, Away: 0-7, Ne	utral:	
<u>Date</u>	Site		<u>Score</u>
11/25/83	Notre Dame, Ind. *	L	56-71
11/24/84	Knoxville, Tenn.	L	57-62
12/9/85	Notre Dame, Ind.	L	63-71
2/14/87	Knoxville, Tenn.	L	55-90
2/3/88	Notre Dame, Ind.	L	71-91
2/20/89	Knoxville, Tenn.	L	43-98
12/3/89	Notre Dame, Ind.	L	54-77
2/9/91	Knoxville, Tenn.	L	71-88
1/12/92	Notre Dame, Ind.	L	82-85
1/4/93	Knoxville, Tenn.	L	48-79
1/7/94	Notre Dame, Ind.	L	70-105
11/19/96	Ruston, La. !	L	59-72
3/29/97	Cincinnati, Ohio @	L	66-80
3/17/02	Knoxville, Tenn. #	L	50-89
12/28/02	Indianapolis, Ind.	L	61-77
11/30/03	Knoxville, Tenn.	L	59-83
* – Notre i	Dame Thanksgiving Cla	ssic	
! – Presea	son WNIT (Semifinal)		
@ - NCAA	A Tournament (National S	Semifina	1)
#- NCAA	Tournament (Second Ro	und)	
TEXAS	5		

	tied 1-1 0-0, Away: 1-1, N	leutral: (	0-0
<u>Date</u>	Site		<u>Score</u>
12/5/86	Austin, Texas*	L	59-84
3/17/97	Austin, Texas !	W	86-83
* – Texas	Classic		
! – NCAA	A Tournament (Second H	Round)	
TEXA	S A&M		

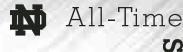
#### **XO_37**

	<b>0-0, Away: 0-0,</b> 1	Neutral:	0-1
<u>Date</u>	Site		Score
12/3/95	Kona, Hawaii *	L (ot)	84-88
* – Kona V	Vomen's Basketball C	lassic	

11/26/04

Los Angeles, Calif.

TCU	3962.00		
	Dame leads 1-0 1-0, Away: 0-0, No	eutral: 0	-0
Date	Site		Score
12/13/90	Notre Dame, Ind.	W	78-67
<b>TEXA</b>	S TECH		
	ech leads 2-1		
	0-0, Away: 1-1, No	eutral: O	
<u>Date</u>	<u>Site</u> Luchbarda Tarras *	т	Score
3/17/96 3/15/98	Lubbock, Texas * Lubbock, Texas *	L W	67-82 74-59
3/25/00	Memphis, Tenn. !	L	65-69
* - NCAA	Tournament (Second Re	ound)	
! – NCAA	Tournament (Mideast R	egional Se	emifinal)
TOLEI	00		
Notre I	Dame leads 3-2		
	2-0, Away: 1-1, No	eutral: O	-1
<u>Date</u>	Site		<u>Score</u>
12/19/88	Notre Dame, Ind.	W	77-70
3/23/89	Amarillo, Texas *	L L	62-85
1/6/90 12/2/98	Toledo, Ohio Notre Dame, Ind.	W	69-70 82-64
11/20/99	Toledo, Ohio	W	68-52
* – <i>NWIT</i>	Tolouo, Onio		00 02
UC IRV	VINE		
	Dame leads 1-0		
	0-0, Away: 1-0, No	eutral: O	-0
Date	Site		Score
12/2/94	Irvine, Cαlif. *	W	72-71
* – UCI/Ne	ewport Beach Marriott C	Classic	
UCLA			
UCLA I	eads 8-4		
	3-2, Away: 1-5, No	eutral: O	-1
<u>Date</u>	Site		<u>Score</u>
12/5/81	Notre Dame, Ind.	L	45-50
11/26/82	Chicago, Ill. *	L	54-82
1/30/83	Westwood, Calif. Notre Dame, Ind.	L W	53-84 70-61
12/3/83 12/30/84	Westwood, Calif.	VV L	51-78
12/21/85	Notre Dame, Ind.	L	67-73
1/5/87	Westwood, Calif.	L (ot)	65-67
12/22/89	Notre Dame, Ind.	W	61-60
11/30/90	Westwood, Calif.	L	75-89
3/18/92	Westwood, Calif. #	L	71-92
11/30/97	Westwood, Calif.	W (2ot)	93-91
11/14/98 * Orana	Notre Dame, Ind. The Crush Classic	W	99-82
	. Tournament (First Rour	nd)	
	NTA BARBAR		
		1	
	Dame leads 2-0 0-0, Away: 1-0, No		_0
<u>Dαte</u>	Site	suuui. I	Score
11/28/97	Santa Barbara, Calif	. W	86-75
3/19/05	Fresno, Calif. *	W	61-51
* – NCAA	Tournament (First Rour	nd)	
UPPEI	r Iowa		
Notre I	Dame leads 1-0		
	0-0, Away: 0-0, N	eutral: 1	-0
<u>Date</u>	Site		<u>Score</u>
1/12/79	DeKalb, Ill. *	W	71-49
* – Northe	ern Illinois Tournament		
USC			
	Dame leads 6-1		
	3-0, Away: 3-0, No	eutral: C	
<u>Date</u>	<u>Site</u> Following Colif	т	Score
1/2/85	Fullerton, Calif.		53-69
12/27/99 12/28/00	Notre Dame, Ind. Los Angeles, Calif.	W W	74-59 70-61
12/28/00	Notre Dame, Ind.	W	62-49
11/29/02	Los Angeles, Calif.	w	69-57
12/22/03	Notre Dame, Ind.	W	73-62
11/26/04	Los Angeles Calif	W	60-56



erie

ູ



Sheila McMillen scored 29 points and buried six three-point field goals to lift Notre Dame to a 93-91 double-overtime win at UCLA in 1997.

#### **U.S. INTERNATIONAL** Notre Dame leads 1-0 Home: 0-0, Away: 0-0, Neutral: 1-0 <u>Date</u> <u>Site</u> Score 3/20/86 Amarillo, Texas * W 86-61 - NWIT UTAH Notre Dame leads 1-0 Home: 0-0, Away: 0-0, Neutral: 1-0 <u>Date</u> <u>Site</u> <u>Score</u> Denver, Colo. * **W** 3/24/01 69-54 * - NCAA Tournament (Midwest Regional Semifinal) VALPARAISO Notre Dame leads 18-0 Home: 8-0, Away: 8-0, Neutral: 2-0 Site Score Date 12/3/77 Notre Dame, Ind. W 48-41 12/1/78 w 57-43 Valparaiso, Ind. 12/9/78 Huntington, Ind. * W 66-52 1/22/79 Notre Dame, Ind. W 57-43 2/22/79 Rensselear, Ind. # W 52-49 1/22/80 Valparaiso, Ind. W 65-55 1/22/81 Notre Dame, Ind. W 57-48 1/21/82 Valparaiso, Ind. W 84-27 12/19/87 Notre Dame, Ind. W 93-60 2/25/88 Valparaiso, Ind. 91-56 W 12/17/95 Notre Dame, Ind. W 90-44 12/21/96 Valparaiso, Ind. W 75-56 12/29/99 Notre Dame, Ind. W 88-63 W 11/17/00 Valparaiso, Ind. 71-46 W 42-35 11/18/01 Notre Dame, Ind. 12/4/02 Valparaiso, Ind. W 74-68 11/21/03 Notre Dame, Ind. W 74-57 11/30/04 Valparaiso, Ind. W 69-59 * – Huntington Tournament

# - North District Tournament

2005-06 WOMEN'S BASKETBALL

60-56

W



Megan Duffy poured in six three-pointers, all in the first half, and finished with a career-high 25 points as Notre Dame defeated Wisconsin in 2003.

#### VANDERBILT

Notre Dame leads 2-1 Home: 1-0, Away: 0-1, Neutral: 1-0					
<u>Date</u>	Site		<u>Score</u>		
1/8/89	Nashville, Tenn.	L	64-86		
1/4/90	Notre Dame, Ind.	W	77-63		
3/26/01	Denver, Colo. *	W	72-64		
* - NCAA	Tournament (Midwest H	Regional Fi	nal)		

#### VILLANOVA

	0ame leads 13-7 6-1, Away: 5-5, No	eutral: 2	2-1
Date	Site		Score
1/6/81	Villanova, Pa.	L	57-70
1/3/83	Villanova, Pa.	W	72-68
2/11/84	Notre Dame, Ind.	W	85-79
12/29/87	Villanova, Pa. *	L	55-56
2/14/96	Notre Dame, Ind.	W	72-56
1/12/97	Villanova, Pa.	W	77-54
2/19/97	Notre Dame, Ind.	W	68-51
1/28/98	Villanova, Pa.	L	54-70
3/1/98	Piscataway, N.J. #	W	56-48
12/12/98	Notre Dame, Ind.	W	63-62
2/10/99	Villanova, Pa.	W	74-52
2/28/99	Piscataway, N.J. #	W	83-53
2/16/00	Villanova, Pa.	W	70-52
12/6/00	Notre Dame, Ind.	W	64-33
1/12/02	Villanova, Pa.	L	59-60
2/26/02	Notre Dame, Ind.	L	45-48
1/25/03	Villanova, Pa.	W	58-56
3/9/03	Piscataway, N.J. #	L	39-50
1/24/04	Notre Dame, Ind.	W	38-36
1/9/05	Villanova, Pa.	L	54-59
* - Wildco	at Tournament		
#- BIGE	AST Tournament		

BIG EAST Tournament

7IN	CE	ΝŇ	ÞS

	nnes leads 1-0 : 0-0, Away: 0-0, N	eutral: 0	-1
<u>Date</u>	Site		Score
3/4/78	Rensselaer, Ind. *	L	69-73
* – IAIA	W Tournament		
TTTDA			

#### VIRGINIA ۲

Virginia leads 2-0					
Home: 0	)-0, Awαy: 0-1, Ne	utral: (	)-1		
<u>Date</u>	Site		<u>Score</u>		
2/22/81	Chicago, Ill.	L	40-68		
1/4/88	Charlottesville, Va.	L	59-79		
VIRGIN	IIA TECH				
Notre D	ame leads 5-1				
Home: 3	3-0, Awαy: 1-1, Ne	utral: 1	l-0		
Home: 3 Date	<b>3-0, Away: 1-1, Ne</b> <u>Site</u>	utral: 1	L-O <u>Score</u>		
	• •	<b>utral:</b> 1 W			
<u>Date</u>	Site		<u>Score</u>		
<u>Dαte</u> 1/3/01	<u>Site</u> Blacksburg, Va.	w	<u>Score</u> 75-64		
<u>Dαte</u> 1/3/01 1/13/01	<u>Site</u> Blacksburg, Va. Notre Dame, Ind.	W W	<u>Score</u> 75-64 75-55		
<u>Dαte</u> 1/3/01 1/13/01 3/5/01	<u>Site</u> Blacksburg, Va. Notre Dame, Ind. Storrs, Conn. *	W W W	<u>Score</u> 75-64 75-55 67-49		

#### * – BIG EAST Tournament WASHINGTON

Notre Dame leads 2-1					
Home: 1-0, Away: 0-1, Neutral: 1-0					
<u>Date</u>	Site		<u>Score</u>		
12/2/95	Kona, Hawaii *	W	80-67		
12/7/03	Seattle, Wash.	L	74-85		
12/11/04	Notre Dame, Ind.	W	72-58		
* – Kona	Women's Basketball Clo	issic			

- Kona	Wolliell's Duskelbull Clus	SSIC	
WEST	ERN MICHIGAN		
Notre I	Dame leads 7-0		
Home:	5-0, Away: 2-0, Ne	utral: (	0-0
<u>Date</u>	Site		Score
12/8/82	Kalamazoo, Mich.	W	68-62
12/14/83	Notre Dame, Ind.	W	75-54
12/5/84	Notre Dame, Ind.	W	76-46
12/2/85	Kalamazoo, Mich.	W	94-65
2/3/87	Notre Dame, Ind.	W	65-58
12/18/00	Notre Dame, Ind.	W	84-54
12/12/01	Notre Dame, Ind.	W	71-48
WEST	VIRGINIA		
Notre I	Dame leads 13-1		
Home:	7-0, Awαy: 5-1, Ne	utral:	1-0
<u>Date</u>	Site		Score
2/26/96	Morgantown, W.Va.	W	73-55
1/9/97	Notre Dame, Ind.	W	103-58
2/25/97	Morgantown, W.Va.	W	80-67
1/14/98	Notre Dame, Ind.	W	86-78
1/7/99	Notre Dame, Ind.	W	111-90
2/20/99	Morgantown, W.Va.	W	89-54
1/5/00	Notre Dame, Ind.	W	75-54
1/24/01	Morgantown, W.Va.	W	87-64
2/19/02	Notre Dame, Ind.	W	72-63
1/8/03	Morgantown, W.Va.	W	66-59
2/1/03	Notre Dame, Ind.	W	69-64
1/17/04	Morgantown, W.Va.	L	51-64
2/26/05	Notre Dame, Ind.	W	82-57
3/6/05	Hartford, Conn. *	W	70-59
* – BIG EA	AST Tournament		
WISCO	NSIN		
	Dame leads 4-2		
	1-1, Awαy: 2-1, Ne	utral:	
<u>Date</u>	Site		Score
3/1/87	Madison, Wis.	W	80-70
12/4/93	Providence, R.I. *	W	77-55
12/9/96	Notre Dame, Ind.	L	69-81
12/8/97	Madison, Wis.	L	77-89

## WISCONSIN-GREEN BAY

	tied 1-1 0-0, Away: 1-1, No	eutral: (	-0
<u>Date</u>	Site		Score
12/4/87	Green Bay, Wis. *	L	65-69
1/25/95	Green Bay, Wis.	W	67-56
* – Phoen	nix Classic		

#### WISCONSIN-LACROSSE

Wisconsin-LaCrosse leads 1-0 Home: 1-0, Away: 0-1, Neutral: 0-0					
<u>Date</u>	Site		<u>Score</u>		
3/15/80	LaCrosse, Wis. *	L	57-80		
* – AIAW	National Tournament				

#### WISCONSIN-MILWAUKEE

Notre	Dame leads 1-0		
_	1-0, Away: 0-0, No	eutral:	
<u>Dαte</u> 1/28/95	<u>Site</u> Notre Dame, Ind.	w	<u>Score</u> 98-50
	-	vv	98-30
WRIG	HT STATE		
Notre 1	Dame leads 2-0		
Home:	1-0, Away: 1-0, No	eutral:	0-0
<u>Date</u>	Site		<u>Score</u>
1/7/95	Dayton, Ohio	W	76-41
1/19/95	Notre Dame, Ind.	W	67-48
XAVIE	ER		
Notre	Dame leads 20-3		
	8-2, Away: 10-1, M	<b>Jeutra</b> l	: 2-0
Date	Site		Score
1/7/84	Cincinnati, Ohio	W	85-68
2/25/84	Notre Dame, Ind.	W	91-77
2/9/85	Notre Dame, Ind.	W	107-61
3/9/85	Cincinnati, Ohio	W	78-50
2/8/86	Notre Dame, Ind.	W	104-57
3/6/86	Cincinnati, Ohio	W	76-43
1/26/89	Notre Dame, Ind.	W	66-52
2/25/89	Cincinnati, Ohio	W	69-56
1/25/90	Cincinnati, Ohio	W	92-59
2/26/90	Notre Dame, Ind.	W	85-61
1/29/91	Notre Dame, Ind.	W	74-50
3/2/91	Cincinnati, Ohio	W	69-53
1/7/92	Notre Dame, Ind.	L	66-69
2/6/92	Cincinnati, Ohio	L	86-104
3/14/92	Cincinnati, Ohio *	W	59-54
1/9/93	Cincinnati, Ohio	W	64-56
2/11/93	Notre Dame, Ind.	L	68-70
1/27/94	Notre Dame, Ind.	W	72-58
2/26/94	Cincinnati, Ohio	W	72-67
3/8/94	Indianapolis, Ind. *	W	72-63
1/5/95	Cincinnati, Ohio	W	72-63
3/1/95	Notre Dame, Ind.	W	86-73
3/9/95	DeKalb, Ill. *	W	83-52
	Tournament		
		-	

#### **YOUNGSTOWN STATE**

	ame leads 1-0 -0, Away: 0-0, l	Neutral:	1-0
<u>Date</u> 12/30/88 * – Saint Jo	<u>Site</u> Philadelphia, Pa. * seph's Invitational	W	<u>Score</u> 61-50

# UNIVERSITY OF NOTRE DAME

11/22/00

12/4/03

Madison, Wis. #

Notre Dame, Ind.

* – Brown PowerBar Tournament # – Coaches vs. Cancer Challenge W

W

83-56

82-64

	1997		Q.P.	
Alaska-Anchorage	Games	<u>Won</u>	Lost 0	20 21 - 56
Adrian	1	0	1	
Alabama	4	1	3	
Alcorn State	1	1	0	
Arizona	4	3	1	A STATEMENT
Arizona State	3	1	2	
Army	1	1	0	74
Auburn Augustana	1	1	0 0	A
Ball State	3	1	2	and the second
Boston College	14	10	4	9
Boston University	1	0	1	and state in here the state
Bowling Green	2	2	0	
Bradley	1	1	0	and the summer of the
Brigham Young	1	1	0	and the second se
Brown	1 25	1	0	and the second second
Butler Cedarville	25 1	19 1	6 0	and the second
Central Florida	1	1	0	
Central Michigan	i	Ō	ĩ	100 March 100 ma
Chicago	1	1	0	
Chicago State	2	2	0	
Cincinnati	1	1	0	
Clark	1	1	0	
Cleveland State	5	5	0	Course
Colorado Colorado State	3 4	0 3	3 1	Maryland Gam
Concordia	4	3 1	0	Massachusetts
Connecticut	21	4	17	Memphis
Creighton	1	1	0	Miami (Fla.)
Davidson	1	1	0	Miami (Ohio)
Dayton	28	22	6	Michigan
Delaware	1	0	1	Michigan State
<b>DePaul</b>	23	9	14	Middle Tennessee
Detroit Duke	24 5	22 4	2 1	Minnesota Missouri
Duquesne	2	2	0	Montana
East Carolina	2	2	Õ	Mount St. Joseph
Eastern Michigan	2	2	0	Mount St. Mary's
Evansville	19	18	1	Nebraska
Fairfield	1	1	0	New Mexico
Florida Internationa		1	0	North Carolina
Fordham Franklin	1	1 0	0 1	North Carolina State Northeast Missouri State
Georgetown	21	19	2	Northern Illinois
George Washington		2	0	Northwestern
Georgia	3	1	2	Northwestern State
Georgia Tech	1	1	0	Oakland
Goshen	6	6	0	Ohio
Grace	2	2	0	Ohio State
Greenville Hawaii	1	1 0	0 1	Oklahoma Old Dominion
Huntington	4	4	0	Pacific
Idaho	1	Ō	ĩ	Pacific Lutheran
Illinois	5	1	4	Pennsylvania
Illinois-Chicago	11	9	2	Penn State
Illinois State	3	2	1	Pittsburgh
Indiana	8	5 1	3	Providence Purdue
Indiana Tech Iona	1	1	0 0	Purdue-Calumet
Iowa	1	1	0	Rice
Iowa State	i	i	Ő	Richmond
IPFW	3	3	0	Rutgers
James Madison	2	0	2	St. Ambrose
Kansas State	1	1	0	St. Francis (III.)
Kent State	1	1	0	St. Francis (Ind.)
LaSalle	9	4	5	St. John's St. Joseph's (Ind.)
Liberty	2	2 1	0 2	St. Joseph's (Ind.) Saint Joseph's (Pa.)
LSU Louisiana Tech	3	1	2	Saint Joseph's (Fd.) Saint Louis
Louisville	3	1	2	Saint Mary's (Calif.)
Loyola (Ill.)	23	20	3	Saint Mary's (Ind.)
Loyola (Md.)	2	2	Ũ	San Diego
Loyola Marymount	1	1	0	San Diego State
Manchester	1	1	0	San Francisco
Marion	4	2	2	Santa Clara Seton Hall
Marquette	30	26	4	NEIVII IIUII



Won

Lost

Games

2

# Series vs.

Opponents

Behind Karen Robinson's 16 points, Notre Dame won the 1990 Texaco-Hawk Classic with a 72-53 win over Saint Joseph's (Pa.) at the famed Palestra in Philadelphia.

3	G	ames	Won	Lost
0	South Carolina	2	0	2
0	South Dakota	2	0	2
3	South Florida	2	2	0
3 4	SIU-Edwardsville	1	1	0
4 6	SMU	2	1	1
8	Southwest Missouri St	ate* 2	2	0
8 0	Southwest Texas State		1	0
-	Spring Arbor	1	0	1
1 0	Stanford	2	0	2
	Syracuse	20	18	2
1	Taylor	2	2	0
0	Temple	4	2	2
1	Tennessee	16	0	16
1	Texas	2	1	1
0	Texas A&M	1	0	21
0	TCU	1	1	Ō
0	Texas Tech	3	1	2
1	Toledo	5	3	2
5	UC Irvine	1	1	0
1	UCLA	12	4	8
1	UC Santa Barbara	2	2	0
0	Upper Iowa	1	1	Ō
0	USC	7	6	1
1	U.S. International	1	1	0
1 5	Utah	1	1	0
5 0	Valparaiso	18	18	0
0	Vanderbilt	3	2	1
-	Villanova	20	13	7
0	Vincennes	1	0	1
4	Virginia	2	0	2
0	Virginia Tech	6	5	1
0	Washington	3	2	1
13	Western Michigan	7	7	0
0	West Virginia	14	13	1
1 0	Wisconsin	6	4	2
-	Wisconsin-Green Bay	2	1	1
12	Wisconsin-LaCrosse	1	0	1
0	Wisconsin-Milwaukee	1	1	0
1	Wright State	2	2	0
0	Xavier	23	20	3
0	Youngstown State	1	1	Ũ
3	Totals	829	575	254
1 1 0	* - school now known as l	Missouri S	State	
U	** - school now known as			

school now known as Missouri State ** - school now known as Texas State **boldface** indicates 2005-06 opponent

#### 2005-06 WOMEN'S BASKETBALL

# Honors

and Awards

In both their junior and senior seasons (1996 and 1997), Katryna Gaither (left) and Beth Morgan (right) were selected to the Associated Press honorable mention All-America team.



Awarded to a Notre Dame senior student-athlete who is most exemplary as a student and leader

icudei.	
Krissi Davis	1991
Lisa Kuhns	
Maggie Lally	
Carol Lally	
Kara Leary	
Ruth Riley	

#### **Francis Patrick O'Connor Award**

#### Academic All-America® Team Member of the Year

Ruth Riley	
Ruth Riley	

#### Academic All-America® Team

Maggie Lally	1980, 1981 (Second Team)
Shari Matvey	
Ruth Riley	
Mary Beth Schueth	1983 (Second Team)

Naismith Player of the Year	
Ruth Riley	1

Associated Press Player of the Year

Ruth Riley ......2001



Muffet McGraw	
WBCA National Co	ach of the Year
Muffet McGraw	
Sports Illustrated P	layer of the Year
Ruth Riley	
Sports Illustrated Player of the Year	
Ruth Riley	
Sports Illustrated Coach of the Year	
Muffet McGraw	
Frances Pomeroy	Naismith Award
Niele Ivey	
United States Bas Association All-An	

#### United States Basketball Writers Association Women's Basketball Scholar-Athlete of the Year

#### **Associated Press All-America Team**

Jacqueline Batteast	
	2004 (Honorable Mention)
Megan Duffy	. 2005 (Honorable Mention)
Katryna Gaither 1996	, 1997 (Honorable Mention)
Niele Ivey	2001 (Third Team)
Beth Morgan1996	, 1997 (Honorable Mention)
Alicia Ratay2000	, 2002 (Honorable Mention)
Ruth Riley	
	1999 (Third Team)

#### **UPI All-America Team**

Katryna Gaither	1996 (Honorable Mention)
Beth Morgan	1996 (Honorable Mention)

#### **KODAK/WBCA All-America Team**

Jacqueline Batteast	
Ruth Riley	

#### KODAK/WBCA All-America Team Finalist (Honorable Mention All-America)

<u>.</u>	
Jacqueline Batteast	2002, 2004
Megan Duffy	2005
Katryna Gaither	1996, 1997
Beth Morgan	1996, 1997
Ruth Riley	1999, 2000
Karen Robinson	

#### **Basketball Times All-America Team**

Jacqueline Batteast ......2004 (Fifth Team)

Successful	Farming	All-America
Team		
Sheila McMillen		

Basketball Times All-Freshman Team

Ruth Riley199	38
NCAA Final Four	

Most Ou	tstanding	Player
Ruth Riley .		

Ruth Riley	
------------	--

#### NCAA Final Four

All-Tournament Team	
Niele Ivey	2001
Ruth Riley	2001

#### **NCAA** Tournament Regional MVP

Katryna Gaither	
Ruth Riley	

#### NCAA Regional All-Tournament Team

Jacqueline Batteast	
Katryna Gaither	
Beth Morgan	
Alicia Ratay	
Ruth Riley	
	2000 (Mideast Region)
Kelley Siemon	

#### National Women's Invitation All-Tournament Team

Katryna Gaither	
Karen Robinson	
Mary Gavin	
Trena Kevs	

#### Preseason WNIT All-Tournament Team

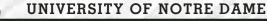
Jacqueline Batteast (MVP)	
Megan Duffy	
Katryna Gaither	

#### **CBS/Chevrolet Player of the Game**

Katryna Gaither	
	(Jan. 4 vs. Ohio State)

#### **BIG EAST Player of the Year**

Jacqueline Batteast	.2005
Ruth Riley	.2001



#### **BIG EAST Coach of the Year**

	Muffet	McGraw	
--	--------	--------	--

#### **BIG EAST Defensive** Player of the Year

Ruth	Riley	 		 2000,	2001

#### BIG EAST Most Improved Player

Megan Duffy	2004
Kelley Siemon	2001

#### **BIG EAST Rookie of the Year**

Jacqueline Batteast	2
Alicia Ratay200	0

#### **BIG EAST Female Scholar-**Athlete of the Year

-	
Ruth Rilev	

#### **BIG EAST Women's Basketball** Scholar-Athlete of the Year

Alicia Ratay20	003
Ruth Riley20	001

#### **BIG EAST All-Conference Team**

Jacqueline Batteast	
	2002, 2003 (Second Team)
Megan Duffy	2005 (First Team)
	2004 (Honorable Mention)
Katryna Gaither	
Niele Ivey	
	2000 (Second Team)
	1999 (Third Team)
Sheila McMillen	
Beth Morgan	
Alicia Ratay	2003 (Honorable Mention)
	2002 (First Team)
	2001 (Third Team)
Ruth Rileyl	999, 2000, 2001 (First Team)
Kelley Siemon	2001 (Honorable Mention)

#### **BIG EAST All-Freshman Team**

Charel Allen	
Jacqueline Batteast	
Courtney LaVere	
Alicia Ratay	
Ruth Riley	

#### **BIG EAST All-Tournament Team**

Megan Duffy	
Katryna Gaither	
Sheila McMillen	
Beth Morgan	
Ruth Riley	
Kelley Siemon	

#### **BIG EAST Player of the Week**

	-
Jacqueline Batteast	
	2004 (Nov. 22, Dec. 20)
	2003 (Dec. 29)
Teresa Borton	
Megan Duffy	
Katryna Gaither	
	1996 (Jan. 9 & 16)
Danielle Green	
Niele Ivey	
	1999 (Feb. 8)
	1998 (Nov. 16, Dec. 15)
Sheila McMillen	
Beth Morgan	
	1995 (Dec. 4)
Alicia Ratay	
	2002 (Feb. 18 & 25)

......2001 (Jan. 1 & 22, Feb. 12) Ruth Riley ..... 2000 (Feb. 21) 1999 (Jan. 11, Feb. 1, Dec. 6) 1998 (Dec. 28) Kelley Siemon ..... 

#### **BIG EAST Rookie/Freshman of the Week**

Charel Allen	
Jacqueline Batteast	
	2001 (Dec. 3, 10 & 17)
Diana Braendly	
Katy Flecky	
Ericka Haney	
Sherisha Hills	
Courtney LaVere	
Alicia Ratay	2000 (Jan. 10, Feb. 7, 14 & 21)
	1999 (Dec. 6 & 20)
Ruth Riley	

#### **BIG EAST Academic All-Star Team**

Jeannine Augustin	
Jacqueline Batteast	
Diana Braendly	
Teresa Borton	2002, 2003, 2004, 2005
Megan Duffy	
Imani Dunbar	
Stacy Fields	
Katy Flecky	
Danielle Green	
Monique Hernandez	
Kari Hutchinson	
Adrienne Jordan	
Jeneka Joyce	
Jill Krause	
Courtney LaVere	
Sheila McMillen	
Beth Morgan	
Mollie Peirick	
Carey Poor	
Susie Powers	
Alicia Ratay	2000, 2001, 2002, 2003
Ruth Riley	1998, 1999, 2000, 2001
Le'Tania Severe	
Karen Swanson	2000, 2001, 2002, 2003
Amanda Tsipis	
Anne Weese	
Kelsey Wicks	

#### Midwestern Collegiate Conf. Player of the Year

Karen Robinson......1991, 1990

#### Midwestern Collegiate Conf. Coach of the Year

Muffet McGraw	7	

#### Midwestern Collegiate Conf. Newcomer of the Year

Beth Morgan	100/

#### Midwestern Collegiate Conf. **Tournament MVP**

Krissi Davis	1989, 1991
Margaret Nowlin	
Karen Robinson	

#### All-Midwestern Collegiate Conf. Team

Letitia Bowen	1994 (First Team)
	1993 (Second Team)
Krissi Davis	1991 (First Team)
	1990 (Second Team)
Katryna Gaither	1995 (First Team)



	9
Sara Liebscher	B
(Second Team)	5
Beth Morgan1994, 1995	Q
(First Team)	1.00
Margaret Nowlin1992	
(First Team)	
Karen Robinson	Awa
(First Team)	-
Coquese Washington1991, 1993	9
(Second Team)	-
	Q
Midwestern Collegiate Conf.	S

#### Midwestern Collegiate Conf. All-Newcomer Team

Stacy Fields	
Comalita Haysbert	
Michelle Marciniak	
Beth Morgan	
Kristin Knapp	
Mollie Peirick	
Coquese Washington	
Kristin Knapp Mollie Peirick	

#### Midwestern Collegiate Conf. **All-Tournament Team**

Letitia Bowen	
Krissi Davis	
Beth Morgan	
Margaret Nowlin	
Sherri Orlosky	
Karen Robinson	

#### Midwestern Collegiate Conf. **Players of the Week**

Letitia Bowen	
Krissi Davis	
	1990 (March 6)
Katryna Gaither	
Michelle Marciniak	
Beth Morgan	
	1993 (Dec. 26)
Margaret Nowlin	
	1990 (Feb. 18)
Sherri Orlosky	
Karen Robinson	
	1990 (Jan. 28)
	1988 (Dec. 5)

#### **North Star Conference** Player of the Year

.1986, 1987 Trena Keys .....

#### North Star Conference Coach of the Year

couch of the feur	1
Mary DiStanislao	
Muffet McGraw	

#### All-North Star Conference Team

Sandy Botham	1986, 1987, 1988 (First Team)
	1985 (Second Team)
Heidi Bunek	
Mary Gavin	
	1986, 1988 (Second Team)
Mary Beth Schueth	
	1984 (Second Team)



Irish IN 5 the Ъ H Ó ົ

Notre Dame has had a noteworthy presence in the professional ranks in recent years. Eight former Irish players have graced the rosters of the Women's National Basketball Association (WNBA), the National Women's Basketball League (NWBL) and the now- defunct American Basketball League (ABL) during the last eight seasons. Notre Dame also played a major role in the last five WNBA Drafts, as five players, including four

starters from the 2001 Irish NCAA championship squad - Ruth Riley, Niele Ivey & Kelley Siemon (2001 Draft) and Ericka Haney (2002) - were chosen in the event.

Riley was a first-round selection by the Miami Sol, going fifth overall. She helped lead the Sol to the WNBA playoffs in her rookie season of 2001 before the franchise folded in the winter of '02. She then was picked first in the 2003 WNBA Dispersal Draft by the Detroit Shock, where she started and helped lead that team to the WNBA Championship. Riley was named the MVP of the '03 WNBA Finals after scoring a career-high 27 points in the decisive third game. Riley has averaged 8.3 points, 4.9 rebounds and 1.5 blocks per game in her first five seasons, and she was voted a WNBA All-Star for the first time in 2005, earning a spot in the starting lineup for the East squad.

Ivey did not have to go far to continue her playing career, after she was picked in the second round by the Indiana Fever with the 19th overall choice. She has averaged 8.1 points and 1.87 assists per game in her pro career, helping Indiana reach the WNBA playoffs for the first time ever in 2002. Ivey signed as a free agent with the Detroit Shock in 2005 and later that year, she moved on to her current team, the Phoenix Mercury.

Siemon was chosen by the Los Angeles Sparks in the third round with the 48th overall selection. Haney was also a third-round choice (47th overall), taken by the Detroit Shock.

Most recently, Notre Dame All-America forward Jacqueline Batteast was chosen in the second round (17th overall pick) of the 2005 WNBA Draft by the Minnesota Lynx. Batteast appeared in eight games during her rookie season, averaging 0.6 rebounds and 0.4 assists per game.

Seventh-year Irish associate head coach Coquese Washington, a 1992 graduate, retired from the WNBA in 2003 after a successful eight-year professional career. She spent two years as a point guard for the WNBA's New York Liberty (1998-99) before being drafted by the Portland Fire in the 2000 WNBA Expansion Draft. But before she could begin her career with the Fire,



Ruth Riley '01 Miami Sol 2001-02; Detroit Shock 2003-05 (WNBA)

Washington was traded to Houston, where she helped lead the Comets to their fourth consecutive WNBA Championship in 2000. She was traded to the Indiana Fever in 2002, where she was reunited with Ivey, her former protege at Notre Dame.

Washington had experience playing in both U.S. professional leagues. She was drafted by the ABL's Portland Power in their inaugural season and played for that team during the 1996-97 campaign. As the starting point guard on that squad, she averaged 3.4 points, 3.0 rebounds and 1.7 assists.

Haney, Meaghan Leahy (a reserve on the '01 NCAA championship team) and Majenica Rupe ('93) all played in 2003 in the National Women's Basketball League (NWBL), a winter professional circuit which features numerous WNBA players who do not wish to travel overseas during the offseason. Haney and Rupe suited up for the Grand Rapids Blizzard, while Leahy played for the Springfield (Mass.) Spirit.

Since 2004, Riley has spent her WNBA offseason staying sharp by playing for the NWBL's Colorado Chill. In her first two years in that league, Riley has led the Chill to a pair of regular-season titles and 2005 NWBL Championship. Riley herself is averaging 14.4 points and 8.8 rebounds per game in her NWBL career. This past season, she led the league in rebounding (9.3 rpg.), field goal percentage (.563) and free throw percentage (.915), while placing fourth in scoring (15.7 ppg.).

Two members of Notre Dame's 1997 Final Four squad also spent time in the pro ranks. After a season with the ABL's Philadelphia Rage, Beth Morgan (Cunningham) signed with the WNBA in May of 2000 and was assigned to the Washington Mystics, where she played in 21 games and averaged 2.8 points and 1.0 rebounds per game that year. Katryna Gaither also was signed by the WNBA in May of 2000 and was assigned to the Utah Starzz. After being released from the Starzz, Gaither was picked up by the Indiana Fever, where she finished out the 2000 campaign. After a season in Europe, Gaither returned to the WNBA in 2002, spending time with the Cleveland Rockers, Los Angeles Sparks and Washington Mystics.



Niele Ivey '01 Indiana Fever 2001-04; Detroit Shock 2005; Phoenix Mercury 2005 (WNBA)



Jacqueline Batteast '05 Minnesota Lynx 2005 (WNBA)



# UNIVERSITY OF NOTRE DAME

# National

The name Notre Dame has appeared prominently on the rosters of the USA Women's Basketball national team squads during the last decade.

Most recently, current senior point guard **Megan** Duffy played on the 2005 USA World University Games Team. Duffy was the starting point guard in all seven games for Team USA, averaging 6.1 points and 2.1 assists with a team-high .400 threepoint percentage as the United States went a perfect 7-0 and won the gold medal.

In 2004, standout center Ruth Riley ('01) was a member of the U.S. Senior National Team that went undefeated and won the gold medal at the Athens Olympics. Riley averaged 3.4 points and 2.4 Former Notre Dame All-American Ruth Riley (second from right) and her U.S. Olympic teammates celebrate their gold medal at rebounds per game with a .667 the 2004 Athens Games. field goal percentage during the Games, seeing action in

seven of Team USA's eight contests.

Riley thus became one of only six players in history to win a NCAA title (Notre Dame - 2001), a WNBA championship (Detroit - 2003) and an Olympic gold medal (2004). She also capped off an unprecedented gold rush by Notre Dame alumnae in Athens, as former Irish studentathletes won four gold medals at the '04 Olympics.

Riley's Olympic stint was her third with the USA Women's Basketball program. As a member of the 1999 U.S. World University Games team, she was the third-leading scorer (10.3 ppg.) and second-leading rebounder (5.1 rpg.) as she helped her squad, coached by Penn State's Rene Portland, to a 4-2 record in capturing the silver medal. She scored in double figures in four of the six contests with her best game coming against South Africa when she had 16 points and nine rebounds, personal highs during the tournament. Riley also averaged 7.3 points and 5.3 rebounds at the Spanish International Tournament, a tuneup to the World University Games.

Following her freshman season, Riley was a dominant force as a member of the 1998 USA Women's Select Team. She helped the squad to a 7-1 record against teams from Puerto Rico, Poland and Spain during its 15-day tour. The team was headed up by current Ole Miss head coach Carol Ross.

Riley was the team's second leading scorer (10.3 ppg.) and top rebounder (7.5 rpg.). She recorded two double-double performances as the Irish went 3-0 against Puerto Rico to open the tour. She had 12 points and 11 rebounds in the opening game, and in the third and final contest versus Puerto Rico, Riley finished with 20 points and 10 rebounds. In the eight-game tour, Riley led the team in rebounding on four occasions.

Former class of 1997 standouts **Beth** Morgan (Cunningham) and Katryna Gaither also have been members of USA teams, competing in the summer of 1999. Both played on the U.S. Pan American Games team that won the bronze medal in Winnipeg,

Manitoba, Canada. Morgan played in all seven games during the Pan Am Games and averaged 5.1 points, while Gaither played in six contests and registered 1.2 points and 1.3 rebounds.

Morgan, Notre Dame's all-time leading scorer, was the first Irish player ever invited to a national team tryout in Colorado Springs, Colo., in June of 1996. The Bloomington, Ind., native earned a spot on the USA Women's Select Team, a special developmental squad designed by USA Basketball to help give elite college players additional international experience while improving the United States' talent pool.

After being named to the squad, Morgan and the squad remained in Colorado Springs to train and scrimmage with the 1996 USA Jones Cup Team against the Russian Olympic Team.

The BIG EAST Conference was well-represented on that '96 Select team as Connecticut mentor Geno Auriemma served as head coach, while former Seton Hall forward Dana Wynne also earned a spot on the 15-player roster.

In the summer of '97, Morgan and Gaither, ended who her Irish career as the second all-time leading scorer and rebounder in school history, were named to the USA Women's World Championship Qualifying Team. The team, coached by current Auburn head coach and 2000 U.S. Olympic mentor Nell Fortner, captured the silver medal at the World Championship Qualifying Tournament in Sao Paulo, Brazil.

Prior to the Qualifying Tournament, the squad made a three-game sweep of the Canadian National Team and won both of its contests against the German National Team. The squad posted a 4-1 record and finished first at the Grand Prix of Slovakia in Myjvava, Slovakia, and went undefeated posting a 3-0 mark with victories over Lithuania, Germany and Italy to win the Super Cup tournament in Bremen, Germany.



1999 - Pan Am Games Team***

#### **BETH MORGAN**

1996 - USA Basketball Select Team

- 1997 World Championship Qualifying Team**
- 1997 World University Games Team*
- 1999 Pan Am Games Team***

#### **RUTH RILEY**

- 1998 USA Basketball Select Team
- 1999 World University Games Team**
- 2004 Senior National (Olympic) Team*

- won gold medal

** - won silver medal *** - won bronze medal

# Fighting in

ົ 5 Trave

Besides being one of the most consistently successful programs in the nation, the Irish also are one of the most well-traveled. Since joining the BIG EAST Conference in 1995-96, the team has played in 59 different cities located in 28 states and the District of Columbia, spanning more than 5,000 miles and six time zones. All along the way, the Irish have traveled in comfort, flying chartered aircraft to and from most road sites, allowing student-athletes to miss only a bare minimum of class time.

In addition, Notre Dame takes advantage of an NCAA rule allowing teams to take a foreign exhibition tour once every four years. In the summer of 2002, the Irish crossed the Atlantic for a 12-day trip to Italy, Monaco and France, during which they hit the court against some of Europe's top club teams. Notre Dame went 3-1 on its trip, which was the first foreign tour in program history. The Irish already are scheduled for another international adventure in May 2006, with Spain the tentative destination.

Below is a list of the cities and states Notre Dame has visited during the past decade, with opponents and/or events in parentheses. Upcoming 2005-06 stops are indicated in bold type (with first-time visits planned for Kalamazoo, Las Vegas and Louisville):

#### ARIZONA

Tempe (Arizona State) Tucson (Arizona)

#### CALIFORNIA

Fresno (NCAA Tournament) Los Angeles (USC) San Francisco (San Francisco) Santa Barbara (UC Santa Barbara) Westwood (UCLA)

COLORADO Boulder (Colorado, WBCA Classic) Denver (NCAA Tournament) Fort Collins (Colorado State)

#### CONNECTICUT

Hartford (Connecticut, BIG EAST Championship, NCAA Tournament) Storrs (Connecticut, BIG EAST Championship)

DISTRICT OF COLUMBIA Washington (Georgetown)

#### FLORIDA

192

Coral Gables (Miami) Lake Buena Vista (Honda Elite 4 Classic) Miami (Florida International) Tampa (South Florida)



In May 2006, Notre Dame is scheduled to embark on a 10-day tour of Spain, highlighted by a stop in the historic city of Seville.

GEORGIA Atlanta (Georgia Tech, Comfort Inn Downtown Classic)

HAWAII Kailua-Kona (Kona Women's Basketball Classic)

ILLINOIS Champaign (Illinois) Chicago (DePaul) DeKalb (Northern Illinois)

INDIANA Bloomington (Indiana) Indianapolis (Butler, Tennessee) Valparaiso (Valparaiso) West Lafayette (Purdue)

IOWA Iowa City (Iowa)

KANSAS Manhattan (Kansas State, NCAA Tournament)

KENTUCKY Louisville (Louisville)

LOUISIANA Baton Rouge (LSU, NCAA Tournament) Ruston (Preseason WNIT)

MASSACHUSETTS Boston (Boston College)

UNIVERSITY OF NOTRE DAME

#### MICHIGAN

East Lansing (Michigan State) Grand Rapids (Women's College Basketball Showcase) Kalamazoo (Western Michigan)

MISSOURI

St. Louis (NCAA Final Four)

#### NEVADA

Las Vegas (Duel in the Desert)

**NEW JERSEY** New Brunswick (Rutgers, BIG EAST Championship) South Orange (Seton Hall)

NEW YORK New York City (St. John's) Syracuse (Syracuse)

**NORTH CAROLINA** Durham (Duke)

#### OHIO

Bowling Green (Bowling Green) Cincinnati (Cincinnati, NCAA Final Four) Columbus (Ohio State) Dayton (Dayton, NCAA Tournament) Toledo (Toledo)

PENNSYLVANIA Philadelphia (Villanova) Pittsburgh (Pittsburgh)

**RHODE ISLAND** Providence (Providence)

SOUTH CAROLINA Columbia (NCAA Tournament)

TENNESSEE Knoxville (Tennessee, NCAA Tournament) Memphis (NCAA Tournament)

TEXAS Austin (Texas, NCAA Tournament) Houston (Rice) Lubbock (Texas Tech, NCAA Tournament)

VIRGINIA Blacksburg (Virginia Tech) Richmond (Wachovia Women's Basketball Invitational)

WASHINGTON Seattle (Washington)

WEST VIRGINIA Morgantown (West Virginia)

WISCONSIN

Madison (Wisconsin, Coaches vs. Cancer Challenge) Milwaukee (Marquette)