N Season

(BE Dunit

MAE

Notre Dame set a school record by defeating seven ranked teams during the 2003-04 regular season.

AME

Season

Þ

Irish Put More Pieces in Place in 2003-04

Notre Dame advances to NCAA Sweet 16 for sixth time in last eight years





Courtney LaVere (#41) and the Notre Dame bench celebrate after LaVere's jumper capped off last year's 66-51 win over No. 4 Connecticut at the Joyce Center.

Notre Dame head coach **Muffet McGraw** has always enjoyed word games. In fact, on any given Irish road trip, you're likely to see her carrying around the latest copy of the New York Times or USA Today crossword puzzle, occasionally turning to her staff for help with a particular clue. However, when it comes to Notre Dame women's basketball, the answers have been perfectly clear — the Irish are one of the nation's premier programs and show no signs of giving up that distinction any time soon.

Consider the following: in the last eight seasons, only five teams have advanced to the NCAA Sweet Sixteen six times — Notre Dame is one of them. Also, just six schools have won 20-or-more games in each of the past 11 years — Notre Dame is one of them. During the last eight seasons, only three programs have attracted Top 20 recruiting classes — Notre Dame is one of them. And finally, over the last eight years, just nine teams have won 200 or more games (averaging at least 25 wins per year) — Notre Dame is one of them.

In 2003-04, the Irish added to their ongoing legacy, setting a school record with seven regular-season wins over Top 25 teams on the way to a 21-11 record, a No. 20 ranking in the final ESPN/USA Today coaches' poll and their fourth trip to the NCAA Sweet Sixteen in the last five years (and second in a row). Notre Dame also made sure the Joyce Center was a house of horrors for visiting teams, going a perfect 15-0 at home for the third time in the last five seasons while extending their home winning streak to 20 games, the second-longest string in school history and the eighth-longest active run in the nation heading into next season.

This 2003-04 Irish squad was a veteran crew with four starters and eight monogram winners back in the fold. The team was bolstered by the experience it gained in the '03 NCAA Sweet Sixteen, and fortified with more than enough talent to compete with any team in the country. The primary question that loomed at the start of the season was whether or not Notre Dame could take that next step and grow into a unit that would capture the attention of the college basketball world.

The Irish would embark on a five-month journey to discover the answer to that question, and the trip would not always be a smooth one. Notre Dame has never backed down from tough competition in the past and the 2003-04 campaign was no exception. The Irish played a rigorous schedule that was ranked among the Top 20 in the nation all year long and featured 11 games against Top 25 opponents, as well as 16 games against teams that qualified for the NCAA Tournament.

The tests began early as Notre Dame faced a pair of ranked teams (and eventual NCAA participants) in Auburn and Colorado at the WBCA Classic in mid-November. The Irish looked sharp in their season-opening 77-64 win over Auburn and were poised to win the WBCA Classic title one night later at Colorado before the Buffaloes rallied to send the game to overtime and won a narrow decision in the extra session. However, the positive energy that came from a solid opening weekend was tempered over the next three weeks, as home wins over Valparaiso and Wisconsin were offset with disappointing losses on the road at Michigan State, eventual NCAA runner-up Tennessee and Washington.

The Irish rebounded nicely to end the month of December, winning their last four games, including their first road victory of the year at Colorado State. But again, Notre Dame's momentum was blunted with consecutive road losses at Purdue and Georgetown. The latter setback in the BIG EAST Conference opener was especially disheartening, as the Irish held a six-point lead in the final 43 seconds before the Hoyas came back for the win.

Returning from Washington, D.C., with a 7-6 record and games with nationallyranked Virginia Tech and Connecticut looming on the horizon, Notre Dame's fortunes did not appear particularly good. However, in what McGraw often said was the turning point of the season, the players stepped off the bus and immediately headed to the practice gym at the Joyce Center to begin working out on their own a sign of accountability, discipline and desire that would come to symbolize the second half of the Irish season.

Back in front of its home fans, Notre Dame began its turnaround with a 53-40 win over Virginia Tech, using a signature defensive performance that was commonplace for the Irish in BIG EAST action. Still, it wasn't until fourthranked Connecticut came to the Joyce Center three nights later that many Irish fans and interested basketball observers realized the potential for greatness Notre Dame possessed.

Playing with a brash confidence and relaxed nature, the Irish attacked the Huskies from the opening tip, bolting out to a 14-point lead midway through the first half. Five times in the second period, UConn pulled within α single possession against Notre Dame. And five times, the Irish repelled the Huskies' charge, scoring the final 13 points of the game to post a 66-51 victory, marking the third time in the last four seasons that Notre Dame has dealt Connecticut a double-digit loss. Coupled with the Irish men's basketball team's wins over Syracuse and Connecticut later in the year, Notre Dame was the only school to boast victories over the 2003 and 2004 NCAA champions on both the women's and men's side.

The win over UConn would be only the first salvo in a streak that saw the Irish win 12 of their final 15 regular-season games. Included in that run were heart-stopping home victories over nationally-ranked Villanova and BIG EAST Tournament champion Boston College, as well as a pair of decisive wins over Top 25 stalwart Miami. During that stretch, Notre Dame's defense was superb, holding opponents to an



average of less than 50 points per game, highlighted by a school-record streak of seven consecutive games where Irish foes were limited to 52 points or less.

For the third consecutive year, Notre Dame found the going rough at the BIG EAST Championship, dropping a six-point decision to Rutgers in the quarterfinals. Still, the Irish had built up an impressive body of work during the regular season and were rewarded with a No. 5 seed in the NCAA Tournament, playing host to the Missouri Valley Conference champion, Southwest Missouri State in the opening round at the Joyce Center. In one of the more exciting games in the 2004 NCAA Tournament, Notre Dame fought off a determined SMS squad and won 69-65 in overtime.

Two nights later, the Irish booked their place in the Sweet Sixteen, and completed an undefeated home season in the process, with a 59-46 win over Middle Tennessee. In the ensuing East Regional semifinal against top-seeded Penn State, Notre Dame gave the Lady Lions all they wanted and then some, holding PSU's high-powered offense in check the entire way and opening up a pair of five-point leads. The score was tied with a minute to play and Notre Dame had a chance to retake the lead, but two shots misfired and Penn State scored the final six points to escape with a 55-49 win, ending the season for the Irish.

Notre Dame had much to be proud of during the 2003-04 season, including several individual accomplishments. Forward **Jacqueline Batteast** emerged as one of the nation's brightest stars,



Megan Duffy emerged as one of the premier point guards in the BIG EAST, averaging 9.9 ppg. to earn the league's Most Improved Player Award in 2003-04.

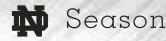


Jacqueline Batteast was a fifth-team All-America selection by Basketball Times after helping lead Notre Dame to its second consecutive NCAA Sweet Sixteen appearance.

averaging a career-high 16.0 points and 8.6 rebounds per game with 13 double-doubles. An AP honorable mention and *Basketball Times* Fifth Team All-America pick as well as a firstteam all-BIG EAST selection, Batteast was at her best against top competition, averaging 16.3 points and 9.0 rebounds with five double-doubles in 11 games against Top 25 teams. She also was outstanding in Notre Dame's three-game NCAA Tournament run, averaging 22.0 points and 11.7 rebounds per game with three doubledoubles to earn a spot on the NCAA East Regional All-Tournament Team.

Guard **Megan Duffy** was another breakout performer for the Irish in '03-04. After averaging 3.0 points and 2.3 assists per game as a freshman, she more than tripled her scoring to 9.9 ppg., and doubled her assists to 3.9 apg., while scoring in double figures 17 times. For her efforts, she was named the BIG EAST Most Improved Player and was an honorable mention all-conference choice.

The 2003-04 season was one of growth and maturity for Notre Dame and the promise for the future of Irish women's basketball is exceptionally bright. The Irish have seven monogram winners and four starters set to return, along with four talented freshmen. Together, this group will look to mesh into a cohesive unit that has its eyes set on a singular goal — a third trip to the NCAA Final Four and the program's second national championship.



Noting the 2003-04 Season

- Notre Dame advanced to the NCAA Sweet Sixteen for the sixth time in the past eight seasons, the fourth time in five years and the second consecutive season. The Irish also made their ninth consecutive NCAA Tournament appearance and earned the 11th NCAA berth in the program's history.
- The Irish posted their 11th consecutive 20-win season in 2003-04, making Notre Dame one of just six schools in the country with an active streak of that length.
- Notre Dame went undefeated at home (15-0) for the third time in the past five seasons. The Irish will enter the 2004-05 season with an active 20-game home winning streak, the second-longest run of its kind in school history. Since the start of the 1998-99 season, Notre Dame is 79-6 (.929) at the Joyce Center, including a 17-3 (.850) mark against Top 25 opponents.
- From Jan. 21-Feb. 17, 2004, Notre Dame put together the finest defensive run in school history. In that eight-game stretch, the Irish held their opponents to an average of just 47.6 points per game. Included in that time was a schoolrecord span of seven consecutive games in which Notre Dame limited opponents to 52 points or less.
- Notre Dame battled through another typically-tough schedule in 2003-04, playing 11 games vs. Top 25 opponents, all of which advanced to the NCAA Tournament. The Irish found much success navigating that challenge, going 7-4 against these ranked teams. The seven regular-season victories over Top 25 teams set a new school record, topping the previous mark of five established by the 2000-01 national championship team.
- For the fourth consecutive season, Notre Dame ranked among the top 15 in the nation in home attendance. The Irish were 12th in the country with an average of 6,650 fans per game at the Joyce Center.



Graduated N

Seniors

OVERVIEW: A competitive and experienced backcourt player who returned for a successful senior season after a nearly two-year layoff ... gave Irish considerable depth at guard ... ran the floor extremely well ... strong defensive presence allowed the Irish to become more of

a pressing team in the backcourt ... played with great deal of confidence, passion and intensity ... also possessed quick hands and solid shooting eye from the perimeter ... has taken her leadership skills into the coaching ranks, where she will begin the 2004-05 season as the head girls' basketball coach at Marian High School in nearby Mishawaka, Ind.

AS A SENIOR: Appeared in 31 games for the Irish, starting 18 times and averaging 2.9 points and 1.9 rebounds per game ... team went 13-5 when she was in the starting lineup ... made all three of her shots from the field, including her second career three-pointer, and scored seven points vs. Auburn ... tallied four points at Colorado ... had four points and career-high tying three

Hernandez's Career Highs

Points

10, three times (MR: vs. Miami, 2/25/04)

Rebounds

7 vs. Georgetown, 2/4/04

Assists

4, twice (MR: vs. Middle Tennessee, 3/23/04)

Blocked Shots 2, twice (MR: at Syracuse, 1/21/04)

Steals

3, twice (MR: vs. Miami, 2/25/04)

Field Goals Made 5 at Seton Hall, 1/21/01

Field Goal Attempts 10 at Seton Hall, 1/21/01

Three-Point Field Goals Made 2 at Washington, 12/7/04

Three-Point Field Goal Attempts 2, six times (MR: vs. Georgetown, 2/4/04)

Free Throws Made 4 at USC, 12/28/00

Free Throw Attempts 6 at St. John's, 1/9/01

Minutes Played 35 vs. Syracuse, 3/2/04



#23 Monique Hernandez

5-9 • Guard

Rio Rancho, New Mexico Cibola H.S.

BIG EAST Academic All-Star Team (2001, 2004)

assists vs. Valparaiso ... contributed two points and two assists against Wisconsin ... canned careerhigh two threepointers in αs many attempts and added two assists at Washington ... matched career best with 10 points (4-7 FG) vs. Dayton ... made first career start vs. Virginia Tech, pitching in four rebounds and a career-best three steals in 21 minutes ... started against Connecticut, scoring Notre Dame's first basket while playing 14 minutes ... had four points and three rebounds at West Virginia ... tied career high with two blocks at Syracuse ... tallied seven points and career-high seven rebounds while playing career-best 30 minutes in rematch vs Georgetown ... collected six points



and two assists against Providence ... tied career high scoring total for second time this year with 10 points (4-7 FG) in second matchup with Miami ... buried threepointer at Rutgers ... chalked up six points, six rebounds and career-high four assists in Senior Night win over Syracuse ... pulled down four rebounds in BIG EAST quarterfinal vs. Rutgers ... hit jumper two minutes into overtime, putting Irish ahead

to stay in NCAA first-round win over Southwest Missouri State ... finished with six points, three rebounds, and three assists against SMS ... matched career high with four assists, to go with three rebounds, in the second round against Middle Tennessee.



88



REDSHIRT SEASON: Did not play ... focused solely on academics during fall semester ... suited up with Irish practice squad during spring semester.

AS A JUNIOR: Appeared in 11 games for the Irish, averaging 0.2 points and 0.6 assists in 6.9 minutes per game ... posted season highs of two points, three rebounds and three assists vs. Army ... elected to leave team for personal reasons on Jan. 1.

AS A SOPHOMORE: Played in 25 games and averaged 2.6 points and 1.1 rebounds ... played season-high 25 minutes vs. Seton Hall and scored career-high 10 points ... grabbed a career high five rebounds in BIG EAST opener against Villanova ... sparked Irish in 70-61 win at

USC with eight points ... played in every game except Fordham, first Virginia Tech game, Syracuse and Rutgers ... played 15 minutes in back-to-back games vs. St. John's and Virginia Tech ... had two points, two steals and an assist in 11 minutes vs. Miami ... scored three points and had two assists and two rebounds in 13 minutes at Pittsburgh ... sprained MCL in her knee forced her to sit out BIG EAST championships ... played nine minutes and scored four points in NCAA tournament 1st-round win over Alcorn State ... scored three points in 2nd-round win over Michigan and against Utah in regional semifinal victory ... also saw action in post-season matchups with Vanderbilt and Connecticut.

AS A FRESHMAN: Played in 27 of 32 contests in her rookie season ... saw action in the first seven games of the season ... netted a career-high six points on three-for-four shooting against West Virginia and Villanova ... tied that personal best with six points (3-4 from field) against Seton Hall while playing 16 minutes ... played a career-high 21 minutes in second meeting versus St. John's ... scored five points in seven minutes of action in NCAA tournament first-round game versus San Diego ... played 10 minutes of second-round contest versus George Washington ... scored four points, grabbed two rebounds and dished off two assists in the contest ... scored five points and tied her personal best with four rebounds against Valparaiso ... also had a career-high two assists in the game while playing 13 minutes ... played 15 minutes against Butler and registered personal bests of four points and four rebounds against the Bulldogs ... played 19 minutes and scored four points in win over St. John's ... also played 15 minutes and grabbed four rebounds in win over North Carolina ... hit her first career three-pointer against Purdue during the regular-season matchup ... tallied four points against Marquette ... did not play in the Florida International and Boston College contests ... averaged 2.4 points and 1.0 rebounds.

N Graduated

PREP AND PERSONAL DATA: Two-time USA Today and Street & Smith's honorable mention All-America ... rated one of the top 30 high school guards by Blue Star Index ... garnered All-America honors as a junior and senior ... named New



Mexico Player of the Year following her senior season in which she averaged 15.8 points, 9.5 rebounds, 4.2 assists and 4.0 steals ... four-year starter, she finished her career at Cibola High School averaging 13.0 points, 6.6 rebounds, 3.1 assists and 2.8 steals ... holder of five Cibola school records: career points (1,307), rebounds (625), steals (321), assists (303) and three-point field goals in a game (seven) ... three-time District 5AAAA player-of-the-year honoree ... a three-time all-state selection, earned all-conference and all-city honors all four years ... recorded her first and only career triple-double on Jan. 30, 1999, when she scored 17 points, grabbed 12 rebounds and dished off 11 assists ... set the school mark for three-pointers in a game when she went seven-of-eight en route to a game-high 31-point performance on Feb. 23, 1999.

Born March 22, 1981 in Heidelberg, Germany ... second of four children ... the first New Mexico native to play for Notre Dame ... received her bachelor's degree in sociology from the College of Arts and Letters in May 2003 ... has also tasken graduate-level classes in criminology at Notre Dame ... married Fred Martin in July 5, 2003 ... selected to the 2001 and 2004 BIG EAST Academic All-Star Teams ... some former Notre Dame players who wore No. 23 include Tricia McManus, Comalita Haysbert and Stacy Fields.

MONIC	QUE HE	RNAND	EZ'S	CAREEI	R ST	ATISTIC	s												
Year	GP-GS	FG-FGA	Pct.	<u>3FG-FGA</u>	Pct.	FTM-FTA	<u>Pct.</u>	<u>OR</u>	<u>DR</u>	TR	<u>Avg.</u>	A	TO	<u>BS</u>	ST	PF-DQ	<u>Min-Avg.</u>	Pts	Avg.
1999-00	27-0	27-57	.474	1-1	1.000	10-21	.476	8	18	26	1.0	16	35	6	12	39-1	260-10.0	65	2.4
2000-01	25-0	24-65	.369	0-1	.000	18-35	.514	10	18	28	1.1	17	28	1	11	28-0	274-11.0	66	2.6
2001-02	11-0	1-12	.083	0-1	.000	0-2	.000	3	2	5	0.5	7	5	0	5	9-0	76-6.9	2	0.2
2002-03	R	edshirt seαs	on																
2003-04	31-18	39-90	.433	6-23	.261	5-10	.500	18	41	59	1.9	38	29	3	19	37-0	482-15.5	89	2.9
Totals	94-18	91-224	.406	7-26	.269	33-68	.485	39	79	118	1.3	78	97	10	47	113-1	1092-11.6	222	2.4



Graduated N

Senior

D

OVERVIEW: Quiet, philosophical leader of the team ... a solid contributor as a shooting guard who was asked to provide perimeter punch off the bench ... her career was limited by various injuries ... had a quick release and keen eye from the three-point line ... also a

superb ballhandler and passer with excellent court awareness ... ranks seventh in school history with .382 career three-point percentage (92-241) and 92 three-pointers made.

AS A SENIOR: Played in 27 games, starting five times while logging 14.6 minutes per game ... averaged 5.4 points and 1.2 rebounds per contest ... her .396 threepoint percentage was fifth-best in school history by a senior ... canned first six three-point tries of the year ... returned to action Nov. 21 vs. Valparaiso after missing more than 20 months of action with recurring leg injuries — buried all three of her shots (all three-pointers) and wound up with nine points in 10 minutes against the Crusaders ... made first three three-pointers at Michigan State before missing last

Joyce's Career Highs

Points

16 at Pittsburgh, 2/21/04

Rebounds

4 vs. Marquette, 12/22/01 4 at Miami, 1/2/02

Assists

5 vs. Georgetown, 3/4/01 Steals

3. three times

Blocked Shots

1 vs. St. John's, 2/27/01 1 vs. Michigan, 3/19/01

Field Goals Made 5, five times (MR: at Pittsburgh, 2/21/04)

Field Goal Attempts 12 vs. SMS, 3/21/04

Three-Point Field Goals Made 5, twice (MR: at Pittsburgh, 2/21/04)

Three-Point Field Goal Attempts 10 vs. SMS, 3/21/04

Free Throws Made 3 vs. West Virginia, 1/24/01 3 at Miami, 1/2/02

Free Throw Attempts 5 at Miami, 1/2/02

Minutes Played 33 vs. USC, 12/9/01



#5 Jeneka Joyce

5-9 • Guard

Topeka, Kansas Washburn Rural H.S.

BIG EAST Academic All-Star Team (2001-04)

Georgetown, carding

six points ... logged six points at West Virginia

on a pair of treys ...

piled up eight points

and season-high three assists in 23 minutes at

Syracuse ... missed three games (Villanova,

returned to action in

game, playing nine

minutes ... canned three-pointer in closing seconds at Seton Hall ...

tied career highs with 14 points, five field

goals and four three-

point field goals in win

over Providence — all

of her points came in

the final 6:25 of the first

half ... set new career

bests with 15 points and five three-point field

goals (on 10 tries) in 24

minutes at St. John's ...

broke career high for

third straight game

with 16 points and tied

personal best with five

treys (on eight attempts)

while playing season-

high 25 minutes at

Pittsburgh ... pumped in

BC)

ankle

Georgetown

with

Miami,

second

sprained



Marquette ... tallied six points on a pair of

three-pointers and added two rebounds at

Purdue ... started and played 20 minutes at

eight points in second two and finishing with nine points ... canned two more triples (six points) vs. Wisconsin ... started and scored six points (2-3 3FG) at Washington — her first start since Jan. 21, 2002 at Connecticut ... started, but played just eight minutes in blowout win over Dayton ... chipped in eight points and buried two treys in key second-half run at Colorado State ... recorded five points and season-high three rebounds vs.

AS A JUNIOR: Sat out season while rehabilitating numerous leg injuries.

AS A SOPHOMORE: Appeared in 24 games (eight starts) for Notre Dame,



UNIVERSITY OF NOTRE DAME



averaging 16.6 minutes per outing ... logged 3.4 points and 1.5 rebounds per game ... made 18 three-point field goals, one of five Irish players with at least 10 treys ... tallied seven points and three assists in win over Army ... poured in season-high 11 points on 4-of-8 shooting (including three three-point field goals) against Michigan ... tossed down nine points and three more treys at Purdue ... made first career start against USC, hitting all three of her shots and finishing with seven points in a career-high 33 minutes ... grabbed career-high four rebounds vs. Marquette ... notched nine points and added season highs of four rebounds and four assists in BIG EAST opener at Miami ... missed six games with strained left Achilles' tendon ... returned to action vs. Boston College, scoring six points on two three-point field goals ... tallied five points and two assists at Rutgers.

AS A FRESHMAN: Played in 25 games as a freshman and averaged 5.2 points ... started off her career with 11 points in 19 minutes against Valparaiso ... matched that performance with 11 points at Boston College on 4-8 shooting (3-5 3PT) ... scored 13 points in 23 minutes of action vs. Miami ... played 57 minutes in first four games of season without a turnover ... missed 11 of next 12 games ... returned to action in win over Connecticut with eight points in 16 minutes ... played 18 minutes in first-round action against Alcorn State, scoring five points and chipping in three assists ... scored career-high 14 points in secondround matchup with Michigan, netting four three-point shots ... scored five points in national semifinal game against Connecticut, playing critical minutes when Niele Ivey temporarily left game with injury ... scored two points in

Graduated

national championship game against Purdue .. played seasonhigh 24 minutes vs. Pittsburgh ... averaged 20 minutes per game in three BIG EAST championship games with two three-point shots per game (6-13, .462) ... third on team in three-point field goals made (30) and attempted (79)



made (30) and attempted (79). PREP AND PERSONAL DATA: Third-team Parade All-America selection ... a two-time Street & Smith's All-America honoree, she also was named to the adidas and Nike All-America squads ... ranked as one of the top 30 prep players in the nation as a senior ... finished her career as the all-time leading scorer at Washburn Rural High School with 1,549 points ... averaged 21.1 points, 4.3 rebounds, 2.4 assists and 1.8 steals in senior season ... scored a career-high 32 points in Emporia State tournament ... helped Lady Blues to state crown in 1999 after finishing in runner-up spot in 1998 ... led WRHS to a 23-2 record during the 1998-99 championship campaign ... team won four Centennial League titles and finished third at state tournament in 2000 ... played in L'adidas Roundball All-Star Game in Knoxville, Tenn., and KBCA All-Star Game in Topeka ... named Gatorade Player of the Year for state of Kansas and was chosen KBCA Miss Kansas Basketball ... three-time league MVP ... copped allstate, all-city and all-conference her last three years ... member of high school's National Honor Society and a Kansas Honor Scholar.

Born Sept. 15, 1981 in Topeka, Kan. ... joined Anne Weese as first two Kansans to play for Irish ... graduated in May 2004 from the College of Arts and Letters with a degree in psychology ... earned Dean's List recognition five times ... named to the BIG EAST Academic All-Star Team all four years of her college career (2001-04) ... also was a member of Notre Dame's prestigious Academic Honors for Student-Athletes Program in 2002-03 represented team on Notre Dame Student-Athlete Advisory Council from 2002-04 ... the only Notre Dame player ever to wear No. 5.

JENER	00-01 25-0 45-115 .391 30-79 .380 10-12 .833 10 20 30 1.2 29 14 2 10 10-0 403-16.1 130 5.2																		
Year	GP-GS	<u>FG-FGA</u>	Pct.	<u>3FG-FGA</u>	Pct.	FTM-FTA	Pct.	<u>OR</u>	DR	TR	<u>Avg.</u>	A	TO	BS	ST	PF-DQ	<u>Min-Avg.</u>	Pts	Avg.
2000-01	25-0	45-115	.391	30-79	.380	10-12	.833	10	20	30	1.2	29	14	2	10	10-0	403-16.1	130	5.2
2001-02	24-8	28-71	.394	18-51	.353	8-18	.444	9	28	37	1.5	29	30	0	7	14-0	399-16.6	82	3.4
2002-03	Did	not play (injı	ured)																
2003-04	27-5	48-120	.400	44-111	.396	6-8	.750	8	24	32	1.2	18	8	0	7	7-0	393-14.6	146	5.4
Totals	76-13	121-306	.395	92-241	.382	24-38	.632	27	72	99	1.3	76	52	2	24	31-0	1195-15.7	358	4.7



2004-05 WOMEN'S BASKETBALL

Graduated N

Seniors

OVERVIEW: One of the fastest players in the BIG EAST Conference, if not the country ... was a mainstay in the starting lineup her final three seasons ... saw extensive time at shooting guard as a senior ... strong passer with creative playmaking abilities ... active hands made her a threat on defense as well ...

could knock down the open jumper and had range extending beyond the three-point line ... was 15th two-year team captain in school history ... ranks seventh in career assists (384) and 10th in career steals (194) at Notre Dame.

AS A SENIOR: Team captain ... WBCA Classic All-Tournament Team ... started all 32 games for the Irish (75 in a row dating back to 2001-02 season), averaging 28.6 minutes per game ... fourth on team in scoring (7.3 ppg.), tied for third in rebounding (4.0 rpg.), and first with 1.69 steals per game ... ranked among top 15 in BIG EAST in free throw percentage (6th - .822), assists (12th - 3.25), steals (13th - 1.69) and assist/turnover ratio (9th -1.17) ... scored in double figures 11 times (29 career) and had nine games with five or more assists (36 career) ... scored nine points on 9-10 FT and added game-high five assists in season-opening win over Auburn ... carded team-high 14 points and added six rebounds and four assists in (then) career-high 41 minutes at Colorado ... tallied 10

Severe's Career Highs

Points

21 at West Virginia, 1/8/03 **Rebounds** 10, twice (MR: at St. John's, 2/17/04) **Assists** 9, three times (MR: vs. Miami, 2/25/04) **Blocked Shots** 2, three times (MR: vs. West Virginia, 2/19/02) **Steals**

8 vs. Georgetown, 2/5/03

Field Goals Made 6, five times (MR: at Tennessee, 11/30/03)

Field Goal Attempts 12, twice (MR: vs. USC, 12/9/01)

Three-Point Field Goals Made 3, twice (MR: vs. Cleveland State, 11/26/02)

Three-Point Field Goal Attempts 5 at Colorado State, 11/21/01

Free Throws Made 11 at Valparaiso, 12/4/02 Free Throw Attempts

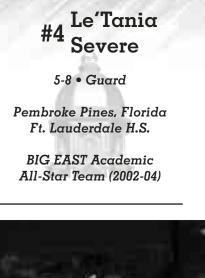
14 at Valparaiso, 12/4/02

Minutes Played 43 vs. SMS, 3/21/04



points, six assists (one turnover) and four steals vs. Valparaiso ... chipped in with 13 points (6-10 FG) at Tennessee ... dodged foul trouble to collect 12 points in 18 minutes vs. USC ... tossed in 13 points (9-11 FT) and nailed two gameclinching free throws with 3.1 seconds left at Colorado State ... tied for team-high honors with season-best 15 points (9-11 FT) and added three steals at Purdue ... grabbed career-high 10 rebounds and passed out six assists at Georgetown ... chalked up 12 points, four rebounds and six assists vs. Connecticut ... tied season high with 15 points and added three steals against Boston College ... snatched nine rebounds in rematch with Georgetown ... logged first career double-double at St. John's with 10 points and 10 rebounds — also made all eight free throws, including six straight in final 2:37 ... had seven points and game-high six

assists at Pittsburgh — also came up with critical late-game steal and two game-clinching free throws with 4.7 seconds left ... had six points, five rebounds and tied career high with nine assists (only one turnover) in second Miami game ... pitched in 12 points (8-10 FT) in Senior Night win over Syracuse ... excelled in conference action, finishing among the BIG EAST leaders in assists (10th - 3.50) and assist/turnover ratio (7th - 1.27), while placing second on team in rebounding (4.6 rpg.) ... in first round of NCAA tournament vs. Southwest Missouri State, had 11 points, seven rebounds, five assists and three steals in careerhigh 43 minutes ... was 7-7 on free throws, including a pair with 17 seconds remaining in overtime to seal the victory ... notched nine points, five rebounds and six steals before fouling out late in NCAA East Regional semifinal loss to Penn State.



en up with critician
de la in points farA up with critician
de la in points far

Irish, averaging 30.6 minutes per game ... led team in assists (3.8 apg.), steals (2.15 spg.) and three-point percentage (.500), ranked second in free throw percentage (.807), fourth in field goal percentage (.438) and fifth in scoring (7.3 ppg.) ... among Top 15 in BIG EAST in assists, steals and free throw percentage ... scored in double figures in 11 games (seven double-figure games in career prior to '02-03 season) ... knocked down 5-7 FG (including three 3FG), scored 13 points and added four assists and four steals in win over Cleveland State ... chipped in 11 points and six rebounds at USC ... tallied 15 points and five steals, and sank a career-high 11-14 FT at Valparaiso — 14 FTA ties for fifth-highest in school history ... collected 11 points and six assists at Arizona State ... logged five steals vs. Temple ... tallied 11 points vs. Tennessee ... scored 20 points (5-5 FG, 10-11 FT)



UNIVERSITY OF NOTRE DAME

and dished out six assists at Marquette ... added 10 points, seven rebounds and six assists vs. Purdue ... piled up career-high 21 points (6-9 FG, 8-9 FT), six rebounds and five steals at West Virginia ... notched 12 points, six rebounds and six assists vs. Miami ... chipped in nine points and six rebounds vs. Connecticut canned two crucial FT with 27 seconds left to help ice win at Villanova ... carded 12 points and career-high eight steals vs. Georgetown — most steals by ND player since '91 ... grabbed teamhigh six rebounds at Virginia Tech ... distributed five assists at Providence ... passed out six assists vs. Pittsburgh ... booked seven assists vs. Seton Hall ... dealt season-high eight assists at Syracuse ... one of the driving forces behind Notre Dame's Sweet Sixteen run, averaging 8.7 points and 6.7 rebounds in the threegame set ... largely responsible for NCAA second-round win at Kansas State, rolling up team highs of 17 points, eight rebounds and four assists in her first career 40-minute game.

AS A SOPHOMORE: Appeared in all 30 games (24 starts), averaging 29.8 minutes per night ... third on team with 6.6 points per game and led squad with 4.9 assists per outing, ranking seventh in BIG EAST in latter category ... also places sixth in conference in steals (2.0 spg.) and 14th in assist/turnover ratio (1.22) ... scored in double figures seven

times, the first double-digit outings of her career ... picked up game-high assist honors 19 times and handed out five-or-more assists in 16 games ... made first career start in season opener vs. Valparaiso, tallying seven points, six rebounds, four assists and two blocks ... cracked double figures for first time with 15 points on 6-of-12 shooting (3-5 3FG) at Colorado State ... added 12 points (8-10 FT) and six assists at Arizona ... chipped in with 13 points vs. Army ... dished out six assists against Michigan ... added eight rebounds and eight assists at Purdue ... notched new career highs with 17 points and five steals against USC ... distributed eight assists against Western



Michigan ... scored 10 points (6-6 FT) at Rice ... came off bench for first time against Providence, responding with five points and six assists ... added seven assists in reserve role vs. Seton Hall ... scored 13 points as substitute at Providence ... dealt a game-high seven assists in 25 minutes off the bench at Connecticut ... distributed six assists vs. Virginia Tech ... charted career-highs of nine assists and five steals against Syracuse ... added five assists at Seton Hall and Pittsburgh ... scored nine points and grabbed six rebounds vs. Boston College ... scored seven points and dealt six assists against St. John's ... carded 12 points and career-high nine rebounds vs. West

N Graduated

eniors

Virginia ... distributed eight assists at Georgetown ... matched career best with nine assists in BIG EAST quarterfinal vs. Syracuse.

AS A FRESHMAN: Started the season on the bench after surgery to repair a stress fracture in her right leg ... made her debut against Western

Michigan, scoring two points and grabbing three rebounds in 13 minutes of action ... played in seven games after her return before missing Virginia Tech (Jan. 13) with sprained left knee ... saw action in 22 contests overall, including three NCAA tournament games ... scored season-high seven points vs. Rice ... pulled down season-high seven rebounds vs. Providence ... scored six points vs. Miami ... played 24 minutes vs. Georgetown in BIG EAST quarterfinal and had four points ... scored four points and grabbed four boards in NCAA first-round game vs. Alcorn State ... netted two points in second-round win over Michigan.

PREP AND PERSONAL DATA: Played final season at Fort Lauderdale High School after attending Flanagan High School her first three seasons ... averaged 12.7 points, 5.1 rebounds, 6.1 assists and 4.4 steals in her final prep campaign ... third-team all-state selection as a senior, she also was a first-team all-county selection ... named MVP of the Big 8 county championship .. best game was against Boca Raton — 33 points, 11 rebounds, 10 steals, four assists and four steals ... set several records at Flanagan, including single-game marks for three-point field goals made (6), assists (8) and steals (12) ... also established the Fort Lauderdale single-game assist record (12) .. played in Nike Broward/Dade County All-Star Game ... member of the Gold Coast Lady Players AAU club team for three years ... led Sobe Lizards to a ninth-place finish at AAU Nationals in 1999.

Born May 20, 1982 in Downey, Calif. ... graduated from College of Arts and Letters in May 2004 with degree in anthropology ... earned Dean's List recogniton three times ... named to BIG EAST Academic All-Star Team three times ... the second Notre Dame player to wear No. 4 after Audrey Gomez.

Miscellaneous Career Stats

Double-Figure Scoring Games2	9
Games led Notre Dame in assists5	5
Games with 5+ assists	6

LE'TANIA SEVERE'S CAREER STATISTICS Year GP-GS FG-FGA Pct. 3FG-FGA Pct. FTM-FTA Pct. <u>OR</u> DR TR Avg. A TO BS ST PF-DQ Min-Avg. Pts Avg. 2000-01 22-0 10-35 286 0-0 21 - 32656 10 30 4∩ 1.8 13 18 4 11 31-0 226-10.3 41 19 2001-02 30-24 .364 893-29.8 59-149 .396 4-11 76-117 .650 26 89 115 3.8 146 120 13 60 70-0 198 6.6 2002-03 32-32 71-162 .438 .500 .807 21 98 121 69 79-0 980-30.6 235 7.3 5 - 1088-109 119 3.7 119 6 2003-04 32-32 67-156 .429 2-5 .400 97-118 .822 41 86 127 4.0 104 89 3 54 83-2 915-28.6 233 7.3 Totals 116-88 207-502 .412 11-26 .423 282-376 .750 98 303 401 3.5 384 346 26 194 263-2 3014-26.0 707 6.1



Graduated N

Seniors

OVERVIEW: Talented walk-on guard who made team prior to 2002-03 season ... offered veteran guidance to growing Irish squad ... had big-game experience at the junior college and high school levels and looked to impart that knowledge on

teammates ... did whatever she could to help the team succeed ... savvy player who has taken her basketball knowledge to coaching ranks, serving as assistant coach to former teammate Monique Hernandez on girls' basketball team at Marian High School in nearby Mishawaka, Ind.

AS A SENIOR: Played in 11 games this season, starting once and averaging 0.7 points and 0.4 rebounds and steals per game ... made season debut vs. Valparaiso, scoring career-high four points (2-2 FG) and adding first career steal in four minutes ... played career-best 11 minutes vs. Dayton, coming up with career-high two steals and first career assist ... grabbed a rebound in two minutes at Syracuse ... had career-high

Weese's Career Highs

Points

4 vs. Valparaiso, 11/21/03 **Rebounds**

2 vs. Syracuse, 3/2/04 Assists

2 vs. Providence, 2/14/04

Blocked Shots None Steals

2 vs. Dayton, 12/13/03

Field Goals Made 2 vs. Valparaiso, 11/21/03

Field Goal Attempts 4 vs. Syracuse, 3/2/04

Three-Point Field Goals Made None

Three-Point Field Goal Attempts None

Free Throws Made l vs. St. John's, 2/12/03

Free Throw Attempts 4 vs. St. John's, 2/12/03

Minutes Played 11 vs. Dayton, 12/13/03



Anne Veese

5-8 • Guard

Salina, Kansas Sacred Heart H.S.

BIG EAST Academic All-Star Team (2004)

two assists vs. Providence ... made late basket in second Miami game, her first points since Valparaiso (Nov. 21) ... made first career start on Senior Night vs. Syracuse, tallying two points and a career-high two rebounds in eight minutes of court time ... played three minutes in NCAA second-round victory over Middle Tennessee, collecting a rebound ... received Notre Dame Spirit Award at season-ending banquet.

AS A JUNIOR: Walk-on who made team in preseason tryouts and was added to roster Jan. 7 ... played in eight games, averaging 0.1 points and 0.4 rebounds per game ... scored first point on free throw and added a rebound vs. St. John's ... had rebound at Connecticut ... saw action against Arizona and Purdue in NCAA Tournament, plucking a rebound in the latter game.

AT JUNIOR COLLEGE: Spent two seasons at Seward County (Kan.) Community College, helping Saints to a combined record of 71-1 and the 2002 NJCAA national championship ... averaged 4.3 points, 4.0 rebounds and 2.4 assists per game during two-year junior college career ... was a starter on Saints' 38-0 national championship squad.

PREP AND PERSONAL DATA: Was a four-year starter at Sacred Heart High School in Salina, graduating as school's recordholder for points in game (42), season (577) and career (1,724) ... was a two-time all-state pick and named the Saline County Female Athlete of the Year after junior and senior years ... one of Salina Journal's "Top Five Female Basketball Players of the Decade" in January 2000.

Born Dec. 6, 1981 in Salina, Kan. ... second of four children ... comes from athletic family — mother Mary played volleyball and softball at Kansas Wesleyan, sister



Erin played volleyball at Fort Hays State and sister Sarah played volleyball at Johnson County (Kan.) Community College ... graduated from College of Arts and Letters in May 2004 with a psychology pre-professional degree ... named to BIG EAST Academic All-Star Team in 2004 ... joined Jeneka Joyce as the first two Kansans ever to play for the Irish ... some former Notre Dame players who wore No. 44 include Heidi Bunek, Katura "Tootie" Jones and Meaghan Leahy.

ANNE WEESE'S CAREER STATISTICS (NOTRE DAME ONLY)

Year	GP-GS	<u>FG-FGA</u>	Pct.	<u>3FG-FGA</u>	<u>Pct.</u>	FTM-FTA	Pct.	OR	DR	TR	<u>Avg.</u>	A	TO	BS	ST	PF-DQ	<u>Min-Avg.</u>	<u>Pts</u>	<u>Avg.</u>
2002-03	8-0	0-1	.000	0-0	_	1-4	.250	1	2	3	0.4	0	0	0	0	0-0	11-1.4	1	0.1
2003-04	11-1	4-9	.444	0-0	—	0-0	—	1	3	4	0.4	3	4	0	4	4-0	43-3.9	8	0.7
Totals	19-1	4-10	.400	0-0	—	1-4	.250	2	5	7	0.4	3	4	0	4	4-0	54-2.8	9	0.5



Overall Record: 21-11 (Home: 15-0, Away: 5-9, Neutral: 1-2) **BIG EAST Conference Record: 12-4 (tie-2nd)** NCAA Tournament Participant (East Regional Semifinalist)

	-	NGAA	Tournamen	L PC	IFIIC	Ipant	(La st	neg	ional Se	minien	St)	
									Notre	e Dame Hi	ahs	
ate	ND NR	Opp NR	Opponent		Result	Streak	Record	BEC	Points	Rebounds	-	Attend.
ov. 14	15/16	22/25	(1) vs. Auburn	W	77-64	W1	1-0		Batteast-27	three with 5	Severe-5	2,475
ov. 15	15/16	20/20	(1) at Colorado	L (ot)	63-67	Ll	1-1		Severe-14	Batteast-10	Severe-4	2,960
ov. 21	20/20		VALPARAISO	W	74-57	W1	2-1		Batteast-15	Batteast-10	Duffy-7	6,029
ov. 26	17/17		at Michigan State	L	63-92	Ll	2-2		two with 12	Batteast-5	Duffy-6	4,163
ov. 30	17/17	3/3	αt Tennessee	L	59-83	L2	2-3		Batteast-16	two with 7	Borton-2	10,861
ec. 4			WISCONSIN	W	82-64	W1	3-3		Duffy-25	Batteast-10	Duffy-7	5,868
ec. 7			at Washington (FSN)	L	74-85	Ll	3-4		- Batteast-19	LaVere-9	- Duffy-9	5,526
ec. 13			DAYTON	W	78-41	W1	4-4		three with 13	LaVere-7	- Batteast-6	6,059
ec. 22			USC	W	73-62	W2	5-4		Batteast-20	Batteast-13	Duffy-7	6,571
ec. 29			at Colorado State	W	63-59	W3	6-4		Borton-14	Borton-9	Duffy-4	2,701
n. l			MARQUETTE	W	72-64	W4	7-4		Duffy-18	two with 7	Duffy-7	6,163
n. 4		7/8	(2) at Purdue (ESPN2)	L	63-76	Ll	7-5		two with 15	Batteast-9	two with 2	9,854
n. 7			at Georgetown*	L	73-76	L2	7-6	0-1	Duffy-22	Severe-10	Severe-6	307
n. 10		16/15	VIRGINIA TECH* (BETV)	W	53-40	W1	8-6	1-1	two with 14	Batteast-11	Duffy-7	6,059
n. 13		4/4	CONNECTICUT* (CSTV)	W	66-51	W2	9-6	2-1	Batteast-23	Batteast-11	Duffy-7	8,574
n. 17			at West Virginia*	L	51-64	Ll	9-7	2-2	Batteast-22	Batteast-10	Duffy-6	1,245
n. 21			at Syracuse*	W	64-35	W1	10-7	3-2	Batteast-12	Batteast-10	two with 5	614
n. 24		23/25	VILLANOVA* (BETV)	W	38-36	W2	11-7	4-2	Batteast-14	Batteast-9	Severe-3	7,014
. 28		17/16	at Miami* (SUN)	W	59-50	W3	12-7	5-2	LaVere-15	Batteast-10	Duffy-5	2,365
. 31		NR/23	BOSTON COLL.* (BETV)	W	52-50	W4	13-7	6-2	Duffy-16	Borton-6	Borton-4	6,808
b. 4	23/NR		GEORGETOWN*	W	66-52	W5	14-7	7-2	Batteast-20	two with 9	Duffy-5	5,813
o. 8	23/NR		at Seton Hall*	L	45-51	Ll	14-8	7-3	two with 9	two with 5	Duffy-2	1,112
b. 14			PROVIDENCE*	W	81-51	W1	15-8	8-3	two with 14	Batteast-10	Duffy-6	8,760
b. 17			αt St. John's*	W	69-56	W2	16-8	9-3	Duffy-17	Borton-11	- Batteast-5	591
b. 21			at Pittsburgh*	W	72-68	W3	17-8	10-3	Batteast-17	Batteast-8	Severe-6	7,814
b. 25		21/19	MIAMI* (CSTV)	W	93-58	W4	18-8	11-3	Batteast-23	Batteast-10	Severe-9	6,653
b. 28			at Rutgers* (BETV)	L	55-69	Ll	18-9	11-4	Batteast-25	LaVere-7	two with 4	4,389
rch 2			SYRACUSE*	W	54-33	W1	19-9	12-4	Batteast-13	Batteast-11	Batteast-5	6,714
G EA	ST Char	npionshi	p (Hartford Civic C	ente	r - Har	lford, Co	onn.)					
arch 7			vs. Rutgers	L	45-51	Ll	19-10		Batteast-22	Batteast-8	two with 2	9,722
	-	ion - Fir	st & Second Round					e, Ind.)			a	0.005
arch 21			SMS (ESPN)		69-65	W1	20-10		Batteast-17	LaVere-13	Severe-5	6,225
rch 23	}		MIDDLE TENN. (ESPN)	W	59-46	W2	21-10		Batteast-27	Batteast-12	Severe-6	6,440
		•	vs. Penn State (ESPN)			•	01.11		Patto ant 00	Partta and 10	Europia 2	14 050
rch 27		5/7	vs. renn state (ESPN)	L	49-55	L1	21-11		Batteast-22	Batteast-12	Erwin-3	14,253
	T Conferen Classic (Boi	0	— University of Colorado,	host)								
			(West Lafayette, Ind.)									

(CSTV) Game televised live on College Sports Television

 $({\it SUN}) \ Game \ televised \ on \ tape-delayed \ basis \ on \ Sunshine \ Network$

NR – Indicates ND/opponent rankings in the Associated Press/ESPN-USA Today polls at tipoff

CAPS indicates home game played at Joyce Center (capacity 11,418)

20	003-04	Atter	Idance
	Totals	<u>Avq.</u>	High
All Games:	180,702	5,647	14,253 (PSU-3/27)
Home:	99,750	6,650	8,760 (PC-2/14)
Away:	54,502	3,893	10,861 (UT-11/30)
Neutral:	26,450	8,817	14,253 (PSU-3/27)



ູ					2	003-	04	Over	all S	Stat	isti	cs								
+	Overall: 21-11	E	BIG EAST: 1	2-4	1	Home: 1	5-0		F	lway:	5-9		1	Veutral:	1-2					
Q	Player	GP-GS	<u>MinAvg.</u>	FG-A	Pct.	<u>3FG-A</u>	Pct.	FT-A	Pct.	OR	DR	Tot.	<u>Avg.</u>	PF-DQ	A	T	B	<u>S</u>	Pts.	<u>Avg.</u>
=	Batteast, Jacqueline	32-32	1052-32.9	204-451	.452	10-29	.345	94-150	.627	91	185	276	8.6	76-1	73	90	38	48	512	16.0
S	Duffy, Megan	32-31	1066-33.3	93-231	.403	46-114	.404	86-105	.819	11	82	93	2.9	56-0	125	92	1	45	318	9.9
#	LaVere, Courtney	32-17	709-22.2	113-274	.412	3-10	.300	47-85	.553	61	84	145	4.5	87-1	30	75	41	36	276	8.6
jui e	Severe, Le'Tania	32-32	915-28.6	67-156	.429	2-5	.400	97-118	.822	41	86	127	4.0	83-2	104	89	3	54	233	7.3
Ω	Borton, Teresa	32-20	633-19.8	74-140	.529	0-0	.000	37-52	.712	58	71	129	4.0	64-2	32	33	32	18	185	5.8
S	Joyce, Jeneka	27-5	393-14.6	48-120	.400	44-111	.396	6-8	.750	8	24	32	1.2	7-0	18	8	0	7	146	5.4
	Flecky, Katy	29-4	351-12.1	34-88	.386	9-28	.321	26-43	.605	19	45	64	2.2	34-1	17	42	7	16	103	3.6
	Erwin, Crystal	32-0	353-11.0	42-94	.447	0-0	.000	22-42	.524	26	41	67	2.1	72-2	15	45	7	23	106	3.3
	Hernandez, Monique	e 31-18	482-15.5	39-90	.433	6-23	.261	5-10	.500	18	41	59	1.9	37-0	38	29	3	19	89	2.9
	Gray, Breona	29-0	330-11.4	24-58	.414	0-10	.000	17-27	.630	13	32	45	1.6	25-0	8	25	2	13	65	2.2
	Weese, Anne	11-1	43-3.9	4-9	.444	0-0	.000	0-0	.000	1	3	4	0.4	4-0	3	4	0	4	8	0.7
	Powers, Susie	21-0	123-5.9	4-18	.222	2-13	.154	3-7	.429	4	15	19	0.9	5-0	10	14	0	5	13	0.6
	Team									61	71	132	4.1			17				
	Notre Dame	32	6450	746-1729	.431	122-343	8.356	440-647	.680	412	780	1192	37.2	550-9	473	563	134 :	288	2054	64.2
	Opponents	32	6450	677-1785	.379	128-506	.253	389-543	.716	423	692	1115	34.8	618-16	408	561	76	285	1871	58.5

2003-04 BIG EAST Conference Statistics

Overall: 12-4		Home: 8-0		1	Away: 4	-4													
Player	GP-GS	<u>MinAvg.</u>	FG-A	Pct.	<u>3FG-A</u>	<u>Pct.</u>	FT-A	<u>Pct.</u>	<u>OR</u>	DR	<u>Tot.</u>	<u>Avg.</u>	PF-DQ	A	<u>T</u>	B	<u>s</u>	Pts.	<u>Avg.</u>
Batteast, Jacqueline	16-16	522-32.6	93-198	.470	5-14	.357	55-86	.640	41	100	141	8.8	38-1	34	46	21	22	246	15.4
Duffy, Megan	16-15	535-33.4	40-103	.388	20-52	.385	47-58	.810	7	48	55	3.4	30-0	63	47	0	19	147	9.2
LaVere, Courtney	16-1	335-20.9	56-128	.438	2-3	.667	26-49	.531	20	31	51	3.2	41-0	11	38	22	19	140	8.8
Severe, Le'Tania	16-16	446-27.9	28-61	.459	0-0	.000	43-52	.827	27	46	73	4.6	42-0	56	44	1	24	99	6.2
Joyce, Jeneka	13-3	193-14.8	26-66	.394	24-61	.393	3-4	.750	4	12	16	1.2	6-0	11	5	0	4	79	6.1
Borton, Teresa	16-14	318-19.9	38-73	.521	0-0	.000	16-26	.615	27	37	64	4.0	28-1	17	13	15	11	92	5.8
Erwin, Crystal	16-0	177-11.1	24-47	.511	0-0	.000	7-12	.583	9	21	30	1.9	31-1	6	21	4	7	55	3.4
Hernandez, Monique	ə 15-14	240-16.0	20-46	.435	2-9	.222	2-4	.500	10	21	31	2.1	17-0	17	15	3	9	44	2.9
Flecky, Katy	16-0	173-10.8	15-41	.366	3-11	.273	11-18	.611	12	24	36	2.3	13-0	9	13	5	9	44	2.8
Gray, Breona	15-0	191-12.7	13-31	.419	0-1	.000	8-13	.615	4	10	14	0.9	18-0	6	12	2	7	34	2.3
Powers, Susie	9-0	49-5.4	3-6	.500	1-3	.333	0-2	.000	2	7	9	1.0	3-0	6	7	0	2	7	0.8
Weese, Anne	5-1	21-4.2	2-6	.333	0-0	.000	0-0	.000	1	2	3	0.6	1-0	2	2	0	1	4	0.8
Team									31	40	71	4.4			9				
Notre Dame	16	3200	358-806	.444	57-154	.370	218-324	.673	195	399	594	37.1	268-3	238	272	73	134	991	61.9
Opponents	16	3200	313-868	.361	56-244	.230	158-236	.669	208	313	521	32.6	312-9	189	271	38	143	840	52.5

2003-04 NCAA Tournament Statistics

Overall: 2-1		Home: 2-0		1	Away: (0-0		N	leutra	1: 0-1									
Player	<u>GP-GS</u>	<u>MinAvg.</u>	FG-A	<u>Pct.</u>	<u>3FG-A</u>	Pct.	<u>FT-A</u>	<u>Pct.</u>	<u>OR</u>	DR	<u>Tot.</u>	<u>Avg.</u>	PF-DQ	A	T	B	<u>S</u>	<u>Pts.</u>	<u>Avg.</u>
Batteast, Jacqueline	e 3-3	110-36.7	28-58	.483	1-5	.200	9-13	.692	12	23	35	11.7	4-0	5	12	1	5	66	22.0
LaVere, Courtney	3-3	74-24.7	10-30	.333	1-4	.250	1-4	.250	13	9	22	7.3	9-0	4	5	7	3	22	7.3
Severe, Le'Tania	3-3	103-34.3	5-20	.250	0-0	.000	11-13	.846	5	11	16	5.3	9-1	11	7	1	10	21	7.0
Duffy, Megan	3-3	96-32.0	6-18	.333	2-11	.182	6-7	.857	1	4	5	1.7	5-0	6	8	0	2	20	6.7
Joyce, Jeneka	3-0	72-24.0	6-20	.300	5-17	.294	1-1	1.000	0	4	4	1.3	0-0	2	0	0	1	18	6.0
Borton, Teresa	3-0	44-14.7	4-8	.500	0-0	.000	2-4	.500	2	6	8	2.7	2-0	2	2	2	1	10	3.3
Hernandez, Moniqu	e 3-3	47-15.7	4-9	.444	0-4	.000	0-0	.000	2	4	6	2.0	4-0	7	4	0	4	8	2.7
Erwin, Crystal	3-0	41-13.7	3-7	.429	0-0	.000	1-2	.500	3	4	7	2.3	6-0	4	3	0	5	7	2.3
Flecky, Katy	3-0	23-7.7	2-6	.333	1-3	.333	0-1	.000	0	2	2	0.7	6-0	5	2	0	0	5	1.7
Powers, Susie	2-0	5-2.5	0-0	.000	0-0	.000	0-0	.000	0	0	0	0.0	0-0	0	2	0	0	0	0.0
Weese, Anne	1-0	3-3.0	0-0	.000	0-0	.000	0-0	.000	0	1	1	1.0	0-0	0	0	0	0	0	0.0
Gray, Breona	2-0	7-3.5	0-0	.000	0-0	.000	0-0	.000	0	0	0	0.0	2-0	0	2	0	0	0	0.0
Team									5	7	12	4.0			3				
Notre Dame	3	625	68-176	.386	10-44	.227	31-45	.689	43	75	118	39.3	47-1	46	50	11	31	177	59.0
Opponents	3	625	58-161	.360	15-59	.254	35-44	.795	36	72	108	36.0	44-0	40	49	6	27	166	55.3





2003-04 Team Superlatives

Notre Dame High	Notre Dame Low	Category	Opponent High	Opponent Low
93 vs. Miami (2/25/04)	38* vs. Villanova (1/24/04)	Points/Game	92 by Michigan State (11/26/03)	33 by Syracuse (3/2/04)
48 (2nd) vs. Miami (2/25/04)	16 (1st) vs. Virginia Tech (1/10/04)	Points/Half	47 (2nd) by Michigan State (11/26/03	3) 11* (1st) by Dayton (12/13/03)
33, twice (MR: vs. Miami, 2/25/04) 13 vs. Villanova (1/24/04)	Field Goals Made	34 by Michigan State (11/26/03)	11 by Villanova (1/24/04)
70 vs. Southwest Missouri (3/21/	04) 40 vs. Villanova (1/24/04)	Field Goal Attempts	71 by Georgetown (1/7/04)	44 by Villanova (1/24/04)
.595 vs. Connecticut (1/13/04)	.314 at Seton Hall (2/8/04)	FG Percentage	.580 by Rutgers (2/28/04)	.224 by Syracuse, 3/2/04
8 vs. Wisconsin (12/4/03)	0 vs. Syracuse, 3/2/04	3-Point FG Made	9 by Washington (12/7/03)	0 by Valparaiso (11/21/03)
23 vs. SMS (3/21/04)	4, three times (MR: vs. Syr., 3/2/04)	3-Point FG Attempts	24, twice (MR: by Syr., 1/21/04)	8, three times (MR: by SHU, 2/8/04)
.600 vs. Boston College (1/31/04)	.000 vs. Syracuse, 3/2/04	3-Point FG Percentage	• .545 by Michigan State (11/26/03)	.000 by Valparaiso (11/21/03)
27 vs. Marquette (1/1/04)	3, twice (MR: vs. Middle Tenn., 3/23/04	1) Free Throws Made	23 by Tennessee (11/30/03)	2 by St. John's (2/17/04)
30 vs. Marquette (1/1/04)	8 vs. Middle Tennessee (3/23/04)	Free Throw Attempts	34 by Tennessee (11/30/03)	8 by Syracuse (1/21/04)
.900 vs. Marquette (1/1/04)	.250 at West Virginia (1/17/04)	FT Percentage	.944 by West Virginia (1/17/04)	.200 by St. John's (2/17/04)
48 vs. Valparaiso (11/21/03)	20 at Michigan State (11/26/03)	Rebounds	8, twice (MR: by Tennessee, 11/30/0	3) 24 by Marquette (1/1/04)
28 vs. Miami (2/25/04)	6, twice (MR: at Seton Hall, 2/8/04)	Assists	20 by Georgetown (1/7/04)	4 by Syracuse, 3/2/04
18 vs. Miami (2/25/04)	3, twice (MR: vs. Providence, 2/14/04)	Steals	17 by Miami (1/28/04)	4 by Colorado State (12/29/03)
10 vs. Valparaiso (11/21/03)	0 vs. Dayton (12/13/03)	Blocked Shots	8 by Auburn (11/14/03) 0	, five times (MR: by G'town, 2/4/04)
30 at Colorado (11/15/03)	10, twice (MR: vs. Penn State, 3/27/04) Turnovers	37 by Miami (2/25/04)	9 by West Virginia (1/17/04)
24 at Colorado (11/15/03)	12, twice (MR: vs. Syracuse, 3/2/04)	Fouls	27 by Marquette (1/1/04)	12 by West Virginia (1/17/04)

2003-04 Individual Superlatives

	Notre Dame	Opponent
Points Scored	27, twice (MR: Jacqueline Batteast vs. Middle Tenn., 3/23/04)	27 by Giuliana Mendiola of Washington (12/7/03)
Field Goals Made	13 by Jacqueline Batteast vs. Middle Tennessee (3/23/04)	11 by G. Mendiola/C. Hicks of Washington (12/7/03)
Field Goal Attempts	23 by Jacqueline Batteast vs. Rutgers (3/7/04)	22 by Kate Bulger of West Virginia (1/17/04)
Field Goal Percentage (min. 5 made)	.857 (6-7), three times (MR: Courtney LaVere vs. Miami, 2/25/04)	1.000 (5-5), twice (MR: C. Newton of Rutgers, 2/28/04)
3-Point Field Goals Made	6 by Megan Duffy vs. Wisconsin (12/4/03)	5 by Lindsay Bowen of Michigan State (11/26/03)
3-Point Field Goal Attempts	10, three times (MR: by Jeneka Joyce vs. SMS, 3/21/04)	13 by Mary Lisicky of Georgetown (1/7/04)
3-Point FG Percentage (min. 2 made)	1.000 (3-3), three times (MR: by Megan Duffy vs. Miami, 2/25/04)	1.000 (2-2) by Jessica Cheeks of USC (12/22/03)
Free Throws Made	11 by Megan Duffy at St. John's (2/17/04)	12 by Cappie Pondexter of Rutgers (3/7/04)
Free Throw Attempts	13 by Megan Duffy at St. John's (2/17/04)	16 by Rebekkah Brunson of Georgetown (1/7/04)
Free Throw Percentage (min. 3 made)	1.000 (10-10) by Jacqueline Batteast vs. Villanova (1/24/04)	1.000 (12-12) by Cappie Pondexter of Rutgers (3/7/04)
Rebounds	13, twice (MR: by Courtney LaVere, 3/21/04)	16 by Ebony Hoffman of USC (12/22/03)
Assists	9, twice (MR: by Le'Tania Severe vs. Miami, 2/25/04)	12 by Stephanie Rich of Wisconsin (12/4/03)
Steals	6, twice (MR: by Le'Tania Severe vs. Penn State, 3/27/04)	6, twice (MR: K. McClinic of Middle Tenn., 3/23/04)
Blocked Shots	4, four times (MR: Courtney LaVere vs. Miami, 2/25/04)	6 by Marita Payne of Auburn (11/14/03)
Turnovers	11 by Le'Tania Severe at Miami (1/28/04)	13* by Chanivia Broussard of Miami (2/25/04)
Minutes Played	43, three times (MR: Batteast/Severe vs. SMS, 3/21/04)	44, twice (MR: Jenni Lingor of SMS, 3/21/04)

* - Notre Dame opponent record

2004-05 WOMEN'S BASKETBALL

Game-by-Game

P <u>Opponent</u>	Ove	erall Pct.	3-P F G-A	oint Pct.	FT-A	Pct.	Reb. O-D-Tot.	РГ	A	то	в	S	Pts
(1) NOTRE DAME vs. Auburn (2,475)	24-48 21-58	.500 .362	7-15 3-11	.467 .273	22-28 19-23	.786 .826	6-24-30 13-23-36	20 23	15 12	21 23	28	10	77 64
(1) Notre Dame	23-52	.442	4-8	.500	13-21	.619	10-30-40	24	12	30	7	11	63
at COLORADO (2,960) NOTRE DAME (6,029)	23-58 29-67	.397	4-20	.200	17-22	.773	7-24-31	22 18	14 24	17	3	16 12	67 74
vs. Valparaiso Notre Dame	20-68 24-50	.294 .480	0-11 6-14	.000	17-21 9-16	.810	20-28-48 6-14-20	19 20	10	20 19	0	9	57 63
at MICHIGAN STATE (4,163) Notre Dame	34-60 24-61	.567	6-11 2-6	.545	18-22 9-19	.818	15-25-40	19 22	19 6	15 21	3	12 6	92 59
at TENNESSEE (10,861)	29-66	.439	2-8	.250	23-34	.676	19-29-48	20	12	18	4	7	83
NOTRE DAME (5,868) vs. Wisconsin	29-65 25-51	.446 .490	8-18 5-15	.444 .333	16-23 9-15	.696 .600	15-23-38 8-26-34	15 19	22 17	10 19	2 0	10 5	82 64
Notre Dame at WASHINGTON (5,526)	28-67 32-68	.418 .471	7-14 9-23	.500 .391	11-17 12-13	.647 .923	16-17-33 17-26-43	12 18	21 17	11 12	5 2	6 5	74 85
NOTRE DAME (6,059) vs. Dayton	28-60 12-52	.467 .231	3-14 4-24	.214 .167	19-25 13-23	.760 .565	15-30-45 15-20-35	19 21	19 7	23 30	0 1	17 11	78 41
NOTRE DAME (6,571) vs. USC	30-67 23-58	.448 .397	2-5 7-22	.400 .318	11-18 9-12	.611 .750	16-24-40 13-25-38	17 18	18 16	15 24	5 4	13 8	73 62
NOTRE DAME at Colorado State (2,701)	21-53 20-56	.396 .357	2-6 6-19	.333 .316	19-28 13-19	.679 .684	16-22-38 17-21-38	19 20	10 13	15 14	1 2	8 4	63 59
NOTRE DAME (6,163) vs. Marguette	21-47 24-56	.447 .429	3-11 5-12	.273 .417	27-30 11-17	.900 .647	16-24-40 14-10-24	17 27	16 14	17 14	2 0	6 11	72 64
(2) Notre Dame at PURDUE (9,854)	22-60 26-59	.367 .441	5-17 5-14	.294 .357	14-18 19-24	.778 .792	14-19-33 15-27-42	19 19	8 17	18 17	6 3	8 13	63 76
*Notre Dame at GEORGETOWN (307)	26-56 29-71	.464	6-15 5-19	.400	15-21 13-23	.714	14-31-45 19-20-39	20 22	14 20	24 13	2	6 12	73 76
*NOTRE DAME (6,059) vs. Virginia Tech	19-52 16-48	.365	1-5 3-8	.200	14-17 5-11	.824	11-30-41 7-24-31	14 18	14 10	15	7 4	13	53 40
*NOTRE DAME (8,574) vs. Connecticut	25-42 17-55	.595	2-4 3-18	.500	14-25 14-21	.560	7-26-33 16-16-32	23 21	18 14	16 13	5	5	66 51
*Notre Dame at WEST VIRGINIA (1,245)	22-44 22-60	.500	4-16 3-20	.250	3-12 17-18	.250	6-26-32 13-20-33	15 12	13	23	2	4 14	51 64
*NOTRE DAME at Syracuse (614)	26-56 12-52	.464	3-15 4-24	.200	9-13 7-8	.692 .875	16-31-47 10-16-26	16 16	16 9	11 12	7	3	64 35
*NOTRE DAME vs. Villanova (7,014)	13-40 11-44	.325	1-4 3-14	.250	11-15 11-12	.733	7-24-31 10-23-33	14 19	8 7	13 14	4	56	38 36
*NOTRE DAME at Miami (2,365)	19-43 20-54	.442 .370	3-7 4-18	.429 .222	18-22 6-11	.818	9-24-33 13-17-30	15 21	15 14	26 25	6	12 17	59 50
*NOTRE DAME (6,808)	16-48	.333	3-5	.600	17-27	.630	12-19-31 12-25-37	18	9	15	3	13	52
vs. Boston College *NOTRE DAME (5,813)	18-45 24-52	.400	2-12 3-8	.167	12-17 15-23	.706	17-25-42	25 18	12	23	2	9	50 66
vs. Georgetown *Notre Dame	16-54 16-51	.296	5-15 2-7	.333	15-18 11-17	.833	15-15-30 15-22-37	24 19	8	17	0	6 8	52 45
αt SETON HALL (1,112) *NOTRE DAME (8,760)	18-49 33-61	.367	2-8 7-14	.250	13-17 8-15	.765	13-23-36 15-31-46	15 16	9 27	14	4	8	51 81
vs. Providence	20-58	.345	1-12	.083	10-17	.583	11-17-28	16	11	10	2	6	51
*NOTRE DAME at St. John's (591)	21-61 24-57	.344 .421	5-14 6-16	.357 .375	22-26 2-10	.846 .200	23-22-45 15-19-34	15 23	13 15	16 19	3 5	10 11	69 56
*NOTRE DAME at Pittsburgh (7,814)	26-46 27-62	.565 .435	5-12 6-17	.417 .353	15-28 8-10	.536 .800	12-18-30 17-15-32	15 23	18 15	15 17	7 1	9 11	72 68
*NOTRE DAME (6,653) vs. Miami	33-57 21-51	.579 .412	7-13 6-18	.538 .333	20-27 10-18	.741 .556	8-22-30 13-21-34	18 21	28 15	21 37	6 3	18 10	93 58
*Notre Dame at RUTGERS (4,389)	20-49 29-50	.408 .580	5-11 2-9	.455 .222	10-13 9-16	.769 .563	11-16-27 9-20-29	20 17	12 18	19 17	2 3	10 10	55 69
*NOTRE DAME (6,714) vs. Syracuse	19-48 13-58	.396 .224	0-4 1-16	.000 .063	16-23 6-9	.696 .667	12-32-44 15-22-37	12 19	13 4	13 12	7 3	8 8	54 33
(3) Notre Dame vs. RUTGERS (9,722)	17-50 17-46	.340 .370	2-6 1-13	.333 .077	9-14 16-18	.643 .889	12-22-34 6-23-29	13 16	7 11	22 18	2 2	8 6	45 51
(4) NOTRE DAME (6,225) vs. Southwest Missouri State	23-70 22-58	.329 .379	4-23 7-21	.174 .333	19-22 14-16	.864 .875	17-29-46 9-31-40	17 18	18 16	17 19	3 1	11 7	69 65
(4) NOTRE DAME (6,440) vs. Middle Tennessee	26-47 18-55	.553 .327	4-9 2-17	.444 .118	3-8 8-12	.375 .667	9-27-36 14-16-30	16 13	19 13	23 16	6 1	10 15	59 46
(5) Notre Dame	19-59	.322	2-12	.167	9-15	.600	17-19-36	14	9	10	2	10	49

Winners listed in ALL CAPS // Attendance listed in parentheses next to home team (where applicable)
* - BIG EAST Conference game
(1) WBCA Classic (Boulder, Colo.)
(2) BIG EAST/Big Ten Challenge (West Lafayette, Ind.)
(3) BIG EAST Conference Championship (Hartford, Conn.)
(4) NCAA East Region - First & Second Rounds (Notre Dame, Ind.)
(5) NCAA East Regional Semifinal (Hartford, Conn.)

No Points-Rebounds

(1) at Colorado0-0-114VALPARAISO3-3-210at Michigan State2-1-05at Tennessee0-0-013	Powere Joyce 9-3-5 DNP 4-6-4 DNP 0-2-6 9-1-0 5-1-1 9-0-0	Borton 0-2-1 6-7-0 4-5-0	Duffy 8-2-3 13-4-3	27-5-2	Hernandez 7-3-1	Gray 0-2-0	-		LaVere	Weese
(1) at Colorado0-0-114VALPARAISO3-3-210at Michigan State2-1-05at Tennessee0-0-013	4-6-4 DNP 0-2-6 9-1-0	6-7-0		27-5-2	7-3-1	0-2-0	17 5 1			
VALPARAISO3-3-210at Michigan State2-1-05at Tennessee0-0-013	.0-2-6 9-1-0		13-4-3			020	17-5-1	1-1-1	8-5-1	DNP
at Michigan State 2-1-0 5 at Tennessee 0-0-0 13		4-5-0		13-10-1	4-3-2	DNP	8-3-0	2-3-0	3-4-1	DNP
at Tennessee 0-0-0 13	5-1-1 9-0-0		9-6-7	15-10-3	4-3-3	0-1-0	1-3-1	4-2-0	11-6-2	4-0-0
	011 000	0-1-0	7-1-6	12-5-2	0-0-0	4-1-0	9-3-0	3-0-0	12-4-2	0-0-0
	.3-3-0 0-1-0	2-3-2	14-4-1	16-7-1	0-0-0	0-2-0	1-3-0	5-5-1	8-7-1	DNP
	2-1-4 6-2-2	5-5-2	25-2-7	9-10-4	2-1-2	3-1-0	8-0-0	0-1-0	22-9-1	0-0-0
at Washington 0-2-0 6	6-2-3 6-1-1	11-2-1	17-3-9	19-5-5	6-3-2	0-1-0	DNP	0-1-0	9-9-0	DNP
DAYTON 1-4-1 7	7-6-2 0-0-1	13-5-3	8-0-1	13-5-6	10-3-0	9-5-1	DNP	13-5-1	4-7-2	0-0-1
USC 0-0-0 12	2-0-2 0-0-0	8-6-1	12-4-7	20-13-4	2-0-1	5-4-0	DNP	5-1-1	9-5-2	0-0-0
at Colorado State DNP 13	.3-5-2 8-2-0	14-9-2	5-1-4	9-6-1	0-0-0	4-5-0	2-1-0	6-4-1	2-3-0	DNP
MARQUETTE DNP 2	2-3-4 5-3-1	14-7-0	18-5-7	12-7-2	0-1-0	2-6-0	0-0-0	3-2-0	16-4-2	DNP
(2) at Purdue 0-0-0 15	.5-4-2 6-2-0	4-3-1	15-0-1	13-9-2	2-1-1	4-2-1	0-1-0	2-5-0	2-6-0	DNP
* αt Georgetown DNP 2·	2-10-6 6-1-1	11-8-3	22-3-1	18-8-3	DNP	3-0-0	0-0-0	6-4-0	5-3-0	DNP
* VIRGINIA TECH DNP 8	8-3-3 0-0-0	14-6-0	6-2-7	14-11-2	2-4-1	0-1-0	7-4-0	0-1-0	2-4-1	DNP
* CONNECTICUT DNP 12	.2-4-6 0-1-0	8-1-0	5-3-7	23-11-3	2-2-1	DNP	2-2-0	0-0-0	14-4-1	DNP
* at West Virginia 0-1-0 2	2-4-4 6-1-0	4-3-0	0-1-6	22-10-0	4-3-1	0-0-0	3-2-2	0-0-0	10-4-0	DNP
* at Syracuse 4-4-0 6	6-6-5 8-2-3	4-2-1	5-5-5	12-10-1	2-1-0	0-2-0	6-5-0	7-2-0	10-2-1	0-1-0
* VILLANOVA 0-0-1 2	2-4-3 DNP	2-2-1	10-5-2	14-9-1	2-0-0	2-2-0	0-2-0	2-1-0	4-3-0	DNP
* at Miami DNP 3	3-2-4 DNP	0-2-0	14-6-5	9-10-0	0-1-1	4-0-1	7-3-2	7-3-2	15-3-0	DNP
* BOSTON COLL. 0-1-0 1	.5-3-0 DNP	2-6-4	16-3-3	5-5-2	0-1-0	0-0-0	3-4-0	0-2-0	11-3-0	DNP
* GEORGETOWN 0-0-1 2	2-9-1 0-0-1	10-4-0	11-1-5	20-9-1	7-7-2	4-1-0	0-2-0	4-3-1	8-3-2	0-0-0
* at Seton Hall 0-0-0 9	9-3-0 3-0-0	6-5-0	3-3-2	9-5-1	0-1-1	1-2-1	0-0-0	6-2-0	8-2-1	DNP
* PROVIDENCE 0-1-3 1	1-4-4 14-2-1	11-5-3	11-3-6	14-10-2	6-1-2	0-0-1	4-4-2	8-4-0	12-6-1	0-0-2
* αt St. John's DNP 10	0-10-1 15-3-1	8-11-2	17-4-4	8-8-5	0-1-0	2-2-0	2-5-0	0-0-0	7-1-0	DNP
* αt Pittsburgh DNP 7	7-1-6 16-3-2	4-4-0	3-4-1	17-8-3	0-1-2	2-2-1	1-0-1	9-2-1	13-2-1	DNP
* MIAMI 3-2-1 6	6-5-9 8-1-1	4-0-1	10-1-5	23-10-3	10-2-1	5-0-1	7-1-2	2-1-2	13-3-2	2-0-0
* αt Rutgers DNP 2	2-2-4 3-1-0	0-1-0	14-4-4	25-6-2	3-0-1	0-1-1	0-0-0	2-3-0	6-7-0	DNP
* SYRACUSE 0-0-0 12	.2-3-0 0-1-1	4-4-2	0-7-0	13-11-5	6-6-4	11-1-0	2-2-0	2-2-0	2-1-1	2-2-0
(3) vs. Rutgers DNP 5	5-2-2 0-0-0	2-2-0	0-1-0	22-8-1	0-4-2	0-1-0	8-7-1	0-0-0	8-3-1	DNP
(4) SW MISSOURI ST. DNP	.1-7-5 6-1-2	2-4-0	16-2-3	17-11-2	6-3-3	0-0-0	0-0-0	0-1-0	11-13-3	DNP
(4) MIDDLE TEN. 0-0-0 1	1-4-6 9-1-0	4-1-1	4-0-2	27-12-1	2-3-4	0-0-0	2-1-3	7-5-1	3-4-1	0-1-0
(5) vs. Penn Stαte 0-0-0 9	9-5-0 3-2-0	4-3-1	0-3-1	22-12-2	0-0-0	DNP	3-1-2	0-1-3	8-5-0	DNP

Home games in ALL CAPS $% \left({{{\rm{APS}}}} \right)$

* - BIG EAST Conference game

(1) WBCA Classic (Boulder, Colo.)

(2) BIG EAST/Big Ten Challenge (West Lafayette, Ind.)

(3) BIG EAST Conference Championship (Hartford, Conn.)

(4) NCAA East Region - First & Second Rounds (Notre Dame, Ind.)

(5) NCAA East Regional Semifinal (Hartford, Conn.)

2004-05 WOMEN'S BASKETBALL

Statistics

)		All Games	vs. BIG EAST Teams Only
	Most First Half Points Scored	47 vs. Dayton, 12/13	45 vs. Miami, 2/25
	Most First Half Points Allowed	45, twice (MR: by Tennessee, 11/30)	37 by Pittsburgh, 2/21
	Most Second Half Points Scored	48 vs. Miami, 2/25	Same
	Most Second Half Points Allowed	47 by Michigan State, 11/26	43 by Georgetown, 1/7
ſ	Fewest First Half Points Scored	l6 vs. Virginiα Tech, 1/10	Same
	Fewest First Half Points Allowed	11 by Dayton, 12/13	14 by Syracuse, 3/2
	Fewest Second Half Points Scored	18 at Colorado, 11/15	20 vs. Villanova, 1/24
	Fewest Second Half Points Allowed	18 by Villanova, 1/24	Same
	Largest Leads		

ND: 50 — 75-25 (5:32, 2nd) vs. Dayton (ND 78-41), 12/13 Opponent: 29, twice — 90-61 (0:53, 2nd) and 92-63 (0:08, 2nd) by Michigan State (MSU 92-63), 11/26

Biggest Deficit Overcome in a Win: 8 — 20-12 (9:47, 1st) at Miami (ND 59-50), 1/28 **Biggest Halftime Deficit Overcome in a Win:** 4 — 20-16 vs. Virginia Tech (ND 53-40), 1/10 **Biggest Lead Surrendered in a Loss:** 15 — 17-2 (10:54, 1st) vs. Rutgers (RU 51-45), 3/7 **Biggest Halftime Lead Surrendered in a Loss:** 6 — 23-17 at Seton Hall (SHU 51-45), 2/8

Halftime Leads: ND: 18 (ND Record — 15-3; 8-2 vs. BIG EAST) // Opponents: 12 (ND Record — 4-8; 3-3 vs. BIG EAST) // Ties: 2 (ND Record — 2-0; 1-0 vs. BIG EAST)

Rebound Advantage: ND: 18 (ND Record — 14-4; 8-3 vs. BIG EAST) // Opponents: 12 (ND Record — 5-7; 4-2 vs. BIG EAST) // Ties: 2 (ND Record — 2-0; 0-0 vs. BIG EAST)

Bench Scoring Advantage: ND: 20 (ND Record — 13-7; 9-4 vs. BIG EAST) // Opponents: 10 (ND Record — 6-4; 1-1 vs. BIG EAST) // Ties: 2 (ND Record — 2-0; 2-0 vs. BIG EAST)

ND Margin: +188 points, +5.9 ppg. (ND — 607 pts., 19.0 ppg.; Opponents — 419 pts., 13.1 ppg.)

Point Differential	2	3	4	6	8	9	11	13	14	15	17	18	21	24	29	30	35	37
ND Wins	2	0	3	0	1	1	1	4	1	1	1	1	1	0	1	1	1	1
ND Losses	0	1	1	3	0	0	1	2	1	0	0	0	0	1	1	0	0	0

Starting Lineups (F-F-C-G-G) & W-L Marks	All Games	vs. BIG EAST Teams Only
Batteast, Hernandez (G), Borton, Duffy, Severe	10-2	10-2
Batteast, LaVere, Borton, Duffy, Severe	4-2	0-0
Batteast, LaVere, Hernandez (G), Duffy, Severe	2-3	0-2
Batteast, LaVere, Flecky (F), Duffy, Severe	2-2	0-0
Batteast, Joyce (G), Borton, Duffy, Severe	1-1	1-1
Batteast, LaVere, Joyce (G), Duffy, Severe	1-1	0-0
Batteast, Weese (G), Hernandez (G), Joyce, Severe	1-0	1-0

Complete Games Played: 1 (Duffy 1) // Opponents: 10

Most Minutes (Overtime): 43, three times (MR: Jacqueline Batteast & Le'Tania Severe vs. SMS, 3/21/04) // Most Minutes (Regulation): 40 (Megan Duffy vs. Boston College, 1/31)

Scoring

Double-Figure Games: 83 (Batteast 26, Duffy 17, LaVere 13, Severe 11, Borton 8, Joyce 3, Hernandez 2, Erwin 1, Flecky 1, Gray 1) // Opp.: 80 20-29-Point Games: 13 (Batteast 10, Duffy 2, LaVere 1) // Opponents: 14 30-39-Point Games: 0 // Opponents: 0 Game-High Honors*: 23 (Batteast 15, Duffy 5, Borton 2, Erwin 1) Team-High Honors*: 39 (Batteast 23, Duffy 6, Borton 3, Severe 3, LaVere 2, Erwin 1, Joyce 1)

Rebounding

Double-Figure Games: 19 (Batteast 15, Severe 2, Borton 1, LaVere 1) // Opponents: 13 Game-High Honors*: 21 (Batteast 15, LaVere 3, Borton 2, Severe 1) Team-High Honors*: 38 (Batteast 24, LaVere 6, Borton 5, Severe 2, Flecky 1)

Assists

Double-Figure Games: 0 // Opponents: 1 Game-High Honors*: 24 (Duffy 13, Severe 9, Batteast 2) Team-High Honors*: 36 (Duffy 16, Severe 12, Batteast 4, Borton 2, Erwin 1, Hernandez 1)

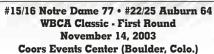
Double-Doubles

Points/Rebounds: 15 (Batteast 13 - CU, VALPO, USC, VT, UCONN, WVU, SYR, PC, MIA**, SYR**, SMS, MT, PSU; LaVere 1 - SMS; Severe 1 - SJU) // Opponents: 9

* - totals may not add up to games played due to ties // ** - second game of season vs. opponent // figures in italics indicate Joyce Center records

UNIVERSITY OF NOTRE DAME

Game 1



NOTRE DA	AME (77)						
Player	min	fg-a	<u>3fg-α</u>	ft-a	reb	ast	pf	tp
Batteast	36	12-20	1-2	2-3	5	2	3	<u>tp</u> 27
Flecky	26	4-9	3-6	6-6	5	1	3 3	17
LaVere	21	3-7	0-0	2-3	5 5 3	1	3	8
Severe	39	0-3	0-1	9-10	3	5	2	9
Duffy	29	2-4	2-4	2-3	2	3	4	8
Powers	7	0-1	0-1	0-1	0	0	0	0
Borton	12	0-0	0-0	0-0	2	1	2	0
Hernandez	17	3-3	1-1	0-0	3	1	0	7
Gray	4	0-0	0-0	0-0	2	0	0	0
Erwin	9	0-1	0-0	1-2	1	1	3	1
Team					2			
Totals	200	24-48	7-15	22-28	30	15	20	77
AUBURN	(64)							
<u>Player</u>	<u>min</u>	<u>fg-α</u>	<u>3fg-a</u>	<u>ft-a</u>	<u>reb</u>	<u>ast</u>	pf	tp
Emeagi	30	Ī-5	0-3	1-2	7	1	-3	3
Willingham	35	3-9	0-0	4-6	14	3	2	10
Stevenson	20	0-4	0-0	0-0	3	0	2 5 3	0
Louden	27	3-11	1-4	2-2	0	2		9
Brackett	29	4-10	2-3	4-5	4	1	3	14
Thompson	13	0-3	0-1	0-0	0	2	1	0
Brown	11	2-2	0-0	6-6	2	2	1	10
Miller	2	0-1	0-0	2-2	1	0	2	2
Payne								
	23	7-11	0-0	0-0	5	1	2	14
Derrick	23 10	7-11 1-2	0-0 0-0	0-0 0-0	0	1 0	2 1	14 2
Derrick Team	10	1-2	0-0	0-0	0 0	Ō	ī	2
Derrick					0 0			
Derrick Team	10 200	1-2	0-0	0-0	0 0	Ō	ī	2

FG Pct: Notre Dame 50.0, Auburn 36.2. 3-PT FG Pct: Notre Dame 46.70, Auburn 27.3. FT Pct: Notre Dame 78.6, Auburn 82.6. Turnovers: Notre Dame 21, Auburn 23. Blocked Shots: Notre Dame 2, Auburn 8 (Payne 6). Steals: Notre Dame 10 (Batteast 5), Auburn 8. Attendance: 2,475.



Jeneka Joyce made a triumphant return after a 20-month layoff from numerous injuries, burying her first six threepointers of the season, including all three treys against Valparaiso.

Game 2

#20/20 Colorado 67 • #15/16 Notre Dame 63 (OT) **WBCA Classic - Championship** November 15, 2003 **Coors Events Center (Boulder, Colo.)**

ME (<u>min</u> 37 24 20 41 43 0+ 24 24 12 225 0 (67) <u>min</u> n 32 36	ig-a 6-14 3-7 1-1 5-9 4-11 0-0 1-3 2-5 1-2 23-52	3fg-a 0-0 1-2 0-0 1-1 2-3 0-0 0-0 0-2 0-0 4-8 3fg-a 1-4 0-0	1-2 1-3 1-1 3-4 3-4 0-0 4-4 0-0 0-3 13-21 <u>ft-a</u> 2-2	reb 10 3 4 6 4 0 7 3 3 0 40 reb 3	ast 1 0 1 4 3 1 0 2 0 12 ast 3	pf 4 5 1 1 0 4 3 1 24 pf 1	tp 13 13 13 14 13 0 6 4 2 63 tp 5
37 24 20 41 43 0+ 24 24 12 225 0 (67) <u>min</u> n 32	6-14 3-7 1-1 5-9 4-11 0-0 1-3 2-5 1-2 23-52 23-52 <u>fg-a</u> 1-8	0-0 1-2 0-0 1-1 2-3 0-0 0-0 0-2 0-0 4-8 3fg-a 1-4	1-2 1-3 1-1 3-4 3-4 0-0 4-4 0-0 0-3 13-21 <u>ft-a</u> 2-2	10 3 4 6 4 0 7 3 3 0 40 reb	1 0 1 4 3 1 0 2 0 12 12 3	4 5 5 1 1 0 4 3 1 24	13 8 3 14 13 0 6 4 2 63 63
24 20 41 43 0+ 24 24 12 225 0 (67) <u>min</u> n 32	3-7 1-1 5-9 4-11 0-0 1-3 2-5 1-2 23-52 <u>fg-a</u> 1-8	0-0 1-2 0-0 1-1 2-3 0-0 0-0 0-2 0-0 4-8 3fg-a 1-4	1-2 1-3 1-1 3-4 3-4 0-0 4-4 0-0 0-3 13-21 <u>ft-a</u> 2-2	3 4 6 4 0 7 3 3 0 40 reb	0 1 4 3 1 0 2 0 12 ast 3	5 5 1 0 4 3 1 24 <u>pf</u>	8 3 14 13 0 6 4 2 63 <u>tp</u> 5
20 41 43 0+ 24 24 12 225 0 (67) <u>min</u> n 32	1-1 5-9 4-11 0-0 1-3 2-5 1-2 23-52 <u>fg-a</u> 1-8	0-0 1-1 2-3 0-0 0-0 0-2 0-0 4-8 3fg-a 1-4	1-1 3-4 3-4 0-0 4-4 0-0 0-3 13-21 <u>ft-a</u> 2-2	4 6 4 0 7 3 3 0 40 reb	1 4 3 1 0 2 0 12 ast 3	5 1 0 4 3 1 24 pf	3 14 13 0 6 4 2 63 <u>tp</u> 5
41 43 0+ 24 24 12 225 0 (67) <u>min</u> 32	5-9 4-11 0-0 1-3 2-5 1-2 23-52 23-52 <u>fg-a</u> 1-8	1-1 2-3 0-0 0-0 0-2 0-0 4-8 3fg-α 1-4	3-4 3-4 0-0 4-4 0-0 0-3 13-21 <u>ft-α</u> 2-2	6 4 0 7 3 3 0 40 reb	4 3 1 0 2 0 12 ast 3	1 0 4 3 1 24	14 13 0 6 4 2 63 tp 5
43 0+ 24 24 12 225 0 (67) <u>min</u> 32	4-11 0-0 1-3 2-5 1-2 23-52 <u>fg-α</u> 1-8	2-3 0-0 0-0 0-2 0-0 4-8 <u>3fg-a</u> 1-4	3-4 0-0 4-4 0-0 0-3 13-21 <u>ft-a</u> 2-2	4 0 7 3 3 0 40 reb	3 1 0 2 0 12 ast 3	1 0 4 3 1 24 pf	13 0 6 4 2 63 tp 5
0+ 24 24 12 225 0 (67) <u>min</u> 32	0-0 1-3 2-5 1-2 23-52 <u>fg-a</u> 1-8	0-0 0-0 0-2 0-0 4-8 <u>31g-a</u> 1-4	0-0 4-4 0-0 0-3 13-21 <u>ft-a</u> 2-2	0 7 3 3 0 40 reb	1 2 0 12 <u>ast</u> 3	0 4 3 1 24	0 6 4 2 63 <u>tp</u> 5
24 24 12 225 0 (67) <u>min</u> 32	1-3 2-5 1-2 23-52 <u>fg-a</u> 1-8	0-0 0-2 0-0 4-8 <u>3íg-a</u> 1-4	4-4 0-0 0-3 13-21 <u>ft-a</u> 2-2	7 3 3 0 40 reb	0 2 0 12 <u>ast</u> 3	4 3 1 24	6 4 2 63 5
24 12 225 0 (67) <u>min</u> n 32	2-5 1-2 23-52 <u>Íg-a</u> 1-8	0-2 0-0 4-8 <u>3fg-a</u> 1-4	0-0 0-3 13-21 <u>ft-a</u> 2-2	3 0 40 reb	2 0 12 <u>ast</u> 3	3 1 24 <u>pf</u>	4 2 63 <u>tp</u> 5
12 225 0 (67) <u>min</u> n 32	1-2 23-52 <u>fg-a</u> 1-8	0-0 4-8 <u>3fg-a</u> 1-4	0-3 13-21 <u>ft-a</u> 2-2	3 0 40 reb	0 12 <u>ast</u> 3	1 24 pf	2 63 <u>tp</u> 5
225 0 (67) <u>min</u> n 32	23-52	4-8 <u>3íg-α</u> 1-4	13-21 <u>ft-a</u> 2-2	0 40 reb	12 <u>ast</u> 3	24 <u>pf</u>	63 <u>tp</u> 5
0 (67) <u>min</u> n 32	<u>fg-a</u> 1-8	<u>3fg-α</u> 1-4	<u>ft-α</u> 2-2	40 <u>reb</u>	ast 3	pf	tp 5
0 (67) <u>min</u> n 32	<u>fg-a</u> 1-8	<u>3fg-α</u> 1-4	<u>ft-α</u> 2-2	reb	ast 3	pf	tp 5
<u>min</u> n 32	<u>fg-α</u> 1-8	1-4	2-2		3		5
n 32	1-8	1-4	2-2		3		5
				3			
36	4-6	0_0					
			4-5	8	1	2	12
44	8-12	0-0	5-6	8	4	3	21
25	3-8	1-5	2-2	5	0	5	9
9	0-1	0-1	0-0	0	2	1	0
9	2-5	0-0	2-2	0	0	1	6
36	4-8	2-5	0-0	1	1	4	10
				-	-		2
							0
20	0-4	0-2	2-5		2	2	2
225	23-58	4-20	17-22	31	14	22	67
e	37	18	8		63		
	12 2 20 225	2 0-0 20 0-4	2 0-0 0-0 20 0-4 0-2	2 0-0 0-0 0-0 20 0-4 0-2 2-5	2 0-0 0-0 0-0 0 20 0-4 0-2 2-5 4 225 23-58 4-20 17-22 31	2 0-0 0-0 0-0 0 0 20 0-4 0-2 2-5 4 2 1	$\begin{array}{cccccccccccccccccccccccccccccccccccc$

FG Pct: Notre Dame 44.2, Colorado 39.7. 3-PT FG Pct: Notre Dame 50.0, Colorado 20.0. FT Pct: Notre Dame 61.9, Colorado 77.3. Turnovers: Notre Dame 30, Colorado 17. Blocked Shots: Notre Dame 7 (Batteast 3), Colorado 3. **Steals:** Notre Dame 11 (Severe, Duffy 3), Colorado 16. **Attendance:** 2,960.


Game 3

#20/20 Notre Dame 74 • Valparaiso 57 November 21, 2003 Joyce Center (Notre Dame, Ind.)

VALPARAISO	(57)
------------	------

VALPARA	120 (2	7)						
Player Stangler Baugher Boone Hammel Knoester Bechtold Rietema Gutowski Kuikhoven Braun Team	min 32 12 30 16 13 17 27 19 15 19	<u>fg-a</u> 6-14 0-6 1-9 0-7 0-0 2-6 1-8 2-7 6-8 2-3	3ig-a 0-0 0-2 0-5 0-0 0-1 0-1 0-2 0-0 0-0 0-0	<u>ft-a</u> 3-4 2-2 2-2 0-0 0-0 2-2 0-0 2-2 3-4 3-5	reb 5 3 5 2 3 5 2 0 5 9 9	ast 0 0 1 2 0 4 0 2 0 1	pf 4 5 2 0 1 1 0 2 4 0	tp 15 2 4 0 0 6 2 6 15 7
Totals	200	20-68	0-11	17-21	48	10	19	57
NOTRE DA	-	74)						
Player Batteast Flecky LaVere Severe Duffy Powers Joyce Borton Hernandez Gray Erwin Weese Team Totals	min 28 14 23 22 28 13 10 19 24 7 8 4 200	fg-a 7-16 0-4 4-8 4-10 3-6 1-3 3-3 2-6 1-5 0-1 2-3 2-2 29-67	3fg-a 0-1 0-3 0-0 0-1 0-0 1-2 3-3 0-0 0-1 0-0 0-0 0-0 0-0 0-0 4-11	ft-a 1-2 1-2 3-4 2-4 3-3 0-0 0-0 0-0 2-4 0-0 0-0 0-0 0-0 2-4 0-0 0-0 2-4 0-0 0-2 0-0 12-21	reb 10 3 6 2 6 3 1 5 3 1 2 0 6 48	ast 3 1 2 6 7 2 0 0 3 0 0 0 0 2 4	pf 3 1 4 0 1 0 3 1 1 4 0 1 8 1 1 1 1 1 1 1 1	12 15 11 10 9 3 9 4 4 0 4 4 0 4 4 7 4
Valparaiso Notre Dan		23 32	34 42	:	57 74			

FG Pct: Valparaiso 29.4, Notre Dame 44.3. 3-PT FG Pct: Valparaiso 0.0, Notre Dame 36.4. FT Pct: Valparaiso 81.0, Notre Dame 57.1. **Turnovers:** Valparaiso 20, Notre Dame 19. **Blocked** Shots: Valparaiso 0, Notre Dame 10 (LaVere, Borton 3). Steals: Valparaiso 9 (Kuikhoven 3), Notre Dame 12 (Severe 4). Attendance: 6.029.



ຄ



Le'Tania Severe was named to the WBCA Classic All-Tournament Team after averaging 11.5 points and 4.5 assists in games against #22 Auburn and #20 Colorado.

Game 4

NOTRE DAME (63)

Michigan State 92 • #17/17 Notre Dame 63 November 26, 2003 Breslin Center (East Lansing, Mich.)

<u>Player</u> **pf** 3 min <u>fg-α</u> 5-12 <u>3fg-α</u> 1-1 reb ast ft-a 12 33 Batteast 6-9 0-1 0-0 0-0 0-2 0-0 LaVere 29 8 25 32 7 4 2 0 1 12 0 1 Borton 2-5 3-6 1-2 1-3 0-0 0-1 0-0 5 3 Severe 1 5 7 Duffy 6 0-2 3-5 0-1 Powers 0-2 3-5 2-2 0-0 0 0 1 29 1 17 Joyce Hernandez 0 0 0 13 0-1 0-0 Ō 2 0 Gray 5 22 1-1 3-5 0-0 2-2 3-5 13 0 1 Flecky 0 9 1-3 1-1 Õ Õ 3 6 0-0 3 Erwin Weese 0-0 0-0 0-0 0 0 0 0 3 Team 6-14 9-16 20 200 24-50 11 20 63 Totals **MICHIGAN STATE (92)** <u>Player</u> <u>ft-α</u> 2-2 0-0 **pf** 4 2 0 min <u>fg-α</u> 3-9 <u>3íg-α</u> <u>reb</u> αst tp 20 32 Pagel 8 0-0 Shimek 4-6 6 8-9 3-4 0-0 32 32 27 7-9 1-2 5-7 23 26 Haynie 4 7 33 9-12 Bowen 4 3-8 0-1 Ō Haynes 6 0-1 2-4 0-1 0-0 4-4 1-2 Lucas-Perry 10 0 9 0 4 1 18 ۵ 5 McKinney 1 5-8 0-0 0-1 10 Roehrig 15 1 3 1 Grantham 11 1-3 0-0 0-0 2 2 Bannister 3 0-0 0-0 0-0 0 0 1 0 Team 34-60 6-11 18-22 40 19 19 92 Totals 200 29 45 63 92 Notre Dame 34 47 ---Michigan State

FG Pct: Notre Dame 48.0, Michigan State 56.7. 3-PT FG Pct: Notre Dame 42.9, Michigan State 54.5. **FT Pct:** Notre Dame 56.3, Michigan State 81.8. **Turnovers:** Notre Dame 19, Michigan State 15. Blocked Shots: Notre Dame 5, Michigan State 3. Steals: Notre Dame 8, Michigan State 12 (Haynes 4). Attendance: 4,163.

2004-05 WOMEN'S BASKETBALL

101

2003-04

Box Scores

Behind six first-half three-pointers and a career-high 25 points from Megan Duffy, Notre Dame rolled past Wisconsin in early December at the Joyce Center.

Game 5

#3/3 Tennessee 83 • #17/17 Notre Dame 59 November 30, 2003 Thompson-Boling Arena (Knoxville, Tenn.)

NOTRE DA	AME (59)						
Player	min	fq-α	3fg-α	ft-a	reb	αst	pf	tp
Batteast	28	5-15	0-0	6-11	7	1	4	16
Flecky	22	0-3	0-1	1-3	3	0	1	1
LaVere	27	4-11	0-1	0-0	7	1	3	8
Severe	31	6-10	0-0	1-2	3	0	3	13
Duffy	32	6-11	2-3	0-0	4	1	3	14
Powers	1	0-0	0-0	0-0	0	0	0	0
Joyce	8	0-0	0-0	0-0	1	0	0	0
Borton	18	1-2	0-0	0-0	3	2	5	2
Hernandez	7	0-0	0-0	0-0	0	0	0	0
Gray	8	0-1	0-1	0-0	2	0	0	0
Erwin	18	2-8	0-0	1-3	5	1	3	5
Team					6	-		
Totals	200	24-61	2-6	9-19	41	6	22	59
TENNESS	EE (83	3)						
Player	min	<u>fg-α</u>	<u>3fg-α</u>		<u>reb</u>	<u>ast</u>	<u>pf</u>	tp
Butts	27	3-6	1-1	3-6	6	2	1	10
Ely	29	8-18	0-0	4-5	5	3	1	20
Robinson	24	6-9	0-0	2-5	6	0	3	14
Zolman	21	3-4	1-2	6-6	2	0	3	13
Moore	19	3-9	0-1	0-0	3	2	1	6
Spencer	13	0-0	0-0	0-0	2	2	2	0
Davis	17	1-4	0-1	0-0	4	2	0	2
Redding	9	2-4	0-1	0-0	4	1	4	4
Jackson	19	2-6	0-2	1-2	1	0	2	5
McDaniel	4	0-0	0-0	0-0	3 7	0	0 3	0
Fluker Team	18	1-6	0-0	7-10	5	0	3	9
	200	20.66	2.0	22.24	-	10	20	02
Totals	200	29-66	2-8	23-34	48	12	20	83
Notre Dan Tennessee		36 38	:	59 83				

FG Pct: Notre Dame 39.3, Tennessee 43.9. **3-PT FG Pct:** Notre Dame 33.3, Tennessee 25.0. **FT Pct:** Notre Dame 47.4, Tennessee 67.6. **Turnovers:** Notre Dame 21, Tennessee 18. Blocked Shots: Notre Dame 3, Tennessee 4. Steals: Notre Dame 6, Tennessee 7. Technical Foul: Notre Dame bench. Attendance: 10,861.



Game 6

Notre Dame 82 • Wisconsin 64 **December 4, 2003** Joyce Center (Notre Dame, Ind.)

-	-		•				-	
WISCONS	IN (64)						
<u>Player</u>	min	<u>fq-a</u>	<u>3fq-a</u>	ft-a	reb	ast	pf	tp
Wilson	19	1-3	0-0	4-6	5	1	2	6
Gebisa, E.	29	5-9	1-4	2-2	3	1	1	13
Ashbaugh	32	8-10	0-0	0-2	8	0	5	16
Rich	34	2-11	1-5	2-2	4	12	2	7
Josephson	40	6-11	3-5	0-1	3	1	1	15
Gebisa, L.	19	1-3	0-0	1-2	4	0	3	3
Evans	17	2-4	0-1	0-0	0	1	3	4
Bakke	10	0-0	0-0	0-0	1	1	2	0
Team					6			
Totals	200	25-51	5-15	9-15	34	17	19	64
NOTRE D		001						
	-	-					-	
<u>Player</u>	<u>min</u>	<u>fg-α</u>	<u>3fg-α</u>			ast	pf	tp
Batteast	32	3-12	0-1	3-4	10	4	1	9
LaVere	29	9-16	0-0	4-7	9	1	4	22
Borton	19	2-7	0-0	1-2	5	2	2	5
Severe	26	1-3	0-0	0-0	1	4	1	2
Duffy	35	8-12	6-10	3-4	2	7	1	25
Powers	2	0-1	0-0	0-0	0	0	0	0
Joyce	15	2-5	2-5	0-0	2	2	0	6
Hernandez	14	1-2	0-0	0-0	1	2	2	2
Gray	7	0-1	0-1	3-4	1	0	0	3
Flecky	14	3-5	0-1	2-2	0	0	2	8
Erwin	6	0-1	0-0	0-0	1	0	2	0
Weese	1	0-0	0-0	0-0	0	0	0	0
Teαm					6			
Totals	200	29-65	8-18	16-23	38	22	15	82
Winner		20	25		64			
Wisconsin Notre Dan		29 36	35 46	-	64 82			
Notre Dan	ne	30	40	-	02			

FG Pct: Wisconsin 49.0, Notre Dame 44.6. 3-PT FG Pct: Wisconsin 33.3, Notre Dame 44.4. FT Pct: Wisconsin 60.0, Notre Jame 696. **Turnovers:** Wisconsin 19, Notre Dame 10. **Blocked Shots:** Wisconsin 0, Notre Dame 2. **Steals:** Wisconsin 5, Notre Dame 10 (Duffy 3). **Attendance:** 5,868.

Game 7

Washington 85 • Notre Dame 74 **December 7, 2003** Bank of America Arena (Seattle, Wash.)

NOTRE DA	AME (74)						
<u>Player</u>	min	fg-a	<u>3fg-α</u>	ft-a	reb	αst	pf	tp
Batteast	37	8-21	0-1	3-6	5	5	1	19
LaVere	23	3-13	0-0	3-4	9	0	3	9
Severe	28	3-4	0-0	0-0	2	3	2	6
Joyce	15	2-3	2-3	0-1	1	1	0	6
Duffy	37	5-11	3-5	4-4	3	9	4	17
Powers	10	0-1	0-1	0-0	2	0	0	0
Borton	24	5-8	0-0	1-2	2	1	0	11
Hernandez	21	2-3	2-2	0-0	3	2	2	6
Gray	4	0-3	0-2	0-0	1	0	0	0
Erwin	1	0-0	0-0	0-0	1	0	0	0
Teαm		~~~~			4			
Totals	200	28-67	7-14	11-17	33	21	12	74
WASHING	TON ((85)						
<u>Player</u>	min	fg-α	<u>3fg-α</u>	<u>ft-a</u>	reb	ast	pf	tp
Watson	18	1-5	0-1	3-3	5	0	3	5
Lalum	26	4-13	2-3	4-4	10	2	2	14
Mendiola, Gi		11-19	3-6	2-2	7	8	2	27
Mendiola, Gi		2-5	2-5	0-0	4	3	3	6
Hicks	27	11-13	1-2	1-2	8	1	2	24
Bell	14	1-3	0-0	2-2	ī	Ō	3	4
Castro	13	1-3 1-3	0-0 1-3	2-2 0-0	1 2	0 3	3 0	4 3
Castro Jones	13 13	1-3 1-3 0-2	0-0 1-3 0-2	2-2 0-0 0-0	1 2 2	0 3 0	3 0 1	4 3 0
Castro Jones O'Hara	13	1-3 1-3	0-0 1-3	2-2 0-0	1 2 2 0	0 3	3 0	4 3
Castro Jones O'Hara Team	13 13 22	1-3 1-3 0-2 1-5	0-0 1-3 0-2 0-1	2-2 0-0 0-0 0-0	1 2 2 0 4	0 3 0 0	3 0 1 2	4 3 0 2
Castro Jones O'Hara	13 13	1-3 1-3 0-2	0-0 1-3 0-2	2-2 0-0 0-0	1 2 2 0 4	0 3 0	3 0 1	4 3 0

FG Pct: Notre Dame 41.8, Washington 47.1. **3-PT FG Pct:** Notre Dame 50.0, Washington 39.1. **FT Pct:** Notre Dame 64.7, Washington 92.3. **Turnovers:** Notre Dame 11, Washington 12. Blocked Shots: Notre Dame 5 (Batteast 4), Washington 2. Steals: Notre Dame 6 (Batteast 3), Washington 5. Attendance: 5.526.

Game 8

Notre Dame 78, Dayton 41 December 13, 2003 Joyce Center (Notre Dame, Ind.)

	-							
DAYTON ((41)							
<u>Player</u> Strong	<u>min</u> 15	<u>fg-α</u> 2-7	<u>3fg-α</u> 1-3	<u>ft-α</u> 0-0	reb l	<u>ast</u> 0	<u>pf</u> 3	<u>tp</u> 5
Peterink	20	0-0	0-0	0-2	1	1	3	0
Cape Williams	20 25	2-6 2-8	0-0 2-6	0-0 0-0	6 2	0 0	4 1	4 6
Miller, S.	34	2-6	1-5	0-0	1	4	2	5
Miller, B.	3	0-0	0-0	0-0	0	0	2	0
Robinson DeWitt	16 21	0-5 0-6	0-4 0-4	0-1 4-4	3 4	1 1	1 0	0 4
Butler	24	1-5	0-4	4-4	4 7	0	4	6
Burns	5	1-3	0-0	1-1	2	Ō	1	3
Stull Team	17	2-6	0-0	4-11	5 3	0	0	8
Totals	200	12-52	4-24	13-23		7	21	41
NOTRE D	AME (721						
	•	/0)						
Player	min	<u>fg-α</u>	<u>3fg-a</u>		reb	ast	<u>pf</u>	<u>tp</u>
Player Batteast	<u>min</u> 22	<u>fg-α</u> 6-11	0-1	1-3	5	6	0	13
Player	min 22 15 19	<u>fg-α</u> 6-11 2-7 1-2	0-1 0-1 0-0	1-3 0-0 5-5	5 7 6	6 2 2	0 2 1	13 4 7
Player Batteast LaVere Severe Joyce	min 22 15 19 8	fg-a 6-11 2-7 1-2 0-1	0-1 0-1 0-0 0-1	1-3 0-0 5-5 0-0	5 7 6 0	6 2 2 1	0 2 1 0	13 4 7 0
Player Batteast LaVere Severe Joyce Duffy	min 22 15 19 8 20	fg-α 6-11 2-7 1-2 0-1 2-6	0-1 0-1 0-0 0-1 2-4	1-3 0-0 5-5 0-0 2-2	5 7 6 0	6 2 2 1 1	0 2 1 0 0	13 4 7 0 8
Player Batteast LaVere Severe Joyce	min 22 15 19 8	fg-a 6-11 2-7 1-2 0-1	0-1 0-1 0-0 0-1	1-3 0-0 5-5 0-0	5 7 6 0 4 5	6 2 2 1	0 2 1 0 0 1 3	13 4 7 0
Player Batteast LaVere Severe Joyce Duffy Powers Borton Hernandez	min 22 15 19 8 20 22 18 22	fg-a 6-11 2-7 1-2 0-1 2-6 0-4 6-7 4-7	0-1 0-1 0-0 0-1 2-4 0-4 0-0 1-2	1-3 0-0 5-5 0-0 2-2 1-2 1-2 1-2 1-2	5 7 6 0 4 5 3	6 2 1 1 1 3 0	0 2 1 0 0 1 3 3	13 4 7 0 8 1 13 10
Player Batteast LaVere Severe Joyce Duffy Powers Borton Hernandez Gray	min 22 15 19 8 20 22 18 22 18 22 25	fg-a 6-11 2-7 1-2 0-1 2-6 0-4 6-7 4-7 4-8	0-1 0-1 0-0 0-1 2-4 0-4 0-0 1-2 0-1	1-3 0-0 5-5 0-0 2-2 1-2 1-2 1-2 1-2 1-1	5 7 6 0 4 5 3 5	6 2 1 1 1 3 0 1	0 2 1 0 1 3 3 3	13 4 7 0 8 1 13 10 9
Player Batteast LaVere Severe Joyce Duffy Powers Borton Hernandez Gray Erwin	min 22 15 19 8 20 22 18 22	fg-a 6-11 2-7 1-2 0-1 2-6 0-4 6-7 4-7	0-1 0-1 0-0 0-1 2-4 0-4 0-0 1-2	1-3 0-0 5-5 0-0 2-2 1-2 1-2 1-2 1-2	5 7 6 0 4 5 3 5 5	6 2 1 1 1 3 0	0 2 1 0 0 1 3 3	13 4 7 0 8 1 13 10
Player Batteast LaVere Severe Joyce Duffy Powers Borton Hernandez Gray Erwin Weese Team	min 22 15 19 8 20 22 18 22 25 18 11	<u>fg-a</u> 6-11 2-7 1-2 0-1 2-6 0-4 6-7 4-7 4-8 3-6 0-1	0-1 0-1 0-0 0-1 2-4 0-4 0-0 1-2 0-1 0-0 0-0	1-3 0-0 5-5 0-0 2-2 1-2 1-2 1-2 1-2 1-1 7-8 0-0	5 7 6 0 4 5 3 5 5 0 5	6 2 1 1 1 3 0 1 1 1	0 2 1 0 1 3 3 3 3 3 3	13 4 7 0 8 1 13 10 9 13 0
Player Batteast LaVere Severe Joyce Duffy Powers Borton Hernandez Gray Erwin Weese	min 22 15 19 8 20 22 18 22 18 22 18 25 18	fg-a 6-11 2-7 1-2 0-1 2-6 0-4 6-7 4-7 4-8 3-6	0-1 0-1 0-0 0-1 2-4 0-4 0-0 1-2 0-1 0-0	1-3 0-0 5-5 0-0 2-2 1-2 1-2 1-2 1-2 1-1 7-8	5 7 6 0 4 5 3 5 5 0 5	6 2 1 1 1 3 0 1 1	0 2 1 0 1 3 3 3 3 3	13 4 7 0 8 1 13 10 9 13
Player Batteast LaVere Severe Joyce Duffy Powers Borton Hernandez Gray Erwin Weese Team	min 22 15 19 8 20 22 18 22 25 18 11	<u>fg-a</u> 6-11 2-7 1-2 0-1 2-6 0-4 6-7 4-7 4-8 3-6 0-1	0-1 0-1 0-0 0-1 2-4 0-4 0-0 1-2 0-1 0-0 0-0	1-3 0-0 5-5 0-0 2-2 1-2 1-2 1-2 1-2 1-1 7-8 0-0	5 7 6 0 4 5 3 5 5 0 5	6 2 1 1 1 3 0 1 1 1	0 2 1 0 1 3 3 3 3 3 3	13 4 7 0 8 1 13 10 9 13 0

FG Pct: Dayton 23.1, Notre Dame 46.7. **3-PT FG Pct**: Dayton 16.7, Notre Dame 21.4. **FT Pct**: Dayton 56.5, Notre Dame 76.0. **Turnovers**: Dayton 30, Notre Dame 23. **Blocked Shots**: Dayton 1, Notre Dame 0, **Steals**: Dayton 11, Notre Dame 17 (Duffy, Powers 3). Attendance: 6,059.



Game 9

Notre Dame 73, USC 62 December 22, 2003 Joyce Center (Notre Dame, Ind.)

USC (62)								
<u>Player</u>	<u>min</u>	<u>fg-α</u>	<u>3fg-α</u>	<u>ft-a</u>	<u>reb</u>	<u>ast</u>	pf	tp
Hoffman	33	5-8	2-3	2-3	16	0	4	14
Gipson	18	1-3	0-0	1-2	4	0	1	3
Craig	28	4-13	2-6	0-0	3	5	4	10
Gnekow	30	8-11	1-3	3-4	1	0	3	20
Hicks	16	0-1	0-1	0-0	0	2	1	0
Hagiya	21	1-5	0-2	0-0	2	3	0	2
Cheeks	22	4-8	2-2	1-1	4	4	0	11
Murphy	16	0-7	0-5	2-2	0	2	3	2
Woodward	4	0-0	0-0	0-0	2	0	0	0
Funn	2	0-1	0-0	0-0	0	0	0	0
Kerr	10	0-1	0-0	0-0	2	0	2	0
Team					4			
Totals	200	23-58	7-22	9-12	38	16	18	62
NOTRE DA	AME (73)						
Player	min	fg-a	<u>3fq-α</u>	<u>ft-a</u>	reb	ast	pf	tp
Player Batteast	37	<u>fg-α</u> 8-17	<u>3fg-α</u> 1-1	3-4	13	4	<u>pf</u> 3	20
	37 33				13 5		3 2	20 9
Batteast	37 33 29	8-17 4-12 4-7	1-1 0-1 0-0	3-4 1-2 0-0	13 5 6	4 2 1	3 2 3	20 9 8
Batteast LaVere Borton Severe	37 33 29 18	8-17 4-12 4-7 5-9	1-1 0-1 0-0 0-0	3-4 1-2 0-0 2-2	13 5 6 0	4 2 1 2	3 2 3 4	20 9 8 12
Batteast LaVere Borton Severe Duffy	37 33 29 18 38	8-17 4-12 4-7 5-9 4-12	1-1 0-1 0-0 0-0 1-2	3-4 1-2 0-0 2-2 3-4	13 5 6 0 4	4 2 1 2 7	3 2 3 4 0	20 9 8 12 12
Batteast LaVere Borton Severe Duffy Powers	37 33 29 18 38 0+	8-17 4-12 4-7 5-9 4-12 0-0	1-1 0-1 0-0 0-0 1-2 0-0	3-4 1-2 0-0 2-2 3-4 0-0	13 5 6 0 4 0	4 2 1 2 7 0	3 2 3 4 0 0	20 9 8 12 12 0
Batteast LaVere Borton Severe Duffy Powers Joyce	37 33 29 18 38 0+ 3	8-17 4-12 4-7 5-9 4-12 0-0 0-0	1-1 0-1 0-0 0-0 1-2 0-0 0-0	3-4 1-2 0-0 2-2 3-4 0-0 0-0	13 5 6 0 4 0 0	4 2 1 2 7 0 0	3 2 3 4 0 0 0	20 9 8 12 12 0 0
Batteast LaVere Borton Severe Duffy Powers Joyce Hernandez	37 33 29 18 38 0+ 3 17	8-17 4-12 4-7 5-9 4-12 0-0 0-0 1-3	1-1 0-1 0-0 0-0 1-2 0-0 0-0 0-0 0-0	3-4 1-2 0-0 2-2 3-4 0-0 0-0 0-0	13 5 6 0 4 0 0 0	4 2 1 2 7 0 0 1	3 2 3 4 0 0 0 1	20 9 8 12 12 0 0 2
Batteast LaVere Borton Severe Duffy Powers Joyce Hernandez Gray	37 33 29 18 38 0+ 3 17 15	8-17 4-12 4-7 5-9 4-12 0-0 0-0 1-3 2-3	1-1 0-1 0-0 1-2 0-0 0-0 0-0 0-0 0-1	3-4 1-2 0-0 2-2 3-4 0-0 0-0 0-0 0-0 1-4	13 5 6 0 4 0 0 4 0 0 4	4 2 1 2 7 0 0 1 0	3 2 3 4 0 0 0 1 0	20 9 8 12 12 0 0 2 5
Batteast LaVere Borton Severe Duffy Powers Joyce Hernandez Gray Erwin	37 33 29 18 38 0+ 3 17 15 10	8-17 4-12 4-7 5-9 4-12 0-0 0-0 1-3 2-3 2-4	1-1 0-1 0-0 1-2 0-0 0-0 0-0 0-0 0-1 0-0	3-4 1-2 0-0 2-2 3-4 0-0 0-0 0-0 1-4 1-2	13 5 6 0 4 0 0 4 1	4 2 1 2 7 0 0 1 0 1	3 2 3 4 0 0 0 1 0 4	20 9 8 12 12 0 0 2 5 5
Batteast LaVere Borton Severe Duffy Powers Joyce Hernandez Gray Erwin Weese	37 33 29 18 38 0+ 3 17 15	8-17 4-12 4-7 5-9 4-12 0-0 0-0 1-3 2-3	1-1 0-1 0-0 1-2 0-0 0-0 0-0 0-0 0-1	3-4 1-2 0-0 2-2 3-4 0-0 0-0 0-0 0-0 1-4	13 5 6 0 4 0 0 4 1 0	4 2 1 2 7 0 0 1 0	3 2 3 4 0 0 0 1 0	20 9 8 12 12 0 0 2 5
Batteast LaVere Borton Severe Duffy Powers Joyce Hernandez Gray Erwin Weese Team	37 33 29 18 38 0+ 3 17 15 10 0+	8-17 4-12 4-7 5-9 4-12 0-0 0-0 1-3 2-3 2-4 0-0	1-1 0-1 0-0 1-2 0-0 0-0 0-0 0-1 0-1 0-0 0-0	3-4 1-2 0-0 2-2 3-4 0-0 0-0 0-0 1-4 1-2 0-0	13 5 6 0 4 0 0 4 1 0 7	4 2 1 2 7 0 0 1 0 1 0	3 2 3 4 0 0 0 1 0 4 0	20 9 8 12 12 0 2 5 5 0
Batteast LaVere Borton Severe Duffy Powers Joyce Hernandez Gray Erwin Weese	37 33 29 18 38 0+ 3 17 15 10	8-17 4-12 4-7 5-9 4-12 0-0 0-0 1-3 2-3 2-4	1-1 0-1 0-0 1-2 0-0 0-0 0-0 0-0 0-1 0-0	3-4 1-2 0-0 2-2 3-4 0-0 0-0 0-0 1-4 1-2	13 5 6 0 4 0 0 4 1 0 7	4 2 1 2 7 0 0 1 0 1	3 2 3 4 0 0 0 1 0 4	20 9 8 12 12 0 0 2 5 5
Batteast LaVere Borton Severe Duffy Powers Joyce Hernandez Gray Erwin Weese Team Totals	37 33 29 18 38 0+ 3 17 15 10 0+	8-17 4-12 4-7 5-9 4-12 0-0 0-0 1-3 2-3 2-3 2-4 0-0 30-67	1-1 0-1 0-0 1-2 0-0 0-0 0-0 0-1 0-0 0-0 0-0 2-5	3-4 1-2 0-0 2-2 3-4 0-0 0-0 0-0 1-4 1-2 0-0 11-18	13 5 6 0 4 0 0 4 1 0 7 40	4 2 1 2 7 0 0 1 0 1 0	3 2 3 4 0 0 0 1 0 4 0	20 9 8 12 12 0 2 5 5 0
Batteast LaVere Borton Severe Duffy Powers Joyce Hernandez Gray Erwin Weese Team	37 33 29 18 38 0+ 3 17 15 10 0+ 200	8-17 4-12 4-7 5-9 4-12 0-0 0-0 1-3 2-3 2-4 0-0	1-1 0-1 0-0 1-2 0-0 0-0 0-0 0-1 0-1 0-0 0-0	3-4 1-2 0-0 2-2 3-4 0-0 0-0 0-0 1-4 1-2 0-0	13 5 6 0 4 0 0 4 1 0 7	4 2 1 2 7 0 0 1 0 1 0	3 2 3 4 0 0 0 1 0 4 0	20 9 8 12 12 0 2 5 5 0

FG Pct: USC 39.7, Notre Dame 44.8. **3-PT FG Pct:** USC 31.8, Notre Dame 40.0. FT Pct: USC 75.0, Notre Dame 61.1. Turnovers: USC 24, Notre Dame 15. Blocked Shots: USC 4, Notre Dame 5 (Borton 4). Steals: USC 8, Notre Dame 13 (LaVere 4). Attendance: 6,571.

Game 10

Notre Dame 63, Colorado State 59
December 29, 2003
Moby Arena (Fort Collins, Colo.)

NOTRE DAME (63)

Colorado State

<u>Player</u>	min	fg-a	<u>3fg-a</u>	<u>ft-α</u>	reb	ast	pf	<u>tp</u>
Batteast	30	4-11	0-0	1-3	6	1	3	<u>9</u>
LaVere	6	1-6	0-0	0-1	3	0	4	2
Borton	37	6-10	0-0	2-2	9	2	4	14
Severe	27	2-5	0-0	9-11	5	2	2	13
Duffy	38	0-6	0-2	5-6	1	4	0	5
Joyce	15	3-5	2-4	0-0	2	0	0	8
Hernandez	2	0-0	0-0	0-0	0	0	1	0
Gray	17	1-2	0-0	2-2	5	0	0	4
Flecky	5	1-2	0-0	0-0	1	0	1	2
Erwin	23	3-6	0-0	0-3	4	1	4	6
Team					2			
Totals	200	21-53	2-6	19-28	38	10	19	63
COLORAD	O ST/	ATE (5 9))					
Discourse	-				-	-	-	-
Player	min	fg-α	<u>3fg-α</u>	ft-a	reb	ast	pf	tp
<u>Player</u> Dennett	<u>min</u> 33	<u>ig-α</u> 4-8	<u>3fg-α</u> 0-0	<u>ft-α</u> 6-8	9	<u>ast</u> 1	<u>pf</u> 3	<u>tp</u> 14
				<u>ft-α</u> 6-8 0-0			-3 2	
Dennett	33	4-8	0-0	6-8	9	1	-3	14
Dennett Jenkins	33 36	4-8 5-11	0-0 2-7	6-8 0-0	9 3	1 1	-3 2	14 12
Dennett Jenkins Thomas	33 36 28	4-8 5-11 6-12	0-0 2-7 0-0	6-8 0-0 6-6	9 3 13 0 1	1 1 0 4 2	3 2 5	14 12 18
Dennett Jenkins Thomas Espinoza	33 36 28 35	4-8 5-11 6-12 3-12	0-0 2-7 0-0 3-5	6-8 0-0 6-6 0-0	9 3 13 0	1 1 0 4	3 2 5 2	14 12 18 9
Dennett Jenkins Thomas Espinoza Walseth	33 36 28 35 22 17 4	4-8 5-11 6-12 3-12 1-3	0-0 2-7 0-0 3-5 1-3	6-8 0-0 6-6 0-0 0-2	9 3 13 0 1	1 1 0 4 2	3 2 5 2 0	14 12 18 9 3
Dennett Jenkins Thomas Espinoza Walseth Ferrucho	33 36 28 35 22 17	4-8 5-11 6-12 3-12 1-3 0-3	0-0 2-7 0-0 3-5 1-3 0-0	6-8 0-0 6-6 0-0 0-2 0-1	9 3 13 0 1 2	1 1 0 4 2 2	3 2 5 2 0 4	14 12 18 9 3 0
Dennett Jenkins Thomas Espinoza Walseth Ferrucho Nohr	33 36 28 35 22 17 4	4-8 5-11 6-12 3-12 1-3 0-3 0-1	0-0 2-7 0-0 3-5 1-3 0-0 0-1	6-8 0-0 6-6 0-0 0-2 0-1 0-0	9 3 13 0 1 2 0		3 2 5 2 0 4 2	14 12 18 9 3 0 0
Dennett Jenkins Thomas Espinoza Walseth Ferrucho Nohr Brown O'Dwyer	33 36 28 35 22 17 4 6	4-8 5-11 6-12 3-12 1-3 0-3 0-1 0-2	0-0 2-7 0-0 3-5 1-3 0-0 0-1 0-1	6-8 0-0 6-6 0-0 0-2 0-1 0-0 1-2	9 3 13 0 1 2 0 1 2 0	1 0 4 2 2 0 1	3 2 5 2 0 4 2 0	14 12 18 9 3 0 0 1
Dennett Jenkins Thomas Espinoza Walseth Ferrucho Nohr Brown	33 36 28 35 22 17 4 6 17	4-8 5-11 6-12 3-12 1-3 0-3 0-1 0-2 1-4	0-0 2-7 0-0 3-5 1-3 0-0 0-1 0-1 0-2	6-8 0-0 6-6 0-0 0-2 0-1 0-0 1-2 0-2	9 3 13 0 1 2 0 1 2	1 1 0 4 2 2 0 1 1	3 2 5 2 0 4 2 0 2	14 12 18 9 3 0 0 1 2
Dennett Jenkins Thomas Espinoza Walseth Ferrucho Nohr Brown O'Dwyer Tor-Agbidye	33 36 28 35 22 17 4 6 17	4-8 5-11 6-12 3-12 1-3 0-3 0-1 0-2 1-4	0-0 2-7 0-0 3-5 1-3 0-0 0-1 0-1 0-2	6-8 0-0 6-6 0-0 0-2 0-1 0-0 1-2 0-2	9 3 13 0 1 2 0 1 2 0 7	1 1 0 4 2 2 0 1 1	3 2 5 2 0 4 2 0 2	14 12 18 9 3 0 0 1 2

FG Pct: Notre Dame 39.6, Colorado State 35.7. 3-PT FG Pct: Notre Dame 33.3, Colorado State 31.6. FT Pct: Notre Dame 67.9, Colorado State 68.4. Turnovers: Notre Dame 15, Colorado State 14. Blocked Shots: Notre Dame 1, Colorado State 2. Steals: Notre Dame 8 (Duffy 3), Colorado State 4. **Attendance:** 2,701.

33

26

59

Game 11


Notre Dame 72, Marquette 64 January 1, 2004 Joyce Center (Notre Dame, Ind.)

	100	•••••••					••,	
MARQUET	TE (6	i4)						
Player	min	fg-a	<u>3fg-α</u>	ft-a	reb	ast	pf	tp
Kamm	22	4 -7	0-0	0-0	5	0	5	8
Weaver	32	4-10	0-0	0-1	6	1	2	8
Shouse	17	4-9	0-0	2-4	2	2	2	10
Kieger	37	2-8	1-3	4-4	2	4	2	9
Schwerman	29	3-6	3-6	3-4	0	2	4	12
O'Grady	28	4-9	1-3	2-4	2	3	4	11
Osagie	4	0-2	0-0	0-0	1	0	4	0
Juedes	7	0-0	0-0	0-0	0	0	0	0
Quaye	22	3-5	0-0	0-0	3	2	3	6
McCullough	2	0-0	0-0	0-0	0	0	1	0
Teαm					3			
Totals	200	24-56	5-12	11-17	24	14	27	64
NOTRE DA	AME (72)						
Player	min	fq-a	3fq-α	ft-a	reb	ast	pf	tp
Batteast	36	4-10	0-0	4-4	7	2	4	12
LaVere	29	6-11	0-0	4-4	4	2	1	16
Borton	30	5-7	0-0	4-4	7	0	3	14
Severe	21	0-1	0-0	2-2	3	4	4	2
Duffy	35	4-9	2-5	8-10	5	7	3	18
Joyce	15	1-5	1-5	2-2	3	1	1	5
Hernandez	6	0-3	0-1	0-0	1	0	0	0
Gray	19	1-1	0-0	0-0	6	0	0	2
Flecky	3	0-0	0-0	0-0	0	0	0	0
Erwin	6	0-0	0-0	3-4	2	0	1	3
Team					2			
Totals	200	21-47	3-11	27-30	40	16	17	72
1								

FG Pct: Marquette 42.9, Notre Dame 44.7. **3-PT FG Pct:** Marquette 41.7, Notre Dame 27.3. **FT Pct:** Marquette 64.7, Notre Dame 90.0, **Turnovers:** Marquette 14, Notre Dame 17. **Blocked** Shots: Marquette 0, Notre Dame 2. Steals: Marquette 11 (O'Grady 5), Notre Dame 6. Attendance: 6,163.



Teresa Borton tied her season high with 14 points and added nine rebounds as Notre Dame picked up its first road win of 2003-04 with a victory at Colorado State.





Courtney LaVere played a critical role in Notre Dame's win over Marquette, scoring 16 points and hitting six of 11 shots from the field.

Game 12

#7/8 Purdue 76, Notre Dame 63 **BIG EAST/Big Ten Challenge** January 4, 2004 Mackey Arena (West Lafayette, Ind.)

NOTRE	DAME	(64)

Notine Di	(U I)						
<u>Player</u>	min	fg-α	<u>3fg-α</u>	<u>ft-α</u>	reb	ast	pf	tp
Batteast	27	6-13	0-0	1-2	9	2	4	13
LaVere	20	1-7	0-0	0-0	6	0	3	2
Borton	19	0-1	0-0	4-4	3	1	2	4
Severe	33	3-7	0-0	9-11	4	2	3	15
Duffy	33	6-12	3-8	0-0	0	1	1	15
Powers	7	0-0	0-0	0-0	0	0	0	0
Joyce	15	2-6	2-6	0-0	2	0	0	6
Hernandez	13	1-2	0-0	0-0	1	1	0	2
Gray	17	2-6	0-3	0-1	2	1	0	4
Flecky	2	0-0	0-0	0-0	1	0	1	0
Erwin	14	1-6	0-0	0-0	5	0	5	2
Team					0			10
Totals	200	22-60	5-17	14-18	33	8	19	63
PURDUE (76)							
<u>Player</u>	min	fg-a	<u>3fg-α</u>	<u>ft-α</u>	reb	ast	pf	tp
Hicks	20	2-4	0-0	6-6	4	0	1	10
Wright	24	6-9	1-1	8-11	9	4	1	21
Heikes	24	5-10	0-0	0-0	10	0	3	10
Jones	30	3-9	3-6	1-1	1	4	2	10
Valek	25	2-8	0-2	0-0	3	4	1	4
Gearlds	25	2-11	0-4	0-0	2	2	1	4
Mays	5	0-1	0-0	1-2	0	1	0	1
Lawless	14	2-3	0-0	3-4	1	0	5	7
Duncan	14	2-2	0-0	0-0	4	0	4	4
Webb	19	2-2	1-1	0-0	2	2	1	5
Team					6			
	200	26-59	5-14	19-24		17	19	76

FG Pct: Notre Dame 36.7, Purdue 44.1. 3-PT FG Pct: Notre Dame 29.4, Purdue 35.7. **FT Pct:** Notre Dame 77.8, Purdue 79.2. **Turnovers:** Notre Dame 18, Purdue 17. **Blocked Shots:** Notre Dame 6 (LaVere 4), Purdue 3 (Gearlds 3). **Steals:** Notre Dame 8 (Severe 3), Purdue 13 (Hicks 3). Attendance: 9,854.



2003-04



For the second time in three years, Notre Dame students stormed the court after the Irish knocked off Connecticut on Jan. 13, 2004 at the Joyce Center.

Game 13

Guine	10							
H.		etown Janu gh Ar	ary 7	, 200	4			,
MCDO	onou	gn Ar	ena (wasn	ingia	on, 1).c.)
NOTRE DA	ME (73)						
Player Batteast Borton Severe Joyce Duffy Gray Flecky Erwin LaVere Team Totals	min 34 19 38 20 36 16 0+ 15 22 200	fg-a 7-13 5-8 0-1 2-5 6-10 1-3 0-0 3-6 2-10 26-56	3ig-a 0-1 0-0 2-5 4-8 0-1 0-0 0-0 0-0 0-0 6-15	ft-a 4-6 1-1 2-4 0-0 6-6 1-2 0-0 0-0 1-2 1-2 1-2 1-2 1-2 1-2 1-2 1-2	reb 8 8 10 1 3 0 0 4 3 8 45	ast 3 6 1 1 0 0 0 0 14	pf 5 1 3 1 2 2 0 4 2 20	tp 18 11 2 6 22 3 0 6 5 73
GEORGET	OWN	(76)						
Player Brunson Tamoulianis Lisicky LeSueur Bruce Carlin Jenkins Team Totals	min 37 17 37 34 28 25 22 200	fg-a 6-14 2-6 6-16 6-13 5-9 2-6 2-7 29-71	3fg-a 0-0 4-13 0-0 0-2 1-2 0-2 5-19	ft-α 8-16 0-0 1-1 2-3 2-2 0-1 0-0 13-23	reb 10 2 1 9 5 4 5 3 39	ast 1 6 7 2 0 3 20	pf 5 4 3 1 4 2 22	tp 20 4 17 14 12 5 4 76
Notre Dam Georgetow		32 33	41 43	-	73 76			

FG Pct: Notre Dame 46.4, Georgetown 40.8. **3-PT FG Pct:** Notre Dame 40.0, Georgetown 26.3. **FT Pct:** Notre Dame 71.4, Georgetown 56.5. **Turnovers:** Notre Dame 24, Georgetown 13. **Blocked Shots:** Notre Dame 2, Georgetown 3. **Steals:** Notre Dame 6, Georgetown 12. **Attendance:** 307.

Game 14

Guine	14											
Notre Dame 53, #16/15 Virginia Tech 40 January 10, 2004												
Joyce Center (Notre Dame, Ind.)												
VIRGINIA TECH (40)												
Player Gardin Gibson Kublina Chriss Mason Copeland Recchia Anderson Simmons Finnerty Team Totals	min 34 30 30 31 38 2 8 3 16 200	fg-a 5-13 2-9 1-5 4-12 3-5 0-0 0-1 0-0 0-0 1-3 16-48	3ig-a 0-0 0-1 0-1 3-5 0-0 0-1 0-0 0-0 0-0 0-0 0-0 3-8	ft-α 0-0 4-8 1-2 0-0 0-1 0-0 0-0 0-0 0-0 0-0 0-0 0-0 0-0 0-0 0-0 0-0 0-0 0-0 0-0 0-0 0-0 0-0 0-0	reb 4 7 9 0 4 0 0 2 1 3 1 31	ast 2 2 1 3 2 0 0 0 0 0 0 0 0 10	pf 3 4 2 2 1 0 0 2 18	tp 10 8 3 8 9 0 0 0 0 2 40				
NOTRE DA	•	•						-				
Player Batteast Borton Severe Duffy Hernandez Joyce Gray Flecky Erwin LaVere Team Totals	min 32 35 29 38 21 3 2 19 4 17 200	fg-a 6-12 4-12 4-9 2-9 1-2 0-0 0-0 2-4 0-0 0-4 19-52	3fg-α 0-0 0-0 0-0 0-3 0-1 0-0 0-0 1-1 0-0 0-0 1-5	ft-cr 2-3 6-7 0-0 2-2 0-0 0-0 2-3 0-0 2-3 0-0 2-3 0-0 2-3 0-10 2-3 0-10 2-3 0-10 2-3 14-17	reb 11 6 3 2 4 0 1 4 1 4 5 41	ast 2 0 3 7 1 0 0 0 0 1 14	pf 2 4 1 2 0 0 0 1 2 2 2 14	tp 14 14 8 6 2 0 7 0 7 0 2 53				
				1-2-1/		1-1	1-1	33				
Virginia T Notre Dan		20 16	20 37	-	40 53							

FG Pct: Virginia Tech 33.3, Notre Dame 36.5. 3-PT FG Pct: Virginia Tech 37.5, Notre Dame 20.0. FT Pct: Virginia Tech 45.5, Notre Dame 82.4. Turnovers: Virginia Tech 19, Notre Dame 15. Blocked Shots: Virginia Tech 4, Notre Dame 7 (Borton 3). Steals: Virginia Tech 5, Notre Dame 13 (Severe 4). Attendance: 6,059.

Game 15

Notre Dame 66, #4/4 Connecticut 51 January 13, 2004 Joyce Center (Notre Dame, Ind.)

CONNECT	ICUT	(51)						
<u>Player</u>	<u>min</u>	<u>fg-a</u>	<u>3fg-a</u>		<u>reb</u>	<u>ast</u>	<u>pf</u>	tp
Moore	27	4-11	0-0	5-7	6	1	4	13
Turner	30	4-8	1-2	4-4	1	2	5	13
Taurasi	40	4-15	2-9	1-2	1	2	2	11
Conlon	24	0-2	0-2	0-0	2	2	1	0
Strother	37	2-9	0-5	0-0	4	5	3	4
Valley, M.	6	0-1	0-0	1-4	2	0	3	1
Battle	23	2-7	0-0	0-0	7	0	0	4
Crockett	2	0-0	0-0	0-0	1	0	0	0
Sherwood	11	1-2	0-0	3-4	2	2	3	5
Team					6			
Totals	200	17-55	3-18	14-21	32	14	21	51
NOTRE D	AME (66)						
<u>Player</u>	min	<u>fq-a</u>	3fq-α	ft-a	reb	ast	<u>pf</u>	tp
Batteast	37	10-13	1-1	2-5	11	3	4	23
Borton	26	4-7	0-0	0-0	1	0	4	8
Severe	23	5-8	0-0	2-2	4	6	4	12
Duffy	37	0-2	0-1	5-8	3	7	3	5
Hernandez	14	1-3	0-0	0-1	2	1	0	2
Joyce	14	0-0	0-0	0-0	1	0	1	0
Flecky	14	1-2	0-1	0-0	2	0	3	2
Erwin	2	0-0	0-0	0-0	0	0	1	0
LaVere	33	4-7	1-1	5-9	4	1	3	14
Team					5			
Totals	200	25-42	2-4	14-25	33	18	23	66
Connectic	ut	26	25		51			
Notre Dan		33	33		66			

FG Pct: Connecticut 30.9, Notre Dame 59.5. **3-PT FG Pct:** Connecticut 16.7, Notre Dame 50.0. **FT Pct**: Connecticut 66.7, Notre Dame 56.0. **Turnovers:** Connecticut 13, Notre Dame 16. **Blocked Shots:** Connecticut 0, Notre Dame 5. **Steals:** Connecticut 5, Notre Dame 5. **Technical Foul:** Connecticut bench. **Attendance:** 8,574.

Game 16

West Virginia 64, Notre Dame 51 January 17, 2004 WVU Coliseum (Morgantown, W.Va.)

NOTRE DA	AME (51)						
Player	min	fq-α	3fg-α	ft-a	reb	αst	pf	tp
Batteast	38	10-14	1-2	1-2	10	0	2	22
Borton	16	2-2	0-0	0-0	3	0	2	4
Severe	32	1-2	0-0	0-0	4	4	1	2
Duffy	28	0-5	0-4	0-0	1	6	0	0
Hernandez	21	2-4	0-2	0-0	3	1	4	4
Powers	3	0-0	0-0	0-0	1	0	0	0
Joyce	13	2-7	2-6	0-0	1	0	1	6
Gray	1	0-0	0-0	0-0	0	0	0	0
Flecky	17	1-1	1-1	0-2	2	2	3	3
Erwin	3	0-1	0-0	0-0	0	0	0	0
LaVere	28	4-8	0-1	2-8	4	0	2	10
Team					3			
Totals	200	22-44	4-16	3-12	32	13	15	51
WEST VIR	GINIA	1 (64)						
Player	min	fg-a	3fg-a	ft-a	reb	ast	pf	tp
Carter	26	2-6	0-0	3-4	5	0	2	7
Dunlap	26	2-3	0-0	6-6	2	0	3	10
Paige	40	6-13	0-1	2-2	4	6	0	14
Sowho	18	1-5	0-4	2-2	3	0	2	4
Bulger, K.	40	8-22	2-10	2-2	6	0	0	20
Bulger, M.	27	2-8	1-4	0-0	1	2	3	5
Glusko	8	0-1	0-1	0-0	1	0	0	0
Williams	15	1-2	0-0	2-2	8	0	2	4
Team					3			
Totals	200	22-60	3-20	17-18	33	8	12	64
Notre Dan	ne	17	34		51			
West Virgi		36	28		64			

FG Pct: Notre Dame 50.0, West Virginia 36.7. 3-PT FG Pct: Notre Dame 25.0, West Virginia 15.0. FT Pct: Notre Dame 25.0, West Virginia 94.4. Turnovers: Notre Dame 23, West Virginia 9. Blocked Shots: Notre Dame 2, West Virginia 2. Steals: Notre Dame 4, West Virginia 14. Attendance: 1,245.



20 Box Scores

104

Game 17

Notre Dame 64, Syracuse 35 January 21, 2004 Manley Field House (Syracuse, N.Y.)

NOTRE DA	AME (
Player Batteast Borton Severe Duffy Hernandez Powers Joyce Gray Flecky Erwin LaVere Weese Team	min 28 13 20 33 21 12 23 9 10 20 2	<u>fg-a</u> 4-7 2-5 3-4 1-5 1-4 2-3 2-8 0-2 3-6 3-3 5-9 0-0	3fg-ct 0-0 0-0 1-4 0-2 0-1 2-8 0-0 0-0 0-0 0-0 0-0 0-0 0-0 0-0	ft-cr 4-6 0-0 2-2 0-0 2-2 0-0 2-2 0-0 2-2 0-0 2-1 0-0 2-2 0-0 2-2 0-0 2-1 1-2 0-0 0-0 0-0	reb 10 2 6 5 1 4 2 2 5 2 2 1 5	ast 1 5 5 0 0 3 0 0 0 1 0	pf 1 0 4 2 1 0 4 1 1 2 0	tp 12 4 6 5 2 4 8 0 6 7 10 0
Totals	200	26-56	3-15	9-13	47	16	16	64
SYRACUS	E (35)							
Player Wegrzynowia Coleman Nwagbo Kohn McBride Ellerbe Norton Team Totals	min 22 39 35 30 39 38 9 10 200	fg-a 1-4 2-13 6-11 1-7 2-15 0-1 0-1 12-52	3fg-α 1-3 2-9 0-0 1-5 0-6 0-0 0-1 4-24	ft-α 0-0 0-0 1-1 0-0 4-5 0-0 2-2 7-8	reb 2 5 6 1 1 1 9 26	ast 2 2 0 0 5 0 0 9	pf 3 1 5 0 4 1 2 16	tp 3 6 13 3 8 0 2 35
Notre Dan		28	36		64			


FG Pct: Notre Dame 46.4, Syracuse 23.1. 3-PT FG Pct: Notre Dame 20.0, Syracuse 16.7. FT Pct: Notre Dame 69.2, Syracuse 87.5. Turnovers: Notre Dame 11, Syracuse 12. Blocked Shots: Notre Dame 7 (LaVere 3), Syracuse 1. Steals: Notre Dame 3, Syracuse 5. Technical Fouls: Erwin (ND), Nwagbo (SU). Attendance: 614.

Game 18

Notre Dame 38, #23/25 Villanova 36 January 24, 2004 Joyce Center (Notre Dame, Ind.)

VILLANOV	/A (36)						
Player	min	fg-a	<u>3fg-a</u>	ft-a	reb	ast	pf	tp
Mix	40	3-10	0-1	3-4	12	2	2	9
Rediger	12	0-3	0-0	0-0	0	3	3	0
Suez	31	2-10	1-4	4-4	5	1	1	9
Hilgenberg	18	2-5	0-1	0-0	4	0	1	4
Nash	22	2-5	2-5	0-0	1	0	1	6
McManus	2	0-0	0-0	0-0	0	0	0	0
Roantree	13	0-2	0-2	0-0	3	0	1	0
Dessart Mag		1-3	0-0	2-2	1	0	5	4
Viani	26	0-3	0-1	2-2	2	1	1	2
Adamshick	15	1-3	0-0	0-0	2	0	4	2
Team					3	_		~~
Totals	200	11-44	3-14	11-12	33	7	19	36
NOTRE DA	AME (38)						
<u>Player</u>	<u>min</u>	<u>fg-α</u>	<u>3fg-α</u>	<u>ft-a</u>	<u>reb</u>	<u>ast</u>	pf	tp
Batteast	38	2-14	0-0	10-10	9	1	0	14
Borton	17	1-3	0-0	0-3	2	1	1	2
Severe	35	1-2	0-0	0-0	4	3	3	2
Duffy	36	4-7	1-3	1-2	5	2	1	10
Hernandez	4	1-1	0-0	0-0	0	0	0	2
Powers	3	0-0	0-0	0-0	0	1	1	0
Gray	22	1-3	0-0	0-0	2	0	4	2
Flecky	15	0-1	0-1	0-0	2	0	1	0
Erwin	10	1-2	0-0	0-0	1	0	1	2
LaVere	20	2-7	0-0	0-0	3	0	2	4
Team					3	•		~~
Totals	200	13-40	1-4	11-15	31	8	14	38
Villanova Notre Dan	ıe	18 18	18 20	2	36 38			

FG Pct: Villanova 25.0, Notre Dame 32.5. 3-PT FG Pct: Villanova 21.4, Notre Dame 25.0. FT Pct: Villanova 91.7, Notre Dame 73.3. Turnovers: Villanova 14, Notre Dame 13. Blocked Shots: Villanova 1, Notre Dame 4. Steals: Villanova 6, Notre Dame 5. Attendance: 7,014.



Notre Dame 59, #17/16 Miami 50 January 28, 2004 **Convocation Center (Coral Gables, Fla.) NOTRE DAME (59)** <u>Player</u> min fg-a 3fg-a ft-a reb ast pf tp

Game 19

Hernandez Gray Flecky Erwin LaVere	3 20 23 18 25	0-1 2-5 2-5 3-4 6-11	0-0 0-0 1-3 0-0 1-1	0-0 0-0 2-2 1-2 2-2	1 0 3 3 3	1 1 2 2 0	0 1 1 1 4	0 4 7 7 15
Team Totals	200	19-43	3-7	18-22	3 33	15	15	59
MIAMI (50	-							
Player Knight Broussard Wilkins	min 30 22 28	<u>fg-α</u> 1-5 3-8 4-10	3fg-α 1-4 0-0 0-0	<u>ft-α</u> 1-3 1-3 2-2	11 11 11	αst 3 0 1	pf 4 3 2	tp 4 7 10
James McCormick Marincic Dhahabu Wilson Hayek Team	40 38 4 25 9 4	6-12 2-12 0-0 4-4 0-2 0-1	2-6 1-6 0-0 0-0 0-1 0-1	2-2 0-0 0-1 0-0 0-0 0-0	3 1 5 0 3	2 7 0 1 0	3 5 1 3 0	16 5 0 8 0 0
McCormick Marincic Dhahabu Wilson Hayek	38 4 25 9	2-12 0-0 4-4 0-2	1-6 0-0 0-0 0-1	0-0 0-1 0-0 0-0	1 0 5 0 0	7 0 0 1	3 5 0 1 3	5 0 8 0

FG Pct: Notre Dame 44.2, Miami 37.0. 3-PT FG Pct: Notre Dame 42.9, Miami 22.2. FT Pct: Notre Dame 81.8, Miami 54.5. Turnovers: Notre Dame 26, Miami 25. Blocked Shots: Notre Dame 6 (Flecky 3), Miami 4. **Steals:** Notre Dame 12 (Duffy, LaVere 3), Miami 17 (McCormick 6). **Attendance:** 2,365.

Game 20

Notre Dame 52, #NR/23 Boston College 50 January 31, 2004 Joyce Center (Notre Dame, Ind.)

BOSTON	COLLE	CGE (50))				
Player	min	fg-a	<u>3fg-α</u>	ft-a	reb	ast	pf
Queenan	11	<u>0</u> -0	0-0	0-0	0	1	3
Leahy	12	0-2	0-0	0-1	3	3	4
Deveny	37	4-11	1-2	4-4	12	0	3
Parham	13	1-2	0-0	0-0	1	0	2
Jacobs	36	4-15	1-6	1-2	3	5	2
Marshall	18	1-4	0-3	0-0	0	1	1
Ress	30	5-5	0-0	4-6	9	0	3
Droesch	16	1-2	0-1	2-2	2	1	3
Warren	2	0-1	0-0	0-0	0	0	0
Macchia	25	2-3	0-0	1-2	2	1	4
Team					5		
Totals	200	18-45	2-12	12-17	37	12	25
NOTRE D	AME (52)					
<u>Player</u>	min	<u>fq-a</u>	3fq-α	ft-a	reb	ast	pf
Batteast	25	1-7	0-0	3-6	5	2	3
Borton	25	1-7	0-0	0-2	6	4	5
Severe	39	5-8	0-0	5-5	3	0	2

Boston Col Notre Dan		22 23	28 29	Ξ	50 52				
Totals	200	16-48	3-5	17-27	31	9	18	52	
Team	20		00		3	·	-		
LaVere	23	3-8	0-0	5-6	3	0	4	11	
Erwin	7	0-2	0-0	0-0	2	0	2	0	
Flecky	16	0-4	0-0	3-5	4	0	0	3	
Gray	6	0-0	0-0	0-0	0	0	0	0	
Powers	8	0-0	0-0	0-0	1	0	0	0	
Hernandez	11	0-1	0-0	0-0	1	0	1	0	
Duffy	40	6-11	3-5	1-3	3	3	1	16	
Severe	39	5-8	0-0	5-5	3	0	2	15	
Borton	25	1-7	0-0	0-2	6	4	5	2	
Batteast	25	Ī-7	0-0	3-6	5	2	3	5	

FG Pct: Boston College 40.0, Notre Dame 33.3. 3-PT FG Pct: Boston College 16.7, Notre Dame 60.0. **FT Pct:** Boston College 70.6, Notre Dame 63.0. **Turnovers:** Boston College 23, Notre Dame 15. Blocked Shots: Boston College 2, Notre Dame 3 (Batteast 3). Steals: Boston College 9, Notre Dame 13 (Duffy 4). Attendance: 6.808.

N 2003-04

Box Scores

50

tp

2003-04 **N** Box Scores

Jeneka Joyce was virtually unstoppable from the perimeter during a three-game stretch in mid-February, averaging 15 points per game and shooting 14-of-28 (.538) from beyond the arc in wins over Providence, St. John's and Pittsburgh.



Game 21

#23 Notre Dame 66, Georgetown 52 February 4, 2004 Joyce Center (Notre Dame, Ind.)

GEORGET	own	(52)						
Player Bruce Brunson Carlin Lisicky LeSueur	min 22 36 30 33 35	fg-a 1-3 3-13 3-7 2-7 2-9	3fg-α 0-1 0-1 2-3 2-7 0-0	ft-a 0-0 6-7 3-4 0-0 1-1	reb 1 7 2 1 10	αst 1 0 2 2	pf 5 4 4 4 2	2 12 11 6 5
Davidson Berggren Tyburski Jenkins Beal	2 2 4 22 2	0-0 1-1 1-1 1-9 1-1	0-0 1-1 0-0 0-2 0-0	0-0 0-0 0-0 0-0 0-0	0 0 1 3 0	0 0 2 0 0	0 0 2 2 0	0 3 2 2 2
Tamoulianis Team Totals	12 200	1-3 16-54	0-0 5-15	5-6 15-18	1 4 30	1 8	1 24	7 52
NOTRE DA	ME (66)						
Player Batteast Borton Severe Duffy Hernandez Powers Joyce Gray Flecky Erwin LaVere Weese Team	min 29 22 26 39 30 2 9 7 31 12 20 1	fg-α 8-15 4-4 1-4 2-8 3-6 0-0 0-2 1-1 0-0 2-5 3-7 0-0	3fg-α 1-2 0-0 0-0 1-3 1-2 0-0 0-1 0-0 0-0 0-0 0-0 0-0 0-0	ft-a 3-4 2-5 0-2 6-6 0-0 0-0 2-2 0-0 2-2 0-0 2-2 0-0 2-2 0-0 2-2 0-0 2-4 0-0	reb 9 4 9 1 7 0 0 1 2 3 3 0 3	ast 1 0 1 5 2 1 1 0 0 1 2 0	pf 4 0 1 2 3 0 0 0 0 4 4 0	tp 20 10 2 11 7 0 4 0 4 8 0
Totals	200	24-52	3-8	15-23		14	18	66
Georgetow Notre Dam		23 36	29 30	-	52 66			

FG Pct: Georgetown 29.6, Notre Dame 46.2. **3-PT FG Pct:** Georgetown 33.3, Notre Dame 37.5. **FT Pct:** Georgetown 83.3, Notre Dame 55.2. **Turnovers:** Georgetown 17, Notre Dame 18 Blocked Shols: Georgetown 0, Notre Dame 2 (Batteast 2). Steals: Georgetown 6, Notre Dame 7. **Attendance:** 5,813.

Game 22

Seton Hall 51, #23 Notre Dame 45 February 8, 2004 Walsh Gym (South Orange, N.J.)

NOTRE DA	AME (45)						
<u>Player</u>	<u>min</u>	<u>fg-a</u>	<u>3fg-a</u>		<u>reb</u>	<u>ast</u>	pf	tp
Batteast	32	3-15	0-1	3-6	5	1	-4	<u>9</u>
Borton	37	3-7	0-0	0-0	5	0	2	6
Severe	28	2-3	0-0	5-5	3	0	3	9
Duffy	37	1-6	1-5	0-0	3	2	3	3
Hernandez	8	0-2	0-0	0-0	1	1	1	0
Powers	3	0-0	0-0	0-0	0	0	0	0
Joyce	4	1-1	1-1	0-0	0	0	0	3
Gray	19	0-2	0-0	1-2	2	1	2	1
Flecky	1	0-0	0-0	0-0	0	0	0	0
Erwin	11	3-4	0-0	0-0	2	0	2	6
LaVere	20	3-11	0-0	2-4	2	1	2	8
Team					14			
Totals	200	16-51	2-7	11-17	37	6	19	45
SETON H	ALL (5	1)						
Player	min	fg-a	3fg-α	ft-a	reb	ast	pf	tp
Blake	22	2-5	0-0	1-2	5	1	2	5
Bush	35	4-8	0-0	1-2	6	0	3	9
Thomas	20	2-5	0-0	2-2	1	1	1	6
Langelier	39	3-9	1-5	6-6	3	4	1	13
Shutz	23	2-4	1-1	0-0	0	1	2	5
Ellis	7	0-2	0-1	0-0	1	0	1	0
Korpivaara	15	0-4	0-0	0-0	4	0	1	0
Philip	3	0-1	0-0	1-2	1	1	0	1
Costello	13	1-4	0-1	0-0	6	1	3	2
Brown	23	4-7	0-0	2-3	3	0	1	10
Team					6			
Totals	200	18-49	2-8	13-17	36	9	15	51
Notre Dan Seton Hall		23 17	22 34	-	45 51			

FG Pct: Notre Dame 31.4, Seton Hall 36.7. **3-PT FG Pct:** Notre Dame 28.6, Seton Hall 25.0. **FT Pct:** Notre Dame 64.7, Seton Hall 76.5. **Turnovers:** Notre Dame 16, Seton Hall 14. **Blocked Shots:** Notre Dame 8 (Batteast, Borton 3), Seton Hall 4. **Steals:** Notre Dame 8 (LaVere 3), Seton Hall 8 (Bush 5). **Attendance:** 1112

Game 23

Notre Dame 81, Providence 51 February 14, 2004 Joyce Center (Notre Dame, Ind.)

PROVIDEN	ICE (S	51)						
Player	min	fg-a	3fg-α	ft-a	reb	αst	pf	tp
Nwafili	32	4-12	0-0	1-2	5	2	4	9
Freeburg	28	6-10	1-2	5-8	6	0	3	18
Baugh	35	1-6	0-1	2-3	3	4	3	4
Furstenburg	35	3-9	0-1	0-0	1	2	2	6
Quinn	24	3-8	0-5	0-0	3	1	1	6
Fabor	6	0-2	0-0	0-0	0	0	0	0
Snyder	20	0-6	0-3	0-0	1	1	0	0
Gilmore	16	3-5	0-0	2-4	4	0	2	8
Keefe	4	0-0	0-0	0-0	0	1	1	0
Team					5			
Totals	200	20-58	1-12	10-17	28	11	16	51
NOTRE DA	ME (81)						
<u>Player</u>	<u>min</u>	<u>fg-α</u>	<u>3fg-α</u>	<u>ft-α</u>	reb	<u>ast</u>	pf	tp
Batteast	22	6-11	0-1	2-2	10	2	-1	14
Borton	19	4-4	0-0	3-4	5	3	2	11
Severe	19	0-1	0-0	1-1	4	4	1	1
Duffy	26	4-5	3-3	0-0	3	6	1	11
Hernandez	18	3-5	0-0	0-0	1	2	1	6
Powers	12	0-1	0-1	0-2	1	3	2	0
Joyce	21	5-9	4-8	0-0	2	1	0	14
Gray	10	0-1	0-0	0-0	0	1	1	0
Flecky	10	2-6	0-1	0-0	4	2	1	4
Erwin	19 18	3-7 6-10	0-0	2-4 0-2	4 6	0 1	2 4	8 12
LaVere			0-0				4	
Weese	6	0-1	0-0	0-0	0 6	2	U	0
Team Totals	200	33-61	7-14	8-15	46	27	16	81
Totals	200	33-01	/-14	0-13	40	21	10	01
Providence	-	24	27		51			
Notre Dam	e	38	43		81			

FG Pct: Providence 34.5, Notre Dame 54.1. **3-PT FG Pct:** Providence 8.3, Notre Dame 50.0. **FT Pct:** Providence 58.8, Notre Dame 53.3. **Turnovers:** Providence 10, Notre Dame 11. **Blocked Shots:** Providence 2, Notre Dame 2. **Steals:** Providence 6, Notre Dame 3. **Attendance:** 8,760.

Game 24

Notre Dame 69, St. John's 56 February 17, 2004 Alumni Hall (Jamaica, N.Y.)

NOTRE DAME (69)

(00)						
<u>min</u>	<u>fg-α</u>	<u>3fg-a</u>	<u>ft-a</u>	<u>reb</u>	<u>ast</u>	pf	tp
35	4-11	0-0	0-1	8	5	-3	8
	3-6						8
	1-4						10
	3-7	0-1	11-13				17
	0-2	0-0	0-0			2	0
24	5-11	5-10	0-0			0	15
17	1-5	0-0	0-0		0		2
16	1-7	0-3	0-0	5	0	1	2
6	0-0	0-0	0-0	0	0	1	0
15	3-8	0-0	1-2	1	0	2	7
				0			
200	21-61	5-14	22-26	45	13	15	69
5 (56)							
min	fg-a	3fq-α	ft-a	reb	αst	pf	tp
38	8-14	0-0	0-4	10	0	2	16
26	0-5	0-2	0-0	6	3	1	0
26	0-1	0-0	1-2		1	4	1
35	5-12	4-9	0-0	3	1	3	14
37	5-11	1-3	1-1	4	6		12
8	1-4	0-1	0-1	0	1	2	2
17	3-8	0-0	0-2	4			6
13	2-2	1-1	0-0	0	3	3	5
				4			
200	24-57	6-16	2-10	34	15	23	56
ıe	33 36	36 20		69 56			
	min 35 24 23 34 6 24 23 34 6 24 17 16 6 15 2000 5 5 38 26 35 37 8 17 13 2000	35 4-11 24 3-6 23 1-4 34 3-7 6 0-2 24 5-11 17 1-5 16 1-7 6 0-0 17 1-5 16 1-7 6 0-0 15 3-8 200 21-61 5 (56) min fg-a 38 8-14 26 0-5 26 0-1 37 5-111 8 1-4 17 3-8 13 2-2 200 24-57 ac 33	$\begin{array}{c ccccccccccccccccccccccccccccccccccc$	$\begin{array}{c ccccccccccccccccccccccccccccccccccc$	min fg-ca 35 3fg-ca 4-11 0-0 0-1 8 24 3-6 0-0 2.2 11 23 1-4 0-0 8-8 10 34 3-7 0-1 11-13 4 6 0-2 0-0 0-1 1 24 5-11 5-10 0-0 3 17 1-5 0-0 0-0 2 16 1-7 0-3 0-0 2 6 0-0 0-0 1 0 200 21-61 5-14 22-26 45 5 6 0-0 0-0 0-0 10 200 21-61 5-14 22-26 45 5 5 0-2 0-0 6 26 0-1 0-0 1-2 3 35 5-12 4-9 0-0 3 37 5-11 1-3 1-1 4 8 1-4	$\begin{array}{c ccccccccccccccccccccccccccccccccccc$	min fg-a 3fg-a ft-a reb ast pf 35 4-11 0-0 0-1 8 5 3 24 3-6 0-0 2-2 11 2 1 23 1-4 0-0 8-8 10 1 3 34 3-7 0-1 11-13 4 4 1 6 0-2 0-0 0-0 1 2 2 5 24 5-11 5-10 0-0 3 1 0 2 24 5-11 5-10 0-0 2 0 1 1 6 0-0 0-0 0-0 1 2 2 1 1 5 6 0-0 0-0 1-2 1 0 2 0 1 1 15 3-8 0-0 1-2 1 0 2 0 1 2 0 1 2

FG Pct: Notre Dame 34.4, St. John's 42.1. **3-PT FG Pct:** Notre Dame 35.7, St. John's 37.5. **FT Pct:** Notre Dame 84.6, St. John's 20.0. **Turnovers:** Notre Dame 16, St. John's 19. **Blocked Shots:** Notre Dame 3 (LaVere 2), St. John's 5 (Clark 3). **Steals:** Notre Dame 10 (Batteast, LaVere 3), St. John's 11 (Clark 3). **Attendance:** 591.



Game 25

Notre Dame 72, Pittsburgh 68 February 21, 2004 Petersen Events Center (Pittsburgh, Pa.)

			 1	- 3
NOTDE	DAME	(70)		

NOTRE DA	AME (72)						
Player Batteast Borton Severe Joyce Duffy Hernandez Gray Flecky Erwin LaVere	min 38 17 23 25 34 9 11 5 20 18	fg-a 7-13 2-3 2-3 5-8 0-6 0-1 1-2 0-0 3-3 6-7	3fg-α 0-1 0-0 5-8 0-3 0-0 0-0 0-0 0-0 0-0 0-0 0-0	ft-α 3-9 0-0 3-5 1-2 3-4 0-0 0-0 1-2 3-4 1-2 3-4 1-2 3-4	reb 8 4 1 3 4 1 2 0 2 2	ast 3 0 6 2 1 2 1 1 1 1 1	pf 2 0 4 0 3 2 0 0 1 3	tp 17 4 7 16 3 0 2 1 9 13
Team Totals	200	26-46	5-12	15-28	3 30	18	15	72
PITTSBUR	RGH (68)						
<u>Player</u>	min							
Kincaid Stufflet Morris Kunich Histed Brown Hughes Moore Taylor Team Totals	34 22 20 27 31 24 12 26 4 200	fg-α 9-17 1-3 1-2 2-9 4-15 5-8 1-2 4-5 0-1 27-62	3fg-α 0-0 0-1 0-0 2-6 3-9 0-0 1-1 0-0 0-0 6-17	ft-a 6-7 0-0 0-0 2-3 0-0 0-0 2-3 0-0 0-0 8-10	reb 6 3 1 1 9 3 2 2 4 32 32	ast 0 2 1 5 0 0 3 4 0 15	pf 5 1 4 3 5 2 2 0 23	tp 24 2 2 6 11 12 3 8 0 68
Kincaid Stufflet Morris Kunich Histed Brown Hughes Moore Taylor Team	34 22 20 27 31 24 12 26 4 200	9-17 1-3 1-2 2-9 4-15 5-8 1-2 4-5 0-1	0-0 0-1 2-6 3-9 0-0 1-1 0-0 0-0	6-7 0-0 0-0 0-0 2-3 0-0 0-0 0-0	6 3 1 1 9 3 2 2 4	0 2 1 5 0 0 3 4 0	5 1 4 3 5 2 2 0	24 2 6 11 12 3 8 0

FG Pct: Notre Dame 56.5, Pittsburgh 43.5. **3-PT FG Pct:** Notre Dame 41.7, Pittsburgh 35.3 **FT Pct:** Notre Dame 33.6, Pittsburgh 80.0. **Turnovers:** Notre Dame 15, Pittsburgh 17. **Blocked Shois:** Notre Dame 7 (Batteast 3), Pittsburgh 11. **Steals:** Notre Dame 9, Pittsburgh 11 (Kincaid, Brown 3). **Attendance:** 7,814.



Crystal Erwin had one of the best game of her rookie season at Pittsburgh, scoring nine points and making all three of her shots in 20 minutes of action.

Notre Dame 93, #21/19 Miami 58 February 25, 2004 Joyce Center (Notre Dame, Ind.) **MIAMI (58)** <u>min</u> 32 <u>fg-α</u> 2-6 1-7 <u>3fg-α</u> 2-4 <u>Player</u> pf <u>ft-a</u> <u>reb</u> <u>ast</u> <u>tp</u> 6 Knight Wilkins 0-0 30 35 0-0 10 22 2 3 1-2 Broussard 5-12 0-1 4-9 6 4 14 4-5 1-2 0-0 James 40 6-13 1-8 3 2 3 17 3 2 0 McCormick 3-5 0-0 3 16 2 39 11 6-11 0 Marincic 1-2 0-0 0-0 Dhahabu 0-0 0-0 0 0 47 0-0 0-0 Wilson 1 1 2 1 Ο 0-0 0-0 0 0 Hayek 2 0-0 0 Teαm 15 Totals 200 21-51 6-18 10-18 34 21 58 **NOTRE DAME (93)** <u>Player</u> <u>min</u> <u>fg-α</u> 7-13 <u>3fg-α</u> <u>ft-α</u> 8-12 <u>reb</u> <u>ast</u> pf tp 23 Batteast 31 9 23 27 23 5 15 10 3 4 0-0 0-0 0 Borton 2-2 1-4 0-0 4-4 5 9 3 Severe 10 10 3 Duffy 3-5 4-7 3-3 0-0 1-2 2-2 5 1 Hernandez 1-2 1-1 0-0 Powers 0-0 1-2 3-3 8 Joyce 3-8 2-7 2-2 2-3 0-0 0-0 Gray 13 11 0 5 7 0 Fleckv 2 Erwin 16 1-3 0-0 0-0 2 2 23 1-2 0-0 LaVere 6-7 0-0 3 2 2 13 Ő Õ 0-0 Weese 4 1-1 1 2 Team Totals 200 33-57 7-13 20-27 30 28 18 93 Miami 29 29 58 Notre Dame 45 48 ... 93

Game 26

FG Pct: Miami 41.2, Notre Dame 57.9. **3-PT FG Pct**: Miami 33.3, Notre Dame 53.8. FT Pct: Miami 55.6, Notre Dame 74.1. Turnovers: Miami 37, Notre Dame 21. Blocked Shots: Miami 3, Notre Dame 6 (LaVere 4). Steals: Miami 10 (McCormick 3), Notre Dame 18 (Batteast 6). **Attendance**: 6,653.

Game	27							
Louis Bro		gers 6 Febru Athleti	ary 2	8, 20	04		/ α γ,	N.J.)
NOTRE DA	AME (55)						
Player Batteast LaVere Severe Duffy Hernandez Joyce Borton Gray Flecky Erwin Team	min 33 23 34 31 16 10 12 16 8 17	fg-α 10-17 2-8 0-3 5-9 1-2 1-5 0-0 0-1 0-0 1-4	3fg-α 1-2 0-0 2-3 1-1 1-5 0-0 0-0 0-0 0-0 0-0 0-0	ft-cr 4-4 2-4 2-2 2-2 0-1 0-0 0-0 0-0 0-0 0-0 0-0 0-0	reb 6 7 2 4 0 1 1 1 0 3 2	ast 2 0 4 4 1 0 0 1 0 0	pf 4 3 2 4 1 1 1 1 3	tp 25 6 2 14 3 0 0 0 2
Totals	200	20-49	5-11	10-13	27	12	20	55
RUTGERS	(69)							
Player Hurns Campbell Pondexter Newton McCullouch Locke Jett Cahoe Richman Team Totals	min 33 34 37 33 6 8 36 4 9 200	<u>fg-a</u> 3-6 6-7 8-14 5-5 1-3 0-4 3-7 1-1 2-3 29-50	3ig-α 0-0 1-1 0-0 0-0 0-0 0-4 1-4 0-0 0-0 0-0 2-9	ft-a 1-2 4-6 3-5 1-3 0-0 0-0 0-0 0-0 0-0 0-0 0-0 0-0 0-0 0-0 0-0 0-0 0-0 0-0 0-0	reb 6 9 3 2 0 0 0 1 2 6 29	ast 4 1 4 4 0 0 4 0 1 1 18	pf 2 3 2 4 1 0 2 0 3 17	tp 7 16 20 11 2 0 7 2 4 69
Notre Dan Rutgers	1e	24 27	31 42		55 69			

FG Pct: Notre Dame 40.8, Rutgers 58.0. **3-PT FG Pct:** Notre Dame 45.5, Rutgers 22.2. **FT Pct:** Notre Dame 76.9, Rutgers 56.3. **Turnovers:** Notre Dame 19, Rutgers 17. **Blocked Shots:** Notre Dame 2, Rutgers 3. **Stedis:** Notre Dame 10 (Severe 4), Rutgers 10 (Newton 4). **Attendance:** 4,389.

N 2003-04

Box Scores



Le'Tania Severe had a successful Senior Night for Notre Dame, scoring 12 points in the regularseason finale against Syracuse.

Game 28

Notre Dame 54, Syracuse 33 March 2, 2004 Joyce Center (Notre Dame, Ind.)

SYRACUS	E (33)							
<u>Player</u>	<u>min</u>	<u>fg-α</u>	<u>3fg-α</u>	<u>ft-a</u>	reb	ast	pf	tp
Wegrzynowi		Ō-7	0-3	0-0	4	0	3	0
Nwagbo	31	2-10	0-0	1-1	6	0	4	5
Kohn	25	1-7	0-3	0-0	2	1	0	2
McBride	40	6-18	0-7	0-1 2-3	8 6	0	42	12 4
Harbut Coleman	35 19	1-7 1-4	0-0 0-1	2-3	ь 1	2	4	4
Norton	23	2-5	1-2	1-2	6	0	2	6
Team	20	2-0	1-2	1-2	4	0	4	0
Totals	200	13-58	1-16	6-9	37	4	19	33
		10.00			•	1		•••
NOTRE DA	IME (54)						
<u>Player</u>	min	fg-α	<u>3fg-a</u>	<u>ft-a</u>	reb	ast	pf	tp
Batteast	33	5-16	0-1	3-6	11	5	0	13
Weese	8	1-4	0-0	0-0	2	0	0	2
Severe	26	2-3	0-0	8-10	3	0	4	12
Joyce	12	0-2	0-2	0-0	1	1	1	0
Hernandez	35	3-5	0-1	0-0	6	4	0	6
Powers	1	0-0	0-0	0-0	0 4	0	0	0
Borton	12 28	1-2 0-1	0-0 0-0	2-2 0-0	47	2	3	4
Duffy Gray	28 22	0-1 4-4	0-0	0-0 3-5	í	0	2	11
Flecky	6	1-2	0-0	0-0	2	0	0	2
Erwin	7	1-2	0-0	0-0	2	0	1	2
LaVere	10	1-6	0-0	0-0	1	1	0	2
Team	10	10	00	00	4	1	0	4
Totals	200	19-48	0-4	16-23		13	12	54
~								
Syracuse Notre Dan		14 26	19 28		33 54			
Noire Dan	le	20	20		54			

FG Pct: Syracuse 22.4, Notre Dame 39.6. **3-PT FG Pct:** Syracuse 6.3, Notre Dame 0.0. **FT Pct:** Syracuse 66.7, Notre Dame 69.6. **Turnovers:** Syracuse 12, Notre Dame 13. **Blocked** Shots: Syracuse 3, Notre Dame 7. **Steels:** Syracuse 8 (McBride 3), Notre Dame 8. **Attendance:** 6,714.

2004-05 WOMEN'S BASKETBALL

2003-04





Notre Dame won its ninth consecutive NCAA first-round game, thanks in part to 16 points from Megan Duffy in an overtime victory over Southwest Missouri State.

Game 29

Rutgers 51, Notre Dame 45 **BIG EAST Championship - Quarterfinal** March 7, 2004 Hartford Civic Center (Hartford, Conn.)

RUTGERS	(51)							
Player	min	fg-a	<u>3fg-α</u>	<u>ft-α</u>	reb	<u>ast</u>	pf	tp
Hurns	38	ī-3	0-0	4-4	4	2	2	6
Campbell	25	2-3	0-0	0-0	3	0	4	4
Jett	25	0-3	0-2	0-0	3	4	1	0
Pondexter	39	6-17	0-4	12-12	7	4	3	24
McCullouch	40	7-15	1-5	0-2	3	0	0	15
Locke	10	1-3	0-2	0-0	1	0	0	2
Cahoe	3	0-0	0-0	0-0	0	0	1	0
Richman	20	0-2	0-0	0-0	6	1	5	0
Team					2			
Totals	200	17-46	1-13	16-18	29	11	16	51
NOTRE DA		45)						
Player	min	fg-α	3fg-α	ft-a	<u>reb</u>	αst		4
Batteast	37	9-23					pf	tp
			1-2	3-4	8	1	1	22
LaVere	25	3-8	0-0	2-4	3	1	2	8
LaVere Severe	25 36	3-8 2-7	0-0 0-0	2-4 1-1	3 2	1 2	2 4	8 5
LaVere Severe Duffy	25 36 35	3-8 2-7 0-4	0-0 0-0 0-2	2-4 1-1 0-0	3 2 1	1 2 0	2 4 0	8 5 0
LaVere Severe Duffy Hernandez	25 36 35 15	3-8 2-7 0-4 0-1	0-0 0-0 0-2 0-0	2-4 1-1 0-0 0-0	3 2 1 4	1 2 0 2	2 4 0 1	8 5 0 0
LaVere Severe Duffy Hernandez Joyce	25 36 35 15 7	3-8 2-7 0-4 0-1 0-1	0-0 0-0 0-2 0-0 0-1	2-4 1-1 0-0 0-0 0-0	3 2 1 4 0	1 2 0 2 0	2 4 0 1 0	8 5 0 0
LaVere Severe Duffy Hernandez Joyce Borton	25 36 35 15	3-8 2-7 0-4 0-1	0-0 0-0 0-2 0-0	2-4 1-1 0-0 0-0	3 2 1 4	1 2 0 2	2 4 0 1	8 5 0 0 2
LaVere Severe Duffy Hernandez Joyce Borton Gray	25 36 35 15 7 14	3-8 2-7 0-4 0-1 0-1 0-0	0-0 0-0 0-2 0-0 0-1 0-0	2-4 1-1 0-0 0-0 0-0 2-2	3 2 1 4 0 2	1 2 0 2 0 0	2 4 0 1 0 2	8 5 0 0
LaVere Severe Duffy Hernandez Joyce Borton	25 36 35 15 7 14 4	3-8 2-7 0-4 0-1 0-1 0-0 0-0	0-0 0-0 0-2 0-0 0-1 0-0 0-0 0-0	2-4 1-1 0-0 0-0 0-0 2-2 0-0	3 2 1 4 0 2 1	1 2 0 2 0 0 0	2 4 0 1 0 2 0	8 5 0 0 2 0
LaVere Severe Duffy Hernandez Joyce Borton Gray Flecky	25 36 35 15 7 14 4 23	3-8 2-7 0-4 0-1 0-1 0-0 0-0 3-6	0-0 0-0 0-2 0-0 0-1 0-0 0-0 0-0 1-1	2-4 1-1 0-0 0-0 0-0 2-2 0-0 1-3	3 2 1 4 0 2 1 7	1 2 0 2 0 0 0 1	2 4 0 1 0 2 0 1	8 5 0 0 2 0 8
LaVere Severe Duffy Hernandez Joyce Borton Gray Flecky Erwin	25 36 35 15 7 14 4 23	3-8 2-7 0-4 0-1 0-1 0-0 0-0 3-6	0-0 0-0 0-2 0-0 0-1 0-0 0-0 0-0 1-1	2-4 1-1 0-0 0-0 0-0 2-2 0-0 1-3	3 2 1 4 0 2 1 7 0	1 2 0 2 0 0 0 1	2 4 0 1 0 2 0 1	8 5 0 0 2 0 8
LaVere Severe Duffy Hernandez Joyce Borton Gray Flecky Erwin Team	25 36 35 15 7 14 4 23 4	3-8 2-7 0-4 0-1 0-1 0-0 0-0 3-6 0-0	0-0 0-0 0-2 0-0 0-1 0-0 0-0 1-1 0-0	2-4 1-1 0-0 0-0 2-2 0-0 1-3 0-0	3 2 1 4 0 2 1 7 0 6	1 2 0 2 0 0 0 1 0	2 4 0 1 0 2 0 1 2	8 5 0 2 0 8 0

FG Pct: Rutgers 37.0, Notre Dame 34.0. 3-PT FG Pct: Rutgers 7.7, Notre Dame 33.3. FT Pct: Rutgers 88.9, Notre Dame 64.3. Turnovers: Rutgers 18, Notre Dame 22. Blocked Shots: Rutgers 2, Notre Dame 2. Steals: Rutgers 6 (Pondexter 3), Notre Dame 8 (Duffy 3). Attendance: 9,722.

Guine ou

Notre Dame 69, Southwest Missouri St. 65 (OT) NCAA East Region - First Round March 21, 2004 Joyce Center (Notre Dame, Ind.)

SOUTHWE	ST M	ISSOU	RI STA	TE (6	5)				
Player Lehmam Tierney Lingor Koch Hohenbergen Cowgill Busbey Martin Klaassen Team	min 13 33 44 42 16 12 6 27	fg-a 1-1 3-7 3-10 5-18 2-6 3-7 5-6 0-2 0-1	3fg-a 1-1 0-0 2-5 3-8 0-1 1-5 0-0 0-1 0-0	ft-α 0-0 0-0 7-8 2-2 4-4 0-0 0-0 1-2 0-0	reb 3 6 5 5 4 1 3 2 5 6	ast 0 1 2 4 4 2 2 0 1	pf 4 1 3 4 1 1 0 1	tp 3 15 15 8 7 10 1 0	
Totals	225	22-58	7-21	14-16	40	16	18	65	
NOTRE DA	ME (69)							
Player Batteast LaVere Severe Duffy Hernandez Joyce Borton Gray Flecky Erwin Team Totals	min 43 28 43 39 27 25 13 1 3 3 225	fg-a 7-19 5-10 2-10 4-12 3-6 2-12 0-1 0-0 0-0 0-0 0-0 23-70	3fg-α 0-2 1-1 0-0 2-8 0-2 1-10 0-0 0-0 0-0 0-0 0-0 0-0 4-23	ft-α 3-5 0-0 7-7 6-7 0-0 1-1 2-2 0-0 0-0 0-0 1-1 2-2 0-0 0-0 0-0 0-0 0-0 0-0 0-0 19-22	reb 11 13 7 2 3 1 4 0 0 0 4 4 6	<u>ast</u> 2 3 5 3 2 0 0 0 0 0 18	pf 3 2 3 2 3 0 0 1 1 2 17	tp 17 11 11 16 6 2 0 0 0 0 0 0 0	
SMS Notre Dam	e	27 33	32 26	6 10	-	65 69			

FG Pct: SMS 37.9, Notre Dame 32.9. 3-PT FG Pct: SMS 33.3, Notre Dame 17.4. FT Pct: SMS 87.5, Notre Dame 86.4. Turnovers: SMS 19, Notre Dame 17. Blocked Shots: SMS 1, Notre Dame 3 (LaVere 3). **Steals:** SMS 7 (Koch 3), Notre Dame 11 (Batteast, Severe 3). **Technical Foul:** SMS bench. Attendance: 6,225.

Game 31

Notre Dame 59, Middle Tennessee 46 **NCAA East Region - Second Round** March 23, 2004 Joyce Center (Notre Dame, Ind.)

MIDDLE TENNESSEE (46)

MIDDLE 1	ENNE	SSEE	(46)						
Player Horton Justice Stovall McClinic Holmes Jakobsen Givens Bailey Team Totals	min 36 29 33 35 39 5 20 3 200	<u>fg-a</u> 7-14 1-5 3-8 1-10 4-15 0-0 2-3 0-0 18-55	3fg-α 0-0 1-4 0-0 0-5 1-8 0-0 0-0 0-0 0-0 0-0 2-17	<u>ft-a</u> 4-7 0-0 0-0 0-0 0-1 0-0 4-4 0-0 8-12	reb 4 2 3 7 6 0 4 0 4 30	ast 0 3 2 2 5 0 1 0	pf 2 4 0 0 4 1 1 13	tp 18 3 6 2 9 0 8 0 46	
Totals	200	10-33	2-17	0-12	30	13	13	40	
NOTRE D	AME (59)							
Player	min	fg-α	<u>3fg-α</u>	ft-a	reb	αst	pf	tp	
Batteast	28	13-17	l-1	0-1	12	1	1	27	
LaVere	25	1-6	0-1	1-2	4	î	3	3	
Severe	26	0-1	0-0	1-2	4	6	ĩ	ĩ	
Duffy	29	2-4	0-2	0-0	Ō	2	ĩ	4	
Hernandez	15	1-2	0-1	0-0	3	4	Ô	2	
Powers	4	0-0	0-0	0-0	Ō	Ō	Ō	Ō	
Joyce	17	3-4	3-4	0-0	ī	Ō	Ō	9	
Borton	12	2-5	0-0	0-0	1	ĩ	2	4	
Gray	6	0-0	0-0	0-0	Ō	Ō	ī	Ō	
Flecky	10	1-2	0-0	0-1	ī	3	4	2	
Erwin	25	3-6	0-0	1-2	5	ĩ	3	7	
Weese	3	0-0	0-0	0-0	1	0	0	0	
Team	-				4	-	-	-	
Totals	200	26-47	4-9	3-8	36	19	16	59	
Middle Te Notre Dar		ee 26 29	20 30		46 59				

FG Pct: MT 32.7, Notre Dame 55.3. 3-PT FG Pct: MT 11.8, Notre Dame 44.4. FT Pct: MT 66.7, Notre Dame 37.5. Turnovers: MT 16, Notre Dame 23. Blocked Shots: MT 1, Notre Dame 6 (LaVere 3). Steals: MT 15 (McClinic 6), Notre Dame 10 (Erwin 4). Technical Fouls: Horton (MT), Erwin (ND). Attendance: 6,440.

Game 32

#5/7 Penn State 55, Notre Dame 49 NCAA East Regional Semifinal March 27, 2004 Hartford Civic Center (Hartford, Conn.)

|--|

NOTRE DA	ME (49)						
<u>Player</u>	min	<u>fg-α</u>	<u>3fg-a</u>	<u>ft-a</u>	<u>reb</u>	<u>ast</u>	pf	tp
Batteast	39	8-22	0-2	6-7	12	2	0	22
LaVere	21	4-14	0-2	0-2	5	0	4	8
Severe	34	3-9	0-0	3-4	5	0	5	9
Duffy	28	0-2	0-1	0-0	3	1	2	0
Hernandez	5	0-1	0-1	0-0	0	0	1	0
Powers	1	0-0	0-0	0-0	0	0	0	0
Joyce	30	1-4	1-3	0-0	2	0	0	3
Borton	19	2-2	0-0	0-2	3	1	0	4
Flecky	10	1-4	1-3	0-0	1	2	1	3
Erwin	13	0-1	0-0	0-0	1	3	1	0
Teαm					4	-	_	
Totals	200	19-59	2-12	9-15	36	9	14	49
PENN STA	TE (5	5)						
<u>Player</u>	min	<u>fg-α</u>	<u>3fg-α</u>	<u>ft-a</u>	<u>reb</u>	<u>ast</u>	pf	tp
Player Brungo	39	<u>fg-α</u> 8-19	1-7	3-3	<u>reb</u> 6	ast 1	2	<u>tp</u> 20
	39 33						2	20 0
Brungo	39	8-19 0-2 6-16	1-7 0-0 3-8	3-3	6	1 0 0	2 2 2	20
Brungo Russell Mazzante Strom	39 33 39 40	8-19 0-2 6-16 2-6	1-7 0-0 3-8 2-6	3-3 0-1 2-4 4-4	6 10 8 1	1 0 0 6	2 2 2 2	20 0 17 10
Brungo Russell Mazzante Strom Wright	39 33 39 40 31	8-19 0-2 6-16 2-6 2-4	1-7 0-0 3-8 2-6 0-0	3-3 0-1 2-4 4-4 2-2	6 10 8 1 6	1 0 6 4	2 2 2 2 3	20 0 17 10 6
Brungo Russell Mazzante Strom Wright Brendan	39 33 39 40 31 1	8-19 0-2 6-16 2-6 2-4 0-0	1-7 0-0 3-8 2-6 0-0 0-0	3-3 0-1 2-4 4-4 2-2 0-0	6 10 8 1 6 1	1 0 6 4 0	2 2 2 3 0	20 0 17 10 6 0
Brungo Russell Mazzante Strom Wright	39 33 39 40 31 1 1	8-19 0-2 6-16 2-6 2-4 0-0 0-0	1-7 0-0 3-8 2-6 0-0 0-0 0-0	3-3 0-1 2-4 4-4 2-2 0-0 0-0	6 10 8 1 6 1 0	1 0 6 4 0 0	2 2 2 3 0 0	20 0 17 10 6 0 0
Brungo Russell Mazzante Strom Wright Brendan Croser Brown	39 33 39 40 31 1 1 13	8-19 0-2 6-16 2-6 2-4 0-0 0-0 0-1	1-7 0-0 3-8 2-6 0-0 0-0 0-0 0-0 0-0	3-3 0-1 2-4 4-4 2-2 0-0 0-0 2-2	6 10 8 1 6 1 0 3	1 0 6 4 0 0 0	2 2 2 3 0 0 1	20 0 17 10 6 0 2
Brungo Russell Mazzante Strom Wright Brendan Croser Brown Schwab	39 33 39 40 31 1 1 13 2	8-19 0-2 6-16 2-6 2-4 0-0 0-0 0-0 0-1 0-0	1-7 0-0 3-8 2-6 0-0 0-0 0-0 0-0 0-0 0-0	3-3 0-1 2-4 4-4 2-2 0-0 0-0 2-2 0-0	6 10 8 1 6 1 0 3 0	1 0 6 4 0 0 0 0	2 2 2 3 0 1 1	20 0 17 10 6 0 2 0
Brungo Russell Mazzante Strom Wright Brendan Croser Brown Schwab Harris	39 33 39 40 31 1 1 13	8-19 0-2 6-16 2-6 2-4 0-0 0-0 0-1	1-7 0-0 3-8 2-6 0-0 0-0 0-0 0-0 0-0	3-3 0-1 2-4 4-4 2-2 0-0 0-0 2-2	6 10 8 1 6 1 0 3 0 0	1 0 6 4 0 0 0	2 2 2 3 0 0 1	20 0 17 10 6 0 2
Brungo Russell Mazzante Strom Wright Brendan Croser Brown Schwab Harris Team	39 33 39 40 31 1 13 2 1	8-19 0-2 6-16 2-6 2-4 0-0 0-0 0-1 0-0 0-0 0-0	1-7 0-0 3-8 2-6 0-0 0-0 0-0 0-0 0-0 0-0 0-0	3-3 0-1 2-4 4-4 2-2 0-0 0-0 2-2 0-0 0-0 0-0	6 10 8 1 6 1 0 3 0 0 3	1 0 6 4 0 0 0 0	2 2 2 3 0 1 1 0	20 0 17 10 6 0 2 0 0
Brungo Russell Mazzante Strom Wright Brendan Croser Brown Schwab Harris	39 33 39 40 31 1 1 13 2	8-19 0-2 6-16 2-6 2-4 0-0 0-0 0-0 0-1 0-0	1-7 0-0 3-8 2-6 0-0 0-0 0-0 0-0 0-0 0-0	3-3 0-1 2-4 4-4 2-2 0-0 0-0 2-2 0-0	6 10 8 1 6 1 0 3 0 0 3	1 0 6 4 0 0 0 0	2 2 2 3 0 1 1	20 0 17 10 6 0 2 0
Brungo Russell Mazzante Strom Wright Brendan Croser Brown Schwab Harris Team	39 33 39 40 31 1 13 2 1 200	8-19 0-2 6-16 2-6 2-4 0-0 0-0 0-1 0-0 0-0 0-0	1-7 0-0 3-8 2-6 0-0 0-0 0-0 0-0 0-0 0-0 0-0	3-3 0-1 2-4 4-4 2-2 0-0 0-0 2-2 0-0 0-0 0-0	6 10 8 1 6 1 0 3 0 0 3	1 0 6 4 0 0 0 0	2 2 2 3 0 1 1 0	20 0 17 10 6 0 2 0 0

FG Pct: Notre Dame 32.2, Penn State 37.5. 3-PT FG Pct: Notre Dame 16.7, Penn State 28.6. **FT Pct:** Notre Dame 60.0, Penn State 81.3. **Turnovers:** Notre Dame 10, Penn State 14. **Blocked** Shots: Notre Dame 2, Penn State 4. Steals: Notre Dame 10 (Severe 6), Penn State 5 (Mazzante 3). Attendance: 14,253.



Jacqueline Batteast was nearly unstoppable in the NCAA Tournament, averaging 22.0 points and 11.7 rebounds per game with three double-doubles to earn a spot on the East Regional All-Tournament Team.

1