# **IN** Season

TREDAME

OTRE D

VOTRE DANE

Notre Dame defeated four top-10 teams in 2004-05, including two in a span of four days to win the Preseason WNIT championship.

# Season

5

# Irish Enjoy One Of Their Finest Seasons Ever Notre Dame goes 27-6, wins Preseason WNIT and earns 10th straight NCAA berth

What a difference α decade makes. When Notre Dame announced it was joining the BIG EAST Conference in 1995, the Irish knew they would be in for some changes. Up to that point, Notre Dame had appeared in two NCAA Tournaments in its

18-year history and had yet to make it out of the first round. Furthermore, the Irish had never logged more than 23 wins in a season and had been ranked nationally in just one season (1990-91, when they peaked at No. 19 in the Associated Press poll and No. 18 in the coaches' poll).

Fast forward to 2005, when Notre Dame celebrated its 10-year anniversary as a BIG EAST member. It was a decade of excellence for the Irish, who averaged better than 25 wins per season during that time, placing among the top three teams in the powerful BIG EAST on nine occasions. What's more, Notre Dame advanced to the NCAA Tournament every season, moving on to the Sweet Sixteen (regional semifinals) six times, with two trips to the Final Four and the program's first national championship in 2001. The Irish also have been a regular fixture in the national polls, appearing in the Top 25 in nine of the past 10 seasons, including 72 weeks spent ranked among the nation's top 10 teams.

Obviously, the standards of the Notre Dame women's basketball program have risen dramatically since the Irish played their first BIG EAST Conference game against Rutgers on Nov. 28, 1995 (a 66-54 victory at the Joyce Center).

. . .

The 2004-05 Irish had a singular purpose in mind —get to the Final Four, which was scheduled for the RCA Dome in Indianapolis, virtually in Notre Dame's own backyard. The Irish had every reason to expect that goal was attainable, especially with four starters and seven monogram winners returning from a club that had made a second consecutive Sweet Sixteen appearance in 2003-04 and defeated seven ranked opponents along the way.

With the intention of building some valuable postseason capital, not to mention gaining experience against top-notch competition, Notre Dame took part in the Preseason Women's National Invitation Tournament (WNIT) for the second time in the program's history. Eight seasons earlier, a promising Irish squad placed third in the Preseason WNIT and parlayed that finish into a Final Four berth. This year's edition hoped for similar karma.

Following early-round victories over Illinois State and Nebraska, Notre Dame welcomed sixthranked Duke to the Joyce Center for a Preseason WNIT semifinal game that took on the look and feel of an NCAA Tournament affair. The teams battled through a tense first half before it finally appeared the Blue Devils had taken control, opening up an eight-point lead late in the second half. That's when Notre Dame showed heart and determination worthy of a national champion, reeling off 10 unanswered points and going on to defeat Duke, 76-65.

Three nights later in the Preseason WNIT cham-



Sparked by their run to the Preseason WNIT title, the Irish opened the 2004-05 season with a 7-0 record and rose to No. 3 in the national polls.

pionship game against No. 10/9 Ohio State, the Irish once again found themselves having to come from behind, as the Buckeyes took an eight-point lead with five minutes to play. However, just as it had done against Duke in the semifinals, Notre Dame found the strength and resolve to pull out a victory, scoring the game's final 12 points and holding off a last-second three-point attempt by OSU to win the Preseason WNIT, 66-62.

. . .

The euphoria from that early-season tournament title carried through the end of November, as the Irish took victories over Colorado State, USC and Valparaiso. At 7-0, Notre Dame had risen to third in both national polls heading into its Dec. 2 matchup with No. 15 Michigan State (the eventual national runner-up). The Irish were hungry for redemption against the Spartans, who had dealt Notre Dame a 29-point loss the year before. For a time, it appeared that storyline would repeat itself, as MSU opened up a 13-point lead in the second half. Yet, the Irish clawed all the way back and were poised to oust the Spartans, holding a sixpoint lead with 30 seconds left. That's when the first chink in Notre Dame's armor appeared, as some uncharacteristic miscues down the stretch allowed Michigan State to force the game into overtime, where the Spartans prevailed, 82-73.

Undaunted, the Irish bounced back from their first loss with six consecutive wins, jumping back up to fourth in the AP poll and third in the coaches' rankings, heading into an early January game at Villanova. The Wildcats had been a thorn in Notre Dame's side of late and this season was no exception, as Villanova's motion offense caused just enough trouble for the Irish and led to a 59-54 Wildcat upset win. The effects of that loss carried over into Notre Dame's next game, which just happened to be against three-time defending national champion Connecticut. The Huskies were in no mood to help heal the Irish wounds, pulling away in the second half to hand Notre Dame its second consecutive loss.

At 13-3, the Irish found themselves reaching a crossroads in their season, as traditional rival Purdue came to town. Returning to the scrappy, courageous form that had been its trademark earlier in the year, Notre Dame rolled past the Boilermakers, 86-69, igniting a season-long 10game winning streak. In that time, the Irish toppled five ranked opponents, including No. 6/7 Rutgers (scoring 23 of the game's final 25 points to stun the Scarlet Knights) and No. 9/10 Connecticut (winning in Storrs for the first time ever and ending the Huskies' 112-game BIG EAST regular-season home winning streak that lasted 12 years).

For all intents and purposes, when Notre Dame and Rutgers met for their rematch on Feb. 19 in Piscataway, N.J., the conference regular-season title was at stake, with the victor having the inside track to the crown with less than two weeks left to play. The Irish came out of the gate slowly and the speedy Scarlet Knights took full advantage, opening up a 12-point halftime lead and forcing Notre Dame into a season-high 23 turnovers en route to a 59-48 victory.

Wins over West Virginia and Seton Hall allowed the Irish to clinch a tie with Connecticut for second place in the BIG EAST standings. Notre Dame then advanced to the semifinals of the conference tournament for the first time since 2001 with another victory over WVU. The reward was a third contest against UConn, this one at the Hartford Civic

78

Center. In front of a partisan Husky crowd, the Irish came up short, dropping a 67-54 decision.

For the 10th consecutive season, Notre Dame earned an NCAA Tournament berth, as the Irish were tapped as the No. 4 seed in the Tempe Region, sending them to Fresno, Calif., for a first-round contest against perennial Big West Conference champion UC Santa Barbara. Following a nip-and-tuck first half, Notre Dame jumped out to a 12-point lead midway through the second period. The Gauchos came back and got as close as four points with three minutes to go, but the Irish ended the game on an 11-5 run, hitting seven of eight free throws in crunch time to seal a 61-51 victory.

That set up a second-round contest with Arizona State, which had added incentive as a Sun Devil win would send ASU back home to Tempe for the Sweet Sixteen. But, the early returns seemed to be squarely in Notre Dame's favor, as the Irish stormed out to a 13-point lead with less than four minutes remaining in the first half. That margin didn't last long, however, as Arizona State outscored Notre Dame, 9-1 to end the period and close within five at halftime.

The ASU momentum carried over into the second half, with the Sun Devils going on an 18-4 run to open the frame. Now trailing by nine, the Irish tried to battle back, getting as close as four points with 2:34 to play. In the end, it wouldn't be enough, as Notre Dame's season came to a close by a 70-61 score.

During the course of a magnificent 27-6 season, several Irish players achieved high-profile awards. Senior forward Jacqueline Batteast was almost universally lauded as one of the nation's top players, earning Kodak/WBCA All-America and Associated Press Third-Team All-America honors, as well as being named the BIG EAST Player of the Year. A four-time all-BIG EAST pick (the first Irish player ever to be so honored), Batteast averaged a career-high 16.9 points per game during her final season, along with 6.6 rebounds per game and six double-doubles. She ended her stellar collegiate career ranked among the top five on 16 of Notre Dame's career statistical lists, including points (fourth - 1,874), rebounds (fourth - 965), blocked shots (third - 167) and double-doubles (second - 38). Batteast went on to be selected in the second round (17th overall pick) of the 2005 WNBA Draft by the Minnesota Lynx.

Junior guard **Megan Duffy** also was an impact player for the Irish in '04-05. Stamping herself as a legitimate contender for next season's Frances Pomeroy Naismith Award (given to the nation's top senior player standing 5-foot-8 and under), Duffy earned honorable mention All-America laurels from Kodak/WBCA and the Associated Press after averaging career bests of 12.3 points and 5.4 assists per game. She led the BIG EAST in steals (2.73 spg.) and free throw percentage (schoolrecord .895), ranking fourth nationally in the latter category. In addition, she proved to be a gritty, tough leader on and off the floor for Notre Dame, carding a school-record 37.0 minutes per night and




Jacqueline Batteast was named the 2004-05 BIG EAST Player of the Year and earned Kodak/WBCA and Associated Press All-America honors.

almost single-handedly battling the Irish back into contention in their two postseason losses (Connecticut and Arizona State). In fact, she averaged 19.5 ppg. with a .579 field goal percentage (.611 three-point ratio) in the postseason, including a season-high 24 points in the ASU game.

Senior center Teresa Borton closed out her Notre Dame career by earning her first BIG EAST Player of the Week award on the final week of the 2004-05 regular season. Borton did not miss any of the 127 games in her four-year tenure, averaging career bests of 8.2 points and 5.8 rebounds per game this season. Meanwhile, freshman guard Charel Allen gave Notre Dame fans a glimpse of things to come by earning BIG EAST All-Freshman Team honors and a BIG EAST Freshman of the Week citation after coming off the bench to average 7.7 points and 4.2 rebounds per game. She also stepped up in some of the year's biggest games, scoring 16 points against Duke and adding 11 points in the historic win at Connecticut before her season was abruptly ended when she suffered a knee injury in the second half of the Arizona State game.

• • •

Perspective is sometimes an underappreciated quality and it says a lot about the progress made by the Notre Dame women's basketball program when a 27-6 record and a trip to the second round of the NCAA Tournament leave everyone hungry for more. Still, the 2004-05 season was one of the greatest in the program's history and will leave a lasting imprint on the Irish record books for years to come.

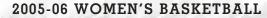


Þ

Review

# Noting the 2004-05 Season

- Notre Dame's 27 wins were the most for the Irish since they went 34-2 in 2000-01 en route to the program's first NCAA title. It also marked the 12th consecutive season that Notre Dame won 20-or-more games, a streak only five other schools in the country can match.
- The Irish qualified for their 10th consecutive NCAA Tournament in 2004-05, advancing to the second round before being upset by Arizona State. In the past decade, not only has Notre Dame reached the NCAA Tournament every season, but it has won at least one game in the event each time, including six trips to the Sweet 16, two Final Four berths and the 2001 national championship.
- Notre Dame was a fixture in the top 10 of the Associated Press poll throughout the 2004-05 season, spending 16 of a possible 19 weeks in the AP Top 10 before winding up 11th in the season-ending poll. That tied for the second-longest singleseason top-10 run in school history, topped only by an 18-week stretch in 2000-01. All told, Notre Dame now has spent 72 weeks in the AP Top 10 in the program's 28-year history.
- The Irish defeated seven ranked teams, including four top-10 opponents, during the 2004-05 season. In the past seven seasons, Notre Dame has 37 wins over ranked foes, including 14 in the past two years alone. The seven ranked wins in '04-05 also tied the school record set the previous year.
- Notre Dame ranked among the top 25 teams in the nation in terms of field goal percentage defense (14th, .355) and blocked shots (21st, 5.1 bpg.). Individually, junior guard Megan Duffy ranked fourth in the nation in free throw percentage (school-record .895) and ranked 28th in the NCAA in assists (5.4 apg.).
- For the fifth consecutive year, Notre Dame ranked among the top 20 in the nation in attendance, finishing 16th with an average of 5,830 fans per game.



# Graduated N

# Seniors

**CAREER CAPSULE:** Regarded by most as one of the top five women's basketball players ever to wear a Notre Dame jersey ... versatile wing whose overall athleticism was unmatched in the program's history ... could step outside and knock down shots from the perimeter or slash to the basket ... also possessed a wide variety of moves on

the blocks ... an excellent leaper and defender who ranked among the top 10 in the BIG EAST in scoring, rebouding, blocked shots and doubledoubles during all four of her collegiate seasons

... left her imprint all over the Notre Dame record books ... ranks in top five on 16 of Notre Dame's career statistical lists: scoring (fourth), scoring average (fourth), double-figure scoring games (tie-third), 20-point games (fourth), field goals made (fourth), field goal attempts (second), free throws made (fourth), free throw attempts (fourth), rebounds (fourth), rebounding average (tie-third), blocked shots (third), blocks average (third), double-doubles (second), total minutes (fourth), minutes average (tie-second) and games started (third) ... set new school record by starting 97 consecutive games to end her career (broke old record of 95 in a row by Katryna Gaither from 1994-97) ... played in 123 of a possible 127 games during her career, missing only four contests as a freshman due to a knee injury: she came off the bench in the Notre Dame's three postseason games that season, three of the four times she played, but did not start for the Irish ... was drafted in the second round of the 2005 WNBA Draft with the 17th overall selection by the Minnesota Lynx — the fifth Notre Dame player to be drafted in the past five seasons ... during WNBA off-season, she is playing in Greece's Division Al League for Esperides Kallitheas.

AS A SENIOR: Team tri-captain with Teresa Borton and Megan Duffy ... earned spot on prestigious Kodak/WBCA All-America Team, joining Ruth Riley as two Irish players to earn that honor ... also tapped as third-team All-American by Associated Press ... finalist for Honda Sports Award given to top women's college basketball player in country ... also finalist for Bayer Advantage Senior CLASS Award, presented to top senior women's college basketball player for athletic, academic and community excellence ... named BIG EAST Player of the Year, also joining Riley as two Notre Dame players to be so honored ... unanimously chosen as first-team all-conference selection, becoming first Irish player ever to be all-BIG EAST in each of her four seasons ... four-time BIG EAST Player

**Miscellaneous Career Stats** 

| Double-Doubles                     | 8 |
|------------------------------------|---|
| Double-Figure Scoring Games 10     | 1 |
| Double-Figure Rebounding Games 4   | 2 |
| Games led Notre Dame in scoring 6  | 4 |
| Games led Notre Dame in rebounding | 4 |
| Games with 20+ points              | 2 |
| Games with 5+ assists 1            | 4 |



#21 Jacqueline Batteast

Class of 2005

Forward • 6-2

South Bend, Ind. Washington H.S.

of the Week choice, once during each month of the regular season (Nov. 22, Dec. 20, Jan. 24, Feb. 14) ... started all 33 games for Notre Dame, posting a career-high 16.9 points per game with six doubledoubles ... also had 29 double-figure scoring games and 11 20-point outings ... ranked among BIG EAST leaders in scoring (second), rebounding (10th, 6.6 rpg.), free throw percentage (fourth, .784), blocks (seventh, 1.3 bpg.), 20-point games (second) and double-doubles (tie-eighth) ... marked fourth consecutive year to be ranked among top 10 in the BIG EAST in scoring, rebounding, blocked shots and double-doubles ... carved a spot in top 10 on Notre Dame single-season lists for points (eighth - 559), field goal attempts (third - 505), free throws made (sixth - 127), free throw attempts (seventh - 162), games started (tie-ninth - 33), total minutes (sixth - 1,109) and minutes average (fifth - 33.6) ... had strong game vs. Nebraska in second round of Preseason WNIT, tallying 24 points, six rebounds and a career-high tying seven assists ... scored game-high 17 points against No. 6 Duke, including 10 in a row during a game-changing 12-2 run in the second half: also tied career high with seven assists for second consecutive game ...

named Sportsview.tv Preseason WNIT Most Valuable Player and BIG EAST Player of the Week after pouring in career-best 32 points in WNIT title game vs. No. 10/9 Ohio State; had seven points in game-ending 12-0 run (including the go-ahead basket with 2:45 left) and blocked game-tying three-point attempt by Ohio State's Caity Matter, racing from midcourt to deep corner with two ticks left ... registered game highs of 25 points and 10 rebounds at Valparaiso for first double-double of the season ... picked up second double-double of season with 17 points and game-high 10 rebounds vs. Washington ... logged second consecutive double-double (third of year) with game highs of 27 points and 10 rebounds at Marquette; also buried game-winning three-pointer as time expired - the first buzzer-beating shot of her career ... named BIG EAST Player of the Week



for second time after her heroics at Marquette ... scored game-high 21 points (8-12 FG) in victory at Northern Illinois ... piled up fourth doubledouble of season with game highs of 21 points and 11 rebounds vs. No. 20 Purdue ... tallied 18 of game-high 27 points in second half vs. No. 6/7 Rutgers, outscoring Scarlet Knights by herself in final period (18-16) ... had team's first 12 points of second half to key rally from 11-point halftime deficit ... named BIG EAST Player of the Week for third time for effort vs. Rutgers ... earned fifth double-double of season with 10 points and 10 rebounds against St. John's ... collected sixth double-double of year at Providence with 23 points and 10 rebounds; also became fourth player in school history with 900 career rebounds ... had 20 points, eight rebounds and five assists vs. Georgetown ... named BIG EAST Player of the Week for fourth time after



80

#### **Batteast's Career Highs**

Points

32 vs. Ohio State, 11/20/04

Rebounds

18 at Connecticut, 2/23/03 Assists

7, four times (MR: vs. Colorado State, 11/22/04)

**Field Goals Made** 13 vs. Middle Tennessee, 3/23/04

**Field Goal Attempts** 25 vs. Michigan State, 12/2/04

**Three-Point Field Goals Made** 3 vs. Michigan, 12/2/01

**Three-Point Field Goal Attempts** 8 vs. Michigan, 12/2/01

**Free Throws Made** 11 vs. Providence, 1/5/02

**Free Throw Attempts** 13 at Providence, 2/9/05

Steals 6 vs. Miami (Fla.) 2/25/04

**Blocked Shots** 5 at Virginia Tech, 2/9/03

**Minutes Played** 

44 vs. Michigan State, 12/2/04

Providence and Georgetown games ... scored 15 points on Senior Day vs. West Virginia; also topped the 1,800-point mark for her career ... registered team-high 16 points in BIG EAST quarterfinal victory over West Virginia ... closed out career with 20 points and eight rebounds in NCAA second-round loss to No. 24 Arizona State.

**AS A JUNIOR:** Basketball Times Fifth-Team All-America ... Associated Press honorable mention All-America ... Naismith Award finalist ... Kodak/WBCA All-America Team finalist ... first-team all-BIG EAST ... NCAA East Regional All-Tournament Team WBCA Classic All-Tournament Team ... BIG EAST Player of the Week (Dec. 29) ... Notre Dame National Monogram Club MVP for third consecutive year ... started all 32 games for the Irish, averaging 32.9 minutes per game ... led team and ranked among the Top 10 in the BIG EAST in scoring (7th - 16.0 ppg.), rebounding (2nd - 8.6 rpg.), blocks (7th - 1.19 bpg.) and field goal percentage (8th -.452); set new career standards in all listed categories except blocks ... had career-best 13 double-doubles, which was second in the BIG EAST ... also scored in double figures in 26 games, including 10 20-point games ... had 15 doublefigure rebounding games ... scored career-high 27 points (12-20 FG) in season-opening win over Auburn ... chalked up first double-double of the season with 13 points and game-high 10 rebounds at Colorado ... posted second straight double-double with game highs of 15 points and 10 rebounds vs. Valparaiso ... led Irish with 16 points at Tennessee ... logged team-high 19 points and added five assists and season-high four blocks at Washington ... notched gamehigh 13 points (6-11 FG) and season-best six assists in only 22 minutes vs. Dayton ... had 20 points and a season-best 13 rebounds vs. USC ... notched 13 points and team-high nine rebounds vs. Purdue ... came up with 18 points (7-13 FG) and eight rebounds at Georgetown ... registered fourth double-double of the season vs. Virginia

Tech, finishing with game highs of 14 points and 11 rebounds; also became 20th player in school history with 1,000 career points and fourthfastest to reach that milestone ... was driving force in upset win over fourth-ranked Connecticut, posting her fifth double-double of the year with game highs of 23 points (10-13 FG) and 11 rebounds ... picked up double-double at West Virginia with game bests of 22 points (10-14 FG) and 10 rebounds ... made it four double-doubles in a row with 12 points and game-high 10 rebounds at Syracuse ... tallied game-high 14 points, including two game-winning free throws with 17.5 seconds left vs. Villanova — also had nine rebounds and went 10-for-10 at foul line, the second-best free throw performance in Joyce Center history and third-best outing in school history ... scored game-high 20 points (8-15 FG) and grabbed nine rebounds in rematch vs. Georgetown ... tallied double-double with 14 points and game-high 10 rebounds against Providence ... logged team highs of 17 points and eight rebounds and hit go-ahead free throw with 41.3 seconds left at Pittsburgh ... collected double-double with 23 points and 10 rebounds, as well as career-high six steals in rematch with Miami ... poured in 25 points (10-17 FG) and grabbed six rebounds at Rutgers ... tallied 10th double-double with game highs of 13 points, 11 rebounds and five assists in regular-season finale vs. Syracuse ... paced Irish with 22 points and eight rebounds in BIG EAST quarterfinal vs. Rutgers ... reversed previous fortunes in NCAA tournament play (6.6 pts., 6.6 reb.) by averaging 22.0 points and 11.7 rebounds on .483 shooting in three-game set ... had 17 points and 11 rebounds vs. Southwest Missouri State in first round ... posted career-high 27 points (13 of 17 FG) to go with 12 rebounds in second round vs. Middle Tennessee ... 13 field goals was a career high and matched most-ever for an Irish player in the NCAAs ... logged third consecutive double-double in '04 NCAA Tournament with game highs of 22 points and 12 rebounds in regional semifinal vs. Penn State ... in 11 games vs. Top 25 teams, averaged 16.3 ppg. and 9.0 rpg. with five doubledoubles and three near double-doubles.

AS A SOPHOMORE: Second-team all-BIG EAST selection for second consecutive year ... Notre Dame National Monogram Club MVP ... started all 32 games for the Irish, averaging 31.9 minutes per game ... led team in scoring (13.9 ppg.), rebounding (8.3 rpg.) and blocked shots (1.56 bpg.) ... ranked in top 15 in BIG EAST in scoring, rebounding, blocked shots, steals (1.97 spg.) and double-doubles (8) ... scored in double figures in 26 games with five 20-point games ... earned game-high rebounding honors 14 times ... nearly posted Notre Dame's first triple-double in 12 years vs. Cleveland State in season opener, finishing with 19 points, a game-high eight rebounds and a career-best seven assists (with no turnovers) ... notched her first double-double of the season at USC, tallying 14 points and  $\boldsymbol{\alpha}$ game-high 11 rebounds ... dodged foul trouble to post 13 points at Valparaiso ... piled up season-high 24 points (10-15 FG) and eight rebounds at Arizona State ... tallied 17 points and gamehigh nine rebounds at DePaul ... collected 14 points and tied career high with five steals vs. Temple ... posted 16 points (7-10 FG), six rebounds and four assists vs. IPFW ... chalked up second double-double of season with 18 points and game-high 10 rebounds vs. Colorado

# N Graduated

State ... collected third double-double with game-high 23 points (on career-high 11-17 FG) and 11 rebounds at Marquette ... contributed 14 points (5-8 FG) vs. Purdue ... had 12 points and nine rebounds at West Virginia ... tallied fourth double-double with 12 points and game-high 11



rebounds (also six assists, four blocks and four steals) vs. Miami ... carded second consecutive double-double at St. John's, tying season high with 24 points and 11 rebounds - also added career-high five steals ... chipped in team-high 16 points vs. Connecticut ... contributed 12 points, nine rebounds and three blocks at Villanova ... piled up sixth double-double with 17 points and 13 rebounds at Boston College ... carded game-high 21 points, six rebounds, team-high five assists, four steals and four blocks in rematch vs. West Virginia ... picked up 20 points and nine rebounds vs. Georgetown ... scored team-high 13 points and picked up career-best five blocks and four steals at Virginia Tech ... connected on 7-9 FG, scored 16 points and grabbed game-high seven rebounds vs. St. John's ... added 15 points and six rebounds at Providence ... snatched career-high 18 rebounds at Connecticut (most by ND player since Ruth Rilev vs. Duke in '98) ... booked 11 points and nine rebounds in season-high 38 minutes vs. Seton Hall ... chalked up seventh double-double at Syracuse, finishing with 15 points and game-high 12 rebounds ... added eighth double-double with 15 points and 10 rebounds in BIG EAST tourney opener vs. Pittsburgh ... tacked on 15 points and nine rebounds vs. Villanova in BIG EAST quarterfinal ... struggled from the field in NCAA Tournament, going 6-43 (.140) in three games ... contributed in other ways, averaging 8.7 rebounds and 2.7 blocks per game as Irish reached Sweet Sixteen ... snared nine rebounds in NCAA second-round win at Kansas State ... scored 800th career point in East Regional semifinal vs. Purdue, becoming fifth player in school history to score 800 points in first two seasons at ND ... averaged 10.2 rebounds per game in her last nine outings of the season.

AS A FRESHMAN: United States Basketball Writers' Association (USBWA) National Freshman of the Year Kodak/WBCA All-America Team finalist ... unanimous choice as BIG EAST Conference Rookie of the Year ... second-team all-BIG EAST pick ... unanimous BIG EAST All-Rookie Team selection ... six-time BIG EAST Rookie of the Week (Dec. 3, 10 & 17; Jan. 7 & 28; Feb. 11) ... Notre Dame National Monogram Club Co-MVP ... started 22 games, averaging 27.6 minutes per game ... led team in rebounding (7.8 rpg.) and ranked second on team in scoring (13.8 ppg.) and blocked shots (1.38 bpg.) ... ranked in top 15 in BIG EAST in scoring, rebounding, blocked shots and double-doubles (11) ... scored in double figures in 20 games and charted six 20-point outings ... earned game-



# Graduated in

# Seniors

high rebounding honors 11 times and game-high scoring honors 10 times ... paired with Teresa Borton as the first rookie tandem to start a season opener in 20 years ... picked up her first career double-double with 13 points and 11 rebounds at Colorado State .. notched double-double with 18 points and 12 rebounds are represented and 12

rebounds against Army .. carded double-double with 20 points and 10 rebounds against Western Michigan ... logged fourth double-double of year with 11 points and 12 rebounds against Marquette ... registered fifth

double-double with 23 points (10-16 FG) and 10 rebounds at Rice ... recorded sixth double-double with 25 points and 14 rebounds vs. DePaul ... compiled seventh double-double with 12 points and 13 rebounds in BIG EAST opener at Miami ... scored career-high 26 points and bagged nine rebounds vs. Providence ... notched 14 points and three blocks at both Villanova and Providence ... equalled career best with 26 points vs. Virginia Tech ... collected eighth doubledouble with 10 points and career-high 15 rebounds, along with career-best six assists against Syracuse ... chalked up ninth double-dip after coming off the bench to notch game highs of 21 points and 12 rebounds at Seton Hall ... earned 10th double-double with 16 points and game-best 12 boards while tying career high with 39 minutes played at Pittsburgh ... compiled her 11th doubledouble (fourth in as many games) with game highs of 18 points and 10 rebounds in victory over Boston College ... missed last four games of regular season with partially torn posterior cruciate ligament (PCL) in right knee suffered vs. St. John's ... returned to action in BIG EAST quarterfinal vs. Syracuse, coming off the bench to play 13 minutes ... made solid NCAA tournament debut as reserve, collecting 13 points (6-12 FG) in first-round win over New Mexico.

HIGH SCHOOL: Heralded prep standout remains one of the top players ever to come out of the South Bend area ... enjoyed outstanding high school career in which she scored 1,635 points and grabbed 1,086 rebounds ... also finished her career with 264 assists, 259 blocked shots and 198 steals ... earned first-team Parade All-America honors ... also was named to the Naismith, Nike and Street & Smith's All-America teams and was an honorable mention AllAmerica selection by the WBCA ... finalist for Naismith and Indiana Miss Basketball awards ... a three-time first-team all-state selection ... averaged double-doubles in each of her final three seasons and was South Bend Tribune Metro Player of the Year in each of her final three seasons as well as the Northern Indiana Conference MVP ... averaged career bests of 26.0 points and 16.0 rebounds as a senior at Washington in addition to 4.4 blocks, 3.2 assists and 2.6 steals ... netted 21.3 points and 14.0 rebounds as a junior and averaged 16.9 points and 11.8 rebounds in her sophomore season ... ranks as Washington High's career leader in scoring, rebounding, blocked shots, assists and steals ... rated one of the top 25 players in the nation by USA Today ... played in three different



All-Star events — Indiana-Kentucky, Indiana North-South and South Bend Tribune all-star contests ... helped her AAU "The Family" team capture national title in summer of 1999 and finish as the national runnerup the following season ... an honor roll student, she compiled a 3.9 grade-point average in high school and ranked seventh in graduating class.

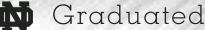
**PERSONAL DATA:** Born March 26, 1983 in South Bend, Ind. ... oldest of three children for parents Wayne and Janice ... sister, Margaret is a junior basketball player at Northern Illinois, where she is coached by former Irish assistant Carol Owens ... father, Wayne played basketball at the University of Montana ... graduated in May 2005 with bachelor's degree in film, television & theater from the College of Arts and

Letters ... named to BIG EAST Academic All-Star Team in 2004 and 2005... earned a certificate of merit after participating in the 2004 Notre Dame Student-Athlete Leadership Institute ... some other former Notre Dame players who wore No. 21 include current Irish associate head coach Coquese Washington, and Notre Dame's career scoring leader and twotime All-American Beth Morgan.

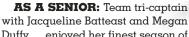
CAREER HONORS: 2005: WNBA Draft pick (second round, 17th overall by the Minnesota Lynx) ... Kodak/WBCA All-America Team ... Associated Press Third-Team All-America ... Honda Sports Award finalist ... Bayer Advantage Senior CLASS Award finalist ... BIG EAST Player of the Year ... first-team all-BIG EAST (unanimous) ... Sportsview.tv Preseason WNIT Most Valuable Player ... four-time BIG EAST Player of the Week (Nov. 22, Dec. 20, Jan. 24, Feb. 14) ... Notre Dame Monogram Club MVP Award ... BIG EAST Academic All-Star Team. 2004: Basketball Times Fifth-Team All-America ... Associated Press honorable mention All-America ... Naismith Award finalist ... Kodak/WBCA All-America Team finalist ... first-team all-BIG EAST ... NCAA East Regional All-Tournament Team ... WBCA Classic All-Tournament Team ... BIG EAST Player of the Week (Dec. 29) ... Notre Dame Monogram Club MVP Award ... BIG EAST Academic All-Star Team. 2003: Second-team all-BIG EAST ... Notre Dame Monogram Club MVP Award. 2002: USBWA National Freshman of the Year ... Kodak/WBCA All-America Team finalist ... BIG EAST Rookie of the Year ... second-team all-BIG EAST ... BIG EAST All-Rookie Team ... six-time BIG EAST Rookie of the Week (Dec. 3, 10 & 17; Jan. 7 & 28; Feb. 11) ... Notre Dame Monogram Club Co-MVP Award.

| JACQ    | UELINE  | BATTE    | AST  | 'S CARI        | EER  | STATIS  | TIC         | S   |     |     |             |     |           |           |     |       |                 |            |      |
|---------|---------|----------|------|----------------|------|---------|-------------|-----|-----|-----|-------------|-----|-----------|-----------|-----|-------|-----------------|------------|------|
| Year    | GP-GS   | FG-FGA   | Pct. | <u>3FG-FGA</u> | Pct. | FTM-FTA | <u>Pct.</u> | OR  | DR  | TR  | <u>Avg.</u> | A   | <u>T0</u> | <u>BS</u> | ST  | PF-DQ | <u>Min-Avg.</u> | <u>Pts</u> | Avg. |
| 2001-02 | 26-22   | 132-327  | .404 | 27-81          | .333 | 67-100  | .670        | 68  | 136 | 204 | 7.8         | 53  | 75        | 36        | 35  | 61-1  | 718-27.6        | 358        | 13.8 |
| 2002-03 | 32-32   | 179-461  | .388 | 9-46           | .196 | 78-116  | .672        | 95  | 172 | 267 | 8.3         | 81  | 99        | 50        | 63  | 78-4  | 1022-31.9       | 445        | 13.9 |
| 2003-04 | 32-32   | 515-1239 | .452 | 10-29          | .345 | 94-150  | .627        | 91  | 185 | 276 | 8.6         | 73  | 90        | 38        | 48  | 76-1  | 1052-32.9       | 512        | 16.0 |
| 2004-05 | 33-33   | 208-505  | .412 | 16-47          | .340 | 127-162 | .784        | 67  | 151 | 218 | 6.6         | 87  | 73        | 43        | 39  | 68-1  | 1109-33.6       | 559        | 16.9 |
| Totals  | 123-119 | 723-1744 | .415 | 62-203         | .305 | 366-528 | .693        | 321 | 644 | 965 | 7.8         | 294 | 337       | 167       | 185 | 283-7 | 3901-31.7       | 1874       | 15.2 |





in blocked shots (150), fifth in blocks average (1.18 bpg.), seventh in field goal percentage (.547) and tied for ninth in career games played (127). Seniors



Duffy ... enjoyed her finest season of her college career, averaging 8.2 points, 5.8 rebounds and 1.7 blocks per game (third in the BIG EAST) while starting all 33 games ... ranked eighth on the school's single-season list with 57 rejections (also second-most ever by an Irish senior) ... wrapped up her career by leading the team in field goal percentage for the fourth year in a row (.571) ... had 12 doublefigure scoring games and recorded a pair of double-doubles ... scored 11 points (4-7 FG) and added five rebounds in season opener against Illinois State in Preseason WNIT ... had third career double-double (first since Feb. 5, 2002 at Pittsburgh) with 13 points and 11 rebounds vs. Nebraska in Preseason WNIT second-round game ... had three blocks and limited Duke's Mistie Williams to 10 points (with six turnovers) in Preseason WNIT semifinal victory over No. 6 Blue Devils ... became seventh player in school history with 100 career blocks after swatting two shots vs. No. 10/9 Ohio State in Preseason WNIT championship game ... just missed double-double vs. No. 15 Michigan State, finishing with nine points, nine rebounds and career-high six blocks in overtime loss to eventual NCAA runner-up ... returned to double figures with 10 points (5-7 FG) and added two steals in second career matchup vs. her home state school, Washington ... collected 17 points (6-7 FG) in only 22 minutes against Syracuse ... added 17 points (6-8 FG) for second consecutive game in career-high tying 37 minutes at Villanova ... posted game highs of nine rebounds and three blocks while hitting 3-of-5 shots vs. No. 16 Connecticut ... scored season-high 18 points (8-11 FG) and grabbed nine rebounds in win over No. 20 Purdue ... rang up 12 points (5-7 FG), seven rebounds and three blocks against St. John's ... matched career best with 11 rebounds (seven offensive) in historic victory at No. 9/10 Connecticut, snapping Huskies' 112game home winning streak in regular season league games ... chipped in with 12 points (6-

| 0.000  |                                    |     |
|--------|------------------------------------|-----|
| _      | Miscellaneous Career Stats         |     |
| B      | Double-Doubles                     | . 4 |
| cet    | Double-Figure Scoring Games        | 36  |
|        | Double-Figure Rebounding Games     | . 8 |
| n the  | Games led Notre Dame in scoring    | . 8 |
| mid-   | Games led Notre Dame in rebounding | 21  |
| ective | Games with 20+ points              | 2   |
| r the  | Games with 5+ blocks               | 4   |
| f      |                                    |     |

# #12 Teresa Borton Class of 2005 Center • 6-3

Yakima, Wash.

West Valley H.S.



**CAREER CAPSULE:** Tough, physical post player ... was a mainstay in the paint for the Irish, holding down a starting spot for her final three years ... did not missed a game in her entire career at Notre Dame (127 games) despite numerous foot injuries ... displayed impressive work ethic with a burning desire to improve every day ... very sound in fundamentals and equally adept with either hand

... showed feathery touch around the basket ... picked up the majority of her points in the paint, but also stepped outside to hit the midrange jumper ... sported a highly-effective sweeping hook shot ... had a nose for the glass, especially at the offensive end ... one of team's top post defenders with shot-blocking capabilities ... departed Notre Dame with a spot in the top 10 on four career lists — fourth

# Graduated N

# Seniors

10 FG) and team-high six rebounds against No. 16/13 Boston College ... registered 10 points (5-7 FG), seven rebounds and four blocks at Pittsburgh ... picked up third consecutive doublefigure scoring game with 10 points (5-8 FG) at Providence ... notched second double-double of season (fourth

career) with 14 points and career-high 12 rebounds vs. Georgetown ... was nearly flawless in her final home game on Senior Day vs. West Virginia, piling up 18 points (8-9 FG), nine rebounds and five blocks ... was named BIG EAST Player of the Week for the first time in her career for her performance against WVU ... collected six points and eight rebounds in her final college game vs. Arizona State in the second round of the NCAA Tournament.

AS A JUNIOR: Appeared in all 32 games for the Irish, starting 20 times and averaging 19.8 minutes per outing ... carded 5.8 points and 4.0 rebounds per game ... tied for 12th in BIG EAST in blocks (1.0 bpg.) ... led team in field goal percentage for third consecutive season with .529 mark (74-140) ... scored in double figures eight times ... missed much of preseason practice while recovering from surgery to correct Haglund's Deformity (a bone protrusion in the heel which can afflict the Achilles' tendon) ... made first appearance of season vs. Auburn, playing 12 minutes ... scored six points and grabbed seven rebounds in 24 minutes at Colorado ... also hit all four of her free throw attempts in overtime at CU, the last pair giving ND a one-point lead

#### **Borton's Career Highs**

Points 21 at Connecticut, 2/23/03 Rebounds 12 vs. Georgetown, 2/12/05 Assists 4, four times (MR: at Northern Illinois, 12/30/04) **Field Goals Made** 9, twice (MR: vs. Cleveland State, 11/26/02) **Field Goal Attempts** 13 vs. Cleveland State, 11/26/02 **Three-Point Field Goals Made** None **Three-Point Field Goal Attempts** None Free Throws Made 7, twice (MR: vs. Pittsburgh, 2/26/03) **Free Throw Attempts** 7, four times (MR: vs. Virginia Tech, 1/10/04) Steals 3, three times (MR: at Boston College, 2/15/05) **Blocked Shots** 6 vs. Michigan State, 12/2/04 **Minutes Played** 37, three times (MR: at Villanova, 1/9/05)

with 22 seconds to play in the extra session ... added four points, five rebounds and three blocks vs. Valparaiso ... made first start of the season at Michigan State, but played just eight minutes ... had team-high two assists and two blocks at Tennessee ... started and played 19 minutes vs. Wisconsin, logging five points and five rebounds ... came off bench to record 11 points (5-8 FG) in homecoming aame αt Washington ... notched 13 points on 6-of-7 shooting vs. Dayton ... contributed eight points (4-7 FG), six rebounds and a season-high four blocks vs. USC ... piled up season-high 14 points and nine rebounds in a career-high 37 minutes at Colorado State ... matched season high with 14 points (5-7 FG) and added seven rebounds vs. Marquette dumped in 11 points and grabbed eight rebounds at Georgetown ... tied season scoring high for third time with 14 points (season-best 6-7 FT), six rebounds and three blocks vs. Virginia Tech ... tallied eight points (4-7 FG) vs. Connecticut ... led team with six rebounds and tied career high with four assists against Boston College ... scored 10 points (4-4 FG) in rematch win over Georgetown ... had six points and three blocks while tying career high with 37 minutes at Seton Hall ... collected 11 points (4-4 FG) vs. Providence ... piled up eight points and season-high 11 rebounds at St. John's, matching career high in latter category ... had four points and four rebounds in regularseason finale vs. Syracuse ... grabbed four rebounds in NCAA first-round win over Southwest Missouri State ... added four points and three rebounds in NCAA regional semifinal loss to Penn State.

### AS A SOPHOMORE:

Started all 32 games for the Irish,

averaging 24.3 minutes per outing ... carded 8.0 points and 5.0 rebounds per game, ranking fourth on team in scoring and third in rebounding ... also led team with a .574 field goal percentage (108-188) and finished fifth in BIG EAST with 1.31 blocks per game ... even stronger in conference games, where she posted a superb .602 FG% (56-93) ... also improved free throw percentage by more than 22 points to .695 ... scored in double figures 11 times ... earned game-high rebounding honors three times ... made first six shots of season and finished 9-13 from field with 18 points



in opening-night win over Cleveland State (field goals made tied career high) ... made 4-5 FG and scored 10 points at USC — also added career-high three steals ... pulled down gamehigh eight rebounds at Valparaiso ... scored 14 points and grabbed nine rebounds at Arizona State ... collected career-high 11 rebounds, dished out career-best four assists and had season-high three blocks vs. IPFW ... notched 14 points (7-10 FG), six rebounds and four blocks vs. Tennessee ... scored team-high 13 points (6-7 FG) vs. Miami ... tallied 19 points (8-11 FG) at St. John's ... made all seven shots



# UNIVERSITY OF NOTRE DAME

from floor and scored 14 points in rematch vs. West Virginia — second-best shooting performance by Irish player in Joyce Center history and tied personal best (7-7 vs. Seton Hall, 1/9/02) ... reached double figures for second straight game with 11 points and career-high five blocks in career-best 35 minutes vs. Georgetown ... added 12 points vs. St. John's ... had career-high 21 points (7-11 FG, career-best 7-7 FT) and seven rebounds at Connecticut ... dropped in 13 points (7-7 FT) vs. Pittsburgh ... averaged 6.7 points, 8.0 rebounds and 2.0 blocks per game in NCAA Tournament, including 10 caroms and career-best five blocks in regional semifinal vs. Purdue.

**AS A FRESHMAN:** Played in all 30 games for the Irish, starting six and averaging 20.3 minutes per outing ... carded 6.0 points and 4.8 rebounds per game, ranking

fifth on team in scoring and third in rebounding ... also shot a team-high .497 from the field ... averaged 6.4 ppg. and shot a team-best .558 (43-77) in BIG EAST games ... joined Jacqueline Batteast as the first freshman duo to start a season opener for Notre Dame in 20 years ... nearly posted a double-double in her first college game, finishing with game highs of 14 points and nine rebounds against Valparaiso ... almost had double-double at Colorado State, tallying nine points and eight rebounds ... matched season high with nine rebounds vs. Army ... hauled in seven rebounds against Western Michigan ... came off bench to score eight points against DePaul ... added seven points and four rebounds at Miami ... made first seven shots from field and finished with career-high 20 (9-11 FG) points against Providence ... tied BIG EAST rookie record by going 7-of-7 from the field (15 points) vs. Seton Hall ... collected first career doubledouble with 11 points, careerhigh 10 rebounds and career-best four assists at Providence ... reqistered two blocks against Virginia Tech ... scored eight points (3-3 FG) and blocked two more shots vs. Syracuse ... added six points and seven boards (six offensive) at Seton Hall ... carded

second double-double with 10 points, a career-best 10 boards, and a career-high four blocks at Pittsburgh ... grabbed seven rebounds at Rutgers ... scored seven points in BIG EAST quarterfinal vs. Syracuse ... made 4-of-5 shots and scored eight points in NCAA first-round game vs. New Mexico ... corralled team-high six rebounds in NCAA second-round game at Tennessee.

**HIGH SCHOOL:** Earned second-team *Parade* All-America honors after averaging 17.9 points in final prep season at West Valley, in which she led her team to the Class 3A state crown ... copped MVP honors at the Washington state tournament ... West Valley's career leader in points (1,631) and rebounds (1,101) ... set single-season marks in her final campaign for assists (139) and rebounds (311) ... selected to the Nike All-America team in



# N Graduated

addition to earning honorable mention honors by the WBCA ... named the USA Today Player of the Year for the state of Washington and was selected to the Super 25 team, in addition to earning All-America honors from *Street & Smith's* ... fourtime Mid-Valley Conference honoree and three-time all-state selection,



she helped her team compile a four-year record of 102-11 ... basketball teammate of current Irish women's soccer player Annie Schefter ... selected as an alternate on the 2001 USA Junior World Championship team ... also starred on West Valley volleyball team —

first freshman to play on the school's varsity volleyball team ... three-time all-conference honoree in that sport as well as an all-state selection ... National Honor Society member.

PERSONAL DATA: Born December 31, 1982 in Yakima, Wash. ... youngest of four children for parents Bill and Marla ... hails from athletic family - brother Byron played basketball at Whitworth; sister Valerie played volleyball at Gonzaga; brother-inlaw Jason Rubright played basketball at Gonzaga; and cousin Katie played basketball at Colorado State ... third Washington native to play for the Irish ... scheduled to graduate in December 2005 from the College of Arts and Letters with a bachelor's degree in psychology and art design ... named to BIG EAST Academic All-Star Team all four years of her college career (2002-05) ... some former Notre Dame players who wore No. 12 include two-time All-American Katryna Gaither and Danielle Green

**CAREER HONORS: 2005:** BIG EAST Player of the Week (Feb. 28); BIG EAST Academic All-Star Team. **2004:** BIG EAST Academic All-Star Team. **2003:** BIG EAST Academic All-Star Team. **2002:** BIG EAST Academic All-Star Team.

| TERE    | SA BOI | RTON'S  | CAR  | EER ST         | ATI         | STICS   |      |           |     |     |             |     |           |     |           |       |                 |            |      |  |
|---------|--------|---------|------|----------------|-------------|---------|------|-----------|-----|-----|-------------|-----|-----------|-----|-----------|-------|-----------------|------------|------|--|
| Year    | GP-GS  | FG-FGA  | Pct. | <u>3FG-FGA</u> | <u>Pct.</u> | FTM-FTA | Pct. | <u>OR</u> | DR  | TR  | <u>Avg.</u> | A   | <u>T0</u> | BS  | <u>ST</u> | PF-DQ | <u>Min-Avg.</u> | <u>Pts</u> | Avg. |  |
| 2001-02 | 30-6   | 76-153  | .497 | 0-0            | _           | 27-57   | .474 | 79        | 66  | 145 | 4.8         | 31  | 31        | 19  | 13        | 62-2  | 609-20.3        | 179        | 6.0  |  |
| 2002-03 | 32-32  | 108-188 | .574 | 0-0            | _           | 41-59   | .695 | 66        | 94  | 160 | 5.0         | 28  | 41        | 42  | 24        | 69-2  | 778-24.3        | 257        | 8.0  |  |
| 2003-04 | 32-20  | 74-140  | .529 | 0-0            | _           | 37-52   | .712 | 58        | 71  | 129 | 4.0         | 32  | 33        | 32  | 18        | 64-2  | 633-19.8        | 185        | 5.8  |  |
| 2004-05 | 33-33  | 112-196 | .571 | 0-0            | —           | 47-73   | .644 | 94        | 96  | 190 | 5.8         | 33  | 48        | 57  | 30        | 82-0  | 819-24.8        | 271        | 8.2  |  |
| Totals  | 127-91 | 370-677 | .547 | 0-0            | _           | 152-241 | .631 | 297       | 327 | 624 | 4.9         | 124 | 153       | 150 | 85        | 277-6 | 2839-22.4       | 892        | 7.0  |  |



iNi

# Overall Record: 27-6 (Home: 14-2, Away: 11-2, Neutral: 2-2) **BIG EAST Conference Record: 13-3 (tie-2nd) NCAA Tournament Participant (Second Round)**

|          |         | Overc                  | all Record: 27<br>BIG EAST C       |      | -                       |          |              |        |                 |                        | -2)                 |              |
|----------|---------|------------------------|------------------------------------|------|-------------------------|----------|--------------|--------|-----------------|------------------------|---------------------|--------------|
|          |         |                        | NCAA Tourne                        |      |                         |          |              |        | •               | -                      |                     |              |
| Date     | ND NR   | Opp NR                 | Opponent                           |      | Result                  | Streak   | Record       | BEC    | Notre<br>Points | e Dame Hig<br>Rebounds |                     | Attend       |
| Nov. 12  | 10/11   |                        |                                    | W    | 92-73                   | W1       | 1-0          |        | LaVere-18       | three with 6           | Duffy-8             | 6,19         |
| Nov. 14  | 10/11   |                        | . ,                                | w    | 73-57                   | W2       | 2-0          |        | Batteast-24     | Borton-11              | Batteast-7          | 5,370        |
| Nov. 17  | 11/10   | 6/6                    | . ,                                | w    | 76-65                   | W3       | 3-0          |        | Batteast-17     | LaVere-11              | two with 7          | 3,094        |
| Nov. 20  | 11/10   | 10/9                   | (1) OHIO STATE (ITV)               | w    | 66-62                   | W4       | 4-0          |        | Batteast-32     | Gray-6                 | Duffy-6             | 3,925        |
| Nov. 22  | 6/6     |                        |                                    | w    | 69-47                   | W5       | 5-0          |        | Duffy-15        | Batteast-9             | Batteast-7          | 5,115        |
| Nov. 26  | 6/6     |                        | at USC (CL)                        | w    | 60-56                   | W6       | 6-0          |        | Batteast-18     | three with 5           | Batteast-4          | 3,085        |
| Nov. 30  | 3/3     |                        |                                    | w    | 69-59                   | W7       | 7-0          |        | Batteast-25     | Batteast-10            | Duffy-4             | 2,214        |
| Dec. 2   | 3/3     | 15/15                  | MICHIGAN ST. (CSTV)                | L    | 73-82 (ot)              | L1       | 7-1          |        | Erwin-20        | two with 9             | two with 4          | 5,544        |
| Dec. 9   | 7/5     |                        |                                    | w    | 65-39                   | W1       | 8-1          |        | Allen-14        | Batteast-7             | Duffy-5             | 2,517        |
| Dec. 11  | 7/5     |                        | 1                                  | w    | 72-58                   | W2       | 9-1          |        | Erwin-24        | Batteast-10            | Duffy-10            | 5,407        |
| Dec. 19  | 7/5     |                        |                                    | w    | 50-47                   | W3       | 10-1         |        | Batteast-27     | Batteast-10            | two with 3          | 2,573        |
| Dec. 30  | 6/4     |                        | -                                  | W    | 73-49                   | W4       | 11-1         |        | Batteast-21     | Gaines-7               | Borton-4            | 2,149        |
| Jan. 2   | 6/4     |                        |                                    | W    | 54-33                   | W5       | 12-1         | 1-0    | Batteast-18     | Erwin-8                | Duffy-3             | 6,188        |
| Jan. 5   | 4/3     |                        |                                    | w    | 75-58                   | W6       | 13-1         | 2-0    | three with 17   | three with 7           | Duffy-6             | 5,173        |
| Jan. 9   | 4/3     |                        | at Villanova* (BETV)               | L    | 54-59                   | Ll       | 13-2         | 2-1    | Batteast-22     | Batteast-6             | Duffy-7             | 1,759        |
| Jan. 12  | 7/6     | 16/16                  | CONNECTICUT* (CSTV)                |      | 50-67                   | L2       | 13-3         | 2-2    | Erwin-11        | Borton-9               | Duffy-9             | 6,744        |
| Jan. 16  | 7/6     | 20/20                  | , ,                                | w    | 86-69                   | W1       | 14-3         |        | Batteast-21     | Batteast-11            | Duffy-6             | 7,282        |
| Jan. 19  | 11/10   | 20/20                  | ., . ,                             | w    | 74-61                   | W2       | 15-3         | 3-2    | Batteast-19     | LaVere-10              | Duffy-6             | 679          |
| Jan. 23  | 11/10   | 6/7                    | 1                                  | w    | 63-47                   | W3       | 16-3         | 4-2    | Batteast-27     | Erwin-9                | Duffy-11            | 6,763        |
| Jan. 26  | 6/7     | 0/7                    |                                    | w    | 72-65                   | W4       | 17-3         | 5-2    | two with 14     | two with 10            | Duffy-10            | 5,186        |
| Jan. 30  | 6/7     | 9/10                   | at Connecticut* (ESPN2)            |      | 65-59                   | W5       | 18-3         | 6-2    | LaVere-14       | Borton-11              | Duffy-5             | 10,167       |
| Feb. 2   | 6/7     | 16/13                  | , ,                                | w    | 64-57                   | W6       | 10-3         | 7-2    | Batteast-15     | two with 6             | LaVere-4            | 6,904        |
| Feb. 5   | 6/7     | 10/10                  |                                    | w    | 75-47                   | W7       | 20-3         | 8-2    | LaVere-17       | LaVere-8               | Duffy-9             | 5,652        |
| Feb. 9   | 6/7     |                        | 0                                  | w    | 75-57                   | W8       | 20-3<br>21-3 | 9-2    | Batteast-23     | Batteast-10            | Duffy-5<br>Duffy-5  | 216          |
| Feb. 12  | 6/7     |                        |                                    | w    | 72-58                   | W9       | 21-3         | 10-2   | Batteast-20     | Borton-12              | Duffy-7             | 6,46]        |
| Feb. 15  | 5/7     | 25/22                  | at Boston Coll.* (CSTV)            |      | 72-38<br>54-47          | W10      | 22-3         | 10-2   | Batteast-15     | Batteast-7             | three with 2        |              |
| Feb. 19  | 5/7     | 10/10                  | · · · · ·                          | L    | 48-59                   | Ll       | 23-3<br>23-4 | 11-2   | two with 14     | Batteast-8             | Duffy-3             | 7,725        |
| Feb. 26  | 10/10   | 10/10                  | at Rutgers*<br>WEST VIRGINIA* (CL) | W    | 40-59<br>82-57          | W1       | 23-4<br>24-4 | 11-3   | Borton-18       | two with 9             | Duffy-10            |              |
| March 1  | 10/10   |                        | . ,                                | W    | 82-37<br>41-35          | W2       | 24-4<br>25-4 | 12-3   | Allen-14        | Allen-9                | Duffy-10<br>Duffy-3 | 7,935<br>520 |
| Mulch    | 10/10   |                        | at Seton nan                       | vv   | 41-55                   | VV 2     | 20-4         | 10-0   | Allell-14       | Allell-5               | Duny-5              | 020          |
| BIG EAS  | ST Chan | n <mark>pionshi</mark> | p (Hartford Civic Ce               | nte  | e <mark>r - Hart</mark> | ford, Co | <u>onn.)</u> |        |                 |                        |                     |              |
| March 6  | 10/10   |                        | vs. W. Virginia (CSTV)             | W    | 70-59                   | W3       | 26-4         |        | Batteast-16     | Gray-6                 | Duffy-9             | 8,581        |
| March 7  | 10/10   | 13/14                  | vs. Connecticut (CSTV)             | L    | 54-67                   | Ll       | 26-5         |        | Duffy-21        | Batteast-6             | Duffy-3             | 8,646        |
|          | _       | egion - I              | First & Second Round               | ds ( |                         |          |              | no, Ca |                 |                        |                     |              |
| March 19 |         |                        | vs. UCSB (ESPN2)                   | W    | 61-51                   | W1       | 27-5         |        | Duffy-18        | Batteast-10            | two with 3          | 2,108        |
| March 21 | 11/13   | —/24                   | vs. Arizona State (ESPN2)          | L    | 61-70                   | L1       | 27-6         |        | Duffy-24        | two with 8             | Duffy-4             | 2,598        |

\* BIG EAST Conference game

(1) Sportsview.tv Preseason WNIT (Notre Dame, Ind.)

(2) BIG EAST/Big Ten Challenge (Notre Dame, Ind.)

(ESPN/ESPN2) Game televised live on ESPN or ESPN2 (ITV) Game televised live on Internet at www.sportsview.tv

(CL) Game televised live on Comcast Local (Detroit)

(CSTV) Game televised live on College Sports Television

(BETV) Game televised live on BIG EAST Conference television package

NR – Notre Dame/opponent rankings in the Associated Press/ESPN-USA Today polls at tipoff

CAPS indicates home game played at Joyce Center (capacity 11,418)

| 004-05         | Atter  | Idance  |
|----------------|--|---|
| <b>Total</b> s | <u>Avg.</u>                                  | <u>High</u>   |
| 157,002        | 4,758  | 10,167 (UC-1/30)  |
| 93,281         | 5,830  | 7,935 (WVU-2/26)  |
| 41,788         | 3,214  | 10,167 (UC-1/30)  |
| 21,933         | 5,483  | 8,646 (UC-3/7)  |
|                | <b>Totals</b><br>157,002<br>93,281<br>41,788 | 157,002         4,758           93,281         5,830           41,788         3,214 |



UNIVERSITY OF NOTRE DAME



|                      |       |                |          | 2           | 004-         | 05 ( | Over    | all 9 | Stal      | isti | CS   |             |          |     |     |     |          |      |             |   |
|----------------------|-------|----------------|----------|-------------|--------------|------|---------|-------|-----------|------|------|-------------|----------|-----|-----|-----|----------|------|-------------|---|
| Overall: 27-6        | E     | BIG EAST: 1    | 3-3      | 1           | Home: 1      | 4-2  |         | F     | lway:     | 11-2 |      | 2           | leutral: | 2-2 |     |     |          |      |             |   |
| <u>Player</u>        | GP-GS | <u>MinAvg.</u> | FG-A     | <u>Pct.</u> | <u>3FG-A</u> | Pct. | FT-A    | Pct.  | <u>OR</u> | DR   | Tot. | <u>Avg.</u> | PF-DQ    | A   | T   | B   | <u>S</u> | Pts. | <u>Avg.</u> |   |
| Batteast, Jacqueline | 33-33 | 1109-33.6      | 208-505  | .412        | 16-47        | .340 | 127-162 | .784  | 67        | 151  | 218  | 6.6         | 68-1     | 87  | 73  | 43  | 39       | 559  | 16.9        |   |
| Duffy, Megan         | 33-33 | 1222-37.0      | 110-252  | .437        | 50-125       | .400 | 137-153 | .895  | 7         | 94   | 101  | 3.1         | 50-0     | 178 | 103 | 2   | 90       | 407  | 12.3        | ļ |
| Borton, Teresα       | 33-33 | 819-24.8       | 112-196  | .571        | 0-0          | .000 | 47-73   | .644  | 94        | 96   | 190  | 5.8         | 82-0     | 33  | 48  | 57  | 30       | 271  | 8.2         |   |
| Allen, Charel        | 33-0  | 794-24.1       | 87-199   | .437        | 7-16         | .438 | 72-85   | .847  | 48        | 89   | 137  | 4.2         | 63-1     | 47  | 60  | 11  | 39       | 253  | 7.7         | I |
| LaVere, Courtney     | 28-16 | 583-20.8       | 88-190   | .463        | 1-6          | .167 | 34-59   | .576  | 34        | 76   | 110  | 3.9         | 61-2     | 37  | 57  | 28  | 26       | 211  | 7.5         | ( |
| Gray, Breona         | 33-33 | 788-23.9       | 69-188   | .367        | 2-6          | .333 | 40-57   | .702  | 35        | 75   | 110  | 3.3         | 31-0     | 54  | 54  | 2   | 41       | 180  | 5.5         | 1 |
| Erwin, Crystal       | 33-17 | 579-17.5       | 67-162   | .414        | 0-0          | .000 | 40-71   | .563  | 51        | 75   | 126  | 3.8         | 82-4     | 29  | 55  | 8   | 18       | 174  | 5.3         |   |
| Gaines, Tulyah       | 29-0  | 398-13.7       | 21-63    | .333        | 0-0          | .000 | 27-42   | .643  | 17        | 40   | 57   | 2.0         | 39-0     | 31  | 56  | 1   | 24       | 69   | 2.4         |   |
| D'Amico, Melissα     | 26-0  | 159-6.1        | 21-48    | .438        | 0-0          | .000 | 7-16    | .438  | 15        | 22   | 37   | 1.4         | 34-0     | 4   | 14  | 12  | 3        | 49   | 1.9         |   |
| Tsipis, Amanda       | 12-0  | 32-2.7         | 2-5      | .400        | 0-0          | .000 | 2-2     | 1.000 | 1         | 0    | 1    | 0.1         | 1-0      | 1   | 2   | 0   | 0        | 6    | 0.5         |   |
| Powers, Susie        | 20-0  | 142-7.1        | 4-21     | .190        | 1-10         | .100 | 0-0     | .000  | 5         | 14   | 19   | 1.0         | 3-0      | 11  | 5   | 3   | 4        | 9    | 0.5         |   |
| Team                 |       |                |          |             |              |      |         |       | 73        | 88   | 161  | 4.9         |          |     | 9   |     |          |      | <i>.</i>    |   |
| Notre Dame           | 33    | 6625           | 789-1829 | .431        | 77-210       | .367 | 533-720 | .740  | 447       | 820  | 1267 | 38.4        | 514-8    | 512 | 536 | 167 | 314      | 2188 | 66.3        |   |
| Opponents            | 33    | 6625           | 680-1913 | .355        | 152-563      | .270 | 364-522 | .697  | 492       | 695  | 1187 | 36.0        | 586-17   | 427 | 597 | 131 | 288      | 1876 | 56.8        |   |

# 2004-05 BIG EAST Conference Statistics

| Overall: 13-3        |              | Home: 7-1      |         | 1    | Away: 6      | 6-2  |             |             |           |     |      |             |       |     |          |          |          |      |      |  |
|----------------------|--------------|----------------|---------|------|--------------|------|-------------|-------------|-----------|-----|------|-------------|-------|-----|----------|----------|----------|------|------|--|
| <u>Player</u>        | <u>GP-GS</u> | <u>MinAvg.</u> | FG-A    | Pct. | <u>3FG-A</u> | Pct. | <u>FT-A</u> | <u>Pct.</u> | <u>OR</u> | DR  | Tot. | <u>Avg.</u> | PF-DQ | A   | <u>T</u> | <u>B</u> | <u>S</u> | Pts. | Avg. |  |
| Batteast, Jacqueline | e 16-16      | 528-33.0       | 92-233  | .395 | 8-26         | .308 | 61-79       | .772        | 32        | 63  | 95   | 5.9         | 30-1  | 35  | 37       | 22       | 16       | 253  | 15.8 |  |
| Duffy, Megan         | 16-16        | 595-37.2       | 46-114  | .404 | 18-58        | .310 | 57-64       | .891        | 3         | 46  | 49   | 3.1         | 27-0  | 99  | 50       | 1        | 44       | 167  | 10.4 |  |
| Borton, Teresa       | 16-16        | 418-26.1       | 64-112  | .571 | 0-0          | .000 | 23-40       | .575        | 52        | 48  | 100  | 6.3         | 33-0  | 16  | 18       | 27       | 15       | 151  | 9.4  |  |
| Allen, Charel        | 16-0         | 403-25.2       | 50-97   | .515 | 4-7          | .571 | 32-38       | .842        | 26        | 51  | 77   | 4.8         | 24-0  | 22  | 31       | 2        | 18       | 136  | 8.5  |  |
| LaVere, Courtney     | 16-6         | 334-20.9       | 51-110  | .464 | 1-3          | .333 | 15-27       | .556        | 22        | 42  | 64   | 4.0         | 30-1  | 23  | 31       | 15       | 14       | 118  | 7.4  |  |
| Gray, Breona         | 16-16        | 356-22.3       | 28-86   | .326 | 0-3          | .000 | 20-29       | .690        | 17        | 35  | 52   | 3.3         | 9-0   | 19  | 19       | 1        | 16       | 76   | 4.8  |  |
| Erwin, Crystal       | 16-10        | 256-16.0       | 20-71   | .282 | 0-0          | .000 | 26-44       | .591        | 24        | 36  | 60   | 3.8         | 31-2  | 16  | 27       | 2        | 7        | 66   | 4.1  |  |
| Gaines, Tulyah       | 16-0         | 221-13.8       | 11-33   | .333 | 0-0          | .000 | 11-19       | .579        | 10        | 25  | 35   | 2.2         | 21-0  | 17  | 24       | 1        | 13       | 33   | 2.1  |  |
| D'Amico, Melissa     | 11-0         | 47-4.3         | 7-13    | .538 | 0-0          | .000 | 2-4         | .500        | 2         | 8   | 10   | 0.9         | 11-0  | 2   | 5        | 3        | 0        | 16   | 1.5  |  |
| Tsipis, Amanda       | 4-0          | 11-2.8         | 1-3     | .333 | 0-0          | .000 | 0-0         | .000        | 1         | 0   | 1    | 0.3         | 1-0   | 0   | 2        | 0        | 0        | 2    | 0.5  |  |
| Powers, Susie        | 7-0          | 31-4.4         | 0-2     | .000 | 0-2          | .000 | 0-0         | .000        | 0         | 3   | 3    | 0.4         | 0-0   | 0   | 1        | 2        | 0        | 0    | 0.0  |  |
| Team                 |              |                |         |      |              |      |             |             | 39        | 46  | 85   | 5.3         |       |     | 4        |          |          |      |      |  |
| Notre Dame           | 16           | 3200           | 370-874 | .423 | 31-99        | .313 | 247-344     | .718        | 228       | 403 | 631  | 39.4        | 217-4 | 249 | 249      | 76       | 143      | 1018 | 63.6 |  |
| Opponents            | 16           | 3200           | 318-926 | .343 | 84-288       | .292 | 146-222     | .658        | 243       | 328 | 571  | 35.7        | 273-9 | 199 | 273      | 69       | 141      | 866  | 54.1 |  |

# 2004-05 Postseason Statistics (BIG EAST/NCAA Tournament)

|                     |       |                |        |             |              |      |       |      |           | / -    |             |             |       |    |    | ·/ |    |      |      |  |
|---------------------|-------|----------------|--------|-------------|--------------|------|-------|------|-----------|--------|-------------|-------------|-------|----|----|----|----|------|------|--|
| Overall: 2-2        |       | Home: 0-0      |        | 1           | Away: (      | )-0  |       | N    | leutra    | l: 2-2 |             |             |       |    |    |    |    |      |      |  |
| <u>Player</u>       | GP-GS | <u>MinAvg.</u> | FG-A   | <u>Pct.</u> | <u>3FG-A</u> | Pct. | FT-A  | Pct. | <u>OR</u> | DR     | <u>Tot.</u> | <u>Avg.</u> | PF-DQ | A  | T  | B  | S  | Pts. | Avg. |  |
| Duffy, Megan        | 4-4   | 151-37.8       | 22-38  | .579        | 11-18        | .611 | 23-27 | .852 | 1         | 12     | 13          | 3.3         | 3-0   | 19 | 18 | 1  | 10 | 78   | 19.5 |  |
| Batteast, Jacquelin | e 4-4 | 147-36.8       | 22-67  | .328        | 2-5          | .400 | 8-15  | .533 | 6         | 23     | 29          | 7.3         | 9-0   | 5  | 12 | 5  | 7  | 54   | 13.5 |  |
| LaVere, Courtney    | 4-4   | 102-25.5       | 13-28  | .464        | 0-2          | .000 | 7-11  | .636 | 5         | 8      | 13          | 3.3         | 16-1  | 5  | 13 | 6  | 4  | 33   | 8.3  |  |
| Gray, Breona        | 4-4   | 97-24.3        | 8-21   | .381        | 0-0          | .000 | 8-12  | .667 | 6         | 3      | 9           | 2.3         | 5-0   | 6  | 5  | 0  | 6  | 24   | 6.0  |  |
| Allen, Charel       | 4-0   | 75-18.8        | 4-20   | .200        | 0-2          | .000 | 13-15 | .867 | 1         | 1      | 2           | 0.5         | 8-0   | 1  | 4  | 2  | 6  | 21   | 5.3  |  |
| Borton, Teresa      | 4-4   | 91-22.8        | 7-10   | .700        | 0-0          | .000 | 0-0   | .000 | 6         | 8      | 14          | 3.5         | 9-0   | 0  | 7  | 7  | 5  | 14   | 3.5  |  |
| Erwin, Crystal      | 4-0   | 69-17.3        | 6-11   | .545        | 0-0          | .000 | 2-4   | .500 | 7         | 13     | 20          | 5.0         | 12-0  | 1  | 9  | 1  | 1  | 14   | 3.5  |  |
| Gaines, Tulyah      | 4-0   | 53-13.3        | 1-6    | .167        | 0-0          | .000 | 4-8   | .500 | 2         | 5      | 7           | 1.8         | 8-0   | 2  | 8  | 0  | 3  | 6    | 1.5  |  |
| D'Amico, Melissα    | 3-0   | 11-3.7         | 1-1    | 1.000       | 0-0          | .000 | 0-0   | .000 | 1         | 0      | 1           | 0.3         | 1-0   | 0  | 0  | 0  | 0  | 2    | 0.7  |  |
| Tsipis, Amanda      | 2-0   | 2-1.0          | 0-0    | .000        | 0-0          | .000 | 0-0   | .000 | 0         | 0      | 0           | 0.0         | 0-0   | 0  | 0  | 0  | 0  | 0    | 0.0  |  |
| Powers, Susie       | 2-0   | 2-1.0          | 0-0    | .000        | 0-0          | .000 | 0-0   | .000 | 0         | 0      | 0           | 0.0         | 0-0   | 0  | 0  | 0  | 0  | 0    | 0.0  |  |
| Team                |       |                |        |             |              |      |       |      | 12        | 15     | 27          | 6.8         |       |    | 1  |    |    |      |      |  |
| Notre Dame          | 4     | 800            | 84-202 | .416        | 13-27        | .481 | 65-92 | .707 | 47        | 88     | 135         | 33.8        | 71-1  | 39 | 77 | 22 | 42 | 246  | 61.5 |  |
| Opponents           | 4     | 800            | 89-225 | .396        | 17-59        | .288 | 52-69 | .754 | 58        | 84     | 142         | 35.5        | 75-3  | 53 | 74 | 21 | 41 | 247  | 61.8 |  |

# 2004-05

| C | J        | 2 |
|---|----------|---|
| - | •        |   |
| Ç | 2        |   |
|   | 1        |   |
|   |          |   |
| - | <u>מ</u> |   |
|   | 1        |   |
|   | 2        |   |
| 1 | n        |   |
| U | -        |   |

# 2004-05 Team Superlatives

| Notre Dame High                        | Notre Dame Low                        | Category             | <b>Opponent High</b>                          | <b>Opponent Low</b>                  |
|--|---------------------------------------|----------------------|---|--------------------------------------|
| 92 vs. Illinois State (11/12/04)       | 41 at Seton Hall (3/1/05)             | Points/Game          | 82 by Michigan State (12/2/04)                | 33 by Seton Hall (1/2/05)            |
| 54 (1st) vs. Purdue (1/16/05)          | 15, twice (MR: 1st αt SHU, 3/1/05)    | Points/Half          | 47 (2nd) by Arizona State (3/21/05)           | 14, twice (MR: 1st by SHU, 1/2/05)   |
| 37 vs. Illinois State (11/12/04)       | 13 at Seton Hall (3/1/05)             | Field Goals Made     | 26, twice (MR: by Ārizona St., 3/21/05)       | 12 by Seton Hall (1/2/05)            |
| 72 vs. Michigan State (12/2/04)        | 42 at Rutgers (2/19/05)               | Field Goal Attempts  | 72 by St. John's (1/26/05)                    | 49, three times (MR: by BC, 2/15/05) |
| .604 vs. Washington (12/11/04)         | .220* at Seton Hall (3/1/05)          | FG Percentage        | .448 by Purdue (1/16/05)                      | .222 by Seton Hall (1/2/05)          |
| 6, twice (MR: vs. UConn, 3/7/05)       | 0, five times (MR: αt SHU, 3/1/05)    | 3-Point FG Made      | 9, twice (MR: by Connecticut, 1/30/05)        | 1 by Dayton (12/9/04)                |
| 10, four times (MR: vs. UConn, 3/7/05) | 2 at Villanova (1/9/05)               | 3-Point FG Attempts  | 29 by Syracuse (1/5/05)                       | 11 by Rutgers (2/19/05)              |
| 1.000, twice (MR: at Vill., 1/9/05)    | .000, five times (MR: αt SHU, 3/1/05) | 3-Point FG Percentag | e .455 by Rutgers (2/19/05)                   | .071 by Dayton (12/9/04)             |
| 20, five times (MR: vs. WVU, 3/6/05)   | 10, twice (MR: vs. UConn, 1/12/05)    | Free Throws Made     | 29 by Michigan State (12/2/04)                | l by Seton Hαll (3/1/05)             |
| 28 vs. West Virginia (3/6/05)          | 15, twice (MR: vs. UConn, 1/12/05)    | Free Throw Attempt   | <b>s</b> 33 by Michigan State (12/2/04)       | 3 by Seton Hall (3/1/05)             |
| 1.000* at Valparaiso (11/30/04)        | .542 vs. Seton Hαll (1/2/05)          | FT Percentage        | .879 by Michigan State (12/2/04)              | .333 by Seton Hall (3/1/05)          |
| 50 at Pittsburgh (2/5/05)              | 31 at Marquette (12/19/04)            | Rebounds             | 54*** by Michigan State (12/2/04)             | 21 by Georgetown (2/12/05)           |
| 29** vs. Illinois Stαte (11/12/04)     | 7, three times (MR: vs. ASU, 3/21/05) | Assists              | 19, twice (MR: by Ārizona St., 3/21/05)       | 6 by USC (11/26/04)                  |
| 20 vs. Colorado State (11/22/04)       | 4 vs. Connecticut (1/12/05)           | Steals               | 16 by Rutgers (2/19/05)                       | 3 by Nebraska (11/14/04)             |
| 12 vs. Michigan State (12/2/04)        | l vs. Wαshington (12/11/04)           | <b>Blocked Shots</b> | 12 by Seton Hall (3/1/05)                     | 0, twice (MR: by USC, 11/26/04)      |
| 23, three times (MR: vs. ASU, 3/21/05) | 8 vs. Seton Hall (1/2/05)             | Turnovers            | 29 by Colorado State (11/22/04)               | 7 by Valparaiso (11/30/04)           |
| 23 vs. Illinois State (11/12/04)       | 8 vs. Rutgers (1/23/05)               | Fouls                | 21, three times (MR: by Michigan St., 12/2/04 | 12 by Dayton (12/9/04)               |
|  |                                       |                      |   |                                      |

\* - school record // \*\* - Joyce Center record // \*\*\* - opponent record

# 2004-05 Individual Superlatives

|   | Notre Dame  | Opponent  |
|---|---|---|
| Points Scored                                 | 32 by Jacqueline Batteast vs. Ohio State (11/20/04)             | 25, three times (MR: by Ann Strother of UConn, 1/30/05)       |
| Field Goals Made                              | 11 by Jacqueline Batteast vs. Ohio State (11/20/04)             | 11 by Jackie Adamshick of Villanova (1/9/05)                  |
| rield Goal Attempts                           | 25 by Jacqueline Batteast vs. Michigan State (12/2/04)          | 23 by Jackie Adamshick of Villanova (1/9/05)                  |
| lighest FG Percentage (min. 5 made)           | 1.000 (9-9*) by Crystal Erwin vs. Washington (12/11/04)         | .833 (5-6) by Vaida Sipaviciute of Syracuse (1/19/05)         |
| -Point Field Goals Made                       | 4 by Megan Duffy vs. Connecticut (3/7/05)                       | 7** by Ann Strother of Connecticut (1/30/05)                  |
| -Point Field Goal Attempts                    | 7 by Megan Duffy vs. Georgetown (2/12/05)                       | 12, twice (MR: by Ann Strother of Connecticut, 1/12/05)       |
| -Point FG Percentage (min. 2 made)            | 1.000 (2-2), five times (MR: by J. Batteast at Pitt., 2/5/05)   | 1.000 (3-3) by Erin Lawless of Purdue (1/16/05)               |
| ree Throws Made                               | 10 by Jacqueline Batteast vs. Ohio State (11/20/04)             | 10, three times (MR: by Stephanie Raymond of NIU, 12/30/04    |
| ree Throw Attempts                            | 13 by Jacqueline Batteast at Providence (2/9/05)                | 15 by Katie Donovan of Illinois State (11/12/04)              |
| ree Throw Percentage (min. 3 made)            | 1.000 (8-8), five times (MR: by C. Allen at Seton Hall, 3/1/05) | 1.000 (9-9) by Jessica Davenport of Ohio State (11/20/04)     |
| ebounds                                       | 12 by Teresa Borton vs. Georgetown (2/12/05)                    | 13, twice (MR: by Aja Parham of Boston College, 2/2/05)       |
| lssists                                       | 11 by Megan Duffy vs. Rutgers (1/23/05)                         | 8 by Chelsea Newton of Rutgers (2/19/05)                      |
| iteals  | 7, three times (MR: by Megan Duffy at Connecticut, 1/30/05)     | 5, three times (MR: by Carrie Buckner of Arizona St., 3/21/05 |
| Blocked Shots                                 | 6 by Teresa Borton vs. Michigan State (12/2/04)                 | 8** by Vaida Sipaviciute of Syracuse (1/19/05)                |
| urnovers                                      | 10 by Megan Duffy at Rutgers (2/19/05)                          | 7, four times (MR: by Kristen Mann of UCSB, 3/19/05)          |
| linutes Played                                | 45 by Megan Duffy vs. Michigan State (12/2/04)                  | 45 by Lindsay Bowen of Michigan State (12/2/04)               |
| - Joyce Center record // ** - opponent record |   |   |



# N Game-by-Game

|  | Ove                   | erall        | 3-P                | oint          |                     |                     | Reb.                       |          |                 |                |               |          |                 |
|--|-----------------------|--------------|--------------------|---------------|---------------------|---------------------|----------------------------|----------|-----------------|----------------|---------------|----------|-----------------|
| Opponent                                     | <u>FG-A</u>           | <u>Pct.</u>  | FG-A               | <u>Pct.</u>   | <u>FT-A</u>         | Pct.                | <b>O-D-Tot.</b>            | PF       | <u>A</u>        | TO             | B             | <u>s</u> | Pts             |
| 1) NOTRE DAME (6,190)<br>rs. Illinois State  | 37-70<br>25-56        | .529<br>.446 | 5-10<br>4-15       | .500<br>.267  | 13-21<br>19-29      | .619<br>.655        | 20-20-40<br>15-19-34       | 23<br>20 | 29<br>18        | 18<br>25       | 4<br>0        | 15<br>7  | 92<br>73        |
| l) NOTRE DAME (5,370)<br>s. Nebraska         | 28-65<br>21-65        | .431<br>.323 | 1-7<br>7-19        | .143<br>.368  | 16-21<br>8-15       | .762<br>.533        | 16-33-49<br>14-23-37       | 14<br>17 | 19<br>12        | 11<br>9        | 5<br>1        | 5<br>3   | 73<br>57        |
| 1) NOTRE DAME (3,094)<br>rs. Duke            | 26-63<br>25-68        | .413<br>.368 | 5-5<br>6-17        | 1.000<br>.353 | 19-22<br>9-12       | .864                | 17-25-42<br>18-21-39       | 13<br>21 | 21<br>15        | 16<br>21       | 6<br>11       | 9<br>5   | 76<br>65        |
| 1) NOTRE DAME (3,925)                        | 23-53                 | .434         | 3-6                | .500          | 17-21               | .810                | 14-22-36                   | 16       | 12              | 18             | 8             | 8        | 66              |
| <u>s. Ohio State</u><br>IOTRE DAME (5,115)   | 23-52<br>24-58        | .442         | 2-12<br>2-8        | .167<br>.250  | 14-17<br>19-26      | .824<br>.731        | 9-19-28<br>14-22-36        | 20<br>13 | 15<br>18        | 16<br>16       | 8             | 13<br>20 | 62<br>69        |
| s. Colorado State<br>OTRE DAME               | 18-49<br>21-51        | .367         | 2-13<br>0-3        | .154          | 9-12<br>18-24       | <u>.750</u><br>.750 | <u>10-26-36</u><br>7-29-36 | 19<br>20 | 12<br>12        | 29<br>23       | <u>2</u><br>5 | 9<br>10  | <u>47</u><br>60 |
| t USC (3,085)<br>OTRE DAME                   | 23-66<br>24-58        | .348         | 3-19<br>3-8        | .158          | 7-17<br>18-18       | .412                | 18-24-42<br>18-25-43       | 21<br>16 | 6<br>11         | 25<br>10       | 0             | 10<br>6  | 56<br>69        |
| t Valparaiso (2,214)                         | 23-56                 | .411         | 2-16               | .125          | 11-15               | .733                | 11-16-27                   | 15       | 12              | 7              | 2             | 7        | 59              |
| otre Dame (5,544)<br>s. MICHIGAN STATE       | 25-72<br>24-67        | .347<br>.358 | 3-8<br>5-17        | .375<br>.294  | 20-27<br>29-33      | .741<br>.879        | 18-25-43<br>20-34-54       | 22<br>21 | 15<br>14        | 16<br>20       | 12<br>2       | 9<br>12  | 73<br>82        |
| OTRE DAME<br>t Dayton (2,517)                | 27-58<br>15-52        | .466<br>.288 | 1-6<br>1-14        | .167<br>.071  | 10-15<br>8-10       | .667<br>.800        | 11-25-36<br>13-22-35       | 15<br>12 | 14<br>12        | 16<br>26       | 2<br>5        | 8<br>5   | 65<br>39        |
| OTRE DAME (5,407)<br>s. Washington           | 29-48<br>21-62        | .604<br>.339 | 0-3<br>5-20        | .000<br>.250  | 14-20<br>11-14      | .700<br>.786        | 11-27-38<br>16-12-28       | 19<br>16 | 25<br>17        | 20<br>14       | 1<br>3        | 10<br>10 | 72<br>58        |
| OTRE DAME<br>t Marquette (2,573)             | 16-46<br>16-56        | .348         | 1-6<br>4-15        | .167          | 17-20<br>11-19      | .850<br>.579        | 6-25-31<br>20-27-47        | 20<br>17 | 11<br>13        | 13<br>19       | 63            | 11<br>5  | 50<br>47        |
| OTRE DAME<br>t Northern Illinois (2,149)     | 25-49<br>13-55        | .510         | 3-6<br>4-22        | .500          | 20-25<br>19-25      | .800<br>.760        | 6-29-35<br>16-20-36        | 22<br>20 | 15<br>15<br>10  | 13<br>18<br>18 | 5<br>4        | 12<br>12 | 73<br>49        |
| NOTRE DAME (6,188)                           | 20-55                 | .364         | 1-8                | .125          | 13-24               | .542                | 12-23-35                   | 10       | 15              | 8              | 2             | 14       | 54              |
| s. Seton Hαll<br>NOTRE DAME (5,173)          | 12-54<br>26-56        | .222         | 3-13<br>4-10       | .231          | 6-8<br>19-25        | .750<br>.760        | 20-30-50<br>15-30-45       | 18<br>10 | 9               | 24<br>17       | 2             | 8        | 33<br>75        |
| s. Syracuse<br>Jotre Dame                    | <u>22-70</u><br>19-43 | .314<br>.442 | <u>9-29</u><br>2-2 | .310          | <u>5-8</u><br>14-19 | .625                | <u>19-18-37</u><br>8-25-33 | 18<br>18 | <u>15</u><br>11 | 15<br>20       | <u>5</u><br>4 | 9        | <u>58</u><br>54 |
| t VILLANOVA (1,759)<br>Notre Dame (6,744)    | 21-53<br>20-52        | .396<br>.385 | 4-16<br>0-3        | .250          | 13-19<br>10-15      | .684                | 10-17-27<br>14-24-38       | 14<br>18 | 11<br>14        | 10<br>17       | 5<br>5        | 9        | 59<br>50        |
| s. CONNECTICUT                               | 25-62                 | .403         | 5-20               | .250          | 12-19               | .632                | 17-20-37                   | 13       | 17              | 9              | 6             | 9        | 67              |
| ) NOTRE DAME (7,282)<br>s. Purdue            | 30-62<br>26-58        | .484<br>.448 | 6-8<br>6-17        | .750<br>.353  | 20-24<br>11-13      | .833<br>.846        | 14-22-36<br>11-20-31       | 13<br>19 | 22<br>19        | 15<br>21       | 4<br>4        | 6<br>8   | 86<br>69        |
| NOTRE DAME<br>t Syracuse (679)               | 29-63<br>19-49        | .460<br>.388 | 4-7<br>4-17        | .571<br>.235  | 12-17<br>19-22      | .706<br>.864        | 17-23-40<br>8-19-27        | 15<br>16 | 15<br>14        | 15<br>19       | 3<br>8        | 13<br>5  | 74<br>61        |
| NOTRE DAME (6,763)<br>s. Rutgers             | 21-45<br>20-65        | .467<br>.308 | 2-5<br>3-17        | .400<br>.176  | 19-22<br>4-5        | .864<br>.800        | 11-24-35<br>22-15-37       | 8<br>18  | 17<br>9         | 21<br>21       | 6<br>1        | 9<br>14  | 63<br>47        |
| NOTRE DAME (5,186)<br>s. St. John's          | 28-63<br>24-72        | .444<br>.333 | 2-6<br>7-19        | .333          | 14-23<br>10-13      | .609                | 20-29-49<br>21-21-42       | 10<br>19 | 21<br>12        | 17<br>14       | 8             | 6<br>14  | 72<br>65        |
| IOTRE DAME                                   | 23-57                 | .404         | 3-6                | .500          | 16-21               | .762                | 14-21-35                   | 17       | 14              | 11             | 2             | 13       | 65              |
| Connecticut (10,167)<br>NOTRE DAME (6,904)   | 19-52<br>25-56        | .365         | 9-20<br>1-4        | .450          | 12-17<br>13-22      | .706                | 14-22-36<br>9-23-32        | 19<br>14 | 12<br>16        | 20<br>15       | 7 4           | 5<br>14  | 59<br>64        |
| s. Boston College<br>NOTRE DAME              | 20-58<br>27-62        | .345<br>.435 | 4-17<br>2-6        | .235<br>.333  | 13-18<br>19-24      | .722<br>.792        | 17-28-45<br>19-31-50       | 20<br>16 | 11<br>19        | 22<br>15       | 3<br>10       | 6<br>8   | 57<br>75        |
| t Pittsburgh (5,652)<br>NOTRE DAME           | 17-68<br>29-58        | .250         | 5-26<br>3-8        | .192<br>.375  | 8-18<br>14-23       | .444                | 26-18-44<br>16-22-38       | 18<br>11 | 7<br>19         | 20             | 6<br>5        | 7        | 47<br>75        |
| t Providence (216)                           | 19-50                 | .380         | 6-16               | .375          | 13-15               | .867                | 9-15-24                    | 16       | 11              | 15             | 1             | 6        | 57              |
| NOTRE DAME (6,461)<br>s. Georgetown          | 25-53<br>21-51        | .472<br>.412 | 2-10<br>6-16       | .200<br>.375  | 20-25<br>10-17      | .800<br>.588        | 19-23-42<br>10-11-21       | 12<br>14 | 19<br>14        | 21<br>19       | 4<br>1        | 8<br>10  | 72<br>58        |
| NOTRE DAME<br>t Boston College (2,532)       | 19-55<br>19-49        | .345<br>.388 | 0-5<br>5-16        | .000<br>.313  | 16-20<br>4-6        | .800<br>.667        | 11-23-34<br>8-27-35        | 12<br>19 | 8<br>17         | 10<br>18       | 4<br>1        | 10<br>7  | 54<br>47        |
| Notre Dame<br>t RUTGERS (7,725)              | 14-42<br>22-56        | .333<br>.393 | 2-8<br>5-11        | .250<br>.455  | 18-21<br>10-23      | .857<br>.435        | 10-27-37<br>14-20-34       | 21<br>20 | 8<br>15         | 23<br>13       | 4<br>4        | 5<br>16  | 48<br>59        |
| NOTRE DAME (7,935)<br>s. West Virginia       | 32-55<br>22-61        | .582<br>.361 | 3-6<br>7-20        | .500<br>.350  | 15-21<br>6-11       | .714<br>.545        | 8-31-39<br>11-19-30        | 13<br>15 | 24<br>14        | 12<br>15       | 7<br>4        | 7<br>9   | 82<br>57        |
| IOTRE DAME                                   | 13-59                 | .220         | 0-5                | .000          | 15-22               | .682                | 25-24-49                   | 12       | 7               | 16             | 5             | 11       | 41              |
| t Seton Hαll (520)<br>) NOTRE DAME (8,581)   | 16-56<br>24-45        | .286         | 2-15<br>2-4        | .133          | 1-3<br>20-28        | .333                | <u>17-27-44</u><br>9-23-32 | 16<br>16 | 11              | 19<br>18       | 12<br>7       | 7<br>5   | 35<br>70        |
| s. West Virginia<br>) Notre Dame (8,646)     | 21-52<br>18-54        | .404         | 4-16<br>6-10       | .250<br>.600  | 13-18<br>12-18      | .722                | 8-15-23<br>13-20-33        | 18<br>21 | 9<br>7          | 13<br>19       | 5<br>4        | 10<br>11 | 59<br>54        |
| s. CONNECTICUT                               | 25-59                 | .424         | 5-13               | .385          | 12-18               | .667                | 19-26-45                   | 19       | 14              | 20             | 10            | 10       | 67              |
| 4) NOTRE DAME (2,108)<br>s. UC Santa Barbara | 22-52<br>17-52        | .423<br>.327 | 2-6<br>3-17        | .333<br>.176  | 15-24<br>14-16      | .625<br>.875        | 14-24-38<br>13-21-34       | 17<br>19 | 11<br>11        | 17<br>19       | 2<br>3        | 9<br>8   | 61<br>51        |
| 4) Notre Dame (2,598)<br>rs. ARIZONA STATE   | 20-51<br>26-62        | .392<br>.419 | 3-7<br>5-13        | .429<br>.385  | 18-22<br>13-17      | .818<br>.765        | 11-21-32<br>18-22-40       | 17<br>19 | 7<br>19         | 23<br>22       | 9<br>3        | 17<br>13 | 61<br>70        |

Winners listed in ALL CAPS // Attendance listed in parentheses next to home team (where applicable)

\* - BIG EAST Conference game
(1) Sportsview.tv Preseason WNIT (Notre Dame, Ind.)
(2) BIG EAST/Big Ten Challenge (Notre Dame, Ind.)
(3) BIG EAST Conference Championship (Hartford, Conn.)
(4) NCAA Tempe Region - First & Second Rounds (Fresno, Calif.)

# Point-Rebounds in

| Opponent              | Gaines  | Allen  | Powers | Tsipis | Borton  | Duffy   | Batteast | Gray   | D'Amico | Erwin   | LaVere  |
|-----------------------|---------|--------|--------|--------|---------|---------|----------|--------|---------|---------|---------|
| (1) ILLINOIS STATE    | 0-0-0   | 14-6-3 | 3-2-4  | 2-0-0  | 11-5-2  | 15-1-8  | 13-5-3   | 4-6-2  | 2-5-0   | 10-6-2  | 18-2-5  |
| (1) NEBRASKA          | DNP     | 2-8-3  | 0-2-0  | 0-0-0  | 13-11-1 | 7-5-3   | 24-6-7   | 12-7-2 | 3-5-0   | 1-2-1   | 11-2-2  |
| (1) DUKE              | DNP     | 16-3-3 | DNP    | DNP    | 7-6-1   | 15-3-7  | 17-5-7   | 6-2-2  | DNP     | 2-4-1   | 13-11-0 |
| (1) OHIO STATE        | DNP     | 6-5-1  | DNP    | DNP    | 4-4-1   | 15-3-6  | 32-4-0   | 4-6-3  | 2-2-0   | 0-1-0   | 3-5-1   |
| COLORADO STATE        | DNP     | 6-4-1  | 0-2-2  | 0-0-0  | 9-5-0   | 15-1-5  | 14-9-7   | 3-2-0  | 3-0-1   | 12-2-1  | 7-6-1   |
| at USC                | 2-1-2   | 6-4-1  | 0-0-0  | DNP    | 2-5-1   | 12-4-2  | 18-5-4   | 4-2-2  | 5-3-0   | 9-3-0   | 2-5-0   |
| at Valparaiso         | 0-2-0   | 6-9-2  | 0-1-0  | DNP    | 6-9-1   | 20-5-4  | 25-10-1  | 6-3-3  | 2-0-0   | 4-2-0   | DNP     |
| MICHIGAN STATE        | 0-0-2   | 7-5-3  | 0-0-0  | DNP    | 9-9-2   | 19-5-0  | 16-9-4   | 2-4-4  | 0-2-0   | 20-5-0  | DNP     |
| at Dayton             | 5-1-0   | 14-2-2 | 2-6-3  | 0-0-1  | 8-4-0   | 5-2-5   | 7-7-0    | 12-1-2 | 12-4-0  | 0-6-1   | DNP     |
| WASHINGTON            | 2-0-4   | 2-3-1  | 0-0-0  | DNP    | 10-3-2  | 6-4-10  | 17-10-4  | 11-5-2 | 0-1-0   | 24-7-2  | DNP     |
| at Marquette          | 2-2-0   | 4-2-0  | 2-2-1  | DNP    | 3-2-1   | 5-2-3   | 27-10-3  | 5-3-2  | 0-0-0   | 2-3-1   | DNP     |
| at Northern Illinois  | 12-7-2  | 5-5-2  | 2-1-1  | 2-0-0  | 6-4-4   | 9-2-1   | 21-3-2   | 6-5-0  | 2-3-1   | 6-3-2   | 2-1-0   |
| *SETON HALL           | 0-1-2   | 8-3-2  | 0-1-0  | 0-0-0  | 4-1-1   | 10-4-3  | 18-7-2   | 0-4-2  | 2-1-0   | 6-8-1   | 6-3-2   |
| *SYRACUSE             | 0-3-2   | 0-3-1  | 0-1-0  | 0-0-0  | 17-6-3  | 17-3-6  | 15-7-4   | 17-7-4 | 4-2-1   | 5-7-0   | 0-2-1   |
| *at Villanova         | 0-0-0   | 2-4-1  | 0-0-0  | DNP    | 17-5-0  | 2-3-7   | 22-6-2   | 6-4-0  | 0-1-0   | 3-1-1   | 2-2-0   |
| *CONNECTICUT          | 0-1-2   | 8-6-1  | DNP    | DNP    | 7-9-0   | 6-2-9   | 8-5-0    | 2-2-1  | DNP     | 11-4-1  | 8-4-0   |
| (2) PURDUE            | 7-2-2   | 8-2-2  | 0-0-0  | 0-0-0  | 18-9-1  | 19-2-6  | 21-11-5  | 5-3-5  | 0-1-0   | 4-2-1   | 4-1-0   |
| *at Syracuse          | 0-0-1   | 17-5-0 | 0-0-0  | DNP    | 8-6-0   | 17-5-6  | 19-2-3   | 0-4-2  | 0-0-0   | 0-2-0   | 13-10-3 |
| *RUTGERS              | 0-1-1   | 8-6-0  | DNP    | DNP    | 4-4-0   | 7-1-11  | 27-6-1   | 4-1-0  | 0-0-0   | 4-9-2   | 9-5-2   |
| *ST. JOHN'S           | 0-2-0   | 8-6-2  | DNP    | DNP    | 12-7-3  | 14-3-10 | 10-10-0  | 8-2-3  | 0-1-0   | 14-10-2 | 6-2-1   |
| *at Connecticut       | 4-0-0   | 11-0-1 | DNP    | DNP    | 5-11-1  | 12-4-5  | 9-3-4    | 8-5-2  | 0-0-0   | 2-1-0   | 14-2-1  |
| *BOSTON COLLEGE       | E 4-3-1 | 9-5-1  | DNP    | DNP    | 12-6-1  | 9-6-3   | 15-3-3   | 1-3-0  | 4-1-0   | 3-2-3   | 7-1-4   |
| *at Pittsburgh        | 3-2-3   | 16-3-3 | 0-1-0  | 0-1-0  | 10-7-1  | 6-2-9   | 12-3-1   | 0-4-2  | 3-2-0   | 8-6-0   | 17-8-0  |
| *at Providence        | 9-0-2   | 6-7-2  | 0-0-0  | DNP    | 10-4-1  | 8-3-5   | 23-10-4  | 8-1-0  | 1-2-0   | 0-3-2   | 10-4-3  |
| *GEORGETOWN           | 0-3-1   | 14-6-4 | DNP    | DNP    | 14-12-0 | 17-3-7  | 20-8-5   | 5-2-1  | DNP     | 2-5-0   | 0-1-1   |
| *at Boston College    | 4-2-0   | 6-4-0  | DNP    | DNP    | 8-3-0   | 14-4-2  | 15-7-2   | 2-2-1  | DNP     | 2-0-1   | 3-4-2   |
| *αt Rutgers           | 1-4-0   | 1-5-1  | DNP    | DNP    | 4-3-1   | 14-2-3  | 14-8-2   | 6-5-0  | DNP     | 0-1-0   | 8-6-1   |
| *WEST VIRGINIA        | 8-9-2   | 8-5-3  | 0-0-0  | 2-0-0  | 18-9-3  | 12-2-10 | 15-4-1   | 3-1-0  | 2-0-1   | 6-1-2   | 8-4-2   |
| *at Seton Hall        | 0-4-0   | 14-9-0 | DNP    | DNP    | 1-7-1   | 2-2-3   | 11-6-1   | 6-5-1  | DNP     | 0-0-1   | 7-6-0   |
| (3) vs. West Virginia | 4-2-0   | 11-1-0 | 0-0-0  | 0-0-0  | 4-2-0   | 15-4-9  | 16-5-1   | 11-6-2 | 0-0-0   | 5-5-0   | 4-1-2   |
| (3) vs. Connecticut   | 2-3-0   | 3-0-1  | 0-0-0  | 0-0-0  | 0-1-0   | 21-3-3  | 10-6-0   | 0-1-2  | 0-0-0   | 7-5-0   | 11-3-1  |
| (4) vs. UCSB          | 0-1-0   | 7-1-0  | DNP    | DNP    | 4-3-0   | 18-3-3  | 8-10-3   | 10-1-2 | 2-1-0   | 2-6-1   | 10-7-2  |
| (4) vs. Arizona State | 0-1-2   | 0-0-0  | DNP    | DNP    | 6-8-0   | 24-3-4  | 20-8-1   | 3-1-0  | DNP     | 0-4-0   | 8-2-0   |
|                       |         |        |        |        |         |         |          |        |         |         |         |

Home games in ALL CAPS // DNP - did not play \* - BIG EAST Conference game (1) Sportsview.tv Preseason WNIT (Notre Dame, Ind.) (2) BIG EAST/Big Ten Challenge (Notre Dame, Ind.) (3) BIG EAST Conference Championship (Hartford, Conn.) (4) NCAA Tempe Region - First & Second Rounds (Fresno, Calif.)





vs. BIG EAST Opponents

15, twice (MR: at Seton Hall, 3/1)

24, twice (MR: vs. Connecticut, 1/12)

43 at Syracuse (1/19)

36 by Providence (2/9)

45 at Providence (2/9)

14 by Seton Hall (1/2)

16 by Rutgers (1/23)

41 by West Virginia (3/6)

Statistics

Most First Half Points Scored Most First Half Points Allowed

Most Second Half Points Scored Most Second Half Points Allowed

Fewest First Half Points Scored Fewest First Half Points Allowed

Fewest Second Half Points Scored Fewest Second Half Points Allowed

#### Largest Leads

ND: 34 — 75-41 (2:35, 2nd) at Pittsburgh (ND 75-47), 2/5 Opponent: 25 — 60-35 (5:47, 2nd) by Connecticut (UC 67-54), 3/7

**Biggest Deficit Overcome in a Win:** 15 — 26-11 (1:57, 1st) at Boston College (ND 54-47), 2/15 **Biggest Halftime Deficit Overcome in a Win:** 11, twice — 31-20 vs. Rutgers (ND 63-47), 1/23; 26-15 at Boston College (ND 54-47), 2/15 **Biggest Lead Surrendered in a Loss:** 13 — 27-14 (3:47, 1st) vs. Arizona State (ASU 70-61), 3/21 **Biggest Halftime Lead Surrendered in a Loss:** 5 — 28-23 vs. Arizona State (ASU 70-61), 3/21

**All Games** 

54 vs. Purdue (1/16)

50 vs. Duke (11/17)

16 by Rutgers (1/23)

41 by Michigan State (12/2)

47 by Arizona State (3/21)

15, twice (MR: at Seton Hall, 3/1)

14, twice (MR: by Seton Hall, 1/2)

24, twice (MR: vs. Connecticut, 1/12)

Halftime Leads: ND: 21 (ND Record — 20-1; 9-0 vs. BIG EAST) // Opponents: 12 (ND Record — 7-5; 5-4 vs. BIG EAST) // Ties: 0 (ND Record — 0-0; 0-0 vs. BIG EAST)

Rebound Advantage: ND: 21 (ND Record — 18-3; 9-3 vs. BIG EAST) // Opponents: 11 (ND Record — 8-3; 5-1 vs. BIG EAST) // Ties: 1 (ND Record — 1-0; 0-0 vs. BIG EAST)

Bench Scoring Advantage: ND: 18 (ND Record — 18-0; 9-0 vs. BIG EAST) // Opponents: 15 (ND Record — 9-6; 5-4 vs. BIG EAST) // Ties: 0 (ND Record — 0-0; 0-0 vs. BIG EAST)

ND Margin: +61 points, +1.8 ppg. (ND — 532 pts., 16.1 ppg.; Opponents — 471 pts., 14.3 ppg.)

| Point Differential | 3 | 4 | 5 | 6 | 7 | 9 | 10 | 11 | 13 | 14 | 16 | 17 | 18 | 19 | 21 | 22 | 24 | 25 | 26 | 28 |
|--------------------|---|---|---|---|---|---|----|----|----|----|----|----|----|----|----|----|----|----|----|----|
| ND Wins            | 1 | 2 | 0 | 2 | 3 | 0 | 2  | 2  | 1  | 2  | 2  | 2  | 1  | 1  | 1  | 1  | 1  | 1  | 1  | 1  |
| ND Losses          | 0 | 0 | 1 | 0 | 0 | 2 | 0  | 1  | 1  | 0  | 0  | 1  | 0  | 0  | 0  | 0  | 0  | 0  | 0  | 0  |
|                    |   |   |   |   |   |   |    |    |    |    |    |    |    |    |    |    |    |    |    |    |

| Starting Lineups (F-F-C-G-G) & W-L Marks | All Games | vs. BIG EAST Opponents |
|--|-----------|------------------------|
| Batteast, Erwin, Borton, Duffy, Gray     | 14-3      | 8-2                    |
| Batteast, LaVere, Borton, Duffy, Gray    | 13-3      | 6-2                    |

#### Complete Games Played: 10 // Opponents: 14

Most Minutes (overtime): 45 (Megan Duffy vs. Michigan State, 12/2)

Most Minutes (regulation): 40, nine times (Megan Duffy vs. Duke, 11/17; Duffy vs. Ohio State, 11/20; Jacqueline Batteast at Marquette, 12/19; Duffy at Villanova, 1/9; Duffy vs. Connecticut, 1/12; Duffy vs. Rutgers, 1/23; Duffy at Connecticut, 1/30; Duffy at Boston College, 2/15; Duffy at Rutgers, 2/19)

#### Scoring

Double-Figure Games: 95 (Batteast 29, Duffy 21, Borton 12, Allen 9, LaVere 9, Erwin 6, Gray 6, D'Amico 1, Gaines 1) // Opponents: 79 20-29-Point Games: 15 (Batteast 10, Duffy 3, Erwin 2) // Opponents: 10 30-39-Point Games: 1 (Batteast 1) // Opponents: 0 Game-High Honors\*: 27 (Batteast 16, Duffy 6, Borton 2, Erwin 1, Gray 1, LaVere 1) Team-High Honors\*: 37 (Batteast 18, Duffy 7, Erwin 4, LaVere 3, Allen 2, Borton 2, Gray 1)

#### Rebounding

Double-Figure Games: 13 (Batteast 7, Borton 3, LaVere 2, Erwin 1) // Opponents: 10 Game-High Honors\*: 24 (Batteast 12, Borton 4, Erwin 3, LaVere 3, Gaines 1, Gray 1) Team-High Honors\*: 44 (Batteast 17, Borton 9, Erwin 5, Gray 4, LaVere 4, Allen 2, Gaines 2, Duffy 1)

#### Assists

Double-Figure Games: 4 (Duffy 4) // Opponents: 0 Game-High Honors\*: 23 (Duffy 17, Batteast 5, Borton 1) Team-High Honors\*: 39 (Duffy 27, Batteast 8, LaVere 2, Borton 1, Gray 1)

#### **Double-Doubles**

Points/Rebounds: 11 (Batteast 6 - VALPO, UW, MARQ, PUR, SJU, PC; Borton 2 - NEB, GU; LaVere 2 - DUKE, SYR\*\*; Erwin 1 - SJU) // Opponents: 9

Points/Assists: 2 (Duffy 2 - SJU, WVU) // Opponents: 0

 $^{\star}$  - totals may not add up to games played due to ties //  $^{\star\star}$  - second meeting with opponent

# 2004-05





Charel Allen came off the bench to score 16 points in her third collegiate game, as Notre Dame rallied past No. 6 Duke, 76-65 in the semifinals of the Preseason WNIT.

## Game 1

#10/11 Notre Dame 92, Illinois State 73 Sportsview.tv Preseason WNIT — First Round November 12, 2004 Joyce Center (Notre Dame, Ind.)

#### **ILLINOIS STATE (73)**

| Player<br>Harakas<br>Donovan<br>Hallstrom<br>Sandstead<br>McCormack<br>Tirtiaux<br>Hudson<br>Shelton<br>Ward<br>Stevenson<br>Johnson<br>Team | 12<br>5<br>18<br>4<br>13<br>6  | <b>fg-a</b><br>1-4<br>7-14<br>8-13<br>4-6<br>2-7<br>0-2<br>0-1<br>2-6<br>0-0<br>1-2<br>0-1                 | 3fg-a<br>0-0<br>1-5<br>0-0<br>1-1<br>1-5<br>0-1<br>0-1<br>0-0<br>0-0<br>1-2<br>0-0                | ft-α           0-0           10-15           7-10           2-4           0-0           0-0           0-0           0-0           0-0           0-0           0-0           0-0           0-0           0-0           0-0           0-0           0-0           0-0           0-0           0-0 | <b>reb</b><br>0<br>6<br>8<br>4<br>1<br>4<br>0<br>4<br>0<br>2<br>1<br>1<br>4         | <b>ast</b><br>0<br>6<br>0<br>2<br>2<br>2<br>2<br>2<br>4<br>0<br>0<br>0  | <b>pf</b><br>1<br>4<br>4<br>4<br>4<br>0<br>1<br>1<br>1<br>0<br>0              | <b>tp</b><br>2<br>25<br>23<br>11<br>5<br>0<br>4<br>0<br>3<br>0                      |  |
|--|--|--|---|---|---|---|---|---|--|
| Totals   | 200  | 25-56  | 4-15  | 19-29   | 34  | 18  | 20  | 73  |  |
| NOTRE DA   | AME (  | 92)  |   |   |   |   |   |   |  |
| Player<br>Batteast<br>LaVere<br>Borton<br>Duffy<br>Gray<br>Gaines<br>Allen<br>Powers<br>Tsipis<br>D'Amico<br>Erwin<br>Team<br><b>Totals</b>  | min<br>17<br>28<br>16<br>36<br>23<br>5<br>27<br>19<br>4<br>8<br>17<br><b>200</b> | <b>fg-a</b><br>6-11<br>8-11<br>4-7<br>5-8<br>2-5<br>0-0<br>4-9<br>1-5<br>1-1<br>1-6<br>5-7<br><b>37-70</b> | 3fg-α<br>1-2<br>0-0<br>0-0<br>3-4<br>0-0<br>0-0<br>0-1<br>1-3<br>0-0<br>0-0<br>0-0<br>0-0<br>5-10 | ft-α           0-0           2-5           3-4           2-2           0-1           0-0           6-7           0-0           0-2           0-0           0-2           0-0           13-21  | <b>reb</b><br>5<br>2<br>5<br>1<br>6<br>0<br>6<br>2<br>0<br>5<br>6<br>2<br><b>40</b> | ast<br>3<br>5<br>2<br>8<br>2<br>0<br>3<br>4<br>0<br>0<br>2<br><b>29</b> | <b>pf</b><br>3<br>1<br>2<br>1<br>4<br>1<br>3<br>1<br>0<br>2<br>5<br><b>23</b> | <b>tp</b><br>13<br>18<br>11<br>15<br>4<br>0<br>14<br>3<br>2<br>2<br>10<br><b>92</b> |  |
| Illinois Sto   |  |  |   |   |   |   |   |   |  |
| Notre Dan  |  | 32<br>48   | 41<br>44  |   | 73<br>92  |   |   |   |  |

FG Pct: Ilinois State 44.6, Notre Dame 52.9. **3-PT FG Pct**: Illinois State 26.7, Notre Dame 50.0. **FT Pct**: Illinois State 65.5, Notre Dame 61.9. **Turnovers**: Illinois State 25, Notre Dame 18. Blocked Shots: Illinois State 0, Notre Dame 4. **Steals**: Illinois State 7 (Sandstead 4), Notre Dame 15 (Gray, Erwin 3). **Attendance**: 6,190. Game 2

#10/11 Notre Dame 73, Nebraska 57 Sportsview.tv Preseason WNIT — Quarterfinal November 14, 2004

Joyce Center (Notre Dame, Ind.)

### NEBRASKA (57)

| ADDIMAN   | n (57  | ,  |   |   |   |   |  |   |
|---|--|--|---|---|---|---|--|---|
| Player<br>Diaz<br>Gerhart<br>Aubry<br>Johansen<br>Hardy<br>Spiric<br>Samardziska<br>White<br>Kephart<br>Drmanac<br>Page | min<br>12<br>25<br>30<br>36<br>28<br>13<br>4<br>6<br>12<br>10<br>5<br>23 | <b>fg-c:</b><br>0-2<br>5-13<br>1-3<br>2-16<br>1-2<br>1-4<br>2-3<br>1-3<br>0-1<br>3-5 | 3fg-a<br>0-0<br>3-5<br>2-2<br>0-0<br>0-7<br>0-0<br>0-0<br>1-2<br>1-2<br>1-2<br>0-1<br>0-0 | ft-cr           0-0           0-0           4-6           2-2           0-0           0-0           1-4           1-2           0-0           0-0           0-1 | reb<br>2<br>6<br>4<br>7<br>3<br>1<br>2<br>1<br>2<br>1<br>5<br>3 | <b>ast</b><br>0<br>1<br>2<br>5<br>2<br>1<br>0<br>0<br>1<br>0<br>0 | <b>pf</b><br>1<br>2<br>1<br>1<br>5<br>3<br>1<br>0<br>0<br>1<br>2 | <b>tp</b><br>0<br>13<br>16<br>4<br>2<br>3<br>6<br>3<br>0<br>6 |
| Team<br><b>Totals</b>   | 200  | 21-65  | 7-19  | 8-15  | 37  | 12  | 17   | 57  |
| NOTRE DA<br>Player<br>Batteast  | <u>min</u><br>36   | 73)<br><u>fg-a</u><br>10-18  | <u>3fg-α</u><br>0-0   | <u>ft-α</u><br>4-5  | <u>reb</u><br>6   | ast<br>7  | <u>pf</u><br>1   | <u>tp</u><br>24   |
| LaVere<br>Borton  | 12<br>24<br>34   | 3-4<br>6-10<br>1-8   | 0-0<br>0-0<br>1-5   | 5-7<br>1-1<br>4-4   | 2<br>11<br>5  | 2<br>1<br>3   | 4<br>3<br>1  | 11<br>13<br>7   |
| Duffy<br>Gray<br>Allen  | 34<br>31<br>28   | 6-13<br>1-6  | 0-1<br>0-0  | 4-4<br>0-0<br>0-0   | 7<br>8  | 3<br>2<br>3   | 1<br>2<br>0  | /<br>12<br>2  |
| Powers<br>Tsipis<br>D'Amico   | 10<br>2<br>12  | 0-2<br>0-0<br>1-3  | 0-1<br>0-0<br>0-0   | 0-0<br>0-0<br>1-2   | 2<br>0<br>5   | 0<br>0<br>0   | 1<br>0<br>0  | 0<br>0<br>3   |
| Erwin<br>Team   | 11   | 0-1  | 0-0   | 1-2   | 2<br>1  | 1   | 2  | 1   |
| Totals  | 200  | 28-65  | 1-7   | 16-21   | 49  | 19  | 14   | 73  |
| Nebraska<br>Notre Dam   | e  | 26<br>35   | 31<br>38  | :   | 57<br>73  |   |  |   |

FG Pct: Nebraska 32.3, Notre Dame 43.1. **3-PT FG Pct**: Nebraska 36.8, Notre Dame 14.3. F**T Pct**: Nebraska 53.3, Notre Dame 76.2. **Turnovers**: Nebraska 9, Notre Dame 11. **Blocked Shots**: Nebraska 1, Notre Dame 5 (Batteast, Borton 2). **Steals**: Nebraska 3, Notre Dame 5 (Duffy 3). **Attendance**: 5,370.

#### Game 3

#11/10 Notre Dame 76, #6/6 Duke 65 Sportsview.tv Preseason WNIT — Semifinal November 17, 2004 Joyce Center (Notre Dame, Ind.)

### **DUKE (65)**

| DUKE (65  | )  |   |  |   |  |  |   |   |  |
|---|--|---|--|---|--|--|---|---|--|
| Player<br>Williams<br>Currie<br>Bales<br>Smith<br>Foley<br>Kurz<br>Whitley<br>Howe<br>Team  | min<br>34<br>40<br>27<br>37<br>24<br>8<br>15<br>15   | <b><u>fg-a</u></b><br>5-14<br>6-19<br>4-7<br>4-10<br>3-8<br>1-2<br>0-1<br>2-7   | 3fg-α<br>0-0<br>1-4<br>0-0<br>0-1<br>2-6<br>1-1<br>0-0<br>2-5        | ft-a           0-0           1-2           3-3           0-0           0-0           0-0           3-4           2-3    | reb<br>8<br>11<br>2<br>2<br>3<br>1<br>7<br>0<br>5  | <b>ast</b><br>4<br>3<br>1<br>2<br>3<br>1<br>1<br>0         | <b>pf</b><br>4<br>3<br>0<br>4<br>5<br>1<br>3<br>1         | <b>tp</b><br>10<br>14<br>11<br>8<br>3<br>3<br>8               |  |
| Totals  | 200  | 25-68   | 6-17   | 9-12  | 39   | 15   | 21  | 65  |  |
| NOTRE D   | AME (  | 76)   |  |   |  |  |   |   |  |
| Player<br>Batteast<br>LaVere<br>Borton<br>Duffy<br>Gray<br>Allen<br>Erwin<br>Team<br>Totals | min           28           29           29           40           23           32           19           200 | fg-a           7-15           5-13           3-7           2-3           2-7           6-13           1-5           26-63 | 3fg-α<br>1-1<br>0-0<br>2-2<br>0-0<br>2-2<br>0-0<br>2-2<br>0-0<br>5-5 | ft-α           2-2           3-4           1-2           9-10           2-2           2-2           0-0           19-22 | reb<br>5<br>11<br>6<br>3<br>2<br>3<br>4<br>8<br>4<br>2<br>8<br>4<br>2<br>3<br>4<br>8<br>42 | <b>ast</b><br>7<br>0<br>1<br>7<br>2<br>3<br>1<br><b>21</b> | <b>pf</b><br>3<br>0<br>3<br>1<br>1<br>2<br>3<br><b>13</b> | <b>tp</b><br>17<br>13<br>7<br>15<br>6<br>16<br>2<br><b>76</b> |  |
| Duke  |  | 28  | 37   |   | 65   |  |   |   |  |

FG Pct: Duke 36.8, Notre Dame 41.3. 3-PT FG Pct: Duke 35.3, Notre Dame 100.0. FT Pct: Duke 75.0, Notre Dame 86.4. Turnovers: Duke 21, Notre Dame 16. Blocked Shots: Duke 11 (Bales 7), Notre Dame 6 (Borton 3). Steals: Duke 5 (Currie 4), Notre Dame 9 (Allen 3). Technical Foul: Erwin (ND). Attendance: 3,084.

# Game 4

#11/10 Notre Dame 66, #10/9 Ohio State 62 Sportsview.tv Preseason WNIT — Championship November 20, 2004 Joyce Center (Notre Dame, Ind.)

| OHIO | STATE | (62) |
|------|-------|------|
| UNIO | SINIT | (02) |

| OHIO STA  | TE (62   | 2)  |  |  |  |                                      |                                 |  |
|---|--|---|--|--|--|--------------------------------------|---------------------------------|--|
| Player  | min  | fg-a  | <u>3fg-α</u>   | ft-a   | reb  | ast                                  | pf                              | tp                                     |
| Munoz   | 21   | 3-4   | 0-0  | 0-2  | 2  | 1                                    | 3                               | 6                                      |
| Davenport   | 34   | 7-10  | 0-0  | 9-9  | 7  | 2                                    | 4                               | 23                                     |
| Hoskins   | 25   | 3-6   | 0-1  | 0-0  | 5  | 3                                    | 2                               | 6                                      |
| Wilburn   | 32   | 3-6   | 1-2  | 0-1  | 5  | 6                                    | 2                               | 7                                      |
| Matter  | 35   | 5-15  | 0-6  | 3-3  | 1  | 2                                    | 0                               | 13                                     |
| Howe  | 3  | 0-0   | 0-0  | 0-0  | 0  | 0                                    | 0                               | 0                                      |
| Battle  | 7  | 0-1   | 0-0  | 0-0  | 0  | 0                                    | 0                               | 0                                      |
| Packer  | 3  | 0-0   | 0-0  | 0-0  | 0  | 0                                    | 0                               | 0                                      |
| Dark  | 2  | 0-2   | 0-1  | 0-0  | 0  | 0                                    | 1                               | 0                                      |
| Allen   | 13   | 2-5   | 1-2  | 0-0  | 0  | 1                                    | 2                               | 5                                      |
| Blanton   | 9  | 0-0   | 0-0  | 0-0  | 2  | 0                                    | 2                               | 0                                      |
| Riley   | 16   | 0-3   | 0-0  | 2-2  | 4  | 0                                    | 4                               | 2                                      |
| Team  |  |   |  |  | 2  |                                      |                                 |  |
| Totals  | 200  | 23-52   | 2-12   | 14-17  | 28   | 15                                   | 20                              | 62                                     |
|   |  |   |  |  |  |                                      |                                 |  |
| NOTRE DA  | AME (  | 66)   |  |  |  |                                      |                                 |  |
| NOTRE D <i>i</i><br><u>Player</u>   | AME (<br><u>min</u>  | 66)<br><u>fg-α</u>  | <u>3fg-α</u>   | <u>ft-a</u>  | <u>reb</u>                                       | <u>ast</u>                           | pf                              | tp                                     |
|   | <u>min</u><br>38   |   | <u>3fg-α</u><br>0-2                                  | 10-12  | 4  | <u>ast</u><br>0                      | -3                              | <u>tp</u><br>32                        |
| <u>Player</u>   | min<br>38<br>22  | <u>fg-α</u>   |  | 10-12<br>1-2   |  | 0                                    | 3<br>3                          | 32<br>3                                |
| <b>Player</b><br>Batteast<br>LaVere<br>Borton   | min<br>38<br>22<br>23  | <u>fg-α</u><br>11-23<br>1-7<br>1-4                                    | 0-2  | 10-12<br>1-2<br>2-2                                    | 4<br>5<br>4                                      | 0<br>1<br>1                          | 3<br>3<br>3                     | 32<br>3<br>4                           |
| <b><u>Player</u></b><br>Batteast<br>LaVere  | min<br>38<br>22<br>23<br>40                                      | <u>fg-α</u><br>11-23<br>1-7<br>1-4<br>5-7                             | 0-2<br>0-0   | 10-12<br>1-2<br>2-2<br>2-2                             | 4<br>5<br>4<br>3                                 | 0<br>1<br>1<br>6                     | 3<br>3<br>3<br>2                | 32<br>3                                |
| Player<br>Batteast<br>LaVere<br>Borton<br>Duffy<br>Gray   | min<br>38<br>22<br>23<br>40<br>33                                | <u>fg-α</u><br>11-23<br>1-7<br>1-4<br>5-7<br>1-2                      | 0-2<br>0-0<br>0-0<br>3-4<br>0-0                      | 10-12<br>1-2<br>2-2<br>2-2<br>2-3                      | 4<br>5<br>4<br>3<br>6                            | 0<br>1<br>1<br>6<br>3                | 3<br>3<br>3<br>2<br>0           | 32<br>3<br>4<br>15<br>4                |
| Player<br>Batteast<br>LaVere<br>Borton<br>Duffy<br>Gray<br>Allen                                    | min<br>38<br>22<br>23<br>40<br>33<br>22                          | <b><u>fg-a</u></b><br>11-23<br>1-7<br>1-4<br>5-7<br>1-2<br>3-3        | 0-2<br>0-0<br>0-0<br>3-4                             | 10-12<br>1-2<br>2-2<br>2-2                             | 4<br>5<br>4<br>3<br>6<br>5                       | 0<br>1<br>1<br>6<br>3<br>1           | 3<br>3<br>2<br>0<br>2           | 32<br>3<br>4<br>15<br>4<br>6           |
| Player<br>Batteast<br>LaVere<br>Borton<br>Duffy<br>Gray   | min<br>38<br>22<br>23<br>40<br>33<br>22<br>9                     | <u>fg-α</u><br>11-23<br>1-7<br>1-4<br>5-7<br>1-2                      | 0-2<br>0-0<br>0-0<br>3-4<br>0-0                      | 10-12<br>1-2<br>2-2<br>2-2<br>2-3                      | 4<br>5<br>4<br>3<br>6<br>5<br>2                  | 0<br>1<br>1<br>6<br>3<br>1<br>0      | 3<br>3<br>2<br>0<br>2<br>3      | 32<br>3<br>4<br>15<br>4<br>6<br>2      |
| Player<br>Batteast<br>LaVere<br>Borton<br>Duffy<br>Gray<br>Allen                                    | min<br>38<br>22<br>23<br>40<br>33<br>22                          | <b><u>fg-a</u></b><br>11-23<br>1-7<br>1-4<br>5-7<br>1-2<br>3-3        | 0-2<br>0-0<br>0-0<br>3-4<br>0-0<br>0-0               | 10-12<br>1-2<br>2-2<br>2-2<br>2-3<br>0-0               | 4<br>5<br>4<br>3<br>6<br>5<br>2<br>1             | 0<br>1<br>1<br>6<br>3<br>1           | 3<br>3<br>2<br>0<br>2           | 32<br>3<br>4<br>15<br>4<br>6           |
| Player<br>Batteast<br>LaVere<br>Borton<br>Duffy<br>Gray<br>Allen<br>D'Amico<br>Erwin<br><b>Team</b> | min<br>38<br>22<br>23<br>40<br>33<br>22<br>9<br>13               | <b>fg-a</b><br>11-23<br>1-7<br>1-4<br>5-7<br>1-2<br>3-3<br>1-2<br>0-5 | 0-2<br>0-0<br>0-0<br>3-4<br>0-0<br>0-0<br>0-0<br>0-0 | 10-12<br>1-2<br>2-2<br>2-2<br>2-3<br>0-0<br>0-0<br>0-0 | 4<br>5<br>4<br>3<br>6<br>5<br>2<br>1<br><b>6</b> | 0<br>1<br>1<br>6<br>3<br>1<br>0<br>0 | 3<br>3<br>2<br>0<br>2<br>3<br>0 | 32<br>3<br>4<br>15<br>4<br>6<br>2<br>0 |
| Player<br>Batteast<br>LaVere<br>Borton<br>Duffy<br>Gray<br>Allen<br>D'Amico<br>Erwin                | min<br>38<br>22<br>23<br>40<br>33<br>22<br>9                     | <b>fg-a</b><br>11-23<br>1-7<br>1-4<br>5-7<br>1-2<br>3-3<br>1-2        | 0-2<br>0-0<br>0-0<br>3-4<br>0-0<br>0-0<br>0-0        | 10-12<br>1-2<br>2-2<br>2-2<br>2-3<br>0-0<br>0-0        | 4<br>5<br>4<br>3<br>6<br>5<br>2<br>1<br><b>6</b> | 0<br>1<br>1<br>6<br>3<br>1<br>0      | 3<br>3<br>2<br>0<br>2<br>3      | 32<br>3<br>4<br>15<br>4<br>6<br>2      |
| Player<br>Batteast<br>LaVere<br>Borton<br>Duffy<br>Gray<br>Allen<br>D'Amico<br>Erwin<br><b>Team</b> | min<br>38<br>22<br>23<br>40<br>33<br>22<br>9<br>13<br><b>200</b> | <b>fg-a</b><br>11-23<br>1-7<br>1-4<br>5-7<br>1-2<br>3-3<br>1-2<br>0-5 | 0-2<br>0-0<br>0-0<br>3-4<br>0-0<br>0-0<br>0-0<br>0-0 | 10-12<br>1-2<br>2-2<br>2-2<br>2-3<br>0-0<br>0-0<br>0-0 | 4<br>5<br>4<br>3<br>6<br>5<br>2<br>1<br><b>6</b> | 0<br>1<br>1<br>6<br>3<br>1<br>0<br>0 | 3<br>3<br>2<br>0<br>2<br>3<br>0 | 32<br>3<br>4<br>15<br>4<br>6<br>2<br>0 |

FG Pct: Ohio State 44.2, Notre Dame 43.4. **3-PT FG Pct:** Ohio State 16.7, Notre Dame 50.0. **FT Pct:** Ohio State 82.4, Notre Dame 81.0. **Turnovers:** Ohio State 16, Notre Dame 18. **Blocked Shots:** Ohio State 4 (Davenport 4), Notre Dame 8 (Batteast, LaVere 3). **Steals:** Ohio State 13 (Wilburn, Matter 3), Notre Dame 8. **Attendance:** 3,925.



Jacqueline Batteast lets out a scream of joy after her lastsecond blocked shot helped preserve a 66-62 Irish victory over No. 10/9 Ohio State in the Preseason WNIT championship game.

\_

92

# Game 5

#6/6 Notre Dame 69, Colorado State 47 November 22, 2004 Joyce Center (Notre Dame, Ind.)

# COLORADO STATE (47)

| COLORAD       | O STA | <b>XTE (47</b> | )            |             |     |            |    |    |
|---------------|-------|----------------|--------------|-------------|-----|------------|----|----|
| <b>Player</b> | min   | fg-α           | <u>3fg-α</u> | <u>ft-α</u> | reb | <u>ast</u> | pf | tp |
| Dennett       | 23    | Ū-3            | 0-0          | 1-2         | 5   | 0          | -1 | ī  |
| Thomas        | 25    | 6-11           | 0-0          | 0-0         | 10  | 1          | 2  | 12 |
| Hunter        | 28    | 3-10           | 1-4          | 0-0         | 2   | 2          | 2  | 7  |
| Espinoza      | 28    | 3-9            | 0-2          | 2-2         | 2   | 3          | 3  | 8  |
| Walseth       | 23    | 1-5            | 1-5          | 0-0         | 3   | 4          | 1  | 3  |
| Kramer        | 16    | 0-3            | 0-1          | 0-0         | 0   | 1          | 1  | 0  |
| Nohr          | 6     | 0-0            | 0-0          | 0-0         | 0   | 0          | 0  | 0  |
| O'Dwyer       | 22    | 1-2            | 0-1          | 0-0         | 1   | 0          | 4  | 2  |
| Tor-Agbidye   | 14    | 4-4            | 0-0          | 0-0         | 6   | 1          | 2  | 8  |
| Moulton       | 15    | 0-2            | 0-0          | 6-8         | 6   | 0          | 3  | 6  |
| Team          |       |                |              |             | 1   |            |    |    |
| Totals        | 200   | 18-49          | 2-13         | 9-12        | 36  | 12         | 19 | 47 |

#### **NOTRE DAME (69)**

| NOINE D               | ante ( | 09)         |              |             |          |     |    |           |
|-----------------------|--------|-------------|--------------|-------------|----------|-----|----|-----------|
| <b>Player</b>         | min    | <u>fq-α</u> | <u>3fq-a</u> | <u>ft-a</u> | reb      | ast | pf | <u>tp</u> |
| Batteast              | 30     | 4-12        | 0-0          | 6-9         | 9        | 7   | 0  | 14        |
| LaVere                | 20     | 3-8         | 0-1          | 1-2         | 6        | 1   | 2  | 7         |
| Borton                | 19     | 3-6         | 0-0          | 3-3         | 5        | 0   | 4  | 9         |
| Duffy                 | 36     | 4-9         | 1-4          | 6-6         | 1        | 5   | 1  | 15        |
| Gray                  | 21     | 1-4         | 1-1          | 0-0         | 2        | 0   | 2  | 3         |
| Allen                 | 31     | 2-7         | 0-1          | 2-2         | 4        | 1   | 0  | 6         |
| Powers                | 12     | 0-1         | 0-1          | 0-0         | 2        | 2   | 0  | 0         |
| Tsipis                | 3      | 0-0         | 0-0          | 0-0         | 0        | 0   | 0  | 0         |
| D'Amico               | 8      | 1-2         | 0-0          | 1-2         | 0        | 1   | 1  | 3         |
| Erwin                 | 20     | 6-9         | 0-0          | 0-2         | 2        | 1   | 3  | 12        |
| Team                  |        |             |              |             | 5        |     |    |           |
| Totals                | 200    | 24-58       | 2-8          | 19-26       | 36       | 18  | 13 | 69        |
| Colorado<br>Notre Dai |        | 23<br>31    | 24<br>38     | -           | 47<br>69 |     |    |           |
| Noire Dai             | ne     | 31          | 30           |             | 09       |     |    |           |

FG Pct: Colorado State 36.7, Notre Dame 41.4. 3-PT FG Pct: Colorado State 15.4, Notre Dame 25.0. FT Pct: Colorado State 75.0, Notre Dame 73.1. **Turnovers**: Colorado State 29, Notre Dame 16. **Blocked Shots**: Colorado State 2, Notre Dame 8. Steals: Colorado State 9, Notre Dame 20 (Duffy 7). Attendance: 5,115.

| Game   | 6          |             |              |             |        |            |        |         |  |  |  |  |  |  |
|--|------------|-------------|--------------|-------------|--------|------------|--------|---------|--|--|--|--|--|--|
|  | #6/6       | Notre       |              |             |        | 56         |        |         |  |  |  |  |  |  |
| November 26, 2004                              |            |             |              |             |        |            |        |         |  |  |  |  |  |  |
| Los Angeles Sports Arena (Los Angeles, Calif.) |            |             |              |             |        |            |        |         |  |  |  |  |  |  |
| NOTRE DAME (60)                                |            |             |              |             |        |            |        |         |  |  |  |  |  |  |
| <u>Player</u>                                  | <u>min</u> | <u>fg-α</u> | <u>3fg-α</u> | <u>ft-α</u> |        | <u>ast</u> | pf     | tp      |  |  |  |  |  |  |
| Batteast                                       | 39         | 7-20        | 0-0          | 4-4         | 5      | 4          | 2      | 18      |  |  |  |  |  |  |
| LaVere   | 19         | 1-5         | 0-0          | 0-1         | 5      | 0          | 3      | 2       |  |  |  |  |  |  |
| Borton   | 21<br>33   | 1-3<br>2-6  | 0-0<br>0-3   | 0-2<br>8-8  | 5<br>4 | 1<br>2     | 4<br>2 | 2<br>12 |  |  |  |  |  |  |
| Duffy<br>Gray                                  | 33<br>21   | 2-0<br>1-5  | 0-3          | 8-8<br>2-2  | 4<br>2 | 2          | 2      | 4       |  |  |  |  |  |  |
| Gaines   | 14         | 1-3         | 0-0          | 0-0         | 1      | 2          | 1      | 2       |  |  |  |  |  |  |
| Allen  | 23         | 2-3         | 0-0          | 2-4         | 4      | 1          | 3      | 6       |  |  |  |  |  |  |
| Powers   | 4          | 0-0         | 0-0          | 0-0         | Ô      | Ō          | õ      | õ       |  |  |  |  |  |  |
| D'Amico  | 7          | 2-2         | 0-0          | 1-1         | 3      | õ          | ĩ      | 5       |  |  |  |  |  |  |
| Erwin  | 19         | 4-5         | 0-0          | 1-2         | 3      | 0          | 2      | 9       |  |  |  |  |  |  |
| Team   |            |             |              |             | 4      |            |        |         |  |  |  |  |  |  |
| Totals   | 200        | 21-51       | 0-3          | 18-24       | 36     | 12         | 20     | 60      |  |  |  |  |  |  |
| <b>USC</b> (56)                                |            |             |              |             |        |            |        |         |  |  |  |  |  |  |
| <b>Player</b>                                  | min        | <u>fg-α</u> | <u>3fg-α</u> | <u>ft-α</u> | reb    | <u>ast</u> | pf     | tp      |  |  |  |  |  |  |
| Woodward                                       | 31         | 4-12        | 0-1          | 0-0         | 3      | 1          | 2      | 8       |  |  |  |  |  |  |
| Funn   | 25         | 6-9         | 0-0          | 1-5         | 7      | 0          | 2      | 13      |  |  |  |  |  |  |
| Gipson   | 26         | 4-8         | 0-0          | 4-5         | 9      | 0          | 3      | 12      |  |  |  |  |  |  |
| Hagiya   | 19         | 0-4         | 0-3          | 0-0         | 2      | 0          | 2      | 0       |  |  |  |  |  |  |
| Gnekow<br>LeNoir                               | 32<br>23   | 1-10<br>2-8 | 0-5<br>1-3   | 0-0<br>0-1  | 7<br>3 | 2<br>2     | 2<br>3 | 2<br>5  |  |  |  |  |  |  |
| Cameron  | 23         | 2-8<br>0-0  | 0-0          | 0-1         | 3      | 2<br>0     | 0      | 5<br>0  |  |  |  |  |  |  |
| Murphy   | 20         | 5-12        | 2-6          | 0-0         | 4      | 0          | 2      | 12      |  |  |  |  |  |  |
| laskowiak                                      | 6          | 0-2         | 0-1          | 0-0         | Ō      | ĩ          | Õ      | 0       |  |  |  |  |  |  |
| Kerr   | 16         | 1-1         | 0-0          | 2-5         | 2      | Ō          | 5      | 4       |  |  |  |  |  |  |
| Team   |            | -           |              | -           | 4      | -          | -      |         |  |  |  |  |  |  |
| Totals   | 200        | 23-66       | 3-19         | 7-17        | 42     | 6          | 21     | 56      |  |  |  |  |  |  |
| Notre Dan                                      | ne         | 29          | 31           | -           | 60     |            |        |         |  |  |  |  |  |  |
| USC  |            | 20          | 36           |             | 56     |            |        |         |  |  |  |  |  |  |

FG Pct: Notre Dame 41.2, USC 34.8. 3-PT FG Pct: Notre Dame 0.0, USC 15.8. FT Pct: Notre Dame 75.0, USC 41.2. Turnovers: Notre Dame 23, USC 25. Blocked Shots: Notre Dame 5, USC 0. Steals: Notre Dame 10 (Batteast 3), USC 10. Attendance: 3,085.



# Game 7

#3/3 Notre Dame 69, Valparaiso 59 November 30, 2004 **Athletics-Recreation Center (Valparaiso, Ind.) NOTRE DAME (69)** 

|  |  | -  |   |   |  |  |  |  |
|--|--|--|---|---|--|--|--|--|
| Player<br>Batteast<br>Erwin<br>Borton<br>Duffy<br>Gray<br>Gaines<br>Allen<br>Powers<br>D'Amico<br>Team | min<br>36<br>13<br>23<br>39<br>26<br>12<br>31<br>7<br>13 | <b>fg-a</b><br>9-19<br>2-5<br>2-4<br>6-13<br>3-8<br>0-2<br>1-4<br>0-0<br>1-3 | 3fg-α<br>1-2<br>0-0<br>0-0<br>2-6<br>0-0<br>0-0<br>0-0<br>0-0<br>0-0<br>0-0 | <b><u>ft-c</u></b><br>6-6<br>0-0<br>2-2<br>6-6<br>0-0<br>0-0<br>4-4<br>0-0<br>0-0 | reb<br>10<br>2<br>9<br>5<br>3<br>2<br>9<br>1<br>0<br>2 | <b>ast</b><br>1<br>0<br>1<br>4<br>3<br>0<br>2<br>0<br>0<br>0 | <b>pf</b><br>2<br>1<br>4<br>2<br>1<br>0<br>3<br>0<br>3 | <b>tp</b><br>25<br>4<br>6<br>20<br>6<br>0<br>6<br>0<br>2 |
| Totals   | 200  | 24-58  | 3-8   | 18-18   | 43   | 11   | 16   | 69   |
| VALPARA  | •  | •  |   |   | _  |  |  |  |
|  |  |  |   |   |  |  |  |  |
| <u>Player</u><br>Stangler<br>Braun<br>Rietema<br>Gutowski  | <u>min</u><br>40<br>36<br>27<br>39<br>29                 | fg-α<br>6-10<br>4-7<br>6-12<br>2-11<br>2-10                                  | 3fg-α<br>0-0<br>0-0<br>0-1<br>1-8<br>1-5                                    | <u>ft-α</u><br>2-2<br>3-4<br>4-6<br>2-2   | 5<br>5<br>3<br>5<br>2                                  | <u>αst</u><br>1<br>0<br>1<br>2<br>7                          | <b>pf</b><br>3<br>2<br>3<br>2                          | 14<br>14<br>11<br>16<br>7<br>7                           |
| Stangler<br>Braun<br>Rietema<br>Gutowski<br>Boone<br>Bechtold<br>Myers<br>Baugher                      | 40<br>36<br>27   | 6-10<br>4-7<br>6-12  | 0-0<br>0-0<br>0-1   | 2-2<br>3-4<br>4-6   | 5<br>5<br>3<br>5<br>2<br>0<br>0<br>3                   | 1<br>0<br>1  | 3<br>2<br>3  | 14<br>11<br>16   |
| Stangler<br>Braun<br>Rietema<br>Gutowski<br>Boone<br>Bechtold<br>Myers                                 | 40<br>36<br>27<br>39<br>39<br>2<br>13                    | 6-10<br>4-7<br>6-12<br>2-11<br>3-10<br>0-0<br>1-3                            | 0-0<br>0-0<br>0-1<br>1-8<br>1-5<br>0-0<br>0-2                               | 2-2<br>3-4<br>4-6<br>2-2<br>0-0<br>0-0<br>0-0                                     | 5<br>5<br>3<br>5<br>2<br>0<br>0<br>3<br>4              | 1<br>0<br>1<br>2<br>7<br>0<br>1                              | 3<br>2<br>3<br>2<br>4<br>1<br>0                        | 14<br>11<br>16<br>7<br>7<br>0<br>2                       |

FG Pct: Notre Dame 41.4, Valparaiso 41.1. 3-PT FG Pct: Notre Dame 37.5, Valparaiso 12.5. FT Pct: Notre Dame 100.0, Valparaiso 73.3. Turnovers: Notre Dame 10, Valparaiso 7. Blocked Shots: Notre Dame 3, Valparaiso 2. Steals: Notre Dame 6, Valparaiso 7. Attendance: 2,214.

# Game 8

#15/15 Michigan St. 82, #3/3 Notre Dame 73 (OT) December 2, 2004 Joyce Center (Notre Dame, Ind.)

| Player<br>Dwyer<br>Shimek<br>Roehrig<br>Haynie<br>Bowen<br>Davidson<br>Haynes<br>Lucas-Perry                            | min<br>15<br>43<br>34<br>40<br>45<br>1<br>31<br>13   | <b>fg-a</b><br>2-3<br>3-11<br>4-12<br>6-10<br>6-15<br>0-0<br>2-11<br>1-5  | <b><u>3fg-α</u></b><br>0-1<br>1-3<br>0-0<br>2-2<br>1-4<br>0-0<br>0-4<br>1-3                      | <b><u>ft-a</u></b><br>5-6<br>2-2<br>6-7<br>3-3<br>10-11<br>0-0<br>3-4<br>0-0  | reb<br>2<br>13<br>9<br>10<br>5<br>0<br>5<br>1                            | <b>ast</b><br>0<br>2<br>3<br>5<br>2<br>0<br>2<br>0<br>2<br>0              | <b>pf</b><br>0<br>3<br>4<br>5<br>2<br>0<br>4<br>3                   | <b>tp</b><br>9<br>9<br>14<br>17<br>23<br>0<br>7<br>3                               |
|---|--|---|--|---|--|---|---|--|
| Bannister<br>Team   | 3  | 0-0   | 0-0  | 0-0   | 0<br>9   | 0   | 0   | 0  |
| Totals  | 225  | 24-67   | 5-17   | 29-33   |  | 14  | 21  | 82   |
| NOTRE DA  | ME (   | 73)   |  |   |  |   |   |  |
| Player<br>Batteast<br>Erwin<br>Borton<br>Duffy<br>Gray<br>Gaines<br>Allen<br>Powers<br>D'Amico<br>Team<br><b>Totals</b> | min           44           28           33           45           35           10           23           4           3           225 | fg-a           6-25           9-15           3-8           5-13           1-5           0-2           1-2           0-0           0-2           25-72 | 3fg-a<br>0-2<br>0-0<br>0-0<br>3-6<br>0-0<br>0-0<br>0-0<br>0-0<br>0-0<br>0-0<br>0-0<br><b>3-8</b> | ft-a           4-4           2-5           3-4           6-8           0-0           5-6           0-0           5-6           0-0           2-0           2-27 | reb<br>9<br>5<br>9<br>5<br>4<br>0<br>5<br>0<br>2<br>4<br>4<br><b>4</b> 3 | <b>ast</b><br>4<br>0<br>2<br>0<br>4<br>2<br>3<br>0<br>0<br>0<br><b>15</b> | <b>pf</b><br>3<br>5<br>2<br>3<br>2<br>1<br>5<br>0<br>1<br><b>22</b> | <b>tp</b><br>16<br>20<br>9<br>19<br>2<br>0<br>7<br>0<br>0<br>7<br>0<br>0<br>7<br>3 |
| Michigan<br>Notre Dan   |  | 41<br>30  | 29<br>40   | 12<br>3   | -  | 82<br>73  |   |  |

FG Pct: Michigan State 35.8, Notre Dame 34.7. **3.PT FG Pct:** Michigan State 29.4, Notre Dame 37.5. **FT Pct:** Michigan State 87.9, Notre Dame 74.1. **Turnovers:** Michigan State 20, Notre Dame 16. **Blocked Shots:** Michigan State 2, Notre Dame 12 (Borton 6). **Steels:** Michigan State 12 (Haynie, Bowen 4), Notre Dame 9 (Erwin 3). **Attendance:** 5,544.

# 2004-05

**Box Scores** 

In a late November win at Valparaiso, Megan Duffy dropped in 20 points and made all six of her free throws, part of a schoolrecord 18-for-18 effort at the foul line.

2004-05 K Box Scores

> Jacqueline Batteast's three-pointer as time expired gave Notre Dame a heart-stopping 50-47 victory at Marquette. It was the only trey of the afternoon for the Irish.



#### Game 9

#7/5 Notre Dame 65, Dayton 39 December 9, 2004 University of Dayton Arena (Dayton, Ohio)

| NOTRE DAME (65)  |   |  |   |  |  |  |   |  |  |  |  |
|--|---|--|---|--|--|--|---|--|--|--|--|
| Player<br>Batteast<br>Erwin<br>Borton<br>Duffy<br>Gray<br>Gaines<br>Allen<br>Powers<br>Tsipis<br>D'Amico<br>Team   | min<br>32<br>21<br>20<br>33<br>19<br>16<br>16<br>20<br>4<br>19                                  | <b><u>fg-a</u></b><br>3-4<br>0-4<br>3-4<br>2-6<br>4-10<br>1-3<br>7-12<br>1-7<br>0-0<br>6-8                                     | 3ig-a<br>0-1<br>0-0<br>1-2<br>0-0<br>0-0<br>0-1<br>0-2<br>0-0<br>0-0<br>0-0   | ft-α           1-2           0-0           2-4           0-0           4-4           3-4           0-0           0-0           0-0           0-1   | <b>reb</b><br>7<br>6<br>4<br>2<br>1<br>1<br>2<br>6<br>0<br>4<br>3                                  | <b>ast</b><br>0<br>1<br>0<br>5<br>2<br>0<br>2<br>3<br>1<br>0   | <b>pf</b><br>1<br>4<br>2<br>2<br>0<br>2<br>2<br>0<br>0<br>2<br>2<br>0<br>0<br>2                               | <b>tp</b><br>7<br>0<br>8<br>5<br>12<br>5<br>14<br>2<br>0<br>12                                     |  |  |  |
| Totals   | 200   | 27-58  | 1-6   | 10-15  | 36   | 14   | 15  | 65   |  |  |  |
| DAYTON   | (39)  |  |   |  |  |  |   |  |  |  |  |
| Player<br>Wright<br>Strong<br>Cape<br>Ramsey<br>Williams<br>Lund<br>Holterman<br>Armstrong<br>Cloxton<br>DeWitt<br>Butter<br>Butms<br>Peterink<br>Oakland<br>Team<br><b>Totals</b> | min<br>32<br>22<br>9<br>9<br>30<br>3<br>21<br>13<br>25<br>1<br>11<br>6<br>2<br>16<br><b>200</b> | <b>fg-a</b><br>8-17<br>0-2<br>0-1<br>0-2<br>3-9<br>0-3<br>1-1<br>0-0<br>0-9<br>0-1<br>2-4<br>0-0<br>0-0<br>1-3<br><b>15-52</b> | 3fg-α<br>0-0<br>0-2<br>0-0<br>0-1<br>1-4<br>0-1<br>0-0<br>0-0<br>0-5<br>0-1<br>0-0<br>0-0<br>0-0<br>0-0<br>0-0<br>0-0<br>1-14 | ft-c           3-4           1-2           0-0           2-2           0-0           2-2           0-0 | <b>reb</b><br>6<br>4<br>1<br>3<br>4<br>0<br>2<br>0<br>4<br>1<br>2<br>2<br>0<br>2<br>4<br><b>35</b> | ast           0           1           2           0           0           0           1           4           0           0           0           0           0           0           0           0           0           11 | <b>pf</b><br>2<br>2<br>1<br>1<br>0<br>0<br>2<br>0<br>0<br>0<br>2<br>0<br>0<br>2<br>2<br>1<br>2<br>1<br>2<br>1 | <b>tp</b><br>19<br>1<br>0<br>9<br>0<br>4<br>0<br>0<br>4<br>0<br>0<br>4<br>0<br>0<br>2<br><b>39</b> |  |  |  |
|  |   |  |   | 0-10   |  |  |   | 00   |  |  |  |
| Notre Dame<br>Dayton   |   | 22<br>14   | 43<br>25  | -  | 65<br>39   |  |   |  |  |  |  |

FG Pct: Notre Dame 46.6, Dayton 28.8. **3-PT FG Pct:** Notre Dame 16.7, Dayton 7.1. FT Pct: Notre Dame 66.7, Dayton 80.0. Turnovers: Notre Dame 16, Dayton 26. Blocked Shots: Notre Dame 2, Dayton 5 (Wright 3), Steals: Notre Dame 8 (Duffy 4), Dayton 5. Attendance: 2,517.

# Game 10

#7/5 Notre Dame 72, Washington 58 December 11, 2004 Joyce Center (Notre Dame, Ind.)

| WASHING   | TON (   | (58)   |   |   |   |   |  |  |
|---|---|--|---|---|---|---|--|--|
| Player<br>Bell<br>Watson<br>Hicks<br>Burt<br>O'Neill<br>Craddock<br>Florence<br>Banks<br>Castro<br>Clark<br>O'Hara<br>Plouffe | <b>min</b><br>26<br>25<br>21<br>33<br>28<br>10<br>12<br>16<br>5<br>2<br>17<br>5 | <b>fg-a</b><br>4-10<br>4-11<br>2-6<br>5-10<br>2-5<br>0-3<br>0-1<br>2-7<br>0-2<br>0-0<br>2-6<br>0-1 | 3fg-a<br>0-0<br>0-2<br>0-1<br>3-7<br>2-5<br>0-2<br>0-0<br>0-2<br>0-1<br>0-0<br>0-0<br>0-0<br>0-0<br>0-0 | ft-cr           0-0           0-1           2-2           3-3           0-0           0-1           2-2           3-3           0-0           0-1           2-3           0-0           0-1           2-3           0-0           0-1           2-3           0-0           0-1           2-3           0-0           0-1           2-3           0-0           0-0           4-4           0-0 | 6<br>1<br>4<br>3<br>4<br>1<br>0<br>2<br>2<br>0<br>2<br>0    | <b>ast</b><br>1<br>3<br>1<br>3<br>0<br>2<br>1<br>2<br>1<br>0<br>0 | <b>pf</b><br>4<br>0<br>1<br>3<br>2<br>1<br>2<br>0<br>0<br>3<br>0 | <b>tp</b><br>8<br>6<br>16<br>6<br>0<br>6<br>0<br>8<br>0    |
| Team<br><b>Totals</b>   | 200   | 21-62  | 5-20  | 11-14   | 3<br>28   | 17  | 16   | 58   |
| NOTRE DA  | AME (   | 72)  |   |   |   |   |  |  |
| Player<br>Batteast<br>Erwin<br>Borton<br>Duffy<br>Gray<br>Gaines<br>Allen<br>Powers<br>D'Amico<br>Team<br><b>Totals</b>       | min<br>32<br>34<br>26<br>39<br>31<br>15<br>17<br>2<br>4                         | <b>fg-a</b><br>7-13<br>9-9<br>5-7<br>2-5<br>5-6<br>0-3<br>1-4<br>0-0<br>0-1                        | 3fg-a<br>0-0<br>0-0<br>0-0<br>0-2<br>0-0<br>0-0<br>0-1<br>0-0<br>0-0<br>0-0                             | <b>ft-cr</b><br>3-5<br>6-9<br>0-0<br>2-2<br>1-2<br>2-2<br>0-0<br>0-0<br>0-0<br>0-0  | reb<br>10<br>7<br>3<br>4<br>5<br>0<br>3<br>0<br>1<br>5<br>5 | <b>ast</b><br>4<br>2<br>2<br>10<br>2<br>4<br>1<br>0<br>0          | <b>pf</b><br>4<br>3<br>4<br>1<br>0<br>2<br>4<br>0<br>1           | <b>tp</b><br>17<br>24<br>10<br>6<br>11<br>2<br>2<br>0<br>0 |
| Totals  | 200   | 29-48  | 0-3   | 14-20   | 38  | 25  | 19   | 72   |

FG Pct: Washington 33.9, Notre Dame 60.4. **3-PT FG Pct:** Washington 25.0, Notre Dame 0.0. **FT Pct:** Washington 78.6, Notre Dame 70.0. **Turnovers**: Washington 14, Notre Dame 20. **Blocked Shots:** Washington 3, Notre Dame 1. **Steals**: Washington 10 (Burt 4), Notre Dame 10 (Duffy 3). **Attendance**: 5,407.

# Game 11

#### #7/5 Notre Dame 50, Marquette 47 December 19, 2004 Al McGuire Center (Milwaukee, Wis.)

#### NOTRE DAME (50)

| NOTAL DE   |   | ,  |   |   |   |  |   |  |
|--|---|--|---|---|---|--|---|--|
| Player<br>Batteast<br>Erwin<br>Borton<br>Duffy<br>Gray<br>Gaines<br>Allen<br>Powers<br>D'Amico<br>Team               | min           40           26           22           39           22           12           15           17           7 | <b>fg-a</b><br>9-16<br>1-5<br>1-1<br>1-7<br>2-5<br>0-2<br>1-5<br>1-3<br>0-2          | 3fg-α<br>1-3<br>0-0<br>0-2<br>0-0<br>0-0<br>0-0<br>0-0<br>0-1<br>0-0  | ft-cz           8-8           0-0           1-2           3-4           1-2           2-2           2-2           0-0           0-0           0-0 | reb<br>10<br>3<br>2<br>2<br>3<br>2<br>2<br>2<br>2<br>0<br>5           | <b>ast</b><br>3<br>1<br>1<br>3<br>2<br>0<br>0<br>1<br>0  | <b>pf</b><br>2<br>4<br>4<br>0<br>1<br>1<br>3<br>1<br>4              | <b>tp</b><br>27<br>2<br>3<br>5<br>5<br>2<br>4<br>2<br>0  |
| Totals   | 200   | 16-46  | 1-6   | 17-20   | 31  | 11   | 20  | 50   |
| MARQUET  | 'TE (4  | 7)   |   |   |   |  |   |  |
| Diaman   |   |  | 26  | <i>t</i> 1  |   |  |   | <b>.</b>   |
| Player<br>Osagie<br>McCullough<br>Quaye<br>Kieger<br>Kamm<br>Shirley<br>Kovalenko<br>Juedes<br>Team<br><b>Totals</b> | min           26           29           40           26           6           19           25                           | <b>fg-a</b><br>0-2<br>1-4<br>6-20<br>2-9<br>3-6<br>0-0<br>2-8<br>2-7<br><b>16-56</b> | 3íg-a<br>0-0<br>0-1<br>1-3<br>1-3<br>1-3<br>0-0<br>0-0<br>1-5<br>4-15 | ft-a           0-2           0-0           7-11           2-2           0-0           0-0           2-4           0-0           11-19             | <b>reb</b><br>7<br>3<br>8<br>4<br>2<br>1<br>6<br>6<br>10<br><b>47</b> | ast         0           1         2           6         0           0         1           3         13 | <b>pf</b><br>2<br>3<br>4<br>1<br>4<br>1<br>1<br>1<br>1<br><b>17</b> | tp<br>0<br>2<br>20<br>7<br>7<br>0<br>6<br>5<br><b>47</b> |

FG Pct: Notre Dame 34.8, Marquette 28.6. **3-PT FG Pct:** Notre Dame 16.7, Marquette 26.7. FT Pct: Notre Dame 85.0, Marquette 57.9. Turnovers: Notre Dame 13, Marquette 19. Blocked Shots: Notre Dame 6 (Borton 3), Marquette 3. **Steals**: Notre Dame 11 (Duffy 7), Marquette 5 (Osagie 3). **Attendance**: 2,573.

## Game 12

#### #6/4 Notre Dame 73, Northern Illinois 49 December 30, 2004 Convocation Center (DeKalb, Ill.)

| NOTRE DAME (73)         |       |            |          |       |          |     |    |        |  |  |  |  |
|-------------------------|-------|------------|----------|-------|----------|-----|----|--------|--|--|--|--|
| Player                  | min   | fg-a       | 3fg-α    | ft-a  | reb      | ast | pf | tp     |  |  |  |  |
| Batteast                | 30    | 8-12       | 1-1      | 4-4   | 3        | 2   | 3  | 21     |  |  |  |  |
| Erwin                   | 17    | 2-6        | 0-0      | 2-3   | 3        | 2   | 4  | 6      |  |  |  |  |
| Borton                  | 23    | 1-2        | 0-0      | 4-4   | 4        | 4   | 3  | 6      |  |  |  |  |
| Duffy                   | 25    | 3-8        | 2-5      | 1-2   | 2        | 1   | 3  | 9      |  |  |  |  |
| Gray                    | 25    | 3-6        | 0-0      | 0-0   | 5        | 0   | 0  | 6      |  |  |  |  |
| Gaines                  | 27    | 4-6        | 0-0      | 4-5   | 7        | 2   | 2  | 12     |  |  |  |  |
| Allen                   | 19    | 2-4        | 0-0      | 1-1   | 5        | 2   | 3  | 5      |  |  |  |  |
| Powers                  | 12    | 1-1        | 0-0      | 0-0   | 1        | 1   | 0  | 2<br>2 |  |  |  |  |
| Tsipis                  | 4     | 0-1        | 0-0      | 2-2   | 0        | 0   | 0  | 2      |  |  |  |  |
| D'Amico                 | 9     | 0-1        | 0-0      | 2-4   | 3        | 1   | 4  | 2      |  |  |  |  |
| LaVere                  | 9     | 1-2        | 0-0      | 0-0   | 1        | 0   | 0  | 2      |  |  |  |  |
| Teαm                    |       |            |          |       | 1        |     |    |        |  |  |  |  |
| Totals                  | 200   | 25-49      | 3-6      | 20-25 | 35       | 15  | 22 | 73     |  |  |  |  |
| NORTHER                 | N ILL | INOIS      | (49)     |       |          |     |    |        |  |  |  |  |
| <u>Player</u>           | min   | fg-a       | 3fq-α    | ft-a  | reb      | αst | pf | tp     |  |  |  |  |
| Wilson                  | 11    | 0-3        | 0-0      | 0-0   | 1        | 1   | 2  | Ō      |  |  |  |  |
| Wiener                  | 33    | 4-9        | 0-0      | 6-9   | 3        | 3   | 5  | 14     |  |  |  |  |
| Williamson              | 18    | 0-5        | 0-2      | 0-0   | 6        | 0   | 2  | 0      |  |  |  |  |
| Raymond                 | 39    | 2-14       | 1-9      | 10-12 | 8        | 2   | 2  | 15     |  |  |  |  |
| Basic                   | 37    | 3-12       | 3-7      | 0-0   | 4        | 1   | 2  | 9      |  |  |  |  |
| Uptmor                  | 22    | 2-3        | 0-0      | 1-2   | 3        | 0   | 4  | 5      |  |  |  |  |
| Sillar                  | 15    | 0-2        | 0-1      | 0-0   | 0        | 1   | 1  | 0      |  |  |  |  |
| Lowe                    | 13    | 1-3        | 0-0      | 2-2   | 4        | 0   | 1  | 4      |  |  |  |  |
| Verdegan                | 12    | 1-4        | 0-3      | 0-0   | 3        | 2   | 1  | 2      |  |  |  |  |
| Team                    |       |            |          |       | 4        |     |    |        |  |  |  |  |
| Totals                  | 200   | 13-55      | 4-22     | 19-25 | 36       | 10  | 20 | 49     |  |  |  |  |
| Notre Dan<br>Northern I |       | 36<br>s 26 | 37<br>23 | :     | 73<br>49 |     |    |        |  |  |  |  |

FG Pct: Notre Dame 51.0, Northern Illinois 23.6. **3-PT FG Pct:** Notre Dame 50.0, Northern Illinois 18.2. FT Pct: Notre Dame 80.0, Northern Illinois 76.0. **Turnovers**: Notre Dame 18, Northern Illinois 18. **Blocked Shots**: Notre Dame 5 (D'Amico 3), Northern Illinois 4. **Steats**: Notre Dame 12 (Borton 3), Northern Illinois 12 (Williamson 4). **Attendance**: 2,149.



# Game 13

## #6/4 Notre Dame 54, Seton Hall 33 January 2, 2005 Joyce Center (Notre Dame, Ind.)

## ON HALL (33)

| SETON HI      | <b>агг</b> (з | 3)          |              |             |     |            |    |    |
|---------------|---------------|-------------|--------------|-------------|-----|------------|----|----|
| <u>Player</u> | min           | <u>fg-α</u> | <u>3fg-α</u> | <u>ft-a</u> | reb | <u>ast</u> | pf | tp |
| Blake         | 22            | Ū-4         | 0-0          | 2-4         | 9   | 1          | 4  | 2  |
| Costello      | 23            | 1-3         | 0-0          | 0-0         | 3   | 0          | 1  | 2  |
| Carroll       | 25            | 1-13        | 1-7          | 0-0         | 5   | 1          | 2  | 3  |
| Korpivaara    | 35            | 3-9         | 1-2          | 0-0         | 7   | 1          | 1  | 7  |
| Bush          | 33            | 3-9         | 0-0          | 0-0         | 6   | 4          | 3  | 6  |
| Ellis         | 13            | 1-6         | 1-3          | 0-0         | 2   | 0          | 2  | 3  |
| Labadie       | 3             | 0-0         | 0-0          | 0-0         | 1   | 0          | 0  | 0  |
| Sullivan      | 3             | 0-0         | 0-0          | 0-0         | 0   | 0          | 1  | 0  |
| Harris        | 19            | 1-3         | 0-0          | 2-2         | 6   | 2          | 2  | 4  |
| Shutz         | 11            | 1-3         | 0-1          | 0-0         | 1   | 0          | 1  | 2  |
| Phillip       | 13            | 1-4         | 0-0          | 2-2         | 3   | 0          | 1  | 4  |
| Team          |               |             |              |             | 7   |            |    |    |
| Totals        | 200           | 12-54       | 3-13         | 6-8         | 50  | 9          | 18 | 33 |
| NOTRE D       | AME (         | 54)         |              |             |     |            |    |    |

| NOTHE  | DULUE (* | J=2) |
|--------|----------|------|
| Plaver | min      | fa-  |

| Player min |     | <u>1g-a</u> | 31 <b>g-a</b> | <u>1t-a</u> | reb | ast | pi | tp |
|------------|-----|-------------|---------------|-------------|-----|-----|----|----|
| Batteast   | 36  | 8-13        | 0-1           | 2-6         | 7   | 2   | 1  | 18 |
| Erwin      | 23  | 2-7         | 0-0           | 2-2         | 8   | 1   | 0  | 6  |
| Borton     | 26  | 2-4         | 0-0           | 0-2         | 1   | 1   | 2  | 4  |
| Duffy      | 32  | 3-11        | 1-6           | 3-3         | 4   | 3   | 0  | 10 |
| Gray       | 15  | 0-6         | 0-0           | 0-2         | 4   | 2   | 0  | 0  |
| Gaines     | 17  | 0-4         | 0-0           | 0-0         | 1   | 2   | 3  | 0  |
| Allen      | 24  | 1-4         | 0-1           | 6-8         | 3   | 2   | 0  | 8  |
| Powers     | 3   | 0-0         | 0-0           | 0-0         | 1   | 0   | 0  | 0  |
| Tsipis     | 2   | 0-1         | 0-0           | 0-0         | 0   | 0   | 0  | 0  |
| D'Āmico    | 3   | 1-1         | 0-0           | 0-0         | 1   | 0   | 1  | 2  |
| LaVere     | 19  | 3-4         | 0-0           | 0-1         | 3   | 2   | 3  | 6  |
| Team       |     |             |               |             | 2   |     |    |    |
| Totals     | 200 | 20-55       | 1-8           | 13-24       | 35  | 15  | 10 | 54 |
| Seton Hall |     | 14          | 19            | -           | 33  |     |    |    |
| Notre Dame |     | 30          | 24            |             | 54  |     |    |    |

FG Pct: Seton Hall 22.2, Notre Dame 36.4. **3-PT FG Pct:** Seton Hall 23.1, Notre Dame 12.5. **FT Pct:** Seton Hall 75.0, Notre Dame 54.2. **Turnovers**: Seton Hall 24, Notre Dame 8. **Blocked Shots**: Seton Hall 2, Notre Dame 2. **Steals**: Seton Hall 8 (Bush, Ellis 3), Notre Dame 14 (Duffy 6). **Attendance**: 6,188.

## Game 14

| #4/3 Notre Dame 75, Syracuse 58<br>January 5, 2005  |   |  |   |  |   |  |   |   |  |  |  |
|---|---|--|---|--|---|--|---|---|--|--|--|
| Joyce Center (Notre Dame, Ind.)   |   |  |   |  |   |  |   |   |  |  |  |
| SYRACUSE (58)   |   |  |   |  |   |  |   |   |  |  |  |
| Player<br>Adamson<br>Nwagbo<br>Ellerbe<br>Richter<br>Kohn<br>Sipaviciute<br>Coleman<br>Harbut<br>Riley<br>Team                              | min<br>40<br>17<br>12<br>34<br>36<br>23<br>31<br>3<br>4   | <b>fg-a</b><br>5-21<br>1-1<br>0-4<br>6-16<br>4-10<br>4-8<br>2-8<br>0-1<br>0-1                                      | <b>3fg-a</b><br>0-4<br>0-0<br>5-12<br>3-8<br>0-0<br>1-5<br>0-0<br>0-0                     | ft-α           0-0           2-4           0-0           0-0           0-0           0-0           0-0           0-0           0-0           0-0           0-0           0-0           0-0           0-0           0-0           0-0           0-0           0-0           0-0           0-0           0-0 | reb<br>6<br>7<br>1<br>3<br>1<br>4<br>4<br>0<br>2<br>9                               | <b>ast</b><br>2<br>0<br>2<br>2<br>0<br>0<br>7<br>1<br>1                              | <b>pf</b><br>3<br>1<br>0<br>4<br>2<br>5<br>3<br>0<br>0                      | <b>tp</b><br>10<br>4<br>0<br>17<br>11<br>9<br>7<br>0<br>0                         |  |  |  |
| Totals  | 200   | 22-70  | 9-29  | 5-8  | 37  | 15   | 18  | 58  |  |  |  |
| NOTRE DA  | AME (   | 75)  |   |  |   |  |   |   |  |  |  |
| Player<br>Batteast<br>Erwin<br>Borton<br>Duffy<br>Gray<br>Gaines<br>Allen<br>Powers<br>Tsipis<br>D'Amico<br>LaVere<br>Team<br><b>Totals</b> | min           28           21           22           39           32           15           16           9           1           11           6 | <b><u>fg-a</u></b><br>5-13<br>1-2<br>6-7<br>6-11<br>6-12<br>0-0<br>0-4<br>0-2<br>0-0<br>2-5<br>0-0<br><b>26-56</b> | 3ig-a<br>1-2<br>0-0<br>0-0<br>3-6<br>0-0<br>0-0<br>0-0<br>0-2<br>0-0<br>0-0<br>0-0<br>0-0 | ft-α           4-4           3-6           5-6           2-2           5-7           0-0           0-0           0-0           0-0           0-0           0-0           0-0           19-25   | <b>reb</b><br>7<br>7<br>6<br>3<br>7<br>3<br>3<br>1<br>0<br>2<br>2<br>4<br><b>45</b> | <b>ast</b><br>4<br>0<br>3<br>6<br>4<br>2<br>1<br>0<br>0<br>1<br>1<br>1<br>2 <b>2</b> | <b>pf</b><br>1<br>2<br>3<br>2<br>0<br>0<br>0<br>0<br>0<br>0<br>2<br>0<br>10 | <b>tp</b><br>15<br>5<br>17<br>17<br>17<br>0<br>0<br>0<br>0<br>4<br>0<br><b>75</b> |  |  |  |
| Syracuse<br>Notre Dan   | ıe  | 25<br>39   | 33<br>36  | :  | 58<br>75  |  |   |   |  |  |  |

FG Pct: Syracuse 31.4, Notre Dame 46.4. **3-PT FG Pct:** Syracuse 31.0, Notre Dame 40.0. FT Pct: Syracuse 62.5, Notre Dame 76.0. Turnovers: Syracuse 15, Notre Dame 17. Blocked Shots: Syracuse 5 (Sipaviciute 4), Notre Dame 3. Steals: Syracuse 9 (Siphter 4) Notre Dame 8. Therefore 5. Stracuse 9 (Richter 4), Notre Dame 8. Attendance: 5,173.



Game 15

**NOTRE DAME (54)** 

(McManus 3). Attendance: 1,759.

24

25

<u>Player</u>

Batteast

Erwin

Borton

Duffy

Gray Gaines

Allen

Powers

LaVere

Team

Totals

<u>Player</u>

Rediger

Viani

Adamshick

Hilgenberg

McManus

Dessart Mager

Notre Dame

Villanova

Witman

Levitsky

Team

Totals

Suez

VILLANOVA (59)

D'Amico

30

34 ---59

FG Pct: Notre Dame 44.2, Villanova 39.6. 3-PT FG Pct: Notre

Dame 100.0, Villanova 25.0. **FT Pct:** Notre Dame 73.7, Villanova 68.4. **Turnovers**: Notre Dame 20, Villanova 10. **Blocked Shots**: Notre Dame 4, Villanova 5. **Steals**: Notre Dame 6, Villanova 9

54

| ne   | 15  |  |   |  |  |  |  |   | Game  | 16  |   |   |   |  |  |
|--|---|--|---|--|--|--|--|---|---|---|---|---|---|--|--|
| Villanova 59, #4/3 Notre Dame 54<br>January 9, 2005<br>The Pavilion (Villanova, Pa.) |   |  |   |  |  |  |  |   | #16/16<br>J   |   |   | ary 1   | 2, 20   | 05   |  |
| D  | ME (  | 54)  |   |  |  |  |  |   | CONNECT   | ICUT  | (67)  |   |   |  |  |
| 1  | min<br>36<br>9<br>37<br>40<br>35<br>7<br>14<br>2<br>2<br>18 | <b>fg-a</b><br>8-18<br>0-0<br>6-8<br>0-2<br>3-8<br>0-0<br>1-2<br>0-0<br>0-0<br>1-5         | 3fg-a<br>2-2<br>0-0<br>0-0<br>0-0<br>0-0<br>0-0<br>0-0<br>0-0<br>0-0<br>0-0 | <b>fi-a</b><br>4-6<br>3-4<br>5-6<br>2-3<br>0-0<br>0-0<br>0-0<br>0-0<br>0-0<br>0-0<br>0-0<br>0-0  | reb<br>6<br>1<br>5<br>3<br>4<br>0<br>4<br>0<br>1<br>2<br>7 | <b>ast</b><br>2<br>1<br>0<br>7<br>0<br>0<br>1<br>0<br>0<br>0 | <b>pf</b><br>5<br>4<br>3<br>2<br>1<br>0<br>0<br>0<br>3 | <b>tp</b><br>22<br>3<br>17<br>2<br>6<br>0<br>2<br>0<br>0<br>2 | Player<br>Houston<br>Strother<br>Moore<br>Valley<br>Wolff<br>Swanier<br>Sadiq<br>Battle<br>Crockett<br>Thomas<br>Team | min<br>31<br>37<br>37<br>8<br>15<br>9<br>1<br>23<br>8<br>31 | <b><u>fg-a</u></b><br>8-15<br>4-17<br>4-9<br>0-3<br>0-1<br>0-1<br>0-1<br>0-0<br>6-8<br>0-1<br>3-7 | 3fg-α<br>0-0<br>3-12<br>0-0<br>0-3<br>0-1<br>0-0<br>0-0<br>0-0<br>0-0<br>0-0<br>2-4 | <b>ft-a</b><br>3-7<br>2-2<br>0-0<br>0-0<br>2-2<br>0-0<br>0-0<br>3-6<br>0-0<br>2-2                 | reb<br>5<br>3<br>9<br>1<br>2<br>1<br>0<br>6<br>2<br>3<br>5 |  |
|  | 200   | 19-43  | 2-2   | 14-19  | 33   | 11   | 18   | 54  | Totals  | 200   | 25-62   | 5-20  | 12-19   | 37   |  |
| VOR  | <b>A</b> (59  | )  |   |  |  |  |  |   | NOTRE DA  | AME (   | 50)   |   |   |  |  |
| ick<br>erg<br>1s<br>lagen  | min<br>33<br>40<br>18<br>8<br>35<br>32<br>8<br>8<br>22<br>4 | <b><u>fg-a</u></b><br>2-8<br>11-23<br>1-4<br>0-0<br>1-4<br>1-4<br>1-4<br>0-3<br>5-7<br>0-0 | 3ig-a<br>1-3<br>2-8<br>0-0<br>0-0<br>0-2<br>1-3<br>0-0<br>0-0<br>0-0<br>0-0 | fil-cr           0-0           1-5           4-6           0-0           0-0           4-4           0-0           4-4           0-0           4-4           0-0 | reb<br>5<br>5<br>2<br>0<br>1<br>3<br>3<br>2<br>0<br>6      | <b>ast</b><br>3<br>1<br>1<br>0<br>4<br>2<br>0<br>0<br>0<br>0 | <b>pf</b><br>3<br>4<br>0<br>1<br>0<br>3<br>0           | 5<br>25<br>6<br>0<br>2<br>7<br>0<br>14<br>0                   | Player<br>Batteast<br>Erwin<br>Borton<br>Duffy<br>Gray<br>Gaines<br>Allen<br>LaVere<br>Team<br><b>Totals</b>          | min<br>34<br>19<br>29<br>40<br>21<br>11<br>28<br>18<br>200  | <b><u>fg-a</u></b><br>2-12<br>3-6<br>3-5<br>3-9<br>1-5<br>0-2<br>4-6<br>4-7<br><b>20-52</b>       | 3íg-α<br>0-2<br>0-0<br>0-0<br>0-1<br>0-0<br>0-0<br>0-0<br>0-0<br>0-0<br>0-0         | <b><u>ft-a</u></b><br>4-4<br>5-6<br>1-3<br>0-0<br>0-0<br>0-2<br>0-0<br>0-0<br>0-0<br><b>10-15</b> | 5<br>4<br>9<br>2<br>1<br>6<br>4<br>5                       |  |
|  | 200   | 21-53  | 4-16  | 13-19  | 27   | 11   | 14   | 59  | 101413  | 200   | 20-02   | 0-0   | 10-10   |  |  |
|  |   |  |   |  |  |  |  |   |   |   |   |   |   |  |  |

| Connecticut<br>Notre Dame | 31<br>26 | 36<br>24 | - | 67<br>50 |     |  |
|---------------------------|----------|----------|---|----------|-----|--|
|                           |          |          |   |          | 1.1 |  |

FG Pct: Connecticut 40.3, Notre Dame 38.5. 3-PT FG Pct: Connecticut 25.0, Notre Dame 0.0. FT Pct: Connecticut 63.2, Notre Dame 66.7. Turnovers: Connecticut 9, Notre Dame 17. Blocked Shots: Connecticut 6 (Houston 3), Notre Dame 5 (Borton 3). Steals: Connecticut 9 (Houston 3), Notre Dame 4. Attendance: 6,744.

**5** 2004-05

**Box Scores** 

Breona Gray continued her uncanny mastery of Syracuse, setting new career highs with 17 points and seven rebounds in a 75-58 conquest of the Orange.

#### Notre Dame 50 05 ame, Ind.)

 reb
 ast
 pf

 5
 0
 2

 3
 7
 2

3 2 8

2 0 0

0

0 2

> 9 2 6

1

2 2

6 2 0 15

3 1

reb ast pf tp

5 4 0 1 8

9 0 3 7

6 1 42 8

4 0 **tp** 19 13

2

0 1

0

0

0 0

> 5 1 0 10

17 13 67

5 11

Õ 2

14 18 50

0

8

# 2004-05 **Box Scores**

**Teresa Borton** registered 18 points on 8-of-11 shooting and pulled down nine rebounds as Notre Dame defeated Purdue, 86-69, in the 2005 BIG EAST/Big Ten Challenge.

## Game 17

#7/6 Notre Dame 86, #20/20 Purdue 69 **BIG EAST/Big Ten Challenge** January 16, 2005 Joyce Center (Notre Dame, Ind.)

| PURDUE    | (69)    |      |
|-----------|---------|------|
| Player    | min     | fg-e |
| Wisdom-Hy | vlton28 | 4-7  |
| Lawless   | 32      | 6-8  |
| Heikes    | 26      | 4-8  |

| Player<br>Wisdom-Hyl<br>Lawless<br>Heikes<br>Gearlds<br>Pollack<br>Bogdanova<br>Traore<br>Mays<br>Jackson<br>Duncan<br>Team                   | min<br>ton28<br>32<br>26<br>35<br>27<br>3<br>11<br>4<br>23<br>11                | <b>fg-a</b><br>4-7<br>6-8<br>4-8<br>5-15<br>2-4<br>1-1<br>0-1<br>0-2<br>4-11<br>0-1                         | 3fg-a<br>1-2<br>3-3<br>0-0<br>0-5<br>0-0<br>0-0<br>0-1<br>0-0<br>2-6<br>0-0                             | ft-a           1-1           1-2           2-2           4-4           0-0           0-0           1-2           0-0           1-2           0-0           2-2   | reb<br>1<br>3<br>9<br>1<br>1<br>1<br>1<br>5<br>3<br>5                       | <b>ast</b><br>3<br>2<br>3<br>0<br>7<br>0<br>0<br>1<br>2<br>1              | <b>pf</b><br>3<br>2<br>3<br>1<br>2<br>1<br>3<br>0<br>3<br>1              | <b>tp</b><br>10<br>16<br>10<br>14<br>4<br>2<br>1<br>0<br>10<br>2                 |
|---|---|---|---|--|---|---|--|--|
| Totals  | 200   | 26-58   | 6-17  | 11-13  |   | 19  | 19   | 69   |
| NOTRE DA  | AME (   | 86)   |   |  |   |   |  |  |
| Player<br>Batteast<br>Erwin<br>Borton<br>Duffy<br>Grary<br>Grary<br>Grary<br>Allen<br>Powers<br>Tsipis<br>D'Amico<br>LaVere<br>Team<br>Totals | min<br>32<br>16<br>31<br>37<br>25<br>13<br>32<br>2<br>2<br>2<br>8<br><b>200</b> | <b>fg-a</b><br>7-17<br>2-4<br>8-11<br>4-7<br>2-5<br>3-4<br>2-10<br>0-0<br>0-0<br>0-2<br>2-2<br><b>30-62</b> | <b>3fg-α</b><br>1-2<br>0-0<br>0-0<br>3-4<br>1-1<br>0-0<br>1-1<br>0-0<br>0-0<br>0-0<br>0-0<br><b>6-8</b> | fil-ca           6-7           0-0           2-3           8-8           0-0           1-2           3-4           0-0           0-0           0-0           0-0           0-0           0-0           0-0           0-0           0-0           0-0           0-0           0-0 | reb<br>11<br>2<br>9<br>2<br>3<br>2<br>2<br>0<br>0<br>1<br>1<br>3<br>4<br>36 | ast<br>5<br>1<br>6<br>5<br>2<br>2<br>0<br>0<br>0<br>0<br>0<br>0<br>2<br>2 | <b>pf</b><br>2<br>3<br>2<br>1<br>2<br>0<br>1<br>0<br>0<br>2<br><b>13</b> | <b>tp</b><br>21<br>4<br>18<br>19<br>5<br>7<br>8<br>0<br>0<br>0<br>4<br><b>86</b> |
| Purdue  |   |   |   |  |   |   |  |  |

FG Pct: Purdue 44.8, Notre Dame 48.4. 3-PT FG Pct: Purdue 35.3, Notre Dame 75.0. FT Pct: Purdue 84.6, Notre Dame 83.3. Turnovers: Purdue 21, Notre Dame 15. Blocked Shots: Purdue 4, Notre Dame 4 (Batteast 3). Steals: Purdue 8, Notre Dame 6. Attendance: 7,282.



| Game  | 18  |  |  |  |   |   |  |  |
|---|---|--|--|--|---|---|--|--|
|   |   | lotre  <br>Janu<br>Field   | ary l  | 9, 20  | 05  |   |  |  |
| NOTRE DA  | AME (   | 74)  |  |  |   |   |  |  |
| Player<br>Batteast<br>Erwin<br>Borton<br>Duffy<br>Gray<br>Gaines<br>Allen<br>Powers<br>D'Amico<br>LaVere<br>Team<br><b>Totais</b> | min<br>28<br>12<br>20<br>39<br>18<br>15<br>30<br>1<br>2<br>35<br><b>200</b> | <b><u>fg-a</u></b><br>7-13<br>0-4<br>4-11<br>6-9<br>0-5<br>0-2<br>6-9<br>0-0<br>0-0<br>6-10  | 3ig-a<br>0-1<br>0-0<br>0-0<br>1-3<br>0-0<br>0-0<br>2-2<br>0-0<br>0-0<br>1-1<br>4.7 | ft-a           5-5           0-0           4-4           0-0           0-2           3-4           0-0           0-0           0-2           3-4           0-0           0-2           3-4           0-0           0-2           3-4           0-0           0-2 | reb<br>2<br>2<br>6<br>5<br>4<br>0<br>5<br>0<br>0<br>10<br>6 | <b>ast</b><br>3<br>0<br>0<br>6<br>2<br>1<br>0<br>0<br>0<br>3<br>3 | <b>pf</b><br>4<br>2<br>3<br>0<br>0<br>0<br>2<br>0<br>1<br>3<br><b>15</b> | <b>tp</b><br>19<br>0<br>8<br>17<br>0<br>0<br>17<br>0<br>17<br>0<br>13<br><b>74</b> |
|   |   | 29-63  | 4.7  | 12-17  | 40  | 15  | 15   | 74   |
| SYRACUS   | ,   | -  | ~  |  |   |   |  |  |
| Player<br>Richter<br>Nwagbo<br>Sipaviciute<br>Kohn<br>Coleman<br>Adamson<br>Harbut<br>Norton<br>Team<br><b>Totals</b>             | min<br>37<br>31<br>40<br>25<br>39<br>2<br>23<br>3<br>3                      | <b><u>fg-α</u></b><br>5-12<br>3-7<br>5-6<br>1-5<br>5-17<br>0-0<br>0-2<br>0-0<br><b>19-49</b> | 3fg-α<br>2-9<br>0-0<br>0-0<br>1-2<br>1-6<br>0-0<br>0-0<br>0-0<br>0-0<br>0-0        | ft-α<br>2-3<br>9-10<br>0-0<br>5-5<br>0-0<br>1-2<br>2-2<br>19-22  | reb<br>2<br>5<br>6<br>4<br>2<br>0<br>2<br>1<br>5<br>7       | <b>ast</b><br>1<br>2<br>2<br>4<br>1<br>2<br>0<br>14               | <b>pf</b><br>5<br>3<br>2<br>0<br>2<br>0<br>3<br>1<br>1<br><b>16</b>      | tp<br>14<br>15<br>10<br>3<br>16<br>0<br>1<br>2<br>61                               |
| Totals  | 200   | 19-49  | 4-17   | 19-22  | 27  | 14  | 10   | 01   |
| Notre Dan<br>Syracuse   | ne  | 43<br>30   | 31<br>31   | -  | 74<br>61  |   |  |  |

FG Pct: Notre Dame 46.0, Syracuse 38.8. **3-PT FG Pct:** Notre Dame 57.1, Syracuse 23.5. **FT Pct:** Notre Dame 70.6, Syracuse 86.4. **Turnovers**: Notre Dame 15, Syracuse 19. **Blocked Shots**: Notre Dame 3, Syracuse 8 (Sipaviciute 8). **Steals**: Notre Dame 13 (Duffy 4), Syracuse 5 (Sipaviciute 3). **Attendance**: 679.

# Game 19

#### #11/10 Notre Dame 63, #6/7 Rutgers 47 January 23, 2005 Joyce Center (Notre Dame, Ind.)

| RUTGERS  | (47)  |   |  |   |  |                                       |   |                                       |
|--|---|---|--|---|--|---------------------------------------|---|---------------------------------------|
| Player   | min   | fg-a  | 3fg-α  | ft-a  | reb  | αst                                   | pf  | tp                                    |
| Campbell   | 35  | 0-5   | 0-0  | 0-0   | 5  | 0                                     | 3   | Ō                                     |
| Locke  | 8   | 0-2   | 0-0  | 0-0   | 0  | 2                                     | 1   | 0                                     |
| Carson   | 23  | 0-0   | 0-0  | 0-0   | 3  | 0                                     | 4   | Ó                                     |
| Tett   | 31  | 0-3   | 0-3  | 1-1   | Ō  | 4                                     | ī   | ĩ                                     |
| Newton   | 35  | 7-21  | 1-4  | 3-4   | 4  | 2                                     | 2   | 18                                    |
| Ajavon   | 18  | 3-11  | 1-5  | 0-0   | 5  | 1                                     | 4   | 7                                     |
| Pondexter  | 26  | 8-19  | 1-5  | 0-0   | 6  | Ō                                     | 2   | 17                                    |
| Theodoris  | 14  | 2-3   | 0-0  | 0-0   | 3  | Õ                                     | ĩ   | 4                                     |
| Richman  | 10  | 0-1   | 0-0  | 0-0   | 3  | Ō                                     | Ō   | Ō                                     |
| Team   |   |   |  |   | 8  |                                       |   |                                       |
| Totals   | 200   | 20-65   | 3-17   | 4-5   | 37   | 9                                     | 18  | 47                                    |
| NOTRE DA   | ME (  | 63)   |  |   |  |                                       |   |                                       |
|  |   |   |  |   |  |                                       |   |                                       |
|  | min   | fg-α  | 3fg-α  | ft-a  | reb  | ast                                   | pf  | tp                                    |
| Player<br>Batteast   | •   |   | <u>3fg-α</u><br>1-1  | <u>ft-α</u><br>6-6  | <u>reb</u><br>6                                | ast<br>1                              | <u>pf</u><br>1                            | <u>tp</u><br>27                       |
| <u>Player</u>  | min   | <u>fg-α</u>   |  |   |  |                                       |   |                                       |
| <b>Player</b><br>Batteast  | <u>min</u><br>38  | <u>fg-α</u><br>10-20  | 1-1  | 6-6   | 6  | 1                                     | 1   | 27                                    |
| <b>Player</b><br>Batteast<br>Erwin<br>Borton   | min<br>38<br>22   | <u>fg-α</u><br>10-20<br>1-5   | 1-1<br>0-0   | 6-6<br>2-4  | 6<br>9   | 1<br>2                                | 1<br>3                                    | 27<br>4                               |
| <b><u>Player</u></b><br>Batteast<br>Erwin  | min<br>38<br>22<br>20                                   | <u>fg-α</u><br>10-20<br>1-5<br>1-3  | 1-1<br>0-0<br>0-0  | 6-6<br>2-4<br>2-2   | 6<br>9<br>4                                    | 1<br>2<br>0                           | 1<br>3<br>0                               | 27<br>4<br>4                          |
| <b>Player</b><br>Batteast<br>Erwin<br>Borton<br>Duffy  | min<br>38<br>22<br>20<br>40                             | <u>fg-α</u><br>10-20<br>1-5<br>1-3<br>2-4   | 1-1<br>0-0<br>0-0<br>1-3   | 6-6<br>2-4<br>2-2<br>2-2                                    | 6<br>9<br>4<br>1                               | 1<br>2<br>0<br>11                     | 1<br>3<br>0<br>1                          | 27<br>4<br>4<br>7                     |
| <b>Player</b><br>Batteast<br>Erwin<br>Borton<br>Duffy<br>Gray  | min<br>38<br>22<br>20<br>40<br>17                       | <b><u>fg-α</u></b><br>10-20<br>1-5<br>1-3<br>2-4<br>1-1                             | 1-1<br>0-0<br>0-0<br>1-3<br>0-0                                    | 6-6<br>2-4<br>2-2<br>2-2<br>2-2                             | 6<br>9<br>4<br>1<br>1                          | 1<br>2<br>0<br>11<br>0                | 1<br>3<br>0<br>1<br>0                     | 27<br>4<br>4<br>7<br>4                |
| Player<br>Batteast<br>Erwin<br>Borton<br>Duffy<br>Gray<br>Gaines                                       | min<br>38<br>22<br>20<br>40<br>17<br>8                  | <b>fg-a</b><br>10-20<br>1-5<br>1-3<br>2-4<br>1-1<br>0-0                             | 1-1<br>0-0<br>0-0<br>1-3<br>0-0<br>0-0                             | 6-6<br>2-4<br>2-2<br>2-2<br>2-2<br>2-2<br>0-0               | 6<br>9<br>4<br>1<br>1<br>1                     | 1<br>2<br>0<br>11<br>0<br>1           | 1<br>3<br>0<br>1<br>0<br>2                | 27<br>4<br>4<br>7<br>4<br>0           |
| Player<br>Batteast<br>Erwin<br>Borton<br>Duffy<br>Gray<br>Gaines<br>Allen                              | min<br>38<br>22<br>20<br>40<br>17<br>8<br>29            | <b>fg-a</b><br>10-20<br>1-5<br>1-3<br>2-4<br>1-1<br>0-0<br>2-4                      | 1-1<br>0-0<br>0-0<br>1-3<br>0-0<br>0-0<br>0-0                      | 6-6<br>2-4<br>2-2<br>2-2<br>2-2<br>2-2<br>0-0<br>4-4        | 6<br>9<br>4<br>1<br>1<br>1<br>6                | 1<br>2<br>0<br>11<br>0<br>1<br>0      | 1<br>3<br>0<br>1<br>0<br>2<br>1           | 27<br>4<br>7<br>4<br>0<br>8           |
| Player<br>Batteast<br>Erwin<br>Borton<br>Duffy<br>Gray<br>Gaines<br>Allen<br>D'Amico                   | min<br>38<br>22<br>20<br>40<br>17<br>8<br>29<br>1       | <b>fg-a</b><br>10-20<br>1-5<br>1-3<br>2-4<br>1-1<br>0-0<br>2-4<br>0-0               | 1-1<br>0-0<br>0-0<br>1-3<br>0-0<br>0-0<br>0-0<br>0-0<br>0-0        | 6-6<br>2-4<br>2-2<br>2-2<br>2-2<br>2-2<br>0-0<br>4-4<br>0-0 | 6<br>9<br>4<br>1<br>1<br>1<br>6<br>0           | 1<br>2<br>0<br>11<br>0<br>1<br>0<br>0 | 1<br>3<br>0<br>1<br>0<br>2<br>1<br>0      | 27<br>4<br>7<br>4<br>0<br>8<br>0      |
| Player<br>Batteast<br>Erwin<br>Borton<br>Duffy<br>Gray<br>Gaines<br>Allen<br>D'Amico<br>LaVere         | min<br>38<br>22<br>20<br>40<br>17<br>8<br>29<br>1       | <b>fg-a</b><br>10-20<br>1-5<br>1-3<br>2-4<br>1-1<br>0-0<br>2-4<br>0-0               | 1-1<br>0-0<br>0-0<br>1-3<br>0-0<br>0-0<br>0-0<br>0-0<br>0-0        | 6-6<br>2-4<br>2-2<br>2-2<br>2-2<br>2-2<br>0-0<br>4-4<br>0-0 | 6<br>9<br>4<br>1<br>1<br>1<br>6<br>0<br>5<br>2 | 1<br>2<br>0<br>11<br>0<br>1<br>0<br>0 | 1<br>3<br>0<br>1<br>0<br>2<br>1<br>0      | 27<br>4<br>7<br>4<br>0<br>8<br>0      |
| Player<br>Batteast<br>Erwin<br>Borton<br>Duffy<br>Gray<br>Gaines<br>Allen<br>D'Amico<br>LaVere<br>Team | min<br>38<br>22<br>20<br>40<br>17<br>8<br>29<br>1<br>25 | <b><u>fg-a</u></b><br>10-20<br>1-5<br>1-3<br>2-4<br>1-1<br>0-0<br>2-4<br>0-0<br>4-8 | 1-1<br>0-0<br>0-0<br>1-3<br>0-0<br>0-0<br>0-0<br>0-0<br>0-0<br>0-1 | 6-6<br>2-4<br>2-2<br>2-2<br>2-2<br>0-0<br>4-4<br>0-0<br>1-2 | 6<br>9<br>4<br>1<br>1<br>1<br>6<br>0<br>5<br>2 | 1<br>2<br>0<br>11<br>0<br>1<br>0<br>2 | 1<br>3<br>0<br>1<br>0<br>2<br>1<br>0<br>0 | 27<br>4<br>7<br>4<br>0<br>8<br>0<br>9 |

FG Pct: Rutgers 30.8, Notre Dame 46.7. 3-PT FG Pct: Rutgers 17.6, Notre Dame 40.0. FT Pct: Rutgers 80.0, Notre Dame 86.4. Turnovers: Rutgers 21, Notre Dame 21. Blocked Shots: Rutgers 1, Notre Dame 6. Steals: Rutgers 14 (Newton 4), Notre Dame 9 (Allen 4). Attendance: 6,763.

# Game 20

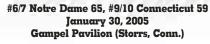
#### #6/7 Notre Dame 72, St. John's 65 January 26, 2005 Joyce Center (Notre Dame, Ind.)

| ST. JOHN'  | S (65)   |   |   |   |  |  |                                      |   |
|--|--|---|---|---|--|--|--------------------------------------|---|
| <b>Player</b>  | min  | <u>fg-α</u>   | <u>3fg-a</u>  | ft-a  | reb  | ast  | pf                                   | tp  |
| Clark  | 29   | Ī-7   | 0-0   | 2-2   | 8  | 1  | 3                                    | 4   |
| Kurtosi  | 18   | 0-2   | 0-0   | 1-2   | 1  | 2  | 3                                    | 1   |
| Wright   | 39   | 8-22  | 3-7   | 4-6   | 10   | 4  | 2                                    | 23  |
| Walker   | 28   | 6-15  | 1-4   | 3-3   | 6  | 1  | 3                                    | 16  |
| Barlow   | 32   | 5-15  | 2-7   | 0-0   | 3  | 4  | 3                                    | 12  |
| Jones  | 6  | 0-1   | 0-0   | 0-0   | 0  | 0  | 0                                    | 0   |
| Dukes  | 10   | 2-4   | 1-1   | 0-0   | 0  | 0  | 1                                    | 5   |
| Thompson   | 13   | 0-1   | 0-0   | 0-0   | 1  | 0  | 2                                    | 0   |
| Chambers   | 25   | 2-5   | 0-0   | 0-0   | 9  | 0  | 2                                    | 4   |
| Team   |  |   |   |   | 4  |  |                                      |   |
| Totals   | 200  | 24-72   | 7-19  | 10-13   | 42   | 12   | 19                                   | 65  |
| NOTRE DA   | AME (  | 72)   |   |   |  |  |                                      |   |
|  |  |   |   |   |  |  |                                      |   |
| Player   | min  | fq-α  | 3fg-α   | ft-a  | reb  | αst  | pf                                   | tp  |
| <b>Player</b><br>Batteast  | <u>min</u><br>39                                 | <u>fg-α</u><br>5-8  | <u>3fg-α</u><br>0-0   | <u>ft-α</u><br>0-0  | <u>reb</u><br>10                                 | ast<br>0                                   | <u>pf</u><br>0                       | <u>tp</u><br>10   |
|  |  |   |   |   |  | 0<br>2                                     |                                      |   |
| Batteast   | 39   | 5-8   | 0-0   | 0-0   | 10   | 0  | 0                                    | 10  |
| Batteast<br>Erwin<br>Borton<br>Duffy   | 39<br>25<br>28<br>38                             | 5-8<br>6-10   | 0-0<br>0-0  | 0-0<br>2-9  | 10<br>10<br>7<br>3                               | 0<br>2<br>3<br>10                          | 0<br>1<br>1<br>3                     | 10<br>14<br>12<br>14                                    |
| Batteast<br>Erwin<br>Borton<br>Duffy<br>Gray   | 39<br>25<br>28<br>38<br>23                       | 5-8<br>6-10<br>5-7<br>3-14<br>3-7                             | 0-0<br>0-0<br>0-0<br>2-6<br>0-0                             | 0-0<br>2-9<br>2-2<br>6-7<br>2-2                             | 10<br>10<br>7<br>3<br>2                          | 0<br>2<br>3<br>10<br>3                     | 0<br>1<br>1<br>3<br>0                | 10<br>14<br>12<br>14<br>8                               |
| Batteast<br>Erwin<br>Borton<br>Duffy<br>Gray<br>Gaines                                       | 39<br>25<br>28<br>38<br>23<br>5                  | 5-8<br>6-10<br>5-7<br>3-14                                    | 0-0<br>0-0<br>0-0<br>2-6                                    | 0-0<br>2-9<br>2-2<br>6-7<br>2-2<br>0-0                      | 10<br>10<br>7<br>3<br>2<br>2                     | 0<br>2<br>3<br>10<br>3<br>0                | 0<br>1<br>1<br>3<br>0<br>2           | 10<br>14<br>12<br>14<br>8<br>0                          |
| Batteast<br>Erwin<br>Borton<br>Duffy<br>Gray<br>Gaines<br>Allen                              | 39<br>25<br>28<br>38<br>23<br>5<br>27            | 5-8<br>6-10<br>5-7<br>3-14<br>3-7<br>0-1<br>3-8               | 0-0<br>0-0<br>2-6<br>0-0<br>0-0<br>0-0<br>0-0               | 0-0<br>2-9<br>2-2<br>6-7<br>2-2<br>0-0<br>2-3               | 10<br>10<br>7<br>3<br>2<br>2<br>6                | 0<br>2<br>3<br>10<br>3<br>0<br>2           | 0<br>1<br>1<br>3<br>0<br>2<br>0      | 10<br>14<br>12<br>14<br>8<br>0<br>8                     |
| Batteast<br>Erwin<br>Borton<br>Duffy<br>Gray<br>Gaines<br>Allen<br>D'Amico                   | 39<br>25<br>28<br>38<br>23<br>5<br>27<br>3       | 5-8<br>6-10<br>5-7<br>3-14<br>3-7<br>0-1<br>3-8<br>0-1        | 0-0<br>0-0<br>2-6<br>0-0<br>0-0                             | 0-0<br>2-9<br>2-2<br>6-7<br>2-2<br>0-0                      | 10<br>10<br>7<br>3<br>2<br>2<br>6<br>1           | 0<br>2<br>3<br>10<br>3<br>0<br>2<br>0      | 0<br>1<br>1<br>3<br>0<br>2<br>0<br>1 | 10<br>14<br>12<br>14<br>8<br>0<br>8<br>0                |
| Batteast<br>Erwin<br>Borton<br>Duffy<br>Gray<br>Gaines<br>Allen<br>D'Amico<br>LaVere         | 39<br>25<br>28<br>38<br>23<br>5<br>27            | 5-8<br>6-10<br>5-7<br>3-14<br>3-7<br>0-1<br>3-8               | 0-0<br>0-0<br>2-6<br>0-0<br>0-0<br>0-0<br>0-0               | 0-0<br>2-9<br>2-2<br>6-7<br>2-2<br>0-0<br>2-3               | 10<br>10<br>7<br>3<br>2<br>2<br>6<br>1<br>2      | 0<br>2<br>3<br>10<br>3<br>0<br>2           | 0<br>1<br>1<br>3<br>0<br>2<br>0      | 10<br>14<br>12<br>14<br>8<br>0<br>8                     |
| Batteast<br>Erwin<br>Borton<br>Duffy<br>Gray<br>Gaines<br>Allen<br>D'Amico<br>LaVere<br>Team | 39<br>25<br>28<br>38<br>23<br>5<br>27<br>3<br>12 | 5-8<br>6-10<br>5-7<br>3-14<br>3-7<br>0-1<br>3-8<br>0-1<br>3-7 | 0-0<br>0-0<br>2-6<br>0-0<br>0-0<br>0-0<br>0-0<br>0-0<br>0-0 | 0-0<br>2-9<br>2-2<br>6-7<br>2-2<br>0-0<br>2-3<br>0-0<br>0-0 | 10<br>10<br>7<br>3<br>2<br>2<br>6<br>1<br>2<br>6 | 0<br>2<br>3<br>10<br>3<br>0<br>2<br>0<br>1 | 0<br>1<br>3<br>0<br>2<br>0<br>1<br>2 | 10<br>14<br>12<br>14<br>8<br>0<br>8<br>0<br>8<br>0<br>6 |
| Batteast<br>Erwin<br>Borton<br>Duffy<br>Gray<br>Gaines<br>Allen<br>D'Amico<br>LaVere         | 39<br>25<br>28<br>38<br>23<br>5<br>27<br>3       | 5-8<br>6-10<br>5-7<br>3-14<br>3-7<br>0-1<br>3-8<br>0-1        | 0-0<br>0-0<br>2-6<br>0-0<br>0-0<br>0-0<br>0-0<br>0-0        | 0-0<br>2-9<br>2-2<br>6-7<br>2-2<br>0-0<br>2-3<br>0-0        | 10<br>10<br>7<br>3<br>2<br>2<br>6<br>1<br>2<br>6 | 0<br>2<br>3<br>10<br>3<br>0<br>2<br>0      | 0<br>1<br>1<br>3<br>0<br>2<br>0<br>1 | 10<br>14<br>12<br>14<br>8<br>0<br>8<br>0                |

FG Pct: St. John's 33.3, Notre Dame 44.4. **3-PT FG Pct:** St. John's 36.8, Notre Dame 33.3. **FT Pct:** St. John's 76.9, Notre Dame 60.9. **Turnovers:** St. John's 14, Notre Dame 17. **Blocked Shots:** St. John's 3, Notre Dame 8 (Batteast 4). Steals: St. John's 14 (Wright 5), Notre Dame 6. Attendance: 5,186.

UNIVERSITY OF NOTRE DAME

# Game 21



| NOTRE | DAME | (65 |
|-------|------|-----|
| NOTHE | DAME | 103 |

| NOTRE D  | AME (  | 65)  |   |  |   |   |   |  |
|--|--|--|---|--|---|---|---|--|
| Player<br>Batteast<br>Erwin<br>Borton<br>Duffy<br>Gray<br>Gaines<br>Allen<br>D'Amico<br>LaVere<br>Team | <b>min</b><br>37<br>16<br>27<br>40<br>25<br>9<br>21<br>2<br>23 | <b>fg-a</b><br>3-17<br>1-4<br>2-5<br>2-4<br>2-8<br>2-3<br>5-6<br>0-0<br>6-10 | 3fg-α<br>1-2<br>0-0<br>0-0<br>1-3<br>0-0<br>0-0<br>1-1<br>0-0<br>0-0<br>0-0 | <b><u>ft-a</u></b><br>2-3<br>0-1<br>1-2<br>7-8<br>4-4<br>0-0<br>0-0<br>0-0<br>0-0<br>2-3 | reb<br>3<br>1<br>11<br>4<br>5<br>0<br>0<br>0<br>0<br>2<br>9 | <u>ast</u><br>4<br>0<br>1<br>5<br>2<br>0<br>1<br>0<br>1 | <b>pf</b><br>1<br>3<br>3<br>0<br>1<br>4<br>0<br>4 | 9<br>2<br>5<br>12<br>8<br>4<br>11<br>0<br>14 |
| Totals   | 200  | 23-57  | 3-6   | 16-21  | 35  | 14  | 17  | 65   |
| CONNECT<br>Player<br>Houston<br>Strother<br>Moore<br>Valley  | <b>ICUT</b><br><u>min</u><br>34<br>40<br>27<br>22              | (59)<br><u>fg-a</u><br>3-10<br>9-16<br>1-7<br>2-6                            | <b>3fg-α</b><br>0-0<br>7-9<br>0-0<br>2-5                                    | <b><u>ft-a</u></b><br>4-6<br>0-0<br>1-1<br>0-0   | <u>reb</u><br>12<br>4<br>1<br>1                             | αst<br>2<br>1<br>0<br>2                                 | <b>pf</b><br>4<br>3<br>4<br>0                     | <b>tp</b><br>10<br>25<br>3<br>6              |
| Wolff<br>Swanier<br>Battle<br>Crockett<br>Thomas<br>Turner<br>Team                                     | 13<br>5<br>22<br>10<br>8<br>19                                 | 0-0<br>0-1<br>1-7<br>1-1<br>0-0<br>2-4                                       | 0-0<br>0-0<br>0-5<br>0-0<br>0-0<br>0-1                                      | 3-3<br>0-0<br>3-4<br>0-1<br>0-0<br>1-2   | 1<br>2<br>5<br>0<br>5<br>5                                  | 3<br>1<br>0<br>0<br>2                                   | 2<br>1<br>1<br>0<br>3                             | 3<br>0<br>5<br>2<br>0<br>5                   |
| Totals   | 200  | 19-52  | 9-20  | 12-17  |   | 12  | 19  | 59   |
| Notre Dan<br>Connectic   |  | 34<br>24   | 31<br>35  | -  | 65<br>59  |   |   |  |

FG Pct: Notre Dame 40.4, Connecticut 36.5. 3-PT FG Pct: Notre Dame 50.0, Connecticut 45.0, **FT Pct:** Notre Dame 76.2, Connecticut 70.6. **Turnovers:** Notre Dame 11, Connecticut 20. **Blocked Shots:** Notre Dame 2, Connecticut 7. **Steals:** Notre Dame 13 (Duffy 7), Connecticut 5. Attendance: 10,167.



Courtney LaVere scored a team-high 14 points as the Irish ended Connecticut's 112-game home winning streak in BIG EAST regular-season play with a 65-59 victory over the Huskies at Gampel Pavilion.

## Game 22

#6/7 Notre Dame 64, #16/13 Boston College 57 February 2, 2005 Iovce Center (Notre Dame Ind.)

|   | Joyce   | Cente  | r (Not  | re Do   | ime,  | Ina                                       | .)  |   |
|---|---|--|---|---|---|---|---|---|
| BOSTON  | COLLE   | GE (57   | <b>'</b> )  |   |   |   |   |   |
| <u>Player</u>   | min   | fq-a   | <u>3fq-a</u>  | <u>ft-a</u>   | reb   | ast                                       | pf  | tp  |
| Queenan   | 13  | Ō-7  | 0-2   | 3-4   | 3   | 0   | 2   | ā   |
| Ress  | 22  | 1-4  | 0-0   | 0-0   | 4   | 1   | 4   | 2   |
| Parham  | 38  | 4-10   | 1-1   | 4-4   | 13  | 1   | 4   | 13  |
| Marshall  | 39  | 5-10   | 0-1   | 1-2   | 6   | 5   | 2   | 11  |
| Droesch   | 40  | 5-16   | 1-7   | 3-4   | 10  | 2   | 3   | 14  |
| Deveny  | 1   | 0-1  | 0-0   | 0-0   | 1   | 0   | 0   | 0   |
| Dorsey  | 21  | 3-7  | 2-6   | 2-2   | 1   | 1   | 0   | 10  |
| Jackson   | 2   | 0-0  | 0-0   | 0-0   | 0   | 0   | 1   | 0   |
| Macchia   | 24  | 2-3  | 0-0   | 0-2   | 4   | 1   | 4   | 4   |
| Team  |   |  |   |   | 3   |   |   |   |
| Totals  | 200   | 20-58  | 4-17  | 13-18   | 45  | 11  | 20  | 57  |
| NOTRE D   | AME (   | 64)  |   |   |   |   |   |   |
|   |   |  |   |   |   |   |   |   |
| <u>Player</u>   | min   | <u>fg-α</u>  | <u>3fg-a</u>  |   | reb   | <u>ast</u>                                | <u>pf</u>                                 | tp  |
| Batteast  | 24  | 7-15   | 0-1   | 1-2   | 3   | 3   | 2   | 15  |
| Batteast<br>Erwin   | 24<br>12  | 7-15<br>1-5  | 0-1<br>0-0  | 1-2<br>1-2  | 3<br>2  | 3<br>3                                    | 2<br>0                                    | 15<br>3                                     |
| Batteast<br>Erwin<br>Borton   | 24<br>12<br>30  | 7-15<br>1-5<br>6-10  | 0-1<br>0-0<br>0-0   | 1-2<br>1-2<br>0-2   | 3<br>2<br>6   | 3<br>3<br>1                               | 2<br>0<br>4                               | 15<br>3<br>12                               |
| Batteast<br>Erwin<br>Borton<br>Duffy  | 24<br>12<br>30<br>38  | 7-15<br>1-5<br>6-10<br>2-5   | 0-1<br>0-0<br>0-0<br>0-2  | 1-2<br>1-2<br>0-2<br>5-6  | 3<br>2<br>6<br>6  | 3<br>3<br>1<br>3                          | 2<br>0<br>4<br>2                          | 15<br>3<br>12<br>9                          |
| Batteast<br>Erwin<br>Borton<br>Duffy<br>Gray  | 24<br>12<br>30<br>38<br>27                                      | 7-15<br>1-5<br>6-10<br>2-5<br>0-3  | 0-1<br>0-0<br>0-0<br>0-2<br>0-0   | 1-2<br>1-2<br>0-2<br>5-6<br>1-2   | 3<br>2<br>6<br>6<br>3                                       | 3<br>3<br>1<br>3<br>0                     | 2<br>0<br>4<br>2<br>1                     | 15<br>3<br>12<br>9<br>1                     |
| Batteast<br>Erwin<br>Borton<br>Duffy<br>Gray<br>Gaines  | 24<br>12<br>30<br>38<br>27<br>13                                | 7-15<br>1-5<br>6-10<br>2-5<br>0-3<br>2-2   | 0-1<br>0-0<br>0-0<br>0-2<br>0-0<br>0-0                                    | 1-2<br>1-2<br>0-2<br>5-6<br>1-2<br>0-1                                      | 3<br>2<br>6<br>3<br>3                                       | 3<br>3<br>1<br>3<br>0<br>1                | 2<br>0<br>4<br>2<br>1<br>1                | 15<br>3<br>12<br>9<br>1<br>4                |
| Batteast<br>Erwin<br>Borton<br>Duffy<br>Gray<br>Gaines<br>Allen   | 24<br>12<br>30<br>38<br>27<br>13<br>28                          | 7-15<br>1-5<br>6-10<br>2-5<br>0-3<br>2-2<br>3-5                                      | 0-1<br>0-0<br>0-2<br>0-2<br>0-0<br>0-0<br>1-1                             | 1-2<br>1-2<br>0-2<br>5-6<br>1-2<br>0-1<br>2-3                               | 3<br>2<br>6<br>3<br>3<br>5                                  | 3<br>3<br>1<br>3<br>0<br>1<br>1           | 2<br>0<br>4<br>2<br>1<br>1<br>2           | 15<br>3<br>12<br>9<br>1<br>4<br>9           |
| Batteast<br>Erwin<br>Borton<br>Duffy<br>Gray<br>Gaines<br>Allen<br>D'Amico                                    | 24<br>12<br>30<br>38<br>27<br>13<br>28<br>4                     | 7-15<br>1-5<br>6-10<br>2-5<br>0-3<br>2-2<br>3-5<br>2-3                               | 0-1<br>0-0<br>0-2<br>0-0<br>0-0<br>1-1<br>0-0                             | 1-2<br>1-2<br>0-2<br>5-6<br>1-2<br>0-1<br>2-3<br>0-0                        | 3<br>2<br>6<br>3<br>3<br>5<br>1                             | 3<br>3<br>1<br>3<br>0<br>1<br>1<br>0      | 2<br>0<br>4<br>2<br>1<br>1<br>2<br>1      | 15<br>3<br>12<br>9<br>1<br>4<br>9<br>4      |
| Batteast<br>Erwin<br>Borton<br>Duffy<br>Gray<br>Gaines<br>Allen<br>D'Amico<br>LaVere                          | 24<br>12<br>30<br>38<br>27<br>13<br>28                          | 7-15<br>1-5<br>6-10<br>2-5<br>0-3<br>2-2<br>3-5                                      | 0-1<br>0-0<br>0-2<br>0-2<br>0-0<br>0-0<br>1-1                             | 1-2<br>1-2<br>0-2<br>5-6<br>1-2<br>0-1<br>2-3                               | 3<br>2<br>6<br>6<br>3<br>3<br>5<br>1<br>1                   | 3<br>3<br>1<br>3<br>0<br>1<br>1           | 2<br>0<br>4<br>2<br>1<br>1<br>2           | 15<br>3<br>12<br>9<br>1<br>4<br>9           |
| Batteast<br>Erwin<br>Borton<br>Duffy<br>Gray<br>Gaines<br>Allen<br>D'Amico<br>LaVere<br>Team                  | 24<br>12<br>30<br>38<br>27<br>13<br>28<br>4<br>24               | 7-15<br>1-5<br>6-10<br>2-5<br>0-3<br>2-2<br>3-5<br>2-3<br>2-3<br>2-8                 | 0-1<br>0-0<br>0-2<br>0-0<br>0-0<br>1-1<br>0-0<br>0-0                      | 1-2<br>1-2<br>5-6<br>1-2<br>0-1<br>2-3<br>0-0<br>3-4                        | 3<br>2<br>6<br>3<br>3<br>5<br>1<br>1<br>2                   | 3<br>3<br>1<br>3<br>0<br>1<br>1<br>0<br>4 | 2<br>0<br>4<br>2<br>1<br>1<br>2<br>1<br>1 | 15<br>3<br>12<br>9<br>1<br>4<br>9<br>4<br>7 |
| Batteast<br>Erwin<br>Borton<br>Duffy<br>Gray<br>Gaines<br>Allen<br>D'Amico<br>LaVere                          | 24<br>12<br>30<br>38<br>27<br>13<br>28<br>4                     | 7-15<br>1-5<br>6-10<br>2-5<br>0-3<br>2-2<br>3-5<br>2-3                               | 0-1<br>0-0<br>0-2<br>0-0<br>0-0<br>1-1<br>0-0                             | 1-2<br>1-2<br>0-2<br>5-6<br>1-2<br>0-1<br>2-3<br>0-0                        | 3<br>2<br>6<br>3<br>3<br>5<br>1<br>1<br>2                   | 3<br>3<br>1<br>3<br>0<br>1<br>1<br>0      | 2<br>0<br>4<br>2<br>1<br>1<br>2<br>1      | 15<br>3<br>12<br>9<br>1<br>4<br>9<br>4      |
| Batteast<br>Erwin<br>Borton<br>Duffy<br>Gray<br>Gaines<br>Allen<br>D'Amico<br>LaVere<br>Team                  | 24<br>12<br>30<br>38<br>27<br>13<br>28<br>4<br>24<br><b>200</b> | 7-15<br>1-5<br>6-10<br>2-5<br>0-3<br>2-2<br>3-5<br>2-3<br>2-3<br>2-8                 | 0-1<br>0-0<br>0-2<br>0-0<br>0-0<br>1-1<br>0-0<br>0-0                      | 1-2<br>1-2<br>5-6<br>1-2<br>0-1<br>2-3<br>0-0<br>3-4                        | 3<br>2<br>6<br>3<br>3<br>5<br>1<br>1<br>2                   | 3<br>3<br>1<br>3<br>0<br>1<br>1<br>0<br>4 | 2<br>0<br>4<br>2<br>1<br>1<br>2<br>1<br>1 | 15<br>3<br>12<br>9<br>1<br>4<br>9<br>4<br>7 |
| Batteast<br>Erwin<br>Borton<br>Duffy<br>Gray<br>Gaines<br>Allen<br>D'Amico<br>LaVere<br>Team<br><b>Totals</b> | 24<br>12<br>30<br>38<br>27<br>13<br>28<br>4<br>24<br>200<br>500 | 7-15<br>1-5<br>6-10<br>2-5<br>0-3<br>2-2<br>3-5<br>2-3<br>2-3<br>2-8<br><b>25-56</b> | 0-1<br>0-0<br>0-0<br>0-2<br>0-0<br>0-0<br>1-1<br>0-0<br>0-0<br><b>1-4</b> | 1-2<br>1-2<br>0-2<br>5-6<br>1-2<br>0-1<br>2-3<br>0-0<br>3-4<br><b>13-22</b> | 3<br>2<br>6<br>6<br>3<br>3<br>5<br>1<br>1<br>2<br><b>32</b> | 3<br>3<br>1<br>3<br>0<br>1<br>1<br>0<br>4 | 2<br>0<br>4<br>2<br>1<br>1<br>2<br>1<br>1 | 15<br>3<br>12<br>9<br>1<br>4<br>9<br>4<br>7 |

FG Pct: Boston College 34.5, Notre Dame 44.6. 3-PT FG Pct: Boston College 23.5, Notre Dame 25.0. **FT Pct**: Boston College 72.2, Notre Dame 59.1. **Turnovers**: Boston College 22, Notre Dame 15. **Blocked Shots**: Boston College 3 (Macchia 3), Notre Dame 4. Steals: Boston College 6, Notre Dame 14 (three with 3). Attendance: 6.904

# Game 23

#### #6/7 Notre Dame 75, Pittsburgh 47 February 5, 2005 Petersen Events Center (Pittsburgh, Pa.)

| NOTRE DA  | ME (   | 75)   |   |   |   |  |  |   |
|---|--|---|---|---|---|--|--|---|
| Player<br>Batteast<br>Erwin<br>Borton<br>Duffy<br>Gray<br>Gaines<br>Allen<br>Powers<br>Tsipis<br>D'Amico<br>LaVere<br>Team                    | min           15           15           21           25           18           23           32           8           5           12           26 | fg-a           4-10           2-8           5-7           1-5           0-5           0-3           7-11           0-0           0-1           1-1           7-11 | 3ig-a<br>2-2<br>0-0<br>0-0<br>0-0<br>0-0<br>0-0<br>0-0<br>0-0<br>0-0<br>0-0         | ft-cr           2-2           4-4           0-0           4-4           0-0           3-4           2-2           0-0           3-4           2-2           0-0           3-4           2-2           0-0           3-4           2-3 | reb<br>3<br>6<br>7<br>2<br>4<br>2<br>3<br>1<br>1<br>2<br>8<br>11  | <b>ast</b><br>1<br>0<br>1<br>9<br>2<br>3<br>3<br>0<br>0<br>0<br>0<br>0 | <b>pf</b><br>3<br>1<br>2<br>2<br>1<br>3<br>2<br>0<br>0<br>2<br>0         | <b>tp</b><br>12<br>8<br>10<br>6<br>0<br>3<br>16<br>0<br>3<br>17           |
| Totals  | 200  | 27-62   | 2-6   | 19-24   |   | 19   | 16   | 75  |
| PITTSBUR  | GH (4  | 17)   |   |   |   |  |  |   |
| Player<br>Brown<br>Sholokhova<br>Walker<br>Kunich<br>Allen<br>Hughes<br>Histed<br>Taylor, D.<br>Taylor, C.<br>Morris<br>Team<br><b>Totals</b> | min<br>31<br>33<br>25<br>37<br>15<br>3<br>25<br>4<br>13<br>14<br>200   | <b><u>fg-a</u></b><br>0-6<br>3-16<br>5-10<br>3-8<br>1-3<br>0-0<br>3-15<br>0-1<br>0-2<br>2-7<br><b>17-68</b>   | 3fg-a<br>0-0<br>1-9<br>0-0<br>2-6<br>1-3<br>0-0<br>1-5<br>0-1<br>0-0<br>0-2<br>5-26 | <b><u>ft-a</u></b><br>2-2<br>0-2<br>3-7<br>0-0<br>0-0<br>1-2<br>0-0<br>2-4<br>0-1<br><b>8-18</b>  | reb           7           7           11           2           1           5           0           2           6           44 | <b>ast</b><br>3<br>0<br>0<br>3<br>0<br>0<br>1<br>0<br>0<br>0<br>7      | <b>pf</b><br>5<br>1<br>5<br>0<br>1<br>2<br>0<br>2<br>2<br>2<br><b>18</b> | <b>tp</b><br>2<br>7<br>13<br>8<br>3<br>0<br>8<br>0<br>2<br>4<br><b>47</b> |
| Notre Dan   |  | 40  | 35  |   | 75  |  |  |   |

FG Pct: Notre Dame 43.5, Pittsburgh 25.0. 3-PT FG Pct: Notre Dame 33.3, Pittsburgh 43.5, Pittsburgh 23.0. 3-P1 r Q PCt: Notre Dame 33.3, Pittsburgh 19.2. FT Pct: Notre Dame 79.2, Pittsburgh 44.4. Turnovers: Notre Dame 15, Pittsburgh 20. Blocked Shots: Notre Dame 10 (Borton 4), Pittsburgh 6. Steals: Notre Dame 8, Pittsburgh 7 (Sholokhova 3). Attendance: 5,652.





Playing in front of several busloads of family and friends, Charel Allen scored 16 points in Notre Dame's 75-47 win at Pittsburgh.

# Game 24

#### #6/7 Notre Dame 75, Providence 57 February 9, 2005 Alumni Hall (Providence, R.I.)

# **NOTRE DAME (75)**

| <u>Player</u>  | min   | fg-a   | <u>3fg-α</u>   | ft-a   | reb                                       | ast                             | pf                              | tp                                     |
|--|---|--|--|--|---|---------------------------------|---------------------------------|--|
| Batteast   | 32  | 6-15   | 1-4  | 10-13  | 10  | 4                               | 2                               | 23                                     |
| LaVere   | 23  | 5-9  | 0-0  | 0-0  | 4   | 3                               | 0                               | 10                                     |
| Borton   | 26  | 5-8  | 0-0  | 0-2  | 4   | 1                               | 2                               | 10                                     |
| Duffy  | 34  | 3-6  | 2-4  | 0-0  | 3   | 5                               | 1                               | 8                                      |
| Gray   | 16  | 4-5  | 0-0  | 0-2  | 1   | 0                               | 0                               | 8                                      |
| Gaines   | 18  | 3-4  | 0-0  | 3-4  | 0   | 2                               | 2                               | 9                                      |
| Allen  | 26  | 3-7  | 0-0  | 0-0  | 7   | 2                               | 1                               | 6                                      |
| Powers   | 5   | 0-0  | 0-0  | 0-0  | 0   | 0                               | 0                               | 0                                      |
| D'Amico  | 4   | 0-0  | 0-0  | 1-2  | 2   | 0                               | 1                               | 1                                      |
| Erwin  | 16  | 0-4  | 0-0  | 0-0  | 3   | 2                               | 2                               | 0                                      |
| Team   |   |  |  |  | 4   |                                 |                                 |  |
| Totals   | 200   | 29-58  | 3-8  | 14-23  | 38  | 19                              | 11                              | 75                                     |
| PROVIDEN   |   | 57)  |  |  |   |                                 |                                 |  |
|  |   | ,,,  |  |  |   |                                 |                                 |  |
|  | min   |  | 3fg-α  | ft-a   | reb                                       | ast                             | pf                              | tp                                     |
| <u>Player</u><br>Snyder  | •   | <u>fg-α</u><br>6-17  | <u>Зfg-а</u><br>4-8                                  | <u>ft-α</u><br>2-2                                   | <u>reb</u><br>7                           | ast<br>0                        | <b>pf</b><br>3                  | <b>tp</b><br>18                        |
| <u>Player</u>  | min   | <u>fg-α</u>  |  |  |   | 0                               | <b>pf</b><br>3<br>5             | 18<br>4                                |
| <u><b>Player</b></u><br>Snyder   | <u>min</u><br>35  | <u>fg-α</u><br>6-17  | 4-8  | 2-2  | 7   | 0<br>1<br>2                     | 3                               | 18                                     |
| <b>Player</b><br>Snyder<br>Howard  | min<br>35<br>12<br>38<br>20                                       | <u>fg-α</u><br>6-17<br>2-2   | 4-8<br>0-0   | 2-2<br>0-0<br>3-3<br>0-0                             | 7<br>1<br>3<br>0                          | 0<br>1<br>2<br>2                | 3<br>5<br>1<br>1                | 18<br>4<br>9<br>0                      |
| <b>Player</b><br>Snyder<br>Howard<br>Furstenburg   | min<br>35<br>12<br>38<br>20<br>29                                 | <b>ig-α</b><br>6-17<br>2-2<br>3-9                                    | 4-8<br>0-0<br>0-1                                    | 2-2<br>0-0<br>3-3                                    | 7<br>1<br>3<br>0<br>4                     | 0<br>1<br>2<br>2<br>5           | 3<br>5<br>1<br>1<br>2           | 18<br>4<br>9                           |
| <b><u>Player</u></b><br>Snyder<br>Howard<br>Furstenburg<br>Shields                                       | min<br>35<br>12<br>38<br>20<br>29<br>23                           | fg-a<br>6-17<br>2-2<br>3-9<br>0-2                                    | 4-8<br>0-0<br>0-1<br>0-1                             | 2-2<br>0-0<br>3-3<br>0-0                             | 7<br>1<br>3<br>0<br>4<br>2                | 0<br>1<br>2<br>2                | 3<br>5<br>1<br>1<br>2<br>1      | 18<br>4<br>9<br>0<br>2<br>11           |
| <b>Player</b><br>Snyder<br>Howard<br>Furstenburg<br>Shields<br>Gard<br>Baugh<br>Brown                    | min<br>35<br>12<br>38<br>20<br>29<br>23<br>18                     | <b>fg-a</b><br>6-17<br>2-2<br>3-9<br>0-2<br>1-4<br>4-9<br>3-4        | 4-8<br>0-0<br>0-1<br>0-1<br>0-3<br>1-2<br>1-1        | 2-2<br>0-0<br>3-3<br>0-0<br>0-0<br>2-2<br>0-0        | 7<br>1<br>3<br>0<br>4<br>2<br>2           | 0<br>1<br>2<br>2<br>5<br>1<br>0 | 3<br>5<br>1<br>1<br>2<br>1<br>1 | 18<br>4<br>9<br>0<br>2<br>11<br>7      |
| Player<br>Snyder<br>Howard<br>Furstenburg<br>Shields<br>Gard<br>Baugh<br>Brown<br>Serebryanskaya         | min<br>35<br>12<br>38<br>20<br>29<br>23<br>18                     | <b>fg-a</b><br>6-17<br>2-2<br>3-9<br>0-2<br>1-4<br>4-9               | 4-8<br>0-0<br>0-1<br>0-1<br>0-3<br>1-2               | 2-2<br>0-0<br>3-3<br>0-0<br>0-0<br>2-2               | 7<br>1<br>3<br>0<br>4<br>2<br>2           | 0<br>1<br>2<br>2<br>5<br>1      | 3<br>5<br>1<br>1<br>2<br>1      | 18<br>4<br>9<br>0<br>2<br>11           |
| Player<br>Snyder<br>Howard<br>Furstenburg<br>Shields<br>Gard<br>Baugh<br>Brown<br>Serebryanskaya<br>Team | min<br>35<br>12<br>38<br>20<br>29<br>23<br>18<br>25               | <b>fg-a</b><br>6-17<br>2-2<br>3-9<br>0-2<br>1-4<br>4-9<br>3-4<br>0-3 | 4-8<br>0-0<br>0-1<br>0-1<br>0-3<br>1-2<br>1-1<br>0-0 | 2-2<br>0-0<br>3-3<br>0-0<br>0-0<br>2-2<br>0-0<br>6-8 | 7<br>1<br>3<br>0<br>4<br>2<br>2<br>2<br>3 | 0<br>1<br>2<br>5<br>1<br>0<br>0 | 3<br>5<br>1<br>2<br>1<br>1<br>2 | 18<br>4<br>9<br>0<br>2<br>11<br>7<br>6 |
| Player<br>Snyder<br>Howard<br>Furstenburg<br>Shields<br>Gard<br>Baugh<br>Brown<br>Serebryanskaya         | min<br>35<br>12<br>38<br>20<br>29<br>23<br>18                     | <b>fg-a</b><br>6-17<br>2-2<br>3-9<br>0-2<br>1-4<br>4-9<br>3-4        | 4-8<br>0-0<br>0-1<br>0-1<br>0-3<br>1-2<br>1-1        | 2-2<br>0-0<br>3-3<br>0-0<br>0-0<br>2-2<br>0-0        | 7<br>1<br>3<br>0<br>4<br>2<br>2<br>2<br>3 | 0<br>1<br>2<br>2<br>5<br>1<br>0 | 3<br>5<br>1<br>1<br>2<br>1<br>1 | 18<br>4<br>9<br>0<br>2<br>11<br>7      |
| Player<br>Snyder<br>Howard<br>Furstenburg<br>Shields<br>Gard<br>Baugh<br>Brown<br>Serebryanskaya<br>Team | min<br>35<br>12<br>38<br>20<br>29<br>23<br>18<br>25<br><b>200</b> | <b>fg-a</b><br>6-17<br>2-2<br>3-9<br>0-2<br>1-4<br>4-9<br>3-4<br>0-3 | 4-8<br>0-0<br>0-1<br>0-1<br>0-3<br>1-2<br>1-1<br>0-0 | 2-2<br>0-0<br>3-3<br>0-0<br>0-0<br>2-2<br>0-0<br>6-8 | 7<br>1<br>3<br>0<br>4<br>2<br>2<br>2<br>3 | 0<br>1<br>2<br>5<br>1<br>0<br>0 | 3<br>5<br>1<br>2<br>1<br>1<br>2 | 18<br>4<br>9<br>0<br>2<br>11<br>7<br>6 |

FG Pct: Notre Dame 50.0, Providence 38.0. 3-PT FG Pct: Notre Dame 37.5, Providence 37.5, **FT Pct:** Notre Dame 60.9, Providence 86.7. **Turnovers:** Notre Dame 11, Providence 15. **Blocked Shots:** Notre Dame 5, Providence 1. **Steals:** Notre Dame 7 (LaVere 3), Providence 6. **Attendance:** 216. 2004-05 K Box Scores


> Tulyah Gaines turned in perhaps the best game of her rookie season with eight points and nine rebounds in an 82-57 win over West Virginia.

# Game 25

#6/7 Notre Dame 72, Georgetown 58 February 12, 2005 Joyce Center (Notre Dame, Ind.)

| GEORGET  | 'OWN   | (58)  |   |   |   |   |  |  |
|--|--|---|---|---|---|---|--|--|
| Player<br>Tamoulianis<br>Marlow<br>Heidloff<br>Carlin<br>LeSueur<br>Lisicky<br>Whitt<br>Team                 | min<br>31<br>32<br>35<br>29<br>30<br>34<br>9   | <b><u>fg-a</u></b><br>3-11<br>3-7<br>2-8<br>3-7<br>3-6<br>6-11<br>1-1                 | 3fg-α<br>0-0<br>2-6<br>2-5<br>0-0<br>2-5<br>0-0                                     | ft-α           0-2           0-0           1-2           3-3           4-8           2-2           0-0                                | <b>reb</b><br>1<br>5<br>2<br>3<br>2<br>2<br>2<br>2<br>4             | <b>ast</b><br>1<br>2<br>2<br>0<br>4<br>5<br>0                   | <b>pf</b><br>2<br>1<br>2<br>0<br>5<br>3<br>1                   | <b>tp</b><br>6<br>7<br>11<br>10<br>16<br>2                         |
| Totals   | 200  | 21-51   | 6-16  | 10-17   | 21  | 14  | 14   | 58   |
| NOTRE D  | AME (  | 72)   |   |   |   |   |  |  |
| Player<br>Batteast<br>LaVere<br>Borton<br>Duffy<br>Gray<br>Gaines<br>Allen<br>Erwin<br>Team<br><b>Totals</b> | min           38           11           33           21           12           26           21           200 | <b>fg-a</b><br>8-18<br>0-1<br>7-10<br>3-8<br>2-2<br>0-2<br>5-9<br>0-3<br><b>25-53</b> | 3íg-a<br>0-3<br>0-0<br>2-7<br>0-0<br>0-0<br>0-0<br>0-0<br>0-0<br>0-0<br><b>2-10</b> | ft-a           4-4           0-0           0-1           9-10           1-2           0-0           4-4           2-4           20-25 | reb<br>8<br>1<br>12<br>3<br>2<br>3<br>6<br>5<br>2<br>2<br><b>42</b> | <b>ast</b><br>5<br>1<br>0<br>7<br>1<br>1<br>4<br>0<br><b>19</b> | <b>pf</b><br>1<br>2<br>2<br>2<br>0<br>0<br>4<br>1<br><b>12</b> | <b>tp</b><br>20<br>0<br>14<br>17<br>5<br>0<br>14<br>2<br><b>72</b> |
| Georgetov<br>Notre Dan   |  | 26<br>35  | 32<br>37  | -   | 58<br>72  |   |  |  |

FG Pct: Georgetown 41.2, Notre Dame 47.2. **3-PT FG Pct:** Georgetown 37.5, Notre Dame 20.0. FT Pct: Georgetown 58.8, Notre Dame 80.0. Turnovers: Georgetown 19, Notre Dame 21. Blocked Shots: Georgetown 1, Notre Dame 4. Steals: Georgetown 10 (Heidloff 3), Notre Dame 8. Attendance: 6,461.



# Game 26

#5/7 Notre Dame 54, #25/22 Boston College 47 February 15, 2005 Conte Forum (Chestnut Hill, Mass.)

| NOTRE D       | AME ( | 54)         |              |             |     |            |    |    |
|---------------|-------|-------------|--------------|-------------|-----|------------|----|----|
| <u>Player</u> | min   | <u>fq-α</u> | <u>3fq-a</u> | <u>ft-a</u> | reb | <u>ast</u> | pf | tp |
| Batteast      | 39    | 6-17        | 0-2          | 3-4         | 7   | 2          | -1 | 15 |
| LaVere        | 24    | 1-9         | 0-0          | 1-3         | 4   | 2          | 5  | 3  |
| Borton        | 30    | 3-8         | 0-0          | 2-3         | 3   | 0          | 1  | 8  |
| Duffy         | 40    | 3-7         | 0-2          | 8-8         | 4   | 2          | 2  | 14 |
| Gray          | 13    | 0-1         | 0-0          | 2-2         | 2   | 1          | 0  | 2  |
| Gaines        | 16    | 2-3         | 0-0          | 0-0         | 2   | 0          | 0  | 4  |
| Allen         | 29    | 3-6         | 0-1          | 0-0         | 4   | 0          | 1  | 6  |
| Erwin         | 9     | 1-4         | 0-0          | 0-0         | 0   | 1          | 2  | 2  |
| Team          |       |             |              |             | 8   |            |    |    |
| Totals        | 200   | 19-55       | 0-5          | 16-20       | 34  | 8          | 12 | 54 |
| BOSTON        | COLLE | GE (47      | )            |             |     |            |    |    |
| Player        | min   | fq-α        | 3fg-α        | ft-a        | reb | αst        | pf | tp |
| Queenan       | 12    | 1-2         | 0-0          | 2-2         | 1   | 1          | 1  | 4  |
| D-ul          | 01    | 0.0         | 0.0          | 0.0         | 4   | 1          | 4  | 0  |

| Player         | min    | fg-α  | 3fg-α | ft-a | reb | αst | pf | tp |  |
|----------------|--------|-------|-------|------|-----|-----|----|----|--|
| Queenan        | 12     | 1-2   | 0-0   | 2-2  | 1   | 1   | 1  | 4  |  |
| Parham         | 31     | 3-3   | 0-0   | 2-2  | 4   | 1   | 4  | 8  |  |
| Ress           | 37     | 4-9   | 0-0   | 0-0  | 7   | 1   | 4  | 8  |  |
| Marshall       | 39     | 1-11  | 0-4   | 0-0  | 4   | 7   | 3  | 2  |  |
| Droesch        | 39     | 4-14  | 2-7   | 0-0  | 6   | 5   | 1  | 10 |  |
| Dorsey         | 23     | 3-4   | 3-4   | 0-0  | 3   | 0   | 1  | 9  |  |
| ackson         | 4      | 1-2   | 0-1   | 0-0  | 0   | 1   | 2  | 2  |  |
| Macchia        | 15     | 2-4   | 0-0   | 0-2  | 2   | 1   | 3  | 4  |  |
| Γeam           |        |       |       |      | 8   |     |    |    |  |
| <b>Fotal</b> s | 200    | 19-49 | 5-16  | 4-6  | 35  | 17  | 19 | 47 |  |
| Notre Da       |        | 15    | 39    |      | 54  |     |    |    |  |
| Boston Co      | ollege | 26    | 21    |      | 47  |     |    |    |  |

FG Pct: Notre Dame 34.5, Boston College 38.8. **3-PT FG Pct:** Notre Dame 0.0, Boston College 31.3. **FT Pct:** Notre Dame 80.0, Boston College 66.7. **Turnovers:** Notre Dame 10, Boston College 18. **Blocked Shots:** Notre Dame 4, Boston College 1. **Steals:** Notre Dame 10 (Duffy 4), Boston College 7 (Parham 3). **Attendance**: 2,532.

# Game 27

#10/10 Rutgers 59, #5/7 Notre Dame 48 February 19, 2005

Louis Brown Athletic Ctr. (Piscataway, N.J.)

| NOTRE DA   | AME (  | 48)  |   |  |  |   |   |   |
|--|--|--|---|--|--|---|---|---|
| Player<br>Batteast<br>LaVere<br>Borton<br>Duffy<br>Gray<br>Gaines<br>Allen<br>Erwin<br>Team  | <b>min</b><br>38<br>25<br>19<br>40<br>34<br>15<br>15<br>14                           | <b><u>fg-a</u></b><br>3-14<br>3-6<br>1-4<br>4-6<br>3-7<br>0-2<br>0-2<br>0-1  | 3fg-α<br>0-1<br>0-0<br>2-4<br>0-2<br>0-0<br>0-0<br>0-0<br>0-0                                     | ft-a           8-9           2-2           2-2           4-4           0-0           1-2           0-0   | <b>reb</b><br>8<br>6<br>3<br>2<br>5<br>4<br>5<br>1<br>3                        | <b>ast</b><br>2<br>1<br>1<br>3<br>0<br>0<br>1<br>0  | <b>pf</b><br>4<br>3<br>2<br>1<br>3<br>3<br>0<br>5                             | <b>tp</b><br>14<br>8<br>4<br>14<br>6<br>1<br>1<br>0                     |
| Totals   | 200  | 14-42  | 2-8   | 18-21  | 37   | 8   | 21  | 48  |
| RUTGERS  | (59)   |  |   |  |  |   |   |   |
| Player<br>Campbell<br>Richman<br>Jett<br>Ajavon<br>Newton<br>Locke<br>Carson<br>Adams<br>Reed<br>Pondexter<br>Theodoris<br>Team<br><b>Totals</b> | min<br>37<br>25<br>13<br>15<br>38<br>16<br>8<br>1<br>1<br>38<br>8<br>8<br><b>200</b> | fg-α           5-11           1-2           2-6           2-7           5-13           1-2           1-7           0-0           0-1           5-7           0-0           22-56 | <b>3fg-α</b><br>0-0<br>1-2<br>0-2<br>1-1<br>1-2<br>0-0<br>0-0<br>0-1<br>2-3<br>0-0<br><b>5-11</b> | ft-α           0-1           3-8           0-0           0-2           3-4           0-0           2-4           0-0           1-2           1-2           1-2 | <b>reb</b><br>6<br>0<br>2<br>4<br>3<br>4<br>0<br>0<br>4<br>2<br>3<br><b>34</b> | ast         0           1         2           2         8           0         0           0         0           0         0           1         2           1         2           1         2           1         2           1         2           1         2           1         2           1         2           1         2           1         2           1         2           1         2           1         3           1         3 | <b>pf</b><br>3<br>4<br>1<br>4<br>4<br>1<br>1<br>0<br>0<br>2<br>0<br><b>20</b> | <b>tp</b><br>10<br>5<br>4<br>14<br>3<br>4<br>0<br>13<br>1<br>5 <b>9</b> |
| Notre Dan<br>Rutgers   | ıe   | 20<br>32   | 28<br>27  | -  | 48<br>59   |   |   |   |

FG Pct: Notre Dame 33.3, Rutgers 39.3. **3-PT FG Pct**: Notre Dame 25.0, Rutgers 45.5. FT Pct: Notre Dame 85.7, Rutgers 43.5. Turnovers: Notre Dame 23, Rutgers 13. Blocked Shots: Notre Dame 4, Rutgers 4. Steals: Notre Dame 5, Rutgers 16 (Newton 5). Attendance: 7,725.

# Game 28

#### #10/10 Notre Dame 82, West Virginia 57 February 26, 2005 Joyce Center (Notre Dame, Ind.)

57

tp 15

| WEST VIF      | GINIA | 1 (57)      |              |             |            |            |    |
|---------------|-------|-------------|--------------|-------------|------------|------------|----|
| <u>Player</u> | min   | <u>fg-α</u> | <u>3fg-α</u> | <u>ft-a</u> | <u>reb</u> | <u>ast</u> | pf |
| Sanni         | 33    | 6-11        | 0-0          | 1-3         | 4          | 1          | -3 |
| Bulger        | 40    | 4-19        | 1-6          | 0-1         | 6          | 3          | 4  |
| Paige         | 40    | 5-14        | 1-3          | 5-5         | 2          | 5          | 1  |
| Sowho         | 40    | 6-12        | 4-8          | 0-2         | 5          | 1          | 1  |
| Cole          | 25    | 0-2         | 0-1          | 0-0         | 5          | 3          | 5  |
| Owens         | 9     | 1-2         | 1-2          | 0-0         | 1          | 0          | 0  |
| Glusko        | 7     | 0-0         | 0-0          | 0-0         | 1          | 1          | 0  |
| McGee         | 3     | 0-0         | 0-0          | 0-0         | 0          | 0          | 1  |
| Lee           | 3     | 0-1         | 0-0          | 0-0         | 1          | Ó          | 0  |
| Team          |       |             |              |             | 5          |            |    |
| Totals        | 200   | 22-61       | 7-20         | 6-11        | 30         | 14         | 15 |
| NOTRE D       | AME ( | 82)         |              |             |            |            |    |
| <b>Player</b> | min   | fq-α        | 3fg-α        | ft-a        | reb        | αst        | pf |
| Batteast      | 32    | 6-14        | 0-1          | 3-5         | 4          | 1          | 2  |
| LaVere        | 18    | 3-6         | 0-0          | 2-2         | 4          | 2          | 0  |
| Borton        | 27    | 8-9         | 0-0          | 2-5         | 9          | 3          | 2  |
| Duffy         | 35    | 4-6         | 3-4          | 1-2         | 2          | 10         | 2  |

| West Virgi<br>Notre Dan |         | 31<br>38   | 26<br>44   | :     | 57<br>82 |    |        |        |  |
|-------------------------|---------|------------|------------|-------|----------|----|--------|--------|--|
| Totals                  | 200     | 32-55      | 3-6        | 15-21 |          | 24 | 13     | 82     |  |
| Erwin<br>Team           | 14      | Z-4        | 0-0        | 2-2   | 4        | 4  | 2      | D      |  |
| D'Amico                 | 3<br>14 | 1-2<br>2-4 | 0-0<br>0-0 | 0-0   | 0        | 1  | 2<br>2 | 2<br>6 |  |
| Tsipis                  | 3       | 1-1        | 0-0        | 0-0   | 0        | 0  | 1      | 2      |  |
| Powers                  | 3       | 0-0        | 0-0        | 0-0   | 0        | 0  | 0      | 0      |  |
| Allen                   | 27      | 4-8        | 0-1        | 0-0   | 5        | 3  | 1      | 8      |  |
| Gaines                  | 22      | 2-3        | 0-0        | 4-4   | 9        | 2  | 1      | 8      |  |
| Gray                    | 16      | 1-2        | 0-0        | 1-1   | 1        | 0  | 0      | 3      |  |
| Duffy                   | 35      | 4-6        | 3-4        | 1-2   | 2        | 10 | 2      | 12     |  |
| Borton                  | 27      | 8-9        | 0-0        | 2-5   | 9        | 3  | 2      | 18     |  |
| LaVere                  | 18      | 3-6        | 0-0        | 2-2   | 4        | 2  | 0      | 8      |  |
|                         |         |            |            |       |          |    |        |        |  |

FG Pct: West Virginia 36.1, Notre Dame 58.2. **3-PT FG Pct:** West Virginia 35.0, Notre Dame 50.0. **FT Pct:** West Virginia 54.5, Notre Dame 71.4. **Turnovers:** West Virginia 15, Notre Dame 12. **Blocked Shots:** West Virginia 4, Notre Dame 7 (Borton 5). **Steals:** West Virginia 9 (Bulger 4), Notre Dame 7. **Attendance:** 7,935.



1

## Game 29

#### #10/10 Notre Dame 41, Seton Hall 35 March 1, 2005 Walsh Gym (South Orange, N.J.)

NOTRE DAME (41)

| NOTRE DA   | AME (4   | 41)   |   |   |   |  |  |  |
|--|--|---|---|---|---|--|--|--|
| Player<br>Batteast<br>LaVere<br>Borton<br>Duffy<br>Gray<br>Gaines<br>Allen<br>Erwin<br>Team  | min<br>34<br>27<br>23<br>37<br>25<br>15<br>31<br>8   | <b><u>fg-a</u></b><br>4-16<br>3-9<br>0-6<br>1-7<br>2-9<br>0-2<br>3-6<br>0-4                               | 3fg-α<br>0-1<br>0-0<br>0-0<br>0-3<br>0-1<br>0-0<br>0-0<br>0-0<br>0-0                              | <b>ft-c</b><br>3-6<br>1-2<br>1-2<br>01<br>2-3<br>0-0<br>8-8<br>0-0  | 6<br>6<br>7<br>2<br>5<br>4<br>9<br>0<br>10  | <b>ast</b><br>1<br>0<br>1<br>3<br>1<br>0<br>0<br>1<br>7                | <b>pf</b><br>1<br>2<br>0<br>2<br>3<br>2<br>2<br>0                        | <b>tp</b><br>11<br>7<br>1<br>2<br>6<br>0<br>14<br>0<br><b>41</b> |
| Totals   | 200  | 13-59   | 0-5   | 15-22   | 49  | 7  | 12   | 41   |
| SETON HA   | <b>LL (4</b>   | 1)  |   |   |   |  |  |  |
| Player<br>Blake<br>Korpivaara<br>Phillip<br>Shutz<br>Bush<br>Ellis<br>Carroll<br>Sullivan<br>Harris<br>Costello<br>Team<br><b>Totals</b> | min           36           34           19           29           39           5           15           2           16           5           200 | <b><u>fg-a</u></b><br>2-8<br>2-8<br>0-2<br>0-5<br>9-19<br>0-2<br>2-8<br>0-0<br>1-2<br>0-2<br><b>16-56</b> | 3ig-a<br>0-0<br>0-1<br>0-0<br>0-4<br>0-3<br>0-1<br>2-6<br>0-0<br>0-0<br>0-0<br>0-0<br>0-0<br>2-15 | ft-cz           0-0           0-0           0-0           0-0           0-1           0-0           0-0           0-0           0-0           0-0           0-1           0-0           0-0           0-0           0-0           0-0           0-0           0-0           0-0           0-0           0-0           0-0 | reb           9           8           2           1           11           0           3           6           44 | <b>ast</b><br>1<br>1<br>1<br>2<br>1<br>1<br>4<br>0<br>0<br>0<br>1<br>1 | <b>pf</b><br>5<br>1<br>0<br>3<br>3<br>0<br>2<br>1<br>1<br>0<br><b>16</b> | <b>tp</b><br>4<br>0<br>19<br>0<br>6<br>0<br>2<br>0<br><b>35</b>  |
| Notre Dan<br>Seton Hall  |  | 15<br>17  | 26<br>18  | -   | 41<br>35  |  |  |  |

FG Pct: Notre Dame 22.0, Seton Hall 28.6. **3-PT FG Pct:** Notre Dame 0.0, Seton Hall 13.3. **FT Pct:** Notre Dame 68.2, Seton Hall 33.3. **Turnovers:** Notre Dame 16, Seton Hall 19. **Blocked Shots:** Notre Dame 5, Seton Hall 12 (Blake 5). **Steals:** Notre Dame 11 (Duffy 6), Seton Hall 7 (Bush 4). **Attendance:** 520.

## Game 30

#10/10 Notre Dame 70, West Virginia 59 BIG EAST Championship — Quarterfinal March 6, 2005 Hartford Civic Center (Hartford, Conn.)

| WEST | VIRGINIA | (59) |
|------|----------|------|
|------|----------|------|

|  |   | - (00)  |   |  |   |  |  |  |
|--|---|---|---|--|---|--|--|--|
| Player<br>Sanni<br>Bulger<br>Paige<br>Sowho  | min<br>28<br>40<br>40<br>39   | <b><u>fg-a</u></b><br>1-5<br>3-15<br>8-16<br>4-10   | 3fg-α<br>0-0<br>1-6<br>2-5<br>1-5   | 1-2<br>1-2<br>5-6<br>2-2   | 7<br>7<br>3<br>3  | αst<br>0<br>1<br>4<br>2  | <b>pf</b><br>5<br>2<br>2<br>1                                    | <b>tp</b><br>3<br>8<br>23<br>11                            |
| Cole<br>Owens<br>Glusko<br>McGee   | 33<br>11<br>1<br>8  | 3-4<br>0-0<br>0-0<br>2-2  | 0-0<br>0-0<br>0-0<br>0-0  | 4-6<br>0-0<br>0-0<br>0-0   | 5<br>1<br>0<br>2<br>2   | 0<br>1<br>0<br>1   | 5<br>2<br>0<br>1   | 10<br>0<br>0<br>4  |
| Team<br><b>Totals</b>  | 200   | 21-52   | 4-16  | 13-18  |   | 9  | 18   | 59   |
| NOTRE D  | AME (   | 70)   |   |  |   |  |  |  |
| Player<br>Batteast<br>LaVere<br>Borton<br>Duffy<br>Gray<br>Gaines<br>Allen<br>Powers<br>Tsipis<br>D'Amico<br>Erwin<br>Team | min           31           16           25           38           30           12           26           1           3           17 | <b><u>fg-c</u></b><br>6-16<br>2-3<br>2-2<br>5-6<br>3-4<br>1-2<br>3-8<br>0-0<br>0-0<br>0-0<br>0-0<br>2-4 | 3fg-a<br>0-0<br>0-0<br>2-3<br>0-0<br>0-0<br>0-0<br>0-1<br>0-0<br>0-0<br>0-0<br>0-0<br>0-0 | 4-8<br>0-0<br>3-3<br>5-6<br>2-4<br>5-5<br>0-0<br>0-0<br>0-0<br>1-2 | <b>reb</b><br>5<br>1<br>2<br>4<br>6<br>2<br>1<br>0<br>0<br>5<br>6 | <b>ast</b><br>1<br>2<br>0<br>9<br>2<br>0<br>0<br>0<br>0<br>0<br>0<br>0<br>0<br>0 | <b>pf</b><br>2<br>5<br>2<br>0<br>1<br>1<br>3<br>0<br>0<br>1<br>1 | <b>tp</b><br>16<br>4<br>15<br>11<br>4<br>11<br>0<br>0<br>5 |
| Totals   | 200   | 24-45   | 2-4   | 20-28  | 32  | 14   | 16   | 70   |
| West Virgi<br>Notre Dai  |   | 18<br>33  | 41<br>37  | -  | 59<br>70  |  |  |  |

FG Pct: West Virginia 40.4, Notre Dame 53.3. **3-PT FG Pct:** West Virginia 25.0, Notre Dame 50.0. **FT Pct:** West Virginia 72.2, Notre Dame 71.4. **Turnovers:** West Virginia 13, Notre Dame 18. **Blocked Shots:** West Virginia 5, Notre Dame 7. **Steals:** West Virginia 10, Notre Dame 5. **Attendance:** 8,581.

## Game 31

#### #13/14 Connecticut 67, #10/10 Notre Dame 54 BIG EAST Championship — Semifinal March 7, 2005 Hartford Civic Center (Hartford, Conn.)

**CONNECTICUT** (67) <u>Player</u> <u>min</u> 28 <u>fg-α</u> 6-10 <u>3fg-α</u> 0-0 <u>ft-a</u> ast 2 2 3 2 reb <u>tp</u> 18 Turner 8 20 3-9 0-0 0-0 0 6 0 Moore Valley Wolff 9 26 0-1 0-0 0-2 0-0 Ο 0-3 0-0 3 Õ Õ 3-6 1-2 0-1 0-0 35 14 17 3 Strother 2-2 0-1 2 0 6-13 6 0 3 Swanier 1-2 Marron 2 2 **N-1** 0-0 0-0 0 Λ 0 0 0-0 ŏ ŏ Sadiq Battle 16 1-4 0-0 2-3 3 2 4 4 Crockett 17 13 2-4 5-7 0-0 0-0 0-0 0 5 3 7 1 Ω 12 Houston 2-4 4 0-0 2 3 18 1-3 0 1-4 Thomas Team 200 25-59 5-13 12-18 45 14 19 67 Totals **NOTRE DAME (54)** <u>min</u> 39 <u>fg-α</u> 4-18 <u>3fg-α</u> 2-3 <u>ft-α</u> 0-0 <u>Player</u> reb <u>ast</u> pf **tp** 10 Batteast 6 25 15 LaVere 0-1 3-4 3 11 4-9 0-0 4-6 0-0 0-0 2 Borton 0-1 Λ 0 39 16 17 21 Duffy 7-12 3-4 3 3 1 0-3 0-0 2 0 Grav 0-2 0-0 2-4 3 0 3 2 Gaines 0-4 0-0 0-0 3-4 0-0 Allen 22 0 0 2 0 3 0 Ō Powers 1 0-0 Tsipis 0-0 0-0 0 0 0 0 D'Âmico 3 0-0 0-0 0-0 ۵ 0 Erwin 22 3-5 0-0 1-2 5 0 4 7 Team Totals 6-10 12-18 7 21 54 200 18-54 33 Connecticut 38 67 29 33 Notre Dame 21 54

FG Pct: Connecticut 42.4, Notre Dame 33.3. **3-PT FG Pct:** Connecticut 38.5, Notre Dame 60.0. **FT Pct:** Connecticut 66.7, Notre Dame 66.7. **Turnovers:** Connecticut 20, Notre Dame 19. **Blocked Shots:** Connecticut 10 (Turner 3), Notre Dame 4. **Steals:** Connecticut 10, Notre Dame 11 (Batteast 4). **Attendance:** 8,646.

### Game 32

#### #11/13 Notre Dame 61, UC Santa Barbara 51 NCAA Tempe Region — First Round March 19, 2005 Save Mart Center (Fresno, Calif.) UC SANTA BARBARA (51) <u>Player</u> min <u>3fg-a ft-a reb ast pf</u> <u>fg-α</u> <u>tp</u> 2 Richardson 26 Ī-4 0-2 0-1 4 24 39 39 3-4 2-2 6-6 Nichols 2-3 0-0 8 Õ 0 0 7 Mann 2-14 6-14 1-4 0-0 8 3 18 Fisher 4 19 21 13 0-3 0-3 0-0 0-0 0-0 3-3 Bonds 0-4 22 2 3 02 1-5 3-3 Wilson 5 Õ 9 Ō 1 Bauman 0-0 0-0 0-0 0 Gibbons 0 0 2-5 0-0 2-5 0-0 ñ-ñ O'Bryan 18 3 2 0 3 6 0 0-0 ŏ Õ 0+ Taylor-James Suderman 0+ 0-0 0-0 0-0 0 0 0 0 Team Totals 200 17-52 3-17 14-16 34 11 19 51 NOTRE DAME (61) <u>3fg-α</u> 0-2 0-0 <u>Player</u> min <u>fg-α</u> <u>ft-α</u> 0-3 reb ast pf <u>tp</u> 8 Batteast 38 4-14 10 7 3 3 3 29 3 10 0-1 2 0 LaVere 5-10 22 2-2 0-0 0-0 4 Borton 4 18 37 2 Duffy 4-8 2-3 8-10 3

| UC Santa<br>Notre Dar |     | ara   | 28<br>31 | 23<br>30 |    | 51<br>61 |    |    |
|-----------------------|-----|-------|----------|----------|----|----------|----|----|
|                       |     |       |          |          |    |          |    |    |
| Totals                | 200 | 22-52 | 2-6      | 15-24    | 38 | 11       | 17 | 61 |
| Team                  |     |       |          |          | 5  |          |    |    |
| Erwin                 | 14  | 1-2   | 0-0      | 0-0      | 6  | 1        | 3  | 2  |
| D'Amico               | 5   | 1-1   | 0-0      | 0-0      | 1  | 0        | 0  | 2  |
| Allen                 | 19  | 1-6   | 0-1      | 5-6      | 1  | 0        | 1  | 7  |
| Gaines                | 8   | 0-1   | 0-0      | 0-0      | 1  | 0        | 0  | 0  |
| Gray                  | 28  | 4-8   | 0-0      | 2-4      | 1  | 2        | 2  | 10 |

FG Pct: UC Santa Barbara 32.7, Notre Dame 42.3. 3-PT FG Pct: UC Santa Barbara 17.6, Notre Dame 33.3. FT Pct: UC Santa Barbara 87.5, Notre Dame 62.5. Turnovers: UC Santa Barbara 19, Notre Dame 17. Blocked Shots: UC Santa Barbara 3, Notre Dame 2. Steals: UC Santa Barbara 8, Notre Dame 9 (Gray 3). Technical Foul: Bauman (UCSB). Attendance: 2,108.

# **NO** 2004-05



Megan Duffy sparkled in the postseason, averaging 19.5 points per game with a .579 field goal percentage and .611 three-point percentage in four contests.

## Game 33

#### #rv/24 Arizona State 70, #11/13 Notre Dame 61 NCAA Tempe Region — Second Round March 21, 2005 Save Mart Center (Fresno, Calif.)

#### **ARIZONA STATE (70)**

|   | ~   | - (, .,   |   |  |   |                                 |                                      |  |
|---|---|---|---|--|---|---------------------------------|--------------------------------------|--|
| <u>Player</u>   | min   | fg-α  | <u>3fg-α</u>  | <u>ft-a</u>  | reb                                       | ast                             | pf                                   | tp                                     |
| Westerberg  | 31  | 2-10  | 0-0   | 2-4  | 8   | 5                               | 2                                    | 6                                      |
| Johnson   | 32  | 4-11  | 0-2   | 4-4  | 9   | 2                               | 1                                    | 12                                     |
| Kovesdy   | 22  | 5-8   | 0-0   | 0-1  | 3   | 1                               | 3                                    | 10                                     |
| Loney   | 35  | 6-8   | 3-5   | 5-6  | 2   | 4                               | 3                                    | 20                                     |
| Buckner   | 26  | 1-3   | 0-0   | 0-0  | 5   | 5                               | 4                                    | 2                                      |
| Pariseau  | 20  | 1-4   | 0-2   | 2-2  | 0   | 1                               | 2                                    | 4                                      |
| Stagg   | 2   | 0-1   | 0-0   | 0-0  | 0   | 0                               | 1                                    | 0                                      |
| Boardman  | 9   | 2-4   | 1-3   | 0-0  | 3   | 0                               | 2                                    | 5                                      |
| Denson  | 21  | 5-13  | 1-1   | 0-0  | 8   | 1                               | 1                                    | 11                                     |
| Thigpin   | 2   | 0-0   | 0-0   | 0-0  | 0   | 0                               | 0                                    | 0                                      |
| Teαm  |   |   |   |  | 2   |                                 |                                      |  |
| Totals  | 200   | 26-62   | 5-13  | 13-17  | 40  | 19                              | 19                                   | 70                                     |
| NOTRE DA  | ME (  | 61)   |   |  |   |                                 |                                      |  |
| Nothe Di  | THE (   | 01)   |   |  |   |                                 |                                      |  |
|   | min   | <u>fq-α</u>   | <u>3fq-α</u>  | <u>ft-a</u>  | reb                                       | ast                             | pf                                   | tp                                     |
| Player<br>Batteast  | <u>min</u><br>39  | -   | <u>3fg-α</u><br>0-0   | <u>ft-α</u><br>4-4   | 8   | ast<br>1                        | pf<br>l                              | <b><u>tp</u></b><br>20                 |
| <u>Player</u>   | <u>min</u><br>39<br>32  | <u>fg-α</u>   | 0-0<br>0-1  |  | 8<br>2                                    | 1<br>0                          | 1<br>4                               | 20<br>8                                |
| <b>Player</b><br>Batteast<br>LaVere<br>Borton   | min<br>39<br>32<br>29   | <u><b>fg-а</b></u><br>8-19<br>2-6<br>3-5                              | 0-0<br>0-1<br>0-0   | 4-4<br>4-6<br>0-0  | 8<br>2<br>8                               | 1                               | 1<br>4<br>1                          | 20<br>8<br>6                           |
| <b>Player</b><br>Batteast<br>LaVere<br>Borton<br>Duffy                                      | <u>min</u><br>39<br>32  | <b><u>fg-a</u></b><br>8-19<br>2-6<br>3-5<br>6-12                      | 0-0<br>0-1  | 4-4<br>4-6<br>0-0<br>9-10                                    | 8<br>2<br>8<br>3                          | 1<br>0<br>0<br>4                | 1<br>4<br>1<br>0                     | 20<br>8<br>6<br>24                     |
| <b>Player</b><br>Batteast<br>LaVere<br>Borton   | min<br>39<br>32<br>29<br>37<br>23   | <u><b>fg-а</b></u><br>8-19<br>2-6<br>3-5                              | 0-0<br>0-1<br>0-0   | 4-4<br>4-6<br>0-0  | 8<br>2<br>8<br>3<br>1                     | 1<br>0<br>4<br>0                | 1<br>4<br>1                          | 20<br>8<br>6                           |
| Player<br>Batteast<br>LaVere<br>Borton<br>Duffy<br>Gray<br>Gaines                           | min<br>39<br>32<br>29<br>37   | <b><u>fg-a</u></b><br>8-19<br>2-6<br>3-5<br>6-12                      | 0-0<br>0-1<br>0-0<br>3-6                                    | 4-4<br>4-6<br>0-0<br>9-10                                    | 8<br>2<br>8<br>3                          | 1<br>0<br>0<br>4                | 1<br>4<br>1<br>0<br>1<br>4           | 20<br>8<br>6<br>24<br>3<br>0           |
| <b>Player</b><br>Batteast<br>LaVere<br>Borton<br>Duffy<br>Gray<br>Gaines<br>Allen           | min<br>39<br>32<br>29<br>37<br>23<br>16<br>8                                | <b>fg-a</b><br>8-19<br>2-6<br>3-5<br>6-12<br>1-6<br>0-1<br>0-2        | 0-0<br>0-1<br>0-0<br>3-6<br>0-0<br>0-0<br>0-0               | 4-4<br>4-6<br>0-0<br>9-10<br>1-2<br>0-0<br>0-0               | 8<br>2<br>8<br>3<br>1<br>1<br>0           | 1<br>0<br>4<br>0<br>2<br>0      | 1<br>4<br>1<br>0<br>1<br>4<br>2      | 20<br>8<br>6<br>24<br>3<br>0<br>0      |
| <b>Player</b><br>Batteast<br>LaVere<br>Borton<br>Duffy<br>Gray<br>Gaines<br>Allen<br>Erwin  | min<br>39<br>32<br>29<br>37<br>23<br>16                                     | <b><u>fg-a</u></b><br>8-19<br>2-6<br>3-5<br>6-12<br>1-6<br>0-1        | 0-0<br>0-1<br>0-0<br>3-6<br>0-0<br>0-0                      | 4-4<br>4-6<br>0-0<br>9-10<br>1-2<br>0-0                      | 8<br>2<br>3<br>1<br>1<br>0<br>4           | 1<br>0<br>4<br>0<br>2           | 1<br>4<br>1<br>0<br>1<br>4           | 20<br>8<br>6<br>24<br>3<br>0           |
| <b>Player</b><br>Batteast<br>LaVere<br>Borton<br>Duffy<br>Gray<br>Gaines<br>Allen           | min<br>39<br>32<br>29<br>37<br>23<br>16<br>8                                | <b>fg-a</b><br>8-19<br>2-6<br>3-5<br>6-12<br>1-6<br>0-1<br>0-2        | 0-0<br>0-1<br>0-0<br>3-6<br>0-0<br>0-0<br>0-0               | 4-4<br>4-6<br>0-0<br>9-10<br>1-2<br>0-0<br>0-0<br>0-0<br>0-0 | 8<br>2<br>8<br>3<br>1<br>1<br>0<br>4<br>5 | 1<br>0<br>4<br>0<br>2<br>0      | 1<br>4<br>1<br>0<br>1<br>4<br>2      | 20<br>8<br>6<br>24<br>3<br>0<br>0      |
| <b>Player</b><br>Batteast<br>LaVere<br>Borton<br>Duffy<br>Gray<br>Gaines<br>Allen<br>Erwin  | min<br>39<br>32<br>29<br>37<br>23<br>16<br>8                                | <b>fg-a</b><br>8-19<br>2-6<br>3-5<br>6-12<br>1-6<br>0-1<br>0-2        | 0-0<br>0-1<br>0-0<br>3-6<br>0-0<br>0-0<br>0-0               | 4-4<br>4-6<br>0-0<br>9-10<br>1-2<br>0-0<br>0-0               | 8<br>2<br>8<br>3<br>1<br>1<br>0<br>4<br>5 | 1<br>0<br>4<br>0<br>2<br>0      | 1<br>4<br>1<br>0<br>1<br>4<br>2      | 20<br>8<br>6<br>24<br>3<br>0<br>0      |
| Player<br>Batteast<br>LaVere<br>Borton<br>Duffy<br>Gray<br>Gaines<br>Allen<br>Erwin<br>Team | min<br>39<br>32<br>29<br>37<br>23<br>16<br>8<br>16<br>8<br>16<br><b>200</b> | <b>fg-a</b><br>8-19<br>2-6<br>3-5<br>6-12<br>1-6<br>0-1<br>0-2<br>0-0 | 0-0<br>0-1<br>0-0<br>3-6<br>0-0<br>0-0<br>0-0<br>0-0<br>0-0 | 4-4<br>4-6<br>0-0<br>9-10<br>1-2<br>0-0<br>0-0<br>0-0<br>0-0 | 8<br>2<br>8<br>3<br>1<br>1<br>0<br>4<br>5 | 1<br>0<br>4<br>0<br>2<br>0<br>0 | 1<br>4<br>1<br>0<br>1<br>4<br>2<br>4 | 20<br>8<br>6<br>24<br>3<br>0<br>0<br>0 |


FG Pct: Arizona State 41.9, Notre Dame 39.2. **3-PT FG Pct:** Arizona State 38.5, Notre Dame 42.9. **FT Pct:** Arizona State 76.5, Notre Dame 81.8. **Turnovers:** Arizona State 22, Notre Dame 24.8. **Blocked Shots:** Arizona State 3, Notre Dame 9 (Batteast, LaVere 3). **Steals:** Arizona State 13 (Buckner 5), Notre Dame 17 (Borton, Duffy 4). **Attendance:** 2,598.

# Announcing the Director's Circle

This fall we were thrilled to launch a recognition society within the Rockne Heritage Fund - the Director's Circle. Through this new recognition society, the University honors those alumni, parents and friends who demonstrate a tangible interest in supporting Our Lady's University. An annual gift of \$1,000 or more to the Rockne Heritage Fund, automatically enrolls donors in the Director's Circle.

# Give a Gift and Leave a Legacy

All Notre Dame alumni, parents and friends are encouraged to make a gift to the Rockne Heritage Fund.



Director's Circle

# How to make a gift:

- Send a check payable to the University of Notre Dame (see address below).
- Go to our web page at www.und.com.
  - -- Click on the Rockne Heritage Fund logo.
  - -- Click on "Make a Gift Now" to make a credit card gift online.
  - -- Specify "Rockne Heritage Fund" in the comments section.
- Specify if your employer has a matching gift program.
- Notre Dame employees may request a payroll deduction form.

University of Notre Dame Rockne Heritage Fund P.O. Box 519 Notre Dame, Indiana 46556

# **Remember:**

• Ticket assistance for home football games begins at the \$1,000 giving level.

• All gifts made to the Rockne Heritage Fund are credited toward eligibility for the following year's Alumni Football Ticket Lottery.

• When you make a gift to the Rockne Heritage Fund, you are joining a family whose faith in Our Lady's University is unbending, whose vision of excellence never fades and whose footprints forge the path of greatness for generations to come.

**Contact Information:** 

Maureen L. McNamara Executive Director 574.631.9443 rocknedc.1@nd.edu