# NOTRE DARECORDS



Jacqueline

Batteast ranks

among the top five

on 16 of Notre

Dame career

statistical charts,

including points

(fourth), rebounds

(fourth) and

blocked shots

(third).



# Single-Game

#### Most Points, Half -

61 (1st) vs. Cleveland State on Nov. 26, 2002 (Notre Dame 107, Cleveland State 65)

#### **Most Points, Game -**

113 vs. Liberty on Nov. 24, 1989 (Notre Dame 113, Liberty 35)

#### **Most Points, Home Game -**

111 vs. West Virginia on Jan. 7, 1999 (Notre Dame 111, West Virginia 90)

#### Most Points, Road Game -

97, three times (last: at Providence on Jan. 30, 1999) (Notre Dame 97, Providence 59)

#### **Most Points, Losing Effort -**

93 vs. Northwestern State on March 24, 1995 (Northwestern State 103, Notre Dame 93, ot)

#### **Most Points, Both Teams** -

201 vs. West Virginia on Jan. 7, 1999 (Notre Dame 111, West Virginia 90)

#### Fewest Points, Half -

12 (1st) vs. Virginia on Feb. 22, 1981 (Virginia 68, Notre Dame 40)

#### Fewest Points, Game -

34 vs. San Diego State on March 21, 1981 (San Diego State 71, Notre Dame 34)

#### Fewest Points, Home Game -

38 vs. Villanova on Jan. 24, 2004 (Notre Dame 38, Villanova 36)

#### Fewest Points, Road Game -

41, twice (last: at Seton Hall on March 1, 2005) (Notre Dame 41, Seton Hall 35)

#### Fewest Points, Winning Effort -

38 vs. Villanova on Jan. 24, 2004 (Notre Dame 38, Villanova 36)

#### Fewest Points, Both Teams -

74 vs. Villanova on Jan. 24, 2004 (Notre Dame 38, Villanova 36)

#### **Largest Margin of Victory -**

78 vs. Liberty on Nov. 24, 1989 (Notre Dame 113, Liberty 35)

#### **Largest Margin of Defeat -**

76 vs. South Carolina on Jan. 31, 1981 (South Carolina 124, Notre Dame 48)

#### Largest Game-Opening Scoring Run -

26-0 vs. Dayton on Dec. 13, 2003

#### **Most Unanswered Points Scored -**

31 vs. Pittsburgh on Jan. 18, 1997

#### Most Field Goals Made -

44, three times (last: vs. Marquette on Dec.

21, 1990 - attempted: 73)

#### **Most Field Goals Attempted -**

97 vs. Grace on Jan. 31, 1978 (made: 31)

#### **Highest Field Goal Percentage -**.702 (40-57) vs. Xavier on Feb. 9, 1985

#### **Most 3-Point Field Goals Made -**

13 at Miami on Jan. 2, 2002 (attempted: 24)

#### **Most 3-Point Field Goals Attempted -**28 vs. Army on Nov. 26, 2001 (made: 10)

**Highest 3-Point Field Goal Pct. –** 1.000 (5-5) vs. Duke on Nov. 17, 2004

### **Consecutive Games With A 3-Point Goal -**

93 from Feb. 12, 1997 to Jan. 22, 2000

#### Most Free Throws Made -

33, twice (last: vs. George Washington on March 19, 2000 - attempted: 45)

### **Most Free Throws Attempted -**

46 vs. Xavier on Feb. 8, 1986 (made: 26)

### **Highest Free Throw Percentage** -

1.000 (18-18) at Valparaiso on Nov. 30, 2004

#### Most Rebounds -

74 vs. IPFW on Jan. 24, 1978

#### Most Assists -

38 vs. Marquette on Dec. 21, 1990

#### Fewest Turnovers -

67 at DePaul on Feb. 12, 2006

#### **Most Turnovers -**

50 vs. Michigan on Dec. 8, 1979

#### **Most Blocked Shots -**

18 at Bradley on Feb. 18, 1983

#### **Most Steals -**

29, twice (last: at Saint Louis on Jan. 31, 1991)

#### **POINTS**

#### Most Points

- 1. 41, Ruth Riley at Providence, 1/30/99
- 40, Katryna Gaither vs. Ohio, 11/29/96
- 36, Ruth Riley vs. Miami, 2/22/00
- 36, Ruth Riley vs. Providence, 1/10/99
- 36, Beth Morgan vs. Alabama, 3/22/97

#### **FIELD GOALS**

#### **Most Field Goals Made**

- 18, Ruth Riley at Providence, 1/30/99
- 17, Katryna Gaither vs. Ohio, 11/29/96
- 16, Katryna Gaither at Cleveland State, 2/16/95 3.
- 15, Michelle Marciniak at Georgia, 12/8/91
- 5. 14, by five players

#### **Most Field Goals Attempted**

- 31, Beth Morgan at Connecticut, 3/4/97
- 30, Shari Matvey vs. Chicago State, 1/11/80
- 26, Katryna Gaither at Cleveland State, 2/16/95
- 25, by four players

#### Field Goal Percentage (min. 7 made)

1. 1.000 (12-12), Karen Robinson at Saint Louis, 1/14/89 1.000 (9-9), Crystal Erwin vs. Washington, 12/11/04 1.000 (9-9), Sandy Botham vs. Evansville, 2/28/86 1.000 (7-7), Teresa Borton vs. West Virginia, 2/1/03 1.000 (7-7), Teresa Borton vs. Seton Hall, 1/9/02 (BIG EAST rookie record) 1.000 (7-7), Alicia Ratay at Rutgers, 2/19/00 (BIG EAST rookie record)

#### **3-POINT FIELD GOALS**

#### **Most 3-Point Field Goals Made**

- 1. 8, Sheila McMillen vs. St. John's, 2/28/98 (12 att.)
- 7, Alicia Ratay at Providence, 2/16/03 (9)
- 7, Alicia Ratay vs. Syracuse, 3/3/02 (14)
- 7, Alicia Ratay at Miami, 1/2/02 (9) 7, Alicia Ratay at Rutgers, 2/19/00 (7)

#### Most 3-Point Field Goals Attempted

- 15, Sheila McMillen vs. St. John's, 1/23/99 (6 made) 14, Alicia Ratay vs. Syracuse, 3/3/02 (7)
- 14, Sheila McMillen vs. Syracuse, 2/17/99 (6)
- 14, Sheila McMillen at Rutgers, 2/13/99 (6)
- 13, Sheila McMillen vs. West Virginia, 1/7/99 (5) 13, Sheila McMillen vs. Toledo, 12/2/98 (6)

#### 3-Point Percentage (min. 4 made)

- 1. 1.000 (7-7), Alicia Ratay at Rutgers, 2/19/00 1.000 (5-5), Sheila McMillen vs. Connecticut, 12/8/98 1.000 (4-4), Niele Ivey vs. Wisconsin, 11/22/00 1.000 (4-4), Beth Morgan at Boston College, 1/7/97
- 5. .857 (6-7), Sheila McMillen at UCLA, 11/30/97

#### **FREE THROWS**

#### **Most Free Throws Made**

- 18, Ruth Riley vs. Miami, 2/22/00 (23 att.)
- 15, Beth Morgan vs. Georgetown, 1/25/97 (16)
- 14, Beth Morgan at Texas, 3/17/97 (18) 13, Ruth Riley vs. Connecticut, 1/15/01 (13)
- 12, three times (last: Megan Duffy vs. Marquette, 1/10/06)



Karen Robinson had the greatest single-game shooting performance in school history, making all 12 of her shots in a 1989 win at Saint Louis.

#### **Most Free Throws Attempted**

- 23, Ruth Riley vs. Miami, 2/22/00 (18 made)
- 18, Beth Morgan at Texas, 3/17/97 (14)
- 18, Janice Crowe vs. Concordia, 12/6/80 (9)
- 16, Courtney LaVere at Villanova, 1/25/03 (12) 16, Beth Morgan vs. Georgetown, 1/25/97 (15)

#### Free Throw Percentage (min. 10 made)

- 1. 1.000 (13-13), Ruth Riley vs. Connecticut, 1/15/01 1.000 (12-12), Kelley Siemon at UCLA, 11/30/97 1.000 (10-10), Jacqueline Batteast vs. Villanova, 1/24/04
  - 1.000 (10-10), Carey Poor vs. Massachusetts, 3/25/95
  - 1.000 (10-10), Beth Morgan at Wisconsin-Green Bay, 1/25/95
  - 1.000 (10-10), Lavetta Willis at Michigan State, 2/3/84

#### REBOUNDS

#### **Most Rebounds**

- 22, Jane Politiski vs. Goshen, 2/13/78
- 21, Jane Politiski at Marion, 2/16/79
- 21, Jane Politiski at Indiana Tech, 2/15/78
- 20, Heidi Bunek at DePaul, 1/20/88
- 20, Jane Politiski vs. Vincennes, 3/4/78

#### **ASSISTS**

#### **Most Assists**

- 1. 17, Mary Gavin vs. Marquette, 1/31/87
- 15, Mary Gavin vs. Northern Illinois, 12/15/85
- 13, Niele Ivey vs. North Carolina, 12/4/99
  - 13, Coquese Washington at Syracuse, 12/31/91 13, Mary Gavin vs. DePaul, 1/18/87
- 13, Mary Gavin vs. Evansville, 2/28/86
- 13, Denise Basford at Detroit, 2/18/84

#### **BLOCKED SHOTS**

#### **Most Blocks**

- 11, Amanda Barksdale vs. Boston College, 2/10/02
- 8, Amanda Barksdale vs. Marquette, 12/22/01
  - 8, Ruth Riley vs. Duke, 11/21/98
- 8, Shari Matvey at Wisconsin-LaCrosse, 3/15/80

## **STEALS**

5. 7, seven times

### **Most Steals**

- 1. 10, Mary Gavin vs. Marquette, 1/31/87
- 8, Le'Tania Severe vs. Georgetown, 2/5/03
  - 8, Coquese Washington vs. Stanford, 11/24/91 8, Mary Gavin vs. Montana, 12/31/86
  - 8, Mary Beth Schueth vs. Xavier, 2/9/8

## **Joyce Center** Records

#### **POINTS**

#### **Most Points**

- 1. 36, Ruth Riley vs. Miami, 2/22/00
  - 36, Ruth Riley vs. Providence, 1/10/99
- 3. 34. Katrvna Gaither vs. Cleveland State, 1/9/95
- 32, four times (last: Megan Duffy vs. Marquette,

Most Points, Team: 111 vs. West Virginia, 1/7/99 Fewest Points, Team: 38 vs. Villanova, 1/24/04 Most Points, Opponent Individual: 35, Shelly Pennefather, Villanova, 2/11/84

Most Points, Opponent Team: 124, South Carolina, 1/31/81

Fewest Points, Opponent Team: 25, Grace, 1/31/78

#### FIELD GOALS

#### **Most Field Goals Made**

- 1. 16, Katryna Gaither vs. Cleveland State, 1/9/95 (20 attempts)
- 2. 13, Jacqueline Batteast vs. Middle Tennessee, 3/23/04 (17)
- 3. 12, Katryna Gaither vs. Syracuse, 1/10/96 (19) 12, Katryna Gaither vs. Dayton, 1/2/95 (19)
- 5. 11, seven times (last: Jacqueline Batteast vs. Ohio State, 11/20/04)

Most Field Goals Made, Team: 44 vs. Marquette, 12/21/90 (73)

Most Field Goals Made, Opponent Individual: 17, Shelly Pennefather, Villanova, 2/11/84 (24)

**Most Field Goals Made, Opponent Team:** 55, South Carolina, 1/31/81 (82)

#### **Most Field Goals Attempted**

- 1. 25, Jacqueline Batteast vs. Michigan State, 12/2/04 (6 made)
  - 25, Letitia Bowen vs. Butler, 3/4/93 (9)
- 3. 23, Jacqueline Batteast vs. Ohio St., 11/20/04 (11) 23, Beth Morgan vs. Seton Hall, 2/22/97 (8)
- 22, Jacqueline Batteast vs. Georgetown, 2/5/03 (8) 22, Karen Robinson vs. Saint Louis, 2/19/91 (n/a)

Most Field Goals Attempted, Team: 97 vs. Grace, 1/31/78 (31)

**Most Field Goals Attempted, Opponent Individual:** 28, Cornelia Gayden, LSU, 12/19/93 (12) Most Field Goals Attempted, Opponent Team: 80, Miami, 1/11/03 (29)

#### Highest Field Goal Percentage (min. 7 made)

1. 1.000 (9-9), Crystal Erwin vs. Washington, 12/11/04 1.000 (9-9), Sandy Botham vs. Evansville, 2/28/86 1.000 (7-7), Teresa Borton vs. West Virginia, 2/1/03 1.000 (7-7), Teresa Borton vs. Seton Hall, 1/9/02 (BIG EAST rookie record)

**Highest Field Goal Percentage, Team:** .702 (40-57) vs. Xavier, 2/9/85

**Highest Field Goal Percentage, Opponent** Individual: 1.000 (10-10), Nykesha Sales, Connecticut,

**Highest Field Goal Percentage, Opponent Team:** .671 (55-82), South Carolina, 1/31/81

#### **3-POINT FIELD GOALS**

#### **Most 3-Point Field Goals Made**

- 1. 6, Megan Duffy vs. Wisconsin, 12/4/03 (10 attempts)
  - 6, Alicia Ratay vs. St. John's, 2/12/00 (9) 6, Sheila McMillen vs. Syracuse, 2/17/99 (14)
  - 6, Sheila McMillen vs. St. John's, 1/23/99 (15)
  - 6, Sheila McMillen vs. Toledo, 12/2/98 (13)
  - 6, Mollie Peirick vs. Marquette, 1/8/98 (9)

Most 3-Point Field Goals Made, Team: 11, three times (last: vs. St. John's, 1/23/99)

**Most 3-Point Field Goals Made, Opponent** Individual: 7, Andrea Morgan, DePaul, 2/28/88 (13) Most 3-Point Field Goals Made, Opponent Team: 13, twice (last: DePaul, 1/17/06 - 29 att.)

#### **Most 3-Point Field Goals Attempted**

- 1. 15, Sheila McMillen vs. St. John's, 1/23/99 (6 made)
- 2. 14. Sheila McMillen vs. Svracuse, 2/17/99 (6)
- 3. 13, Sheila McMillen vs. West Virginia, 1/7/99 (5) 13, Sheila McMillen vs. Toledo, 12/2/98 (6)

Most 3-Point Field Goals Attempted, Team: 28 vs. Army, 11/26/01 (10)

Most 3-Point Field Goals Attempted, Opponent Individual: 15, Lenae Williams, DePaul, 12/31/01 (3) Most 3-Point Field Goals Attempted, Opponent **Team:** 33, Connecticut, 1/15/01 (13)

#### Highest 3-Point Percentage (min. 4 made)

- 1. 1.000 (5-5), Sheila McMillen vs. Connecticut,
  - 1.000 (4-4), Audrey Gomez vs. Dayton, 2/13/93 1.000 (4-4), Coquese Washington vs. Xavier, 1/29/91
- 4. .833 (5-6), Alicia Ratay vs. IPFW, 12/21/02 .833 (5-6), Alicia Ratay vs. Arizona, 11/20/00

Highest 3-Point Field Goal Percentage, Team: 1.000 (5-5) vs. Duke, 11/17/04

Highest 3-Point Field Goal Percentage, **Opponent Individual:** .800 (4-5), twice (last: Danielle Kamm, Marquette, 1/10/06)

Highest 3-Point Field Goal Percentage. **Opponent Team:** 1.000 (3-3), Pittsburgh, 2/15/98

#### **FREE THROWS**

#### **Most Free Throws Made**

- 1. 18, Ruth Riley vs. Miami, 2/22/00 (23 attempts)
- 2. 15, Beth Morgan vs. Georgetown, 1/25/97 (16)
- 13, Ruth Riley vs. Connecticut, 1/15/01 (13)
- 12, Megan Duffy vs. Marquette, 1/10/06 (13)
- 12. Meaghan Leahy vs. Fordham, 11/27/00 (14)

Most Free Throws Made, Team: 33 vs. George Washington, 3/19/00 (45)

Most Free Throws Made, Opponent Individual: 15, Nadine Malcolm, Providence, 12/7/96 (16)

Most Free Throws Made, Opponent Team: 32, LaSalle, 1/5/92 (44)

#### **Most Free Throws Attempted**

- 1. 23, Ruth Riley vs. Miami, 2/22/00 (18 made)
- 2 18 Janice Crowe vs. Concordia 12/6/80 (9)
- 16, Kelley Siemon vs. Connecticut, 1/15/01 (3) 16, Beth Morgan vs. Georgetown, 1/25/97 (15)
- 5. 14, Meaghan Leahy vs. Fordham, 11/27/00 (12)

Most Free Throws Attempted, Team: 46, twice (last: vs Connecticut 1/15/01)

**Most Free Throws Attempted, Opponent** Individual: 16, twice (last: Nadine Malcolm,

Providence, 12/7/96)

**Most Free Throws Attempted, Opponent Team:** 44. LaSalle, 1/5/92 (32)

#### Highest Free Throw Percentage (min. 8 made)

1. 1.000 (13-13), Ruth Riley vs. Connecticut, 1/15/01 1.000 (10-10), Jacqueline Batteast vs. Villanova, 1/24/04

1.000 (9-9), Megan Duffy vs. DePaul, 1/17/06 1.000, (8-8), six times (last: Megan Duffy vs. Purdue, 1/16/05)

**Highest Free Throw Percentage, Team:** .960 (24-25) vs Marquette 12/1/93

**Highest Free Throw Percentage, Opponent** Individual: 1.000 (10-10), Nykesha Sales, Connecticut,

**Highest Free Throw Percentage, Opponent Team:** .952 (20-21), West Virginia, 1/14/98

#### REBOUNDS

#### **Most Rebounds**

- 18. Ruth Riley vs. Duke. 11/21/98 18, Letitia Bowen vs. Marquette, 12/1/94
- 18, Letitia Bowen vs. Georgetown, 12/30/92
- 4. 17, three times (last: Letitia Bowen vs. Xavier,

Most Rebounds, Team: 74 vs. IPFW, 1/24/78Most Rebounds, Opponent Individual: 20, Sue Wicks, Rutgers, 1/9/86

**Most Rebounds, Opponent Team:** 54, three times (last: Michigan State, 12/2/04)

#### **ASSISTS**

#### **Most Assists**

- 1. 17, Mary Gavin vs. Marquette, 1/31/87
- 2. 15, Mary Gavin vs. Northern Illinois, 12/15/85
- 13, Mary Gavin vs. DePaul, 1/18/87 13. Mary Gavin vs. Evansville, 2/28/86

**Most Assists, Team:** 38 vs. Marquette, 12/21/90 Most Assists, Opponent Individual: 12, twice (last: Stephanie Rich, Wisconsin, 12/4/03)

Most Assists, Opponent Team: 25, West Virginia, 1/7/99

#### **BLOCKED SHOTS**

#### **Most Blocks**

- 1. 11, Amanda Barksdale vs. Boston College, 2/10/02
- 2. 8. Amanda Barksdale vs. Marquette, 12/22/01
  - 8, Ruth Riley vs. Duke, 11/21/98
- 4. 7, Amanda Barksdale vs. USC, 12/9/01
- 5. 6, Teresa Borton vs. Michigan State, 12/2/04

Most Blocks, Team: 16 vs. Boston College, 2/10/02 Most Blocks, Opponent Individual: 7, twice (last: Alison Bales, Duke, 11/17/04)

Most Blocks, Opponent Team: 11, Duke, 11/17/04


#### **STEALS**

#### **Most Steals**

- 1. 10, Mary Gavin vs. Marquette, 1/31/87
- 2. 8, Le'Tania Severe vs. Georgetown, 2/5/03
  - 8. Coquese Washington vs. Stanford, 11/24/91
  - 8, Mary Beth Schueth vs. Xavier, 2/9/85
- 5. 7, five times (last: Megan Duffy vs. Colorado State, 11/22/04)

Most Steals, Team: 29 vs. Xavier, 2/9/85 Most Steals, Opponent Individual: 8, Amira Danforth, Detroit, 1/29/94

Most Steals, Opponent Team: 26, Michigan, 12/8/79



Current Irish associate head coach Coquese Washington helped the 1990-91 Notre Dame club pile up a school-record 397 steals.

#### Team Records

#### **WINS**

Mo	st	Wins

1.	34	2000-01		
2.	31	1996-97		
3.	27	2004-05		
	27	1999-2000		
5.	26	1998-99		
	<b>Fewest Wins:</b> 10, 1980-81			

#### **Highest Winning Percentage**

1.	.944 (34-2)	2000-01
2.	.843 (27-5)	1999-2000
	.839 (26-5)	
	.818 (27-6)	
	.816 (31-7)	
	. ,	

#### **Highest Conference Winning Percentage:** 1.000 (16-0 in MCC), 1989-90

**Lowest Winning Percentage:** .357 (10-18), 1980-81

#### **Longest Winning Streak**

1.	23	2000-01
2.	20	1999-2000
		1990-91
		1989-90
		1998-99

#### **Longest Win Streak To Start Season:**

23 (11/17/00-2/14/01)

**Longest Losing Streak:** 7 (2/16/82-11/27/83)

#### **GAMES**

#### **Games Played**

1.	38 (31-7)	1996-97
2.	36 (34-2)	2000-01
3.	33 (27-6)	2004-05
4.	32, six times(last: 21-11	in 2003-04)

#### Fewest Games: 17 (13-4), 1977-78

#### **POINTS**

#### **Most Points**

1.	2,882	1996-97 (28 g)
2.	2,778	2000-01 (36)
3.	2,512	1998-99 (31)
		1990-91 (32)
		1999-2000 (32)

#### Fewest Points

1.	1,065	1977-78 (17 g)
2.	1,432	1978-79 (22)
3.	1,623	1981-82 (25)
4.	1,680	1980-81 (28)
5.	1,793	1986-87 (27)

#### **SCORING**

#### **Highest Scoring Average**

1.	81.0	1998-99 (2,512 p, 31 g)
		1994-95 (2,428, 31)
		1990-91 (2,495, 32)
		1995-96 (2,415, 31)
		2000-01 (2,778, 36)

#### **Lowest Scoring Average**

1.	60.0	1980-81 (1,680 p, 28 g)
		1977-78 (1,065, 17)
		1979-80 (1,897, 30)
		2003-04 (2,054, 32)
		2005-06 (1,936, 30)

#### **Highest Scoring Margin**

1.	+21.4	2000-01
2.	+15.5	1998-99
3.	+15.2	1999-2000
4.	+15.1	1989-90
5.	+14.5	1985-86

#### Lowest Scoring Margin: (-7.8), 1980-81

#### FIELD GOALS

#### **Most Field Goals Made**

1.	1,091	1996-97
2.	1,014	1990-91
3.	1,011	2000-01
4.	932	1994-95
5.	928	1985-86

#### **Fewest Field Goals Made:** 466, 1977-78

#### Fewest Field Goals Made (Full Season):

589, 1978-79

#### **Most Field Goals Attempted**

#### **Fewest Field Goals Attempted:** 1,412, 1981-82

#### **Highest Field Goal Percentage**

1.	.532	1987-88 (836-1,572)
		1977-78 (170-335)
		1985-86 (928-1,847)
4.	.502	1989-90 (895-1,782)
5.	.501	1999-2000 (903-1.803)

Lowest Field Goal Percentage: .377, 1980-81 (684-1,812)

#### **3-POINT FIELD GOALS**

#### **Most 3-Point Field Goals Made**

		1996-97
3	169	1997-98
2.	173	2000-01
1.	178	

#### Fewest 3-Point Field Goals Made: 26, 1988-89

#### **Most 3-Point Field Goals Attempted**

1.	479	
2.	468	1996-97
3.	443	
4.	409	
5.	373	2000-01

### **Fewest 3-Point Field Goals Attempted:**

91, 1988-89

#### **Highest 3-Point Field Goal Percentage**

1.	.464	2000-01 (173-373)
2.	.422	1989-90 (54-128)
3.	.402	1999-2000 (137-341)
		1995-96 (138-355)
5.	.381	1997-98 (169-443)

Lowest 3-Point Field Goal Percentage: .286, 1988-89 (26-91)

#### **FREE THROWS**

#### **Most Free Throws Made**

1.	584	1998-99
		2000-01
		1997-98
4	545	1996-97
		2002-03

#### Fewest Free Throws Made: 170, 1977-78

#### **Most Free Throws Attempted**

1.	859	2000-01
2.	806	1997-98
3.	792	1998-99
4.	734	1996-97
5.	732	2002-03
		1999-2000

#### Fewest Free Throws Attempted: 335, 1977-78

#### **Highest Free Throw Percentage**

1996-97 (545-734)
2002-03 (543-732)
1990-91 (397-536)
2004-05 (533-720)
1998-99 (584-792)

**Lowest Free Throw Percentage:** .529, 1978-79 (254-480)

#### **REBOUNDS**

#### **Most Rebounds**

1.	1,536	1996-97
2.	1,490	2000-01
	1,367	
4.	1,360	1998-99
5.	1,358	1994-95

#### **Fewest Rebounds:** 907, 1981-82

#### **Highest Rebound Average**

1.	45.2	1979-80
2.	44.8	1993-94
3.	44.7	1980-81
4.	44.6	1978-79
5.	43.9	1998-99

Lowest Rebound Average: 34.3, 1988-89

#### **Highest Rebound Margin**

1.	+9.9	1998-99
2.	+8.0	1999-2000
	+8.0	1994-95
4.	+7.6	1993-94
5.	+6.9	2001-02
	+6.9	

#### **Lowest Rebound Margin:** (-1.8), 2005-06

#### **ASSISTS** Most Assists

MIG	3t A	7991919
1.	682	1996-97
2.	650	2000-01
3.	610	1990-91
4.	607	1999-2000
5.	569	1987-88

#### Fewest Assists: 288, 1980-81

#### **BLOCKED SHOTS**

Fewest Blocks: 38, 1992-93

#### **Most Blocks**

1.	228	2000-01
2.	189	2001-02
3.	178	1979-80
4.	169	1999-2000
		2004-05

#### **STEALS**

#### **Most Steals**

1.	397	1990-91
2.	394	1996-97
3.	344	1995-96
		1994-95
5.	328	1997-98

#### Fewest Steals: 213, 1986-87 & 2001-02

#### **FOULS**

#### **Most Fouls**

1.	684	1991-92
2.	666	1997-98
3.	661	1996-97
4.	643	1994-95
5.	624	1993-94

#### **Fewest Fouls**

382	1977-78
414	1981-82
468	1987-88
479	2001-02
487	2005-06
	414 468 479

#### **Most Disqualifications (Fouled Out)**

1.	22	1993-94
2.	20	1994-95
	20	1991-92
4.	19	1986-87
5.	17	1997-98

#### Fewest Disqualifications (Fouled Out)

1.	4	2001-02
2.	6	2005-06
	6	2000-01
	6	1981-82
5.	8	2004-05
	8	

#### **TURNOVERS**

#### Most Turnovers (not kept before 1987-88)

1.	722	1996-97
2.	710	1991-92
3.	691	1997-98
4.	690	1994-95
5.	689	1999-2000

#### **Fewest Turnovers**

1.	430	2005-06
2.	516	2001-02
3.	536	2004-05
4.	549	1989-90
5.	563	2003-04

#### **DOUBLE-DOUBLES**

#### **Most Double-Doubles**

1.	25	1979-80
2.	22	
	22	1996-97
	22	
	22	1989-90

#### $\textbf{Fewest Double-Doubles:}\ 5,\ 2005\text{-}06$

#### Individual Records

#### **POINTS**

#### **Most Points**

	<u>Player</u>	Season	Pts.
1.	Katryna Gaither	1996-97	776
2.	Beth Morgan	1996-97	696
3.	Ruth Riley	2000-01	672
4.	Beth Morgan	1995-96	626
5.	Katryna Gaither	1995-96	613
6.	Katryna Gaither	1994-95	590
7.	Trena Keys	1985-86	587
8.	Jacqueline Batteast	2004-05	559
9.	Karen Robinson	1990-91	538
10.	Shari Matvey	1979-80	529

Most Double-Figure Games: 37, Katryna Gaither, 1996-97

#### **Consecutive Double-Figure Games (Same** Season): 31, Katryna Gaither, 1995-96

Most 20-Point Games: 20, Katryna Gaither, 1996-

Most 30-Point Games: 3, three times (last: Beth Morgan, 1995-96)

#### **SCORING**

#### **Highest Scoring Average**

	<u>Player</u>	<u>Season</u>	<b>PPG</b>
1.	Katryna Gaither	1996-97	20.4
2.	Beth Morgan	1995-96	20.2
3.	Katryna Gaither	1995-96	19.8
4.	Trena Keys	1985-86	19.6
5.	Katryna Gaither	1994-95	19.0
6.	Ruth Riley	2000-01	18.7
7.	Beth Morgan	1996-97	18.3
8.	Heidi Bunek	1987-88	17.93
9.	Beth Morgan	1993-94	17.86
10.	Beth Morgan	1994-95	17.85

#### **FIELD GOALS**

#### **Most Field Goals Made**

	Player	Season	<b>FGM</b>
1.	Katryna Gaither	1996-97	324
2.	Katryna Gaither	1995-96	261
3.	Katryna Gaither	1994-95	252
4.	Trena Keys	1985-86	250



All-America center Ruth Riley posted the best singleseason field goal percentage in school history, shooting .683 in 1998-99.

5.	Ruth Riley	2000-01	245
6.	Shari Matvey	1979-80	237
7.	Beth Morgan	1996-97	235
8.	Karen Robinson	1990-91	228
9.	Beth Morgan	1995-96	219
10.	Margaret Nowlin	1991-92	212
	Heidi Bunek	1987-88	212
	Trena Kevs	1984-85	212

#### Consecutive Field Goals Made: 17, Carey Poor, 2/26/94-3/6/94

#### **Consecutive Field Goals Made (Guard):**

13, Karen Robinson, 1/12/89-1/14/89

#### **Most Field Goals Attempted**

	<u>Player</u>	<u>Season</u>	<b>FGA</b>
1.	Beth Morgan	1996-97	575
2.	Katryna Gaither	1996-97	544
3.	Jacqueline Batteast	2004-05	505
4.	Trena Keys	1985-86	483
5.	Beth Morgan	1995-96	475
	Karen Robinson	1990-91	475
7.	Jacqueline Batteast	2002-03	461
8.	Jacqueline Batteast	2003-04	451
9.	Katryna Gaither	1995-96	412
10.	Beth Morgan	1993-94	410
	Trena Keys	1984-85	410

#### **Highest Field Goal Percentage**

(mı	(min. 3.5 made per game)				
	Player	<u>Season</u>	FGM-A	Pct.	
1.	Ruth Riley	1998-99	198-290	.683	
2.	Sandy Botham	1985-86	172-269	.639	
3.	Katryna Gaither	1995-96	262-412	.633	
4.	Ruth Riley	2000-01	245-390	.628	
5.	Katryna Gaither	1994-95	252-406	.621	
6.	Ruth Riley	1999-00	193-314	.615	
7.	Heidi Bunek	1987-88	212-348	.609	
8.	Carey Poor	1993-94	99-163	.607	
9.	Sandy Botham	1987-88	176-291	.605	
10.	Heidi Bunek	1986-87	161-267	.603	

## Single-Season Records



Sheila McMillen not only holds the Notre Dame single-season records for three-point field goals made and attempted, but she also ranks fifth in school history after averaging 33.81 minutes per game in 1998-99.

## **3-POINT FIELD GOALS**Most 3-Point Field Goals Made

	<u>Player</u>	<u>Season</u>	3FGM
1.	Sheila McMillen	1998-99	98
2.	Alicia Ratay	2000-01	81
3.	Alicia Ratay	1999-00	73
4.	Beth Morgan	1995-96	71
5.	Sheila McMillen	1997-98	68
6.	Niele Ivey	1999-00	61
	Beth Morgan	1996-97	61
8.	Megan Duffy	2005-06	58
	Alicia Ratay	2001-02	58
10.	Niele Ivey	2000-01	57
	Mollie Peirick	1997-98	57

**Consecutive Games With a 3-Point Field Goal (Same Season):** 28, Beth Morgan, 1995-96

#### **Most 3-Point Field Goals Attempted**

<u>Player</u>	<u>Season</u>	3FGA
Sheila McMillen	1998-99	247
Beth Morgan	1996-97	187
Beth Morgan	1995-96	178
Sheila McMillen	1997-98	172
Megan Duffy	2005-06	167
Niele Ivey	1999-00	167
Mollie Peirick	1997-98	163
Alicia Ratay	1999-00	152
Alicia Ratay	2000-01	148
Alicia Ratay	2001-02	142
Sheila McMillen	1996-97	142
	Sheila McMillen Beth Morgan Beth Morgan Sheila McMillen Megan Duffy Niele Ivey Mollie Peirick Alicia Ratay Alicia Ratay	Sheila McMillen       1998-99         Beth Morgan       1996-97         Beth Morgan       1995-96         Sheila McMillen       1997-98         Megan Duffy       2005-06         Niele Ivey       1999-00         Mollie Peirick       1997-98         Alicia Ratay       1999-00         Alicia Ratay       2000-01         Alicia Ratay       2001-02

#### **Highest 3-Point Field Goal Percentage**

(min. 1.0 made per game)

	<u>Player</u>	<u>Season</u>	3FGM-A	Pct.
1.	Alicia Ratay	2000-01	81-148	.547*
2.	Alicia Ratay	1999-00	73-152	.480
3.	Alicia Ratay	2002-03	50-108	.463
4.	Sheila McMillen	1995-96	41-89	.461
5.	Niele Ivey	1998-99	47-105	.448
6.	Niele Ivey	2000-01	57-129	.442
7.	Lisa Kuhns	1989-90	37-85	.435
8.	Sherri Orlosky	1992-93	31-74	.419
9.	Mollie Peirick	1996-97	39-94	.415
10.	Alicia Ratay	2001-02	58-142	.408
* - A	CAA sophomore recor	rd		

#### **FREE THROWS**

#### **Most Free Throws Made**

	<u>Player</u>	<u>Season</u>	FTM
1.	Ruth Riley	2000-01	182
2.	Beth Morgan	1996-97	165
3.	Megan Duffy	2004-05	137
4.	Megan Duffy	2005-06	135
5.	Ruth Riley	1999-00	132
6.	Katryna Gaither	1996-97	128
7.	Jacqueline Batteast	2004-05	127
8.	Alicia Ratay	2002-03	126
9.	Ruth Riley	1998-99	118
10.	Beth Morgan	1995-96	117

#### **Most Free Throws Attempted**

	<u>Player</u>	<u>Season</u>	<u>FTA</u>	
1.	Ruth Riley	2000-01	237	
2.	Beth Morgan	1996-97	204	
3.	Katryna Gaither	1996-97	180	
4.	Ruth Riley	1998-99	171	
5.	Katryna Gaither	1994-95	167	
6.	Ruth Riley	1999-00	164	
7.	Jacqueline Batteast	2004-05	162	
8.	Katryna Gaither	1995-96	157	
9.	Megan Duffy	2004-05	153	
10.	Megan Duffy	2005-06	152	
Highest Free Throw Persontage				

#### **Highest Free Throw Percentage**

(min. 2.0 made per game)

	Player	Season	FTM-A	Pct.
1.	Megan Duffy	2004-05	137-153	.895
2.	Megan Duffy	2005-06	135-152	.888
3.	Alicia Ratay	2001-02	112-127	.882
4.	Alicia Ratay	2002-03	126-143	.881
5.	Sheila McMillen	1998-99	88-101	.871
6.	Niele Ivey	1998-99	80-92	.870
7.	Beth Morgan	1995-96	117-137	.854
8.	Krissi Davis	1990-91	107-126	.849
9.	Charel Allen	2004-05	72-85	.847
10.	Carey Poor	1992-93	49-58	.845

#### **REBOUNDS**

#### **Most Rebounds**

	<u>Player</u>	<u>Season</u>	<u>Rebs.</u>
1.	Katryna Gaither	1996-97	368
2.	Shari Matvey	1979-80	305
3.	Katryna Gaither	1995-96	283
4.	Ruth Riley	2000-01	281
5.	Jacqueline Batteast	2003-04	276
	Letitia Bowen	1993-94	276
7.	Margaret Nowlin	1991-92	270
8.	Jacqueline Batteast	2002-03	267
9.	Ruth Riley	1998-99	260
10.	Letitia Bowen	1994-95	259

#### **Highest Rebounding Average**

	Player	Season	RPG
1.	Shari Matvey	1979-80	10.2
2.	Letitia Bowen	1992-93	9.8
3.	Katryna Gaither	1996-97	9.7
4.	Jane Politiski	1977-78	9.6
5.	Letitia Bowen	1993-94	9.5
6.	Katryna Gaither	1995-96	9.13
7.	Mary Beth Schueth	1981-82	9.08
8.	Mary Beth Schueth	1982-83	9.0
9.	Heidi Bunek	1987-88	8.8
10.	Margaret Nowlin	1991-92	8.7

#### **ASSISTS**

#### **Most Assists**

MIC	WOST ASSISTS				
	Player	<u>Season</u>	Asst.		
1.	Niele Ivey	2000-01	247		
2.	Mary Gavin	1987-88	243		
3.	Mary Gavin	1986-87	214		
4.	Mary Gavin	1985-86	205		
5.	Mollie Peirick	1997-98	199		
6.	Niele Ivey	1999-00	194		
7.	Jeannine Augustin	1996-97	193		
8.	Karen Robinson	1988-89	184		
9.	Niele Ivey	1998-99	181		
10.	Coquese Washington	1990-91	179		
_	- 4 4	0.05 37 1 7			

**Best Assist-Turnover Ratio:** 2.67, Niele Ivey, 2000-01

#### **Highest Assist Average**

	<b>3</b>				
	<u>Player</u>	Season	APG		
1.	Mary Gavin	1987-88	8.7		
2.	Mary Gavin	1986-87	7.9		
3.	Niele Ivey	2000-01	6.9		
4.	Mary Gavin	1985-86	6.6		
5.	Niele Ivey	1998-99	6.5		
6.	Mollie Peirick	1997-98	6.2		
7.	Niele Ivey	1999-00	6.1		
8.	Karen Robinson	1988-89	5.8		
9.	Mollie Peirick	1995-96	5.7		
10.	Coquese Washington	1991-92	5.6		

#### **BLOCKED SHOTS**

#### **Most Blocks**

	<u>Player</u>	<u>Season</u>	Blks.
1.	Ruth Riley	2000-01	113
2.	Ruth Riley	1998-99	101
3.	Shari Matvey	1979-80	94
4.	Ruth Riley	1999-00	85
5.	Amanda Barksdale	2001-02	78
6.	Ruth Riley	1997-98	71
7.	Amanda Barksdale	2000-01	58
8.	Teresa Borton	2004-05	57
9.	Courtney LaVere	2005-06	50
	Jacqueline Batteast	2002-03	50

#### **Highest Block Average**

	<u>Player</u>	<u>Season</u>	<b>BPG</b>
1.	Ruth Riley	1998-99	3.3
2.	Ruth Riley	2000-01	3.14
3.	Shari Matvey	1979-80	3.13
4.	Amanda Barksdale	2001-02	3.0
5.	Ruth Riley	1999-00	2.7
6.	Ruth Riley	1997-98	2.2
7.	Teresa Borton	2004-05	1.73
8.	Courtney LaVere	2005-06	1.67
9.	Amanda Barksdale	2000-01	1.66
10.	Jacqueline Batteast	2002-03	1.6

	<u>Player</u>	<u>Season</u>	Stls.
1.	Niele Ivey	1999-00	95
2.	Niele Ivey	2000-01	94
3.	Mary Gavin	1987-88	93
4.	Jeannine Augustin	1996-97	92
5.	Megan Duffy	2004-05	90
6.	Coquese Washington	1990-91	83
7.	Krissi Davis	1988-89	81
8.	Mary Gavin	1986-87	80
9.	Coquese Washington	1991-92	79
10.	Coquese Washington	1992-93	78
H:	wheet Steel Average	•	

Highest Steal Average

;	3a	•	
	<u>Player</u>	<u>Season</u>	SPG
1.	Mary Gavin	1987-88	3.3
2.	Coquese Washington	1991-92	3.2
3.	Niele Ivey	1999-00	2.97
4.	Mary Gavin	1986-87	2.96
5.	Coquese Washington	1992-93	2.9
6.	Megan Duffy	2004-05	2.73
7.	Ruth Kaiser	1981-82	2.65
8.	Niele Ivey	1998-99	2.64
9.	Niele Ivey	2000-01	2.61
10.	Coquese Washington	1990-91	2.59

#### **FOULS**

#### **Most Fouls**

	<u>Player</u>	<u>Season</u>	PF
1.	Ruth Riley	1999-00	109
	Ruth Riley	1997-98	109
3.	Ruth Riley	1998-99	106
	Margaret Nowlin	1990-91	106
5.	Letitia Bowen	1993-94	103
6.	Margaret Nowlin	1989-90	102
	Tricia McManus	1979-80	102
8.	Letitia Bowen	1994-95	101
9.	Mollie Peirick	1996-97	100
10.	Sandy Botham	1985-86	99

#### **Most Times Fouled Out**

	<u>Player</u>	<u>Season</u>	<u>FO</u>
1.	Ruth Riley	1997-98	8
2.	Margaret Nowlin	1990-91	7
3.	Kelley Siemon	1998-99	6
	Letitia Bowen	1993-94	6
	Katura "Tootie" Jones	1993-94	6
	Margaret Nowlin	1991-92	6
7.	several tied with		5

#### **TURNOVERS**

#### **Most Turnovers**

	<u>Player</u>	<u>Season</u>	<u>T0</u>
1.	Karen Robinson	1988-89	184
2.	Coquese Washington	1990-91	166
3.	Mary Gavin	1987-88	152
4.	Mollie Peirick	1995-96	138
5.	Mollie Peirick	1997-98	137
6.	Coquese Washington	1989-90	135
7.	Michelle Marciniak	1991-92	134
8.	Jeannine Augustin	1996-97	132
	Beth Morgan	1996-97	132
10.	three tied with		120

**Highest Turnover Average** 

	<u>Player</u>	<u>Season</u>	<b>TOPG</b>	
1.	Karen Robinson	1988-89	5.8	
2.	Mary Gavin	1987-88	5.4	
3.	Coquese Washington	1990-91	5.2	
4.	Coquese Washington	1989-90	4.7	
5.	Mollie Peirick	1995-96	4.5	
6.	Coquese Washington	1992-93	4.4	
	Coquese Washington	1991-92	4.4	
8.	Michelle Marciniak	1991-92	4.32	
9.	Mollie Peirick	1997-98	4.28	
10.	Le'Tania Severe	2001-02	4.0	
	Heidi Bunek	1987-88	4.0	



Niele Ivey holds the Notre Dame single-season record for both assists (247 in 2000-01) and steals (95 in 1999-2000). She also set the Irish standard for the highest assist-to-turnover ratio with a 2.67 mark during Notre Dame's national championship season of 2000-01.

#### **GAMES**

### **Games Started**

	<u>Player</u>	<u>Season</u>	<u>GS</u>
1.	Rosanne Bohman	1996-97	38
	Katryna Gaither	1996-97	38
	Beth Morgan	1996-97	38
4.	Jeannine Augustin	1996-97	37
5.	Niele Ivey	2000-01	36
	Ruth Riley	2000-01	36
7.	Ericka Haney	2000-01	35
	Alicia Ratay	2000-01	35
9.	several tied with		33
_			

#### **Games Played**

	<u>Player</u>	<u>Season</u>	<u>GP</u>
1.	Jeannine Augustin	1996-97	38
	Rosanne Bohman	1996-97	38
	Katryna Gaither	1996-97	38
	Julie Henderson	1996-97	38
	Sheila McMillen	1996-97	38
	Beth Morgan	1996-97	38
	Mollie Peirick	1996-97	38
8.	four tied with		36

#### **MINUTES**

#### **Minutes Played**

TATE	nutes i layeu		
	<u>Player</u>	<u>Season</u>	MP
1.	Beth Morgan	1996-97	1,227
2.	Megan Duffy	2004-05	1,222
3.	Katryna Gaither	1996-97	1,177
4.	Megan Duffy	2005-06	1,152
5.	Niele Ivey	2000-01	1,151
6.	Alicia Ratay	2000-01	1,147
7.	Jacqueline Batteast	2004-05	1,109

8.	Alicia Ratay	2002-03	1,07
9.	Megan Duffy	2003-04	1,06
10.	Jacqueline Batteast	2003-04	1,05

#### **Minutes Per Game**

	<u>Player</u>	<u>Season</u>	<b>MPG</b>
1.	Megan Duffy	2005-06	38.4
2.	Megan Duffy	2004-05	37.0
3.	Mary Gavin	1986-87	35.1
4.	Alicia Ratay	2001-02	33.83
5.	Sheila McMillen	1998-99	33.81
6.	Jacqueline Batteast	2004-05	33.6
7.	Alicia Ratay	2002-03	33.4
8.	Megan Duffy	2003-04	33.3
9.	Ruth Kaiser	1981-82	33.2
10.	Jacqueline Batteast	2003-04	32.9

#### **DOUBLE-DOUBLES**

#### **Most Double-Doubles**

MIG	Most Double-Doubles			
	<u>Player</u>	<u>Season</u>	<u>DD</u>	
1.	Katryna Gaither	1996-97	16	
2.	Shari Matvey	1979-80	15	
3.	Katryna Gaither	1995-96	14	
4.	Jacqueline Batteast	2003-04	13	
5.	Ruth Riley	1998-99	12	
6.	Jacqueline Batteast	2001-02	11	
	Margaret Nowlin	1991-92	11	
	Jane Politiski	1978-79	11	
9.	five tied with		10	
Mo	st Double-Doubles (	Guard):		
	Danielle Green	1998-99	6	

<u>FGA</u>

369

356

## Individual Records by Class



In 1979-80, Shari Matvey turned in perhaps the greatest freshman season in school history, setting Irish records for most points (529), rebounds (305) and blocked shots (94) by an Irish rookie.

#### **MOST POINTS**

M	OST POINTS		
As	a Freshman		
	Player	Season	Pts.
1.	Shari Matvey	1979-80	529
2.	Beth Morgan	1993-94	518
3.	Alicia Ratay	1999-00	447
4.	Courtney LaVere	2002-03	398
5.	Michelle Marciniak	1991-92	381
As	a Sophomore		
	<u>Player</u>	<u>Season</u>	Pts.
1.	Katryna Gaither	1994-95	590
2.	Ruth Riley	1998-99	514
3.	Beth Morgan	1994-95	482
4.	Alicia Ratay	2000-01	466
5.	Jacqueline Batteast	2002-03	445
As	a Junior		
	<u>Player</u>	<u>Season</u>	Pts.
1.	Beth Morgan	1995-96	626
2.	Katryna Gaither	1995-96	613
3.	Ruth Riley	1999-00	518
4.	Jacqueline Batteast	2003-04	512
5.	Heidi Bunek	1987-88	502
As	a Senior		
	<u>Player</u>	<u>Season</u>	Pts.
1.	Katryna Gaither	1996-97	776
2.	Beth Morgan	1996-97	696
_	D 4 D4	000000	200

2000-01

1985-86

2004-05

672

587

559

#### **HIGHEST SCORING AVERAGE**

#### As a Freshman

	<u>Player</u>	<u>Season</u>	<b>PPG</b>
1.	Beth Morgan	1993-94	17.9
2.	Shari Matvey	1979-80	17.6
3.	Alicia Ratay	1999-00	14.0
4.	Jacqueline Batteast	2001-02	13.8
5.	Mary Beth Schueth	1981-82	13.0

#### **As a Sophomore**

	<u>Player</u>	<u>Season</u>	<b>PPG</b>
1.	Katryna Gaither	1994-95	19.0
2.	Beth Morgan	1994-95	17.9
3.	Ruth Riley	1998-99	16.6
4.	Shari Matvey	1980-81	14.8
5.	Heidi Bunek	1986-87	14.4

#### As a Junior

	<u>Player</u>	<u>Season</u>	<u>PPG</u>
1.	Beth Morgan	1995-96	20.2
2.	Katryna Gaither	1995-96	19.8
3.	Heidi Bunek	1987-88	17.9
4.	Trena Keys	1984-85	17.3
5.	Ruth Riley	1999-00	16.2

#### As a Senior

	<u>Player</u>	<u>Season</u>	<u>PPG</u>
1.	Katryna Gaither	1996-97	20.4
2.	Trena Keys	1985-86	19.6
3.	Ruth Riley	2000-01	18.7
4.	Beth Morgan	1996-97	18.3
5.	Jacqueline Batteast	2004-05	16.9

#### MOST FIELD GOALS MADE

#### As a Freshman

<u>Player</u>	<u>Season</u>	<b>FGM</b>
<ol> <li>Shari Matvey</li> </ol>	1979-80	237
2. Beth Morgan	1993-94	192
3. Courtney LaVe	re 2002-03	151
4. Alicia Ratay	1999-00	145
5. Ruth Riley	1997-98	141

#### As a Sophomore

	<u>Player</u>	<u>Season</u>	<u>FGM</u>
1.	Katryna Gaither	1994-95	252
2.	Ruth Riley	1998-99	198
3.	Shari Matvey	1980-81	184
4.	Jacqueline Batteast	2002-03	179
5.	Beth Morgan	1994-95	176

#### As a Junior

	Player	<u>Season</u>	<b>FGM</b>
1.	Katryna Gaither	1995-96	261
2.	Beth Morgan	1995-96	219
3.	Heidi Bunek	1987-88	212
	Trena Keys	1984-85	212
5.	Jacqueline Batteast	2003-04	204

#### As a Senior

	<u>Player</u>	<u> season</u>	<u>rgm</u>
1.	Katryna Gaither	1996-97	324
2.	Trena Keys	1985-86	250
3.	Ruth Riley	2000-01	245
4.	Beth Morgan	1996-97	235
5.	Karen Robinson	1990-91	228

#### **MOST FIELD GOALS ATTEMPTED**

#### As a Freshman

	<u>Player</u>	<u>Season</u>	<b>FGA</b>
1.	Beth Morgan	1993-94	410
2.	Shari Matvey	1979-80	407
3.	Michelle Marciniak	1991-92	381
4.	Jacqueline Batteast	2001-02	327
5.	Courtney LaVere	2002-03	311

## As a Sophomore Player

1.	Jacqueline Batteast	2002-03	461
2.	Katryna Gaither	1994-95	406
3.	Beth Morgan	1994-95	392
4.	Shari Matvey	1980-81	379
5.	Alicia Ratay	2000-01	318
As	a Junior		
As	a Junior <u>Player</u>	Season	FGA
1.		<b>Season</b> 2003-04	<b>FGA</b> 451
1.	Player		
1.	Player Jacqueline Batteast	2003-04	451

<u>Season</u>

1998-99

1989-90

#### As a Senior

4. Danielle Green

5. Karen Robinson

	<u>Player</u>	Season	<u>FGA</u>
1.	Beth Morgan	1996-97	575
2.	Katryna Gaither	1996-97	544
3.	Jacqueline Batteast	2004-05	505
4.	Trena Keys	1985-86	483
5.	Karen Robinson	1990-91	475

## HIGHEST FIELD GOAL PERCENTAGE

#### As a Freshman (min. 3.5 made per game)

<u>Player</u>	<u>Season</u>	FGM-A	Pct.
<ol> <li>Ruth Riley</li> </ol>	1997-98	141-235	.600
<ol><li>Heidi Bunek</li></ol>	1985-86	96-161	.596
3. Carrie Bates	1981-82	136-231	.589
4. Shari Matvey	1979-80	237-407	.582
5. Annie Schwartz	1986-87	112-209	.536

#### As a Sophomore

	<u>Player</u>	<u>Season</u>	FGM-A	Pct.
1.	Ruth Riley	1998-99	198-290	.683
2.	Sandy Botham	1985-86	172-269	.639
3.	Katryna Gaither	1994-95	252-406	.621
4.	Carey Poor	1993-94	99-163	.607
5.	Heidi Bunek	1986-87	161-267	.603

#### As a Junior

	<u>Player</u>	<u>Season</u>	FGM-A	Pct.
1.	Katryna Gaither	1995-96	261-412	.633
2.	Ruth Riley	1999-00	193-314	.615
3.	Heidi Bunek	1987-88	212-348	.609
4.	Krissi Davis	1989-90	145-250	.580
5.	Sandy Botham	1986-87	138-246	.561

#### **As a Senior**

	<u>Player</u>	<u>Season</u>	FGM-A	Pct.
1.	Ruth Riley	2000-01	245-390	.628
2.	Sandy Botham	1987-88	176-291	.605
3.	Katryna Gaither	1996-97	324-544	.596
4.	Krissi Davis	1990-91	158-273	.579
5.	Rosanne Bohman	1996-97	162-288	.562

## MOST 3-POINT FIELD GOALS MADE

#### As a Freshman

	Player	Season	3FGM
1.	Alicia Ratay	1999-00	73
2.	Beth Morgan	1993-94	46
3.	Sheila McMillen	1995-96	41
4.	Sherisha Hills	1998-99	31
5.	Jeneka Joyce	2000-01	30

#### **As a Sophomore**

<u>Player</u>		<u>Season</u>	3FGM
1. Alicia Rata	ıy	2000-01	81
2. Beth Morg	an	1994-95	53
3. Lisa Kuhn	s	1987-88	48
4. Niele Ivey		1998-99	47
5. Megan Du	ffv	2003-04	46


3. Ruth Riley

4. Trena Keys

5. Jacqueline Batteast

As	a Junior			
	<u>Player</u>	Seas	<u>son</u>	3FGM
1.	Beth Morgan	1995		71
2. 3.	Sheila McMillen Niele Ivey	1997 1999		68 61
	Alicia Ratay	2001		58
5.	Megan Duffy	2004		50
As	a Senior			
	Player	Seas	on	3FGM
1.	Sheila McMillen	1998		98
2.		1996	-97	61
3.	Megan Duffy	2005		58
4.	Niele Ivey	2000		57
	Mollie Peirick	1997	-98	57
	DST 3-POINT		TET	
	ELD GOALS A	IIENIE	TED	
As	a Freshman			
	<u>Player</u>	Seas		3FGA
1.	Alicia Ratay Beth Morgan	1999 1993		152 124
	Sherisha Hills	1998		114
4.		1995		89
5.	Jacqueline Batteast	2001	-02	81
As	a Sophomore			
	<u>Player</u>	Seas	<u>ion</u>	3FGA
1.	Alicia Ratay	2000		148
2.		1996		142
3. 4.	Beth Morgan	1994 1987		139 118
4. 5.	Lisa Kuhns Megan Duffy	2003		118
	a Junior	2000	.01	11.1
AS	Player	Seas	on	3FGA
1.	Beth Morgan	1995		178
2.		1997		172
3.	Niele Ivey	1999	-00	167
4.		2001		142
5.	3	2004	-05	125
As	a Senior			
1.	<b>Player</b> Sheila McMillen	<b>Seas</b> 1998		<b>3FGA</b> 247
2.	Beth Morgan	1996		187
3.	Megan Duffy	2005		167
4.	Mollie Peirick	1997		163
5.	Niele Ivey	2000	-01	129
HI	GHEST 3-POI	NT FIE	LD GO	<b>AL</b>
PE	RCENTAGE			
As	a Freshman (min	. 1.0 made	per game)	
	<u>Player</u>	<u>Season</u>	3FGM-A	Pct.
1.	Alicia Ratay	1999-00	73-152	.480
2.	Sheila McMillen	1995-96	41-89	.461
3. 4.	Jeneka Joyce Beth Morgan	2000-01 1993-94	30-79 46-124	.380 .371
4. 5.	Jacqueline Batteast	2001-02	27-81	.333
	a Sophomore	2001 02	2.01	.000
120	Player	Season	3FGM-A	Pct.
1.	Alicia Ratay	2000-01	81-148	.547*
2.	Niele Ivey	1998-99	47-105	.448
3.	Lisa Kuhns	1987-88	48-118	.407
4.	Megan Duffy	2003-04	46-114	.404
5. * - Λ	Beth Morgan ICAA sophomore record	1994-95	53-139	.381
	•			
AS	a Junior	Sassa	SECM V	Ρωι
1.	<u>Player</u> Sherri Orlosky	<b>Season</b> 1992-93	<b>3FGM-A</b> 31-74	<u>Pct.</u> .419
2.	Mollie Peirick	1996-97	39-94	.415
	Alicia Ratay	2001-02	58-142	408

	Player	Season	3FGM-A	Pct.
1.	Alicia Ratay	2002-03	50-108	.463
	Niele Ivey	2000-01	57-129	.442
	Lisa Kuhns	1989-90	37-85	.435
4.	Sheila McMillen	1998-99	98-247	.397
5.	Jeneka Joyce	2003-04	44-111	.396
	OST FREE TH	ROWS	MADE	
As	a Freshman			
1.	<u><b>Player</b></u> Courtney LaVere	<u>Seas</u> 2002		<b>FTM</b> 95
	Beth Morgan	1993		88
	Ruth Riley	1997		86
	Michelle Marciniak			85
5.	Alicia Ratay	1999		84
As	a Sophomore			
	<u>Player</u>	Seas	<u>son</u>	FTM
1.	Ruth Riley	1998	-99	118
2.	Krissi Davis	1988		94
	Letitia Bowen	1992		87
4.	Megan Duffy	2003		86
	Katryna Gaither	1994	-95	86
As	a Junior	6		TOTAL
1.	<u>Player</u> Megan Duffy	<u>Seas</u> 2004		<b>FTM</b> 137
	Ruth Riley			132
	Beth Morgan	1999-00 1995-96		117
	Danielle Green	1998		116
5.	Alicia Ratay	2001		112
	a Senior	2001	~ <b>-</b>	
	Player	Seas	on_	FTM
1.	Ruth Riley	2000	-01	182
	Beth Morgan	1996	-97	165
3.	Megan Duffy	2005	-06	135
4.	Katryna Gaither	1996-97		128
5.	Jacqueline Batteast	2004	-05	127
	OST FREE TH	ROWS	ATTEME	TEL
As	a Freshman	6		FTA
1.	<u><b>Player</b></u> Courtney LaVere	<u>Seas</u> 2002		136
	Ruth Riley	1997		115
3.	Beth Morgan	1993		112
4.	Lindsay Schrader	2005		111
5.	Kelley Siemon	1997		110
	Michelle Marciniak	1991	-92	110
As	a Sophomore			
	<u>Player</u>	Seas		FTA
1.	Ruth Riley	1998		171
2.	Katryna Gaither	1994		167
3.	Krissi Davis	1988		124
4.	Le'Tania Severe	2001		117
5.	Jacqueline Batteast	2002	-03	116
As	a Junior Player	Seas	on	FTA
	Ruth Riley	1999		164
1		1995		157
1.	Katrypa Laitpar		20	101
2.	Katryna Gaither Megan Duffy			
2. 3.	Megan Duffy	2004	-05	153
2. 3. 4.	Megan Duffy Danielle Green	2004 1998	-05 -99	153 151
2. 3. 4. 5.	Megan Duffy	2004 1998	-05 -99	153 151 150



Alicia Ratay set class records for three-point percentage as a freshman, sophomore and senior, establishing a new NCAA mark for sophomores (.547) in 2000-01.

## HIGHEST FREE THROW PERCENTAGE

	A	a	Freshn	nan (mi	<b>n. 2.0</b>	made	per	game
--	---	---	--------	---------	---------------	------	-----	------

	<u>Player</u>	<u>Season</u>	Season FTM-A		
1.	Charel Allen	2004-05	72-85	.847	
2.	Carey Poor	1992-93	49-58	.845	
3.	Alicia Ratay	1999-00	84-101	.832	
4.	Niele Ivey	1997-98	63-80	.788	
5.	Beth Morgan	1993-94	88-112	.786	
As	a Sophomore				
	Diamen	6	ETRE A	D-4	

	<u>Player</u>	Season	FTM-A	Pct.
1.	Niele Ivey	1998-99	80-92	.870
2.	Letitia Bowen	1992-93	87-106	.821
3.	Megan Duffy	2003-04	86-105	.819
4.	Sara Liebscher	1988-89	72-88	.818
5.	Karen Robinson	1988-89	82-102	.804

As a Julior	As	a	Junio
-------------	----	---	-------

	<u>Player</u>	<u>Season</u>	FTM-A	Pct.
1.	Megan Duffy	2004-05	137-153	.895
2.	Alicia Ratay	2001-02	112-127	.882
3.	Beth Morgan	1995-96	117-137	.854
4.	Carrie Bates	1983-84	75-91	.824
5.	Laura Dougherty	1983-84	55-67	.821

#### As a Senior

	<u>Player</u>	Season	FTM-A	Pct.
1.	Megan Duffy	2005-06	135-152	.888
2.	Alicia Ratay	2002-03	126-143	.881
3.	Sheila McMillen	1998-99	88-101	.871
4.	Krissi Davis	1990-91	107-126	.849
5.	Mollie Peirick	1997-98	67-80	.838

3. Alicia Ratay

4. Megan Duffy

5. Beth Morgan

2001-02

2004-05

1995-96

58-142

50-125

71-178

.408

.400

.399

<u>Season</u>

2000-01

1996-97

1996-97

2004-05

2005-06

**FTA** 

237

204

180

162

152

<u>Player</u>

Beth Morgan


3. Katryna Gaither

5. Megan Duffy

4. Jacqueline Batteast

1. Ruth Riley

# Individual Records by Class



Katryna Gaither had the most rebounds ever by a Notre Dame junior and senior, grabbing a school-record 368 boards during her final season in 1996-97.

#### **MOST REBOUNDS**

#### As a Freshman

723	u II Commun		
	<u>Player</u>	<u>Season</u>	Rebs.
1.	Shari Matvey	1979-80	305
2.	Ruth Riley	1997-98	233
3.	Mary Beth Schueth	1981-82	227
4.	Letitia Bowen	1991-92	218
5.	Jacqueline Batteast	2001-02	204

#### **As a Sophomore**

	<u>Player</u>	<u>Season</u>	<u>Rebs.</u>
1.	Jacqueline Batteast	2002-03	267
2.	Ruth Riley	1998-99	260
3.	Letitia Bowen	1992-93	246
4.	Mary Beth Schueth	1982-83	241
5.	Katryna Gaither	1994-95	239

#### **As a Junior**

	<u>riayer</u>	<u> season</u>	<u>neds.</u>
1.	Katryna Gaither	1995-96	283
2.	Jacqueline Batteast	2003-04	276
	Letitia Bowen	1993-94	276
4.	Heidi Bunek	1987-88	246
5.	Margaret Nowlin	1990-91	240

#### As a Senior

	<u>Player</u>	<u>Season</u>	Rebs.
1.	Katryna Gaither	1996-97	368
2.	Ruth Riley	2000-01	281
3.	Margaret Nowlin	1991-92	270
4.	Letitia Bowen	1994-95	259
5.	Beth Morgan	1996-97	233

#### **HIGHEST REBOUNDING AVERAGE**

#### As a Freshman

	<u>Player</u>	<u>Season</u>	<b>RPG</b>
1.	Shari Matvey	1979-80	10.2
2.	Mary Beth Schueth	1981-82	9.1
3.	Jacqueline Batteast	2001-02	7.9
4.	Letitia Bowen	1991-92	7.8
5.	Ruth Riley	1997-98	7.3

#### As a Sophomore

	<u>Player</u>	<u>Season</u>	<u>RPG</u>
1.	Letitia Bowen	1992-93	9.8
2.	Mary Beth Schueth	1982-83	9.0
3.	Ruth Riley	1998-99	8.4
4.	Jacqueline Batteast	2002-03	8.3
5.	Heidi Bunek	1986-87	8.0

#### **As a Junior**

	<u>Player</u>	<u>Season</u>	<u>RPG</u>
1.	Jane Politiski	1978-79	9.6
2.	Letitia Bowen	1993-94	9.5
3.	Katryna Gaither	1995-96	9.1
4.	Heidi Bunek	1987-88	8.8
5.	Jacqueline Batteast	2003-04	8.6

#### As a Senior

Player	Season	RPG
<ol> <li>Katryna Gaither</li> </ol>	1996-97	9.7
<ol><li>Margaret Nowlin</li></ol>	1991-92	8.7
<ol><li>Letitia Bowen</li></ol>	1994-95	8.4
4. Jane Politiski	1979-80	7.9
5. Ruth Riley	2000-01	7.8

#### **MOST ASSISTS**

#### As a Freshman

	<u>Player</u>	<u>Season</u>	Asst.
1.	Mary Gavin	1984-85	116
2.	Coquese Washington	1989-90	114
3.	Mollie Peirick	1994-95	106
4.	Karen Robinson	1987-88	99
5.	Niele Ivey	1997-98	90

#### As a Sophomore

	<u>Player</u>	<u>Season</u>	Asst.
1.	Mary Gavin	1985-86	205
2.	Karen Robinson	1988-89	184
3.	Niele Ivey	1998-99	181
4.	Coquese Washington	1990-91	179
5.	Mollie Peirick	1995-96	177

#### As a Junior

	<u>Player</u>	<u>Season</u>	<u>Asst.</u>
1.	Mary Gavin	1986-87	214
2.	Niele Ivey	1999-00	194
3.	Megan Duffy	2004-05	178
4.	Mollie Peirick	1996-97	169
5.	Coquese Washington	1991-92	141

#### As a Senior

	<u>Player</u>	<u>Season</u>	<u>Asst.</u>
1.	Niele Ivey	2000-01	247
2.	Mary Gavin	1987-88	243
3.	Mollie Peirick	1997-98	199
4.	Jeannine Augustin	1996-97	193
5.	Karen Robinson	1990-91	159

#### **HIGHEST ASSIST AVERAGE**

#### As a Freshman

	<u>Player</u>	<u>Season</u>	<u>APG</u>
1.	Mary Gavin	1984-85	4.5
2.	Mollie Peirick	1994-95	3.93
	Coquese Washington	1989-90	3.93
4.	Ruth Kaiser	1981-82	3.87
5.	Karen Robinson	1987-88	3.5

#### **As a Sophomore** <u>Player</u>

1.	Mary Gavin	1985-86	6.6
2.	Niele Ivey	1998-99	6.5
3.	Karen Robinson	1988-89	5.8
4.	Mollie Peirick	1995-96	5.7
5.	Coquese Washington	1990-91	5.6
υ.	coquese masimiston	100001	0.0
	a Junior	100001	
	1 8	Season	APG
	a Junior		

Season

1991-92

2004-05

1989-90

**APG** 

5.6

5.4

4.7

#### As a Senior

4. Megan Duffy

5. Karen Robinson

3. Coquese Washington

	<u>Player</u>	Season	<b>APG</b>
1.	Mary Gavin	1987-88	8.7
2.	Niele Ivey	2000-01	6.9
3.	Mollie Peirick	1997-98	6.2
4.	Kara Leary	1993-94	5.2
5.	Jeannine Augustin	1996-97	5.1

#### **MOST BLOCKS**

#### As a Freshman

	Player	Season	Blks.
1.	Shari Matvey	1979-80	94
2.	Ruth Riley	1997-98	71
3.	Jacqueline Batteast	2001-02	36
4.	Amanda Barksdale	1999-00	34
5.	Majenica Rupe	1989-90	28

#### As a Sophomore

	<u>Player</u>	<u>Season</u>	Blks.
1.	Ruth Riley	1998-99	101
2.	Amanda Barksdale	2000-01	58
3.	Jacqueline Batteast	2002-03	50
4.	Katryna Gaither	1994-95	46
5.	Teresa Borton	2002-03	42

#### As a Junior

	<u>Player</u>	<u>Season</u>	<u>Blks.</u>
1.	Ruth Riley	1999-00	85
2.	Amanda Barksdale	2001-02	78
3.	Trena Keys	1984-85	43
4.	Katryna Gaither	1995-96	40
5.	Heidi Bunek	1987-88	39
	Tricia McManus	1979-80	39

#### As a Senior

	<u>Player</u>	<u>Season</u>	<u>Biks.</u>
1.	Ruth Riley	2000-01	113
2.	Teresa Borton	2004-05	57
3.	Courtney LaVere	2005-06	50
4.	Jacqueline Batteast	2004-05	43
5.	Katryna Gaither	1996-97	35

#### **HIGHEST BLOCK AVERAGE**

#### As a Freshman

	<u>Player</u>	<u>Season</u>	<b>BPG</b>
1.	Shari Matvey	1979-80	3.1
2.	Ruth Riley	1997-98	2.2
3.	Jacqueline Batteast	2001-02	1.4
4.	Amanda Barksdale	1999-00	1.2
5.	Trena Keys	1982-83	1.0

### As a Sophomore

	<u>Player</u>	<u>Season</u>	<b>BPG</b>
1.	Ruth Riley	1998-99	3.3
2.	Amanda Barksdale	2000-01	1.7
3.	Jacqueline Batteast	2002-03	1.6
4.	Katryna Gaither	1994-95	1.5
5.	Teresa Borton	2002-03	1.3



1.	Diamen	C	DDC	As a Senior	C	CDC		
٠	Player	Season	<u>BPG</u>	Player	Season 1007.00	SPG		
		2001-02	3.0	1. Mary Gavin	1987-88	3.3		G.
		1999-00	2.7	2. Coquese Washington	1992-93	2.9		2
	Trena Keys	1984-85	1.5	3. Niele Ivey	2000-01	2.6		100
	Heidi Bunek	1987-88	1.4	4. Kara Leary	1993-94	2.45		
	Tricia McManus	1979-80	1.3	Krissi Davis	1990-91	2.45	1100	W'
S	a Senior			MOST FOULS				11
	<u>Player</u>	<u>Season</u>	<b>BPG</b>	As a Freshman				100
	Ruth Riley	2000-01	3.1	Player	<b>6</b>	PF	田屋 あり 歴史 写り	-
	Teresa Borton	2004-05	1.73	1. Ruth Riley	<u>Season</u> 1997-98	109	47.700	- TOOL TO
	Courtney LaVere	2005-06	1.67	2. Letitia Bowen	1991-92	91	THE RESERVE AND ADDRESS OF	0.0 500
	Jacqueline Batteast	2004-05	1.3	3. Kelley Siemon	1997-98	90		-
	Beth Morrison	1986-87	1.1	4. Courtney LaVere	2002-03	88		115
ľ	OST STEALS			5. Michelle Marciniak	1991-92	86		1
	a Freshman			As a Sophomore				
•		6	Ct1-		6	DE	THE RESERVE OF THE PERSON NAMED IN	A COLUMN
	<u><b>Player</b></u> Niele Ivey	<u>Season</u> 1997-98	<u>Stls.</u> 77	Player  1. Ruth Riley	<u>Season</u> 1998-99	<b>PF</b> 106	The second secon	-
	Coquese Washington	1997-98	67	2. Margaret Nowlin	1989-99	100	The state of the s	ALC: U
	Michelle Marciniak	1991-92	63	3. Sandy Botham	1985-86	99		4
	Ruth Kaiser	1981-82	61	4. Kelley Siemon	1998-99	94	The second second second	-
	Laura Dougherty	1981-82	60	5. Courtney LaVere	2003-04	87		2
			30	As a Junior	2000 01	٥.		1
*	a Sophomore	<b>S</b>	CAI -	-	<b>C</b>	ED ET		-
	<b>Player</b> Coquese Washington	<u>Season</u> 1990-91	<u><b>Stls.</b></u> 83	Player  1 Ruth Riley	<u>Season</u> 1999-00	<b>PF</b> 109	5/	-
	Krissi Davis	1990-91	83 81	Ruth Riley     Margaret Nowlin	1999-00	109	7	
2. 3.	Niele Ivey	1900-09	74	3. Letitia Bowen	1993-94	103		
). 1.	Mary Gavin	1985-86	72	4. Tricia McManus	1979-80	103		
i.	Jacqueline Batteast	2002-03	63	5. Mollie Peirick	1996-97	102	Mary Gavin led the Irish in	
	a Junior		30	As a Senior			years at Notre Dame, setting	•
3		6	C41-	-	6	DE	freshman, sophomore and jun	ior seasons.
	<u><b>Player</b></u> Niele Ivey	<b>Season</b> 1999-00	<u><b>Stls.</b></u> 95	Player  1. Letitia Bowen	<u>Season</u> 1994-95	<b>PF</b> 101		
	Megan Duffy	2004-05	95 90	Letitia Bowen     Rosanne Bohman	1994-95	97		
	Mary Gavin	1986-87	80	Katryna Gaither	1996-97	97 97		
٠. ا.	Coquese Washington	1991-92	79	Tricia McManus	1980-81	97		
i. ).	Comalita Haysbert	1990-91	72	5. Sandy Botham	1987-88	91		
	a Senior						MACT TIBLIANT	
	a Jeniul			<b>MOST TIMES FOU</b>	1.P.17 ()  '		MOST TURNOVERS	<b>5</b>
_	Player	Sassan	Stle					
	Player Niele Ivev	<u>Season</u> 2000-01	<u>Stls.</u> 94	As a Freshman			As a Freshman	
	Niele Ivey	<b>Season</b> 2000-01 1987-88	94		Season Season	<u>F0</u>	<u>Player</u>	<u>Season</u>
		2000-01	94 93	As a Freshman		<b><u>FO</u></b> 8	Player 1. Coquese Washington	1989-90
!. }.	Niele Ivey Mary Gavin	2000-01 1987-88	94	As a Freshman Player 1. Ruth Riley 2. Courtney LaVere	<b>Season</b> 1997-98 2002-03	8 5	Player 1. Coquese Washington 2. Michelle Marciniak	1989-90 1991-92
	Niele Ivey Mary Gavin Jeannine Augustin	2000-01 1987-88 1996-97	94 93 92	As a Freshman Player 1. Ruth Riley 2. Courtney LaVere 3. Letitia Bowen	<b>Season</b> 1997-98 2002-03 1991-92	8 5 4	Player 1. Coquese Washington 2. Michelle Marciniak 3. Beth Morgan	1989-90 1991-92 1993-94
	Niele Ivey Mary Gavin Jeannine Augustin Coquese Washington Katryna Gaither	2000-01 1987-88 1996-97 1992-93 1996-97	94 93 92 78	As a Freshman  Player  1. Ruth Riley 2. Courtney LaVere 3. Letitia Bowen Cathy Emigholz	Season 1997-98 2002-03 1991-92 1986-87	8 5 4 4	Player 1. Coquese Washington 2. Michelle Marciniak 3. Beth Morgan 4. Niele Ivey	1989-90 1991-92 1993-94 1997-98
). ). ).	Niele Ivey Mary Gavin Jeannine Augustin Coquese Washington	2000-01 1987-88 1996-97 1992-93 1996-97	94 93 92 78	As a Freshman Player 1. Ruth Riley 2. Courtney LaVere 3. Letitia Bowen	<b>Season</b> 1997-98 2002-03 1991-92	8 5 4	Player 1. Coquese Washington 2. Michelle Marciniak 3. Beth Morgan	1989-90 1991-92 1993-94
	Niele Ivey Mary Gavin Jeannine Augustin Coquese Washington Katryna Gaither	2000-01 1987-88 1996-97 1992-93 1996-97	94 93 92 78	As a Freshman  Player  1. Ruth Riley 2. Courtney LaVere 3. Letitia Bowen Cathy Emigholz	Season 1997-98 2002-03 1991-92 1986-87	8 5 4 4	Player 1. Coquese Washington 2. Michelle Marciniak 3. Beth Morgan 4. Niele Ivey	1989-90 1991-92 1993-94 1997-98
	Niele Ivey Mary Gavin Jeannine Augustin Coquese Washington Katryna Gaither IGHEST STEAL A a Freshman Player	2000-01 1987-88 1996-97 1992-93 1996-97 <b>VERAGE</b>	94 93 92 78 76	As a Freshman Player  1. Ruth Riley 2. Courtney LaVere 3. Letitia Bowen Cathy Emigholz 5. Kelley Siemon As a Sophomore Player	<u>Season</u> 1997-98 2002-03 1991-92 1986-87 1997-98	8 5 4 4 3	Player  1. Coquese Washington 2. Michelle Marciniak 3. Beth Morgan 4. Niele Ivey 5. Karen Robinson  As a Sophomore  Player	1989-90 1991-92 1993-94 1997-98 1987-88
II s	Niele Ivey Mary Gavin Jeannine Augustin Coquese Washington Katryna Gaither  IGHEST STEAL A  a Freshman  Player Ruth Kaiser	2000-01 1987-88 1996-97 1992-93 1996-97 <b>VERAGE</b> Season 1981-82	94 93 92 78 76 <b>SPG</b> 2.7	As a Freshman  Player  1. Ruth Riley 2. Courtney LaVere 3. Letitia Bowen Cathy Emigholz 5. Kelley Siemon  As a Sophomore  Player  1. Kelley Siemon	Season 1997-98 2002-03 1991-92 1986-87 1997-98  Season 1998-99	8 5 4 4 3 <b><u>FO</u></b>	Player 1. Coquese Washington 2. Michelle Marciniak 3. Beth Morgan 4. Niele Ivey 5. Karen Robinson  As a Sophomore  Player 1. Karen Robinson	1989-90 1991-92 1993-94 1997-98 1987-88 <b>Season</b> 1988-89
S	Niele Ivey Mary Gavin Jeannine Augustin Coquese Washington Katryna Gaither  IGHEST STEAL A  a Freshman  Player Ruth Kaiser Niele Ivey	2000-01 1987-88 1996-97 1992-93 1996-97 <b>EXERAGE</b> Season 1981-82 1997-98	94 93 92 78 76 <b>SPG</b> 2.7 2.5	As a Freshman  Player  1. Ruth Riley 2. Courtney LaVere 3. Letitia Bowen Cathy Emigholz 5. Kelley Siemon  As a Sophomore  Player  1. Kelley Siemon 2. Carey Poor	Season 1997-98 2002-03 1991-92 1986-87 1997-98  Season 1998-99 1993-94	8 5 4 4 3 3 <b><u>FO</u></b> 6 5	Player  1. Coquese Washington 2. Michelle Marciniak 3. Beth Morgan 4. Niele Ivey 5. Karen Robinson  As a Sophomore  Player  1. Karen Robinson 2. Coquese Washington	1989-90 1991-92 1993-94 1997-98 1987-88 <b>Season</b> 1988-89 1990-91
	Niele Ivey Mary Gavin Jeannine Augustin Coquese Washington Katryna Gaither  IGHEST STEAL A  Freshman Player Ruth Kaiser Niele Ivey Laura Dougherty	2000-01 1987-88 1996-97 1992-93 1996-97 <b>VERAGE</b> Season 1981-82 1997-98 1991-92	94 93 92 78 76 <b>SPG</b> 2.7 2.5 2.4	As a Freshman  Player  1. Ruth Riley 2. Courtney LaVere 3. Letitia Bowen Cathy Emigholz 5. Kelley Siemon  As a Sophomore  Player 1. Kelley Siemon 2. Carey Poor Sandy Botham	Season 1997-98 2002-03 1991-92 1986-87 1997-98 Season 1998-99 1993-94 1985-86	8 5 4 4 3 <b><u>FO</u></b> 6 5 5	Player 1. Coquese Washington 2. Michelle Marciniak 3. Beth Morgan 4. Niele Ivey 5. Karen Robinson  As a Sophomore  Player 1. Karen Robinson 2. Coquese Washington 3. Mollie Peirick	1989-90 1991-92 1993-94 1997-98 1987-88 <b>Season</b> 1988-89 1990-91 1995-96
	Niele Ivey Mary Gavin Jeannine Augustin Coquese Washington Katryna Gaither IGHEST STEAL A  a Freshman Player Ruth Kaiser Niele Ivey Laura Dougherty Coquese Washington	2000-01 1987-88 1996-97 1992-93 1996-97 <b>VERAGE</b> Season 1981-82 1997-98 1991-92 1989-90	94 93 92 78 76 <b>SPG</b> 2.7 2.5 2.4 2.3	As a Freshman  Player  1. Ruth Riley 2. Courtney LaVere 3. Letitia Bowen Cathy Emigholz 5. Kelley Siemon  As a Sophomore  Player  1. Kelley Siemon 2. Carey Poor Sandy Botham 4. Crystal Erwin	Season 1997-98 2002-03 1991-92 1986-87 1997-98 Season 1998-99 1993-94 1985-86 2004-05	8 5 4 4 3 3 <b>FO</b> 6 5 5 4	Player 1. Coquese Washington 2. Michelle Marciniak 3. Beth Morgan 4. Niele Ivey 5. Karen Robinson  As a Sophomore  Player 1. Karen Robinson 2. Coquese Washington 3. Mollie Peirick 4. Le'Tania Severe	1989-90 1991-92 1993-94 1997-98 1987-88 <b>Season</b> 1988-89 1990-91 1995-96 2001-02
	Niele Ivey Mary Gavin Jeannine Augustin Coquese Washington Katryna Gaither IGHEST STEAL A  a Freshman Player Ruth Kaiser Niele Ivey Laura Dougherty Coquese Washington	2000-01 1987-88 1996-97 1992-93 1996-97 <b>VERAGE</b> Season 1981-82 1997-98 1991-92	94 93 92 78 76 <b>SPG</b> 2.7 2.5 2.4	As a Freshman  Player  1. Ruth Riley 2. Courtney LaVere 3. Letitia Bowen Cathy Emigholz 5. Kelley Siemon  As a Sophomore  Player  1. Kelley Siemon 2. Carey Poor Sandy Botham 4. Crystal Erwin Jacqueline Batteast	\$eason 1997-98 2002-03 1991-92 1986-87 1997-98  \$eason 1998-99 1993-94 1985-86 2004-05 2002-03	8 5 4 4 3 3 <b>FO</b> 6 5 5 4 4	Player  1. Coquese Washington 2. Michelle Marciniak 3. Beth Morgan 4. Niele Ivey 5. Karen Robinson  As a Sophomore  Player  1. Karen Robinson 2. Coquese Washington 3. Mollie Peirick 4. Le'Tania Severe 5. Sara Liebscher	1989-90 1991-92 1993-94 1997-98 1987-88 <b>Season</b> 1988-89 1990-91 1995-96
	Niele Ivey Mary Gavin Jeannine Augustin Coquese Washington Katryna Gaither IGHEST STEAL A  a Freshman Player Ruth Kaiser Niele Ivey Laura Dougherty Coquese Washington	2000-01 1987-88 1996-97 1992-93 1996-97 <b>VERAGE</b> Season 1981-82 1997-98 1991-92 1989-90	94 93 92 78 76 <b>SPG</b> 2.7 2.5 2.4 2.3	As a Freshman  Player  1. Ruth Riley 2. Courtney LaVere 3. Letitia Bowen Cathy Emigholz 5. Kelley Siemon  As a Sophomore  Player 1. Kelley Siemon 2. Carey Poor Sandy Botham 4. Crystal Erwin Jacqueline Batteast Heidi Bunek	Season 1997-98 2002-03 1991-92 1986-87 1997-98 Season 1998-99 1993-94 1985-86 2004-05	8 5 4 4 3 3 <b>FO</b> 6 5 5 4	Player 1. Coquese Washington 2. Michelle Marciniak 3. Beth Morgan 4. Niele Ivey 5. Karen Robinson  As a Sophomore  Player 1. Karen Robinson 2. Coquese Washington 3. Mollie Peirick 4. Le'Tania Severe	1989-90 1991-92 1993-94 1997-98 1987-88 <b>Season</b> 1988-89 1990-91 1995-96 2001-02
	Niele Ivey Mary Gavin Jeannine Augustin Coquese Washington Katryna Gaither  IGHEST STEAL A  Freshman Player Ruth Kaiser Niele Ivey Laura Dougherty Coquese Washington Mary Beth Schueth  A Sophomore Player	2000-01 1987-88 1996-97 1992-93 1996-97 <b>VERAGE</b> Season 1981-82 1997-98 1991-92 1989-90 1981-82  Season	94 93 92 78 76 <b>SPG</b> 2.7 2.5 2.4 2.3 2.1	As a Freshman  Player  1. Ruth Riley 2. Courtney LaVere 3. Letitia Bowen Cathy Emigholz 5. Kelley Siemon  As a Sophomore  Player 1. Kelley Siemon 2. Carey Poor Sandy Botham 4. Crystal Erwin Jacqueline Batteast Heidi Bunek  As a Junior	\$eason 1997-98 2002-03 1991-92 1986-87 1997-98  \$eason 1998-99 1993-94 1985-86 2004-05 2002-03	8 5 4 4 3 <b>FO</b> 6 5 5 4 4	Player  1. Coquese Washington 2. Michelle Marciniak 3. Beth Morgan 4. Niele Ivey 5. Karen Robinson  As a Sophomore  Player  1. Karen Robinson 2. Coquese Washington 3. Mollie Peirick 4. Le'Tania Severe 5. Sara Liebscher  As a Junior  Player	1989-90 1991-92 1993-94 1997-98 1987-88 Season 1988-89 1990-91 1995-96 2001-02 1988-89
S	Niele Ivey Mary Gavin Jeannine Augustin Coquese Washington Katryna Gaither  IGHEST STEAL A  Take a Freshman  Player Ruth Kaiser Niele Ivey Laura Dougherty Coquese Washington Mary Beth Schueth  Take a Sophomore  Player Niele Ivey	2000-01 1987-88 1996-97 1992-93 1996-97 <b>VERAGE</b> Season 1981-82 1997-98 1991-92 1989-90 1981-82  Season 1998-99	94 93 92 78 76 <b>SPG</b> 2.7 2.5 2.4 2.3 2.1	As a Freshman  Player  1. Ruth Riley 2. Courtney LaVere 3. Letitia Bowen Cathy Emigholz 5. Kelley Siemon  As a Sophomore  Player 1. Kelley Siemon 2. Carey Poor Sandy Botham 4. Crystal Erwin Jacqueline Batteast Heidi Bunek  As a Junior  Player	\$\frac{\mathbb{Season}}{1997-98}\$ 2002-03 1991-92 1986-87 1997-98  \$\frac{\mathbb{Season}}{1998-99}\$ 1993-94 1985-86 2004-05 2002-03 1987-88	8 5 4 4 3 <b>FO</b> 6 5 5 4 4 4	Player  1. Coquese Washington 2. Michelle Marciniak 3. Beth Morgan 4. Niele Ivey 5. Karen Robinson  As a Sophomore  Player 1. Karen Robinson 2. Coquese Washington 3. Mollie Peirick 4. Le'Tania Severe 5. Sara Liebscher  As a Junior  Player 1. Le'Tania Severe	1989-90 1991-92 1993-94 1997-98 1987-88 Season 1988-89 1990-91 1995-96 2001-02 1988-89 Season 2002-03
	Niele Ivey Mary Gavin Jeannine Augustin Coquese Washington Katryna Gaither  IGHEST STEAL A  Take a Freshman  Player Ruth Kaiser Niele Ivey Laura Dougherty Coquese Washington Mary Beth Schueth Take a Sophomore Player Niele Ivey Coquese Washington	2000-01 1987-88 1996-97 1992-93 1996-97 <b>VERAGE</b> Season 1981-82 1997-98 1991-92 1989-90 1981-82  Season 1998-99 1998-99	94 93 92 78 76 <b>SPG</b> 2.7 2.5 2.4 2.3 2.1	As a Freshman  Player  1. Ruth Riley 2. Courtney LaVere 3. Letitia Bowen Cathy Emigholz 5. Kelley Siemon  As a Sophomore  Player 1. Kelley Siemon 2. Carey Poor Sandy Botham 4. Crystal Erwin Jacqueline Batteast Heidi Bunek  As a Junior  Player 1. Sandy Botham	\$\frac{\mathbb{Season}}{1997-98}\$ 2002-03 1991-92 1986-87 1997-98  \$\frac{\mathbb{Season}}{1998-99}\$ 1993-94 1985-86 2004-05 2002-03 1987-88  \$\frac{\mathbb{Season}}{1986-87}\$	8 5 4 4 3 <b>FO</b> 6 5 5 4 4 4 4	Player  1. Coquese Washington 2. Michelle Marciniak 3. Beth Morgan 4. Niele Ivey 5. Karen Robinson  As a Sophomore  Player 1. Karen Robinson 2. Coquese Washington 3. Mollie Peirick 4. Le'Tania Severe 5. Sara Liebscher  As a Junior  Player 1. Le'Tania Severe 2. Heidi Bunek	1989-90 1991-92 1993-94 1997-98 1987-88 <b>Season</b> 1988-89 1990-91 1995-96 2001-02 1988-89 <b>Season</b> 2002-03 1987-88
	Niele Ivey Mary Gavin Jeannine Augustin Coquese Washington Katryna Gaither  IGHEST STEAL A  Take a Freshman  Player Ruth Kaiser Niele Ivey Laura Dougherty Coquese Washington Mary Beth Schueth Take a Sophomore  Player Niele Ivey Coquese Washington Krissi Davis	2000-01 1987-88 1996-97 1992-93 1996-97 <b>VERAGE</b> Season 1981-82 1997-98 1991-92 1989-90 1981-82  Season 1998-99 1990-91 1988-89	94 93 92 78 76 <b>SPG</b> 2.7 2.5 2.4 2.3 2.1 <b>SPG</b> 2.64 2.59 2.5	As a Freshman  Player  1. Ruth Riley 2. Courtney LaVere 3. Letitia Bowen Cathy Emigholz 5. Kelley Siemon  As a Sophomore  Player 1. Kelley Siemon 2. Carey Poor Sandy Botham 4. Crystal Erwin Jacqueline Batteast Heidi Bunek  As a Junior  Player 1. Sandy Botham 2. Margaret Nowlin	\$\frac{\mathbb{Season}}{1997-98}\$ 2002-03 1991-92 1986-87 1997-98  \$\frac{\mathbb{Season}}{1998-99}\$ 1993-94 1985-86 2004-05 2002-03 1987-88  \$\frac{\mathbb{Season}}{1986-87}\$ 1990-91	8 5 4 4 3 <b>FO</b> 6 5 5 4 4 4 4 7	Player  1. Coquese Washington 2. Michelle Marciniak 3. Beth Morgan 4. Niele Ivey 5. Karen Robinson  As a Sophomore  Player 1. Karen Robinson 2. Coquese Washington 3. Mollie Peirick 4. Le'Tania Severe 5. Sara Liebscher  As a Junior  Player 1. Le'Tania Severe 2. Heidi Bunek 3. Coquese Washington	1989-90 1991-92 1993-94 1997-98 1987-88 <b>Season</b> 1988-89 1990-91 1995-96 2001-02 1988-89 <b>Season</b> 2002-03 1987-88 1991-92
s	Niele Ivey Mary Gavin Jeannine Augustin Coquese Washington Katryna Gaither  IGHEST STEAL A  Ta Freshman  Player Ruth Kaiser Niele Ivey Laura Dougherty Coquese Washington Mary Beth Schueth  Ta Sophomore  Player Niele Ivey Coquese Washington Krissi Davis Mary Gavin	2000-01 1987-88 1996-97 1992-93 1996-97  VERAGE  Season 1981-82 1997-98 1991-92 1989-90 1981-82  Season 1998-99 1990-91 1988-89 1985-86	94 93 92 78 76 SPG 2.7 2.5 2.4 2.3 2.1 SPG 2.64 2.59 2.5 2.3	As a Freshman  Player  1. Ruth Riley 2. Courtney LaVere 3. Letitia Bowen Cathy Emigholz 5. Kelley Siemon  As a Sophomore  Player  1. Kelley Siemon 2. Carey Poor Sandy Botham 4. Crystal Erwin Jacqueline Batteast Heidi Bunek  As a Junior  Player  1. Sandy Botham 2. Margaret Nowlin 3. Letitia Bowen	\$\frac{\mathbb{Season}}{1997-98} \\ 2002-03 \\ 1991-92 \\ 1986-87 \\ 1997-98\$  \$\frac{\mathbb{Season}}{1998-99} \\ 1993-94 \\ 1985-86 \\ 2004-05 \\ 2002-03 \\ 1987-88\$  \$\frac{\mathbb{Season}}{1986-87} \\ 1990-91 \\ 1993-94	8 5 4 4 3 <b>FO</b> 6 5 5 4 4 4 4 7 6	Player  1. Coquese Washington 2. Michelle Marciniak 3. Beth Morgan 4. Niele Ivey 5. Karen Robinson  As a Sophomore  Player 1. Karen Robinson 2. Coquese Washington 3. Mollie Peirick 4. Le'Tania Severe 5. Sara Liebscher  As a Junior  Player 1. Le'Tania Severe 2. Heidi Bunek 3. Coquese Washington Karen Robinson	1989-90 1991-92 1993-94 1997-98 1987-88 Season 1988-89 1990-91 1995-96 2001-02 1988-89 Season 2002-03 1987-88 1991-92 1989-90
	Niele Ivey Mary Gavin Jeannine Augustin Coquese Washington Katryna Gaither  IGHEST STEAL A  Take a Freshman  Player Ruth Kaiser Niele Ivey Laura Dougherty Coquese Washington Mary Beth Schueth Take a Sophomore  Player Niele Ivey Coquese Washington Krissi Davis Mary Gavin Ruth Kaiser	2000-01 1987-88 1996-97 1992-93 1996-97 <b>VERAGE</b> Season 1981-82 1997-98 1991-92 1989-90 1981-82  Season 1998-99 1990-91 1988-89	94 93 92 78 76 <b>SPG</b> 2.7 2.5 2.4 2.3 2.1 <b>SPG</b> 2.64 2.59 2.5	As a Freshman  Player  1. Ruth Riley 2. Courtney LaVere 3. Letitia Bowen Cathy Emigholz 5. Kelley Siemon  As a Sophomore  Player  1. Kelley Siemon 2. Carey Poor Sandy Botham 4. Crystal Erwin Jacqueline Batteast Heidi Bunek  As a Junior  Player  1. Sandy Botham 2. Margaret Nowlin 3. Letitia Bowen 4. Ruth Riley	\$\frac{\season}{1997-98}\$ 2002-03 1991-92 1986-87 1997-98  \$\frac{\season}{1998-99}\$ 1993-94 1985-86 2002-03 1987-88  \$\frac{\season}{1986-87}\$ 1990-91 1993-94 1999-00	8 5 4 4 3 <b>FO</b> 6 5 5 4 4 4 4 7 6 5	Player  1. Coquese Washington 2. Michelle Marciniak 3. Beth Morgan 4. Niele Ivey 5. Karen Robinson  As a Sophomore  Player 1. Karen Robinson 2. Coquese Washington 3. Mollie Peirick 4. Le'Tania Severe 5. Sara Liebscher  As a Junior  Player 1. Le'Tania Severe 2. Heidi Bunek 3. Coquese Washington Karen Robinson 5. Mollie Peirick	1989-90 1991-92 1993-94 1997-98 1987-88 <b>Season</b> 1988-89 1990-91 1995-96 2001-02 1988-89 <b>Season</b> 2002-03 1987-88 1991-92
I 5	Niele Ivey Mary Gavin Jeannine Augustin Coquese Washington Katryna Gaither  IGHEST STEAL A  Ta Freshman  Player Ruth Kaiser Niele Ivey Laura Dougherty Coquese Washington Mary Beth Schueth  Ta Sophomore  Player Niele Ivey Coquese Washington Krissi Davis Mary Gavin	2000-01 1987-88 1996-97 1992-93 1996-97  VERAGE  Season 1981-82 1997-98 1991-92 1989-90 1981-82  Season 1998-99 1990-91 1988-89 1985-86	94 93 92 78 76 SPG 2.7 2.5 2.4 2.3 2.1 SPG 2.64 2.59 2.5 2.3	As a Freshman  Player  1. Ruth Riley 2. Courtney LaVere 3. Letitia Bowen Cathy Emigholz 5. Kelley Siemon  As a Sophomore  Player 1. Kelley Siemon 2. Carey Poor Sandy Botham 4. Crystal Erwin Jacqueline Batteast Heidi Bunek  As a Junior  Player 1. Sandy Botham 2. Margaret Nowlin 3. Letitia Bowen 4. Ruth Riley Tricia McManus	\$\frac{\mathbb{Season}}{1997-98} \\ 2002-03 \\ 1991-92 \\ 1986-87 \\ 1997-98\$  \$\frac{\mathbb{Season}}{1998-99} \\ 1993-94 \\ 1985-86 \\ 2004-05 \\ 2002-03 \\ 1987-88\$  \$\frac{\mathbb{Season}}{1986-87} \\ 1990-91 \\ 1993-94	8 5 4 4 3 <b>FO</b> 6 5 5 4 4 4 4 7 6	Player  1. Coquese Washington 2. Michelle Marciniak 3. Beth Morgan 4. Niele Ivey 5. Karen Robinson  As a Sophomore  Player 1. Karen Robinson 2. Coquese Washington 3. Mollie Peirick 4. Le'Tania Severe 5. Sara Liebscher  As a Junior  Player 1. Le'Tania Severe 2. Heidi Bunek 3. Coquese Washington Karen Robinson	1989-90 1991-92 1993-94 1997-98 1987-88 Season 1988-89 1990-91 1995-96 2001-02 1988-89 Season 2002-03 1987-88 1991-92 1989-90
	Niele Ivey Mary Gavin Jeannine Augustin Coquese Washington Katryna Gaither  IGHEST STEAL A  Take a Freshman  Player Ruth Kaiser Niele Ivey Laura Dougherty Coquese Washington Mary Beth Schueth Take a Sophomore  Player Niele Ivey Coquese Washington Krissi Davis Mary Gavin Ruth Kaiser Take a Junior Player	2000-01 1987-88 1996-97 1992-93 1996-97  VERAGE  Season 1981-82 1997-98 1991-92 1989-90 1981-82  Season 1998-99 1990-91 1988-89 1985-86 1982-83  Season	94 93 92 78 76 SPG 2.7 2.5 2.4 2.3 2.1 SPG 2.64 2.59 2.5 2.3 2.1	As a Freshman  Player  1. Ruth Riley 2. Courtney LaVere 3. Letitia Bowen Cathy Emigholz 5. Kelley Siemon  As a Sophomore  Player 1. Kelley Siemon 2. Carey Poor Sandy Botham 4. Crystal Erwin Jacqueline Batteast Heidi Bunek  As a Junior  Player 1. Sandy Botham 2. Margaret Nowlin 3. Letitia Bowen 4. Ruth Riley Tricia McManus  As a Senior	Season 1997-98 2002-03 1991-92 1986-87 1997-98  Season 1998-99 1993-94 1985-86 2004-05 2002-03 1987-88  Season 1986-87 1990-91 1993-94 1999-00 1979-80	8 5 4 4 3 <b>FO</b> 6 5 5 4 4 4 4 4 5 5 5 5 5	Player  1. Coquese Washington 2. Michelle Marciniak 3. Beth Morgan 4. Niele Ivey 5. Karen Robinson  As a Sophomore  Player 1. Karen Robinson 2. Coquese Washington 3. Mollie Peirick 4. Le'Tania Severe 5. Sara Liebscher  As a Junior  Player 1. Le'Tania Severe 2. Heidi Bunek 3. Coquese Washington Karen Robinson 5. Mollie Peirick  As a Senior  Player	1989-90 1991-92 1993-94 1997-98 1987-88  Season 1988-89 1990-91 1995-96 2001-02 1988-89  Season 2002-03 1987-88 1991-92 1989-90 1996-97
	Niele Ivey Mary Gavin Jeannine Augustin Coquese Washington Katryna Gaither  IGHEST STEAL A  Teshman  Player Ruth Kaiser Niele Ivey Laura Dougherty Coquese Washington Mary Beth Schueth  A Sophomore  Player Niele Ivey Coquese Washington Krissi Davis Mary Gavin Ruth Kaiser  Taylor  Teshwar  Ruth Kaiser  Sa Junior  Player Coquese Washington	2000-01 1987-88 1996-97 1992-93 1996-97  VERAGE  Season 1981-82 1997-98 1991-92 1989-90 1981-82  Season 1998-99 1990-91 1988-89 1985-86 1982-83  Season 1991-92	94 93 92 78 76 SPG 2.7 2.5 2.4 2.3 2.1 SPG 2.64 2.59 2.5 2.3 2.1	As a Freshman  Player  1. Ruth Riley 2. Courtney LaVere 3. Letitia Bowen Cathy Emigholz 5. Kelley Siemon  As a Sophomore  Player  1. Kelley Siemon 2. Carey Poor Sandy Botham 4. Crystal Erwin Jacqueline Batteast Heidi Bunek  As a Junior  Player  1. Sandy Botham 2. Margaret Nowlin 3. Letitia Bowen 4. Ruth Riley Tricia McManus  As a Senior  Player	\$\frac{\mathbb{Season}}{1997-98}\$ 2002-03 1991-92 1986-87 1997-98  \$\frac{\mathbb{Season}}{1998-99}\$ 1993-94 1985-86 2004-05 2002-03 1987-88  \$\frac{\mathbb{Season}}{1986-87}\$ 1990-91 1993-94 1999-00 1979-80	8 5 4 4 3 <b>FO</b> 6 5 5 4 4 4 4 4 <b>FO</b> 8 7 6 5 5	Player  1. Coquese Washington 2. Michelle Marciniak 3. Beth Morgan 4. Niele Ivey 5. Karen Robinson  As a Sophomore  Player 1. Karen Robinson 2. Coquese Washington 3. Mollie Peirick 4. Le'Tania Severe 5. Sara Liebscher  As a Junior  Player 1. Le'Tania Severe 2. Heidi Bunek 3. Coquese Washington Karen Robinson 5. Mollie Peirick  As a Senior  Player 1. Mary Gavin	1989-90 1991-92 1993-94 1997-98 1987-88  Season 1988-89 1990-91 1995-96 2001-02 1988-89  Season 2002-03 1987-88 1991-92 1989-90 1996-97  Season 1987-88
S S	Niele Ivey Mary Gavin Jeannine Augustin Coquese Washington Katryna Gaither  IGHEST STEAL A  Ta Freshman  Player Ruth Kaiser Niele Ivey Laura Dougherty Coquese Washington Mary Beth Schueth  Ta Sophomore  Player Niele Ivey Coquese Washington Krissi Davis Mary Gavin Ruth Kaiser  Ta Junior  Player Coquese Washington Niele Ivey	2000-01 1987-88 1996-97 1992-93 1996-97  VERAGE  Season 1981-82 1997-98 1991-92 1989-90 1981-82  Season 1998-99 1990-91 1988-89 1985-86 1982-83  Season 1991-92 1999-00	94 93 92 78 76 SPG 2.7 2.5 2.4 2.3 2.1 SPG 2.59 2.5 2.3 2.1 SPG 2.97	As a Freshman  Player  1. Ruth Riley 2. Courtney LaVere 3. Letitia Bowen Cathy Emigholz 5. Kelley Siemon  As a Sophomore  Player  1. Kelley Siemon 2. Carey Poor Sandy Botham 4. Crystal Erwin Jacqueline Batteast Heidi Bunek  As a Junior  Player  1. Sandy Botham 2. Margaret Nowlin 3. Letitia Bowen 4. Ruth Riley Tricia McManus  As a Senior  Player  1. Katura "Tootie" Jones	Season   1997-98   2002-03   1991-92   1986-87   1997-98	8 5 4 4 3 <b>FO</b> 6 5 5 4 4 4 4 7 6 5 5 5 5 <b>FO</b> 6 6 5 7 6 6 5 6 6 7 6 6 7 6 6 7 6 7 6 7	Player  1. Coquese Washington 2. Michelle Marciniak 3. Beth Morgan 4. Niele Ivey 5. Karen Robinson  As a Sophomore  Player 1. Karen Robinson 2. Coquese Washington 3. Mollie Peirick 4. Le'Tania Severe 5. Sara Liebscher  As a Junior  Player 1. Le'Tania Severe 2. Heidi Bunek 3. Coquese Washington Karen Robinson 5. Mollie Peirick  As a Senior  Player 1. Mary Gavin 2. Mollie Peirick	1989-90 1991-92 1993-94 1997-98 1987-88  Season 1988-89 1990-91 1995-96 2001-02 1988-89  Season 2002-03 1987-88 1991-92 1989-90 1996-97  Season 1987-88 1997-98
	Niele Ivey Mary Gavin Jeannine Augustin Coquese Washington Katryna Gaither  IGHEST STEAL A  Teshman  Player Ruth Kaiser Niele Ivey Laura Dougherty Coquese Washington Mary Beth Schueth  A Sophomore  Player Niele Ivey Coquese Washington Krissi Davis Mary Gavin Ruth Kaiser  Tunior  Player Coquese Washington Rith Kaiser	2000-01 1987-88 1996-97 1992-93 1996-97 <b>EXERAGE</b> Season 1981-82 1997-98 1991-92 1989-90 1998-89 1998-89 1998-86 1982-83  Season 1998-89 1998-86 1982-83	94 93 92 78 76 <b>SPG</b> 2.7 2.5 2.4 2.3 2.1 <b>SPG</b> 2.64 2.59 2.5 2.3 2.1 <b>SPG</b> 2.97 2.96	As a Freshman  Player  1. Ruth Riley 2. Courtney LaVere 3. Letitia Bowen Cathy Emigholz 5. Kelley Siemon  As a Sophomore  Player  1. Kelley Siemon 2. Carey Poor Sandy Botham 4. Crystal Erwin Jacqueline Batteast Heidi Bunek  As a Junior  Player  1. Sandy Botham 2. Margaret Nowlin 3. Letitia Bowen 4. Ruth Riley Tricia McManus  As a Senior  Player  1. Katura "Tootie" Jones Margaret Nowlin	Season   1997-98   2002-03   1991-92   1986-87   1997-98	8 5 4 4 3 <b>FO</b> 6 5 5 4 4 4 4 4 <b>FO</b> 8 7 6 5 5 5 5	Player  1. Coquese Washington 2. Michelle Marciniak 3. Beth Morgan 4. Niele Ivey 5. Karen Robinson  As a Sophomore  Player 1. Karen Robinson 2. Coquese Washington 3. Mollie Peirick 4. Le'Tania Severe 5. Sara Liebscher  As a Junior  Player 1. Le'Tania Severe 2. Heidi Bunek 3. Coquese Washington Karen Robinson 5. Mollie Peirick  As a Senior  Player 1. Mary Gavin 2. Mollie Peirick 3. Jeannine Augustin	1989-90 1991-92 1993-94 1997-98 1987-88  Season 1988-89 1990-91 1995-96 2001-02 1988-89  Season 2002-03 1987-88 1991-92 1989-90 1996-97  Season 1987-88 1997-98 1996-97
	Niele Ivey Mary Gavin Jeannine Augustin Coquese Washington Katryna Gaither  IGHEST STEAL A  Teshman  Player Ruth Kaiser Niele Ivey Laura Dougherty Coquese Washington Mary Beth Schueth  Teshwar  A Sophomore  Player Niele Ivey Coquese Washington Krissi Davis Mary Gavin Ruth Kaiser  Teshwar  Teshwar  Niele Ivey Coquese Washington Krissi Davis Mary Gavin Ruth Kaiser  Teshwar  Teshwa	2000-01 1987-88 1996-97 1992-93 1996-97 <b>EXERAGE</b> Season 1981-82 1997-98 1991-92 1988-90 1998-99 1990-91 1988-89 1985-86 1982-83  Season 1991-92 1999-00 1986-87 2004-05	94 93 92 78 76 <b>SPG</b> 2.7 2.5 2.4 2.3 2.1 <b>SPG</b> 2.64 2.59 2.5 2.3 2.1 <b>SPG</b> 3.2 2.97 2.96 2.7	As a Freshman  Player  1. Ruth Riley 2. Courtney LaVere 3. Letitia Bowen Cathy Emigholz 5. Kelley Siemon  As a Sophomore  Player 1. Kelley Siemon 2. Carey Poor Sandy Botham 4. Crystal Erwin Jacqueline Batteast Heidi Bunek  As a Junior  Player 1. Sandy Botham 2. Margaret Nowlin 3. Letitia Bowen 4. Ruth Riley Tricia McManus  As a Senior  Player 1. Katura "Tootie" Jones Margaret Nowlin 3. Sandy Botham	Season   1997-98   2002-03   1991-92   1986-87   1997-98	8 5 4 4 3 <b>FO</b> 6 5 5 4 4 4 4 7 6 5 5 5 5 6 5 5 5 6 6 5 5 5 6 6 5 5 6 6 6 5 5 6 6 6 6 6 7 6 6 6 6	Player  1. Coquese Washington 2. Michelle Marciniak 3. Beth Morgan 4. Niele Ivey 5. Karen Robinson  As a Sophomore  Player 1. Karen Robinson 2. Coquese Washington 3. Mollie Peirick 4. Le'Tania Severe 5. Sara Liebscher  As a Junior  Player 1. Le'Tania Severe 2. Heidi Bunek 3. Coquese Washington Karen Robinson 5. Mollie Peirick  As a Senior  Player 1. Mary Gavin 2. Mollie Peirick 3. Jeannine Augustin Beth Morgan	1989-90 1991-92 1993-94 1997-98 1987-88  Season 1988-89 1990-91 1995-96 2001-02 1988-89  Season 2002-03 1987-88 1991-92 1989-90 1996-97  Season 1987-88 1991-92 1989-90 1996-97
	Niele Ivey Mary Gavin Jeannine Augustin Coquese Washington Katryna Gaither  IGHEST STEAL A  Teshman  Player Ruth Kaiser Niele Ivey Laura Dougherty Coquese Washington Mary Beth Schueth  A Sophomore  Player Niele Ivey Coquese Washington Krissi Davis Mary Gavin Ruth Kaiser  Tunior  Player Coquese Washington Rith Kaiser	2000-01 1987-88 1996-97 1992-93 1996-97 <b>EXERAGE</b> Season 1981-82 1997-98 1991-92 1989-90 1998-89 1998-89 1998-86 1982-83  Season 1998-89 1998-86 1982-83	94 93 92 78 76 <b>SPG</b> 2.7 2.5 2.4 2.3 2.1 <b>SPG</b> 2.64 2.59 2.5 2.3 2.1 <b>SPG</b> 2.97 2.96	As a Freshman  Player  1. Ruth Riley 2. Courtney LaVere 3. Letitia Bowen Cathy Emigholz 5. Kelley Siemon  As a Sophomore  Player  1. Kelley Siemon 2. Carey Poor Sandy Botham 4. Crystal Erwin Jacqueline Batteast Heidi Bunek  As a Junior  Player  1. Sandy Botham 2. Margaret Nowlin 3. Letitia Bowen 4. Ruth Riley Tricia McManus  As a Senior  Player  1. Katura "Tootie" Jones Margaret Nowlin	Season   1997-98   2002-03   1991-92   1986-87   1997-98	8 5 4 4 3 <b>FO</b> 6 5 5 4 4 4 4 4 <b>FO</b> 8 7 6 5 5 5 5	Player  1. Coquese Washington 2. Michelle Marciniak 3. Beth Morgan 4. Niele Ivey 5. Karen Robinson  As a Sophomore  Player 1. Karen Robinson 2. Coquese Washington 3. Mollie Peirick 4. Le'Tania Severe 5. Sara Liebscher  As a Junior  Player 1. Le'Tania Severe 2. Heidi Bunek 3. Coquese Washington Karen Robinson 5. Mollie Peirick  As a Senior  Player 1. Mary Gavin 2. Mollie Peirick 3. Jeannine Augustin	1989-90 1991-92 1993-94 1997-98 1987-88  Season 1988-89 1990-91 1995-96 2001-02 1988-89  Season 2002-03 1987-88 1991-92 1989-90 1996-97  Season 1987-88 1997-98 1996-97



her four Iring her

	<u>Player</u>	<u>Season</u>	<u>TO</u>
1.	Coquese Washington	1989-90	135
	Michelle Marciniak	1991-92	134
3.	Beth Morgan	1993-94	106
	Niele Ivey	1997-98	97
5.	Karen Robinson	1987-88	96
As	a Sophomore		
	<u>Player</u>	<u>Season</u>	<u>TO</u>
1.	Karen Robinson	1988-89	184
2.	Coquese Washington	1990-91	166
3.	Mollie Peirick	1995-96	138
4.	Le'Tania Severe	2001-02	120
5.	Sara Liebscher	1988-89	101
As	a Junior		
	<u>Player</u>	<u>Season</u>	<u>TO</u>
1.	<u>Player</u> Le'Tania Severe	<b>Season</b> 2002-03	<b>TO</b> 119
2.	Le'Tania Severe Heidi Bunek		
2.	Le'Tania Severe	2002-03	119
2.	Le'Tania Severe Heidi Bunek	2002-03 1987-88	119 112
2.	Le'Tania Severe Heidi Bunek Coquese Washington	2002-03 1987-88 1991-92	119 112 111
2. 3. 5.	Le'Tania Severe Heidi Bunek Coquese Washington Karen Robinson	2002-03 1987-88 1991-92 1989-90	119 112 111 111
2. 3. 5.	Le'Tania Severe Heidi Bunek Coquese Washington Karen Robinson Mollie Peirick	2002-03 1987-88 1991-92 1989-90	119 112 111 111
2. 3. 5. <b>As</b>	Le'Tania Severe Heidi Bunek Coquese Washington Karen Robinson Mollie Peirick a Senior	2002-03 1987-88 1991-92 1989-90 1996-97	119 112 111 111 110
2. 3. 5. <b>As</b>	Le'Tania Severe Heidi Bunek Coquese Washington Karen Robinson Mollie Peirick a Senior Player	2002-03 1987-88 1991-92 1989-90 1996-97	119 112 111 111 110
2. 3. 5. <b>As</b>	Le"Tania Severe Heidi Bunek Coquese Washington Karen Robinson Mollie Peirick  a Senior  Player Mary Gavin Mollie Peirick	2002-03 1987-88 1991-92 1989-90 1996-97 Season 1987-88	119 112 111 111 110 <b>TO</b> 152
2. 3. 5. <b>As</b> 1. 2.	Le"Tania Severe Heidi Bunek Coquese Washington Karen Robinson Mollie Peirick  a Senior  Player Mary Gavin Mollie Peirick	2002-03 1987-88 1991-92 1989-90 1996-97 <b>Season</b> 1987-88 1997-98	119 112 111 111 110 <b>TO</b> 152 137
2. 3. 5. <b>As</b> 1. 2.	Le"Tania Severe Heidi Bunek Coquese Washington Karen Robinson Mollie Peirick  a Senior  Player Mary Gavin Mollie Peirick Jeannine Augustin	2002-03 1987-88 1991-92 1989-90 1996-97 <b>Season</b> 1987-88 1997-98 1996-97	119 112 111 111 110 <b>TO</b> 152 137 132
2. 3. 5. <b>As</b> 1. 2. 3.	Le'Tania Severe Heidi Bunek Coquese Washington Karen Robinson Mollie Peirick  a Senior  Player Mary Gavin Mollie Peirick Jeannine Augustin Beth Morgan	2002-03 1987-88 1991-92 1989-90 1996-97 <b>Season</b> 1987-88 1997-98 1996-97 1996-97	119 112 111 111 110 <b>TO</b> 152 137 132 132

<u>MP</u>

1,222

1,052

1,047


<u>Season</u>

2004-05

2003-04

2000-01

# Individual Records by Class



Megan Duffy set a school record by averaging 37.0 minutes per game as a junior in 2004-05.

#### **HIGHEST TURNOVER AVERAGE**

As a	Freshman
------	----------

	<u>Player</u>	<u>Season</u>	<b>TOPG</b>
1.	Coquese Washington	1989-90	4.7
2.	Michelle Marciniak	1991-92	4.3
3.	Audrey Gomez	1991-92	3.67
4.	Beth Morgan	1993-94	3.66
5.	Karen Robinson	1987-88	3.4
As	a Sophomore		
As	a Sophomore Player	Season	TOPG
1.		<b>Season</b> 1988-89	<b>TOPG</b> 5.8
	Player		

2001-02

1989-90

4.0

3.6

#### As a Junior

4. Le'Tania Severe

5. Comalita Haysbert

P	<u>layer</u>	<u>Season</u>	<b>TOPG</b>
1. C	oquese Washington	1991-92	4.4
2. H	leidi Bunek	1987-88	4.0
3. K	aren Robinson	1989-90	3.8
4. L	e'Tania Severe	2002-03	3.7
5. L	etitia Bowen	1993-94	3.6

#### As a Senior

723	a sciiioi		
	<u>Player</u>	<u>Season</u>	<b>TOPG</b>
1.	Mary Gavin	1987-88	5.4
2.	Coquese Washington	1992-93	4.4
3.	Mollie Peirick	1997-98	4.3
4.	Sandy Botham	1987-88	3.82
5.	Kara Leary	1993-94	3.79

#### **GAMES STARTED**

As	a Freshman		
	Player	<u>Season</u>	<u>GS</u>
1.	Alicia Ratay	1999-00	32
2.	Lindsay Schrader	2005-06	27
	Karen Robinson	1987-88	27
4.	Ruth Riley	1997-98	26
5.	Beth Morgan	1993-94	25
As	a Sophomore		
	Player	Season	GS
1.	Alicia Ratay	2000-01	35
9	Brooms Cray	2004.05	22

Player	<u>Season</u>	GS
1. Alicia Ratay	2000-01	35
2. Breona Gray	2004-05	33
3. Jacqueline Batteast	2002-03	32
Teresa Borton	2002-03	32
Krissi Davis	1988-89	32
As a Junion		

#### As a Junior

<u>Player</u>	<u>Season</u>	<u>GS</u>
<ol> <li>Ericka Haney</li> </ol>	2000-01	35
<ol><li>Megan Duffy</li></ol>	2004-05	33
Mollie Peirick	1996-97	33
4. Jacqueline Batteast	2003-04	32
Le'Tania Severe	2002-03	32
Margaret Nowlin	1990-91	32

#### As a Senior

	<u>Player</u>	<u>Season</u>	<u>GS</u>
1.	Rosanne Bohman	1996-97	38
	Katryna Gaither	1996-97	38
	Beth Morgan	1996-97	38
4.	Jeannine Augustin	1996-97	37
5.	Niele Ivey	2000-01	36
	Ruth Riley	2000-01	36

#### **GAMES PLAYED**

#### As a Freshman

	<u>Player</u>	<u>Season</u>	<u>GP</u>
1.	Julie Henderson	1996-97	38
2.	Charel Allen	2004-05	33
3.	several tied at		32

#### **As a Sophomore**

	<u>Player</u>	<u>Season</u>	<u>GP</u>
1.	Sheila McMillen	1996-97	38
2.	Alicia Ratay	2000-01	36
3.	Amanda Barksdale	2000-01	35
4.	Crystal Erwin	2004-05	33
	Breona Gray	2004-05	33

#### As a Junior

	<u>Player</u>	<u>Season</u>	GP
1.	Mollie Peirick	1996-97	38
2.	Megan Duffy	2004-05	33
3.	several tied at		32

#### As a Senior

	<u>Player</u>	<u>Season</u>	<u>GP</u>
1.	Jeannine Augustin	1996-97	38
	Rosanne Bohman	1996-97	38
	Katryna Gaither	1996-97	38
	Beth Morgan	1996-97	38
5.	Niele Ivey	2000-01	36
	Ruth Riley	2000-01	36

#### **MINUTES PLAYED**

#### As a Freshman

	<u>Player</u>	<u>Season</u>	<b>MP</b>
1.	Alicia Ratay	1999-00	999
2.	Beth Morgan	1993-94	913
3.	Lindsay Schrader	2005-06	858
4.	Shari Matvey	1979-80	837
5.	Michelle Marciniak	1991-92	814
As	a Sophomore		

ı	<u>P</u>	<u>layer</u>	<u>Season</u>	<u> MP</u>
ı	1. Al	icia Ratay	2000-01	1,147
I	2. M	egan Duffy	2003-04	1,066
	3. Ja	cqueline Batteast	2002-03	1,022
	Kı	rissi Davis	1988-89	1,022
	5. Ka	aren Robinson	1988-89	1.017

#### As a Junior <u>Player</u>

Megan Duffy

3. Ericka Haney

2. Jacqueline Batteast

4.	Niele Ivey	1999-00	1,028
5.	Mollie Peirick	1996-97	1,026
As	a Senior		
	<u>Player</u>	<u>Season</u>	MP
1.	Beth Morgan	1996-97	1,227
2.	Katryna Gaither	1996-97	1,177
3.	Megan Duffy	2005-06	1,152
4.	Niele Ivey	2000-01	1,151
5.	Jacqueline Batteast	2004-05	1,109

#### **MOST MINUTES PER GAME**

#### As a Freshman

	<u>Player</u>	<u>Season</u>	<b>MPG</b>
1.	Ruth Kaiser	1981-82	33.2
2.	Beth Morgan	1993-94	31.5
3.	Mary Beth Schueth	1981-82	31.4
4.	Alicia Ratay	1999-00	31.2
5.	Lindsay Schrader	2005-06	28.6

#### As a Sophomore

	<u>Player</u>	<u>Season</u>	<b>MPG</b>
1.	Megan Duffy	2003-04	33.3
2.	Jacqueline Batteast	2002-03	31.94
	Krissi Davis	1988-89	31.94
4.	Alicia Ratay	2000-01	31.86
5.	Karen Robinson	1988-89	31.8

#### As a Junior

	<u>Player</u>	<u>Season</u>	<b>MPG</b>
1.	Megan Duffy	2004-05	37.0
2.	Mary Gavin	1986-87	35.1
3.	Alicia Ratay	2001-02	33.8
4.	Jacqueline Batteast	2003-04	32.9
5.	Beth Morgan	1995-96	32.6

#### As a Senior

	<u>Player</u>	<u>Season</u>	<b>MPG</b>
1.	Megan Duffy	2005-06	38.4
2.	Sheila McMillen	1998-99	33.8
3.	Jacqueline Batteast	2004-05	33.6
4.	Alicia Ratay	2002-03	33.4
5.	Kara Leary	1993-94	32.7

#### **MOST DOUBLE-DOUBLES**

#### As a Freshman

	<u>Player</u>	<u>Season</u>	$\overline{\mathbf{D}}$
1.	Shari Matvey	1979-80	15
2.	Jacqueline Batteast	2001-02	11
3.	Mary Beth Schueth	1981-82	10
4.	Ruth Riley	1997-98	8
5.	Courtney LaVere	2002-03	5
	Letitia Bowen	1991-92	5

#### **As a Sophomore**

	<u>Player</u>	<u>Season</u>	<u>DD</u>
1.	Ruth Riley	1998-99	12
2.	Katryna Gaither	1994-95	10
	Letitia Bowen	1992-93	10
4.	Heidi Bunek	1986-87	9
	Mary Beth Schueth	1982-83	9

#### As a Junior

<u>P</u>	<u>layer</u>	<u>Season</u>	<u>DD</u>
1. Ka	atryna Gaither	1995-96	14
2. Ja	cqueline Batteast	2003-04	13
3. Ja	ne Politiski	1978-79	11
4. Kr	rissi Davis	1989-90	10
5. He	eidi Bunek	1987-88	8

#### As a Senior

	Player	Season	DD
1.	Katryna Gaither	1996-97	16
2.	Margaret Nowlin	1991-92	11
3.	Ruth Riley	2000-01	10
4.	Mary Beth Schueth	1984-85	8
5.	Letitia Bowen	1994-95	7

Most Points	

	Player, Years	Pts.
1.	Beth Morgan (1993-97)	2,322
2.	Katryna Gaither (1993-97)	2,126
3.	Ruth Riley (1997-01)	2,072
4.	Jacqueline Batteast (2001-05)	1,874
5.	Alicia Ratay (1999-03)	1,763
6.	Karen Robinson (1987-91)	1,590
7.	Trena Keys (1982-86)	1,589
8.	Sandy Botham (1984-88)	1,460
9.	Sheila McMillen (1995-99)	1,439
10.	Niele Ivey (1996-01)	1,430

#### **SCORING**

#### **Highest Scoring Average**

	Player, Years	PPG
1.	Beth Morgan (1993-97)	18.6
2.	Katryna Gaither (1993-97)	16.6
3.	Ruth Riley (1997-01)	15.8
4.	Jacqueline Batteast (2001-05)	15.2
5.	Heidi Bunek (1985-89)	14.5
6.	Trena Keys (1982-86)	14.3
7.	Alicia Ratay (1999-03)	13.6
8.	Karen Robinson (1987-91)	13.1
9.	Sandy Botham (1984-88)	12.8
10.	Shari Matvey (1979-83)	12.6

#### **Double-Figure Scoring Games**

	Player, Years	No.
1.	Beth Morgan (1993-97)	115
2.	Ruth Riley (1997-01)	106
3.	Jacqueline Batteast (2001-05)	101
	Katryna Gaither (1993-97)	101
5.	Alicia Ratay (1999-03)	95
6.	Karen Robinson (1987-91)	82
7.	Trena Keys (1982-86)	78
8.	Niele Ivey (1996-01)	76
9.	Shari Matvey (1979-83)	70
	Sheila McMillen (1995-99)	70
_		

#### **Consecutive Games Scoring In Double Figures:** Katryna Gaither (1994-95 to 1996-97)

#### **20-Point Scoring Games**

	Player, Years	No.
1.	Beth Morgan (1993-97)	56
2.	Katryna Gaither (1993-97)	50
3.	Ruth Riley (1997-01)	37
4.	Jacqueline Batteast (2001-05)	32
5.	Trena Keys (1982-86)	29
6.	Alicia Ratay (1999-03)	26
7.	Shari Matvey (1979-83)	23
	Heidi Bunek (1985-89)	23
9.	Sheila McMillen (1995-99)	18

### **30-Point Scoring Games**

	<b>.</b>	
	Player, Years	No.
1.	Katryna Gaither (1993-97)	6
2.	Ruth Riley (1997-01)	5
	Beth Morgan (1993-97)	5
4.	Trena Keys (1982-86)	4
5.	Alicia Ratay (1999-03)	3
	Shari Matvey (1979-83)	3

#### **FIELD GOALS**

#### **Most Field Goals Made**

M	nost field doals made		
	Player, Years	<u>FGM</u>	
1.	Katryna Gaither (1993-97)	899	
2.	Beth Morgan (1993-97)	822	
3.	Ruth Riley (1997-01)	777	
4.	Jacqueline Batteast (2001-05)	723	
5.	Trena Keys (1982-86)	690	
6.	Karen Robinson (1987-91)	633	
7.	Shari Matvey (1979-83)	616	

8.	Sandy Botham (1984-88)	594
9.	Alicia Ratay (1999-03)	557
10.	Margaret Nowlin (1988-92)	540

#### **Most Field Goals Attempted**

TATA	ot riciu doais Attempteu	
	Player, Years	FGA
1.	Beth Morgan (1993-97)	1,852
2.	Jacqueline Batteast (2001-05)	1,744
3.	Katryna Gaither (1993-96)	1,474
4.	Trena Keys (1982-86)	1,405
5.	Karen Robinson (1987-91)	1,304
6.	Ruth Riley (1997-01)	1,229
7.	Alicia Ratay (1999-03)	1,206
8.	Shari Matvey (1979-83)	1,156
9.	Sheila McMillen (1995-99)	1,109
10.	Niele Ivey (1996-01)	1,036

#### **Highest Field Goal Percentage**

#### (min. 400 attempts)

1	m 100 accompts)	
	Player, Years	Pct.
1.	Ruth Riley (1997-01)	.632
2.	Katryna Gaither (1993-97)	.610
3.	Heidi Bunek (1985-89)	.604
4.	Sandy Botham (1984-88)	.588
5.	Krissi Davis (1987-91)	.579
6.	Carrie Bates (1981-85)	.553
7.	Teresa Borton (2001-05)	.547
8.	Shari Matvey (1979-83)	.533
9.	Rosanne Bohman (1993-97)	.525
	Margaret Nowlin (1988-92)	.525

#### **3-POINT FIELD GOALS**

#### **Most 3-Point Field Goals Made**

	Player, Years	3FGM
1.	Alicia Ratay (1999-03)	262
2.	Sheila McMillen (1995-99)	249
3.	Beth Morgan (1993-97)	231
4.	Niele Ivey (1996-01)	190
5.	Megan Duffy (2002-06)	161
6.	Mollie Peirick (1994-98)	129
7.	Lisa Kuhns (1985-90)	102
8.	Jeneka Joyce (2000-04)	92
9.	Sherri Orlosky (1990-94)	85
10.	Coquese Washington (1989-93)	82
Coı	nsecutive Games With A 3-Point Fiel	ld Goal:
	Beth Morgan (1995-96)	35


#### **Most 3-Point Field Goals Attempted**

		F
	Player, Years	3FGA
1.	Sheila McMillen (1995-99)	650
2.	Beth Morgan (1993-97)	628
3.	Alicia Ratay (1999-03)	550
4.	Niele Ivey (1996-01)	469
5.	Megan Duffy (2002-06)	441
6.	Mollie Peirick (1994-98)	342
7.	Lisa Kuhns (1985-90)	262
8.	Jeneka Joyce (2000-04)	241
9.	Coquese Washington (1989-93)	231
10.	Sherri Orlosky (1990-94)	216

#### **Highest 3-Point Field Goal Percentage**

#### (min. 50 attempts)

	Player, Years	Pct.
1.	Alicia Ratay (1999-03)	.476*
2.	Kari Hutchinson (1994-98)	.424
3.	Niele Ivey (1996-01)	.405
4.	Sherri Orlosky (1990-94)	.394
5.	Lisa Kuhns (1985-90)	.389
6.	Sheila McMillen (1995-99)	.383
7.	Jeneka Joyce (2000-04)	.382
8.	Mollie Peirick (1994-98)	.377
9.	Beth Morgan (1993-97)	.3678
10.	Sara Liebscher (1987-91)	.3676
* - N	CAA record	



Beth Morgan was the most prolific scorer in Notre Dame history and one of only three Irish players to register more than 2,000 points in her career.

#### **FREE THROWS**

#### **Most Free Throws Made**

	Player, Years	<u>FTM</u>
1.	Ruth Riley (1997-01)	518
2.	Beth Morgan (1993-97)	447
3.	Megan Duffy (2002-06)	403
4.	Alicia Ratay (1999-03)	387
5.	Jacqueline Batteast (2001-05)	366
6.	Katryna Gaither (1993-97)	328
7.	Karen Robinson (1987-91)	307
8.	Letitia Bowen (1991-95)	305
9.	Niele Ivey (1996-01)	286
10.	Danielle Green (1995-00)	283

#### **Most Free Throws Attempted**

	Player, Years	FTA
1.	Ruth Riley (1997-01)	687
2.	Katryna Gaither (1993-97)	551
3.	Beth Morgan (1993-97)	549
4.	Jacqueline Batteast (2001-05)	528
5.	Megan Duffy (2002-06)	469
6.	Alicia Ratay (1999-03)	444
7.	Mary Beth Schueth (1981-85)	421
8.	Letitia Bowen (1991-95)	396
9.	Danielle Green (1995-00)	395
10.	Karen Robinson (1987-91)	385

#### **Highest Free Throw Percentage**

(mu	n. 75 attempts)	
	Player, Years	Pct.
1.	Alicia Ratay (1999-03)	.872
2.	Megan Duffy (2002-06)	.859
3.	Mollie Peirick (1994-98)	.819
4.	Beth Morgan (1993-97)	.814
5.	Sheila McMillen (1995-99)	.808
6.	Karen Robinson (1987-91)	.797
7.	Niele Ivey (1996-01)	.7771
8.	Sherri Orlosky (1990-94)	.7766
9.	Michelle Marciniak (1991-92)	.773
10.	Letitia Bowen (1991-95)	.770

#### **REBOUNDS**

#### **Most Rebounds**

Player, Years		Rebs.
1.	Ruth Riley (1997-01)	1,007
2.	Letitia Bowen (1991-95)	999
3.	Katryna Gaither (1993-97)	986
4.	Jacqueline Batteast (2001-05)	965
5.	Mary Beth Schueth (1981-85)	853
6.	Margaret Nowlin (1988-92)	826
7.	Sandy Botham (1984-88)	774
8.	Shari Matvey (1979-83)	742
9.	Krissi Davis (1987-91)	730
10.	Kelley Siemon (1997-01)	707

#### **Highest Rebounding Average**

#### (min. 6.5 rebounds per game)

	Player, Years	RPG
1.	Letitia Bowen (1991-95)	8.8
2.	Mary Beth Schueth (1981-85)	8.1
3.	Jacqueline Batteast (2001-05)	7.84
4.	Heidi Bunek (1985-89)	7.76
5.	Katryna Gaither (1993-97)	7.70
6.	Ruth Riley (1997-01)	7.69
7.	Janice Crowe (1979-82)	7.4
8.	Margaret Nowlin (1988-92)	6.9
9.	Shari Matvey (1979-83)	6.81
10.	Sandy Botham (1984-88)	6.79

#### **ASSISTS**

#### **Most Assists**

	Player, Years	Asst.
1.	Mary Gavin (1984-88)	778
2.	Niele Ivey (1996-01)	727
3.	Mollie Peirick (1994-97)	651
4.	Karen Robinson (1987-91)	579
5.	Coquese Washington (1989-93)	554
6.	Megan Duffy (2002-06)	500
7.	Jeannine Augustin (1994-97)	387
8.	Le'Tania Severe (2000-04)	384
9.	Laura Dougherty (1981-85)	326
10.	Sara Liebscher (1987-91)	312

#### **Highest Assist Average**

#### (min. 3.0 assists per game)

Player, Years	<b>APG</b>
Mary Gavin (1984-88)	7.0
Niele Ivey (1996-01)	5.5
Mollie Peirick (1994-97)	5.1
Coquese Washington (1989-93)	4.9
Karen Robinson (1987-91)	4.8
Megan Duffy (2002-06)	3.9
Le'Tania Severe (2000-04)	3.3
Jeannine Augustin (1993-97)	3.12
Laura Dougherty (1981-85)	3.08
Kara Leary (1990-94)	3.0
	Mary Gavin (1984-88) Niele Ivey (1996-01) Mollie Peirick (1994-97) Coquese Washington (1989-93) Karen Robinson (1987-91) Megan Duffy (2002-06) Le'Tania Severe (2000-04) Jeannine Augustin (1993-97) Laura Dougherty (1981-85)

#### **BLOCKED SHOTS**

#### **Most Blocks**

TATO	St Diocks	
	Player, Years	Blks.
1.	Ruth Riley (1997-01)	370
2.	Amanda Barksdale (1999-02)	170
3.	Jacqueline Batteast (2001-05)	167
4.	Teresa Borton (2001-05)	150
5.	Courtney LaVere (2002-06)	146
6.	Katryna Gaither (1993-97)	141
7.	Shari Matvey (1979-83)	133
8.	Trena Keys (1982-86)	124
9.	Heidi Bunek (1985-89)	93
10.	Margaret Nowlin (1988-92)	82

#### **Highest Blocks Average**

#### (min. 1.0 blocks per game)

	Player, Years	<b>BPG</b>
1.	Ruth Riley (1997-01)	2.8
2.	Amanda Barksdale (1999-02)	1.9
3.	Jacqueline Batteast (2001-05)	1.4
4.	Shari Matvey (1980-83)	1.22
5.	Courtney LaVere (2002-06)	1.20
6.	Teresa Borton (2001-05)	1.18
7.	Heidi Bunek (1985-89)	1.120
8.	Trena Keys (1982-86)	1.117
9.	Katryna Gaither (1993-97)	1.1

#### **STEALS**

#### **Most Steals**

	ot ottaio	
	Player, Years	Stls.
1.	Niele Ivey (1996-01)	348
2.	Coquese Washington (1989-93)	307
3.	Mary Gavin (1984-88)	281
4.	Karen Robinson (1987-91)	228
5.	Krissi Davis (1987-91)	226
6.	Megan Duffy (2002-06)	220
7.	Katryna Gaither (1993-97)	207
8.	Jeannine Augustin (1993-97)	201
9.	Letitia Bowen (1991-95)	199
10.	Beth Morgan (1993-97)	198

#### **Highest Steals Average**

#### (min. 1.5 steals per game)

	Player, Years	SPG
1.	Coquese Washington (1989-93)	2.7
2.	Niele Ivey (1996-01)	2.6
3.	Mary Gavin (1984-88)	2.5
4.	Michelle Marciniak (1991-92)	2.0
5.	Krissi Davis (1987-91)	1.92
6.	Karen Robinson (1987-91)	1.88
7.	Ruth Kaiser (1981-85)	1.8
8.	Letitia Bowen (1991-95)	1.76
9.	Megan Duffy (2002-06)	1.73
10.	Comalita Haysbert (1988-92)	1.71

#### **TURNOVERS**

#### **Most Turnovers**

	Player, Years	<u>TO</u>
1.	Coquese Washington (1989-93)	532
2.	Karen Robinson (1987-91)	511
3.	Mollie Peirick (1995-98)	474
4.	Beth Morgan (1993-97)	413
5.	Niele Ivey (1996-01)	405
6.	Letitia Bowen (1991-95)	352
7.	Le'Tania Severe (2000-04)	346
8.	Megan Duffy (2002-06)	345
9.	Jacqueline Batteast (2001-05)	337
10.	Kelley Siemon (1997-01)	325
Hic	chest Turnover Average	

	<u>Player, Years</u>	<b>TOPG</b>
1.	Coquese Washington (1989-93)	4.7
2.	Michelle Marciniak (1991-92)	4.3
3.	Karen Robinson (1987-91)	4.2
4.	Mollie Peirick (1995-98)	3.7
5.	Beth Morgan (1993-97)	3.3
6.	Letitia Bowen (1991-95)	3.12
7.	Niele Ivey (1996-01)	3.07
8.	Le'Tania Severe (2000-04)	3.0
9.	Jacqueline Batteast (2001-05)	2.74
10.	Megan Duffy (2002-06)	2.72

#### **GAMES**

#### **Most Games Played**

	Player, Years	<u>GP</u>
1.	Niele Ivey (1996-01)	132
2.	Ruth Riley (1997-01)	131
	Sheila McMillen (1995-99)	131
4.	Alicia Ratay (1999-03)	130
	Julie Henderson (1996-00)	130
6.	Ericka Haney (1998-02)	129
7.	Mollie Peirick (1994-98)	128
	Katryna Gaither (1993-97)	128
9.	Megan Duffy (2002-06)	127
	Teresa Borton (2001-05)	127
	Kelley Siemon (1997-01)	127

#### **Most Games Started**

	00 000000000000000000000000000000000000	
	Player, Years	GS
1.	Alicia Ratay (1999-03)	129
2.	Ruth Riley (1997-01)	124
3.	Jacqueline Batteast (2001-05)	119
4.	Mollie Peirick (1994-98)	118
5.	Karen Robinson (1987-91)	116
6.	Beth Morgan (1993-97)	115
7.	Niele Ivey (1996-01)	114
8.	Mary Gavin (1984-88)	105
9.	Letitia Bowen (1991-95)	102
10.	Sandy Botham (1984-88)	101
Coı	nsecutive Games Started:	
	Jacqueline Batteast (2002-05)	97

#### **MINUTES**

#### **Most Minutes Played**

	Player, Years	Min.
1.	Alicia Ratay (1999-03)	4,231
2.	Megan Duffy (2002-06)	4,188
3.	Beth Morgan (1993-97)	3,958
4.	Niele Ivey (1996-01)	3,954
5.	Jacqueline Batteast (2001-05)	3,901
6.	Sheila McMillen (1995-99)	3,670
7.	Mollie Peirick (1994-98)	3,652
8.	Karen Robinson (1987-91)	3,555
9.	Ruth Riley (1997-01)	3,279
10.	Krissi Davis (1987-91)	3,209

#### **Highest Minutes Average**

	,	
	Player, Years	<b>MPG</b>
1.	Megan Duffy (2002-06)	33.0
2.	Alicia Ratay (1999-03)	32.5
3.	Jacqueline Batteast (2001-05)	31.71
4.	Beth Morgan (1993-97)	31.66
5.	Niele Ivey (1996-01)	30.0
6.	Karen Robinson (1987-91)	29.4
7.	Mollie Peirick (1994-98)	28.5
8.	Sheila McMillen (1995-99)	28.0
9.	Mary Beth Schueth (1981-85)	27.9
10.	Coquese Washington (1989-93)	27.6

#### **FOULS**

#### **Most Fouls**

	Player, Years	PF
1.	Ruth Riley (1997-01)	411
2.	Letitia Bowen (1991-95)	378
3.	Sandy Botham (1984-88)	366
4.	Margaret Nowlin (1988-92)	357
5.	Kelley Siemon (1997-01)	326
6.	Coquese Washington (1989-93)	315
7.	Courtney LaVere (2002-06)	314
8.	Katryna Gaither (1993-97)	308
9.	Mollie Peirick (1994-98)	300
10.	Jacqueline Batteast (2004-05)	283
	Carey Poor (1992-96)	283

#### **Most Times Fouled Out**

	Player, Years	FO
1.	Sandy Botham (1984-88)	19
2.	Ruth Riley (1997-01)	18
3.	Margaret Nowlin (1988-92)	16
4.	Letitia Bowen (1991-95)	14
5.	Kelley Siemon (1997-01)	13
	Carey Poor (1992-96)	13
7.	Courtney LaVere (2002-06)	10
8.	Crystal Erwin (2003-present)	9
	Heidi Bunek (1985-89)	9
	Tricia McManus (1978-81)	9

#### **DOUBLE-DOUBLES**

#### Most Double-Doubles

MIO	Most Double-Doubles		
	Player, Years	<u>DD</u>	
1.	Katryna Gaither (1993-97)	40	
2.	Jacqueline Batteast (2001-05)	38	
3.	Ruth Riley (1997-01)	36	
4.	Mary Beth Schueth (1981-85)	32	
5.	Letitia Bowen (1991-95)	28	
6.	Shari Matvey (1979-83)	26	
7.	Jane Politiski (1977-80)	25	
8.	Margaret Nowlin (1988-92)	24	
9.	Heidi Bunek (1985-89)	21	
10.	Sandy Botham (1984-88)	20	
B/F -	-4 D		

#### Most Double-Doubles By A Guard:

Niele Ivey (1996-01)

Most Points (Half), Team -

78 (2nd) by South Carolina on Jan. 31, 1981 (South Carolina 124, Notre Dame 48)

Most Points, Individual -

38 by Latasha Byears (DePaul) on Jan. 16, 1995

Fewest Points (Game), Team -

25 by Grace on Jan. 31, 1978 (Notre Dame 68, Grace 25)

Fewest Points (Half), Team -

7 (1st) by Maryland on Jan. 9, 1985 (Notre Dame 49, Maryland 40)

Most Field Goals Made, Team -

55 by South Carolina on Jan. 31, 1981 (82 att.)

Most Field Goals Made, Individual -

17 by Shelly Pennefather (Villanova) on Feb. 11, 1984 (24 att.)

17 by Anucha Brown (Northwestern) on Dec. 7, 1983 (30)

**Most Field Goals Attempted, Team -**93 by Illinois-Chicago on Feb. 19, 1980 (30 made)

Most Field Goals Attempted, Individual -

30 by Anucha Brown (Northwestern) on Dec. 7, 1983

**Highest Field Goal Percentage, Team -**.671 (55-82) by South Carolina on Jan. 31, 1981

**Highest Field Goal Percentage,** Individual -

 $1.000\ (10\text{-}10)$  by Nykesha Sales (Connecticut) on Dec. 6, 1997

Lowest Field Goal Percentage, Team -.149 (9-61) at Butler on Jan. 30, 1984

Most 3-Point Field Goals Made, Team -

13 by DePaul on Jan. 17, 2006 (29 attempts) 13 by Connecticut on Jan. 15, 2001 (33)

Most 3-Point Field Goals Made, Individual -

7, by four players (last: Casey Rost (Western Michigan) on Nov. 20, 2005 (10 attempts))

**Most 3-Point Field Goals Attempted,** Team -

33 by Villanova on Jan. 25, 2003 (9 made) 33 by Connecticut on Jan. 15, 2001 (13)

**Most 3-Point Field Goals Attempted,** Individual -

17 by Laurie Koehn (Kansas State) on March 25, 2003 (7 made)

**Highest 3-Point Field Goal** Percentage, Team -

1.000 (3-3) by Pittsburgh on Feb. 15, 1998

**Highest 3-Point Field Goal Percentage,** Individual -

1.000 (6-6) by Nicole Erickson (Duke) on Nov. 22,

**Most Free Throws Made, Team -**34 by St. Joseph's (Ind.) on Feb. 17, 1981

Most Free Throws Made, Individual -

15 by four players (last: Nok Duany (Georgetown) on Feb. 23, 2002)

Most Free Throws Attempted, Team -

44 by LaSalle on Jan. 5, 1992

Most Free Throws Attempted,

Individual -

19 by Nok Duany (Georgetown) on Feb. 23, 2002

Highest Free Throw Percentage, Team -1.000 (20-20) by Arizona on Nov. 24, 2001

**Highest Free Throw Percentage,** Individual -

1.000 (15-15) by Jen Cole (LaSalle) on Jan. 2, 1993

Most Rebounds, Team -

67 by Michigan on Jan. 20, 1979

Most Rebounds, Individual –

20, by four players

(last: Wendy Scholtens (Vanderbilt) on Jan. 8, 1989)

Most Assists, Team -

30 by Loyola (Ill.) on Feb. 18, 1989

Most Assists, Individual -

16 by Veronica Pettry (Loyola, Ill.) on Feb. 18, 1989

**Most Turnovers, Team -**

48 by SIU-Edwardsville on Jan. 11, 1980

Most Turnovers, Individual –

13 by Chanivia Broussard (Miami) on Feb. 25, 2004

Fewest Turnovers, Team -

5 by Villanova on Jan.  $25,\,2003$ 

Most Blocked Shots, Team -

13 by Bradley on Feb. 18, 1983

Most Blocked Shots, Individual – 8 by Vaida Sipaviciute (Syracuse) on Jan. 19,  $2005\,$ 

Most Steals, Team -

26 by Michigan on Dec. 8, 1979

Most Steals, Individual –

12 by Diana Vines (DePaul) on Jan. 24, 1989

**Most Fouls -**

35 by Xavier on Feb. 8, 1986

#### Single-Season Records

Fewest Points (full season - 20+ games)

1.	1,315	1978-79 (22 gms)
2.	1,378	1981-82 (25)
3.	1,645	1984-85 (28)

Most Points: 2,408, 1996-97 (38) **Lowest Scoring Average** 

1.	55.1	1981-82 (1,378 pts, 25 gms)
2.	55.8	2000-01 (2,008, 36)
3.	56.8	2004-05 (1.876, 33)

**Highest Scoring Average:** 71.8, 1991-92 (2,227, 31)

Fewest Field Goals Made

CHESE	11010	COULD HIM
1.	544	1978-79
2.	564	1981-82
3.	608	2001-02

Most Field Goals Made: 860, 1996-97

Fewest Field Goals Attempted

1.	1,315	1978-79
2.	1,407	1981-82
3.	1.610	1992-93

Most Field Goals Attempted: 2,306, 1996-97

**Lowest Field Goal Percentage** 

.336 2000-01 (748-2.228) 1. 2. .349 2001-02 (608-1,740) .3548 1999-00 (701-1,976)

Highest Field Goal Percentage: .446, 1983-84

**Fewest 3-Point Field Goals Made** 

1.	55	1989-90
2.	60	1987-88
3.	66	1988-89

Most 3-Point Field Goals Made: 188, 1996-97

**Fewest 3-Point Field Goals Attempted** 

1.	177	1989-90
2.	179	1987-88
3.	195	1988-89

Most 3-Point Field Goals Attempted: 661, 1996-

**Lowest 3-Point Field Goal Pct.** 

1. .251 2000-01 (157-625) 2. .253 2003-04 (128-506) .270 2004-05 (152-563) 3

**Highest 3-Point Field Goal Percentage: .375,** 2005-06 (181-483)

**Fewest Free Throws Made** 

227 1978-79 1. 2. 248 1981-82 3. 309 1987-88

 $\textbf{Most Free Throws Made: } 544,\,1997\text{-}98$ 

**Fewest Free Throws Attempted** 

384 1981-82 1. 2. 396 1978-79 3. 474 1987-88

Most Free Throws Attempted: 793, 1997-98

**Lowest Free Throw Percentage** 

1. .5731978-79 (227-396) .599 1979-80 (346-578) 3 .633 1984-85 (343-542)

**Highest Free Throw Percentage: .744**, 2002-03 (389-523)

**Fewest Rebounds** 

806 1981-82 1. 2. 925 1987-88 931 1984-85

Most Rebounds: 1,350, 1996-97

**Lowest Rebound Average** 32.2 1981-82 1.

2. 33.0 1987-88 3. 33.2 1984-85

**Highest Rebound Average:** 46.3, 1978-79

**Fewest Assists** 

251 1981-82 1. 2. 300 1982-83 3. 316 1992-93

**Most Assists:** 612, 1978-79

**Fewest Blocks** 

43 1986-87 1. 2. 46 1988-89 3. 48 1984-85

**Most Blocks:** 131, 2004-05

**Fewest Steals** 

2005-06 1. 2. 247 1981-82 260 1985-86

Most Steals: 612, 1978-79

**Fewest Fouls** 

421 1986-87 1. 2. 427 1981-82 3. 433 1992-93

**Most Fouls:** 711, 2000-01

Fewest Disqualifications (Fouled Out)

2000-01 0 1. 2. 5 1992-93 1986-87

**Most Disqualifications:** 22, 1998-99 & 1985-86

**Most Turnovers** (not kept before 1987-88)

1. 731 1996-97 2. 725 1990-91 3. 664 1997-98

**Fewest Turnovers:** 432, 2001-02

# The Last Time It Happened...

#### Notre Dame recorded a ...

30-point win ..... was on 2/25/04 — ND 93, Miami 58 (35 points)\*

```
40-point win ..... was on 11/26/02 — ND 107, Cleveland State 65 (42 points)*
50-point win ..... was on 3/4/01 — ND 89, Georgetown 33 (56 points) (BIG EAST Championship Quarterfinal at Storrs, Conn.)
30-point loss ..... was on 3/17/02 — Tennessee 89, ND 50 (39 points) (NCAA Mideast Region Second Round at Knoxville, Tenn.)
```

#### Notre Dame shot ...

```
60% on FGs ..... was on 12/11/04 - 60.4\% (29-48) vs. Washington (ND 72-58)* 65% on FGs ..... was on 2/12/97 - 68.0\% (34-50) vs. Boston College (ND 91-64)* 90% on FTs ..... was on 11/30/04 - 100.0\% (18-18) at Valparaiso (ND 69-59) (school record)
```

#### Notre Dame ...

```
won 10 games in a row ..... was from 1/16/05 thru 2/15/05 - 10 straight won 15 games in a row ..... was from 11/17/00 thru 2/14/01 - 23 straight won 20 games in a row ..... was from 11/17/00 thru 2/14/01 - 23 straight lost 5 games in a row ..... was from 3/21/91 thru 11/24/91 - 5 straight (across two seasons) • lost 5 games in a row (one season) .... was from 2/16/82 thru 3/6/82 - 5 straight scored 100 points .... was on 11/26/02 (ND 107, Cleveland State 65)*
```

- scored 100 points on the road ..... never
- scored 100 points at a neutral site ..... was on 11/24/89 vs. Liberty (ND 113-35) (Rotary Classic at Orlando, Fla.)
- scored 100 points & lost ..... never

```
allowed 100 points ..... was on 12/8/98 (Connecticut 106, ND 81)* scored less than 50 points ..... was on 1/24/06 (Rutgers 69, ND 43) allowed less than 50 points ..... was on 2/4/06 (ND 66, Providence 48)* played an overtime game ..... was on 2/25/06 (ND 75, Cincinnati 66 - ot)

• played a multiple-overtime game ..... was on 1/130/97 (ND 93, UCLA 91 - 2ot) rallied from a double-digit deficit to win ..... was on 2/28/06 — 15 points (23-38, 2:26, 1st) vs. Pittsburgh (ND 72-65)* won on a "last second" shot ..... was on 1/10/06 (ND 67, Marquette 65 - ot — Megan Duffy layup at 0:00 in overtime)* lost on a "last second" shot ..... was on 1/12/02 (Villanova 60, ND 59 — Mimi Riley jumper at 0:00.4)
```

had five double-figure scorers ..... was on 3/4/06 (ND 73, South Florida 66) — Megan Duffy 16, Lindsay Schrader 14, Charel Allen 12, Tulyah Gaines 12, Courtney LaVere 10 (BIG EAST Championship First Round at Hartford, Conn.)

had six double-figure scorers ..... was on 11/12/04 (ND 92, Illinois State 73) — Courtney LaVere 18, Megan Duffy 15, Charel Allen 14, Jacqueline Batteast 13, Teresa Borton 11, Crystal Erwin 10\* (Preseason WNIT First Round at Notre Dame, Ind.)

had seven double-figure scorers ..... was on 2/6/97 (ND 90, Syracuse 73) — Rosanne Bohman 16, Mollie Peirick 15, Katryna Gaither 14, Kari Hutchinson 11, Sheila McMillen 11, Beth Morgan 11, Jeannine Augustin 10

had no double-figure scorers ..... was on 2/8/04 (Seton Hall 51, ND 45)

had two double-figure rebounders ..... was on 1/26/05 (ND 72, St. John's 65) — Jacqueline Batteast 10, Crystal Erwin 10\*

had two players with "double-doubles" ..... was on 1/26/05 (ND 72, St. John's 65) — Crystal Erwin (14p, 10r), Megan Duffy (14p, 10a) & Jacqueline Batteast (10p, 10r)\* had three players with "double-doubles" ..... was on 1/26/05 (ND 72, St. John's 65) — Crystal Erwin (14p, 10r), Megan Duffy (14p, 10a) & Jacqueline Batteast (10p, 10r)\* had two 20-point scorers ..... was on 3/21/05 (Arizona State 70, ND 61) — Megan Duffy 24, Jacqueline Batteast 20 (NCAA Tempe Region Second Round at Fresno, Calif.) had three 20-point scorers ..... was on 1/7/99 (ND 111, West Virginia 90) — Danielle Green 28, Sheila McMillen 26, Ruth Riley 23\* made 10 three-point field goals ..... was on 3/3/02 (Syracuse 84, ND 79) — 10-26 (38.5%) on threes (BIG EAST Championship Quarterfinal at Piscataway, N.J.)

committed 10 turnovers or less .... was on 3/19/06 (Boston College 78, ND 61) — 8 turnovers (NCAA Albuquerque Region First Round at West Lafayette, Ind.) committed 25 turnovers was on 1/28/04 (ND 59 Miami 50) — 26 turnovers

committed 25 turnovers ..... was on 1/28/04 (ND 59, Miami 50) — 26 turnovers forced 25 turnovers ..... was on 12/9/04 (ND 65, Dayton 39) — 26 turnovers

## An Irish player had ... 25 points ..... was on 3/19/06 — Lindsay Schrader (29) vs. Boston College (BC 78-61) (NCAA Albuquerque Region First Round at West Lafayette, Ind.)

```
30 points ..... was on 1/10/06 — Megan Duffy (32) vs. Marquette (ND 67-65 - ot)*
35 points ..... was on 2/22/00 — Ruth Riley (36) vs. Miami (ND 83-68)*
40 points ..... was on 1/30/99 — Ruth Riley (41) at Providence (ND 97-59) (school record)
15 rebounds ..... was on 2/23/03 — Jacqueline Batteast (18) at Connecticut (UC 77-59)
20 rebounds ..... was on 1/20/88 — Heidi Bunek (20) at DePaul (DPU 80-77)
10 assists ..... was on 2/26/05 — Megan Duffy (10) vs. West Virginia (ND 82-57)*
5 blocks ..... was on 2/28/06 — Courtney LaVere (5) vs. Pittsburgh (ND 72-65)*
5 steals ..... was on 11/27/05 — Megan Duffy (5) vs. USC (ND 73-62)*
a "double-double" ..... was on 2/25/06 — Tulyah Gaines (14p, 11r) at Cincinnati (ND 75-66 - ot)
a "triple-double" ..... was on 2/15/90 — Sara Liebscher (17p, 12r, 10a) vs. Detroit (ND 99-58)*
20 pts & 10 rebs .... was on 2/9/05 — Jacqueline Batteast (23p, 10r) at Providence (ND 75-57)
20 pts & 20 rebs .... was on 1/20/88 — Heidi Bunek (25p, 20r) at DePaul (DPU 80-77)
```

## An opposing player had ...

```
25 points ..... was on 2/12/06 — Allie Quigley (26), DePaul (DPU 79-50)
30 points ..... was on 1/28/98 — Jen Beisel (30), Villanova (VU 70-54)*
35 points ..... was on 1/16/95 — Angela Simpson (37), Northwestern State (La.) (NSU 103-93) (NWIT Semifinal at Amarillo, Texas)
10 rebounds ..... was on 3/19/06 — Brooke Queenan (11), Boston College (BC 78-61) (NCAA Albuquerque Region First Round at West Lafayette, Ind.)
15 rebounds ..... was on 2/28/06 — Marcedes Walker (18), Pittsburgh (ND 72-65)*
20 rebounds ..... was on 1/8/89 — Wendy Scholtens (20), Vanderbilt (VU 86-64)
10 assists ..... was on 2/7/06 — Liad Suez-Karni (10), Villanova (VU 69-65 - ot)*
5 blocks ..... was on 1/21/06 — Katrina Wheeler (6), Georgetown (ND 54-52)
5 steals ..... was on 1/4/06 — Angel McCoughtry (7), Louisville (UL 61-51)
a "double-double" ..... was on 3/19/06 — Brooke Queenan (18p, 11r), Boston College (BC 78-61) (NCAA Albuquerque Region First Round at West Lafayette, Ind.)
a "triple-double" ..... was on 2/7/06 — Liad Suez-Karni (14p, 10r, 10a), Villanova (VU 69-65 - ot)*
```

<sup>\* -</sup> indicates Notre Dame home game

## Career 1,000-Point Scorers

	Player, Seasons	<u><b>G</b></u>	<b>FGM</b>	<u> 3FGM</u>	<b>FTM</b>	Avg.	Pts.
1.	Beth Morgan, 1993-97	125	822	231	447	18.6	2,322
2.	Katryna Gaither, 1993-97	128	899	0	328	16.6	2,126
3.	Ruth Riley, 1997-01	131	777	0	518	15.8	2,072
4.	Jacqueline Batteast, 2001-05	123	723	62	366	15.2	1,874
5.	Alicia Ratay, 1999-03	130	557	262	387	13.6	1,763
6.	Karen Robinson, 1987-91	121	633	17	307	13.1	1,590
7.	Trena Keys, 1982-86	111	690	_	209	14.3	1,589
8.	Sandy Botham, 1984-88	114	594	0	272	12.8	1,460
9.	Sheila McMillen, 1995-99	131	454	249	282	11.0	1,439
10.	Niele Ivey, 1996-01	132	477	190	286	10.8	1,430
11.	Shari Matvey, 1979-83	109	616		141	12.6	1,373
12.	Margaret Nowlin, 1988-92	119	540	0	232	11.0	1,312
13.	Megan Duffy, 2002-06	127	363	161	403	10.2	1,290
14.	Mary Beth Schueth, 1981-85	105	487	_	259	11.7	1,233
15.	Letitia Bowen, 1991-95	113	456	2	305	10.8	1,219
16.	Heidi Bunek, 1985-89	83	509	0	184	14.5	1,202
17.	Krissi Davis, 1987-91	118	462	0	270	10.1	1,194
18.	Courtney LaVere, 2002-06	122	471	8	200	9.4	1,150
19.	Danielle Green, 1995-00	116	409	5	283	9.5	1,106
20.	Carrie Bates, 1981-85	96	439	_	182	11.0	1,060
21.	Mollie Peirick, 1994-98	128	364	129	177	8.1	1,034
22.	Kelley Siemon, 1997-01	127	398	0	210	7.9	1,006

## **Top Single-Game Scorers**

	<u>Player</u>	<b>Opponent</b>	<b>Date</b>	<b>Outcome</b>	<b>Points</b>
1.	Ruth Riley	at Providence	Jan. 30, 1999	W, 97-59	41
2.	Katryna Gaither	vs. Ohio*	Nov. 29, 1996	W, 95-82	40
3.	Ruth Riley	vs. Miami	Feb. 22, 2000	W, 83-68	36
	Ruth Riley	vs. Providence	Jan. 10, 1999	W, 79-56	36
	Beth Morgan	vs. Alabama**	March 22, 1997	W, 87-71	36
6.	Katryna Gaither	at Providence	Jan. 14, 1996	W, 90-80	34
	Beth Morgan	vs. Texas A&M***	Dec. 3, 1995	L, 84-88 (ot)	34
	Katryna Gaither	Cleveland State	Jan. 9, 1995	W, 90-66	34
9.	Michelle Marciniak	at Georgia	Dec. 8, 1991	L, 86-90 (ot)	33
10.	Megan Duffy	vs. Marquette	Jan. 10, 2006	W, 67-65 (ot)	32
	Jacqueline Batteast	Ohio State%	Nov. 20, 2004	W, 66-62	32
	Ruth Riley	vs. Vanderbilt+	March 26, 2001	W, 72-64	32
	Ruth Riley	vs. Liberty^	Dec. 5, 1999	W, 85-68	32
	Alicia Ratay	vs. North Carolina^	Dec. 4, 1999	W, 99-86	32
	Beth Morgan	Syracuse	Jan. 10, 1996	W, 91-52	32
	Beth Morgan	vs. Penn State***	Dec. 1, 1995	L, 77-86	32
	Katryna Gaither	at Northern Illinois	Feb. 23, 1995	W, 58-51	32
	Heidi Bunek	Marquette	Jan. 26, 1988	W, 88-51	32
19.	Alicia Ratay	West Virginia	Feb. 19, 2002	W, 72-63	31
	Katryna Gaither	at Indiana	Nov. 24, 1995	W, 82-73	31
	Katryna Gaither	at Cleveland State	Feb. 16, 1995	W, 83-79 (ot)	31
	Trena Keys	at Northern Illinois	Dec. 15, 1985	W, 88-65	31
	Shari Matvey	Mount St. Joseph	Jan. 26, 1980	W, 78-76	31
	Shari Matvey	vs. Chicago State***	Jan. 11, 1980	W, 68-61	31
25.	Alicia Ratay	at Providence	Feb. 16, 2003	W, 67-61	30
	Beth Morgan	at Connecticut	March 4, 1997	L, 77-86	30
	Margaret Nowlin	Louisville	Jan. 15, 1992	L, 53-64	30
	Trena Keys	at Loyola (Ill.)	Feb. 21, 1986	W, 79-67	30
	Karen Robinson	vs. Northern Illinois****	March 23, 1991	L, 82-84	30
	Krissi Davis	at Dayton	Feb. 28, 1991	L, 76-79	30
	Trena Keys	at Dayton	Feb. 5, 1985	W, 81-66	30
	Trena Keys	at Rutgers	Jan. 9, 1986	L, 61-69	30
	Shari Matvey	at Pacific Lutheran~	March 12, 1980	W, 57-48	30

<sup>\*</sup> Comfort Inn Downtown Classic (Atlanta, Ga.)

<sup>\*\*\*</sup> Kona Women's Basketball Classic (Kona, Hawaii)

<sup>\*\*\*\*\*</sup> NWIT (Amarillo, Texas)

<sup>+</sup> NCAA Midwest Regional Final (Denver, Colo.)

<sup>~</sup> AIAW National Tournament (Tacoma, Wash.)

<sup>\*\*</sup> NCAA East Regional Semifinal (Columbia, S.C.) \*\*\*\* Huskie Invitational (DeKalb, Ill.) ^ Wachovia Women's Invitational Tournament (Richmond, Va.) % Preseason WNIT Championship Game (Notre Dame, Ind.)

## 1,000-Point Scorers

#### 1. Beth Morgan, Bloomington, Ind. (1993-97) - 2,322

Finished as Notre Dame's all-time leading scorer and 51st in NCAA history with 2,322 points • set or tied 28 school records during her four-year career • captained team during the 1995-96 and 1996-97 campaigns • earned Kodak and Associated Press honorable mention All-America honors as a junior and senior • first team all-BIG EAST selection in her final two campaigns • twice named to the BIG EAST all-tournament team • named to the 1997 East Regional All-Tournament team • set a career high and NCAA East Regional record with her 36-point performance in '97 against Alabama tying a school record with her six three-pointers in the content • helped USA team capture the gold medal at the World University Games in August '97 • teamed with Katryna Gaither to help the USA World Championship Qualifying Team to the silver medal at World Championship Qualifying Tournament in Brazil during the summer of '97 • earned a spot on the U.S. Select Team in summer of '96 • scored in double figures in 115 of 125 games • a second-round draft pick in 1997 by the American Basketball League's Philadelphia Rage, where she played for two seasons • also saw action with the WNBA's Washington Mystics in 2000 • she is currently the head women's basketball coach at Virginia Commonwealth University.

						Morga	n's (	Care	er S	tati	stics								
<u>Year</u>	GP-GS	FG-FGA	Pct.	3FG-FGA	Pct.	FTM-FTA	Pct.	OR	DR	TR	Avg.	A	TO	B	<u>s</u>	PF	Min-Avg.	Pts Pts	Avg.
1993-94	29-25	192-410	.468	46-124	.371	88-112	.786	33	92	125	4.3	64	106	6	31	43	913-31.5	518	17.9
1994-95	27-21	176-392	.449	53-139	.381	77-96	.802	23	87	110	4.1	43	78	6	37	46	808-29.9	482	17.9
1995-96	31-31	219-475	.461	71-178	.399	117-137	.854	27	127	154	5.0	80	97	6	64	59	1010-32.6	626	20.2
1996-97	38-38	235-575	.409	61-187	.326	165-204	.809	39	194	233	6.1	97	132	5	66	56	1227-32.3	696	18.3
Totals	125-115	822-1852	.444	231-628	.368	447-549	.814	122	500	622	5.0	284	413	23	198	204	3958-31.7	2322	18.6



#### 2. Katryna Gaither, Mt. Vernon, N.Y. (1993-97) - 2,126

Notre Dame's second all-time leading scorer (2,126 points) and third all-time leading rebounder (986 rebounds) • led team in scoring with a school-record 20.4 ppg. during Notre Dame's 1997 Final Four campaign • also was the team's leading rebounder during 1996-97 as she averaged 9.7 rebounds • set or tied 22 Irish school records • 1997 East Regional MVP • garnered Kodak and Associated Press honorable mention All-America honors as a junior and senior • a two-time first-team all-BIG EAST and conference all-tournament team selection • set Irish single-season scoring record during the 1996-97 campaign with 776 points • registered career-high 40-point performance versus Ohio University • scored in double figures in school-record 76 straight games from 1995-97 • first-ever recipient of the Philadelphia On-Line National Player-of-the Week award • recorded 40 double-doubles during her career • along with Beth Morgan played on the '97 USA World Championship Qualifying Team and led that team to the silver medal • a third-round draft pick in 1997 by the American Basketball League's San Jose Lasers, where she played for two seasons • played in the WNBA from 2000-02 with five different teams.

						Gaithe	er's (	Care	er S	tatis	stics								
<u>Year</u>	GP-GS	FG-FGA	Pct.	3FG-FGA	Pct.	FTM-FTA	Pct.	OR	DR	TR	Avg.	A	TO	В	S	PF	Min-Avg.	Pts Pts	Avg.
1993-94	28-0	62-112	.554	0-0	.000	23-47	.489	38	58	96	3.4	1	25	20	15	47	281-10.0	147	5.3
1994-95	31-26	252-406	.621	0-1	.000	86-167	.515	83	156	239	7.7	35	73	46	55	82	838-27.0	590	19.0
1995-96	31-31	261-412	.633	0-0	.000	91-157	.580	87	196	283	9.1	28	77	40	61	82	893-28.8	613	19.8
1996-97	38-38	324-544	.596	0-0	.000	128-180	.711	149	219	368	9.7	35	73	35	76	97	1177-31.0	776	20.4
Totals	128-95	899-1474	.610	0-1	.000	328-551	.595	357	629	986	7.7	99	248	141	207	308	3189-24.9	2126	16.6



#### 3. Ruth Riley, Macy, Ind. (1997-01) - 2,072

Only Irish player to have 2,000 points and 1,000 rebounds in her career • winner of 2001 Naismith Award, the first Notre Dame player to be honored • two-time first-team Associated Press All-America selection (2000, 2001) • two-time first-team CoSIDA Women's Basketball Academic All-American (2000, 2001) and 2001 CoSIDA Academic All-America Team Member of the Year • ranks as the school's all-time career leader in seven categories, including rebounds (1,007), blocked shots (370 - 5th in NCAA history) and field goal percentage (.632 - 11th in NCAA history) • three-time recipient of the BIG EAST Defensive Player of the Year award (1999-2001) • a three-time first-team all-BIG EAST selection and the 2001 BIG EAST Player of the Year • holds Notre Dame single-game scoring record (41 points vs. Providence on Jan. 30, 1998) • named Most Outstanding Player of 2001 NCAA Final overall) of the 2001 WNBA Draft • was the No. 1 selection in 2003 WNBA Dispersal Draft, going to Detroit Shock, for whom she currently plays • MVP of 2003 WNBA Finals after leading Detroit to its first title (Shock won second crown in 2006) • Named WNBA All-Star for first time in her pro career

in 2005 • only women's basketball player to be named Finals MVP at both college and professional levels • Member of 2004 U.S. Senior National Team that won gold medal at Athens Olympics • one of six players to win NCAA and WNBA championships and earn an Olympic gold medal.

						Riley	's Ca	ireei	r Sto	atist	ics								
<u>Year</u>	GP-GS	FG-FGA	Pct.	3FG-FGA	Pct.	FTM-FTA	Pct.	<u>OR</u>	<u>DR</u>	TR	Avg.	<u>A</u>	<u>TO</u>	<u>B</u>	<u>s</u>	<u>PF</u>	Min-Avg.	Pts Pts	Avg.
1997-98	32-26	141-235	.600	0-0	.000	86-115	.748	91	142	233	7.3	21	64	71	27	109	674-21.1	368	11.5
1998-99	31-31	198-290	.683	0-0	.000	118-171	.690	105	155	260	8.4	40	81	101	25	106	791-25.5	514	16.6
1999-00	32-31	193-314	.615	0-0	.000	132-164	.805	88	145	233	7.3	41	88	85	17	109	790-24.7	518	16.2
2000-01	36-36	245-390	.628	0-0	.000	182-237	.768	92	189	281	7.8	70	83	113	20	87	1024-28.4	672	18.7
Totals	131-124	777-1229	.632	0-0	.000	518-687	.754	376	631	1007	7.7	172	316	370	89	411	3279-25.0	2072	15.8

Ended career in the top five on 16 of Notre Dame's career statistical charts, including scoring average (fourth), rebounding average (third), total rebounds (fourth) and blocked shots (third) • second in school history with 38 career double-doubles • 2005 Kodak/WBCA All-America Team selection and three-time Kodak/WBCA All-America Team finalist (2002, 2004, 2005) • two-time Associated Press All-America pick (third team - 2005; honorable mention - 2004) • Basketball Times Fifth-Team All-America choice (2004) • USBWA National Freshman of the Year (2002) • BIG EAST Player of the Year (2005) • four-time all-BIG EAST Conference selection, including first-team honors in 2004 and 2005 • BIG EAST Rookie of the Year (2002) • NCAA East Regional All-Tournament Team (2004) • Preseason WNIT Most Valuable Player (2004) • started school-record 97 consecutive games to end her career • scored in double figures 101 times in 123 career games • played in 10 NCAA Tournament games, guiding Notre Dame to Sweet 16 in 2003 and 2004 • averaged 22.0 ppg. and 11.7 rpg. with a. 483 field goal percentage and three double-doubles in 2004 NCAA Tournament • reached 1,000-point plateau in 72nd career game, making her the fourth-fastest Irish player to hit that milestone • chosen in second round of 2005 WNBA Draft by Minnesota Lynx • traded to Detroit Shock in 2006 and won WNBA title that season.



						Battea	st's (	Care	er S	tati	stics								
Year	GP-GS	FG-FGA	Pct.	3FG-FGA	Pct.	FTM-FTA	Pct.	<u>OR</u>	<u>DR</u>	TR	Avg.	<u>A</u>	<u>TO</u>	<u>B</u>	<u>s</u>	<u>PF</u>	Min-Avg.	Pts Pts	Avg.
2001-02	26-22	132-327	.404	27-81	.333	67-100	.670	68	136	204	7.8	53	75	36	35	61	718-27.6	358	13.8
2002-03	32-32	179-461	.388	9-46	.196	78-116	.672	95	172	267	8.3	81	99	50	63	78	1022-31.9	445	13.9
2003-04	32-32	204-451	.452	10-29	.345	94-150	.627	91	185	276	8.6	73	90	38	48	76	1052-32.9	512	16.0
2004-05	33-33	208-505	.412	16-47	.340	127-162	.784	67	151	218	6.6	87	73	43	39	68	1109-33.6	559	16.9
Totals	123-119	723-1744	.415	62-203	.305	366-528	.693	321	644	965	7.8	294	337	167	185	283	3901-31.7	1874	15.2

#### 5. Alicia Ratay, Lake Zurich, III. (1999-03) - 1,763

One of the top perimeter shooters in NCAA history • holds NCAA record for career three-point percentage (.476) and ranks eighth in NCAA annals for career free throw percentage (.872) • her .547 three-point percentage in 2000-01 remains an NCAA record for sophomores • holder of six Notre Dame career records, including marks for three-point field goals made (262), games started (129) and minutes played (4,231) • started all but one game in her 130-game career, including 71 consecutive starts over her last two-plus seasons • tied with Ruth Riley and Kelley Siemon for the most NCAA Tournament games played (14) in school history • two-time Associated Press honorable mention All-America selection (2000, 2002) • two-time all-BIG EAST choice, including first-team honors in 2002 • two-time CoSIDA Academic All-District V Second Team pick (2002, 2003) • 2003 Aeropostale/BIG EAST Women's Basketball Scholar-Athlete of the Year • earned 2001 NCAA Midwest Regional all-tournament team laurels • named 2000 BIG EAST Rookie of the Year, the first Irish player to win the award • six-time BIG EAST Rookie of the Week pick in 2000.



						Ratay	's Co	aree	r St	atist	tics								
Year	GP-GS	FG-FGA	Pct.	3FG-FGA	Pct.	FTM-FTA	Pct.	OR	DR	TR	Avg.	<u>A</u>	TO	<u>B</u>	S	PF	Min-Avg.	Pts Pts	Avg.
1999-00	32-32	145-294	.493	73-152	.480	84-101	.832	30	129	159	5.0	75	75	7	49	46	999-31.1	447	14.0
2000-01	36-35	160-318	.503	81-148	.547	65-73	.890	29	156	185	5.1	79	68	14	48	47	1147-31.9	466	12.9
2001-02	30-30	146-328	.445	58-142	.408	112-127	.882	46	119	165	5.5	44	54	6	34	34	1015-33.8	462	15.4
2002-03	32-32	106-266	.398	50-108	.463	126-143	.881	30	126	156	4.9	41	46	9	30	26	1070-33.4	388	12.1
Totals	130-129	557-1206	.462	262-550	.476	387-444	.872	135	530	665	5.1	239	243	36	161	153	4231-32.6	1763	13.6

#### 6. Karen Robinson, Turnersville, N.J. (1987-91) - 1,590

First on the all-time Notre Dame scoring list at the time of her graduation, a perch she held until 1996 • led team in scoring during her final three campaigns with the Irish • Notre Dame's first-ever Kodak all-district selection • twice selected as the Midwestern Collegiate Conference Player of the Year (1990 and 1991) • three-time first team all-MCC and was an MCC all-tournament team selection as a sophomore, junior and senior • named to the all-tournament team at the 1991 National Women's Invitation Tournament (NWIT) • was a member of the first Notre Dame women's basketball team (1990-91) to earn a Top 25 ranking in the Associated Press poll • became Notre Dame's all-time leading scorer when she scored 30 points in her final collegiate outing • participated in the '87 U.S. Olympic Sports Festival • played professional basketball in Switzerland.



						Robins	on's	Car	eer l	Stati	istics	S							
Year																Avg.			
1987-88																7.7			
1988-89	32-31	158-313	.505	2-10	.200	82-102	.804	20	56	76	2.4	184	184	3	63	60	1017-31.8	400	12.5
1989-90	29-27	168-356	.472	0-2	.000	101-128	.789	17	50	67	2.3	137	111	2	62	51	847-29.2	437	15.1
1990-91	32-31	228-475	.480	15-40	.375	67-82	.817	15	65	80	2.5	159	120	1	67	65	1016-31.8	538	16.8
Totals	121-116	633-1304	.485	17-54	.315	307-385	.797	59	203	262	2.2	579	511	7	228	220	3555-29.4	1590	13.1

#### 7. Trena Keys, Marion, Ind. (1982-86) - 1,589

Ended her career as Notre Dame's all-time leading scorer • held the top spot on Irish scoring list until 1991 • two-time North Star Conference Player of the Year (1985 and 1986) • first Notre Dame player to earn league player of the year honors • fourth Notre Dame player to score more than 1,000 points during her career, reaching that plateau in her junior season • became a full-time starter in the lineup midway through her sophomore season and started 78 straight games • team leader in blocks each of the four seasons she was with the Irish • led team in scoring as a junior and senior.



						Keys	' Ca	reer	Sta	tisti	cs							
Year																Avg.		
1982-83	$\begin{array}{cccccccccccccccccccccccccccccccccccc$															10.5		
1983-84	28-20	111-269	.413	_	_	35-51	.686	_	_	88	3.1	41	- 26	29	57	586-20.9	257	9.2
1984-85	28-28	212-410	.517	_	_	59-84	.702	_	_	157	5.6	67	- 43	37	63	861-30.8	483	17.3
1985-86	30-30	250-483	.518	_	_	87-122	.713	_	_	178	5.9	76	- 30	46	67	933-31.1	587	19.6
Totals	111-80	690-1405	.491	_	_	209-293	.713	_	_	512	4.6	208	<b>— 12</b> 4	137	235	2889-26.0	1589	14.3



# 1,000-Point Scorers



#### 8. Sandy Botham, Madison, Wis. (1984-88) - 1,460

Earned North Star all-conference honors four straight years • named to the all-NSC first team as a sophomore, junior and senior and was a second-team honoree as a freshman • was member of Muffet McGraw's first team at Notre Dame • as a sophomore during the 1985-86 campaign, finished sixth in the nation in field-goal percentage as she hit on 63.9 percent of her field goal attempts, a mark that stands second in the Irish record books • four-year monogram winner whose career .588 field goal percentage places her fourth all-time • started 101 of the 114 games she played in at Notre Dame • served as an assistant coach on the Notre Dame coaching staff for four years under McGraw and was also a graduate assistant for two seasons following her graduation in 1988 • currently the head women's basketball coach at the University of Wisconsin-Milwaukee.

						Botha	m's (	Care	er S	tatis	stics								
<u>Year</u>	GP-GS	FG-FGA	Pct.	3FG-FGA	Pct.	FTM-FTA	Pct.	<u>OR</u>	<u>DR</u>	TR	Avg.	A	<u>TO</u>	<u>B</u>	<u>s</u>	<u>PF</u>	Min-Avg.	Pts Pts	Avg.
1984-85	28-21	108-204	.529	_	_	46-66	.697	_	_	142	5.1	11	_	3	21	82	560-20.0	262	9.4
1985-86	31-27	172-269	.639	_	_	79-105	.752	_	_	223	7.2	25	_	15	18	99	744-24.0	423	13.7
1986-87	27-25	138-246	.561	_	_	51-72	.708	59	132	191	7.1	25	_	13	16	94	722-26.7	327	12.1
1987-88	28-28	176-291	.605	0-0	.000	96-126	.762	85	133	218	7.8	27	107	9	20	91	749-26.8	448	16.0
Totals	114-101	594-1010	.588	0-0	.000	272-369	.737	_	_	774	6.8	88	_	40	75	366	2775-24.3	1460	12.8



#### 9. Sheila McMillen, Rochester, Ind. (1995-99) - 1,439

Finished her four-year career as Notre Dame's career three-point scoring leader, a distinction she held until 2003 • holder of six Irish school records at the conclusion of her career • her 98 three-point field goals and 247 attempts in 1998-99 set new Notre Dame single-season marks • played in more contests (131) than any other Notre Dame women's basketball player except Niele Ivey (132) • was the first Notre Dame women's cager to appear in four consecutive NCAA tournaments • earned second-team all-BIG EAST honors as a senior and was named to the 1999 BIG EAST All-Tournament Team after guiding the Irish to their third championship game berth in four years • one of only two Irish women's basketball players ever to receive Notre Dame's Francis Patrick O'Connor Award (the other is current Irish associate head coach and former point guard Coquese Washington) • named to the 1999 Successful Farming All-America Team • presently works at NCAA headquarters in Indianapolis.

						McMille	en's	Car	eer S	Stati	stics	3							
<u>Year</u>	GP-GS	FG-FGA	Pct.	3FG-FGA	Pct.	FTM-FTA	Pct.	<u>OR</u>	<u>DR</u>	TR	Avg.	A	<u>TO</u>	B	<u>s</u>	PF	Min-Avg.	Pts Pts	Avg.
1995-96	31-3	81-174	.466	41-89	.461	33-47	.702	25	60	85	2.7	33	74	2	29	53	769-24.8	236	7.6
1996-97	38-5	99-253	.391	42-142	.296	64-80	.800	23	78	101	2.7	47	64	2	33	67	950-25.0	304	8.0
1997-98	31-30	129-330	.391	68-172	.395	97-121	.802	24	61	85	2.7	45	65	4	33	53	903-29.1	423	13.7
1998-99	31-31	145-352	.412	98-247	.397	88-101	.871	27	107	134	4.3	68	76	13	34	64	1048-33.8	476	15.4
Totals	131-69	454-1109	.409	249-650	.383	282-349	.808	99	306	405	3.1	193	279	21	129	237	3670-28.0	1439	11.0



#### 10. Niele Ivey, St. Louis, Mo. (1996-01) - 1,430

Finished as Notre Dame's career leader in steals (348) and games played (132) and ranked second in assists (727) • appears on 16 of school's career Top 10 lists • earned third-team Associated Press All-America honors in 2001, the first Irish point guard to be so recognized • recipient of the 2001 Frances Pomeroy Naismith Award, given to the nation's most outstanding female senior player standing 5-8 or under • finalist for the 2001 Nancy Lieberman Award, given to the nation's top point guard • member of 2001 NCAA Final Four All-Tournament Team • three-time all-BIG EAST Conference selection, including first-team laurels in 2001 • first-team defensive All-America choice by Women's Basketball Journal • one of only two players in school history to record 200 assists in a season (school-record 247 in 2000-01) • earned fifth year of eligibility after suffering torn anterior cruciate ligament in her right knee five games into her freshman season • selected by the WNBA's Indiana Fever in the second round of the 2001 draft, playing four years for the Fever • spent 2005 season with Detroit Shock and Phoenix Mercury before sitting out 2006 season to rehabilitate injury.

						Ivey	's Ca	reer	Sta	tisti	cs								
<u>Year</u>																Avg.			
1996-97	5-0	6-16	.375	0-1	.000	3-4	.750	3	9	12	$2.\bar{4}$	15	13	1	8	7	86-17.2	15	3.0
1997-98	31-19	83-185	.449	25-67	.373	63-80	.788	44	62	106	3.4	90	97	6	77	55	809-26.1	254	8.2
1998-99	28-28	121-241	.502	47-105	.448	80-92	.870	40	66	106	3.8	181	85	1	74	56	880-31.4	369	13.2
1999-00	32-31	118-272	.434	61-167	.365	61-81	.753	35	76	111	3.5	194	101	3	95	53	1028-32.1	358	11.2
2000-01	36-36	149-322	.463	57-129	.442	79-111	.712	33	114	147	4.1	247	109	8	94	74	1151-32.0	434	12.1
Totals	132-114	477-1036	.460	190-469	.405	286-368	.777	155	327	482	3.7	727	405	19	348	245	3954-30.0	1430	10.8



#### 11. Shari Matvey, Youngstown, Ohio (1979-83) - 1,373

First Notre Dame player to score more than 1,000 points during her career • averaged double figures in both her freshman and sophomore campaigns • enjoyed a career-best 17.6 scoring average as she set an Irish single-season freshman mark for points in a season (529) — a record which still stands • averaged 14.8 points in her sophomore season • led team in rebounding as a freshman and sophomore • only player to average double figures in rebounding (10.2) in a single season • formerly held Notre Dame single-season blocks record (94) as she averaged 3.1 blocks per game in her rookie season • earned second-team CoSIDA Academic All-America honors in 1981 • she is currently a doctor.

						Matve	y's C	are	er Si	tatis	tics							
Year	GP-GS	FG-FGA	Pct.	3FG-FGA	Pct.	FTM-FTA	Pct.	<u>OR</u>	<u>DR</u>	TR	Avg.	<u>A</u>	<u>TO</u> <u>B</u>	<u>s</u>	<u>PF</u>	Min-Avg.	Pts Pts	Avg.
1979-80	30-20	237-407	.582	_	_	55-93	.591	_	_	305	10.2	34	<b>—</b> 94	42	85	837-27.9	529	17.6
1980-81	28-24	184-379	.485	_	_	46-68	.676	_	_	213	7.6	13	<b>—</b> 23	13	50	690-24.6	414	14.8
1981-82	25-20	109-203	.537	_	_	14-24	.583	_	_	119	4.8	14	— 9	21	45	475-19.0	232	9.3
1982-83	26-23	86-167	.515		_	26-35	.743	_	_	105	4.0	11	_ 7	18	57	422-16.2	198	7.6
Totals	109-87	616-1156	.533	_	_	141-220	.641			742	6.8	72	— 133	94	237	2424-22.2	1373	12.6

Catalyst behind Notre Dame's first-ever NCAA tournament appearance in 1992 • selected as MVP of the '92 Midwestern Collegiate Conference Tournament as she scored 16 points and grabbed 12 rebounds in Notre Dame's upset victory over Xavier in the championship game • led team in scoring (16.5) and rebounding (8.7) in her final campaign with the Irish • also led team in rebounding (7.5) during her junior season (1990-91) • three-year starter who averaged in double figures in each of her last three seasons • first-team all-MCC selection in 1992 • was twice named to the MCC all-tournament team (1990 and 1992) • played professionally in France after graduation • was an assistant coach at Notre Dame during the 1995-96 campaign • now lives in Loudonville, N.Y., with her husband, Fran McCaffery, who is the head men's basketball coach at Siena.



						Nowli	n's C	are	er Si	tatis	tics								
Year	GP-GS	FG-FGA	Pct.	3FG-FGA	Pct.	FTM-FTA	Pct.	<u>OR</u>	<u>DR</u>	TR	Avg.	<u>A</u>	<u>TO</u>	B	<u>s</u>	<u>PF</u>	Min-Avg.	Pts Pts	Avg.
1988-89	27-9	48-98	.490	0-0	.000	14-27	.519	38	61	99	3.7	23	47	9	10	63	441-16.3	110	4.1
1989-90	29-28	137-271	.506	0-0	.000	64-85	.753	68	149	217	7.5	22	50	21	23	102	767-26.5	338	11.7
1990-91	32-32	143-278	.514	0-0	.000	65-92	.707	59	181	240	7.5	46	87	33	35	106	872-27.3	351	11.0
1991-92	31-31	212-381	.556	0-0	.000	89-123	.784	81	189	270	8.7	50	87	19	25	86	961-31.0	513	16.6
Totals	119-100	540-1028	.525	0-0	.000	232-327	.709	246	580	826	6.9	141	271	82	93	357	3041-25.6	1312	11.0

#### 13. Megan Duffy, Dayton, Ohio (2002-06) - 1,290

Ranked among the top 10 on 12 career statistical charts at Notre Dame upon her graduation • two-time Associated Press honorable mention All-American and two-time Kodak/WBCA honorable mention All-American in 2005 and 2006 • winner of 2006 Frances Pomeroy Naismith Award, presented annually to nation's top senior player standing 5-foot-8 or under • finalist for 2006 Nancy Lieberman Award, given to the nation's top point guard • ESPN The Magazine/CoSIDA First-Team Academic All-American (2006) • three-time all-BIG EAST Conference pick, including twice on first team (unanimous in 2006) • 2006 Aeropostale/BIG EAST Women's Basketball Scholar-Athlete of the Year • one of only three players in school history to amass 1,000 points, 300 sassists and 200 steals in her career (others were Karen Robinson and Niele Ivey) • 15th in NCAA history with .859 career free throw percentage, and among top 10 in nation in foul shooting her final two seasons • posted school-record .895 free throw percentage in 2004-05 • earned gold medal with 2005 U.S. World University Games Team • selected in third round of 2006 WNBA Draft by Minnesota Lynx.



						Duffy	's Ca	ree	r Sto	atist	ics								
<u>Year</u>	GP-GS	FG-FGA	Pct.	3FG-FGA	Pct.	FTM-FTA	Pct.	<u>OR</u>	<u>DR</u>	TR	Avg.	<u>A</u>	<u>TO</u>	<u>B</u>	<u>s</u>	<u>PF</u>	Min-Avg.	Pts Pts	Avg.
2002-03	32-5	22-91	.242	7-35	.200	45-59	.763	9	51	60	1.9	73	78	1	26	59	748-23.4	96	3.0
2003-04	32-31	93-231	.403	46-114	.404	86-105	.819	11	82	93	2.9	125	92	1	45	56	1066-33.3	318	9.9
2004-05	33-33	110-252	.437	50-125	.400	137-153	.895	7	94	101	3.1	178	103	2	90	50	1222-37.0	407	12.3
2005-06	30-30	138-346	.399	58-167	.347	135-152	.888	15	101	116	3.9	124	72	2	59	52	1152-38.4	469	15.6
Totals	127-99	363-920	.395	161-441	.365	403-469	.859	42	328	370	2.9	500	345	6	220	217	4188-33.0	1290	10.2

#### 14. Mary Beth Schueth, Indianapolis, Ind. (1981-85) - 1,233

Consistent producer who is one of just five players in the program's history to average in double figures in scoring in all four seasons (along with Jacqueline Batteast, Beth Morgan, Alicia Ratay and Ruth Riley) • finished her career as the school's all-time leading scorer • averaged career bests of 13.0 points and 9.1 rebounds in her freshman season • started all but 10 games during her career (made 95 starts in the 105 games she played) • two-time all-North Star Conference selection, earning second team honors as a junior and first team laurels as a senior • third player in the program's history to earn CoSIDA Academic All-America honors, garnering second-team recognition in 1983 • she is currently a doctor in Indianapolis.



						Schue	th's (	Care	er S	tati	stics								
Year	GP-GS	FG-FGA	Pct.	3FG-FGA	Pct.	FTM-FTA	Pct.	OR	DR	TR	Avg.	A	TO	В	S	PF	Min-Avg.	Pts Pts	Avg.
1981-82	25-24	137-265	.517	_	_	52-105	.495	_	_	227	9.1	37	_	20	52	64	785-31.4	326	13.0
1982-83	27-27	128-267	.479	_	_	61-101	.604	_	_	241	8.9	39	_	20	42	71	824-30.5	317	11.7
1983-84	27-25	114-222	.514	_	_	69-108	.639	_	_	186	6.9	17	_	18	26	55	652-24.2	297	11.0
1984-85	26-19	108-214	.505	_	_	77-107	.720	_	_	199	7.7	14	_	10	39	62	663-25.5	293	11.3
Totals	105-95	487-968	.503		_	259-421	.615	_	_	853	8.1	107	_	68	159	252	2924-27.9	1233	11.7

#### 15. Letitia Bowen, Buchanan, Mich. (1991-95) - 1,219

Ranks second on Notre Dame's all-time list for rebounds (999) and holds record rebounding average (8.8) • one of just four players in the program's history to score more than 1,000 points and grab more than 900 rebounds during her four-year career (others are Jacqueline Batteast, Katryna Gaither and Ruth Riley) • only senior on 1994-95 squad that finished third at the National Women's Invitation Tournament (NWIT) • averaged double figures in scoring each of her last three seasons at Notre Dame • was team's leading rebounder during her sophomore, junior and senior campaigns with a careerhigh rebounding average of 9.8 rpg. (second-best in school history) during the 1992-93 campaign • member of Notre Dame's first-ever NCAA tournament team (1992) • served as Irish captain in her senior season (1994-95) • first-team all-Midwestern Collegiate Conference selection as a junior and second-team honoree as a sophomore • played professionally in Italy • now lives in Cincinnati with her husband, Kevin McGuff, who is the head women's basketball coach at Xavier.



						Bowe	n's C	are	er St	tatis	tics								
Year	GP-GS	FG-FGA	Pct.	3FG-FGA	Pct.	FTM-FTA	Pct.	OR	DR	TR	Avg.	A	TO	<u>B</u>	S	PF	Min-Avg.	Pts	Avg.
1991-92	28-20	89-172	.517	0-1	.000	45-58	.776	66	152	218	7.8	29	69	13	26	91	640-22.9	223	8.0
1992-93	25-23	125-253	.494	0-2	.000	87-106	.821	78	168	246	9.8	29	87	15	39	83	676-27.0	337	13.5
1993-94	29-28	121-295	.410	0-1	.000	65-98	.663	103	173	276	9.5	69	104	22	69	103	769-26.5	307	10.6
1994-95	31-31	121-281	.431	2-6	.333	108-134	.806	110	149	259	8.4	91	92	26	65	101	896-28.9	352	11.4
Totals	113-102	456-1001	.456	2-10	.200	305-396	.770	357	642	999	8.8	218	352	76	199	378	2981-26.4	1219	10.8

# 1,000-Point Scorers

#### 16. Heidi Bunek, Milwaukee, Wis. (1985-89) - 1,202

All-America candidate heading into her senior season (1988-89) before suffering a career-ending knee injury in the sixth game of the year • she led the team in scoring and rebounding during the 1986-87 and 1987-88 campaigns • first player in Notre Dame history to score more than 1,000 points by her junior season • two-time second-team all-North Star Conference selection (1987 and 1988) • averaged career bests of 17.9 points and 8.8 rebounds per game while shooting .609 from the floor (18th in the nation) during her junior year • grabbed a career-high 20 rebounds (fourth best all-time and most by an Irish player in the last 26 seasons) at DePaul on Jan. 20, 1988 • finished with a career scoring average of 14.5 ppg. which ranked her first all-time following her career • her .604 all-time field goal percentage is third-best in school history and her 7.8 career rebounding average is fourth all-time • played in the U.S. Olympic Sports Festivals during the summers of 1995 and 1996.

						Bunel	k's C	aree	er St	atis	tics								
<u>Year</u>	GP-GS	FG-FGA	Pct.	3FG-FGA	Pct.	FTM-FTA	Pct.	<u>OR</u>	<u>DR</u>	TR	Avg.	<u>A</u>	<u>TO</u>	<u>B</u>	<u>s</u>	PF	Min-Avg.	Pts Pts	Avg.
1985-86	22-7	96-161	.596	_	_	23-38	.605	_	_	138	6.3	15	_	18	9	56	459-20.9	215	9.8
1986-87	27-25	161-267	.603	_	_	66-91	.725	70	145	215	8.0	19	_	31	24	79	808-29.9	388	14.4
1987-88	28-28	212-348	.609	0-0	.000	78-125	.624	70	176	246	8.8	19	112	39	43	70	827-29.5	502	17.9
1988-89	6-6	40-67	.597	0-0	.000	17-27	.630	12	33	45	7.5	7	21	5	7	19	181-30.2	97	16.2
Totals	83-66	509-843	.604	0-0	.000	184-281	.655	_	_	644	7.8	60	_	93	83	224	2275-27.4	1202	14.5



#### 17. Krissi Davis, Noblesville, Ind. (1987-91) - 1,194

Averaged double figures in scoring in each of her last three seasons • team's leading rebounder in her sophomore and junior campaigns • netted a careerbest scoring average of 13.7 points in her senior season and personal best rebounding average as a junior (8.0 rpg.) • after not starting at all as a freshman, she started every game in her final three campaigns • earned starts in final 92 games of her career, the third-longest streak in school history (Jacqueline Batteast - 97; Katryna Gaither - 95) • was a first-team all-Midwestern Collegiate Conference honoree in her senior season after being named to the all-MCC second team as a junior • twice selected MVP of the MCC Tournament (1989 and 1991) in addition to being named to the all-tournament team on both occasions • recipient of the University's most prestigious athletics honor — the Byron V. Kanaley Award, which is presented annually to a senior student-athlete who is most exemplary as a student and leader.

						Davi	s' Ca	ree	r Sta	itisti	ics								
<u>Year</u>	Year         GP-GS         FG-FGA         Pct.         3FG-FGA         Pct.         FIM-FTA         Pct.         OR         DR         TR         Avg.         A         TO         B         S         PF         Min-Avg.         Pts         Avg.           1987-88         26-0         39-67         .582         0-0         .000         13-23         .565         30         65         95         3.7         21         20         1         12         15         361-13.9         91         3.5																		
	26-0	39-67	.582	0-0	.000	13-23	.565	30	65	95	3.7	21	20	1	12	15	361-13.9	91	3.5
1988-89	32-32	120-208	.577	0-0	.000	94-124	.758	67	141	208	6.5	54	45	4	81	71	1022-31.9	334	10.4
1989-90	29-29	145-250	.580	0-0	.000	56-82	.683	70	163	233	8.0	59	44	9	57	61	938-32.3	346	11.9
1990-91	31-31	158-273	.579	0-0	.000	107-126	.849	67	127	194	6.3	61	53	18	76	69	888-28.7	423	13.7
Totals	118-92	462-798	.579	0-0	.000	270-355	.761	234	496	730	6.2	195	162	32	226	216	3209-27.2	1194	10.1



#### 18. Courtney LaVere, Ventura, Calif. (2002-06) - 1,150

Valuable, versatile forward who was a member of four NCAA Tournament teams, including two NCAA Sweet 16 squads, during her career at Notre Dame • ranks fifth in school history with 146 career blocks and 1.20 blocks-per-game average • one of just six Notre Dame players to record 1,000 points, 500 rebounds and 100 blocks in their careers (others are Katryna Gaither, Ruth Riley, Jacqueline Batteast, Trena Keys and Shari Matvey) • scored 1,000th career point three games after classmate Megan Duffy, marking the shortest interval between 1,000-point milestones in school history • logged five double-doubles as a freshman, including three in a row with two coming against ranked opponents (Tennessee and Purdue) • set school record for freshmen with 12-of-16 foul shooting performance at Villanova • played key role in Notre Dame's 2003 Sweet 16 run, averaging 11.7 points and 5.7 rebounds in the three-game set • 2003 freshman All-America selection by Women's College Hoops.com • winner of 2006 Robin Roberts/WBCA Broadcasting Scholarship Award.

						LaVer	e's C	arec	er St	tatis	tics								
Year																Pts Pts	Avg.		
2002-03	32-10	151-311	.486	1-3	.333	95-136	.699	81	99	180	5.6	21	80	27	19	88	723-22.6	398	12.4
2003-04	32-17	113-274	.412	3-10	.300	47-85	.553	61	84	145	4.5	30	75	41	36	87	709-22.2	276	8.6
2004-05	28-16	88-190	.463	1-6	.167	34-59	.576	34	76	110	3.9	37	57	28	26	61	583-20.8	211	7.5
2005-06	30-14	119-234	.509	3-7	.429	24-46	.522	59	66	125	4.2	37	33	50	22	78	725-24.2	265	8.8
Totals	122-57	471-1009	.467	8-26	.308	200-326	.613	235	325	560	4.6	125	245	146	103	314	2740-22.5	1150	9.4

Became the 16th player in Notre Dame women's basketball history to score 1,000 points • netted double figures scoring in each of her last three seasons and finished with a 9.5 career scoring average and played in 116 games • started 65 games during her career • earned a fifth year of eligibility after missing the entire 1996-97 campaign with a torn Achilles' tendon suffered the first day of practice • was a member of the '97 Final Four team but did not participate because of the injury • third-leading scorer (14.4 ppg.) and second-leading rebounder (7.2 rpg.) during the 1998-99 season • netted a personal single-season best 432 points during that campaign • scored a career-high 28 points versus West Virginia on Jan. 17, 1999 • had 16 points and seven rebounds in Notre Dame's second-round victory over George Washington in the 2000 NCAA Tournament, helping the Irish to third Sweet Sixteen appearance in four years • spent one season as assistant coach at Chicago State • enlisted in U.S. Army in 2003 and was awarded a Purple Heart in May 2004 after suffering significant arm and leg injuries while serving in Baghdad, Iraq.



						Greei	i's C	aree	er St	atis	tics								
<u>Year</u>	GP-GS	FG-FGA	Pct.	3FG-FGA	Pct.	FTM-FTA	Pct.	OR	DR	TR	Avg.	A	TO	B	S	PF	Min-Avg.	Pts	Avg.
1995-96	27-0	12-38	.316	0-4	.000	6-20	.300	9	36	45	1.7	7	20	0	9	29	235-8.7	30	1.1
1996-97		DNP - injury																	
1997-98	30-14	116-259	.448	2-8	.250	72-111	.649	60	83	143	4.8	38	60	2	45	64	752-25.1	306	10.2
1998-99	30-30	157-369	.425	2-9	.222	116-151	.768	68	148	216	7.2	52	93	3	38	69	892-29.7	432	14.4
1999-00	29-21	124-257	.482	1-11	.091	89-113	.788	42	75	117	4.0	79	83	0	35	65	751-25.9	338	11.7
Totals	116-65	409-923	.443	5-32	.156	283-395	.716	179	342	521	4.5	176	256	5	127	227	2630-22.7	1106	9.5

#### 20. Carrie Bates, Kansas City, Mo. (1981-85) - 1,060

Averaged double figures in scoring in three of her four seasons at Notre Dame • ranks sixth in school history with a .553 career field goal percentage • averaged career best of 12.5 points as a senior and 6.5 rebounds as a freshman • also averaged 12.4 points as a rookie • led team in scoring during her junior campaign as she averaged 11.9 ppg. • posted career numbers of 11.0 ppg. and 5.5 rpg. as she played in 96 contests during her Irish tenure



						Bate	s' Ca	reei	r Sta	tist	ics								
Year	GP-GS	FG-FGA	Pct.	3FG-FGA	Pct.	FTM-FTA	Pct.	OR	DR	TR	Avg.	A	TO	B	S	PF	Min-Avg.	Pts	Avg.
1981-82	25-3	136-231	.589	_	_	39-59	.661	_	_	163	6.5	16	_	7	22	39	676-27.0	311	12.4
1982-83	27-3	86-168	.512	_	_	44-56	.786	_	_	127	4.7	20	_	8	14	36	588-21.8	216	8.0
1983-84	28-22	129-234	.551	_	_	75-91	.824	_	_	155	5.5	16	_	11	30	44	738-26.4	333	11.9
1984-85	16-14	88-161	.547	_	_	24-44	.545	_	_	78	4.9	4	_	6	7	17	418-26.1	200	12.5
Totals	96-42	439-794	.553	_	_	182-250	.728	_	_	523	5.5	56	_	32	73	136	2420-25.2	1060	11.0

#### 21. Mollie Peirick, Eureka, Mo. (1994-98) – 1,034

Started more NCAA tournament games (10) than any Irish player prior to 2001 • her 118 career starts and .819 career free throw percentage ranked first all-time at the time of her graduation • started 118 of the 128 games she appeared in during her career • tied Notre Dame school record when she played in her 128th career game against Purdue in the 1998 NCAA Midwest Regional semifinal • also finished second all-time with 651 career assists (5.1 apg.) • led the Irish to four postseason appearances during her career — three NCAA tournament berths (1996-98) and the 1995 National Women's Invitation Tournament (NWIT) • co-captained team as a junior and senior and led Notre Dame to the 1997 Final Four and 1998 Sweet 16 • a third team all-BIG EAST selection as a senior, she averaged 10.8 ppg., 4.9 rpg. and 6.2 apg. in her final campaign with the Irish • finished 13th on the Notre Dame career scoring list with 1,034 points and a career average of 8.1 ppg. • named to the Midwestern Collegiate Conference All-Newcomer team in 1995 • she now works in the Office of Academic Support for Student-Athletes at Vanderbilt University.



						Peiric	k's C	are	er Si	tatis	tics								
<u>Year</u>																Avg.			
1994-95	27-22	67-127	.528	13-25	.520	22-27	.815	14	65	79	2.9	106	89	9	28	57	681-25.2	169	6.3
1995-96	31-31	79-180	.439	20-60	.333	41-49	.837	14	94	108	3.5	177	138	16	60	67	935-30.2	219	7.1
1996-97	38-33	107-242	.442	39-94	.415	47-60	.783	45	110	155	4.1	169	110	18	51	100	1026-27.0	300	7.9
1997-98	32-32	111-316	.351	57-163	.350	67-80	.838	27	130	157	4.9	199	137	22	50	76	1010-31.6	346	10.8
Totals	128-118	364-865	.421	129-342	.377	177-216	.819	100	399	499	3.9	651	474	65	189	300	3652-28.5	1034	8.1

#### **22. Kelley Siemon, Edina, Minn.** (1997-01) – 1,006

Became 18th Irish player to score 1,000 points when she poured in 10 markers in her final collegiate game, a 68-66 win over Purdue in the 2001 NCAA championship game • an athletic and talented forward who started 95 games in her Irish career • had her best season at Notre Dame as a senior, averaging 11.3 points and 7.1 rebounds per game to earn the BIG EAST Conference Most Improved Player award • also garnered honorable mention all-BIG EAST laurels in 2001 • named to 2001 BIG EAST and NCAA Midwest Regional all-tournament teams • she ranks ninth in career rebounds (707) and 10th in career field goal percentage (.522) • tied with Alicia Ratay and Ruth Riley for the most NCAA Tournament games played (14) in school history • was selected in the third round of the 2001 WNBA Draft by the Los Angeles Sparks • she is currently an assistant women's basketball coach at Liberty University.



						Siemo	n's (	Care	er S	tatis	stics								
Year	GP-GS	FG-FGA	Pct.	3FG-FGA	Pct.	FTM-FTA	Pct.	<u>OR</u>	<u>DR</u>	TR	Avg.	A	<u>TO</u>	<u>B</u>	<u>s</u>	<u>PF</u>	Min-Avg.	Pts Pts	Avg.
1997-98	32-30	96-186	.516	0-0	.000	65-110	.591	54	111	165	5.2	42	90	5	28	90	753-23.5	257	8.0
1998-99	31-30	66-141	.468	0-0	.000	47-74	.635	52	102	154	5.0	63	85	7	15	94	641-20.7	179	5.8
1999-00	32-4	81-154	.526	0-0	.000	47-84	.560	49	111	160	5.0	47	67	9	25	74	614-19.2	209	6.5
2000-01	32-31	155-282	.550	0-0	.000	51-115	.443	62	166	228	7.1	99	83	4	48	68	980-30.6	361	11.3
Totals	127-95	398-763	.522	0-0	.000	210-383	.548	217	490	707	5.6	251	325	25	116	326	2988-23.5	1006	7.9

**APG** 

Asst.

### **Assists (cont.)**

LE	eauers						<u>Season</u> 1991-92	<u>Team Leader</u> Coquese Washington	<u>Gms</u> 25	<u><b>Asst.</b></u> 152	<u>APG</u> 5.6
							1990-91	Coquese Washington	32	179	5.6
		Scoring					1989-90	Karen Robinson	29	137	4.7
		Scoring					1988-89	Karen Robinson	32	184	5.8
<u>Season</u>	<u>Team Leader</u>	<u>Gms</u>	<b>FGM</b>	<u>FTM</u>	Pts.	<b>PPG</b>	1987-88	Mary Gavin	28	243	<u>8.7</u>
2005-06	Megan Duffy	30	138	135	469	15.6	1986-87	Mary Gavin	27	214	7.9
2004-05	Jacqueline Batteast	33 32	208 204	127 94	559 512	16.9	1985-86	Mary Gavin	31	205	6.6
2003-04 2002-03	Jacqueline Batteast Jacqueline Batteast	32 32	179	94 78	445	16.0 13.9	1984-85	Mary Gavin	26	116	4.5
2002-03	Alicia Ratay	30	146	112	462	15.4	1983-84	Vonnie Thompson	28	83	3.0
2000-02	Ruth Riley	36	245	182	672	18.7	1982-83	Laura Dougherty	27	102	3.8
1999-00	Ruth Riley	31	193	132	518	16.2	1981-82 1980-81	Ruth Kaiser	23 28	89 52	3.9 1.9
1998-99	Ruth Riley	31	198	118	514	16.6	1980-81	Maggie Lally Molly Cashman	28 29	52 88	3.0
1997-98	Sheila McMillen	31	129	97	423	13.6	1979-80	Molly Cashman	29 22	88	4.0
1996-97	Katryna Gaither	38	<u>324</u>	128	<u>776</u>	20.4	1310-13	wony Casimian	22	00	4.0
1995-96	Beth Morgan	31	219	117	626	20.2					
1994-95	Katryna Gaither	29	252	86	590	19.0		Blocked	Shots		
1993-94	Beth Morgan	29	192	88	518	17.9					nna.
1992-93 1991-92	Letitia Bowen Margaret Nowlin	25 31	125 212	87 89	337 513	13.4 16.5	Season	Team Leader	<u>Gms</u>	Blks.	BPG
1990-91	Karen Robinson	32	228	67	538	16.8	2005-06	Courtney LaVere	30 33	50 57	1.7
1989-90	Karen Robinson	29	168	101	437	15.1	2004-05 2003-04	Teresa Borton Courtney LaVere	32	41	1.7 1.3
1988-89	Karen Robinson	32	158	82	400	12.5	2003-04	Jacqueline Batteast	32 32	50	1.6
1987-88	Heidi Bunek	28	212	78	502	17.9	2002-03	Amanda Barksdale	26	78	3.0
1986-87	Heidi Bunek	27	161	66	388	14.4	2000-01	Ruth Riley	36	113	3.1
1985-86	Trena Keys	30	250	87	587	19.6	1999-00	Ruth Riley	32	85	2.7
1984-85	Trena Keys	28	212	59	483	17.2	1998-99	Ruth Riley	31	101	3.3
1983-84	Carrie Bates	28	129	75	333	11.9	1997-98	Ruth Riley	32	71	2.2
1982-83	Mary Beth Schueth	27	128	61	317	11.7	1996-97	Katryna Gaither	38	35	0.9
1981-82	Mary Beth Schueth	25 28	137 184	52 46	326 414	13.0	1995-96	Katryna Gaither	31	40	1.3
1980-81 1979-80	Shari Matvey Shari Matvey	30	237	55	529	14.8 17.6	1994-95	Katryna Gaither	31	46	1.5
1978-79	Carol Lally	22	117	47	281	12.8	1993-94	Letitia Bowen	29	22	0.8
1977-78	Carol Lally	16	82	14	171	10.7	1992-93	Letitia Bowen	25	15	0.6
101110	caror zany	10				10	1991-92	Margaret Nowlin	32	19	0.6
	,						1990-91	Margaret Nowlin	32	33	1.0
		Rebound	ls				1989-90	Margaret Nowlin	29	21	0.7
Season	<b>Team Leader</b>		<u>Gm</u> :	s R	ebs.	<b>RPG</b>	1988-89	Comalita Haysbert	32	12	0.4
2005-06	Lindsay Schrade	r	3		162	5.4	1987-88	Heidi Bunek	28	39	1.4
2004-05	Jacqueline Batte	ast	3		218	6.6	1986-87	Heidi Bunek	27	31	1.1
2003-04	Jacqueline Batte		3:		276	8.6	1985-86	Trena Keys	30 28	30 43	1.0
2002-03	Jacqueline Batte		3:		267	8.3	1984-85 1983-84	Trena Keys Trena Keys	28 28	43 26	1.5 0.9
2001-02	Jacqueline Batte	ast	20		204	7.8	1982-83	Trena Keys	25	25	1.0
2000-01	Ruth Riley		3:		281 233	7.8 7.3	1981-82	Mary Beth Schueth	25 25	20	0.8
1999-00 1998-99	Ruth Riley Ruth Riley		3. 3		260	8.4	1980-81	Tricia McManus	28	27	1.0
1997-98	Ruth Riley		3		233	7.3	1979-80	Shari Matvey	30	94	3.1
1996-97	Katryna Gaither		3		368	9.7	1010 00	Dian marrey	00	0.1	0.1
1995-96	Katryna Gaither		3		283	9.1					
1994-95	Letitia Bowen		3	1	259	8.4		Stea	ls		
1993-94	Letitia Bowen		2		276	9.5	£	Team Leader		<u>Steals</u>	SPG
1992-93	Letitia Bowen		2.		246	9.8	<b>Season</b> 2005-06	Megan Duffy	<u><b>Gms</b></u> 30	<u>5tears</u> 59	2.0
1991-92	Margaret Nowlin		3		270	8.7	2003-00	Megan Duffy	33	90	2.7
1990-91	Margaret Nowlin		3:		240	7.5	2003-04	Le'Tania Severe	32	54	1.7
1989-90 1988-89	Krissi Davis Krissi Davis		2:		233 208	8.0 6.5	2002-03	Le'Tania Severe	32	69	2.2
1987-88	Heidi Bunek		2		246	8.8	2001-02	Le'Tania Severe	30	60	2.0
1986-87	Heidi Bunek		2		215	8.0	2000-01	Niele Ivey	36	94	2.6
1985-86	Sandy Botham		3		223	7.2	1999-00	Niele Ivey	32	<u>95</u>	3.0
1984-85	Mary Beth Schue	eth	2		199	7.7	1998-99	Niele Ivey	31	74	2.4
1983-84	Mary Beth Schue		2	7	186	6.9	1997-98	Niele Ivey	31	77	2.5
1982-83	Mary Beth Schue	eth	2		241	8.9	1996-97	Jeannine Augustin	38	92	2.4
1981-82	Mary Beth Schue	eth	2		227	9.1	1995-96	Beth Morgan	31	64	2.1
1980-81	Shari Matvey		2		213	7.6	1994-95	Letitia Bowen	31	65	2.1
1979-80	Shari Matvey		3		305	10.2	1993-94	Kara Leary	29	71	2.4
1978-79	Jane Politiski		2:	2	212	9.6	1992-93	Coquese Washington	27	78	2.9
							1991-92	Coquese Washington	25	79	3.2
		Assists					1990-91	Coquese Washington	32	83	2.6
Season	Team Leader		Gm	. 4	Asst.	APG	1989-90 1988-89	Coquese Washington Krissi Davis	29 32	67 81	2.3 2.5
2004-05	Megan Duffy		3		178	5.4	1988-89	Mary Gavin	32 28	93	2.5 <u>3.3</u>
2003-04	Megan Duffy		3:		125	3.9	1986-87	Mary Gavin	26 27	80	<u>3.3</u> 3.0
2002-03	Le'Tania Severe		3		121	3.8	1985-86	Mary Gavin	31	72	2.3
2001-02	Le'Tania Severe		3		146	4.9	1984-85	Mary Beth Schueth	26	39	1.5
2000-01	Niele Ivey		3	6	247	6.9	1983-84	Laura Dougherty	27	42	1.6
1999-00	Niele Ivey		3		194	6.1	1982-83	Ruth Kaiser	27	57	2.1
1998-99	Niele Ivey		2		181	6.5	1981-82	Ruth Kaiser	23	61	2.7
1997-98	Mollie Peirick		3:		199	6.2	1980-81	Molly Ryan	28	39	1.4
1996-97	Jeannine August	ın	3		193	5.1	1979-80	Molly Cashman	29	50	1.7
1995-96	Mollie Peirick		3		177	5.7					
1994-95 1993-94	Mollie Peirick Kara Leary		2 2		106 151	3.9 5.2	<u>underlined</u> f	igures indicate single season reco	ords		
1000-04	ixai a LCai v		4	J	101	J.4					
1992-93	Coquese Washin	gton	2	7	122	4.5					

<u>Season</u>

**Team Leader** 

## Year-by-Year Statistics

200	5-06																		
ND OPP	<b>GP</b> 30 30	Min 6100 6100	<b>FG-A</b> 714-1714 683-1748	<u>Pct.</u> .417 .391	<b>3FG-A</b> 101-303 181-483	<u>Pct.</u> .333 .375	<b><u>FT-A</u></b> 407-617 366-522	<u>Pct.</u> .660 .701	<b><u>o</u></b> 367 412	<b><u>D</u></b> 739 748	<u>Tot.</u> 1106 1160	<b>Avg.</b> 36.9 38.7	<b>PF-DQ</b> 487-6 561-12	<u>▲</u> 383 427	<b>T</b> 430 501	<b><u>B</u></b> 128 102	<u>\$</u> 252 205	<u>Pts.</u> 1936 1913	<b>Avg.</b> 64.5 63.8
200	4-05	1																	
ND OPP	<b>GP</b> 33 33	<b>Min</b> 6625 6625	<b>FG-A</b> 789-1829 680-1913	<b>Pct.</b> .431 .355	<b>3FG-A</b> 77-210 152-563	<b>Pct.</b> .367 .270	<b>FT-A</b> 533-720 364-522	Pct. .740 .697	<b>0</b> 447 492	<b>D</b> 820 695	<b>Tot.</b> 1267 1187	<b>Avg.</b> 38.4 36.0	<b>PF-DQ</b> 514-8 586-17	<b><u>A</u></b> 512 427	<b>T</b> 536 597	<b><u>B</u></b> 167 131	<b><u>\$</u></b> 314 288	Pts. 2188 1876	<b>Avg.</b> 66.3 56.8
<b>20</b> 0	3-04																		
ND OPP	<b>GP</b> 32 32	Min 6450 6450	<b>FG-A</b> 746-1729 677-1785	.431 .379	<b>3FG-A</b> 122-343 128-506	<b>Pct.</b> .356 .253	<b>FT-A</b> 440-647 389-543	.680 .716	<b>O</b> 412 423	<b>D</b> 780 692	<b>Tot.</b> 1192 1115	<b>Avg.</b> 37.2 34.8	<b>PF-DQ</b> 550-9 618-16	473 408	<b>T</b> 563 561	<b><u>B</u></b> 134 76	<u>\$</u> 288 285	Pts. 2054 1871	<b>Avg.</b> 64.2 58.5
<b>20</b> 0	2-03	i																	
ND OPP	32 32	Min 6400 6400	<b>FG-A</b> 731-1718 695-1896	.425 .367	<b>3FG-A</b> 87-266 179-588	.327 .304	<b>FT-A</b> 543-732 389-523	.742 .744	<b>0</b> 407 447	<b><u>D</u></b> 826 688	<b>Tot.</b> 1233 1135	<b>Avg.</b> 38.5 35.5	<b>PF-DQ</b> 501-13 624-11	430 422	<b><u>T</u></b> 585 540	<b><u>B</u></b> 160 90	<b><u>\$</u></b> 286 294	Pts. 2092 1958	<b>Avg.</b> 65.4 61.2
200	1-02																		
ND OPP	<b>GP</b> 30 30	Min 6000 6000	<b>FG-A</b> 694-1644 608-1740	<u>Pct.</u> .422 .349	<b>3FG-A</b> 152-409 141-490	<u>Pct.</u> .372 .288	<b>FT-A</b> 422-627 376-579	Pct. .673 .649	<b>O</b> 432 412	<b><u>D</u></b> 831 645	<b>Tot.</b> 1263 1057	<b>Avg.</b> 42.1 35.2	<b>PF-DQ</b> 479-4 543-11	<b><u>A</u></b> 400 375	<b><u>T</u></b> 516 432	<b><u>B</u></b> 189 87	<u>\$</u> 213 279	<b>Pts.</b> 1962 1733	<b>Avg.</b> 65.4 57.8
<b>20</b> 0	0-01																		
ND OPP	<b>GP</b> 36 36	Min 7200 7200	<b>FG-A</b> 1011-2036 748-2228	<b>Pct.</b> .497 .336	<b>3FG-A</b> 173-373 157-625	<b>Pct.</b> .464 .251	<b>FT-A</b> 583-859 355-560	.679 .634	<b><u>0</u></b> 437 530	<b><u>D</u></b> 1053 733	<b>Tot.</b> 1490 1263	<b>Avg.</b> 41.4 35.1	<b>PF-DQ</b> 511-6 711-0	<b><u>A</u></b> 650 440	<b>T</b> 567 605	<b><u>B</u></b> 228 95	<b><u>\$</u></b> 303 276	Pts. 2778 2008	<b>Avg.</b> 77.2 55.8
199	9-00	)																	
ND OPP	<b>GP</b> 32 32	Min 6450 6450	<b>FG-A</b> 903-1803 701-1976	Pct. .501 .355	<b>3FG-A</b> 137-341 125-420	<b>Pct.</b> .402 .298	<b>FT-A</b> 523-732 454-652	.714 .696	<b>0</b> 408 463	<b><u>D</u></b> 915 603	<b>Tot.</b> 1323 1066	<b>Avg.</b> 41.3 33.3	<b>PF-DQ</b> 599-12 602-21	607 408	<b>T</b> 689 601	<b><u>B</u></b> 169 68	<b><u>\$</u></b> 323 343	Pts. 2466 1981	<b>Avg.</b> 77.1 61.9
199	8-99	)																	
ND OPP	<b>GP</b> 31 31	Min 6200 6200	<b>FG-A</b> 875-1877 718-1903	<u>Pct.</u> .466 .377	<b>3FG-A</b> 178-479 144-448	<u>Pct.</u> .372 .321	<b>FT-A</b> 584-792 451-663	<u>Pct.</u> .737 .680	<b><u>0</u></b> 470 413	<b><u>D</u></b> 890 641	<b>Tot.</b> 1360 1054	<b>Avg.</b> 43.9 34.0	<b>PF-DQ</b> 597-14 644-22	<b><u>A</u></b> 537 485	<b>T</b> 612 582	<b><u>B</u></b> 161 69	<b><u>\$</u></b> 268 272	Pts. 2512 2031	<b>Avg.</b> 81.0 65.5
199	7-98																		
ND OPP	<b>GP</b> 32 32	Min 6450 6450	<b>FG-A</b> 826-1821 684-1855	<u>Pct.</u> .454 .369	<b>3FG-A</b> 169-443 141-422	<u>Pct.</u> .381 .334	<b>FT-A</b> 555-806 544-793	<u>Pct.</u> .689 .686	<b>0</b> 449 437	<b><u>D</u></b> 883 691	<b>Tot.</b> 1332 1128	<b>Avg.</b> 41.6 35.2	<b>PF-DQ</b> 666-17 650-19	<b><u>A</u></b> 538 426	<b>T</b> 691 664	<b><u>B</u></b> 155 91	<b><u>\$</u></b> 328 317	Pts. 2376 2053	<b>Avg.</b> 74.3 64.2
199	6-97																		
ND OPP	<b>GP</b> 38 38	<b>Min</b> 7600 7600	<b>FG-A</b> 1091-2272 860-2306	<b>Pct.</b> .480 .373	<b>3FG-A</b> 155-468 188-661	.331 .284	<b>FT-A</b> 545-734 500-731	.743 .684	<b>Q</b> 493 548	<b><u>D</u></b> 1043 802	<b>Tot.</b> 1536 1350	<b>Avg.</b> 40.4 35.5	<b>PF-DQ</b> 661-11 646-12	<b>A</b> 682 524	<b>T</b> 722 731	<b>B</b> 93 98	<b><u>\$</u></b> 394 350	Pts. 2882 2408	<b>Avg.</b> 75.8 63.4
199	5-96																		
ND OPP	<b>GP</b> 31 31	Min 6275 6275	<b>FG-A</b> 894-1806 730-1928	<u>Pct.</u> .495 .379	<b>3FG-A</b> 138-355 119-412	Pct. .389 .289	<b>FT-A</b> 489-692 441-640	<u>Pct.</u> .707 .689	<b>0</b> 368 418	<b><u>D</u></b> 898 656	<b>Tot.</b> 1266 1074	<b>Avg.</b> 40.8 34.6	<b>PF-DQ</b> 563-11 584-16	<b><u>A</u></b> 554 404	<b>T</b> 681 651	<b><u>B</u></b> 94 93	<b><u>\$</u></b> 344 319	Pts. 2415 2020	<b>Avg.</b> 77.9 65.2
199	4-95	ı																	
ND OPP	<b>GP</b> 31 31	Min 6250 6250	<b>FG-A</b> 932-1957 765-1942	<u>Pct.</u> .476 .394	<b>3FG-A</b> 89-241 140-416	Pct. .369 .337	<b>FT-A</b> 475-688 508-722	<u><b>Pct.</b></u> .690 .704	<b>0</b> 449 410	909 701	<u>Tot.</u> 1358 1111	<b>Avg.</b> 43.8 35.8	<b>PF-DQ</b> 643-20 583-16	<b>≜</b> 568 392	<b>T</b> 690 631	<b><u>B</u></b> 125 85	<u>\$</u> 335 327	Pts. 2428 2178	<b>Avg.</b> 78.3 70.3
199	3-94																		
ND OPP	<b>GP</b> 29 29	Min 5800 5800	<b>FG-A</b> 856-1898 671-1729	<u>Pct.</u> .451 .388	<b>3FG-A</b> 94-271 102-327	<u>Pct.</u> .346 .312	<b>FT-A</b> 416-582 492-720	<u>Pct.</u> .714 .683	<b><u>o</u></b> 467 393	<b><u>D</u></b> 832 685	<b>Tot.</b> 1298 1078	<b>Avg.</b> 44.8 37.2	<b>PF-DQ</b> 624-22 520-11	<u>▲</u> 528 351	<b>T</b> 614 613	<b><u>B</u></b> 80 81	<u>\$</u> 315 320	<u>Pts.</u> 2222 1930	<b>Avg.</b> 76.6 66.6
199	2-93																		
ND OPP	<b>GP</b> 27 27	<b>Min</b> 5425 5425	<b>FG-A</b> 733-1599 658-1610	<b>Pct.</b> .458 .409	<b>3FG-A</b> 82-230 95-332	<b>Pct.</b> .357 .286	<b>FT-A</b> 328-448 410-574	.732 .714	<b><u>o</u></b> 361 332	<b><u>D</u></b> 795 640	<b>Tot.</b> 1156 972	<b>Avg.</b> 42.8 36.0	<b>PF-DQ</b> 513-11 433-5	408 316	<b>T</b> 575 489	<b><u>B</u></b> 38 58	<b><u>\$</u></b> 249 280	Pts. 1859 1816	<b>Avg.</b> 68.9 67.2

## Year-by-Year Statistics

199	1-92 <u>GP</u>	<u>Min</u>	<u>FG-A</u>	Pct.	3FG-A	Pct.	<u>FT-A</u>	Pct.	<u>o</u>	<u>D</u>	<u>Tot.</u>	Avg.	PF-DQ	<u>A</u>	Ţ	<u>B</u>	<u>s</u>	Pts.	Avg.
ND OPP	31 31	6275 6275	901-2019 812-1954	.446 .416	54-187 87-256	.289 .340	403-576 516-782	.700 .660	488 444	879 728	1367 1172	44.1 37.8	684-20 554-7	554 471	710 611	72 66	294 337	2259 2227	72.9 71.8
ND OPP	0-91 <u>GP</u> 32 32	Min 6400 6400	<b>FG-A</b> 1014-2039 777-1933	<b>Pct.</b> .497 .402	<b>3FG-A</b> 70-188 77-263	Pct. .372 .293	<b>FT-A</b> 397-536 458-697	<b>Pct.</b> .741 .657	<b><u>o</u></b> 386 439	<b><u>D</u></b> 889 690	<b>Tot.</b> 1275 1129	<b>Avg.</b> 39.8 35.3	<b>PF-DQ</b> 621-14 503-8	<b><u>A</u></b> 610 429	<u><b>T</b></u> 653 725	<b><u>B</u></b> 89 70	<b><u>\$</u></b> 397 334	Pts. 2495 2089	<b>Avg.</b> 78.0 65.3
198	9-90 <u>GP</u> 29	Min 5800	<b>FG-A</b> 895-1782	<u>Pct.</u> .502	<b>3FG-A</b> 54-128	<b>Pct.</b> .422	<b>FT-A</b> 349-486	<u>Pct.</u> .718	<b><u>o</u></b> 307	<b><u>D</u></b> 712	<u>Tot.</u> 1113	<b>Avg.</b> 38.4	<b>PF-DQ</b> 523-13	<b><u>A</u></b> 534	<b>T</b> 549	<b>B</b> 80	<b><u>s</u></b> 317	<u>Pts.</u> 2193	<b>Avg.</b> 75.6
OPP	29	5800	674-1767	.381	55-177	.311	351-536	.654	368	547	1042	35.9	483-11	368	579	60	278	1754	60.5
ND OPP	32 32 32	Min 6425 6425	<b>FG-A</b> 869-1775 806-1954	<b>Pct.</b> .490 .412	<b>3FG-A</b> 26-91 66-195	Pct. .286 .338	<b>FF-A</b> 406-578 409-591	<b>Pct.</b> .702 .692	<b><u>o</u></b> 316 692	<b><u>D</u></b> 698 593	<b>Tot.</b> 1131 1117	<b>Avg.</b> 34.3 33.5	<b>PF-DQ</b> 566-9 541-18	<b><u>A</u></b> 534 472	<b>T</b> 666 589	<b><u>B</u></b> 57 46	<b><u>\$</u></b> 320 322	Pts. 2170 2087	<b>Avg.</b> 65.8 63.2
ND	<b>7-88</b> <u><b>GP</b></u> 28	<u>Min</u> 5600	<b>FG-A</b> 836-1572	<u>Pct.</u> .532	<b>3FG-A</b> 49-131	<u>Pct.</u> .374	<b>FT-A</b> 406-596	<u>Pct.</u> .681	<b>O</b> 291	<b><u>D</u></b> 827	<u>Tot.</u> 1118	<b>Avg.</b> 39.9	<b>PF-DQ</b> 468-14	<b><u>A</u></b> 569	<b>T</b> 669	<b>B</b> 67	<u>\$</u> 292	Pts. 2127	<b>Avg.</b> 76.0
OPP. <b>198</b> ND	28 8 <b>6-87</b> <u>GP</u> 27	5600 Min. 5425	722-1814 <b>FG-A</b> 767-1567	.398 <u>Pct.</u> .489	60-179	.335	309-474 <b>FT-A</b> 259-402	.652  Pct644	348 <u>0</u> 282	577 <b>D</b> 671	925 <b>Tot.</b> 1066	33.0 <b>Avg.</b> 39.5	535-16 <b>PF-DQ</b> 504-19	430 <u><b>A</b></u> 448	561	60 <b>B</b> 106	337 <u>\$</u> 213	1813 <b>Pts.</b> 1793	64.8 <b>Avg.</b> 66.4
OPP	27 8 <b>5-86</b> <u>GP</u>	5425	681-1704	.399			392-562 <b>FT-A</b>	.697	357	517 <b>D</b>	968 <b>Tot.</b>	35.8	421-7 <b>PF-DQ</b>	341		43 <b>B</b>	276 <b>S</b>	1754 Pts.	65.0
ND OPP <b>198</b>	31 31 <b>34-85</b>	6225 6225	928-1847 688-1828	.502 .376			396-591 426-646	.670 .659			1253 1074	40.4 34.6	598-15 572-22	535 335		122 56	267 260	2252 1802	72.6 58.1
ND OPP	28 28	<b>Min.</b> 5600 5600	<b>FG-A</b> 813-1626 651-1632	<u>Pct.</u> .500 .399			<b>FT-A</b> 349-511 343-542	.683 .633	<u>o</u>	<u>D</u>	<b>Tot.</b> 1094 931	<b>Avg.</b> 39.1 33.2	<b>PF-DQ</b> 530-10 502-19	<b>A</b> 424 326		<b>B</b> 109 48	<b><u>\$</u></b> 279 261	Pts. 1975 1645	<b>Avg.</b> 70.5 58.7
ND OPP	3-84 <u>GP</u> 28 28	Min. 5600 5600	<b>FG-A</b> 781-1641 755-1693	<b>Pct.</b> .476 .446			<b>FT-A</b> 372-538 335-492	<u>Pct.</u> .691 .681	<u>o</u>	<u>D</u>	<b>Tot.</b> 1010 976	<b>Avg.</b> 36.1 34.9	<b>PF-DQ</b> 515-8 515-21	<b><u>A</u></b> 411 362		<b>B</b> 94 72	<b><u>\$</u></b> 247 270	Pts. 1934 1847	<b>Avg.</b> 69.1 66.0
198 ND OPP	2-83 <u>GP</u> 27 27	Min. 5450 5450	<b>FG-A</b> 755-1608 691-1630	<b>Pct.</b> .470 .424			<b>FT-A</b> 279-443 357-534	<b>Pct.</b> .670 .669	<u>o</u>	<u>D</u>	<b>Tot.</b> 1049 979	<b>Avg.</b> 38.9 36.3	<b>PF-DQ</b> 510-9 469-10	435 300		<b>B</b> 84 65	<u>\$</u> 278 303	<b>Pts.</b> 1807 1739	<b>Avg.</b> 66.9 64.4
198 ND OPP	1-82 <u>GP</u> 25 25	Min. 5050 5050	<b>FG-A</b> 696-1412 564-1407	<b>Pct.</b> .493 .401			<b>FT-A</b> 231-373 248-384	<b>Pct.</b> .619 .646	<u>o</u>	D	<b>Tot.</b> 907 806	<b>Avg.</b> 36.3 32.2	<b>PF-DQ</b> 414-6 427-9	<b><u>A</u></b> 395 251		<b>B</b> 50 73	<b><u>\$</u></b> 300 247	Pts. 1623 1378	<b>Avg.</b> 64.9 55.1
198 ND OPP	80-81 <u>GP</u> 28 28	<b>Min.</b> 5600 5600	<b>FG-A</b> 684-1812 765-1741	<b>Pct.</b> .377 .439			<b>FT-A</b> 214-529 369-577	<b>Pct.</b> .594 .640	<u>o</u>	<u>D</u>	<b>Tot.</b> 1251 1112	<b>Avg.</b> 44.7 39.7	<b>PF-DQ</b> 568-11 534-17	<b><u>A</u></b> 288 360		<b>B</b> 68 84	<b><u>\$</u></b> 299 336	Pts. 1680 1899	<b>Avg.</b> 60.0 67.8
	<b>'9-80 GP</b> 30 30		<b>FG-A</b> 788-1941 737-1985	<b>Pct.</b> .406 .371			FT-A 321-559 346-578	<b>Pct.</b> .574 .599	<u>o</u>	D	<b>Tot.</b> 1355 1299	<b>Avg.</b> 45.2 43.3	<b>PF-DQ</b> 584-10 574-13	<b>A</b> 417 317		<b>B</b> 178 88	<b>S</b> 271 325	Pts. 1897 1810	<b>Avg.</b> 63.2 60.3
	78-79 GP 22		<b>FG-A</b> 589-1554	.371  Pct379			<b>FT-A</b> 254-480	.599 <u>Pct.</u> .529			<b>Tot.</b> 982	<b>Avg.</b> 44.6	37413	<b>A</b> 526		- 66	323	Pts. 1432	<b>Avg.</b> 65.1
OPP <b>197</b>	22 <b>'7-78</b> <u><b>GP</b></u>	3	544-1315 <b>FG</b>	.384			227-396 <b>FT-A</b>	.573 <b>Pct.</b>			1020	46.3	<u>PF</u>	612				1315  Pts.	59.8 <b>Avg.</b>
ND	17		466				170-335	.507					382					1065	62.8

NOTES: The three-point shot was introduced by the NCAA for the 1987-88 season ... turnovers were not kept as a regular statistic prior to 1987-88 ... Notre Dame competed at the AIAW Division III level from 1977-80 ... some early statistical records are incomplete for the first two seasons of Irish women's basketball.