



UCLA 93 • Notre Dame 72 (First Round)

March 18, 1992 Pauley Pavilion (Westwood, Calif.)

Despite a losing record (14-16), Notre Dame made its first-ever NCAA Tournament appearance when the Irish claimed the Midwestern Collegiate Conference Tournament title with a 59-54 win over top-seeded Xavier to earn the league's inaugural automatic berth.

The 12th seed in the Midwest Region, Notre Dame was the only member of the 48-team NCAA field with a losing record. The Irish traveled to UCLA to face the fifthseeded Bruins (19-9) who were making their fourth NCAA Tournament appearance.

UCLA jumped all over the Irish early on as the Bruins raced to an early 15-point lead and led by as many as 17 in the first half. Notre Dame shot just 29.7 percent from the field in the first half and were outrebounded 30-19 in the first 20 minutes of the contest as UCLA enjoyed a 37-24 hafltime advantage

The Bruins scored 56 second-half points en route to a 93-72 victory. Notre Dame finished the game hitting just 33.8 percent of its shots (24-71) and was outrebounded 64-37 for the game. UCLA had four players in double figures as Natalie Williams led all scorers and rebounders with 22 ponts and 15 rebounds. Amy Jalewalia added 21 points for the Bruins.

Michelle Marciniak was the leading scorer for Notre Dame as she netted 21 ponts. Letitia Bowen added 18 points and a team-high 12 rebounds, while Margaret Nowlin was the only other Irish player in double figures as she chipped in 14.

Notre Dame finished the campaign with a 14-17 record.

		3-pt	:								
Notre Dame	FG-A	FG-A	FT-A	Reb.	PF	TP	A	TO	В	ST	MP
Letitia Bowen	7-13	0-0	4-4	4-8-12	2	18	1	2	0	0	32
Comalita Haysbert	0-4	0-0	0-0	1-0-1	5	0	1	0	0	0	12
Margaret Nowlin	4-12	0-0	6-6	0-2-2	2	14	1	0	2	3	30
Kara Leary	0-6	0-0	0-0	0-1-1	3	0	5	6	0	1	26
Sherri Orlosky	4-10	0-2	0-0	1-2-3	2	8	0	0	0	1	26
Kristin Knapp	0-0	0-0	0-0	0-0-0	2	0	0	0	0	0	9
Dionne Smith	1-1	0-0	0-0	0-0-0	0	2	0	0	0	0	7
Coquese Washington	2-8	1-2	2-2	1-2-3	1	7	4	3	0	4	19
Michelle Marciniak	5-13	1-4	10-13	2-1-3	3	21	3	5	0	4	27
Andrea Alexander	1-3	0-0	0-0	0-2-2	2	2	0	1	0	0	8
Majenica Rupe	0-1	0-0	0-0	0-1-1	2	0	0	0	0	0	4
TOTALS	24-71	2-8	22-25	14-23-37	24	72	15	17	2	13	200
		3-pt	:								
UCLA	FG-A	FG-A	FT-A	REB	PF	TP	A	TO	BK	ST	Min
Rebema Stephens	4-13	0-0	3-4	1-5-6	2	11	1	2	1	1	17
Natalie Williams	9-19	0-0	4-6	6-9-15	3	22	2	2	0	0	28
Lynn Kamrath	3-8	0-0	0-1	6-8-14	2	6	5	5	4	1	30
Nicole Anderson	7-11	0-0	2-2	2-4-6	3	16	6	3	0	4	30
DeDe Moshan	4-14	1-4	0-0	3-3-6	4	9	5	1	0	1	32
Marcy Tarabochia	0-0	0-0	0-0	0-0-0	0	0	0	0	0	0	2
Detra Lockhart	0-3	0-1	0-0	2-1-3	3	0	0	3	0	1	18
Amy Jalewalia	6-14	0-0	10-12	4-3-7	1	21	4	1	2	0	27
Stephanie Allen	0-0	0-0	0-0	0-1-1	0	0	0	0	0	0	1
Melissa Gische	0-0	0-0	0-0	0-0-0	0	0	0	0	0	0	1
Gena Vanoostveen	1-1	0-0	6-7	0-2-2	2	8	0	1	0	1	14
TOTALS	34-83	1-5	25-32	27-37-64	20	93	23	18	7	9	200
SCORE BY PERIO	DDS	1	2	F							
Notre Dame		24	48 7	2							
UCLA		37	56 9	3							

Officials: Al Miller, Bruce Allen; Attendance: 441



1994 NCAA Tournament

Minnesota 81 • Notre Dame 76 (First Round)

March 16, 1994 Joyce Center (Notre Dame, Ind.)

By winning its fifth Midwestern Collegiate Conference championship in six seasons, Notre Dame earned the automatic berth into the 64-team field and made its second NCAA Tournament appearance in school history. The Irish received the seventh seed in the East Region and played

host to its first-ever NCAA contest, hosting 10th-seeded Minnesota at the Joyce Center. The game marked the first meeting between the two schools.

Trailing by as many as 11 in the first half, the Irish closed with a 12-2 run and went into halftime down 31-30. The Irish regained the lead 42-40 with 14 minutes to play on a Carey Poor basket, but the Gophers answered with nine straight points and never let the Irish get closer than six until the final six seconds of the game.

Notre Dame committed 28 fouls in the contest as Minnesota made 24 of 34 $\,$ from the free throw line. The Irish outrebounded the Gophers 44-29, but 21 turnovers hurt Notre Dame.

Minnesota shot 51.0 percent for the game (26 of 51) and 65.0 percent in the second half. Five players scored in double figures for the Gophers. Carol Ann Shudick led the Gophers with 19 points, while Nikki Coates added 14. Nancy Alexander came off the bench to score13 points as she hit on all five of her field goal attempts,

Irish freshman Beth Morgan led all scorers with 26 points. Carey Poor and Kara Leary were the only other Notre Dame players in double figures scoring 11 and 10 points, respectively. Letitia Bowen led all rebounders with eight.

Notre Dame ended the season with a 22-7 record.

		3-pt									
Minnesota	FG-A	FG-A	FT-A	REB	PF	TP	A	TO	BK	ST	Min
Cara Pearson	0-3	0-0	1-2	0-7-7	4	1	1	3	0	0	21
Crystal Flint	6-8	0-0	1-3	2-2-4	0	13	3	4	1	2	32
Carol Ann Shudlick	7-12	0-0	5-6	1-2-3	4	19	2	4	3	2	36
Shannon Loeblein	2-11	1-5	6-7	0-5-5	3	11	3	3	1	2	35
Nikki Coates	4-8	2-3	4-7	1-2-3	3	14	3	2	0	2	29
Mary Klotzbeecher	1-3	0-1	0-0	0-0-0	0	2	3	1	0	3	11
Nancy Alexander	5-5	2-2	1-1	1-3-4	2	13	1	1	0	1	22
Nancy Shudlick	0-0	0-0	0-0	0-0-0	0	0	0	0	0	0	2
Lori Lawler	1-1	0-0	6-8	0-0-0	0	8	1	2	0	2	12
TOTALS	26-51	5-11	24-34	5-24-29	16	81	17	20	5	14	200
		3-pt									
Notre Dame	FG-A	FG-A	FT-A	REB	PF	TP	A	TO	BK	ST	Min
Beth Morgan	10-21	2-7	4-4	2-2-4	4	26	2	0	1	1	39
Letitia Bowen	4-14	0-0	1-2	2-6-8	5	9	0	3	0	3	27
Tootie Jones	3-6	0-0	2-2	2-5-7	4	8	4	3	1	2	28
Kara Leary	3-7	0-2	4-4	5-2-7	4	10	8	10	0	2	36
Sherri Orlosky	1-6	0-2	0-0	1-4-5	1	2	0	1	0	3	23
Kristin Knapp	1-1	1-1	0-0	0-1-1	0	3	0	0	0	0	1
Jeannine Augustin	0-1	0-0	0-0	0-0-0	2	0	1	0	0	1	10
Katryna Gaither	1-1	0-0	2-2	0-1-1	2	4	0	0	0	0	6
Andrea Alexander	1-1	0-0	1-2	1-2-3	1	3	2	1	1	0	12
Carey Poor	5-9	0-0	1-3	2-4-6	5	11	1	3	0	1	18
TOTALS	29-67	3-12	15-19	15-29-44	28	76	18	21	3	13	200
SCORE BY PERIO	DS		1 2	F							
Minnesota			31 50	81							
Notre Dame			30 46	76							
Officials: Forrest Phillips	D:11 D:-L	- 44 . 1 44	J	nc							

Officials: Forrest Phillips. Bill Pickett: Attendance: 2.296



Notre Dame 73 • Purdue 60 (First Round)

March 15, 1996 Lubbock Municipal Coliseum (Lubbock, Texas)

Notre Dame 73, Purdue 60. It marked a defining moment in the 19-year history of the Notre Dame women's basketball program.

After two previous trips to the NCAA Tournament, the Notre Dame women's basketball squad finally got the respect it deserved as the Irish, a 12th seed in the Midwest Region, shocked fifth-seeded and 15th-ranked Purdue for its first-ever NCAA tournament victory. The two in-state schools, located just two hours apart geographically, played in Lubbock, Texas in the first round to determine their tournament fate.

The win was Notre Dame's first in seven outings against the Boilermakers and it marked the first time a Purdue team coached by Lin Dunn had lost to an Indiana school. The victory also was the first for the Irish over a ranked opponent since the 1990-91 season.

Katyrna Gaither led three Notre Dame players in double figures as she scored a game-high 18 points and grabbed 13 rebounds. Beth Morgan and Rosanne Bohman eached added 16 points. For Bohman, the 16 points marked a career-high as she connected on seven of 11 field goal attempts coming off the bench.

Notre Dame led for much of the game and built a 10-point advantage in the first half on several occasions and had a 33-26 lead at intermission. Purdue got as close as two points (50-48) with 10:23 left to play in the game, but the Irish outscored the Boilermakers 23-12 down the stretch.

The Irish defense held Purdue to just 31.5 percent shooting for the game. Notre Dame had a decisive advantage from the charity stripe as the Irish converted on 25 of 32 attempts, while the Boilermakers went to the line just 13 times and hit nine of their free throws.

Stacey Lovelace led four Purdue players in double figures as she netted 17 points and grabbed a game-high 15 rebounds.

With the win over the Boilermakers, the Irish improved to 23-7, tying the school mark for victories in a season.

		3-pt									
Notre Dame	FG-A	FG-A	FT-A	REB	PF	TP	A	TO	BK	ST	Min
Beth Morgan	3-14	0-5	10-10	2-2-4	2	16	5	0	1	4	34
Carey Poor	1-4	0-0	5-6	1-3-4	1	7	0	1	0	1	24
Katryna Gaither	8-14	0-0	2-8	4-9-13	4	18	0	1	1	1	33
Mollie Peirick	0-8	0-5	6-6	0-5-5	1	6	6	4	1	5	35
Jeannine Augustin	1-2	0-0	0-0	1-2-3	2	2	5	1	2	2	15
Adrienne Jordan	0-0	0-0	0-0	0-0-0	0	0	0	0	0	0	1
Danielle Green	0-1	0-0	0-0	1-2-3	1	0	0	2	0	1	7
Sheila McMillen	3-3	2-2	0-0	1-2-3	0	8	1	1	0	1	27
Rosanne Bohman	7-11	0-0	2-2	1-4-5	3	3	1	3	0	1	20
Diana Braendly	0-1	0-0	0-0	1-0-1	0	0	0	0	0	0	4
TOTALS	23-58	2-12	25-32	12-33-45	14	73	18	15	3	16	200
		3-pt									
		-			-			-		~	
Purdue	FG-A	FG-A	FI-A	KEK	PF.	TP.	A	TO	KK	ST	Min
Purdue Tonya Kirk	FG-A 5-11	FG-A 0-2	FT-A 1-3	REB 5-6-11	PF 5	TP	A 0	TO 3	BK	ST 1	Min 24
Furdue Tonya Kirk Jannon Roland											24
Tonya Kirk Jannon Roland	5-11	0-2	1-3	5-6-11	5	11	0	3	0	1	
Tonya Kirk	5-11 4-15	0-2 0-4	1-3 3-3	5-6-11 2-5-7	5 4	11 11	0 4	3 4	0 2	1 2	24 36
Tonya Kirk Jannon Roland Stacey Lovelace	5-11 4-15 7-16	0-2 0-4 0-1	1-3 3-3 3-3	5-6-11 2-5-7 5-10-15	5 4 4	11 11 17	0 4 0	3 4 1	0 2 3	1 2 3	24 36 36
Tonya Kirk Jannon Roland Stacey Lovelace Nicole Erickson	5-11 4-15 7-16 4-15	0-2 0-4 0-1 4-12	1-3 3-3 3-3 0-0	5-6-11 2-5-7 5-10-15 1-2-3	5 4 4 2	11 11 17 12	0 4 0 4	3 4 1 3	0 2 3 0 0	1 2 3 1	24 36 36 38
Tonya Kirk Jannon Roland Stacey Lovelace Nicole Erickson Stephanie White	5-11 4-15 7-16 4-15 1-7	0-2 0-4 0-1 4-12 1-4	1-3 3-3 3-3 0-0 0-0	5-6-11 2-5-7 5-10-15 1-2-3 1-0-1	5 4 4 2 1	11 11 17 12 3	0 4 0 4 2	3 4 1 3 4	0 2 3 0 0	1 2 3 1 0	24 36 36 38 25
Tonya Kirk Jannon Roland Stacey Lovelace Nicole Erickson Stephanie White Summer Erb	5-11 4-15 7-16 4-15 1-7 0-0	0-2 0-4 0-1 4-12 1-4 0-0	1-3 3-3 3-3 0-0 0-0 0-2	5-6-11 2-5-7 5-10-15 1-2-3 1-0-1 1-0-1	5 4 4 2 1	11 11 17 12 3 0	0 4 0 4 2 0	3 4 1 3 4 0	0 2 3 0 0 0	1 2 3 1 0 0	24 36 36 38 25 3
Tonya Kirk Jannon Roland Stacey Lovelace Nicole Erickson Stephanie White Summer Erb Ukari Figgs	5-11 4-15 7-16 4-15 1-7 0-0 0-0	0-2 0-4 0-1 4-12 1-4 0-0 0-0	1-3 3-3 3-3 0-0 0-0 0-2 0-0	5-6-11 2-5-7 5-10-15 1-2-3 1-0-1 1-0-1 1-0-1 0-0-0	5 4 4 2 1 1 0	$11 \\ 11 \\ 17 \\ 12 \\ 3 \\ 0 \\ 0 \\ 0$		3 4 1 3 4 0 0	0 2 3 0 0 0 0 0	1 2 3 1 0 0 0	24 36 36 38 25 3 2
Tonya Kirk Jannon Roland Stacey Lovelace Nicole Erickson Stephanie White Summer Erb Ukari Figgs Melina Griffin	5-11 4-15 7-16 4-15 1-7 0-0 0-0 1-4	0-2 0-4 0-1 4-12 1-4 0-0 0-0 0-0	1-3 3-3 3-3 0-0 0-0 0-0 0-2 0-0 2-2	5-6-11 2-5-7 5-10-15 1-2-3 1-0-1 1-0-1 0-0-0 0-0-0	5 4 4 2 1 1 0 0	$ \begin{array}{c} 11\\ 11\\ 17\\ 12\\ 3\\ 0\\ 0\\ 4\end{array} $	0 4 0 4 2 0 0 0 0	3 4 1 3 4 0 0 4	0 2 3 0 0 0 0 0 0 0	1 2 3 1 0 0 0 0 0	24 36 38 25 3 2 19
Tonya Kirk Jannon Roland Stacey Lovelace Nicole Erickson Stephanie White Summer Erb Ukari Figgs Melina Griffin Michele VanGorp	5-11 4-15 7-16 4-15 1-7 0-0 0-0 1-4 1-5 23-73	0-2 0-4 0-1 4-12 1-4 0-0 0-0 0-0 0-0 0-0	1-3 3-3 3-3 0-0 0-0 0-2 0-0 2-2 0-0 2-2 0-0	5-6-11 2-5-7 5-10-15 1-2-3 1-0-1 1-0-1 1-0-1 0-0-0 0-0-0 2-1-3 19-28-47	5 4 2 1 1 0 0 2	$ \begin{array}{c} 11\\ 11\\ 17\\ 12\\ 3\\ 0\\ 0\\ 4\\ 2\end{array} $	0 4 0 4 2 0 0 0 0 0 0	3 4 1 3 4 0 0 4 0 4 0	0 2 3 0 0 0 0 0 0 2	1 2 3 1 0 0 0 0 0 0 0	24 36 38 25 3 2 19 17
Tonya Kirk Jannon Roland Stacey Lovelace Nicole Erickson Stephanie White Summer Erb Ukari Figgs Melina Griffin Michele VanGorp TOTALS	5-11 4-15 7-16 4-15 1-7 0-0 0-0 1-4 1-5 23-73	0-2 0-4 0-1 4-12 1-4 0-0 0-0 0-0 0-0 0-0	1-3 3-3 3-3 0-0 0-0 0-0 0-0 2-2 0-0 2-2 0-0 9-13	5-6-11 2-5-7 5-10-15 1-2-3 1-0-1 1-0-1 0-0-0 0-0-0 2-1-3 19-28-47 2 F	5 4 2 1 1 0 0 2	$ \begin{array}{c} 11\\ 11\\ 17\\ 12\\ 3\\ 0\\ 0\\ 4\\ 2\end{array} $	0 4 0 4 2 0 0 0 0 0 0	3 4 1 3 4 0 0 4 0 4 0	0 2 3 0 0 0 0 0 0 2	1 2 3 1 0 0 0 0 0 0 0	24 36 38 25 3 2 19 17
Tonya Kirk Jannon Roland Stacey Lovelace Nicole Erickson Stephanie White Summer Erb Ukari Figgs Melina Griffin Michele VanGorp TOTALS SCORE BY PERIO	5-11 4-15 7-16 4-15 1-7 0-0 0-0 1-4 1-5 23-73	0-2 0-4 0-1 4-12 1-4 0-0 0-0 0-0 0-0 0-0	1-3 3-3 3-3 0-0 0-0 0-2 0-0 2-2 0-0 9-13 1	5-6-11 2-5-7 5-10-15 1-2-3 1-0-1 1-0-1 0-0-0 0-0-0 2-1-3 19-28-47 2 F 0 73	5 4 2 1 1 0 0 2	$ \begin{array}{c} 11\\ 11\\ 17\\ 12\\ 3\\ 0\\ 0\\ 4\\ 2\end{array} $	0 4 0 4 2 0 0 0 0 0 0	3 4 1 3 4 0 0 4 0 4 0	0 2 3 0 0 0 0 0 0 2	1 2 3 1 0 0 0 0 0 0 0	24 36 38 25 3 2 19 17

Officials: Harry Coffee, Joe Cunningham, Buddy Horton; Attendance: 7,053



Notre Dame's 73-60 victory over Purdue in 1996 marked the first NCAA Tournament win ever for the Irish.

Texas Tech 82 • Notre Dame 67 (Second Round) March 17, 1996 Lubbock Municipal Coliseum (Lubbock, Texas)

Despite playing on St. Patrick's Day for the first time in the program's history, Notre Dame's run in the NCAA Tournament ended as the Irish dropped an 82-67 decision to host Texas Tech, the fourth seed in the Midwest Region.

The Lady Raiders led from the opening tipoff and only once (3-3 with 18:19 left to play in the first half) was the score tied. Texas Tech led by eight at the half (32-24) and held the Irish, ranked second nationally in field goal percentage, to just 29.6 percent (8-27) shooting in the first half. Notre Dame shot 54.5 percent in the second half and finished with 43.3 accuracy.

Texas Tech dominated the boards outrebounding Notre Dame 40-28. The Red Raiders also hit 26 of 33 free throw attempts. The Irish missed only one free throw, but went to the line just 11 times.

Notre Dame was led in scoring and rebounding by Katryna Gaither who finished with 21 points and eight rebounds. Beth Morgan added 16 despite making just five of her 20 field goal attempts. Sheila McMillen was the only other Irish player in double figures as she netted 13.

Texas Tech had four players in double figures. Alicia Thompson led all scorers with 25 points, while Michi Atkins added 18 and Julie Lake and Rene Hanebutt each chipped in 16.

Notre Dame finished its storybook season with a 23-8 record and final ranking of 21st in both the Associated Press and *USA Today*/CNN polls.

		3-pt									
Notre Dame	FG-A	FG-A	FT-A	REB	PF	TP	A	TO	BK	ST	Min
Beth Morgan	5-20	2-11	4-4	1-1-2	2	16	2	4	0	3	33
Carey Poor	1-3	0-0	0-0	1-2-3	1	2	1	2	0	0	14
Katryna Gaither	9-11	0-0	3-3	2-6-8	4	21	0	3	0	2	37
Mollie Peirick	2-6	0-3	0-0	1-3-4	1	4	5	4	1	3	29
Jeannine Augustin	0-3	0-1	0-0	0-0-0	3	0	5	2	0	4	27
Danielle Green	0-0	0-0	0-0	0-3-3	2	0	0	0	0	0	9
Sheila McMillen	5-8	3-5	0-0	0-0-0	3	13	3	1	0	2	22
Stacy Fields	0-0	0-0	0-0	0-0-0	0	0	1	1	0	0	4
Rosanne Bohman	2-6	0-0	1-2	1-0-1	5	5	1	1	0	0	17
Diana Braendly	2-3	0-0	2-2	1-5-6	3	6	0	1	0	0	8
TOTALS	26-60	5-20	10-11	8-20-28	24	67	18	19	1	14	200
		3-pt									
Texas Tech	FG-A	FG-A	FT-A	REB	PF	TP	A	TO	BK	ST	Min
Texas Tech Alicia Thompson	FG-A 11-23	FG-A 0-0	FT-A 3-6	REB 1-7-8	PF 2	TP 25	A 2	TO 1	BK 0	ST 3	Min 35
										~ -	
Alicia Thompson	11-23	0-0	3-6	1-7-8	2	25	2	1	0	3	35
Alicia Thompson Melinda White	11-23 1-1	0-0 0-0	3-6 1-3	1-7-8 2-7-9	2 4	25 3	2 4	1	0 0	3 4	35 36
Alicia Thompson Melinda White Michi Atkins	11-23 1-1 5-8	0-0 0-0 0-0	3-6 1-3 8-10	1-7-8 2-7-9 1-2-3	2 4 4	25 3 18	2 4 2	1 3 6	0 0 2	3 4 3	35 36 33
Alicia Thompson Melinda White Michi Atkins Julie Lake	11-23 1-1 5-8 4-10	0-0 0-0 0-0 2-3	3-6 1-3 8-10 6-6	1-7-8 2-7-9 1-2-3 4-2-6	2 4 4 1	25 3 18 16	2 4 2 6	1 3 6 1 5 0	0 0 2 1	3 4 3 2	35 36 33 35
Alicia Thompson Melinda White Michi Atkins Julie Lake Renee Hanebutt	11-23 1-1 5-8 4-10 5-9	0-0 0-0 0-0 2-3 2-5	3-6 1-3 8-10 6-6 4-4	1-7-8 2-7-9 1-2-3 4-2-6 0-0-0	2 4 4 1 0	25 3 18 16 16	2 4 2 6 2	1 3 6 1 5	0 0 2 1 0	3 4 3 2 0	35 36 33 35 23
Alicia Thompson Melinda White Michi Atkins Julie Lake Renee Hanebutt Crystal Boles	11-23 1-1 5-8 4-10 5-9 0-1	0-0 0-0 2-3 2-5 0-0	3-6 1-3 8-10 6-6 4-4 0-0	1-7-8 2-7-9 1-2-3 4-2-6 0-0-0 0-0-0	2 4 4 1 0 0	25 3 18 16 16 0	2 4 2 6 2 0	1 3 6 1 5 0	0 0 2 1 0 1	3 4 3 2 0 0	35 36 33 35 23 11
Alicia Thompson Melinda White Michi Atkins Julie Lake Renee Hanebutt Crystal Boles Sandy Parker	11-23 1-1 5-8 4-10 5-9 0-1 0-0	0-0 0-0 2-3 2-5 0-0 0-0	3-6 1-3 8-10 6-6 4-4 0-0 4-4	1-7-8 2-7-9 1-2-3 4-2-6 0-0-0 0-0-0 2-3-5	2 4 4 1 0 0 0 1	25 3 18 16 16 0 4	2 4 2 6 2 0 5 0	1 3 6 1 5 0 2 0	0 0 2 1 0 1 0	3 4 3 2 0 0 1 0	35 36 33 35 23 11 22
Alicia Thompson Melinda White Michi Atkins Julie Lake Renee Hanebutt Crystal Boles Sandy Parker Kim Sumrall	11-23 1-1 5-8 4-10 5-9 0-1 0-0 0-2 26-54	0-0 0-0 2-3 2-5 0-0 0-0 0-2	3-6 1-3 8-10 6-6 4-4 0-0 4-4 0-0	1-7-8 2-7-9 1-2-3 4-2-6 0-0-0 0-0-0 2-3-5 1-0-1 14-26-40	2 4 4 1 0 0 0 1	25 3 18 16 16 0 4 0	2 4 2 6 2 0 5 0	1 3 6 1 5 0 2 0	0 0 2 1 0 1 0 0 0	3 4 3 2 0 0 1 0	35 36 33 35 23 11 22 5
Alicia Thompson Melinda White Michi Atkins Julie Lake Renee Hanebutt Crystal Boles Sandy Parker Kim Sumrall TOTALS	11-23 1-1 5-8 4-10 5-9 0-1 0-0 0-2 26-54	0-0 0-0 2-3 2-5 0-0 0-0 0-2	3-6 1-3 8-10 6-6 4-4 0-0 4-4 0-0 26-33	1-78 2-7-9 1-2-3 4-2-6 0-0-0 0-0-0 2-3-5 1-0-1 14-26-40 : F	2 4 4 1 0 0 0 1	25 3 18 16 16 0 4 0	2 4 2 6 2 0 5 0	1 3 6 1 5 0 2 0	0 0 2 1 0 1 0 0 0	3 4 3 2 0 0 1 0	35 36 33 35 23 11 22 5
Alicia Thompson Melinda White Michi Atkins Julie Lake Renee Hanebutt Crystal Boles Sandy Parker Kim Sumrall TOTALS SCORE BY PERIO	11-23 1-1 5-8 4-10 5-9 0-1 0-0 0-2 26-54	0-0 0-0 2-3 2-5 0-0 0-0 0-2	3-6 1-3 8-10 6-6 4-4 0-0 4-4 0-0 26-33 1 2	1-7-8 2-7-9 1-2-3 4-2-6 0-0-0 0-0-0 2-3-5 1-0-1 14-26-40 2 F 5 67	2 4 4 1 0 0 0 1	25 3 18 16 16 0 4 0	2 4 2 6 2 0 5 0	1 3 6 1 5 0 2 0	0 0 2 1 0 1 0 0 0	3 4 3 2 0 0 1 0	35 36 33 35 23 11 22 5



Notre Dame 93 • Memphis 62 (First Round)

March 15, 1997 Frank Erwin Center (Austin, Texas)

For the second straight year, Notre Dame received an at-large berth into the NCAA Tourmament. And, for the second time in

the program's history, the Irish advanced into the round of 32. The sixth-seeded Irish did so with little trouble as Notre Dame posted a 93-62 win over 11th-seeded Memphis.

Notre Dame never trailed in the contest and built a double-digit lead early in the contest. With the Irish leading 8-6 at the 14:39 mark of the first half, Tiger coach Joye Lee-Nelis went to a fullcourt press and promptly got burned as Notre Dame scored 15 of the game's next 19 points. Coach Muffet McGraw's squad led by 19 at half and pushed its lead to as many as 38 in the second half.

The Irish defense limited the the Tigers to 25.0 percent shooting (8 of 32) in the first half and 32.4 accuracy for the game. Memphis hit just 13.0 percent from three-point range hitting just three of 23 attempts from beyond the arc. Notre Dame, conversely, shot 53.0 percent for the game and held a decisive advantage, 51-38, on the boards.

All five starters scored in double figures. Katryna Gaither led all scorers and rebounders with 24 points and 12 rebounds. In the contest, she went over the 2,000-point plateau and joined teammate Beth Morgan as the only players in the program's history to score more than 2,000 career points. Morgan scored 15 points in the contest, while Rosanne Bohman and Jeannine Augustin each chipped in 12. Bohman also grabbed nine rebounds. Mollie Peirick was also in double figures as she scored 11 points.

Memphis was led by Tamika Whitmore's 20 points and 10 rebounds.

		3-pt									
Memphis	FG-A	FG-A	FT-A	REB	PF	TP	A	TO	BK	ST	Min
LaTonya Johnson	6-15	1-6	2-4	3-1-4	3	15	1	5	1	0	21
Tamika Whitmore	9-17	0-1	2-2	4-6-10	4	20	0	0	0	0	26
Heather Whitmore	1-5	0-1	3-4	0-4-4	2	5	1	1	0	2	24
Nicole Murry	2-4	0-0	0-0	2-2-4	3	4	2	4	0	2	24
Kitty Allen	1-15	0-7	3-5	2-3-5	3	5	2	3	1	1	29
Shanna Humphries	1-1	0-0	0-0	0-0-0	0	2	0	0	0	0	3
Regan Federic	2-6	0-0	0-0	0-4-4	4	4	2	5	0	3	25
Dwelia Smith	0-0	0-0	0-0	0-0-0	0	0	0	0	0	0	3
Patosha Jeffery	0-5	0-4	0-0	2-0-2	0	0	0	2	0	0	9
Heather Phillips	1-1	1-1	0-0	0-1-1	2	3	4	1	0	1	18
Niki Bolden	0-4	0-2	1-2	1-1-2	1	1	1	0	0	0	18
Missy Burkes	1-1	1-1	0-0	0-0-0	0	3	1	0	0	0	2
TOTALS	24-74	3-23	11-17	14-24-38	22	62	14	21	2	12	200
		3-pt									
Notre Dame	FG-A	FG-A	FT-A	REB	PF	TP	A	TO	BK	ST	Min
	FG-A 5-13	FG-A 1-4	FT-A 4-6	REB 1-4-5	PF 0	TP 15	A 2	TO 2	BK 1	ST 2	Min 29
Beth Morgan											
Beth Morgan	5-13	1-4	4-6	1-4-5	0	15	2	2	1	2	29
Notre Dame Beth Morgan Rosanne Bohman Katryna Gaither Mollie Peirick	5-13 5-8	1-4 0-0	4-6 2-5	1-4-5 3-6-9	0 2	15 12	2 3	2	1 0	2 1	29 26
Beth Morgan Rosanne Bohman Katryna Gaither	5-13 5-8 9-15	1-4 0-0 0-0	4-6 2-5 6-7	1-4-5 3-6-9 5-7-12	0 2 2	15 12 24	2 3 3	2 3 5	1 0 0	2 1 2	29 26 27
Beth Morgan Rosanne Bohman Katryna Gaither Mollie Peirick Jeannine Augustin	5-13 5-8 9-15 4-7	1-4 0-0 0-0 1-3	4-6 2-5 6-7 2-2	1-4-5 3-6-9 5-7-12 1-6-7	0 2 2 3	15 12 24 11	2 3 3 6	2 3 5 3	1 0 0 2	2 1 2 0	29 26 27 29
Beth Morgan Rosanne Bohman Katryna Gaither Mollie Peirick Jeannine Augustin Sheila McMillen	5-13 5-8 9-15 4-7 4-7	1-4 0-0 0-0 1-3 0-1	4-6 2-5 6-7 2-2 4-4	1-4-5 3-6-9 5-7-12 1-6-7 0-2-2	0 2 2 3 0	15 12 24 11 12	2 3 3 6 6	2 3 5 3 7	1 0 0 2 0	2 1 2 0 6	29 26 27 29 33
Beth Morgan Rosanne Bohman Katryna Gaither Mollie Peirick	5-13 5-8 9-15 4-7 4-7 3-9	1-4 0-0 0-0 1-3 0-1 2-6	4-6 2-5 6-7 2-2 4-4 0-1	1-4-5 3-6-9 5-7-12 1-6-7 0-2-2 1-4-5	0 2 2 3 0 2	15 12 24 11 12 8	2 3 3 6 6 2	2 3 5 3 7 0	1 0 2 0 0	2 1 2 0 6 1	29 26 27 29 33 27
Beth Morgan Rosanne Bohman Katryna Gaither Mollie Peirick Jeannine Augustin Sheila McMillen Christy Grady	5-13 5-8 9-15 4-7 4-7 3-9 0-1	1-4 0-0 0-0 1-3 0-1 2-6 0-0	4-6 2-5 6-7 2-2 4-4 0-1 0-0	1-4-5 3-6-9 5-7-12 1-6-7 0-2-2 1-4-5 0-0-0	0 2 2 3 0 2 2 2	15 12 24 11 12 8 0	2 3 6 6 2 0	2 3 5 3 7 0 0	1 0 2 0 0 0 0	2 1 2 0 6 1 0	29 26 27 29 33 27 3 18
Beth Morgan Rosanne Bohman Katryna Gaither Mollie Peirick Jeannine Augustin Sheila McMillen Christy Grady Julie Henderson	5-13 5-8 9-15 4-7 4-7 3-9 0-1 4-4	1-4 0-0 0-0 1-3 0-1 2-6 0-0 0-0	4-6 2-5 6-7 2-2 4-4 0-1 0-0 1-2	14-5 36-9 5-7-12 1-6-7 0-2-2 1-4-5 0-0-0 2-2-4	0 2 2 3 0 2 2 2 4	15 12 24 11 12 8 0 0	2 3 6 6 2 0 2	2 3 5 3 7 0 0 1	$ \begin{array}{c} 1 \\ 0 \\ 0 \\ 2 \\ 0 \\ $	2 1 2 0 6 1 0 1	29 26 27 29 33 27 3
Beth Morgan Rosanne Bohman Katryna Gaither Mollie Peirick Jeannine Augustin Sheila McMillen Christy Grady Julie Henderson Kari Hutchinson	5-13 5-8 9-15 4-7 4-7 3-9 0-1 4-4 1-2 35-66	1-4 0-0 1-3 0-1 2-6 0-0 0-0 0-1	4-6 2-5 6-7 2-2 4-4 0-1 0-0 1-2 0-0	14-5 3-6-9 5-7-12 1-6-7 0-2-2 1-4-5 0-0-0 2-2-4 0-2-2	0 2 2 3 0 2 2 4 0	15 12 24 11 12 8 0 0 2	2 3 6 6 2 0 2 1	2 3 5 3 7 0 0 1 0	$ \begin{array}{c} 1 \\ 0 \\ 2 \\ 0 \\ 0 \\ 0 \\ 0 \\ 1 \end{array} $	2 1 2 0 6 1 0 1 0	29 26 27 29 33 27 3 18 8
Beth Morgan Rosanne Bohman Katryna Gaither Mollie Peirick Jeannine Augustin Sheila McMillen Christy Grady Julie Henderson Kari Hutchinson TOTALS	5-13 5-8 9-15 4-7 4-7 3-9 0-1 4-4 1-2 35-66	1-4 0-0 0-0 1-3 0-1 2-6 0-0 0-0 0-1 4-15	4-6 2-5 6-7 2-2 4-4 0-1 0-0 1-2 0-0 19-27	14-5 3-6-9 5-7-12 1-6-7 0-2-2 1-4-5 0-0-0 2-2-4 0-2-2 13-38-51	0 2 2 3 0 2 2 4 0	15 12 24 11 12 8 0 0 2	2 3 6 6 2 0 2 1	2 3 5 3 7 0 0 1 0	$ \begin{array}{c} 1 \\ 0 \\ 2 \\ 0 \\ 0 \\ 0 \\ 0 \\ 1 \end{array} $	2 1 2 0 6 1 0 1 0	29 26 27 29 33 27 3 18 8

Notre Dame 86 • Texas 83 (Second Round) March 17, 1997 Frank Erwin Center (Austin, Texas)

This year playing on St. Patrick's Day proved lucky for head coach Muffet McGraw and her team. Notre Dame recorded its biggest win in school history as the Irish, playing a second-round NCAA matchup on March 17 for the second straight year, defeated sixth-seeded Texas 86-83 on the Longhorns' homecourt to earn a first-ever appearance in the Sweet 16. Beth Morgan scored Notre Dame's final nine points of the contest, including six straight from the free throw line as the Irish earned a come-from-behind victory.

After leading for most of the second half, Notre Dame found itself down by five, 61-56, with 3:18 remaining in the contest following Angie Ogletree's driving layup. Sheila McMillen's three-pointer cut the Longhorns' deficit to 61-59. Morgan's three-pointer with 2:29 left in the contest put Notre Dame ahead for good. In the final 1:44, she hit six of eight free throws.

Morgan and Katryna Gaither led three Notre Dame players in double figures as each scored 29 points. Morgan was 14 of 18 from the charity stripe, while Gaither hit all seven of her free throw attempts and grabbed a game-high 11 boards. Rosanne Bohman also netted double figures as she scored 16 points, hitting all eight of her shots from the field.

Both teams shot above 50 percent for the game. The Irish finished hitting 54.7 percent from the field and missed just seven shots (14-21) in the final 20 minutes of the game for a 66.7 percent accuracy. Texas also shot above 60 percent in the second half (65.5%) and ended the game at 54.7 percent.

Danielle Viglione led four Texas players in double figures as she finished with 19 points and five rebounds.

Notre Dame went to the free throw line 13 more times than the Longhorns. The Irish made 23 of their 27 attempts, while Texas was 10 of 14 from the charity stripe.

		3-pt									
Notre Dame	FG-A	FG-A	FT-A	REB	PF	TP	A	TO	BK	ST	Min
Beth Morgan	6-16	3-6	14-18	2-4-6	2	29	5	4	0	2	36
Rosanne Bohman	8-8	0-0	0-0	3-2-5	2	16	0	0	0	0	31
Katryna Gaither	11-19	0-0	7-7	6-5-11	1	29	2	3	1	1	40
Mollie Peirick	0-2	0-2	2-2	0-4-4	3	2	8	1	0	0	31
Jeannine Augustin	1-1	0-0	0-0	0-1-1	4	2	2	3	0	2	21
Sheila McMillen	2-6	2-4	0-0	0-3-3	2	6	0	1	0	1	30
Julie Henderson	1-1	0-0	0-0	0-0-0	0	2	0	0	0	0	7
Kari Hutchinson	0-0	0-0	0-0	1-1-2	2	0	0	0	0	0	4
TOTALS	29-53	5-12	23-27	13-21-34	16	86	17	12	1	6	200
		3-pt									
Texas	FG-A	FG-A	FT-A	REB	PF	TP	A		BK		Min
Amie Smith	7-12	0-0	0-0	2-3-5	2	14	1	2	0	2	00
Vanessa Wallace	4-9	0-1	3-6	0-2-2	4	11	13	4	0	0	26
Angela Jackson	3-5	0-0	0-0	1-0-1	4	6	0	0	1	0	17
Danielle Viglione	6-13	5-9	2-2	1-4-5	1	19	1	0	0	1	40
Amber Hasenmeyer	2-5	0-0	3-4	0-1-1	1	7	2	0	0	1	19
Angie Jo Ogletree	4-8	0-0	0-0	0-0-0	2	8	3	0	0	1	22
Edwina Brown	1-3	0-0	0-0	2-0-2	3	2	2	2	0	0	15
Kim Lummus	0-1	0-1	0-0	0-0-0	0	0	0	0	0	0	1
Carla Littleton	7-8	0-0	0-0	3-2-5	3	14	0	1	3	1	14
Jaime Bailey	0-1	0-0	2-2	1-3-4	0	2	0	0	0	1	11
TOTALS	34-65	5-11	10-14	12-15-27	20	83	22	9	4	7	200
SCORE BY PERI	ODS		1 2	2 F							
Notre Dame			42 44	4 86							
Texas			40 43	3 83							

Officials: Sally Bell, Art Bomengen, Greg Small; Attendance: 7,418



Katryna Gaither scored 29 points and grabbed 11 rebounds while playing all 40 minutes in Notre Dame's 86-83 win at Texas in the second round of the 1997 NCAA Tournament.



Beth Morgan is interviewed by ESPN's Nancy Lieberman following her 36-point performance against eighth-ranked Alabama in the 1997 NCAA East Regional semifinals in Columbia, S.C.

Notre Dame 87 • Alabama 71 (Regional Semifinal)

March 22, 1997 Frank McGuire Arena (Columbia, S.C.)

Notre Dame moved one step closer to college basketball's pinnacle — the NCAA Final Four — as the Irish used a 22-0 spurt over a 6:03 stretch in the second half and overcame a nine-point halftime deficit to beat second-seeded and seventh-ranked Alabama 87-71. The win, which moved Notre Dame into the regional final against George Washington , marked the first-ever 30-win season for the program as the Irish improved to 30-6. The win was also the 300th of head coach Muffet McGraw's 15-year career.

Beth Morgan set an East Region record with her career-high 36 points. In a one minute 53-second span, she scored 11 points and single-handily erased the nine-point Alabama lead (51-42) with 13:38 left in the contest. Morgan, who also grabbed a career and game-high 13 rebounds, hit three consecutive three-pointers to tie the game at 51-51 with 12:09 remaining. She finished the game hitting 13 of 22 shots from the field, including six of 10 from three-point range.

After the Tide grabbed a three-point lead 56-53 at the 10:10 mark, Katryna Gaither's two free throws pulled the Irish to within one 56-55. Sheila McMillen's hit back-to-back three-pointers which gave Notre Dame the lead for good as the Irish held Alabama scoreless for over five minutes and jumped out to a 20-point lead.

Gaither finished the game with 26 points and nine rebounds. McMillen's only points of the game were the ones scored on the three-pointers, but she also had six rebounds. Mollie Peirick dished off a game-high 11 assists in the game.

Notre Dame shot well from the field as the Irish hit on 59.3 percent of their shots, including 60.7 percent (17 of 28) in the second half. Alabama, meanwhile, shot just 30.7 percent (23 of 75) for the game and was just nine of 35 (25.7%) in the second half. The Irish also enjoyed a 47-37 advantage on the boards.

Shalonda Enis led Alabama in both scoring the rebounding as she tossed in 26 ponts and grabbed 10 rebounds.

		3-pt									
Notre Dame	FG-A	FG-A	FT-A	REB	PF	TP	A	TO	BK	ST	Min
Beth Morgan	13-22	6-10	4-4	0-13-13	1	36	2	5	0	0	36
Rosanne Bohman	3-5	0-0	0-2	1-4-5	3	6	2	5	1	1	33
Katryna Gaither	10-15	0-0	6-9	4-5-9	3	26	0	1	0	0	39
Mollie Peirick	0-2	0-0	5-6	1-3-4	3	5	11	2	0	1	28
Jeannine Augustin	3-6	0-0	0-2	0-3-3	4	6	1	6	0	1	27
Sheila McMillen	2-2	2-2	0-0	0-0-6	3	6	1	3	0	0	21
Christy Grady	0-0	0-0	0-0	0-0-0	0	0	0	0	0	0	1
Julie Henderson	0-0	0-0	0-0	0-1-1	1	0	0	0	0	1	7
Kari Hutchinson	1-2	0-0	0-0	0-1-1	1	2	1	0	0	0	8
TOTALS	32-54	8-12	15-23	7-40-47	19	87	18	23	1	4	200
		3-pt									
Alabama	FG-A	FG-A	FT-A	REB	PF	TP	A	TO	BK	ST	Min
Shalonda Enis	9-18	5-8	3-3	1-9-10	3	26	2	1	0	0	33
Yolanda Watkins	1-8	0-0	3-4	2-5-7	4	5	0	1	0	0	24
Dominque Canty	7-16	0-1	5-8	5-2-7	4	19	3	4	0	3	35

Alabama			41	30	71							
Notre Dame			32	55	87							
SCORE BY PER	IODS		1	2	F							
TOTALS	23-75	7-27	18-2	25	15-22-37	25	71	17	11	1	13	200
Kidada Holtzclaw	0-0	0-0	()-0	0-0-0) 0	0	0	0	0	0	1
Rebecca Baragry	1-7	1-4	()-0	0-1-1	4	3	3	0	0	2	21
Jennifer Teeple	0-1	0-0	()-0	0-0-0) 1	0	0	0	0	0	1
Pam Duncan	1-7	0-3	1	1-2	1-0-1	2	3	1	0	0	1	12
Tausha Mills	1-4	0-0	1	1-2	1-2-3	3 4	3	0	1	0	1	16
Latrich Jones	1-1	0-0	4	1-4	2-0-2	2 1	6	0	2	0	1	9
Leah Monteith	1-6	0-4	()-0	1-1-2	2 2	2	2	0	1	2	22
Brittney Ezell	1-7	1-7	1	1-2	0-0-0) 0	4	6	2	0	3	25

Notre Dame 62 • George Washington 52 (Regional Final)

March 24, 1997 Frank McGuire Arena (Columbia, S.C.)

Notre Dame left little doubt it was headed to the Final Four. Leading from the opening tip, the Irish beat fifth-seeded George Washington 62-52 to advance to the NCAA Final Four for the first time in school history. In a game between two unlikely East Regional finalists, Notre Dame, in just its second year as a member of the BIG EAST Conference, assured the league of having a team in the national semifinals for the third straight year.

Katryna Gaither, named MVP of the East Regional, scored 26 points and grabbed 16 rebounds to lead all scorers and rebounders as the Irish knocked off a higher seeded team for the third straight game.

Coach Muffet McGraw's team was in control right from the start and trailed only once in the contest. Beth Morgan, who finished with 15 points and six rebounds, nailed a three-pointer five seconds into the game and the Irish never looked back as they opened a 10-point lead and led 32-25 at the half.

Notre Dame, which had been shooting better than 50-percent throughout the tournament, hit just 36.4 percent from the field in the first half. The Irish defense, however, held the Colonials to 29.7-percent shooting in the first half. One of the team's leading scorer, center Tajama Abraham, was held to just four points at the intermission.

George Washington outscored Notre Dame 14-6 to open the second half and led for its first and only time, 39-38, with 11:37 to play in the contest when Lisa Cermignano nailed a 21-foot jumper. The Irish regained the lead 34 seconds later on a Gaither layup and never trailed again in the game outscoring George Washington 24-12 in the final 11:03.

Notre Dame finished the game shooting 41.8 percent from the field, while the Colonials hit just 31.4 percent (22-70) of their shots. George Washington also struggled from the free throw line making just 3 of its 10 attempts.

The Irish also had a decisive rebounding advantage outrebounding the Colonials 54-34. Mollie Peirick was Notre Dame's second leading rebounder in the contest with nine boards.

		3-pt									
Notre Dame	FG-A	FG-A	FT-A	REB	PF	TP	A	TO	BK	ST	Min
Beth Morgan	5-10	1-4	4-5	0-6-6	1	15	0	3	0	4	36
Rosanne Bohman	3-8	0-0	2-3	2-4-6	3	8	4	6	1	1	31
Katryna Gaither	10-18	0-0	5-8	6-10-16	2	25	1	2	0	0	36
Mollie Peirick	0-4	0-1	0-0	3-6-9	4	0	5	1	2	1	25
Jeannine Augustin	2-4	1-1	2-3	1-5-6	2	7	3	7	0	2	30
Sheila McMillen	3-7	1-3	0-0	0-4-4	0	7	2	4	0	0	28
Julie Henderson	0-3	0-0	0-0	0-2-2	3	0	0	1	0	0	8
Kari Hutchinson	0-1	0-0	0-0	1-0-1	0	0	0	0	0	0	6
TOTALS	23-55	3-9	13-19	14-39-53	15	62	15	24	3	8	200
		3-pt									
George Wash.	FG-A	FG-A	FT-A	REB	PF	TP	A	TO	BK	ST	Min
Lisa Cermignano	3-13	3-11	0-0	2-3-5	2	9	4	0	0	1	38
Noelia Gomez	7-13	0-0	1-2	2-4-6	5	15	2	4	0	1	34
Tajama Abraham	7-19	0-0	1-3	3-9-12	4	15	0	0	6	2	36
Chasity Myers	2-7	0-1	0-0	1-1-2	5	4	4	1	0	2	23
Colleen McCrea	1-7	0-1	0-3	0-1-1	1	2	7	5	0	5	35
Marlo Egleston	2-11	2-9	0-0	2-1-3	1	6	1	1	0	0	25
Tami McGlynn	0-0	0-0	1-2	1-0-1	1	1	0	0	0	0	2
Khadija Deas	0-0	0-0	0-0	0-0-0	0	0	0	1	0	1	7
TOTALS	22-70	5-22	3-10	12-22-34	19	52	18	13	6	12	200
SCORE BY PERI	ODS		1 2	2 F							
Notre Dame			32 30) 62							
George Washington			25 27	7 52							

Officials: Dennis DeMayo, Melissa Barlow, Frank Geiselman; Attendance: 2,678

NCAA Tournament Historv

Tennessee 80 · Notre Dame 66 (National Semifinal)

March 28, 1997 **Riverfront Coliseum (Cincinnati, Ohio)**

Notre Dame's storybook season and thrilling ride through the NCAA Tournament and into the Final Four came to an all too familiar ending as the Irish lost to eventual national champion Tennessee, 80-66 at Riverfront Coliseum in Cincinnati, Ohio before a sellout crowd of 16,714. For the 13th time in as many games and the second time this season, the Lady Vols were the victors.

Tennessee, the third seed in the Midwest Region, already had four national championships to its credit and was making its third straight Final Four appearance, reached its national semifinal contest against Notre Dame after upseting top-ranked Connecticut in the regional final.

The game marked the second meeting of the 1996-97 campaign between the two teams. The Irish and Lady Vols met previously in the semifinals of the Preseason Women's National Invitation Tournament as Tennessee earned a 13-point decision 72-59.

Behind the 31-point performance of sophomore Chamique Holdsclaw, the Lady Vols were able to hold off the Irish for the victory. Holdsclaw shot 13 of 25 for the game, including hitting eight of 12 field goal attempts in the second half.

Both teams shot poorly in the first half as the Irish hit just 34.5 percent (10 for 29) from the field, while the Lady Vols made only 11 of 34 shots for 32.4 percent accuracy. Notre Dame led only once in the contest (2-0 at 18:37) and trailed by just one at the half, 29-28

After falling behind by eight to start the second half, Notre Dame closed to within 45-43 on a Beth Morgan three-pointer with 10:51 left to play in the game. Tennessee, however, answered with a 21-9 burst that put the game away. In the run, Holdsclaw scored eight points, while freshman Kyra Elzy finished with 14 points and nine rebounds.

Turnovers proved costly for the Irish who committed 23 for the game. The Lady Vols capitalized on those mistakes scoring 21 points off of turnovers.

In her final performance in a Notre Dame uniform, Katryna Gaither recorded her 41st career double double as she scored 28 points and grabbed a game-high 13 rebounds. Morgan was the only other Notre Dame player in double figures with 18 points.

The Irish finished the season with a 31-7 record, the most wins and best winning percentage in school history.

		3-pt									
Notre Dame	FG-A	FG-A	FT-A	REB	PF	TP	A	TO	BK	ST	Min
Beth Morgan	6-21	4-8	2-4	1-2-3	3	18	2	3	0	4	35
Rosanne Bohman	2-4	0-0	2-2	2-2-4	2	6	3	3	0	0	36
Katryna Gaither	10-15	0-0	8-8	4-9-13	4	28	1	4	0	0	37
Mollie Peirick	3-8	1-4	0-0	1-4-5	3	7	4	7	1	2	34
Jeannine Augustin	1-3	0-0	0-0	0-1-1	3	2	4	5	0	2	25
Sheila McMillen	1-5	1-4	0-0	0-0-0	3	3	0	0	0	0	26
Julie Henderson	1-1	0-0	0-0	1-1-2	0	2	0	1	0	0	5
Kari Hutchinson	0-0	0-0	0-0	0-0-0	0	0	1	0	0	0	2
TOTALS	24-57	6-16	12-14	11-23-34	18	66	15	23	1	8	200
		3-pt									
Tennessee	FG-A	FG-A	FT-A	REB	PF	TP	A	то	BK	ST	Min
Chamique Holdsclaw	13-25	0-1	5-6	2-3-5	2	31	3	2	2	4	36
Abby Conklin	4-5	3-4	0-0	1-2-3	3	11	0	0	0	0	17
Pashen Thompson	3-4	0-0	0-1	6-3-9	3	6	0	1	0	1	36
Kyra Elzy	4-10	0-0	6-8	2-7-9	2	14	1	2	0	5	26
Kellie Jolly	1-10	0-2	4-4	0-4-4	1	6	9	2	0	2	36
Niya Butts	1-3	0-0	0-0	1-0-1	2	2	0	1	0	0	5
Tiffani Johnson	3-7	0-0	0-2	3-4-7	3	6	0	1	1	2	28
Misty Green	1-7	1-4	0-0	2-0-2	0	3	0	1	0	0	10
Brynea Laxton	0-0	0-0	0-0	1-0-1	0	0	0	2	0	1	5
LaShonda Stephens	0-0	0-0	1-2	1-0-1	0	1	0	0	0	0	1
TOTALS	30-71	4-11	16-23	20-23-43	17	80	13	12	3	15	200
SCORE BY PERIC	DDS		1 2	F							
Notre Dame			28 38	66							
Tennessee			29 51	80							

Officials: John Morningstar, Scott Yarbrough, Judy Schneider; Attendance: 16,714



1998 NCAA Tournament

Notre Dame 78 · SMS 64 (First Round)

March 13, 1998 **Lubbock Municipal Coliseum** (Lubbock, Texas)

For the third straight year, Notre Dame was playing its first-round NCAA Tournament game in the state of Texas. And

for the second time in three years, the Irish were playing in Lubbock, Texas. In 1996, the Lubbock Municipal Coliseum was the site of Notre Dame's first-ever NCAA Tournament win when the Irish beat in-state rival Purdue.

Entering the 1998 tournament as the ninth seed in the Midwest Region, the Irish advanced to the second round for the third consecutive season with a 78-64 victory over eighth-seeded Southwest Missouri State. The win improved Notre Dame's NCAA tournament record to 5-1 in the state of Texas, including four straight wins.

Four of Notre Dame's five starters scored in double figures as the Irish shot 51.7 percent from the field for the game while holding the Lady Bears to just 39.6 field goal accuracy and forcing 25 turnovers.

Notre Dame trailed just once in the contest and held a double-digit lead for a majority of the contest.

Freshman Ruth Riley posted game-highs of 21 points and nine rebounds, while junior guard Sheila McMillen scored 13 points on the strength of three three-point field goals. Senior Mollie Peirick added 12 points and nine assists, while another rookie, Kelley Siemon, has 12 points and six rebounds.

Sophomore Niele Ivey was the only Irish starter not in double figures as she chipped in nine points, but made a game-high seven steals (the second most in an NCAA Midwest Region first or second round game).

Southwest Missouri State had four players in double figures and were led by freshman guard Jackie Stiles (15 points).

		3-pt										
Notre Dame	FG-A	FG-A	FT-A	REB	PF	TP	A	TO	BK	ST	Min	
Mollie Peirick	3-7	1-3	5-6	1-2-3	4	12	9	7	1	1	33	
Kelley Siemon	5-8	0-0	2-4	3-3-6	2	12	1	4	0	3	26	
Ruth Riley	10-16	0-0	1-1	4-5-9	4	21	0	2	4	2	24	
Sheila McMillen	4-14	3-6	2-2	0-2-2	1	13	0	1	0	2	32	
Niele Ivey	3-4	0-0	3-4	0-3-3	3	9	3	5	0	7	28	
Danielle Green	3-6	0-0	1-4	1-1-2	2	7	2	2	0	2	23	
Julie Henderson	0-0	0-0	0-0	0-0-0	0	0	0	0	0	0	1	
Mary Leffers	0-0	0-0	0-0	0-0-0	0	0	0	0	0	0	1	
Diana Braendly	2-3	0-0	0-0	2-3-5	1	4	0	2	2	2	14	
Imani Dunbar	0-0	0-0	0-0	0-0-0	0	0	0	0	0	0	1	
Kari Hutchinson	0-0	0-0	0-0	0-2-2	2	0	1	1	1	1	17	
TOTALS	30-58	4-9	14-21	12-23-35	19	78	16	25	8	20	200	
		3-pt										
SMS	FG-A	FG-A	FT-A	REB	PF	TP	A	TO	BK	ST	Min	
Sarah Singer	1-2	0-1	4-4	1-3-4	1	6	4	2	0	3	31	
Lisa Davies	4-9	0-0	6-6	3-5-8	5	14	0	2	0	3	24	
Roshonda Reed	6-14	0-0	1-2	2-3-5	1	13	2	4	0	2	35	
Jackie Stiles	5-8	1-1	4-6	1-2-3	5	15	3	8	0	2	34	
Yen Quach	0-2	0-1	0-0	0-1-1	1	0	1	1	0	1	11	
Kimberly McDowell	0-3	0-0	0-1	2-1-3	2	0	0	2	3	1	18	
Shannon Gage	0-0	0-0	0-0	0-0-0	0	0	0	0	0	0	7	
Jamie Bartlett	4-12	4-10	2-2	0-2-2	1	14	2	1	0	0	24	
Melody Campbell	0-0	0-0	0-0	0-1-1	3	0	1	3	0	0	4	
Kenya Tuttle	0-0	0-0	0-0	0-0-0	0	0	0	0	0	0	1	
Carly Deer	1-2	0-0	0-0	0-1-1	1	2	0	1	0	1	8	
Rachel Johnson	0-1	0-0	0-0	0-0-0	0	0	0	1	0	0	3	
TOTALS	21-53	5-13	17-21	11-20-31	20	64	13	25	3	13	200	
SCORE BY PERI	ODS		1 2	2 F								
Notre Dame			38 40) 78								
Southwest Missouri St	ate		25 39	9 64								
Officials: Lawson Newt	on, Carla F	ujimoto,	Brian Mik	kelson; Attend	lance	: 8,1	74					

Notre Dame 74 • Texas Tech 59 (Second Round) March 15, 1998

Lubbock Municipal Coliseum (Lubbock, Texas)

Notre Dame played spoiler for the second straight year as the Irish produced one of the biggest upsets of the 1998 NCAA Tournament by beating top-seeded and fifth-ranked Texas Tech 74-59 on the Lady Raiders' homecourt to advance to the Sweet 16 for the second consecutive year.

It was the second-ever meeting between the two schools. Two years previous, the two teams met in the second round of the '96 NCAA Tournament as the Lady Raiders eliminated the Irish 82-67.

This time, however, Notre Dame would not be denied. Before a hostile crowd of 8,174, Coach Muffet McGraw's squad, despite trailing by three at halftime (29-26) and playing most of the first half without the services of freshman Ruth Riley who picked up two fouls in the first 47 seconds of the game, did not lose its composure. The Irish used runs of 9-0 and 12-0 in the second half and shot 62.1 percent from the field (18-29) to outscore Texas Tech 48-30 in the final 20 minutes of the contest.

The Irish turned in a stellar defensive performance as they held the Lady Raiders to just 33.3 percent accuracy for the game, while holding Texas Tech to just 10 second half field goals (10-37 for 27.0 percent).

For the second straight game, Riley led the Irish in both scoring and rebounding as she finished with a game-high 23 points (all in the second half) and grabbed a team-best eight boards.

Texas Tech led 36-30 after Julie Lake connected on a three-point goal with 17:04 remaining. The Irish responded with nine consecutive points — seven by Riley — to take a 39-36 lead.

Notre Dame took the lead for good when junior guard Sheila McMillen connected on two free throws with 8:53 remaining to give the Irish a 45-44 advantage. That was the start of a 12-0 Irish spurt over the next 2:20 that gave Notre Dame a 55-44 lead. The Lady Raiders drew no closer than nine points the rest of the way.

McMillen and Kelley Siemon were the only other Irish players in double figures, netting 13 points and 10 points, respectively. Mollie Peirick finished with a gamehigh 11 assists.

The victory over fifth-ranked Texas Tech marked the highest-ranked opponent Notre Dame had beaten in the 21-year history of the program and enabled Notre Dame to join a list of eight other teams that advanced to both the 1997 and 1998 Regional Semifinals.

		3-pt									
Notre Dame	FG-A	FG-A	FT-A	REB	PF	TP	A	TO	BK	ST	MP
Niele Ivey	3-5	1-1	0-0	1-3-4	2	7	4	4	0	5	31
Kelley Siemon	4-7	0-0	2-2	0-7-7	5	10	1	6	0	0	23
Ruth Riley	9-12	0-0	5-5	0-3-3	1	23	0	1	1	1	21
Mollie Peirick	1-6	0-4	0-0	1-5-6	2	2	11	6	0	1	34
Sheila McMillen	4-7	1-4	4-5	0-3-3	1	13	2	2	0	0	31
Danielle Green	3-8	0-0	0-0	1-1-2	1	6	0	1	0	4	24
Julie Henderson	1-5	0-0	2-2	1-0-1	3	4	1	0	0	1	14
Diana Braendly	3-5	0-0	3-5	1-6-7	4	9	1	1	3	1	18
Imani Dunbar	0-1	0-1	0-0	0-0-0	0	0	0	0	0	0	1
Kari Hutchinson	0-0	0-0	0-0	0-0-0	0	0	0	0	0	0	1
Meaghan Leahy	0-0	0-0	0-0	0-1-1	0	0	0	0	0	0	2
TOTALS	28-56	2-10	16-19	5-29-34	19	74	20	21	4	14	200
		3-pt									
Texas Tech	FG-A	FG-A	FT-A	REB	PF	TP	A	TO	BK	ST	MP
Rene Hanebutt	1-8	0-7	2-2	3-1-4	2	4	4	3	0	5	36
Alicia Thompson	7-20	0-0	3-6	4-5-9	4	17	0	0	0	0	35
Angie Braziel	0.0								~		
	3-8	0-0	5-6	4-4-8	4	11	1	2	1	2	21
Melinda Schmuker	3-8 1-4	0-0 1-4	5-6 0-0	4-4-8 0-1-1	4 0	11 3	1 5	2 1		2 1	21 30
Melinda Schmuker Julie Lake					•		-	-	1	-	
	1-4	1-4	0-0	0-1-1	0	3	5	1	1 0	1	30
Julie Lake	1-4 4-14	1-4 2-5	0-0 2-2	0-1-1 2-1-3	0 0	3 12	5 2	1 7	1 0 0	1 0	30 38
Julie Lake Katrisa O'Neal	1-4 4-14 1-3	1-4 2-5 0-1	0-0 2-2 1-2	0-1-1 2-1-3 0-1-1	0 0 3	3 12 3	5 2 4	1 7 3	1 0 0 0	1 0 1	30 38 12
Julie Lake Katrisa O'Neal Cara Gibbs	1-4 4-14 1-3 4-5	1-4 2-5 0-1 0-0	0-0 2-2 1-2 1-2	0-1-1 2-1-3 0-1-1 3-4-7	0 0 3 0	3 12 3 9	5 2 4 1	1 7 3 4	1 0 0 0 0	1 0 1 1	30 38 12 19
Julie Lake Katrisa O'Neal Cara Gibbs Keitha Dickerson	1-4 4-14 1-3 4-5 0-1 21-63	1-4 2-5 0-1 0-0 0-0	0-0 2-2 1-2 1-2 0-2	0-1-1 2-1-3 0-1-1 3-4-7 0-2-2	0 0 3 0 2	3 12 3 9 0	5 2 4 1 0	1 7 3 4 0	1 0 0 0 0 0 0	1 0 1 1 0	30 38 12 19 9
Julie Lake Katrisa O'Neal Cara Gibbs Keitha Dickerson TOTALS	1-4 4-14 1-3 4-5 0-1 21-63	1-4 2-5 0-1 0-0 0-0	0-0 2-2 1-2 1-2 0-2 14-22	0-1-1 2-1-3 0-1-1 3-4-7 0-2-2 16-20-36 F	0 0 3 0 2	3 12 3 9 0	5 2 4 1 0	1 7 3 4 0	1 0 0 0 0 0 0	1 0 1 1 0	30 38 12 19 9

Officials: Eric Larson, Carla Fujimoto, Anita Miles; Attendance: 8,174

Purdue 70 • Notre Dame 65 (Regional Semifinal)

March 21, 1998

Lubbock Municipal Coliseum (Lubbock, Texas)

Notre Dame's Midwest Regional semifinal contest against fourth-seeded Purdue marked the second meeting of the season between the two teams. Both teams entered the game with identical 22-9 records and the Boilermakers were looking to avenge a 77-71 loss they suffered to the Irish at the Joyce Center in early December.

Entering the game, Purdue held a 7-2 advantage in the series. The Lubbock Coliseum was the site of Notre Dame's first-ever win against Purdue in 1996 when the Irish upset the Boilermakers 73-60 in the first round of the NCAA Tournament.

For much of the game it looked like Notre Dame was going to make it two straight to capture its third win over its instate rival in the last four meetings, as the Irish held a 16-point lead (56-40) with 13:21 remaining the contest. A 22-5 run, however, by Purdue over a nine-minute stretch thwarted Notre Dame's bid to earn an appearance in a regional final for the second straight year.

The Boilermakers led for the first time in the contest with 4:13 in regulation when Ukari Figgs nailed a jumper which put Purdue up for good 62-61.

Purdue's Stephanie White, who was held to just five points in the early December matchup between the two teams, scored 22 points and grabbed nine rebounds to lead four Boilermakers in double figures. Figgs had 15 points, while Camille Cooper and Tiffany Young tossed in 14 and 11 points, respectively.

Notre Dame's Sheila McMillen, an AAU teammate of White's in high school, also finished with 22 points. She had 19 in the first half in helping Notre Dame build a 42-30 halftime advantage.

The Irish were dominant in the first 20 minutes of the contest hitting 50.0 percent of their shots and 87.5 percent of their free throws. In the second half, Notre Dame was its own worst enemy, making just nine of 27 attempts from the field (33.3 percent) and committing 13 turnovers.

Niele Ivey and Ruth Riley were the only Irish players in double figures with 12 and 10 points, respectively.


Notre Dame, which held a 42-34 advantage on the boards, was led by freshman Kelley Siemon who had a game-high and personal best 13 boards.

The Irish closed out their season with a 22-10 record, its fifth consecutive 20-win campaign, and finished 17th in the final USA Today/ESPN Coaches Poll.



Notre Dame's second-round upset of top-seeded Texas Tech in Lubbock, Texas, in 1998 produced an exhilarating moment for Irish players.

NCAA Tournament Historv



MIDWEST REGIONAL + LUBBOCK MUNICIPAL COLISEUM LUBBOCK, TEXAS MARCH 21 & 23, 1998 - \$5.00

	:	3-pt									
Notre Dame	FG-A	FG-A	FT-A	REB	PF	TP	A	TO	В	ST	MP
Niele Ivey	4-6	1-3	3-4	2-2-4	4	12	3	1	0	2	31
Kelley Siemon	2-8	0-0	0-2	4-9-13	2	4	1	3	0	1	33
Ruth Riley	4-6	0-0	2-2	3-2-5	5	10	1	4	4	0	17
Mollie Peirick	2-12	1-5	0-0	0-3-3	3	5	8	5	2	3	35
Sheila McMillen	7-13	6-10	2-2	1-3-4	3	22	2	0	0	2	37
Danielle Green	3-5	0-0	2-3	0-2-2	2	8	1	4	0	0	17
Julie Henderson	0-0	0-0	0-0	1-1-2	0	0	0	2	1	0	9
Diana Braendly	1-6	0-0	0-0	1-2-3	4	2	1	1	1	0	11
Kari Hutchinson	1-1	0-0	0-0	0-2-2	2	2	0	1	0	0	10
TOTALS	24-57	8-18	9-13	13-29-42	23	65	17	22	8	8	200
		3-pt									
Purdue	FG-A	FG-A	FT-A	REB	PF	TP	A	то	BK	ST	Min
Stephanie White	7-16	2-4	6-7	4-5-9	3	22	6	3	0	6	40
Michelle Duhart	0-0	0-0	1-4	1-2-3	3	1	0	0	0	0	25
Mackenzie Curless	2-6	0-0	0-0	0-3-3	0	4	0	1	0	0	24
Ukari Figgs	5-10	1-5	4-6	0-4-4	2	15	4	3	0	2	39
Tiffany Young	4-11	2-4	1-3	1-1-2	0	11	1	1	0	1	26
Candi Crawford	0-0	0-0	0-0	0-0-0	0	0	0	0	0	0	3
Katie Douglas	0-3	0-0	3-4	2-1-3	2	3	3	3	0	1	15
Rachel Johnson	0-1	0-0	0-0	0-0-0	0	0	0	1	0	0	3
TOTALS	23-55	5-13	19-35	12-22-34	13	70	14	12	2	11	200
SCORE BY PERIO	ODS		1 2	F							
N											
Notre Dame			42 23	65							

Officials: Mary Whatford, Kim Balque, Charles Gonzalez; Attendance: 7,823

1999 NCAA Tournament

Notre Dame 61 • Saint Mary's (Calif.) 57 (First Round)

March 13, 1999 **Pete Maravich Assembly Center** (Baton Rouge, La.)

Despite being ranked in the Top 10 for a school-record

16 consecutive weeks, Notre Dame found itself on the road in Baton Rouge, La., for the first and second rounds of the NCAA Tournament. The Irish, making their fourth consecutive NCAA appearance, earned their highest seed ever in six berths as the number-five seed in the West Regional.

Notre Dame, which reached the 20-win plateau in 1998-99 faster than any other Irish team, was without the services of starting point guard. Ivey, a junior, was averaging double figures and was leading the team in assists and steals, before tearing her left anterior cruciate ligament (ACL) in Notre Dame's win over Rutgers in the semifinals of the BIG EAST Tournament.

Ivey's loss proved significant as the Irish offense, which averaged 81.0 ppg. during the campaign, was held to its lowest point total of the season. Notre Dame escaped with a 61-57 victory in its first-ever meeting with Saint Mary's to advance to the second round. Coach Muffet McGraw's team, which trailed by five points with 2:22 left in the game, used an 11-2 run at the end of the contest to escape with the four-point win over the 12th-seeded Gaels.

Saint Mary's, which was making its first NCAA tournament appearance, led 55-50 before the Irish outscored the Gaels 9-2 in the game's final two minutes. Notre Dame owned a 27-18 lead at intermission and was up by double figures early in the second half, but Saint Mary's came back from an 11-point deficit with 14 minutes remaining to grab its first lead of the game on Stacey Berg's three-pointer with five minutes to play.

After the Gaels built the five-point lead, Kelley Siemon cut the deficit to 55-52 with two free throws. Senior Sheila McMillen, the school's career three-point leader, hit her third three-pointer of the contest, when she nailed a jumper from the right baseline.

Notre Dame made four of its six free-throw attempts in the final minute to seal the victory as the Irish advanced to the second round for the fourth consecutive year. Despite shooting just 36.2 percent from the field, their second worst shooting effort of the season, the Irish had three players in double figures. Ruth Riley had game highs of 16 points and seven rebounds, while McMillen added 15 and Danielle Green tossed in 12. Tracey Morris led the Gaels as she scored 15 points.

	3-pt									
FG-A	FG-A	FT-A	REB	PF	TP	A	TO	В	ST	MP
3-3	2-2	0-0	2-3-5	5	8	0	2	1	2	27
4-10	0-0	0-5	1-3-4	0	8	1	4	0	3	28
6-15	0-2	3-4	4-2-6	2	15	3	1	0	0	34
3-8	0-1	2-2	0-2-2	5	8	5	2	0	2	32
1-6	1-6	0-0	0-2-2	1	3	0	5	0	0	29
1-3	0-1	0-0	0-0-0	3	2	1	1	0	0	15
1-3	0-0	0-0	0-2-2	4	2	0	0	0	1	7
0-0	0-0	0-1	0-0-0	0	0	0	0	0	0	1
0-0	0-0	0-0	0-0-0	0	0	1	0	0	0	3
4-9	0-0	3-3	3-3-6	3	0	4	0	0	3	11
23-57	3-12	8-15	12-24-36	22	57	11	19	1	8	200
	3-pt									
FG-A	FG-A	FT-A	REB	PF	TP	A	TO	BK	ST	Min
5-13	3-9	2-2	2-3-5	0	15	0	3	0	0	39
1-3	0-0	7-9	2-2-4	3	9	0	0	0	0	25
5-6	0-0	6-9	2-5-7	4	16	1	3	1	1	29
1-7	1-4	2-2	0-2-2	1	5	7	4	0	3	38
3-11	0-0	6-8	2-3-5	3	12	0	3	0	3	29
2-3	0-0	0-0	0-4-4	0	4	0	3	9	9	16
0-2	0-0	0-0	0-2-2	3	0	0	2	0	0	16
0-1	0-0	0-0	0-0-0	1	0	0	0	0	0	1
0-1	0-0	0-0	1-1-2	2	0	0	0	0	1	7
21-53	5-13	17-21	11-20-31	20	61	13	25	3	13	200
ODS		1 2	F							
		18 39	57							
		27 34	61							
	333 410 615 388 1-6 1-3 1-3 0-0 0-00 49 23-57 FG-A 5-13 5-66 1-7 3-11 2-3 0-2 0-1 0-1 21-53	FG-A FG-A 33 2-2 410 0-0 6-15 0-2 3.8 0-1 1-6 1-6 1-3 0-0 0.0 0-0 0.0 0-0 0.0 0-0 0.0 0-0 0.0 0-0 0.0 0-0 0.0 0-0 0.0 0-0 4.9 0-0 23-57 3-12 FG-A FG-A 5-13 3-9 1-3 0-0 5-6 0-0 1-7 1-4 3-11 0-0 2-3 0-0 0-2 0-0 0-1 0-0 0-1 0-0 0-1 0-0 0-1 0-0 0-1 0-0 0-1 0-0 0-1 0-0 0-1 0-0	FG-A FG-A FT-A 3-3 2-2 0-0 4-10 0-0 0-5 6-15 0-2 3-4 3-8 0-1 2-2 1-6 1-6 0-0 1-3 0-1 0-0 1-3 0-1 0-0 1-3 0-0 0-1 0-0 0-0 0-1 0-0 0-0 0-1 0-0 0-0 0-1 0-0 0-0 0-1 0-0 0-0 0-1 0-0 0-0 0-1 0-0 0-0 0-1 0-0 0-0 0-1 0-0 0-0 0-1 1-3 0-0 7-9 5-6 0-0 6-9 1-7 1-4 2-2 3-11 0-0 0-0 0-2 0-0 0-0 0-1 0-0 0-0 0-1 0-0 0-0 <td>FG-A FG-A FT-A REB 3:3 2:2 0:0 2.3:5 4:10 0:0 0.5 1.3:4 6:15 0:2 3:4 4.4:2 3:8 0:1 2:2 0.0:2 1:6 0:4 2:2 0.2:2 1:6 0:4 0:4 0:4 3:8 0:1 2:2 0.2:2 1:6 1:6 0:0 0.0:2 1:6 0:4 0:40 0:40 0:0 0:0 0:0 0:0 0:0 0:0 0:0 0:0 0:0 0:0 0:0 0:0 0:0 0:0 0:0 0:0 0:0 3:3 3:3 3:3 0:0 5:1 3:3 2:2 2:3:5 1:3 0:0 7:9 2:24 3:5 1:4 2:2 0:2:2 1:1:2 1:7 1:4 2:2 0:2:2</td> <td>FG-A FG-A FT-A REB PF 33 2-2 0-0 2.3-5 5 410 0-0 0.5 1.3.4 0 6-15 0-2 3.4 4.42-6 2 3.8 0.1 2.2 0.23.5 5 1.6 1.0 0.0 0.22 5 1.6 1.6 0.0 0.22 1 1.3 0.1 0.0 0.00 3 0.4 0.0 0.0 0.22 4 0.4 0.0 0.0 0.22 4 0.4 0.0 0.1 0.00 0 0.40 0.0 0.1 0.00 0 0.40 0.40 0.1 0.00 0 0.40 0.40 0.40 0.4 0 0.40 0.40 0.4 0.4 0 1.3 0.40 7.9 2.24 3 1.4 2.2</td> <td>FG-A FG-A FT-A REB PF TP 3.3 2.2 0.0 2.35 5 8 4.10 0.0 0.5 1.344 0 8 6.15 0.2 3.4 4.266 2 15 3.8 0.1 2.2 0.22.2 5 8 1.6 0.0 0.22.2 1 3 1.4 0.1 0.0 0.22.2 1 3 1.4 0.1 0.0 0.22.2 1 3 1.4 0.1 0.0 0.22.2 4 0 0.0 0.0 0.0 0.22.2 4 0 0.0 0.0 0.0 0.0 0.0 0 0 0.0 0.0 0.0 0.0 0.0 0 0 1.23 3.0 2.2 2.3 0 15 15 1.4 2.2 0.22.7 1 5 3</td> <td>FG-A FG-A FT-A REB PF TP A 3:3 2:2 0:0 2:3:5 5 8 0 4:10 0:0 0:5 1:3:4 0 8 1 6:15 0:2 3:4 4:2:6 2 1:5 3 3:8 0:1 2:2 0:2:2 5 8 5 1:6 1:6 0:0 0:2:2 1 3 0 1:3 0:1 0:0 0:0:0 3 2 1 1:4 0:0 0:0:0 0:0:0 3 2 1 0:0 0:0:0 0:0:0 0:0:0 0 1 0 1 0:0 0:0:0 0:0:0 0:0:0 0:0:0 1 1 1 1 1:4 0:0 3:3 3:3:6 3 1 0 0 1:5 0:0 7 2:4:4 3 9 0 <</td> <td>FG-A FT-A REB PF TP A TO 3:3 2.2 0.0 2.3:5 5 8 0 2 4:10 0.0 0.5 1.3:4 0 8 1 4 6:15 0.2 3.4 442.6 2 15 3 1 3:8 0.1 2.2 0.2:2 5 8 5 2 1:6 0.2 0.0 0.0:2 1 3 0 5 1:3 0.1 0.0:0 0.0:0 3 2 1 1 1:3 0.0 0.0:0 0.0:0 0</td> <td>FG-A FT-A REB PF TP A TO B 3:3 2:2 0:0 2:3:5 5 8 0 2 1 4:10 0:0 0:5 1:3:4 0 8 1 4 0 6:15 0:2 3:4 4:2:6 2 15 3 1 0 3:8 0:1 2:2 0:2:2 1 3 0 5 0 1:6 0:0 0:0:2 1 3 0 5 0 1:3 0:1 0:0 0:0:0 3 2 1 1 0 0:0 0:0 0:0 0:0 0<td>FG-A FT-A REB PF TP A TO B ST 33 2-2 0-0 23:5 5 8 0 2 1 2 410 0-0 0.5 1.3:4 0 8 1 4 0 3 6:15 0-2 3:4 4:2:6 2 15 3 1 0 0 0 3:8 0.1 2:2 0:2:2 1 3 0 5 0 2 0 2 0<!--</td--></td></td>	FG-A FG-A FT-A REB 3:3 2:2 0:0 2.3:5 4:10 0:0 0.5 1.3:4 6:15 0:2 3:4 4.4:2 3:8 0:1 2:2 0.0:2 1:6 0:4 2:2 0.2:2 1:6 0:4 0:4 0:4 3:8 0:1 2:2 0.2:2 1:6 1:6 0:0 0.0:2 1:6 0:4 0:40 0:40 0:0 0:0 0:0 0:0 0:0 0:0 0:0 0:0 0:0 0:0 0:0 0:0 0:0 0:0 0:0 0:0 0:0 3:3 3:3 3:3 0:0 5:1 3:3 2:2 2:3:5 1:3 0:0 7:9 2:24 3:5 1:4 2:2 0:2:2 1:1:2 1:7 1:4 2:2 0:2:2	FG-A FG-A FT-A REB PF 33 2-2 0-0 2.3-5 5 410 0-0 0.5 1.3.4 0 6-15 0-2 3.4 4.42-6 2 3.8 0.1 2.2 0.23.5 5 1.6 1.0 0.0 0.22 5 1.6 1.6 0.0 0.22 1 1.3 0.1 0.0 0.00 3 0.4 0.0 0.0 0.22 4 0.4 0.0 0.0 0.22 4 0.4 0.0 0.1 0.00 0 0.40 0.0 0.1 0.00 0 0.40 0.40 0.1 0.00 0 0.40 0.40 0.40 0.4 0 0.40 0.40 0.4 0.4 0 1.3 0.40 7.9 2.24 3 1.4 2.2	FG-A FG-A FT-A REB PF TP 3.3 2.2 0.0 2.35 5 8 4.10 0.0 0.5 1.344 0 8 6.15 0.2 3.4 4.266 2 15 3.8 0.1 2.2 0.22.2 5 8 1.6 0.0 0.22.2 1 3 1.4 0.1 0.0 0.22.2 1 3 1.4 0.1 0.0 0.22.2 1 3 1.4 0.1 0.0 0.22.2 4 0 0.0 0.0 0.0 0.22.2 4 0 0.0 0.0 0.0 0.0 0.0 0 0 0.0 0.0 0.0 0.0 0.0 0 0 1.23 3.0 2.2 2.3 0 15 15 1.4 2.2 0.22.7 1 5 3	FG-A FG-A FT-A REB PF TP A 3:3 2:2 0:0 2:3:5 5 8 0 4:10 0:0 0:5 1:3:4 0 8 1 6:15 0:2 3:4 4:2:6 2 1:5 3 3:8 0:1 2:2 0:2:2 5 8 5 1:6 1:6 0:0 0:2:2 1 3 0 1:3 0:1 0:0 0:0:0 3 2 1 1:4 0:0 0:0:0 0:0:0 3 2 1 0:0 0:0:0 0:0:0 0:0:0 0 1 0 1 0:0 0:0:0 0:0:0 0:0:0 0:0:0 1 1 1 1 1:4 0:0 3:3 3:3:6 3 1 0 0 1:5 0:0 7 2:4:4 3 9 0 <	FG-A FT-A REB PF TP A TO 3:3 2.2 0.0 2.3:5 5 8 0 2 4:10 0.0 0.5 1.3:4 0 8 1 4 6:15 0.2 3.4 442.6 2 15 3 1 3:8 0.1 2.2 0.2:2 5 8 5 2 1:6 0.2 0.0 0.0:2 1 3 0 5 1:3 0.1 0.0:0 0.0:0 3 2 1 1 1:3 0.0 0.0:0 0.0:0 0	FG-A FT-A REB PF TP A TO B 3:3 2:2 0:0 2:3:5 5 8 0 2 1 4:10 0:0 0:5 1:3:4 0 8 1 4 0 6:15 0:2 3:4 4:2:6 2 15 3 1 0 3:8 0:1 2:2 0:2:2 1 3 0 5 0 1:6 0:0 0:0:2 1 3 0 5 0 1:3 0:1 0:0 0:0:0 3 2 1 1 0 0:0 0:0 0:0 0:0 0 <td>FG-A FT-A REB PF TP A TO B ST 33 2-2 0-0 23:5 5 8 0 2 1 2 410 0-0 0.5 1.3:4 0 8 1 4 0 3 6:15 0-2 3:4 4:2:6 2 15 3 1 0 0 0 3:8 0.1 2:2 0:2:2 1 3 0 5 0 2 0 2 0<!--</td--></td>	FG-A FT-A REB PF TP A TO B ST 33 2-2 0-0 23:5 5 8 0 2 1 2 410 0-0 0.5 1.3:4 0 8 1 4 0 3 6:15 0-2 3:4 4:2:6 2 15 3 1 0 0 0 3:8 0.1 2:2 0:2:2 1 3 0 5 0 2 0 2 0 </td

Officials: Richard Moreno, Bryan Enterline, Paula Rodriguez; Attendance: 2,746

1KD

LSU 74 • Notre Dame 64 (Second Round)

March 15, 1999

Pete Maravich Assembly Center (Baton Rouge, La.)

Seemingly on its way to a third consecutive appearance in the NCAA Sweet Sixteen, Notre Dame's high-scoring offense stumbled in the final eight minutes of its matchup with fourth-seeded and 21st-ranked LSU. Leading 59-51 with 8:32 remaining in the contest, the Irish managed just two field goals and a free throw as LSU outscored the Irish 23-5 en route to the 74-64 second-round victory.

Notre Dame, which shot 55.3 percent from the field in the contest and 59.1 percent in the second half, committed 29 turnovers in the contest. The Irish, however, managed just 47 field-goal attempts. Notre Dame's defense held the Tigers to 40.4 percent shooting for the game and forced 16 turnovers, but LSU came up with big plays in the final minutes of the contest to earn its first-ever appearance in a regional semifinal.

Notre Dame trailed 38-32 at halftime, but went on a 10-0 run to start the second half as the Irish opened up a four-point advantage with 15:28 left in the contest on Ruth Riley's basket. LSU point guard Latasha Dorsey, who scored 15 of her game-high 24 points in the second half, knotted the contest at 45-45 with 13:34 remaining with a three-pointer from the top of the key.

Following Dorsey's basket, the Irish outscored LSU 14-5 to open up the eight-point lead with just over eight minutes remaining in the game. Riley, who led the Irish with 20 points and a game-high 10 rebounds, had seven points in the run. After Riley's basket, LSU mounted its comeback with a 15-3 run that opened up a four-point advantage with just under two points to play. Notre Dame managed just one field goal and a free throw in a seven-minute span. The 10-point margin of victory for the Tigers was their largest lead of the contest.

In addition to Riley, Danielle Green and Kelley Siemon finished in double figures with 19 and 10 points, respectively. Sheila McMillen, playing her final game in an Irish uniform, had nine points.

Notre Dame's 26-5 record was its best in terms of winning percentage (.839).

		3-pt									
Notre Dame	FG-A	FG-A	FT-A	REB	PF	TP	A	TO	В	ST	MP
Sheila McMillen	3-8	3-8	0-0	0-4-4	4	9	0	3	1	1	40
Kelley Siemon	4-6	0-0	2-4	1-4-5	5	10	1	2	0	0	28
Ruth Riley	8-10	0-0	4-5	1-9-10	3	20	4	7	3	2	36
Sherisha Hills	0-3	0-2	1-2	0-1-1	2	1	6	8	0	3	33
Danielle Green	9-15	0-1	1-2	0-3-3	2	19	2	3	0	0	38
Ericka Haney	2-5	0-0	1-2	2-4-6	2	5	0	1	0	2	20
Julie Henderson	0-0	0-0	0-0	0-0-0	0	0	0	0	0	0	4
Imani Dunbar	0-0	0-0	0-0	0-0-0	1	0	0	0	0	0	1
TOTALS	26-47	3-11	9-15	4-30-34	19	64	13	27	4	8	200
		3-pt									
LSU	FG-A	FG-A	FT-A	REB	PF	TP	A	TO	BK	ST	Min
April Brown	3-10	2-3	4-4	2-2-4	0	12	2	1	0	0	39
Katrina Hibbert	6-13	1-3	2-3	1-4-5	3	15	3	3	0	3	27
DaTrina White	1-2	0-0	4-6	1-2-3	5	6	0	2	1	0	16
Marie Ferdinand	4-13	0-0	3-4	1-3-4	2	11	2	4	0	2	40
Latasha Dorsey	7-12	5-7	5-6	2-4-6	2	24	3	3	0	5	40
Kisha James	0-4	0-2	0-0	0-1-1	2	0	5	2	0	1	17
Ashley Bankston	0-1	0-0	0-0	0-0-0	0	0	1	1	0	0	5
Rachel Johnson	2-2	0-0	2-2	0-1-1	2	0	0	1	0	0	16
TOTALS	23-57	8-15	20-25	8-19-27	16	74	16	16	1	13	200
SCORE BY PERI	ODS		1 2	F							
Notre Dame			32 32	64							
LSU			38 36	74							

Officials: James Balque, James Marino, Bryan Enterline; Attendance: 2,890



2000 NCAA Notre Dame (First Round) March 17, 2000 Joyce Center (

2000 NCAA Tournament

Notre Dame 87 • San Diego 61 (First Round)

Joyce Center (Notre Dame, Ind.)

WOMEN'S FINAL FOUR

Playing host to an NCAA Tournament game for the second time in school history, Notre Dame opened up the 2000 NCAA championship on Saint Patrick's Day as the Irish played on March 17 for the third time in five years.

Wearing green jerseys for the fourth time that season, the Irish, the No. 2 seed in the Mideast Region, advanced to the second round of the NCAAs with an 87-61 victory over No. 15 seed San Diego.

Four Notre Dame players scored in double figures as the Irish shot a season-high 63.6 percent from the field, connecting on 28 of their 44 attempts. Ruth Riley and Niele Ivey each scored 14 points in the contest, while Kelley Siemon came off the bench to score 13 points making all five of her field goal attempts. Riley hit seven of her eight shot attempts and led all rebounders in the contest with five. Danielle Green added 12 points in the victory. Susie Erpelding finished with a game-high 19 points, while Maria Perez-Barris finished with 16 points as the Toreros ended their season with a final record of 17-13.

Notre Dame, which never trailed in the contest, led by 11 (42-31) at halftime. The Irish broke open the game in the first 10 minutes of the second half as they outscored San Diego 22-11. Coach Muffet McGraw's squad, which won its first round NCAA Tournament game for the fifth consecutive year, owned a 32-19 rebounding advantage in the contest.

The Irish reached the 26-win mark with the victory, marking the second straight season with 26 victories (the second most in school history).

	3-pt									
FG-A	FG-A	FT-A	REB	PF	TP	A	TO	B	ST	MP
1-7	1-7	0-0	0-1-1	0	3	3	1	0	2	32
4-7	2-3	6-6	1-1-2	5	16	0	1	0	1	23
2-8	0-0	4-6	1-3-4	5	8	1	2	0	2	26
2-6	1-3	1-3	0-2-2	3	6	4	5	0	0	33
7-11	3-6	2-2	1-2-3	2	19	3	5	0	2	31
0-0	0-0	0-0	1-0-1	1	0	0	1	0	0	2
0-0	0-0	0-0		0	0	0	2	0	0	2
0-1	0-0	0-0	0-0-0	1	0	1	0	0	0	3
1-3	1-2	2-2	1-1-2	3	5	0	1	0	0	18
0-1	0-0	0-0	0-0-0	-	0	0	1	0	0	3
2-3	0-0	0-0	0-0-0	2	4	0	3	1	0	18
0-0	0-0	0-0	0-0-0	0	0	0	0	0	0	1
0-2	0-0	0-0	0-1-1	1	0	0	0	0	0	8
19-49	8-21	15-19	7-12-19	25	61	12	22	2	7	200
	3-pt									
FG-A	FG-A	FT-A	REB	PF	TP	A	TO	BK	ST	Min
0-1	0-0	4-4	1-2-3	2	4	0	0	0	0	25
3-6	0-0	2-2	1-3-4	3	8	4	3	3	3	21
7-8	0-0	4-4	1-4-5	2	14	2	3	3	0	21
4-6	0-0	4-4	1-2-3	1	12	5	2	0	1	26
4-10	3-5	3-4	0-1-1	1	14	3	4	0	3	27
2-4	0-0	3-4	1-2-3	2	7	1	2	0	3	21
1-1	0-0	1-1	1-0-1	0	3	0	1	0	0	3
2-2	0-0	1-2	0-0-0	0	5	0	2	0	2	7
0-1	0-0	2-2	0-1-1	1	-	0	0	1	0	7
0-0	0-0	3-6	0-1-1	1		0	-	0	1	5
0-0	0-0	2-2	0-1-1	2	2	3	2	0	0	2
	0.0	3-5	2-4-6	2	13	2	0	0	0	5
5-5	0-0	5-5								
5-5 28-44	3-5	28-36	8-24-32	17	87	20	21	4	14	200
				17	87	20	21	4	14	200
28-44		28-36	F	17	87	20	21	4	14	200
	1-7 4-7 2-8 2-6 7-11 0-0 0-0 0-1 1-3 0-1 2-3 0-0 0-2 19-49 FG-A 0-1 3-6 7-8 4-6 4-10 2-4 1-1 2-2 0-1 0-0 0-0 0-0 0-0 0-0 0-0 0-0 0-0 0-0	FG-A FG-A 1-7 1-7 4-7 2.3 2.8 0.0 2.6 1.3 7-11 3.6 0.0 0.0 0.0 0.0 0.1 0.0 0.1 0.0 0.2 0.0 0.1 0.0 0.2 0.0 0.2 0.0 0.2 0.0 0.2 0.0 0.2 0.0 0.1 0.0 0.2 0.0 0.2 0.0 0.2 0.0 19.49 8-21 FG-A FG-A 0.0 0.0 3.5 2.4 0.4 0.0 1.1 0.0 1.2 0.0 0.1 0.0 0.0 0.0	FG-A FG-A FT-A 1-7 1-7 0.01 4-7 2-3 6.6 2-8 0.00 4.6 2-6 1-3 1-3 7-11 3-6 2-2 0.0 0.00 0.00 0.0 0.00 0.01 0.1 0.00 0.01 0.1 0.00 0.01 1.3 1-2 2-2 0.1 0.00 0.01 2.3 0.0 0.01 2.3 0.0 0.01 2.3 0.0 0.01 2.3 0.0 0.01 0.23 0.0 0.01 0.23 0.0 0.01 0.24 0.0 0.01 0.25 7.8 7.8 0.44 1.6 0.0 4.4 4.6 0.0 4.4 4.6 0.0 3.4 2.4 0.0 3.4 2.4 <td>FG-A FT-A REB 1-7 0-0 0-1-1 4-7 2-3 6-6 1-1-2 2-8 0-0 4-6 1-34 2-6 1-3 1-3 0-22 7-11 3-6 2-2 1-2-3 0-0 0-0 0-0 1-0-1 0-0 0-0 0-0 1-0-1 0-0 0-0 0-0 0-0 0-1 0-0 0-0 0-0 0-1 0-0 0-0 0-0 0-1 0-0 0-0 0-0 0-1 0-0 0-0 0-0 0-1 0-0 0-0 0-0 0-1 0-0 0-0 0-0 0-2 0-0 0-0 0-0 0-3 0-0 0-0 0-0 0-4 0-0 0-0 0-0 0-5 5-1 5-19 7-12-19 1-1 0-0 4-4 1-2-3</td> <td>FG-A FT-A REB PF 1-7 0.0 0.1-1 0 4-7 2.3 6.6 1.1-2 5 2.8 0.0 4.6 1.3.4 5 2.6 1.3 1.3 0.22 3 7-11 3.6 2.2 1.2.3 2 0.0 0.00 0.00 1.01 1 0.0 0.00 0.00 1.01 1 0.0 0.00 0.00 1.01 1 0.0 0.00 0.00 0.00 1 1.3 1.2 2.2 1.1.2 3 0.1 0.00 0.00 0.00 2 2.3 0.0 0.00 0.00 2 0.0 0.0 0.00 0.00 2 0.0 0.0 0.00 0.00 2 2.3 0.0 0.00 0.00 0 2 19.40 8.21 1.5.19</td> <td>FG-A FT-A REB PF TP 1-7 1.7 0.00 0.1-1 0 3 4-7 2.3 6.6 1.1-2 5 16 2.8 0.0 4.6 1.34 5 8 2.6 1.3 1.3 0.22 3 6 7.11 3.6 2.2 1.2.3 2 19 0.0 0.0 0.0 1.0 1 0 0.0 0.0 0.0 0.0 0 0 0 0.0 0.0 0.0 0.0 0 0 0 0 0.13 1.2 2.2 1.1-2 3 5 0 0.1 0.0 0.0 0.00 0.0 0 0 0 1.3 1.2 2.2 1.1-1 1 1 0 1.3 0.0 0.0 0.00 0.0 0 0 0 0.0</td> <td>FGA FGA FFA REB PF TP A 1-7 1.7 0.0 0.1-1 0 3 3 4-7 2.3 6.6 1.1-2 5 16 0 2.8 0.0 4.6 1.3.4 5 8 1 2.6 1.3 1.3 0.2.2 3 6 4 7.11 3.6 2.2 1.2.3 2 19 3 0.0 0.0 0.0 0.0 0.0 0 0 0 0.0 0.0 0.0 0.0 0.0 0 0 0 0.0 0.0 0.0 0.00 0.0 0</td> <td>FG-A FT-A REB PF TP A TO 1-7 1-7 0-0 0-1-1 0 3 3 1 4-7 2-3 6-6 1-1-2 5 16 0 1 2-8 0-0 4-6 1-3-4 5 8 1 2 2-6 1-3 1-3 0-2-2 3 6 4 5 7-11 3-6 2-2 1-2-3 2 19 3 5 0-0 0-0 0-0 1-0 1 0 0 1 0 1 0 1 0 1 0 1 0 1 0 1 0 1 0 1 0 1 0 1 0 1 0 1 0 1 0 1 0 1 0 1 0 1 1 0 1 0 1 1 0 1</td> <td>FG-A FT-A REB PF P A TO B 1-7 1-7 0-0 0-1-1 0 3 3 1 0 4-7 2-3 6-6 1-1-2 5 16 0 1 0 2-8 0-0 4-6 1-3-4 5 8 1 2 0 2-6 1-3 1-3 0-22 3 6 4 5 0 7-11 3-6 2-2 1-2-3 2 19 3 5 0 0-0 0-0 0-0 1-0 1 0 0 2 0 0-0 0-0 0-0 0-0 0 0 0 1 0 0 0-1 0-0 0-0 0-0 0 0 0 0 0 0 0 0 0 0 0 0 0 0 0 0 0 0 <td< td=""><td>FG-A FT-A REB PF A TO B ST 1-7 0.00 0.1-1 0 3 3 1 0 2 47 2.3 6.6 1-1-2 5 16 0 1 0 2 26 1.3 1.3 0.22 3 6 4 5 0 0 2 26 1.3 1.3 0.22 3 6 4 5 0 0 0 2 0 0 2 0</td></td<></td>	FG-A FT-A REB 1-7 0-0 0-1-1 4-7 2-3 6-6 1-1-2 2-8 0-0 4-6 1-34 2-6 1-3 1-3 0-22 7-11 3-6 2-2 1-2-3 0-0 0-0 0-0 1-0-1 0-0 0-0 0-0 1-0-1 0-0 0-0 0-0 0-0 0-1 0-0 0-0 0-0 0-1 0-0 0-0 0-0 0-1 0-0 0-0 0-0 0-1 0-0 0-0 0-0 0-1 0-0 0-0 0-0 0-1 0-0 0-0 0-0 0-2 0-0 0-0 0-0 0-3 0-0 0-0 0-0 0-4 0-0 0-0 0-0 0-5 5-1 5-19 7-12-19 1-1 0-0 4-4 1-2-3	FG-A FT-A REB PF 1-7 0.0 0.1-1 0 4-7 2.3 6.6 1.1-2 5 2.8 0.0 4.6 1.3.4 5 2.6 1.3 1.3 0.22 3 7-11 3.6 2.2 1.2.3 2 0.0 0.00 0.00 1.01 1 0.0 0.00 0.00 1.01 1 0.0 0.00 0.00 1.01 1 0.0 0.00 0.00 0.00 1 1.3 1.2 2.2 1.1.2 3 0.1 0.00 0.00 0.00 2 2.3 0.0 0.00 0.00 2 0.0 0.0 0.00 0.00 2 0.0 0.0 0.00 0.00 2 2.3 0.0 0.00 0.00 0 2 19.40 8.21 1.5.19	FG-A FT-A REB PF TP 1-7 1.7 0.00 0.1-1 0 3 4-7 2.3 6.6 1.1-2 5 16 2.8 0.0 4.6 1.34 5 8 2.6 1.3 1.3 0.22 3 6 7.11 3.6 2.2 1.2.3 2 19 0.0 0.0 0.0 1.0 1 0 0.0 0.0 0.0 0.0 0 0 0 0.0 0.0 0.0 0.0 0 0 0 0 0.13 1.2 2.2 1.1-2 3 5 0 0.1 0.0 0.0 0.00 0.0 0 0 0 1.3 1.2 2.2 1.1-1 1 1 0 1.3 0.0 0.0 0.00 0.0 0 0 0 0.0	FGA FGA FFA REB PF TP A 1-7 1.7 0.0 0.1-1 0 3 3 4-7 2.3 6.6 1.1-2 5 16 0 2.8 0.0 4.6 1.3.4 5 8 1 2.6 1.3 1.3 0.2.2 3 6 4 7.11 3.6 2.2 1.2.3 2 19 3 0.0 0.0 0.0 0.0 0.0 0 0 0 0.0 0.0 0.0 0.0 0.0 0 0 0 0.0 0.0 0.0 0.00 0.0 0	FG-A FT-A REB PF TP A TO 1-7 1-7 0-0 0-1-1 0 3 3 1 4-7 2-3 6-6 1-1-2 5 16 0 1 2-8 0-0 4-6 1-3-4 5 8 1 2 2-6 1-3 1-3 0-2-2 3 6 4 5 7-11 3-6 2-2 1-2-3 2 19 3 5 0-0 0-0 0-0 1-0 1 0 0 1 0 1 0 1 0 1 0 1 0 1 0 1 0 1 0 1 0 1 0 1 0 1 0 1 0 1 0 1 0 1 0 1 0 1 1 0 1 0 1 1 0 1	FG-A FT-A REB PF P A TO B 1-7 1-7 0-0 0-1-1 0 3 3 1 0 4-7 2-3 6-6 1-1-2 5 16 0 1 0 2-8 0-0 4-6 1-3-4 5 8 1 2 0 2-6 1-3 1-3 0-22 3 6 4 5 0 7-11 3-6 2-2 1-2-3 2 19 3 5 0 0-0 0-0 0-0 1-0 1 0 0 2 0 0-0 0-0 0-0 0-0 0 0 0 1 0 0 0-1 0-0 0-0 0-0 0 0 0 0 0 0 0 0 0 0 0 0 0 0 0 0 0 0 <td< td=""><td>FG-A FT-A REB PF A TO B ST 1-7 0.00 0.1-1 0 3 3 1 0 2 47 2.3 6.6 1-1-2 5 16 0 1 0 2 26 1.3 1.3 0.22 3 6 4 5 0 0 2 26 1.3 1.3 0.22 3 6 4 5 0 0 0 2 0 0 2 0</td></td<>	FG-A FT-A REB PF A TO B ST 1-7 0.00 0.1-1 0 3 3 1 0 2 47 2.3 6.6 1-1-2 5 16 0 1 0 2 26 1.3 1.3 0.22 3 6 4 5 0 0 2 26 1.3 1.3 0.22 3 6 4 5 0 0 0 2 0 0 2 0

Officials: Joe Cunningham, Terri Maddock, Dee Marrera; Attendance: 5,195

Kelley Siemon came off the bench to score 13 points and grab a game-high six rebounds in Notre Dame's 87-61 win over San Diego to open the 2000 NCAA Tournament.

2006-07 WOMEN'S BASKETBALL

NCAA Tournament History

Notre Dame 95 • George Washington 60 (Second Round)

March 19, 2000

Joyce Center (Notre Dame, Ind.)

Niele Ivey scored a season-high 23 points to lead all five Notre Dame starters in double figures as the Irish posted a 95-60 win over George Washington to advance to the Sweet Sixteen of the NCAA Tournament for the third time in four years. The 95 points and 35-point margin of victory were the most by an Irish team in the NCAA Tournament.

Danielle Green was the spark for Notre Dame in the first half scoring all 16 of her points in the first 20 minutes of the contest as the Irish built a 43-25 halftime lead. Julie Henderson recorded her second double-double of the season as she scored 14 points and grabbed 10 rebounds. Ruth Riley, on the bench for most of the second half because of foul trouble, finished with 14 points and nine rebounds.

Alicia Ratay, who was held without a field goal against San Diego, hit three threepointers in the contest and finished with 11 points. Kelley Siemon tied her career high with 14 rebounds in the game.

Notre Dame shot 51.9 percent from the field and limited George Washington to just 28.3 percent for the game. The Colonials, who missed 16 straight shots in the first half converted just 26.7 percent of their attempts in the first half. After trailing 8-5 less than four minutes into the contest, Notre Dame went on a 21-4 run as the Irish built a 26-12 lead with six minutes to play before intermission.

The Irish dominated the Colonials on the boards, out rebounding George Washington 54-28, its largest rebounding differential of the season.

Notre Dame went to the free throw line 45 times in the game as the Irish tied the school record for most free throws made (33). A total of 53 fouls were called in the game. George Washington went to the line 29 times and converted 19 of those attempts.

		3-pt										
George Washington	FG-A	FG-A	FT-	A	REB	PF	TP	A	то	В	ST	MP
Erica Lawrence	0-5	0-0	0	-0	1-2-3	2	0	0	2	0	2	14
Starr Jefferson	1-3	0-0	1-	-2	1-0-1	5	3	0	2	0	0	14
Petra Dubovcova	0-9	0-2	8-1	2	1-7-8	3	8	1	2	0	3	28
Marlo Egelston	4-8	3-6	2-	-3	0-0-0	5	13	2	1	0	2	25
Elisa Aguilar	6-11	3-4	0	-0	2-1-3	3	15	1	2	0	2	29
Cathy Joens	1-5	0-3	2	-2	2-1-3	2	4	0	2	0	1	16
Kristeena Alexander	1-7	0-4	6	-9	1-1-2	3	8	3	3	0	4	24
Katarina Baskova	1-2	0-1	0	-0	1-0-1	0	2	0	0	0	0	5
Lindsey Davidson	1-2	1-2	0	-1	0-2-2	4	3	5	3	0	1	19
Corrin Reid	2-5	0-0	0	-0	0-0-0	2	4	0	0	0	1	15
Leslie Carlson	0-3	0-0	0	-0	0-0-0	1	0	0	0	0	1	11
TOTALS	17-60	7-22	19-2	9	12-16-28	30	60	12	19	0	17	200
		3-pt										
Notre Dame	FG-A	FG-A	FT-	A	REB	PF	TP	A	то	В	ST	MP
Alicia Ratay	3-7	3-6	2	-2	0-4-4	4	11	4	1	0	1	32
Julie Henderson	6-9	0-0	2	-5	6-4-10	4	14	3	5	1	1	29
Ruth Riley	4-8	0-0	6	-8	2-7-9	4	14	0	2	0	1	17
Danielle Green	4-7	0-0	8-1	.0	3-4-7	2	16	2	7	0	0	29
Niele Ivey	5-8	3-6	10-1	2	0-2-2	2	23	1	3	0	5	35
Ericka Haney	2-3	0-0	0	-0	1-3-4	2	4	0	1	0	0	15
Karen Swanson	1-1	0-0	0	-0	0-0-0	0	2	0	0	0	0	2
Monique Hernandez	0-2	0-0	0-	-0	0-0-0	1	0	0	2	0	1	10
Amanda Barksdale	1-2	0-0	0-	-0	0-1-1	0	2	0	0	0	0	3
Imani Dunbar	0-0	0-0	2-	-2	0-0-0	0	2	1	0	0	0	4
Meaghan Leahy	1-1	0-0	0	-0	2-1-3	0	2	0	0	0	0	4
Kelley Siemon	1-6	0-0	3	-6	4-10-14	4	5	5	4	0	2	20
TOTALS	28-54	6-12	33-4	5	18-36-54	23	95	16	25	1	11	200
SCORE BY PERIO	DS		1	2	F							
George Washington			25	35	60							
Notre Dame			43	52	95							

Officials: Joe Cunningham, Teresa Dahlem, Terri Maddock; Attendance: 5,521

Texas Tech 69 • Notre Dame 65 (Regional Semifinal) March 25, 2000 The Pyramid (Memphis, Tenn.)

Notre Dame, making its third appearance in the Sweet Sixteen in the last four years, jumped out to an early 17-0 lead, and despite leading by five points at halftime, could not maintain the lead as the second-seeded Irish fell to third-seeded Texas Tech 69-65 in the Mideast Regional semifinals.

The matchup marked the third meeting between the two schools. Previously, the Irish and Texas Tech had met in the second round of the NCAA Tournament with both meetings taking place in Lubbock, Texas. This would be the first time the two teams would be facing each other on a neutral court.

Despite having four players in double figures and having the advantage in nearly every statistical category, the Irish fell victim to their 25 turnovers. Ruth Riley, who fouled out of the game, led all scorers with 19 points and grabbed seven rebounds. Seniors Danielle Green and Julie Henderson, playing in their final collegiate contests, scored 15 and 10 points each, respectively, while sophomore Ericka Haney also chipped in 10 points.

The Irish built their 17-0 advantage with 13:31 and it wasn't until 7:02 into the contest that Texas Tech scored its first basket. Notre Dame, however, would go 9:19 without a point as the Lady Raiders tied the score at 17-17 with 4:40 to play on Keitha Dickerson's jumper. The Irish ended the scoring drought when Haney nailed a jumper from the top of the key. The two teams traded baskets twice before Notre Dame closed the second half with a 7-2 run that provided a 28-23 halftime advantage.

Coach Muffet McGraw's squad led for most of the first 10 minutes of the second. Melinda Schmucker-Pharies' three-pointer with 9:55 to play in the game resulted in the fourth tie of the contest at 46-46. Riley's jumper knotted the game at 50-all for the sixth tie of the afternoon with 7:58 left in regulation.

Texas Tech led by as many as five late in the game as the Irish lost for just the second time in 1999-2000 after leading at the break. The Lady Raiders were paced by four players in double figures and were led by Aleah Johnson's 18 points.

The loss ended Notre Dame's season at 27-5 with the 27 wins representing the second most in the program's 23-year history.

		3-pt									
Texas Tech	FG-A	FG-A	FT-A	REB	PF	TP	A	TO	BK	ST	Min
Aleah Johnson	7-13	0-0	4-7	4-4-8	2	18	2	3	0	0	30
Keitha Dickerson	5-9	0-1	2-3	1-4-5	4	12	3	6	1	3	30
Plenette Pierson	4-12	0-0	5-6	4-5-9	4	13	0	5	2	0	25
Katrisa O'Neal	3-13	0-0	2-4	4-0-3	2	8	4	2	0	0	39
Melinda Pharies	4-10	2-6	1-1	0-3-3	4	11	7	3	0	2	40
Amber Tarr	1-4	1-3	0-0	1-2-3	3	3	1	1	0	0	21
Tanisha Ellison	2-3	0-0	0-0	0-2-2	2	4	1	1	0	0	15
TOTALS	26-64	3-10	14-21	16-20-36	36	69	18	21	3	5	200
		3-pt									
Notre Dame	FG-A	FG-A	FT-A	REB	PF	TP	A	TO	BK	ST	Min
Julie Henderson	5-6	0-0	0-0	3-5-8	3	10	3	4	1	2	33
Ruth Riley	8-12	0-0	3-4	1-6-7	5	19	1	3	4	0	27
Niele Ivey	1-9	1-5	4-4	1-3-4	2	7	4	5	0	6	36
Alicia Ratay	1-7	0-2	0-1	2-2-4	1	2	4	3	0	0	30
Danielle Green	4-11	0-0	7-10	3-2-5	3	15	1	6	0	1	35
Ericka Haney	5-9	0-0	0-0	1-3-4	4	10	0	2	2	0	23
Karen Swanson	1-1	0-0	0-0	0-0-0	0	2	0	0	0	0	2
Monique Hernandez	0-0	0-0	0-0	0-0-0	0	0	0	0	0	0	1
Amanda Barksdale	0-0	0-0	0-0	0-0-0	0	0	0	0	0	0	1
Kelley Siemon	0-0	0-0	2-2	1-1-2	2	2	0	2	0	1	14
TOTALS	24-54	1-7	16-21	14-25-39	20	95	13	25	7	10	200
SCORE BY PERIO	DS		1 2	F							
Texas Tech			23 46	69							
Notre Dame			28 37	65							
Kelley Siemon TOTALS SCORE BY PERIO Texas Tech	0-0 24-54	0-0	2-2 16-21 1 2 23 46	1-1-2 14-25-39 F 69	2 20	2	0	2	0	1	14

Officials: John Morningstar, Doc Sisk, Kim Watt; Attendance: 8,093

UNIVERSITY OF NOTRE DAME_®

Julie Henderson notched her second double-double of the 2000 season with 14 points and 10 rebounds in Notre Dame's 95-60 NCAA Tournament second-round win over George Washington.



Notre Dame 98 • Alcorn State 49 (First Round)

March 17, 2001 Joyce Center (Notre Dame, Ind.)

Playing host to an NCAA Tournament subregional for the second consecutive year, Midwest Region top-seed Notre Dame also began the 2000 NCAA championship on Saint Patrick's Day for the second straight year against 16th-seeded Alcorn State. All 12 players scored for the Irish, and senior All-American Ruth Riley led all

scorers 16 points in 20 minutes of action to lead the Irish to their 98-49 win.

Notre Dame, wearing green jerseys for the first time all season, shot 54.5 percent from the field and held the Lady Braves to 21.1 percent. Five Notre Dame players scored in double figures as the Irish built a 47-23 halftime lead. Junior Ericka Haney had 14 points on 7-13 shooting, while sophomore Amanda Barksdale came off the bench to score a career-high 10 points and grab a career-high 11 rebounds in 19 minutes for her first career double-double.

Taresha Coleman made 5-11 three-point field goals for a team-high 15 points for Alcorn State, which attempted 41 three pointers, the second most in an NCAA Tournament game. The Lady Braves made just nine of those 41 attempts, while just six of their total field goals came inside the three-point arc.

Notre Dame used a 19-1 run over the final 7:20 of the first half to pull away from Alcorn State. Coach Muffet McGraw's squad won its NCAA first-round game for the sixth consecutive year.

		3-pt									
Alcorn State	FG-A	FG-A	FT-A	REB	PF	TP	A	TO	B	ST	MP
Queriston Haynes	0-6	0-4	4-6	3-1-4	1	4	4	1	0	1	22
Aja Wellington	2-5	0-1	0-0	2-2-4	4	4	0	2	0	0	22
Cherea Wood	4-24	0-6	1-3	4-3-7	5	9	1	1	0	5	37
Daisha Reed	3-10	3-10	0-0	1-1-2	4	9	0	1	0	0	30
Kamrica Turk	0-1	0-1	2-2	0-1-1	2	2	2	0	0	0	18
Keairra Levy	0-1	0-1	0-0	0-0-0	0	0	1	1	0	0	5
Taresha Coleman	5-12	5-11	0-0	0-0-0	3	15	2	0	0	0	23
Tosin Fadeyi	0-3	0-1	2-2	2-2-4	1	2	1	0	0	0	18
Monisa McGee	1-9	1-6	1-2	5-1-6	3	4	1	2	0	0	22
Uri Honeysucker	0-0	0-0	0-0	0-1-1	1	0	0	3	0	0	3
Team				2-3-5				2			
TOTALS	15-71	9-41	10-15	19-1 5-3 4	24	49	12	13	0	6	200
		3-pt									
Notre Dame	FG-A	FG-A	FT-A	REB	PF	TP	A	TO	В	ST	Min
Ericka Haney	7-13	0-0	0-2	4-2-6	1	14	1	0	0	0	23
Kelley Siemon	6-10	0-0	1-2	2-7-9	1	13	1	3	0	0	28
Ruth Riley	6-6	0-0	4-4	2-5-7	1	16	0	3	2	0	20
Alicia Ratay	4-6	3-4	2-2	2-1-3	1	13	2	2	0	1	24
Niele Ivey	2-8	1-4	4-4	1-4-5	1	9	8	1	0	2	25
Le'Tania Severe	2-3	0-0	0-1	2-2-4	1	4	1	1	1	0	16
Jeneka Joyce	2-7	1-3	0-0	0-1-1	0	5	3	1	0	0	18
Karen Swanson	1-1	0-0	2-2	0-0-0	1	4	0	0	0	0	4
Monique Hernandez	2-4	0-0	0-1	1-2-3	1	4	3	1	0	0	9
Amanda Barksdale	3-6	0-0	4-6	4-7-11	2	10	0	0	5	0	19
Imani Dunbar	1-1	0-0	2-4	0-0-0	1	4	1	0	0	1	5
Meaghan Leahy	0-1	0-0	2-2	0-5-5	0	2	2	0	0	1	9
Team				3-5-8							
TOTALS	36-66	5-11	21-30	21-41-62	11	98	22	12	8	5	200
SCORE BY PERI	ODS		1 2	2 F							
Alcorn State			23 20	5 49							
			47 5	1 98							

Notre Dame 88 • Michigan (Second Round)	54
March 19, 2001	

Joyce Center (Notre Dame, Ind.)

Notre Dame and Michigan met for 11th time and for just the first time since 1992 in the NCAA second round. The eighth-seed Wolverines entered the game after a first-round overtime win over ninth-seeded Virginia – their first NCAA Tournament win since 1990 and second all-time. Notre Dame would deny Michigan its first NCAA regional semifinal appearance, the Irish scored 44 points in each half to beat the Wolverines 88-54 in front of 9,597 – Notre Dame's third largest crowd ever – to reach the NCAA Sweet Sixteen for the fourth time in the last five years.

Senior All-American Ruth Riley led all scorers once again with 21 points on 8-11 shooting in 26 minutes of action. Senior Kelley Siemon added 16 points, six rebounds and a season-high five assists. Freshman Jeneka Joyce scored a career-high 14 points on 5-9 shooting, including 4-8 from three-point range. Raina Goodlow led Michigan with 16 points, Stephanie Gandy and Jennifer Smith both added 10 points.

Six first-half three pointers, three each from Joyce and sophomore Alicia Ratay, helped the Irish pull away for a 44-28 halftime lead. Joyce nailed a three-pointer at the buzzer for Notre Dame's largest lead of the first half.

Michigan, which throughout the season had made a number of comebacks after trailing at halftime (including overcoming a 17-point deficit vs. Virginia in the first round), watched Notre Dame use a 17-6 run to start the second half, as the Irish built a 25-point advantage just five minutes in the second half. The lead would grow to as many as 37 points before the 88-54 final – Michigan's worst loss of the season.

All 12 players on the Irish roster scored for the second straight game.
3-nt

		3-pt									
Michigan	FG-A	FG-A	FT-A	REB	PF	TP	A	TO	В	ST	MP
Raina Goodlow	8-15	0-0	0-0	2-2-4	5	16	0	0	1	1	36
Stephanie Gandy	5-8	0-1	0-0	1-2-3	2	10	1	2	0	0	25
LeeAnn Bies	0-6	0-0	1-2	2-2-4	2	1	1	0	0	1	21
Anne Thorius	2-9	1-6	0-0	1-6-7	3	5	6	7	1	3	38
Alayne Ingram	3-18	0-4	3-4	1-2-3	1	9	2	0	1	2	34
Susana Jara	0-0	0-0	0-0	0-1-1	0	0	1	0	0	1	3
Michaela Leary	1-2	1-2	0-0	0-0-0	0	3	1	0	0	0	4
Infini Robinson	0-3	0-3	0-0	0-1-1	0	0	0	0	0	0	8
Katie Dykhouse	0-1	0-0	0-0	0-0-0	0	0	0	0	0	0	4
Jennifer Smith	4-8	0-0	2-4	4-8-12	2	10	0	2	0	0	27
Team				2-1-3							
TOTALS	23-70	2-16	6-10	13-25-38	15	54	12	11	3	8	200
		3-pt									
Notre Dame	FG-A	FG-A	FT-A	REB	PF	TP	A	TO	B	ST	MP
Ericka Haney	1-5	0-0	0-0	2-2-4	0	2	1	1	1	0	14
Kelley Siemon	8-15	0-0	0-1	1-5-6	2	16	5	1	0	1	32
Ruth Riley	8-11	0-0	5-5	1-6-7	2	21	1	3	1	0	26
Alicia Ratay	3-7	3-6	2-2	0-8-8	0	11	1	0	0	0	30
Niele Ivey	3-8	1-3	1-1	0-4-4	3	8	8	3	0	3	27
Le'Tania Severe	0-1	0-0	2-2	0-1-1	0	2	0	0	0	1	13
Jeneka Joyce	5-9	4-8	0-0	0-1-1	0	14	2	1	1	0	22
Karen Swanson	1-2	0-1	0-0	0-0-0	1	2	0	0	0	0	3
Monique Hernandez	1-1	0-0	1-2	0-1-1	0	3	1	1	0	0	10
Amanda Barksdale	2-3	0-0	1-1	4-3-7	1	5	2	2	2	0	15
Imani Dunbar	1-2	0-0	0-0	0-0-0	1	2	0	0	0	0	4
Meaghan Leahy	1-2	0-0	0-1	1-1-2	0	2	0	2	0	0	4
Team				1-4-5							
TOTALS	34-66	8-18	12-15	10-36-46	10	88	21	14	5	5	200
SCORE BY PERIO	DDS		1 2	F							
Michigan			28 26	54							
Notre Dame			44 44	88							
Officials: Wesley Dean,	Rick Morn	s Sue Ke	onnodv: Att	ondanco 95	97						

Notre Dame 69 • Utah 54 (Regional Semifinal)

March 24, 2001 Pepsi Center (Denver, Colo.)

Senior All-American Ruth Riley recorded her ninth double-double of the season with 24 points and 14 rebounds to lead top-seeded Notre Dame to a 69-54 win over No. 5 seed Utah in the Midwest Regional at the Pepsi Center in Denver, Colo. Notre Dame, making its fourth Sweet Sixteen appearance in the last five seasons, advanced to the Elite Eight for the second time in school history.

Riley, who also recorded a career high six assists, led four Irish players in double figures. Senior guard Niele Ivey added 15 points, while sophomores Alicia Ratay and Ericka Haney added 11 and 10 points respectively. Erin Gibbons led Utah with 14 points as the Irish limited the Utes to just 35.8 percent shooting (19-for-53) in the game.

The win improved Notre Dame to 31-2 overall, equalling the school record for wins. Utah, which advanced to the Sweet Sixteen for the first time, ended its season with a 28-4 overall record.

The Irish jumped out to a 32-25 halftime lead getting eight points from Ratay and Ivey and six from Riley and senior forward Kelley Siemon as Notre Dame shot 52.0 percent (13-25) in the opening stanza.

The second half belonged to Riley as the Irish center scored 18 of her game-high 24 points and grabbed nine of her game-high 14 rebounds after intermission. That included 12 of Notre Dame's first 13 points in the second half as the Irish held off an early Utah run before finishing with the 15-point margin of victory.

NCAA Tournament Historv

The Utes, who came into the game with the nation's top-ranked defense, held the Irish to eight points (seven by Riley) over the first eight minutes of the second half. When Gibbons knocked down a pair of free throws for Utah at the 12:04 mark, the Notre Dame lead was just two at 40-38.

From there, Riley scored Notre Dame's next five points to jump start a 27-10 Irish run to open a 19-point lead, 67-48, with 2:19 left in the game.

The Irish finished the game shooting 47.3 percent (26-55) and outrebounded Utah by a 41-28 margin in the game.

Notre Dame's 15-point margin of victory was its smallest of the NCAA Tournament as the Irish won their first three games by an average of 32.7 points per game.

		3-pt									
Utah	FG-A	FG-A	FT-A	REB	PF	TP	A	TO	В	ST	MP
Kristina Anderseon	4-10	1-3	0-0	3-5-8	2	9	1	1	1	1	36
Amy Ewart	2-2	0-0	4-4	0-1-1	4	8	2	3	0	3	33
Lauren Beckman	2-9	0-0	0-0	2-2-4	3	4	0	1	1	0	28
Kelsy Stireman	1-2	0-1	0-0	0-1-1	0	2	3	0	0	0	15
Lindsay Herbert	2-9	0-5	0-0	0-4-4	4	4	0	1	0	1	28
Erin Gibbons	3-10	2-7	6-6	0-5-5	1	14	3	0	0	1	25
Katherine McColl	2-3	0-0	2-2	1-1-2	5	6	1	1	0	0	12
Whitney Sutak	0-1	0-1	0-0	0-0-0	0	0	1	0	0	0	2
Lori Red-Castagnetto	3-7	1-2	0-0	0-1-1	0	7	0	2	0	0	21
Team				1-1-2							
TOTALS	19-53	4-19	12-12	7-21-28	19	54	11	9	2	6	200
		3-pt									
Notre Dame	FG-A	FG-A	FT-A	REB	PF	TP	A	TO	В	ST	MP
Ericka Haney	5-7	0-0	0-2	5-3-8	3	10	0	3	1	0	29
Kelley Siemon	3-6	0-0	0-1	1-5-6	2	6	3	2	0	1	31
Ruth Riley	8-12	0-0	8-9	6-8-14	0	24	6	5	1	0	38
Alicia Ratay	4-9	3-6	0-0	1-8-9	1	11	2	1	1	1	34
Niele Ivey	5-13	3-6	2-2	0-2-2	1	15	6	0	0	2	37
Le'Tania Severe	0-0	0-0	0-0	0-0-0	1	0	0	0	0	0	1
Jeneka Joyce	0-4	0-3	0-0	0-1-1	1	0	1	0	0	0	16
Karen Swanson	0-0	0-0	0-0	0-0-0	0	0	0	0	0	0	1
Monique Hernandez	1-2	0-0	1-4	1-0-1	3	3	0	1	0	0	10
Amanda Barksdale	0-1	0-0	0-0	0-0-0	1	0	0	0	0	0	1
Imani Dunbar	0-1	0-0	0-0	0-0-0	0	0	0	0	0	0	1
Meaghan Leahy	0-0	0-0	0-0	0-0-0	0	0	0	0	0	0	1
Team				0-0-0							
TOTALS	26-55	6-15	11-18	14-27-41	13	69	18	12	3	4	200
SCORE BY PERIO	DDS		1 2	F							
Utah			25 29	54							
Notre Dame			32 37	69							
Officials: Scott Yarbroug	h, Dennis	DeMayo,	Carla Fujir	noto; Attend	ance:	8,93	6				



Notre Dame 72 • Vanderbilt 64 (Regional Final) March 26, 2001

Pepsi Center (Denver, Colo.)

Ruth Riley, Kelley Siemon and Alicia Ratay scored 65 of Notre Dame's 72 points to send the Fighting Irish to the NCAA Final Four for the second time in school history with a 72-64 win over Vanderbilt in the Midwest Regional championship game at Denver, Colo.

The win improved Notre Dame to 32-2, giving the Irish a school record for wins in a season. The loss dropped Vanderbilt to 24-10 on the season. Riley, named the Midwest Region's Most Outstanding Player, scored a season-high and personal NCAA Tournament best 32 points on the night. That gave her the edge in the battle between All-American centers, as she outscored Vandy's Chantelle Anderson who had just 14 points in 24 minutes before fouling out with 6:22 left in the game.

Notre Dame and Vanderbilt battled to a 40-40 halftime tie with both teams sizzling from the floor. The Irish shot 63.0%, hitting 17 of 27 from the floor including four of five three-pointers. The Commodores shot 55.2% making 16 of 29 shots.

Ratay, who scored 17 points on the night, led Notre Dame with 15 points in the first half. Vanderbilt's Zuzana Klimesova, who led the Commodores with 27 points, paced Vandy with 15 points of her own in the opening stanza.

In the second half, Riley took over the game scoring 22 points, including 11 in a row after Anderson fouled out to allow the Irish extend a 61-52 lead.

Siemon was eight-for-11 from the floor to score 16 points while leading the Irish with seven rebounds in the game.

For the game, the Irish shot 55.8 percent (29-52) from the floor, while Vanderbilt was held to 41.7 percent (25-60) in the game. The Commodores were just five-for-19 (26.3 percent) from behind the three-point stripe while Notre Dame made four-of six in the game

Riley was joined on the all-tournament team by teammates Siemon and Ratay while Anderson and Klimesova were selected from Vanderbilt.

Notre Dame's last trip to the Final Four came in 1997 where the Irish lost to Tennessee in the semifinals by an 80-66 score.

		3-pt									
Vanderbilt	FG-A	FG-A	FT-A	REB	PF	TP	A	TO	В	ST	MP
Zuzana Klimesova	12-19	0-1	3-4	6-6-12	4	27	2	2	1	2	40
Jenni Benningfield	1-5	1-1	0-0	3-4-7	0	3	2	1	0	1	37
Chantelle Anderson	6-11	0-0	2-3	1-3-4	5	14	1	3	0	1	24
Ashley McElhiney	3-11	2-8	4-4	0-2-2	2	12	7	1	0	1	40
Jillian Danker	3-10	2-5	0-0	2-4-6	2	8	6	2	0	0	35
Juli Colli	0-0	0-0	0-0	0-0-0	0	0	2	1	0	0	10
Hillary Hager	0-4	0-4	0-0	1-0-1	0	0	0	1	0	0	14
Team				2-1-3				2			
TOTALS	25-60	5-19	9-11	15-20-35	13	64	20	13	1	5	200
		3-pt									
Notre Dame	FG-A	FG-A	FT-A	REB	PF	TP	A	TO	В	ST	MP
Ericka Haney	2-4	0-0	0-0	3-3-6	3	4	0	0	0	0	34
Kelley Siemon	8-11	0-0	0-1	1-6-7	3	16	5	3	0	1	39
Ruth Riley	11-21	0-0	10-12	4-2-6	2	32	0	1	3	1	34
Alicia Ratay	7-11	3-4	0-0	0-5-5	0	17	1	1	0	1	38
Niele Ivey	1-3	1-1	0-3	0-2-2	2	3	9	4	0	2	38
Jeneka Joyce	0-1	0-1	0-0	0-0-0	0	0	0	1	0	0	8
Monique Hernandez	0-1	0-0	0-0	0-0-0	0	0	0	0	0	0	3
Amanda Barksdale	0-0	0-0	0-0	0-1-1	2	0	0	0	1	0	6
Team				0-2-2							
TOTALS	29-52	4-6	10-16	8-21-29	12	72	15	10	4	5	200
SCORE BY PERIO	DDS		1 2	F							
Vanderbilt			40 24	64							
Notre Dame			40 32	72							

Officials: Dennis DeMayo, Angie Lewis, Rick Morris; Attendance: 8,422

Niele Ivey played a critical role in Notre Dame's 2001 NCAA Tournament championship run. The St. Louis, Mo, product averaged nearly three assists for every one turnover during the six-game stretch, including nine assists in a 72-64 Irish victory over Vanderbilt in the Midwest Regional title game.

IN

Notre Dame 90 • Connecticut 75 (National Semifinal) March 30, 2001

Savvis Center (St. Louis, Mo.)

The ultimate setting of the NCAA Final Four was the stage on which BIG EAST Conference rivals Notre Dame and Connecticut met for the third time in 2000-01. The matchup featuring the Irish and Huskies marked the first-ever showdown between the two league powerhouses in NCAA competition.

With the season series tied at 1-1, this game certainly proved to be the most significant in the 13-game series history. Notre Dame had earned its first-ever win over Connecticut on Jan. 15 when the Irish dethroned the top-ranked and defending national champions, 92-76 on the floor of the Joyce Center. The Huskies won the second meeting in the championship game of the BIG EAST tournament, 78-76 on a lastsecond buzzer-beater.

The third matchup was a tale of two halves as Connecticut led 49-37 at the intermission. The Irish, facing their largest halftime deficit of the season, exploded for 53 second-half points after trailing by as many as 16 points in the first half and prevailed with a convincing 90-75 victory to secure its first-ever appearance in the NCAA championship game. Notre Dame held Connecticut to just 26 second-half points and 23.7percent shooting in the final 20 minutes while putting together the biggest comeback in NCAA Final Four history.

All five Irish starters scored in double figures with Niele Ivey and Alicia Ratay combining for 41 points. Ivey had a game-high 21 points, while Ratay scored 20 points, grabbed eight rebounds and dished off 5 assists. Ruth Riley chipped in 18 points with Ericka Haney notching a double-double as she scored 15 ponts and grabbed 10 rebonds. Kelley Siemon was the final Irish starter in double figures as she tossed in 11 points and dished off six assists.

Notre Dame shot 57.1 percent in the second half using a 24-7 run to start the second half. The Irish grabbed its first lead of the game with 12:40 remaining on Ratay's three-pointer. After a couple of lead changes, Ivey's two free throws at the 9:47 mark gave the Irish a lead they would never relinquish as they outscored Connecticut 25-10 in the final nine minutes of the game.

		3-pt										
Connecticut	FG-A	FG-A	F	T-A	REB	PF	TP	A	TO	В	ST	MP
Diana Taurasi	1-15	0-11		2-3	0-3-3	5	4	5	1	0	2	31
Swin Cash	2-4	0-0		4-8	8-2-10	2	8	2	4	1	1	25
Kelly Schumacher	5-13	0-1		2-3	8-9-17	3	12	4	3	1	0	31
Sue Bird	7-21	4-11		0-0	2-2-4	4	18	4	3	0	1	38
Asjha Jones	1-2	0-0		5-8	3-2-5	5	7	2	0	0	0	18
Maria Conlon	3-6	1-3		1-1	1-1-2	3	8	0	1	1	0	ç
Morgan Valley	0-0	0-0		0-0	0-0-0	0	0	0	0	0	0	1
Kennitra Johnson	2-9	1-4		3-3	1-1-2	4	8	1	4	0	2	21
Tamika Williams	5-7	0-0		0-0	4-2-6	2	10	0	0	0	2	26
Team					2-0-2							
TOTALS	26-77	6-20	17	7-26	29-22-51	28	75	18	16	3	8	200
		3-pt	ł									
Notre Dame	FG-A	FG-A	F	T-A	REB	PF	TP	A	то	В	ST	MF
Ericka Haney	4-12	0-0		7-9	4-6-10	3	15	1	3	0	0	36
Kelley Siemon	5-12	0-0		1-2	0-4-4	4	11	6	1	0	3	35
Ruth Riley	6-13	0-0		6-10	2-5-7	4	18	0	2	5	0	32
Alicia Ratay	6-10	4-5		4-4	0-8-8	1	20	5	3	0	1	38
Niele Ivey	5-9	3-5		8-8	2-2-4	3	21	3	2	0	5	33
Jeneka Joyce	1-1	1-1		2-3	0-1-1	1	5	1	1	0	1	17
Monique Hernandez	0-0	0-0		0-0	0-0-0	0	0	0	0	0	0	1
Amanda Barksdale	0-1	0-0		0-0	1-0-1	1	0	0	1	0	0	8
Team					5-3-8							
TOTALS	27-58	8-11	28	8-36	14-29-43	17	90	16	13	5	10	200
SCORE BY PERIO	DDS		1	2	F							
Connnecticut			49	26	75							

Officials: June Courteau, Melissa Barlow, Greg Small; Attendance: 20,551

Notre Dame 68 • Purdue 66 (National Final) April 1, 2001 Savvis Center (St. Louis, Mo.)

It was a storybook ending to a storybook career for center Ruth Riley and her senior teammates as Notre Dame claimed its first-ever basketball national championship with a 68-66 victory over in-state rival Purdue at the Savvis Center in St. Louis. With the score tied 66-66 and 5.8 seconds remaining on the clock, Riley sank two free throws as the Irish staged a second-half comeback and rallied for the win for the second time in three nights. She scored her team's final four points when her layup with 1:01 remaining tied the game for the eighth time.

Riley, who was named Most Outstanding Player of the NCAA Final Four, capped off her sensational career with a 28-point, 13-rebound performance in the championship game. In the process, she became the school's all-time leading rebounder and the first Notre Dame player to grab more than 1,000 rebounds in her career.

After shooting just 35.5 pecent in the first half (11-31), the Irish were nearly flawless in the final 20 minutes as they connected on 60.0 percent of their shots (15-25) from the floor

St. Louis native Niele Ivey, playing in front of her family and friends, recorded 12 points and four assists and played the entire 40 minutes. Her status was in doubt as to how many minutes she would play after suffering a slight ankle sprain in Notre Dame's semifinal win over Connecticut. Junior Ericka Haney had another outstanding game as she finished with 13 points. Kelley Siemon also netted double figures in her final game in an Irish uniform as she finished with 10 points, nine rebounds and six assists as she also played the entire game.

Purdue was led by Katie Douglas' 18 points, while freshman Shalicia Hurns and Shereka Wright also added 17 points each.

Notre Dame trailed 19-7 with 11:26 remaining in the first half following Douglas' three-pointer, but rallied to close the gap to three points (25-22) with 6:16 left. The two teams traded baskets for the remainder of the first half with the Boilermakers holding a 32-26 halftime advantage.

The Irish started the second half with an 8-0 and grabbed their first lead of the game 34-32 at the 2:20 mark. The Boilermakers countered with a run of their own and led by as many as eight (49-41) with 12:33 remaining in the contest. Notre Dame its second comeback of the game and led 64-63 with 2:07 remaining on Ivey's layup, but Douglas' three-point play after being fouled by Siemon gave Purdue a 66-64 advantage with 1:22 left to play.

		3-pt									
Purdue	FG-A	FG-A	FT-A	REB	PF	TP	A	TO	В	ST	MP
Shalica Hurns	7-13	0-0	3-5	4-3-7	0	17	0	2	1	1	39
Shereka Wright	6-15	2-4	3-5	2-2-4	2	17	0	2	1	1	34
Camille Cooper	3-9	0-0	0-0	1-5-6	6	6	2	2	2	1	23
Kelly Komara	3-9	2-5	0-0	0-2-2	1	8	2	1	0	1	37
Katie Douglas	6-15	3-6	3-3	1-6-7	2	18	5	6	0	5	40
Lindsey Hicks	0-0	0-0	0-0	0-0-0	0	0	0	0	0	0	0
Shinika Parks	0-3	0-2	0-0	1-1-2	1	0	1	1	0	0	12
Candi Crawford	0-2	0-0	0-2	3-1-4	4	0	2	1	0	1	11
Mary Jo Noon	0-1	0-0	0-0	0-0-0	2	0	0	0	0	0	3
Team				5-4-9				1			
TOTALS	25-67	7-17	9-15	17-24-41	16	66	12	16	4	10	200
		3-pt									
Notre Dame	FG-A	FG-A	FT-A	REB	PF	TP	A	TO	В	ST	MP
Ericka Haney	6-11	0-0	1-2	1-4-5	3	13	2	0	1	1	35
Kelley Siemon	5-11	0-0	0-0	2-7-9	3	10	6	7	0	0	40
Ruth Riley	9-13	0-0	10-14	6-7-13	3	28	1	3	7	0	35
Alicia Ratay	1-6	1-4	0-0	0-4-4	4	3	2	1	0	1	25
Niele Ivey	5-13	0-4	2-3	1-4-5	0	12	4	4	1	6	40
Jeneka Joyce	0-2	0-2	2-2	0-0-0	1	2	1	0	0	0	20
Amanda Barksdale	0-1	0-0	0-0	1-1-2	1	0	0	1	0	0	8
Team				0-0-0							
TOTALS	26-56	1-10	15-21	11-27-38	14	68	16	15	11	8	200
SCORE BY PERI	ODS		1 2	F							
Purdue			32 34	66							

Officials: Sally Bell, Scott Yarbrough, Lisa Mattingly; Attendance: 20,551



Ruth Riley cuts down the nets at the Savvis Center after Notre Dame claimed its first NCAA title with a 68-66 win over Purdue on April 1, 2001. Riley was named the Final Four's Most Outstanding Player after collecting 28 points, 13 rebounds and seven blocked shots in the championship game against the Boilermakers.

2006-07 WOMEN'S BASKETBALL



Notre Dame 58 • New Mexico 44 (First Round)

March 15, 2002 **Thompson-Boling Arena** (Knoxville, Tenn.)

On paper, Notre Dame was listed as the defending national champion, reaching the NCAA Tournament for the seventh consecutive season and ninth time in the 25-year history of the program. In reality, the Irish squad that took the floor against New Mexico in the first round of the 2002 NCAA Tournament bore little resemblance to the team which had captivated the nation with its magical run to the title less than a year earlier. Six freshmen replaced a talented core of five seniors, led by 2001 consensus national player of the year Ruth Riley.

Despite having little meaningful postseason experience under its collective belts, seventh-seeded Notre Dame looked like a group of wily veterans, using a record-setting defensive performance to topple the Lobos, 58-44, and advance to the second round in the Midwest Region. With the victory, the Irish extended their school-record winning streak in the NCAA Tournament to seven games and picked up at least one conquest in their seventh straight tournament.

The first half was a nail-biting affair with six lead changes and seven ties in the opening 20 minutes. Neither side led by more than five points in the half, but the Lobos shot 51.9 percent in the period to take a 33-30 lead at the intermission. It was an edge they would maintain through the first five minutes of the second stanza.

Trailing 39-36 at the 15:10 mark, Notre Dame put together one of the finest defensive displays in NCAA tournament history, holding New Mexico without a point for the next 12:13 and not allowing the Lobos to hit another field goal until only three seconds remained. The 11 second-half points scored by UNM tied the NCAA Midwest Region record for first and second round games, as the Irish limited their opponents to a woeful 16.7 percent (4-24) from the field in the period.

Junior guard Alicia Ratay led all scorers with 14 points, while freshman sensation Jacqueline Batteast, still recovering from a late-season knee injury, came off the bench to score 13 points and pluck five rebounds. Melissa Forest tallied 12 points in a reserve role to lead New Mexico, which was making just its second NCAA tournament appearance.

The victory was the 20th of the season for Notre Dame, marking the ninth consecutive year in which the Irish had reached the 20-win plateau.

		3-pt									
New Mexico	FG-A	FG-A	FT-A	REB	PF	TP	A	TO	B	ST	MP
Chelsea Grear	1-2	0-0	2-6	0-6-6	3	4	0	5	0	2	34
Lindsey Arndt	2-7	0-0	2-2	1-3-4	1	6	0	3	0	0	27
Jordan Adams	3-8	1-1	0-0	0-1-1	1	7	1	3	1	0	13
Molly McKinnon	2-4	1-1	0-0	1-4-5	3	5	1	0	0	2	17
Mandi Moore	5-11	0-2	0-0	1-3-4	3	10	4	4	0	3	37
Stephanie Shaw	0-6	0-1	0-1	1-0-1	2	0	1	0	0	0	25
Melissa Forest	5-10	2-3	0-0	3-2-5	2	12	0	2	0	1	20
Daja Adams	0-3	0-1	0-0	1-3-4	3	0	0	1	2	0	21
Lauren McLeod	0-0	0-0	0-0	0-0-0	0	0	0	0	0	0	6
Team				2-3-5							
TOTALS	18-51	4-9	4-9	10-25-35	18	44	7	18	3	8	200
		3-pt									
Notre Dame	FG-A	FG-A	FT-A	REB	PF	TP	A	то	В	ST	MP
Ericka Haney	0-3	0-0	0-3	2-4-6	3	0	0	2	1	0	23
Katy Flecky	2-4	0-0	1-2	2-3-5	0	5	2	0	1	2	19
Amanda Barksdale	1-3	0-0	2-2	1-4-5	2	4	0	0	2	0	16
Le'Tania Severe	1-4	0-0	7-8	1-3-4	1	9	3	2	0	3	31
Alicia Ratay	6-16	2-6	0-0	2-3-5	0	14	1	2	0	0	38
Jeneka Joyce	1-3	1-2	0-0	0-1-1	0	3	0	0	0	1	12
Jill Krause	0-0	0-0	0-0	0-0-0	0	0	0	0	0	0	1
Karen Swanson	0-0	0-0	0-0	0-0-0	0	0	0	0	0	0	1
Teresa Borton	4-5	0-0	0-0	1-1-2	3	8	2	2	1	1	19
Jacqueline Batteast	6-12	1-4	0-4	1-4-5	3	13	1	4	1	2	27
Kelsey Wicks	0-0	0-0	0-0	0-0-0	1	0	1	1	0	0	10
Allison Bustamante	1-1	0-0	0-0	0-0-0	0	2	0	0	0	0	3
Team				0-1-1							
TOTALS	22-51	4-12	10-19	10-24-34	13	58	10	13	6	9	200
SCORE BY PERIO	DDS		12	F							
New Mexico			33 11	44							
Notre Dame			30 28	58							
Officials: Yvette McKinn	ey, Mary V	Vatford, J	lack Riorda	ın; Attendand	:e: 6,1	91					

ials: Yvette McKinney, Mary Wattord, Jack Riordan; Attendance: 6,191

Tennessee 89 • Notre Dame 50 (Second Round) March 17, 2002

Thompson-Boling Arena (Knoxville, Tenn.)

Notre Dame appeared to have many things in its favor heading into a second-round NCAA Tournament matchup at sixth-ranked Tennessee. The Irish were playing on St. Patrick's Day, a date on which they held a 3-1 all-time mark. They were coming in as the seventh seed in the Midwest Region, where they had won seven of their previous eight NCAA Tournament games. And, they were sporting green jerseys for the sixth time in the history of the program, having won the previous five times they had worn the lucky color.

However, green also described the Irish roster, half of which were freshmen and whom were playing in only their second NCAA Tournament game. That inexperience would play a major role against the Lady Vols, as the hosts raced out to a 19-8 lead and never looked back, ending Notre Dame's reign as NCAA champion with an 89-50 victory at Thompson-Boling Arena.

The postseason nerves appeared to catch up with the Irish, as they shot a seasonlow 28.8 percent (17-59) from the floor and committed a season-high 26 fouls. Tennessee took advantage of Notre Dame's troubles, converting on 27 of 35 free throws (77.1 percent) and owning a 51-37 edge in the rebounding column.

Freshman guard Kelsey Wicks was the only Irish player to score in double figures, finishing with 10 points. Freshman center Teresa Borton was the high rebounder for Notre Dame, collecting six boards in a reserve effort. Three Lady Vols scored in double figures, paced by Kara Lawson's 16 points, and Courtney McDaniel led all players with nine rebounds.

		3-pt									
Notre Dame	FG-A	FG-A	FT-A	REB	PF	TP	A		В	ST	MP
Ericka Haney	2-10	0-1	0-0	3-1-4	1	4	0	2	2	1	27
Katy Flecky	0-1	0-0	0-0	0-0-0	4	0	1	0	1	1	6
Amanda Barksdale	1-1	0-0	0-0	0-4-4	4	2	2	3	2	0	16
Le'Tania Severe	3-10	0-0	2-4	3-1-4	4	8	0	7	0	2	29
Alicia Ratay	3-10	0-4	3-4	3-2-5	1	9	0	0	0	1	28
Jeneka Joyce	0-2	0-1	0-0	0-0-0	0	0	0	2	0	0	9
Jill Krause	0-1	0-0	1-2	0-1-1	0	1	0	0	0	0	2
Karen Swanson	1-2	1-2	0-0	0-1-1	0	3	1	2	0	0	4
Teresa Borton	1-4	0-0	1-5	4-2-6	5	3	1	1	1	1	24
Jacqueline Batteast	2-9	0-2	1-3	2-0-2	3	5	0	6	0	2	20
Kelsey Wicks	2-5	2-5	4-4	0-1-1	3	10	0	1	1	0	19
Allison Bustamante	2-4	1-2	0-0	0-1-1	1	5	1	1	0	0	16
Team				1-7-8							
TOTALS	17-59	4-17	12-22	16-21-37	26	50	6	25	7	8	200
		3-pt									
Tennessee	FG-A	FG-A	FT-A	REB	PF	TP	A	TO	В	ST	MP
Gwen Jackson	3-5	0-0	2-2	1-5-6	2	8	1	1	1	1	21
Brittany Jackson	3-8	2-3	2-4	3-2-5	1	10	4	1	0	1	18
Shyra Ely	1-2	0-0	4-4	2-2-4	1	6	2	1	0	1	14
April McDivitt	2-3	1-2	2-2	0-2-2	3	7	2	0	0	2	15
Kara Lawson	7-18	1-4	1-1	2-2-4	2	16	3	0	1	1	27
Michelle Snow	2-3	0-0	7-8	0-2-2	4	11	1	1	1	1	16
Tasha Butts	1-3	0-1	2-2	1-2-3	1	4	2	5	0	2	17
LaToya Davis	0-1	0-0	0-0	0-0-0	0	0	0	0	0	1	6
Amanda Canon	0-2	0-1	0-0	0-2-2	0	0	0	0	0	1	3
Michelle Munoz	3-6	0-2	0-0	1-4-5	2	6	0	3	0	0	19
Loree Moore	3-4	0-0	2-2	0-3-3	1	8	2	2	0	2	15
Ashley Robinson	3-6	0-0	2-5	1-0-1	2	8	0	0	0	1	13
Courtney McDaniel	1-2	0-0	3-5	4-5-9	2	5	1	2	0	2	11
Shalon Pillow	0-1	0-0	0-0	0-0-0	2	0	0	1	0	0	5
Team				3-2-5							
TOTALS	29-64	4-13	27-35	18-33-51	23	89	18	17	3	16	200
SCORE BY PERI	ODS		1 2	F							
Notre Dame			27 23	50							
Tennessee			53 36	89							
Officials: Yvette McKin	w Ting N	anier Ti	m Gobhardi	+ Attendance	. 5 70	90					

Officials: Yvette McKinney, Tina Napier, Tim Gebhardt; Attendance: 5,799

MCAA WOMEN'S 2003 NCAA Tournament



Notre Dame 59 • Arizona 47 (First Round)

March 23, 2003 Bramlage Coliseum (Manhattan, Kan.)

Respect is a quality that must be earned, rather than simply expected. Notre Dame came into the 2003 NCAA Tournament in search of respect after an up-and-down season that had seen the Irish ranked as high as eighth in the nation at one time. However, a rocky start in BIG EAST Conference play left Notre

Dame scrambling to make up ground late in the year and resulted in many observers tabbing the Irish as a "bubble team" that was fortunate just to be tasting the rarified air of postseason play.

As a No. 11 seed in the East Region, Notre Dame was sent up against Pac-10 Conference runner-up Arizona, the same Wildcat squad that had ousted the Irish on a buzzer-beating shot in Tucson a year earlier. However, Notre Dame had one key factor in its favor — NCAA Tournament experience. Of the 10 players on the Irish roster, seven had already played in the postseason, while much of UA's youthful lineup had never been to the "Big Dance." That turned out to be a critical point as the Irish claimed their eighth consecutive NCAA first-round win, 59-47 over the Wildcats.

Coming into the game, Notre Dame and Arizona had not played in more than a week and the long layoff showed in the first half. The teams combined for 23 turnovers and both posted miserable shooting percentages (UA - .226, ND - .194), resulting in a tight, low-scoring contest. A late 5-0 run by the Wildcats was offset by six consecutive Irish points, giving Notre Dame a 23-21 lead at the break.

The two sides stayed virtually on even terms through the first seven minutes of the second half. Arizona wiped out an early four-point deficit and opened up a 37-34 lead at the 13-minute mark when Krista Warren knocked down a pair of free throws. However, in much the same manner as they won their 2002 NCAA opening round game vs. New Mexico, the Irish relied on their defense to carry the day. Over the next 9:38, Notre Dame held Arizona to a single point, going on a 15-1 run that rocked the Wildcats, who would get no closer than nine points the rest of the way.

Senior guard Alicia Ratay had the most NCAA Tournament experience of any Irish player and it showed, as she lit up Arizona for a game-high 20 points, including a trio of three-point field goals, and added a team-high nine rebounds. Freshman forward Courtney LaVere pitched in with 15 points and seven rebounds in her postseason debut. As a team, the Irish chalked up 16 steals, matching the second-highest NCAA Tournament total in school history.

		3-pt									
Notre Dame	FG-A	FG-A	FT-A	REB	PF	TP	A	TO	В	ST	MP
Jacqueline Batteast	1-16	0-0	1-2	4-5-9	2	3	3	6	2	1	33
Courtney LaVere	4-13	0-0	7-9	4-3-7	2	15	1	2	0	3	35
Teresa Borton	4-10	0-0	0-0	3-5-8	2	8	1	0	0	1	28
Le'Tania Severe	1-3	0-0	5-6	1-6-7	2	7	3	4	0	3	33
Alicia Ratay	5-10	3-4	7-8	1-8-9	0	20	1	1	0	4	39
Jill Krause	0-0	0-0	0-0	0-0-0	0	0	0	0	0	0	0+
Karen Swanson	0-0	0-0	0-0	0-0-0	0	0	0	1	0	0	0+
Megan Duffy	1-2	0-0	4-4	0-0-0	2	6	3	3	0	3	25
Katy Flecky	0-1	0-0	0-0	1-0-1	2	0	0	2	1	1	7
Anne Weese	0-0	0-0	0-0	0-0-0	0	0	0	0	0	0	0+
Team				1-1-2							
TOTALS	16-55	3-4	24-29	15-28-43	12	59	12	19	3	16	200
		3-pt									
Arizona	FG-A	FG-A	FT-A	REB	PF	TP	A	TO	В	ST	MP
Krista Warren	7-13	0-0	3-3	7-6-13	3	17	0	6	0	2	37
Shawntinice Polk	4-14	0-0	6-8	8-8-16	4	14	2	4	3	6	30
Dee-Dee Wheeler	3-20	1-10	0-0	3-0-3	3	7	1	2	0	2	34
Aimee Grzyb	2-15	0-8	0-0	3-1-4	3	4	4	4	0	1	35
Julie Brase	1-7	1-5	0-0	3-4-7	4	3	3	2	0	3	36
CoCoa Sanford	0-0	0-0	0-0	0-0-0	0	0	0	0	0	0	0+
Natalie Jones	0-3	0-2	0-0	0-0-0	3	0	0	4	0	0	13
Phakisha Peterson	0-0	0-0	0-0	0-1-1	0	0	0	0	0	0	3
Danielle Adefeso	0-1	0-0	2-2	1-1-2	1	2	0	0	1	0	12
Team				3-3-6				1			
TOTALS	17-73	2-25	11-13	28-24-52	21	47	10	23	4	14	200
SCORE BY PERI	ODS		1 2	F							
Notre Dame			23 36	59							
Arizona			21 26	47							

Officials: Joe Cunningham, Kim Watt, Darrell Johnson; Attendance: 10,732

Notre Dame 59 • Kansas State 53 (Second Round) March 25, 2003

Bramlage Coliseum (Manhattan, Kan.)

In college athletics, history can be an excellent teacher and sometimes, it can even be a precursor of things to come. The folks in Manhattan, Kan., will now attest to that.

Twice in its previous nine NCAA Tournament appearances, Notre Dame had faced a top-three seed on its home floor in the second round and had come away victorious, turning the trick at Texas in 1997 and Texas Tech in 1998. Ironically, both of those schools are Big XII Conference members, as is Kansas State, which provided the opposition for the Irish in the second round of the 2003 tourney. The eighth-ranked (and No. 3 seeded) Wildcats were considered by many to be a darkhorse contender to reach the Final Four, but by the time night fell on Manhattan, it was Notre Dame's postseason dreams that remained in sharp focus.

Junior guard Le'Tania Severe rang up a team-high 17 points, pacing four Irish players in double figures as Notre Dame shocked a partisan Bramlage Coliseum crowd of more than 11,000 fans with a 59-53 victory over Kansas State, snapping the nation's second-longest home winning streak at 22 games. With the win, the Irish punched their ticket to the NCAA Sweet Sixteen for the fifth time in seven seasons, a feat only seven other schools in the country can match.

Much of the pre-game talk centered around the Wildcats' explosive offense which had averaged more than 75 points per game during the regular season. Meanwhile, Notre Dame had built its fortunes around a sturdy defense that was yielding less than 62 points per contest. Early on, the Irish were getting the better of this matchup, jumping out to a 144 lead behind seven early points by Severe. K-State battled back and used a 14-3 run late in the first half to take a 31-28 lead to the locker room. Little did the Wildcat faithful know that their team would never hold such a edge for the rest of the night.

Calling upon its history of strong second-half defensive performances in the NCAA Tournament, Notre Dame spun another masterpiece against Kansas State. The Irish threw a blanket over the Wildcats and held the hosts without a field goal for the first 11:03 of the season half. Actually, the drought stretched a total of 12 minutes and 43 seconds, dating back to the closing moments of the first half. In that time, K-State missed 12 consecutive shots from the floor, had seven turnovers and did not even manage an offensive rebound until the final seven seconds of the run.

However, for all the defensive success the Irish had, they could not put the Wildcats away, opening up just a 40-32 lead midway through the period. Laurie Koehn finally broke the seal for K-State with a three-pointer at the 8:57 mark, but Notre Dame continued to cling to its lead, building the margin up to nine points (48-39) on a free throw by senior guard Alicia Ratay with six minutes to go.

Koehn slowly helped bring the Wildcats back one final time, hitting another threepointer (her seventh of the game) and two free throws for a 51-49 Irish lead with 1:13 left. K-State then began fouling Notre Dame and forcing the visitors to win the game at the free throw line. The Irish were up to the challenge, hitting all eight of their charities in the final 61 seconds, including six by freshmen (four by guard Megan Duffy) to preserve one of the signature wins of the 2003 NCAA Tournament.



Megan Duffy scored 10 points and canned all four of her free throw attempts in the final 61 seconds to help Notre Dame knock off Kansas State, 59-53 in the second round of the 2003 NCAA Tournament.

2006-07 WOMEN'S BASKETBALL

NCAA Tournament History



		3-pt									
Notre Dame	FG-A	FG-A	FT-A	REI	B PF	TP	A	TO	В	ST	MP
Jacqueline Batteast	1-10	0-1	0-0	1-4-	54	2	3	0	2	1	30
Courtney LaVere	5-16	0-1	4-5	6-2-	8 3	14	0	4	1	0	32
Teresa Borton	2-3	0-0	0-0	2-4-	6 0	4	0	0	1	2	32
Le'Tania Severe	6-11	0-0	5-6	1-7-	8 3	17	4	6	0	2	40
Alicia Ratay	3-13	3-6	3-4	0-7-	7 0	12	2	2	0	2	39
Megan Duffy	2-3	2-3	4-4	0-5-	51	10	1	0	0	0	25
Katy Flecky	0-0	0-0	0-0	0-0-	0 2	0	0	1	0	1	2
Team				3-0-	3						
TOTALS	19-56	5-11	16-19	13-29-4	2 13	59	10	13	4	8	200
		3-pt									
Kansas State	FG-A	FG-A	FT-A	REI	B PF	TP	A	TO	В	ST	MP
Megan Mahoney	2-8	0-4	1-2	3-4-	74	5	5	0	1	1	40
Kendra Wecker	4-15	2-6	0-0	0-7-	7 4	10	4	5	0	3	38
Nicole Ohlde	6-10	0-0	3-4	3-8-1	1 3	15	3	4	2	1	40
Laurie Koehn	7-19	7-17	2-2	0-2-	2 0	23	0	2	0	1	38
Chelsea Domenico	0-2	0-2	0-0	1-4-	53	0	2	1	0	0	37
Brie Madden	0-1	0-0	0-1	1-0-	1 2	0	1	0	0	0	4
Amy Dutmer	0-2	0-1	0-0	0-0-	0 0	0	0	0	0	0	3
Team				3-0-	3			2			
TOTALS	19-57	9-30	6-9	11-25-3	6 16	53	15	14	3	6	200
SCORE BY PERI	ODS		1	2 F							
Notre Dame			28	31 59							
Kansas State			31	22 53							
Officials: Wesley Dean,	Joe Cunni	ngham, l	Kim Wat	; Attendance:	11,534						

Purdue 66 • Notre Dame 47 (Regional Semifinal) March 30, 2003

University of Dayton Arena (Dayton, Ohio)

For the fourth time in eight seasons, Notre Dame and Purdue squared off in the NCAA Tournament when they met up in the 2003 East Regional semifinals. The Irish had taken two of the previous three encounters, including a memorable two-point win in the 2001 national championship game. The fourth matchup provided much of the same intensity that the first three games had featured, but in the end, Purdue found the winning combination, ending Notre Dame's season, 66-47 at the University of Dayton Arena in Dayton, Ohio.

Seeking to become the lowest seed ever to reach the Elite Eight, the Irish came out cold offensively, misfiring on five of their first six shots from the floor. An early 12-3 Purdue run gave the Boilermakers their largest lead of the first half just over seven minutes into the contest. Still, Notre Dame doggedly pursued their in-state rival throughout the opening period and eventually pulled even at 27-27 on a jumper by senior guard Alicia Ratay with a minute to go in the half. A pair of Boilermaker three-pointers, sand-wiched around two Ratay free throws, took some steam out of the Irish comeback and gave Purdue a 33-29 edge at halftime.

Notre Dame had made its name in the 2003 NCAA Tournament on a strong defense, but it was the Boilers who came up with the timely stops early in the second half. Just as in the first half, the Irish struggled to find their shooting eye early in the second frame, going 2-for-10 from the field and turning the ball over four times in that stretch. When the smoke cleared, Purdue had a seemingly comfortable 55-33 lead with 12:36 remaining.

Boxed into a corner, the Irish came fighting back behind their trademark defense, which turned around and held the Boilermakers scoreless over the next 7:15. Meanwhile, the Notre Dame offense managed to slice the Purdue lead to 12 points twice, the second coming on a layup by sophomore forward Jacqueline Batteast at the 4:30 mark. It would be as close as the Irish would come, thanks to another Notre Dame dry spell that resulted in only two points the rest of the way.

Playing in her final game for the Irish, Ratay scored a team-high 16 points, while Batteast plucked a game-high 12 rebounds and blocked four shots. Sophomore center Teresa Borton added 10 rebounds and a career-high five blocks for Notre Dame. Four players scored in double figures for Purdue, led by Erika Valek who carded 19 points.

		3-pt									
Notre Dame	FG-A	FG-A	FT-A	REB	PF	TP	A	TO	В	ST	MP
Jacqueline Batteast	4-17	0-0	0-0	7-5-12	2	8	2	3	4	0	37
Courtney LaVere	3-10	0-0	0-0	2-0-2	5	6	0	2	0	0	17
Teresa Borton	4-6	0-0	0-0	3-7-10	4	8	1	0	5	2	29
Le'Tania Severe	1-3	0-0	0-2	1-4-5	3	2	1	6	0	2	33
Alicia Ratay	7-15	0-2	2-2	1-3-4	1	16	1	1	0	1	35
Jill Krause	0-0	0-0	0-1	0-0-0	0	0	0	0	0	0	1
Karen Swanson	0-0	0-0	0-0	0-0-0	0	0	0	0	0	0	1
Megan Duffy	1-5	0-2	2-2	0-1-1	1	4	2	2	0	1	23
Katy Flecky	1-6	0-2	1-2	1-3-4	2	3	2	4	0	2	23
Anne Weese	0-0	0-0	0-0	0-1-1	0	0	0	0	0	0	1
Team				2-0-2							
TOTALS	21-62	0-6	5-9	17-24-41	18	47	9	18	9	8	200
		3-pt									
Purdue	FG-A	FG-A	FT-A	REB	PF	TP	A	TO	B	ST	MP
Lindsey Hicks	3-5	0-2	0-0	1-4-5	1	6	0	1	0	2	28
Shereka Wright	5-16	0-0	2-5	5-5-10	1	12	4	4	2	3	35
Mary Jo Noon	4-9	0-0	4-4	1-6-7	1	12	0	3	0	0	29
Beth Jones	3-8	3-4	2-2	1-3-4	3	11	3	1	0	1	32
Erika Valek	7-13	2-3	3-4	0-2-2	2	19	3	2	0	1	38
Missy Taylor	0-0	0-0	0-0	0-1-1	0	0	0	0	1	0	3
Brianna Howard	0-0	0-0	0-0	0-0-0	0	0	0	0	0	0	1
Sabrina Keys	0-0	0-0	0-0	0-1-1	0	0	0	0	0	0	1
Carol Duncan	0-2	0-0	0-0	0-0-0	1	0	0	0	0	0	4
Sharika Webb	0-1	0-0	1-2	1-3-4	1	1	0	2	0	1	11
Emily Heikes	2-3	0-0	1-2	2-1-3	2	5	0	1	0	0	18
Team				2-0-2							
TOTALS	24-57	5-9	13-19	13-26-39	12	66	10	14	3	8	200
SCORE BY PERI	ODS		1 2	F							
Notre Dame			29 18	47							
Purdue			33 33	66							

Officials: Bob Trammell, Tina Napier, Gator Parrish; Attendance: 9,552

1NI



Notre Dame 69 • SMS 65 (OT) (First Round)

March 21, 2004 Joyce Center (Notre Dame, Ind.)

According to the old saying, "it's not the size of the dog in the fight, but the size of the fight in the dog." Notre Dame lost sight of that fact for a while in its 2004 NCAA Tournament opener against Southwest Missouri State and it nearly ended the season for the Irish.

Playing before an enthusiastic crowd on its own Joyce Center floor, fifth-seeded Notre Dame raced out to an early double-digit lead in the East Region first-round game, only to see the No. 12 seed Lady Bears rally back and force overtime before the Irish prevailed in the extra session, 69-65. It was the first time the Irish had ever been pushed to overtime in NCAA Tournament play, but the end result was an eighth consecutive NCAA opening-round win for Notre Dame.

Junior forward Jacqueline Batteast showed no signs of repeating the misery she endured in the 2003 NCAA Tournament, rolling up a double-double with a game-high 17 points and 11 rebounds. Sophomore forward Courtney LaVere also picked an excellent time to notch her first double-double of the season, logging 11 points and a career-high 13 rebounds, including seven offensive boards. The Irish backcourt also was sharp, as sophomore guard Megan Duffy scored 16 points and senior captain Le'Tania Severe chipped in with 11 points, seven rebounds and five assists while playing a career-best 43 minutes.

Jenni Lingor and Kari Koch shared team-high scoring honors for SMS with 15 points, while lanky post Stephanie Busbey came off the bench to knock down five of six shots and score 10 points.

Notre Dame wasted little time in asserting itself offensively, bolting to an 18-6 lead less than seven minutes into the game. Showing veteran poise from the point guard spot, Duffy scored eight points in that early spurt, banging down a pair of three-pointers. Meanwhile, the Missouri Valley Conference champion Lady Bears appeared shell-shocked by their surroundings, misfiring on seven of their first nine shots. The Irish took advantage of the visitors' struggles and pumped their margin up to 29-13 at the 9:10 mark of the first half on a jumper in the lane by Batteast.

During the ensuing media timeout, SMS coach Katie Abrahamson-Henderson challenged her team to fight through their nerves and her charges responded. The Lady Bears went on a 14.4 run to close out the first half and cut their deficit to a more manageable 33-27 score. The combination of Lingor and Koch accounted for eight points in the rally. SMS stayed within striking distance early in the second half, keeping it at a one or two possession game for the first 10 minutes. The Lady Bears then erupted again, putting together an 11.4 charge that ended with the upstarts holding a 52-50 lead after K.C. Cowgill's layup with 6:36 to play.

After seeing its big lead evaporate completely, Notre Dame wasn't about to pack up and head for the hills. Severe took her captain's title to heart and ripped off five of the next seven Irish points, including two free throws after a controversial technical foul on Abrahamson-Henderson, and Notre Dame was back in front, 57-55 with 3:21 left. SMS guard Morgan Hohenberger, who had been fairly quiet to that point, answered with a pair of clutch baskets, the second coming with her team down by two and 26 seconds remaining. Both sides had a chance to win in the closing seconds, but could not convert.

The overtime period largely belonged to Notre Dame, as the Irish scored the first five points of the bonus stanza. Senior guard Monique Hernandez put Notre Dame ahead for good on a jumper with two minutes gone in the frame. Severe then followed with two crippling drives and assists to LaVere for easy baskets, putting the Irish on top 65-59 with 39 seconds to go. SMS finally got going as Lingor buried a three-pointer six seconds later, but Duffy and Severe each made two free throws in the waning moments as Notre Dame clinched its 11th consecutive 20-win season.

		<u>ु</u> -рт									
SMS	FG-A	FG-A	FT-A	REB	PF	TP	A	то	В	ST	MP
Nicole Lehman	1-1	1-1	0-0	0-3-3	4	3	0	1	0	0	13
Meg Tierney	3-7	0-0	0-0	2-4-6	1	6	1	1	0	0	33
Jenni Lingor	3-10	2-5	7-8	3-2-5	3	15	2	3	0	0	44
Kari Koch	5-18	3-8	2-2	0-5-5	3	15	4	6	0	3	42
Morgan Hohenberger	2-6	0-1	4-4	1-3-4	4	8	4	3	0	1	32
K.C. Cowgill	3-7	1-5	0-0	0-1-1	1	7	2	1	0	2	16
Stephanie Busbey	5-6	0-0	0-0	0-3-3	1	10	2	2	1	0	12
Rachel Martin	0-2	0-1	1-2	0-2-2	0	1	0	1	0	1	6
Sarah Klaassen	0-1	0-0	0-0	1-4-5	1	0	1	0	0	0	27
Team				2-4-6				1			
TOTALS	22-58	7-21	14-16	9-31-40	18	65	16	19	1	7	225
	-	3-pt			-			-	-		
Notre Dame	FG-A	FG-A	FT-A	REB	PF	TP	A		B	ST	MP
Jacqueline Batteast	7-19	0-2	3-5	5-6-11	3	17	2	7	0	3	43
Courtney LaVere	5-10	1-1	0-0	7-6-13	2	11	3	1	3	1	28
Le'Tania Severe	2-10	0-0	7-7	2-5-7	3	11	5	2	0	3	43
Megan Duffy	4-12	2-8	6-7	0-2-2	2	16	3	2	0	2	39
Monique Hernandez	3-6	0-2	0-0	1-2-3	3	6	3	2	0	2	27
Jeneka Joyce	2-12	1-10	1-1	0-1-1	0	6	2	0	0	0	25
Teresa Borton	0-1	0-0	2-2	1-3-4	0	2	0	0	0	0	13
Breona Gray	0-0	0-0	0-0	0-0-0	1	0	0	0	0	0	1
Katy Flecky	0-0	0-0	0-0	0-0-0	1	0	0	0	0	0	3
Crystal Erwin	0-0	0-0	0-0	0-1-1	2	0	0	2	0	0	3
Team				1-3-4				1			
TOTALS	23-70	4-23	19-22	17-29-46	17	69	18	17	3	11	225
SCORE BY PERIO			1 2	ОТ	-	F					
	uthwest Missouri State		27 32	6		65					
Notre Dame Technical Foul: SMS ber	ach		33 26	10	(59					
recumcai rout: SMS ber											

Officials: Mary Day, Peter Contreras, Lorenzo Alvarez; Attendance: 6,225

Notre Dame 59 • Middle Tennessee 46 (Second Round)

March 23, 2004 Joyce Center (Notre Dame, Ind.)

Coming into the 2003-04 season, junior forward Jacqueline Batteast talked about how the added strength she had gained in the offseason would pay dividends for herself and her teammates. Against Middle Tennessee, the South Bend native used that strength to put Notre Dame on her back and almost single-handedly carry the Irish into the Sweet Sixteen.

In one of the greatest individual NCAA Tournament performances ever by a Notre Dame player, Batteast made 13 of 17 shots from the field, scoring 27 points and grabbing 12 rebounds in only 28 minutes as the Irish pulled away for a 59-46 win over Middle Tennessee in an East Region second round game at the Joyce Center. With the victory, the Irish locked up their second consecutive trip to the Sweet Sixteen and their sixth regional semifinal berth in the past eight seasons.

Batteast was the catalyst for a Notre Dame squad that shot a blistering 55.3 percent from the floor, matching the fourth-best NCAA field goal percentage mark in school history. Senior guard Jeneka Joyce complemented Batteast's performance by canning three of four three-point attempts and scoring nine points in 17 minutes of court time. Freshman forward Crystal Erwin also turned in a strong outing — literally — by collecting seven points, five rebounds and four steals while waging a physical battle in the paint.

Unlike its opening-round win over Southwest Missouri State, Notre Dame trailed for much of the first half, falling behind by five points early and later enduring a quartet of four-point deficits. However, the Irish outscored Middle Tennessee, 12-5, in the final five minutes of the first half, grabbing a 29-26 lead at the intermission on a jumper by Batteast and a fastbreak layup by senior guard Monique Hernandez in the waning seconds of the period.

The final 20 minutes proved to be a perfect marriage of Notre Dame's offensive muscle and signature defensive pressure. The Irish went on an 18-1 run to begin the second half, with Batteast scoring 12 points (6-for-7 shooting) and Joyce burying a pair of threepointers to give Notre Dame a 47-27 lead at the 11:43 mark. On the other end, the Irish held the Blue Raiders without a field goal during the first 9:16 of the stanza before Tia Stovall finally broke the ice with a jumper in the lane. By then, the die had been cast and the final score was the only question remaining. Batteast capped off her stellar night with a foul line jumper at the four-minute junction, allowing her to tie her career-high scoring total and also match the Irish record for most field goals in an NCAA Tournament game (13 by Beth Morgan vs. Alabama in 1997).

		3-pt									
Middle Tennessee	FG-A	FG-A	FT-A	REB	PF	TP	A	TO	В	ST	MP
Krystle Horton	7-14	0-0	4-7	3-1-4	2	18	0	1	0	2	36
Jennifer Justice	1-5	1-4	0-0	1-1-2	2	3	3	1	0	2	29
Tia Stovall	3-8	0-0	0-0	0-3-3	4	6	2	6	1	2	33
Keisha McClinic	1-10	0-5	0-0	4-3-7	0	2	2	3	0	6	35
Patrice Holmes	4-15	1-8	0-1	2-4-6	0	9	5	2	0	3	39
Ditte Jakobsen	0-0	0-0	0-0	0-0-0	0	0	0	0	0	0	5
Chrissy Givens	2-3	0-0	4-4	1-3-4	4	8	1	1	0	0	20
Cartia Bailey	0-0	0-0	0-0	0-0-0	1	0	0	1	0	0	3
Team				3-1-4				1			
TOTALS	18-55	2-17	8-12	14-16-30	13	46	13	16	1	15	200
		3-pt									
Notre Dame	FG-A	FG-A	FT-A	REB	PF	TP	A	TO	B	ST	MP
Jacqueline Batteast	13-17	1-1	0-1	2-10-12	1	27	1	3	1	1	28
Courtney LaVere	1-6	0-1	1-2	1-3-4	3	3	1	2	3	2	25
Le'Tania Severe	0-1	0-0	1-2	1-3-4	1	1	6	3	0	1	26
Megan Duffy	2-4	0-2	0-0	0-0-0	1	4	2	5	0	0	29
Monique Hernandez	1-2	0-1	0-0	1-2-3	0	2	4	1	0	1	15
Susie Powers	0-0	0-0	0-0	0-0-0	0	0	0	2	0	0	4
Jeneka Joyce	3-4	3-4	0-0	0-1-1	0	9	0	0	0	1	17
Teresa Borton	2-5	0-0	0-0	0-1-1	2	4	1	1	2	0	12
Breona Gray	0-0	0-0	0-0	0-0-0	1	0	0	2	0	0	6
Katy Flecky	1-2	0-0	0-1	0-1-1	4	2	3	2	0	0	10
Crystal Erwin	3-6	0-0	1-2	3-2-5	3	7	1	1	0	4	25
Anne Weese	0-0	0-0	0-0	0-1-1	0	0	0	0	0	0	3
Team				1-3-4				1			
TOTALS	26-47	4-9	3-8	9-27-36	16	59	19	23	6	10	200
SCORE BY PERIO	DDS		1 2	F							
Middle Tennessee			26 20	46							
Notre Dame			29 30	59							

Technical Fouls: Horton (MT), Erwin (ND)

Officials: Bob Trammell, Mary Day, Jack Jones; Attendance: 6,440

NCAA Tournament History

Penn State 55 • Notre Dame 49 (Regional Semifinal)

March 27, 2004 Hartford Civic Center (Hartford, Conn.)

Notre Dame did nearly everything it wanted to do in its East Regional semifinal matchup with top-seeded Penn State. The Irish turned the game into a defensive slugfest, keeping the high-powered Lady Lion offense and one of the nation's top scorers, PSU guard Kelly Mazzante, off balance all day long. In the end, it would still not be quite enough.

Mazzante nailed a transition jumper with 46 seconds remaining and Notre Dame missed two shots to tie or take the lead in the final minute as fifth-ranked Penn State squeezed out a 55-49 victory over the Irish at the Hartford Civic Center. It was a bitter pill for Notre Dame to swallow, made even more distasteful by its shooting struggles from the floor (.322) and the foul line (.600).

Junior forward Jacqueline Batteast wrapped up a superb 2004 NCAA Tournament with her third consecutive double-double, amassing game highs of 22 points and 12 rebounds. Senior guard Le Tania Severe ended her Irish career with nine points and a game-high six steals, the latter figure tying for the second-best NCAA tourney mark in school history. Jessica Brungo scored a team-high 20 points and Mazzante added 17 points for PSU.

Notre Dame's shooting woes were evident from the outset, as the Irish missed on five of their first six shots. However, Penn State was only able to open up a six-point lead, which was quickly erased when Notre Dame went on a 9-0 run behind four points from Severe. The Irish lead ballooned to five points (20-15) before the Lady Lions countered with an 8-2 spurt in the final 3:34 of the period to take a one-point edge at the break.

In the second half, Notre Dame seemed unfazed by its surroundings or circumstances, regaining a pair of five-point leads, the second at 41-36 on a jumper by sophomore forward Courtney LaVere with 10:24 to play. Penn State responded again with nine of the next 11 points to retake a two-point lead three minutes later. It stayed a one-possession game for either side during the next six minutes with the final tie coming at 49-49 on a Batteast layup at the 1:47 mark.

The Irish had two chances to grab the lead again, but Batteast's jumper with 57 seconds left came up just short and LaVere's putback attempt didn't find the mark. Mazzante then leaked out on the break and hit a pull-up jumper on the baseline to put her team in front for good. She added a steal on Notre Dame's next possession and the Lady Lions locked up the win with two free throws each from Brungo and Tanisha Wright in the final half-minute.

		3-pt									
Notre Dame	FG-A	FG-A	FT-A	REB	PF	TP	A	TO	B	ST	MP
Jacqueline Batteast	8-22	0-2	6-7	5-7-12	0	22	2	2	0	1	39
Courtney LaVere	4-14	0-2	0-2	5-0-5	4	8	0	2	1	0	21
Le'Tania Severe	3-9	0-0	3-4	2-3-5	5	9	0	2	1	6	34
Megan Duffy	0-2	0-1	0-0	1-2-3	2	0	1	1	0	0	28
Monique Hernandez	0-1	0-1	0-0	0-0-0	1	0	0	1	0	1	5
Susie Powers	0-0	0-0	0-0	0-0-0	0	0	0	0	0	0	1
Jeneka Joyce	1-4	1-3	0-0	0-2-2	0	3	0	0	0	0	30
Teresa Borton	2-2	0-0	0-2	1-2-3	0	4	1	1	0	1	19
Katy Flecky	1-4	1-3	0-0	0-1-1	1	3	2	0	0	0	10
Crystal Erwin	0-1	0-0	0-0	0-1-1	1	0	3	0	0	1	13
Team				3-1-4				1			
TOTALS	19-59	2-12	9-15	17-19-36	14	49	9	10	2	10	200
		3-pt									
Penn State	FG-A	FG-A	FT-A	REB	PF	TP	A	TO	B	ST	MP
Jessica Brungo	8-19	1-7	3-3	2-4-6	2	20	1	1	1	1	39
Reicina Russell	0-2	0-0	0-1	2-8-10	2	0	0	1	2	0	33
Kelly Mazzante	6-16	3-8	2-4	3-5-8	2	17	0	1	1	3	39
Jess Strom	2-6	2-6	4-4	0-1-1	2	10	6	6	0	0	40
Tanisha Wright	2-4	0-0	2-2	2-4-6	3	6	4	2	0	1	31
Jennifer Brendan	0-0	0-0	0-0	0-1-1	0	0	0	0	0	0	1
Melanie Croser	0-0	0-0	0-0	0-0-0	0	0	0	1	0	0	1
Amanda Brown	0-1	0-0	2-2	2-1-3	1	2	0	0	0	0	13
Ashli Schwab	0-0	0-0	0-0	0-0-0	1	0	0	0	0	0	2
Jennifer Harris	0-0	0-0	0-0	0-0-0	0	0	0	0	0	0	1
Team				2-1-3				2			
TOTALS	18-48	6-21	13-16	13-25-38	13	55	11	14	4	5	200
SCORE BY PERIO	ODS		1 2	F							
Notre Dame			22 27	49							
Penn State			23 32	55							
Penn State	hlaan Lync	h Cama	23 32	55	14.25	3					

Officials: Bill Titus, Kathleen Lynch, Cameron Inouye; Attendance: 14,253



2005 NCAA Tournament

Notre Dame 61 • UC Santa Barbara 51 (First Round)

March 19, 2005 Save Mart Center (Fresno, Calif.)

Entering its NCAA Tempe Region first-round matchup with 13th-seeded UC Santa Barbara, Notre

Dame was well aware of the Gauchos' penchant for pulling off upsets in postseason play. However, the Irish have posted their fair share of big victories in NCAA Tournament action and they knew just how to handle any potential upset from UCSB. After a tight first half that saw six ties and four lead changes, No. 4 seed Notre Dame

came out of halftime on a 16-7 run and went on to register a 61-51 win over Santa Barbara. The victory marked the 10th consecutive year that the Irish won their opening-round game in the NCAA Tournament and the sixth time in the past nine NCAA games that Notre Dame held its opponent to less than 60 points.

Junior guard Megan Duffy led three Irish players in double figures with a game-high 18 points, including nine in the final 1:24 after the Gauchos had tried to make a late rally. Junior forward Courtney LaVere, a Ventura, Calif., native who had been recruited by UCSB, added 10 points, as did sophomore guard Breona Gray. Mia Fisher was the only Santa Barbara player to finish in double figures, ending up with 18 points. Interestingly, both teams' top players — Notre Dame's Jacqueline Batteast and UCSB's Kristen Mann — were held largely in check, as Batteast had eight points and a game-high 10 rebounds, and Mann was limited to seven points on 2-of-14 shooting.

The Irish made the first run of the game, going on a 9-2 run midway through the first half to open up the largest lead by either side in the period (19-12). The Gauchos answered with an 11-2 spurt of their own to retake the lead, staying in front after Kate Bauman's old-fashioned three-point play gave them a 26-23 edge at the 4:04 mark. Bauman then committed a gaffe by getting whistled for a technical foul 15 seconds later, leading to an 8-2 Irish run that gave Notre Dame a 31-28 lead at the half.

The Irish then put together their game-turning run during the first 10 minutes of the second half, building a 47-35 lead with 9:56 remaining. UCSB battled valiantly and got as close as four points (50-46) on Brandy Richardson's layup with 3:10 to go. However, Gray came up with a critical steal and breakaway layup less than a minute later, and following Mann's seventh turnover of the night, Duffy sealed the win by hitting an off-handed baseline jumper as the shot clock expired with 1:24 to go.

		3-pt									
UC Santa Barbara	FG-A	FG-A	FT-A	REB	PF	TP	A	TO	В	ST	MP
Brandy Richardson	1-4	0-2	0-1	2-2-4	3	2	3	2	0	1	26
Autumn Nichols	2-3	0-0	3-4	2-6-8	0	7	0	3	1	2	24
Kristen Mann	2-14	1-4	2-2	1-7-8	0	7	1	7	0	2	39
Mia Fisher	6-14	0-0	6-6	2-1-3	4	18	1	0	0	2	39
Karena Bonds	0-4	0-3	0-0	2-0-2	3	0	2	1	0	0	19
Jessica Wilson	1-5	0-3	0-0	1-1-2	5	2	1	1	1	0	21
Kate Bauman	3-3	0-0	3-3	0-0-0	1	9	0	2	1	0	13
Sha'Rae Gibbons	0-0	0-0	0-0	0-0-0	0	0	1	0	0	0	1
Erin O'Bryan	2-5	2-5	0-0	0-3-3	3	6	2	2	0	1	18
Brittanie Taylor-James	0-0	0-0	0-0	0-0-0	0	0	0	0	0	0	0+
Kat Suderman	0-0	0-0	0-0	0-0-0	0	0	0	0	0	0	0+
Team				3-1-4				1			
TOTALS	17-52	3-17	14-16	13-21-34	19	51	11	19	3	8	200
		3-pt									
Notre Dame	FG-A	FG-A	FT-A	REB	PF	TP	A	TO	B	ST	MP
Jacqueline Batteast	4-14	0-2	0-3	1-9-10	2	8	3	3	1	1	38
Courtney LaVere	5-10	0-0	0-1	2-5-7	3	10	2	2	0	0	29
Teresa Borton	2-2	0-0	0-0	2-1-3	4	4	0	2	1	0	22
Megan Duffy	4-8	2-3	8-10	1-2-3	2	18	3	4	0	2	37
Breona Gray	4-8	0-0	2-4	1-0-1	2	10	2	1	0	3	28
Tulyah Gaines	0-1	0-0	0-0	1-0-1	0	0	0	3	0	1	8
Charel Allen	1-6	0-1	5-6	0-1-1	1	7	0	1	0	2	19
Melissa D'Amico	1-1	0-0	0-0	1-0-1	0	2	0	0	0	0	5
Crystal Erwin	1-2	0-0	0-0	3-3-6	3	2	1	1	0	0	14
Team				2-3-5							
TOTALS	22-52	2-6	15-24	14-24-38	17	61	11	17	2	9	200
SCORE BY PERIO	DS		1 2	F							
UC Santa Barbara			28 23	51							
Notre Dame			31 30	61							
Technical Foul: Rauman	(UCSR)										

Technical Foul: Bauman (UCSB)

Officials: Denny Mayer, Mary Struckhoff, Connie Perkins; Attendance: 2,108

Arizona State 70 • Notre Dame 61 (First Round)

March 21, 2005 Save Mart Center (Fresno, Calif.)

As any basketball fan will tell you, the pendulum of emotion can swing in one direction and then just as quickly, it can reverse course and head the other way. For much of the first half of its NCAA second-round game with Arizona State, Notre Dame had the momentum going its way with a double-digit lead and a stifling defense. Then, the pendulum swung back in the faces of the Irish and it was enough to knock them right out of the NCAA Tournament.

ASU outscored Notre Dame, 27-5 during a 13-minute stretch that crossed between halves and went on to defeat the Irish, 70-61. Notre Dame had been looking to reach the Sweet 16 for the third consecutive season, but instead it wound up allowing its highest postseason point total since 2002.

Junior guard Megan Duffy narrowly missed a career-high scoring performance, finishing with a game-best 24 points, while senior All-America forward Jacqueline Batteast closed out her brilliant career with 20 points and eight rebounds. However, the Irish didn't get any support beyond their top two players, who accounted for all but 17 of Notre Dame's points. The Irish also were hampered by a season-high tying 23 turnovers, not to mention Arizona State's 53.3 percent shooting in the second half.

Things appeared rosy for Notre Dame in the first half, as the Irish erased an early 7-0 ASU advantage by scoring 20 of the next 27 points. A pair of free throws by Duffy gave Notre Dame a 27-14 lead with 3:47 to play in the period. That's when the Sun Devils began to mount their comeback, going on a 9-1 run to end the frame and trim the Irish lead to five-points by the intermission.

It took all of 93 seconds after halftime for the Notre Dame lead to disappear entirely, and ASU then built its edge up to 41-32 with 10:17 to play. In the midst of the Sun Devil rally, the Irish lost a key cog in their arsenal when freshman guard Charel Allen was fouled on a breakaway layup attempt and wound up suffering a season-ending knee injury.

Trailing by eight with less than four minutes to play, Notre Dame made one final charge, as Batteast hit a jumper and Duffy made two free throws to get within 58-54 at the 2:34 mark. That's where the rally ended, as ASU's Reagan Pariseau hit a jumper of her own on the Sun Devils' next possession and Arizona State wound up converting seven of eight free throws in the final 49 seconds to preserve the win and their first-ever Sweet 16 berth.

		3-pt									
Arizona State	FG-A	FG-A	FT-A	REB	PF	TP	A	TO	В	ST	MP
Emily Westerberg	2-10	0-0	2-4	1-7-8	2	6	5	4	1	3	31
Aubree Johnson	4-11	0-2	4-4	5-4-9	1	12	2	4	1	1	32
Kristen Kovesdy	5-8	0-0	0-1	1-2-3	3	10	1	5	0	1	22
Kylan Loney	6-8	3-5	5-6	1-1-2	3	20	4	3	0	0	35
Carrie Buckner	1-3	0-0	0-0	1-4-5	4	2	5	0	1	5	26
Reagan Pariseau	1-4	0-2	2-2	0-0-0	2	4	1	1	0	3	20
Lauren Stagg	0-1	0-0	0-0	0-0-0	1	0	0	1	0	0	2
Betsy Boardman	2-4	1-3	0-0	1-2-3	2	5	0	1	0	0	9
Amy Denson	5-13	1-1	0-0	7-1-8	1	11	1	3	0	0	21
Jenny Thigpin	0-0	0-0	0-0	0-0-0	0	0	0	0	0	0	2
Team				1-1-2							
TOTALS	26-62	5-13	13-17	18-22-40	19	70	19	22	3	13	200
		3-pt									
Notre Dame	FG-A	FG-A	FT-A	REB	PF	TP	A	TO	В	ST	MP
Jacqueline Batteast	8-19	0-0	4-4	3-5-8	1	20	1	4	3	1	39
Courtney LaVere	2-6	0-1	4-6	1-1-2	4	8	0	5	3	3	32
Teresa Borton	3-5	0-0	0-0	3-5-8	1	6	0	2	2	4	29
Megan Duffy	6-12	3-6	9-10	0-3-3	0	24	4	5	1	4	37
Breona Gray	1-6	0-0	1-2	1-0-1	1	3	0	2	0	1	23
Tulyah Gaines	0-1	0-0	0-0	0-1-1	4	0	2	2	0	1	16
Charel Allen	0-2	0-0	0-0	0-0-0	2	0	0	0	0	2	8
Crystal Erwin	0-0	0-0	0-0	1-3-4	4	0	0	3	0	1	16
Team				2-3-5							
TOTALS	20-51	3-7	18-22	11-21-32	17	61	7	23	9	17	200
SCORE BY PERIO	ODS		1 2	F							
Arizona State			23 47	70							

Officials: Sally Bell, Beverly Roberts, Mary Struckhoff; Attendance: 2,598



2006 NCAA Tournament

Boston College 78 • Notre Dame 61 (First Round)

March 19, 2006 Mackey Arena (West Lafayette, Ind.)

Timing is everything in the postseason. There have been numerous tales of teams that have caught

the proverbial "lightning in a bottle" and ridden that hot streak all the way to a national championship. Unfortunately for Notre Dame, the Irish picked the worst possible time to have one of their coldest shooting nights of the season, dousing their NCAA Tournament hopes in a flash.

No. 9 seed Notre Dame shot a frigid 34.3 percent (23-of-67) from the floor and missed 11 consecutive shots during one stretch, leading to a 78-61 loss at the hands of eighth-seeded Boston College in the first round of the NCAA Tournament. It marked the first time since 1994 (and just the third time in school history) the Irish did not win at least one game in the NCAA Tournament, snapping a string of 10 consecutive NCAA first-round wins.

Freshman guard Lindsay Schrader proved to be one of the bright spots for Notre Dame, closing out her rookie campaign with a career-high 29 points on 12-of-23 shooting while tying for the third-highest single-game scoring output ever logged by an Irish player in the NCAA Tournament. Senior All-America guard Megan Duffy ended her brilliant career with 15 points and five assists, with the latter total giving her an even 500 handouts at Notre Dame.

As one might expect from an 8-9 matchup in the NCAA Tournament, the first half was a tightly-played affair, although Boston College led the entire way and the Irish found themselves playing from behind. Still, Notre Dame stayed within striking distance for most of the period, getting within 18-17 on Courtney LaVere's jumper at the 7:21 mark. BC tried to pull away, but Schrader got her side back within five points (27-22) with 3:50 left in the first half before the Irish shooting woes commenced.

Notre Dame made only one of 12 shots during the next 8:26, while Boston College went on a 19-4 run to blow the game open. The Irish doggedly tried to cut into the deficit, getting as close as 11 points on two occasions, the second with 9:06 to play on a layup by Tulyah Gaines. However, the Eagles kept Notre Dame at arm's length the remainder of the contest, converting 22-of-29 foul shots in the second half alone (29-of-36 for the game) to end the season for the Irish.

		3-pt									
Notre Dame	FG-A	FG-A	FT-A	REB	PF	TP	A	TO	В	ST	MP
Courtney LaVere	1-5	0-0	0-0	2-0-2	1	2	0	1	1	1	16
Tulyah Gaines	1-7	0-0	1-1	1-3-4	4	3	1	0	0	1	16
Megan Duffy	6-15	3-8	0-0	1-3-4	0	15	5	1	0	0	40
Lindsay Schrader	12-23	1-1	4-7	2-2-4	4	29	0	1	1	2	37
Breona Gray	1-7	1-5	0-0	1-2-3	0	3	1	1	0	0	26
Charel Allen	0-3	0-1	2-2	1-2-3	4	2	1	0	0	2	21
Chandrica Smith	1-2	0-0	0-4	3-0-3	3	2	0	0	0	0	8
Melissa D'Amico	0-2	0-0	2-2	0-0-0	4	2	1	2	0	0	17
Crystal Erwin	1-3	0-0	1-2	4-2-6	6	3	1	2	0	1	19
Team				2-0-2							
TOTALS	23-67	5-15	10-18	17-14-31	26	61	10	8	2	7	200
		3-pt									
Boston College	FG-A	FG-A	FT-A	REB	PF	TP	A	то	B	ST	MP
Brooke Queenan	3-10	2-3	10-12	3-8-11	4	18	1	1	0	0	30
Aja Parham	7-9	0-0	2-3	0-4-4	1	16	4	3	0	0	36
Kathrin Ress	5-8	0-0	5-5	2-2-4	5	15	1	2	0	0	19
Sarah Marshall	2-6	0-0	0-0	1-3-4	3	4	5	1	0	1	40
Kindyll Dorsey	3-8	1-4	3-4	1-2-3	1	10	1	0	0	0	38
Brittanny Johnson	0-2	0-0	5-6	2-3-5	2	5	0	1	0	0	12
Lisa Macchia	3-5	0-0	4-6	1-7-8	2	10	4	2	2	0	25
Team				2-1-3				1			
TOTALS	23-48	3-7	29-36	12-30-42	18	78	16	11	2	1	200
SCORE BY PERI	ODS		1 2	2 F							
Notre Dame			26 35	5 61							
Boston College			37 4	1 78							
Technical Foul: Erwin (-										

Officials: Scotty Hermann, Eric Larson, Metta Roberts; Attendance: 3,203

NCAA Tournament Results

1992 - Midwest Region (First Round)

March 18 – #5 UCLA 93, #12 Notre Dame 72 Pauley Pavilion; Westwood, Calif.

1994 - East Region (First Round)

March 16 – #10 Minnesota 81, #7 Notre Dame 76 Joyce Center; Notre Dame, Ind.

1996 - Midwest Region (Second Round)

March 15 – #12 Notre Dame 73, #5 Purdue 60 Lubbock Municipal Coliseum; Lubbock, Texas March 17 – #4 Texas Tech 82, #12 Notre Dame 67 Lubbock Municipal Coliseum; Lubbock, Texas

1997 – NCAA Final Four East Region (Champion)

March 15 – #6 Notre Dame 93, #11 Memphis 62 Frank Erwin Center; Austin, Texas March 17 – #6 Notre Dame 86, #3 Texas 83 Frank Erwin Center; Austin, Texas March 22 – #6 Notre Dame 87, #2 Alabama 71 Frank McGuire Arena; Columbia, S.C. March 24 – #6 Notre Dame 62, #5 George Washington 52 Frank McGuire Arena; Columbia, S.C. March 28 – #3 Tennessee 80, #6 Notre Dame 66 *(Final Four)* Riverfront Coliseum; Cincinnati, Ohio

1998 - Midwest Region (Regional Semifinal)

March 13 – #9 Notre Dame 78, #8 SMS 64 Lubbock Municipal Coliseum; Lubbock, Texas March 15 – #9 Notre Dame 74, #1 Texas Tech 59 Lubbock Municipal Coliseum; Lubbock, Texas March 21 – # 4 Purdue 70, #9 Notre Dame 65 Lubbock Municipal Coliseum; Lubbock, Texas

1999 - West Region (Second Round)

March 15 – #5 Notre Dame 61, #12 St. Mary's (Calif.) 57 Pete Maravich Assembly Center; Baton Rouge, La. March 17 – #4 LSU 74, #5 Notre Dame 64 Pete Maravich Assembly Center; Baton Rouge, La.

2000 - Mideast Region (Regional Semifinal)

March 17 – #2 Notre Dame 87, #15 San Diego 61 Joyce Center; Notre Dame, Ind. March 19 – #2 Notre Dame 95, #7 George Washington 60 Joyce Center; Notre Dame, Ind. March 25 – #3 Texas Tech 69, #2 Notre Dame 65 The Pyramid; Memphis, Tenn.

2001 - NCAA CHAMPION Midwest Region (Champion)

March 17 – #1 Notre Dame 98, #16 Alcorn State 49 Joyce Center; Notre Dame, Ind. March 19 – #1 Notre Dame 88, #8 Michigan 54 Joyce Center; Notre Dame, Ind. March 24 – #1 Notre Dame 69, #5 Utah 54 Pepsi Center; Denver, Colo. March 26 – #1 Notre Dame 72, # 3 Vanderbilt 64 Pepsi Center; Denver, Colo. March 30 – #1 Notre Dame 90, #1 Connecticut 75 (*Final Four*) Savvis Center; St. Louis, Mo. April 1 – #1 Notre Dame 68, #3 Purdue 66 (*Championship*) Savvis Center; St. Louis, Mo.

2002 - Midwest Region (Second Round)

March 15 – #7 Notre Dame 58, #10 New Mexico 44 Thompson-Boling Arena; Knoxville, Tenn. March 17 – #2 Tennessee 89, #7 Notre Dame 50 Thompson-Boling Arena; Knoxville, Tenn.

2003 - East Region (Regional Semifinal)

March 23 – #11 Notre Dame 59, #6 Arizona 47 Bramlage Coliseum; Manhattan, Kan. March 25 – #11 Notre Dame 59, #3 Kansas State 53 Bramlage Coliseum; Manhattan, Kan. March 30 – #2 Purdue 66, #11 Notre Dame 47 University of Dayton Arena; Dayton, Ohio

2004 - East Region (Regional Semifinal)

March 21 – #5 Notre Dame 69, #12 SMS 65 (OT) Joyce Center; Notre Dame, Ind. March 23 – #5 Notre Dame 59, #13 Middle Tennessee 46 Joyce Center; Notre Dame, Ind. March 27 – #1 Penn State 55, #5 Notre Dame 49 Hartford Civic Center; Hartford, Conn.

2005 - Tempe Region (Second Round)

March 19 – #4 Notre Dame 61, #13 UC Santa Barbara 51 Save Mart Center; Fresno, Calif. March 21 – #5 Arizona State 70, #4 Notre Dame 61 Save Mart Center; Fresno, Calif.

2006 - Albuquerque Region (First Round)

March 19 – #8 Boston College 78, #9 Notre Dame 61 Mackey Arena; West Lafayette, Ind.

Overall NCAA Tournament record: 22-12 (.647)

NCAA Final Four record: 2-1 (.667) Home: 6-1 (.857) Away: 3-4 (.429) Neutral: 13-7 (.650)

<u>Notes</u>: Numbers listed are teams' regional seeds ... beginning in 2005, regions named according to their regional sites.

Individual NCAA Tournament Records

Doint

Points	
36	Beth Morgan vs. Alabama, 3/22/97
32	(East Region Semifinal at Columbia, S.C.) Ruth Riley vs. Vanderbilt, 3/26/01
	(Midwest Region Final at Denver, Colo.)
29	Lindsay Schrader vs. Boston College, 3/19/06 (Albuquerque Region First Round at West Lafayette, Ind.)
29	Katryna Gaither at Texas, 3/17/97
29	(East Region Second Round at Austin, Texas) Beth Morgan at Texas, 3/17/97
20	(East Region Second Round at Austin, Texas)
Rebound	S
16	Katryna Gaither vs. George Washington, 3/24/97
14	(East Region Final at Columbia, S.C.) Ruth Riley vs. Utah, 3/24/01
14	(Midwest Region Semifinal at Denver, Colo.)
14	Kelley Siemon vs. George Washington, 3/19/00 (Mideast Region Second Round at Notre Dame, Ind.)
13	six times (last: Courtney LaVere vs. SMS, 3/21/04
	(East Region First Round at Notre Dame, Ind.))
Assists	
11	Mollie Peirick at Texas Tech, 3/15/98
11	(Midwest Region Second Round at Lubbock, Texas) Mollie Peirick vs. Alabama, 3/22/97
	(East Region Semifinal at Columbia, S.C.)
9	Niele Ivey vs. Vanderbilt, 3/26/01 (Midwest Region Final at Denver, Colo.)
9	Mollie Peirick vs. Southwest Missouri State, 3/13/98
8	(Midwest Region First Round at Lubbock, Texas) five times (last: Niele Ivey vs. Michigan, 3/19/01
	(Midwest Region Second Round at Notre Dame, Ind.))
Blocks	
7	Ruth Riley vs. Purdue, 4/1/01
5	(National Championship at St. Louis, Mo.) Teresa Borton vs. Purdue, 3/30/03
	(East Region Semifinal at Dayton, Ohio)
5	Ruth Riley vs. Connecticut, 3/30/01 (National Semifinal at St. Louis, Mo.)
5	Amanda Barksdale vs. Alcorn State, 3/17/01
4	(Midwest Region First Round at Notre Dame, Ind.) four times (last: Jacqueline Batteast vs. Purdue, 3/30/03
•	(East Region Semifinal at Dayton, Ohio))
Steals	
7	Niele Ivey vs. Southwest Missouri State, 3/13/98
6	(Midwest Region First Round at Lubbock, Texas) Le'Tania Severe vs. Penn State, 3/27/04
	(East Region Semifinal at Hartford, Conn.)
6	Niele Ivey vs. Purdue, 4/1/01 (National Championship at St. Louis, Mo.)
6	Niele Ivey vs. Texas Tech, 3/25/00
6	(Mideast Region Semifinal at Memphis, Tenn.) Jeannine Augustin vs. Memphis, 3/15/97
	(East Region First Round at Austin, Texas)
5	three times (last: Niele Ivey vs. George Washington, 3/19/00 (Mideast Region Second Round at Notre Dame, Ind.))
Field Go a	
13	Jacqueline Batteast vs. Middle Tennessee, 3/23/04
	(East Region Second Round at Notre Dame, Ind.)
13	Beth Morgan vs. Alabama, 3/22/97 (East Region Semifinal at Columbia, S.C.)
12	Lindsay Schrader vs. Boston College, 3/19/06
11	(Albuquerque Region First Round at West Lafayette, Ind.) Ruth Riley vs. Vanderbilt, 3/26/01
11	(Midwest Region Final at Denver, Colo.)
11	Katryna Gaither at Texas, 3/17/97 (East Region Second Round at Austin, Texas)

Field Goals Attempted

Field Goa	ls Attempted
23	Lindsay Schrader vs. Boston College, 3/19/06
22	(Albuquerque Region First Round at West Lafayette, Ind.) Jacqueline Batteast vs. Penn State, 3/27/04
22	(East Region Semifinal at Hartford, Conn.) Beth Morgan vs. Alabama, 3/22/97
	(East Region Semifinal at Columbia, S.C.)
21	Ruth Riley vs. Vanderbilt, 3/26/01 (Midwest Region Final at Denver, Colo.)
21	Beth Morgan vs. Tennessee, 3/28/97
21	(National Semifinal at Cincinnati, Ohio) Beth Morgan vs. Minnesota, 3/16/94
	(East Region First Round at Notre Dame, Ind.)
	Il Percentage (min. 6 made)
1.000 (8-8)	Rosanne Bohman at Texas, 3/17/97 (East Region Second Round at Austin, Texas)
1.000 (6-6)	Ruth Riley vs. Alcorn State, 3/17/01 (Midwest Region First Round at Notre Dame, Ind.)
.875 (7-8)	Ruth Riley vs. San Diego, 3/17/00
.818 (9-11)	(Mideast Region First Round at Notre Dame, Ind.) Katryna Gaither at Texas Tech, 3/17/96
	(Midwest Region Second Round at Lubbock, Texas)
.765 (13-17)	Jacqueline Batteast vs. Middle Tennessee, 3/23/04 (East Region Second Round at Notre Dame, Ind.)
Three-Poi	int Field Goals made
6	Sheila McMillen vs. Purdue, 3/21/98
6	(Midwest Region Semifinal at Lubbock, Texas) Beth Morgan vs. Alabama, 3/22/97
4	(East Region Semifinal at Columbia, S.C.) three times (last: Alicia Ratay vs. Connecticut, 3/30/01
4	(National Semifinal at St. Louis, Mo.))
Three-Po	int Field Goals Attempted
11	Beth Morgan at Texas Tech, 3/17/96
10	(Midwest Region Second Round at Lubbock, Texas) Jeneka Joyce vs. Southwest Missouri State, 3/21/04
10	(East Region First Round at Notre Dame, Ind.) Sheila McMillen vs. Purdue, 3/21/98
	(Midwest Region Semifinal at Lubbock, Texas)
10	Beth Morgan vs. Alabama, 3/22/97 (East Region Semifinal at Columbia, S.C.)
9	Sheila McMillen vs. Saint Mary's (Calif.), 3/13/99 (West Region First Round at Baton Rouge, La.)
Three-Po	int Field Goal Percentage (min. 3 made)
.800 (4-5)	Alicia Ratay vs. Connecticut, 3/30/01
.750 (3-4)	(National Semifinal at St. Louis, Mo.) four times (last: Jeneka Joyce vs. Middle Tennessee, 3/23/04
	(East Region Second Round at Notre Dame, Ind.))
.600	three times (last: Niele Ivey (3-5) vs. San Diego, 3/17/00 (Mideast Region First Round at Notre Dame, Ind.))
Free Thro	ws Made
14	Beth Morgan at Texas, 3/17/97
10	(East Region Second Round at Austin, Texas) four times (last: Ruth Riley vs. Purdue, 4/1/01
10	(National Championship at St. Louis, Mo.))
Free Thro	ws Attempted
18	Beth Morgan at Texas, 3/17/97 (East Region Second Round at Austin, Texas)
14	Ruth Riley vs. Purdue, 4/1/01
13	(National Championship at St. Louis, Mo.) Michelle Marciniak at UCLA, 3/18/92
12	(Midwest Region First Round at Westwood, Calif.) Ruth Riley vs. Vanderbilt, 3/26/01
	(Midwest Region Final at Denver, Colo.)
12	Niele Ivey vs. George Washington, 3/19/00 (Mideast Region Second Round at Notre Dame, Ind.)
Free Thro	w Percentage (min. 6 made)
1.000 (10-10)	Beth Morgan vs. Alabama, 3/22/97
	(East Region Semifinal at Columbia, S.C.)
1.000 (8-8)	Niele Ivey vs. Connecticut, 3/30/01 (National Semifinal at St. Louis, Mo.)
1.000 (8-8)	Katryna Gaither vs. Tennessee, 3/28/97 (National Semifinal at Cincinnati, Ohio)
1.000 (7-7)	Le'Tania Severe vs. Southwest Missouri State, 3/21/04
.900 (9-10)	(East Region First Round at Notre Dame, Ind.) Megan Duffy vs. Arizona State, 3/21/05
	(Tempe Region Second Round at Fresno, Calif.)

政

Team NCAA Tournament Records

Most Points (Game)

MOSt I U	ints (Game)
98	vs. Alcorn State, 3/17/01
	(Midwest Region First Round at Notre Dame, Ind.)
95	vs. George Washington, 3/19/00
	(Mideast Region Second Round at Notre Dame, Ind.)
93	vs. Memphis, 3/15/97 (East Region First Round at Austin, Texas)
90	vs. Connecticut, 3/30/01 (National Semifinal at St. Louis, Mo.)
88	vs. Michigan, 3/19/01
	(Midwest Region Second Round at Notre Dame, Ind.)
Most Po	ints (One Half)
55 (2nd)	vs. Alabama, 3/22/97 (East Region Semifinal at Columbia, S.C.)
53 (2nd)	vs. Connecticut, 3/30/01 (National Semifinal at St. Louis, Mo.)
52 (2nd)	vs. George Washington, 3/19/00
	(Mideast Region Second Round at Notre Dame, Ind.)
52 (2nd)	vs. Memphis, 3/15/97 (East Region First Round at Austin, Texas)
51 (2nd)	vs. Alcorn State, 3/17/01
	(Midwest Region First Round at Notre Dame, Ind.)
Forwart I	Dointo (Como)

Fewest Points (Game)

47	vs. Purdue, 3/30/03 (East Region Semifinal at Dayton, Ohio)
49	vs. Penn State, 3/27/04 (East Region Semifinal at Hartford, Conn.)
50	at Tennessee, 3/17/02
	(Midwest Region Second Round at Knoxville, Tenn.)
58	vs. New Mexico, 3/15/02
	(Midwest Region First Round at Knoxville, Tenn.)
59	three times (last: vs. Middle Tennessee, 3/23/04
	(East Region Second Round at Notre Dame, Ind.))

Deter 10 H-16 .

rewest	roints (Une Half)
18 (1st)	vs. Purdue, 3/30/03 (East Region Semifinal at Dayton, Ohio)
22 (1st)	vs. Penn State, 3/27/04 (East Region Semifinal at Hartford, Conn.)
23 (1st)	vs. Arizona, 3/23/03 (East Region First Round at Manhattan, Kan.)
23 (2nd)	at Tennessee, 3/17/02
20 (200)	(Midwest Region Second Round at Knoxville, Tenn.)
Rebour	
62	vs. Alcorn State, 3/17/01 (Midwest Region First Round at Notre Dame, Ind.)
54	vs. George Washington, 3/19/00 (Mideast Region Second Round at Notre Dame, Ind.)
53	vs. George Washington, 3/24/97 (East Region Final at Columbia, S.C.)
51	vs. Memphis, 3/15/97 (East Region First Round at Austin, Texas)
47	vs. Alabama, 3/22/97 (East Region Semifinal at Columbia, S.C.)
Assists	
25	vs. Memphis, 3/15/97 (East Region First Round at Austin, Texas)
22	vs. Alcorn State, 3/17/01
	(Midwest Region First Round at Notre Dame, Ind.)
21	vs. Michigan, 3/19/01
	(Midwest Region Second Round at Notre Dame, Ind.)
20	vs. San Diego, 3/17/00
	(Mideast Region First Round at Notre Dame, Ind.)
19	vs. Middle Tennessee, 3/23/04
	(East Region Second Round at Notre Dame, Ind.)
Blocks	
11	vs. Purdue, 4/1/01 (National Championship at St. Louis, Mo.)
9	vs. Arizona State, 3/21/05
	(Tempe Region Second Round at Fresno, Calif.)
9	vs. Purdue, 3/30/03 (East Region Semifinal at Dayton, Ohio)
8	four times (last: vs. Alcorn State, 3/17/01
	(Midwest Region First Round at Notre Dame, Ind.))
Steals	
20	vs. Southwest Missouri State, 3/13/98 (Midwest Region First Round at Lubbock, Texas)
17	
11	vs. Arizona State, 3/21/05 (Tempe Region Second Round at Fresno, Calif.)
16	
16	vs. Arizona, 3/23/03 (Fact Pagion First Pound at Manhattan Kan)
16	(East Region First Round at Manhattan, Kan.)
10	vs. Purdue, 3/15/96 (Midwest Region First Round at Lubbock, Texas)
14	twice (last: vs. San Diego, 3/17/00
1.4	twice (last. vs. Sall Diego, S/17/00

(Mideast Region First Round at Notre Dame, Ind.))

vs. Alcorn State, 3/17/01
(Midwest Region First Round at Notre Dame, Ind.)
vs. Memphis, 3/15/97 (East Region First Round at Austin, Texas)
vs. Michigan, 3/19/01
(Midwest Region Second Round at Notre Dame, Ind.)
vs. Alabama, 3/22/97 (East Region Semifinal at Columbia, S.C.)
vs. Southwest Missouri State, 3/13/98 (Midwart Pagion First Paynd at Lubback Tarra)
(Midwest Region First Round at Lubbock, Texas)
lls Attempted
at UCLA, 3/18/92 (Midwart Region First Round at Westwood, Calif.)
(Midwest Region First Round at Westwood, Calif.) vs. Southwest Missouri State, 3/21/04
(East Region First Round at Notre Dame, Ind.)
twice (last: vs. Boston College, 3/19/06
(Albuquerque Region First Round at West Lafayette, Ind.)
l Percentage (min. 20 made)
vs. San Diego, 3/17/00
(Mideast Region First Round at Notre Dame, Ind.)
vs. Alabama, 3/22/97 (East Region Semifinal at Columbia, S.C.)
vs. Vanderbilt, 3/26/01 (Midwest Region Final at Denver, Colo.)
vs. Middle Tennessee, 3/21/04
(East Region Second Round at Notre Dame, Ind.) at LSU, 3/15/99 (West Region Second Round at Baton Rouge, La.)
int Field Goals Made
four times (last: vs. Connecticut, 3/30/01
(National Semifinal at St. Louis, Mo.))
twice (last: vs. Utah, 3/24/01
(Midwest Region Semifinal at Denver, Colo.))
int Field Goals Attempted
vs. Southwest Missouri State, 3/21/04
(East Region First Round at Notre Dame, Ind.)
at Texas Tech, 3/17/96
(Midwest Region Second Round at Lubbock, Texas)
vs. Michigan, 3/19/01
(Midwest Region Second Round at Notre Dame, Ind.) vs. Purdue, 3/21/98 (Midwest Region Semifinal at Lubbock, Texas)
at Tennessee, 3/17/02
(Midwest Region Second Round at Knoxville, Tenn.)
int Field Goal Percentage (min. 5 made)
vs. Alabama, 3/22/97 (East Region Semifinal at Columbia, S.C.)
vs. Connecticut, 3/30/01 (National Semifinal at St. Louis, Mo.)
vs. George Washington, 3/19/00
(Mideast Region Second Round at Notre Dame, Ind.)
ows Made
vs. George Washington, 3/19/00 (Mideast Region Second Round at
Notre Dame, Ind.) <i>(tied school record)</i>
vs. Connecticut, 3/30/01 (National Semifinal at St. Louis, Mo.) vs. Purdue, 3/15/96 (Midwest Region First Round at Lubbock, Texas
vs. Arizona, 3/23/03 (East Region First Round at Lubbock, Texas
at Texas, 3/17/97 (East Region Second Round at Austin, Texas)
ows Attempted
vs. George Washington, 3/19/00
(Mideast Region Second Round at Notre Dame, Ind.)
vs. Connecticut, 3/30/01 (National Semifinal at St. Louis, Mo.)
vs. San Diego, 3/17/00
(Mideast Region First Round at Notre Dame, Ind.)
vs. Purdue, 3/15/96
(Midwest Region First Round at Lubbock, Texas)
vs. Alcorn State, 3/17/01 (Midwest Region First Round at Notre Dame, Ind.)
_
ext UCLA 2/18/02 (Midwast Parian First Pound at Wastwood Calif)
at UCLA, 3/18/92 (Midwest Region First Round at Westwood, Calif.) vs. Southwest Missouri State, 3/21/04
(East Region First Round at Notre Dame, Ind.)

at Kansas State, 3/25/03 (East Region Second Round at Manhattan, Kan.)

政

.842 (16-19)

Opponent NCAA Tournament Records

Most Points (Individual): 31 by Chamique Holdsclaw (Tennessee), 3/28/97 (National Semifinal at Cincinnati, Ohio)

Most Points (Team, Game): 92 by UCLA, 3/18/92 (Midwest Region First Round at Westwood, Calif.)

Most Points (Team, One Half): 56 (2nd) by UCLA, 3/18/92 (Midwest Region First Round at Westwood, Calif.)

Fewest Points (Team, Game): 44 by New Mexico, 3/17/02 (Midwest Region First Round at Knoxville, Tenn.)

Fewest Points (Team, One Half): 11 by New Mexico, 3/17/02 (Midwest Region First Round at Knoxville, Tenn.) (tied NCAA Midwest Region first & second round game record)

Most Rebounds (Individual): 17 by Kelly Schumacher (Connecticut), 3/30/01 (National Semifinal at St. Louis, Mo.)

Most Rebounds (Team): 64 by UCLA, 3/18/92 (Midwest Region First Round at Westwood, Calif.)

Most Assists (Individual): 13 by Vanessa Wallace (Texas), 3/17/97 (East Region Second Round at Austin, Texas)

Most Assists (Team): 23 by UCLA, 3/18/92 (Midwest Region First Round at Westwood, Calif.)

Most Blocks (Individual): 6 by Tajama Abraham (George Washington), 3/24/97 (East Region Final at Columbia, S.C.)

Most Blocks (Team): 7, twice (last: by Purdue, 3/15/96 (Midwest Region First Round at Lubbock, Texas))

Most Steals (Individual): 6, three times (last: by Keisha McClinic (Middle Tennessee), 3/23/04 (East Region Second Round at Notre Dame, Ind.))

Most Steals (Team): 17 by George Washington, 3/19/00 (Mideast Region Second Round at Notre Dame, Ind.)

Most Field Goals Made (Individual): 13 by Chamique Holdsclaw (Tennessee), 3/28/97 (National Semifinal at Cincinnati, Ohio)

Most Field Goals Made (Team): 34, twice (last: by Texas, 3/17/97 (East Region Second Round at Austin, Texas))

Fewest Field Goals Made (Team): 15 by Alcorn State, 3/17/01 (Midwest Region First Round at Notre Dame, Ind.)

Most Field Goals Attempted (Individual): 25 by Chamique Holdsclaw (Tennessee), 3/28/97 (National Semifinal at Cincinnati, Ohio)

Most Field Goals Attempted (Team): 83 by UCLA, 3/18/92 (Midwest Region First Round at Westwood, Calif.)

Fewest Field Goals Attempted (Team): 48, twice (last: by Boston College, 3/19/06 (Albuquerque Region First Round at West Lafayette, Ind.)

Highest Field Goal Percentage (Individual - min. 6 made): .875 (7-8) by Carla Littleton (Texas), 3/17/97 (East Region Second Round at Austin, Texas)

- Highest Field Goal Percentage (Team min. 20 made): .523 (34-65) by Texas, 3/17/97 (East Region Second Round at Austin, Texas)
- Lowest Field Goal Percentage (Team): .211 (15-71) by Alcorn State, 3/17/01 (Midwest Region First Round at Notre Dame, Ind.)

Most Three-Point Field Goals Made (Individual): 7 by Laurie Koehn (Kansas State), 3/25/03 (East Region Second Round at Manhattan, Kan.)

Most Three-Point Field Goals Made (Team): 9, twice (last: by Kansas State, 3/25/03 (East Region Second Round at Manhattan, Kan.))

Fewest Three-Point Field Goals Made (Team): 1 by UCLA, 3/18/92 (Midwest Region First Round at Westwood, Calif.)

Most Three-Point Field Goals Attempted (Individual): 17 by Laurie Koehn (Kansas State), 3/25/03 (East Region Second Round at Manhattan, Kan.)

Most Three-Point Field Goals Attempted (Team): 41 by Alcorn State, 3/17/01 (Midwest Region First Round at Notre Dame, Ind.)

Fewest Three-Point Field Goals Attempted (Team): 5 by UCLA, 3/18/92 (Midwest Region First Round at Westwood, Calif.)

Highest Three-Point Field Goal Percentage (Individual - min. 3 made): .750 (3-4), three times (last: by Erika Valek (Purdue), 3/30/03 (East Region Semifinal at Dayton, Ohio))

Highest Three-Point Field Goal Percentage (Team - min. 5 made): .556 (5-6) by Purdue, 3/30/03 (East Region Semifinal at Dayton, Ohio)

Lowest Three-Point Field Goal Percentage (Team): .080 (2-25) by Arizona, 3/23/03 (East Region First Round at Manhattan, Kan.)

Most Free Throws Made (Individual): 10, twice (last: by Brooke Queenan (Boston College), 3/19/06 (Albuquerque Region First Round at West Lafayette, Ind.))

Most Free Throws Made (Team): 29 by Boston College, 3/19/06 (Albuquerque Region First Round at West Lafayette, Ind.)

Fewest Free Throws Made (Team): 3 by George Washington, 3/24/97 (East Region Final at Columbia, S.C.)

Most Free Throws Attempted (Individual): 12, three times (last: by Brooke Queenan (Boston College), 3/19/06 (Albuquerque Region First Round at West Lafayette, Ind.))

Most Free Throws Attempted (Team): 36 by Boston College, 3/19/06 (Albuquerque Region First Round at West Lafayette, Ind.)

Fewest Free Throws Attempted (Team): 9, twice (last: by Kansas State, 3/25/03 (East Region Second Round at Manhattan, Kan.))

Highest Free Throw Percentage (Individual - min. 6 made): 1.000 (6-6), five times (last: by Mia Fisher (UC Santa Barbara), 3/19/05 (Tempe Region First Round at Fresno, Calif.)

Highest Free Throw Percentage (Team - min. 15 made): .810 (17-21) by Southwest Missouri State, 3/13/98 (Midwest Region First Round at Lubbock, Texas)

Lowest Free Throw Percentage (Team): .300 (3-10) by George Washington, 3/24/97 (East Region Final at Columbia, S.C.)

All-Time Series



Le'Tania Severe scored 11 points and dished out six assists in a 2003 win at Arizona State.

ALASK	A-ANCHORAGE		
Notre D	ame leads 1-0		
Home: (0-0, Away: 1-0, Neut	ral: 0-0	
Date	Site		Score
3/20/81	Anchorage, Alaska *	W	59-58
* – Northe	ern Lights Tournament		
ADRIA	N		
	leads 1-0		
	0-0, Away: 0-0, Neut	ral: 0-1	
<u>Date</u>	Site		<u>Score</u>
3/7/80	Upland, Ind. *	L	59-73
* – AIAW	Midwest Regional		
ALABA	MA		
	a leads 3-1		
Home: (0-1, Away: 0-1, Neut	ral: 1-1	
<u>Date</u>	Site		<u>Score</u>
1/16/83	Notre Dame, Ind.	L	56-71
2/13/85	Tuscaloosa, Ala.	L	62-67
12/3/94	Irvine, Calif. *	L	87-105
3/22/97	Columbia, S.C. !	W	87-71
* – UCI/N	lewport Beach Marriott C	lassic	
! – NCAA	Tournament (East Region	nal Semifina	l)
ALCOR	RN STATE		
	ame leads 1-0		
Home: 1	1-0, Away: 0-0, Neut	ral: 0-0	
<u>Date</u>	<u>Site</u>		<u>Score</u>
3/17/01	Notre Dame, Ind.	W	98-49
* – NCAA	Tournament (First Roun	d)	
ARIZO	NA		
	ame leads 3-1		
	1-0, Away: 0-1, Neut	ral: 2-0	
Date	Site		<u>Score</u>
12/3/88	Richmond, Va. *	W (ot)	85-81
, ,	Notre Dame, Ind.	W	95-65
11/24/01	Tucson, Ariz.	L	70-72
3/23/03	Manhattan, Kan. ^	W	59-47
	ors Women's Classic		
$^{-}$ – NCAA	Tournament (First Roun	d)	

70NA STATE

ARIZO	NA STATE		
	State leads 2-1		
	-0, Away: 1-1, Neutra	1: 0-1	
Date	Site		Score
1/27/83	Tempe, Ariz.	L W	57-82
12/7/02 3/21/05	Tempe, Ariz. *	L	81-52
	Fresno, Calif. ^ eneca Hoops for the Cure C		61-70
	Tournament (Second Roun		
		<i>u)</i>	
ARKAN	ISAS STATE		
Notre D	ame leads 1-0		
Home: 0	-0, Away: 0-0, Neutra	l: 1-0	
<u>Date</u>	Site		Score
12/17/05	Las Vegas, Nev. *	W	77-54
* – Duel ir	n the Desert		
ARMY			
	ame leads 1-0		
	-0, Away: 0-0, Neutra	1. 0.0	
Date	Site	1. 0-0	Score
11/26/01	Notre Dame, Ind.	W	89-57
		**	05-51
AUBUR	l N		
Notre D	ame leads 1-0		
Home: 0	-0, Away: 0-0, Neutra	l: 1-0	
<u>Date</u>	Site		<u>Score</u>
11/14/04	Boulder, Colo. *	W	77-64
* – WBCA	Classic		
AUGUS	TANA		
	ame leads 1-0		
	-0, Away: 0-0, Neutra	1: 0-0	
Date	Site		Score
1/13/83	Notre Dame, Ind.	W	87-66
			01 00
BALL S			
Ball Sta	te leads 2-1		
Home: 1	-0, Away: 0-1, Neutra	1: 0-1	
<u>Date</u>	Site		<u>Score</u>
2/11/81	Muncie, Ind.	L	61-79
3/6/81	Bloomington, Ind. *	L	69-76
1/28/82		W	60-57
* - AIAWS	State Tournament		
BOSTO	N COLLEGE		
	ame leads 10-5		
Notre D		l: 0-1	
Home: 7	'-0, Away: 3-4, Neutra Site		Score
Home: 7	-0, Away: 3-4, Neutra	L	<u>Score</u> 55-59
Home: 7	- 0, Away: 3-4, Neutra <u>Site</u>		
Home: 7 Date 12/30/83	'-0, Away: 3-4, Neutra <u>Site</u> Chestnut Hill, Mass. *	L	55-59
Home: 7 <u>Date</u> 12/30/83 1/6/96	/-0, Away: 3-4, Neutra <u>Site</u> Chestnut Hill, Mass. * Notre Dame, Ind.	L W	55-59 80-51
Home: 7 <u>Date</u> 12/30/83 1/6/96 1/7/97	/-0, Away: 3-4, Neutra <u>Site</u> Chestnut Hill, Mass. * Notre Dame, Ind. Chestnut Hill, Mass.	L W W	55-59 80-51 61-57
Home: 7 <u>Date</u> 12/30/83 1/6/96 1/7/97 2/12/97	'-0, Away: 3-4, Neutra <u>Site</u> Chestnut Hill, Mass. * Notre Dame, Ind. Chestnut Hill, Mass. Notre Dame, Ind.	L W W	55-59 80-51 61-57 91-64
Home: 7 <u>Date</u> 12/30/83 1/6/96 1/7/97 2/12/97 1/17/98	'-0, Away: 3-4, Neutra <u>Site</u> Chestnut Hill, Mass. * Notre Dame, Ind. Chestnut Hill, Mass. Notre Dame, Ind. Chestnut Hill, Mass.	L W W W L	55-59 80-51 61-57 91-64 76-78
Home: 7 <u>Date</u> 12/30/83 1/6/96 1/7/97 2/12/97 1/17/98 12/30/98 2/3/99 2/5/00	'-0, Away: 3-4, Neutra <u>Site</u> Chestnut Hill, Mass. * Notre Dame, Ind. Chestnut Hill, Mass. Notre Dame, Ind. Chestnut Hill, Mass. Notre Dame, Ind. Notre Dame, Ind.	L W W L L	55-59 80-51 61-57 91-64 76-78 65-78
Home: 7 <u>Date</u> 12/30/83 1/6/96 1/7/97 2/12/97 1/17/98 12/30/98 2/3/99 2/5/00 2/3/01	'-0, Away: 3-4, Neutra <u>Site</u> Chestnut Hill, Mass. * Notre Dame, Ind. Chestnut Hill, Mass. Notre Dame, Ind. Chestnut Hill, Mass. Notre Dame, Ind. Notre Dame, Ind. Chestnut Hill, Mass.	L W W L L W	55-59 80-51 61-57 91-64 76-78 65-78 74-59
Home: 7 <u>Date</u> 12/30/83 1/6/96 1/7/97 2/12/97 1/17/98 12/30/98 2/3/99 2/5/00	'-0, Away: 3-4, Neutra <u>Site</u> Chestnut Hill, Mass. * Notre Dame, Ind. Chestnut Hill, Mass. Notre Dame, Ind. Chestnut Hill, Mass. Notre Dame, Ind. Notre Dame, Ind. Chestnut Hill, Mass. Notre Dame, Ind.	L W W L L W W	55-59 80-51 61-57 91-64 76-78 65-78 74-59 72-59
Home: 7 <u>Date</u> 12/30/83 1/6/96 1/7/97 2/12/97 1/17/98 12/30/98 2/3/99 2/5/00 2/3/01 2/10/02 1/29/03	'-0, Away: 3-4, Neutra <u>Site</u> Chestnut Hill, Mass. * Notre Dame, Ind. Chestnut Hill, Mass. Notre Dame, Ind. Chestnut Hill, Mass. Notre Dame, Ind. Notre Dame, Ind. Chestnut Hill, Mass. Notre Dame, Ind. Chestnut Hill, Mass.	L W W L L W W W W W L	55-59 80-51 61-57 91-64 76-78 65-78 74-59 72-59 81-65 60-44 48-76
Home: 7 <u>Date</u> 12/30/83 1/6/96 1/7/97 2/12/97 1/17/98 12/30/98 2/3/99 2/5/00 2/3/01 2/3/01 2/10/02 1/29/03 1/31/04	(-0, Away: 3-4, Neutra <u>Site</u> Chestnut Hill, Mass. * Notre Dame, Ind. Chestnut Hill, Mass. Notre Dame, Ind. Chestnut Hill, Mass. Notre Dame, Ind. Notre Dame, Ind. Chestnut Hill, Mass. Notre Dame, Ind. Chestnut Hill, Mass. Notre Dame, Ind. Chestnut Hill, Mass. Notre Dame, Ind.	L W W L L W W W W W W W	$\begin{array}{c} 55\text{-}59\\ 80\text{-}51\\ 61\text{-}57\\ 91\text{-}64\\ 76\text{-}78\\ 65\text{-}78\\ 74\text{-}59\\ 72\text{-}59\\ 81\text{-}65\\ 60\text{-}44\\ 48\text{-}76\\ 52\text{-}50\\ \end{array}$
Home: 7 <u>Date</u> 12/30/83 1/6/96 1/7/97 2/12/97 1/17/98 12/30/98 2/3/99 2/5/00 2/3/01 2/10/02 1/29/03 1/21/04 2/2/05	'-0, Away: 3-4, Neutra <u>Site</u> Chestnut Hill, Mass. * Notre Dame, Ind. Chestnut Hill, Mass. Notre Dame, Ind. Chestnut Hill, Mass. Notre Dame, Ind. Notre Dame, Ind. Chestnut Hill, Mass. Notre Dame, Ind. Chestnut Hill, Mass. Notre Dame, Ind. Chestnut Hill, Mass. Notre Dame, Ind. Notre Dame, Ind.	L W W L L W W W W W W W W W	$\begin{array}{c} 55\text{-}59\\ 80\text{-}51\\ 61\text{-}57\\ 91\text{-}64\\ 76\text{-}78\\ 65\text{-}78\\ 74\text{-}59\\ 72\text{-}59\\ 81\text{-}65\\ 60\text{-}44\\ 48\text{-}76\\ 52\text{-}50\\ 64\text{-}57\\ \end{array}$
Home: 7 <u>Date</u> 12/30/83 1/6/96 1/7/97 2/12/97 1/17/98 12/30/98 2/3/99 2/5/00 2/3/01 2/10/02 1/29/03 1/31/04 2/2/05 2/15/05	'-0, Away: 3-4, Neutra <u>Site</u> Chestnut Hill, Mass. * Notre Dame, Ind. Chestnut Hill, Mass. Notre Dame, Ind. Chestnut Hill, Mass. Notre Dame, Ind. Notre Dame, Ind. Chestnut Hill, Mass. Notre Dame, Ind. Chestnut Hill, Mass. Notre Dame, Ind. Chestnut Hill, Mass.	L W W L L W W W W W W W W W	$\begin{array}{c} 55{-}59\\ 80{-}51\\ 61{-}57\\ 91{-}64\\ 76{-}78\\ 65{-}78\\ 74{-}59\\ 72{-}59\\ 81{-}65\\ 60{-}44\\ 48{-}76\\ 52{-}50\\ 64{-}57\\ 54{-}47\\ \end{array}$
Home: 7 <u>Date</u> 12/30/83 1/6/96 1/7/97 2/12/97 1/17/98 12/30/98 2/3/99 2/5/00 2/3/01 2/10/02 1/29/03 1/31/04 2/2/05 3/19/06	(-0, Away: 3-4, Neutra <u>Site</u> Chestnut Hill, Mass. * Notre Dame, Ind. Chestnut Hill, Mass. Notre Dame, Ind. Chestnut Hill, Mass. Worte Dame, Ind. Chestnut Hill, Mass. West Lafayette, Ind. #	L W W L L W W W W W W W W W	$\begin{array}{c} 55\text{-}59\\ 80\text{-}51\\ 61\text{-}57\\ 91\text{-}64\\ 76\text{-}78\\ 65\text{-}78\\ 74\text{-}59\\ 72\text{-}59\\ 81\text{-}65\\ 60\text{-}44\\ 48\text{-}76\\ 52\text{-}50\\ 64\text{-}57\\ \end{array}$
Home: 7 <u>Date</u> 12/30/83 1/6/96 1/7/97 2/12/97 1/17/98 12/30/98 2/3/99 2/5/00 2/3/01 2/10/02 1/29/03 1/31/04 2/2/05 3/19/06 * - Nike C	/-0, Away: 3-4, Neutra <u>Site</u> Chestnut Hill, Mass. * Notre Dame, Ind. Chestnut Hill, Mass. Notre Dame, Ind. Chestnut Hill, Mass. Worte Dame, Ind. Chestnut Hill, Mass. West Lafayette, Ind. # Christmas Classic	L W W L L W W W W W W W W W	$\begin{array}{c} 55{-}59\\ 80{-}51\\ 61{-}57\\ 91{-}64\\ 76{-}78\\ 65{-}78\\ 74{-}59\\ 72{-}59\\ 81{-}65\\ 60{-}44\\ 48{-}76\\ 52{-}50\\ 64{-}57\\ 54{-}47\\ \end{array}$
Home: 7 <u>Date</u> 12/30/83 1/6/96 1/7/97 2/12/97 1/17/98 12/30/98 2/3/99 2/5/00 2/3/01 2/10/02 1/29/03 1/31/04 2/2/05 3/19/06 * - Nike C	(-0, Away: 3-4, Neutra <u>Site</u> Chestnut Hill, Mass. * Notre Dame, Ind. Chestnut Hill, Mass. Notre Dame, Ind. Chestnut Hill, Mass. Worte Dame, Ind. Chestnut Hill, Mass. West Lafayette, Ind. #	L W W L L W W W W W W W W W	$\begin{array}{c} 55{-}59\\ 80{-}51\\ 61{-}57\\ 91{-}64\\ 76{-}78\\ 65{-}78\\ 74{-}59\\ 72{-}59\\ 81{-}65\\ 60{-}44\\ 48{-}76\\ 52{-}50\\ 64{-}57\\ 54{-}47\\ \end{array}$
Home: 7 <u>Date</u> 12/30/83 1/6/96 1/7/97 2/12/97 1/17/98 12/30/98 2/3/99 2/5/00 2/3/01 2/10/02 1/29/03 1/31/04 2/2/05 3/19/06 * – Nike C # – NCAA	/-0, Away: 3-4, Neutra <u>Site</u> Chestnut Hill, Mass. * Notre Dame, Ind. Chestnut Hill, Mass. Notre Dame, Ind. Chestnut Hill, Mass. Worte Dame, Ind. Chestnut Hill, Mass. West Lafayette, Ind. # Christmas Classic	L W W L L W W W W W W W W W	$\begin{array}{c} 55{-}59\\ 80{-}51\\ 61{-}57\\ 91{-}64\\ 76{-}78\\ 65{-}78\\ 74{-}59\\ 72{-}59\\ 81{-}65\\ 60{-}44\\ 48{-}76\\ 52{-}50\\ 64{-}57\\ 54{-}47\\ \end{array}$
Home: 7 <u>Date</u> 12/30/83 1/6/96 1/7/97 2/12/97 1/17/98 12/30/98 2/3/99 2/3/01 2/10/02 1/29/03 1/31/04 2/2/05 3/19/06 * – Nike C # – NCAA BOSTO	 40, Away: 3-4, Neutra <u>Site</u> Chestnut Hill, Mass. * Notre Dame, Ind. Chestnut Hill, Mass. Notre Dame, Ind. Chestnut Hill, Mass. Were Dame, Ind. Chestnut Hill, Mass. West Lafayette, Ind. # hristmas Classic Tournament (First Round) N UNIVERSITY 	L W W L L W W W W W L W W W L	$\begin{array}{c} 55{-}59\\ 80{-}51\\ 61{-}57\\ 91{-}64\\ 76{-}78\\ 65{-}78\\ 74{-}59\\ 72{-}59\\ 81{-}65\\ 60{-}44\\ 48{-}76\\ 52{-}50\\ 64{-}57\\ 54{-}47\\ \end{array}$
Home: 7 <u>Date</u> 12/30/83 1/6/96 1/7/97 2/12/97 1/17/98 12/30/98 2/3/99 2/5/00 2/3/01 2/10/02 1/29/03 1/31/04 2/2/05 3/19/06 * - Nike C # - NCAA BOSTO Boston	 4-0, Away: 3-4, Neutra <u>Site</u> Chestnut Hill, Mass. * Notre Dame, Ind. Chestnut Hill, Mass. Notre Dame, Ind. Chestnut Hill, Mass. West Lafayette, Ind. # Christmas Classic Tournament (First Round) N UNIVERSITY University leads 1-0 	L W W U L W W W W W U L W W U L	$\begin{array}{c} 55{-}59\\ 80{-}51\\ 61{-}57\\ 91{-}64\\ 76{-}78\\ 65{-}78\\ 74{-}59\\ 72{-}59\\ 81{-}65\\ 60{-}44\\ 48{-}76\\ 52{-}50\\ 64{-}57\\ 54{-}47\\ \end{array}$
Home: 7 <u>Date</u> 12/30/83 1/6/96 1/7/97 2/12/97 1/17/98 12/30/98 2/3/99 2/5/00 2/3/01 2/10/02 1/29/03 1/31/04 2/2/05 3/19/06 * - Nike C # - NCAA BOSTO Boston	 40, Away: 3-4, Neutra <u>Site</u> Chestnut Hill, Mass. * Notre Dame, Ind. Chestnut Hill, Mass. Notre Dame, Ind. Chestnut Hill, Mass. Were Dame, Ind. Chestnut Hill, Mass. West Lafayette, Ind. # hristmas Classic Tournament (First Round) N UNIVERSITY 	L W W U L W W W W W U L W W U L	$\begin{array}{c} 55{-}59\\ 80{-}51\\ 61{-}57\\ 91{-}64\\ 76{-}78\\ 65{-}78\\ 74{-}59\\ 72{-}59\\ 81{-}65\\ 60{-}44\\ 48{-}76\\ 52{-}50\\ 64{-}57\\ 54{-}47\\ \end{array}$
Home: 7 <u>Date</u> 12/30/83 1/6/96 1/7/97 2/12/97 1/17/98 12/30/98 2/3/99 2/5/00 2/3/01 2/10/02 1/29/03 1/31/04 2/15/05 3/19/06 * - Nike C # - NCAA BOSTO Boston Home: 0	 4-0, Away: 3-4, Neutra <u>Site</u> Chestnut Hill, Mass. * Notre Dame, Ind. Chestnut Hill, Mass. Notre Dame, Ind. Chestnut Hill, Mass. West Lafayette, Ind. # <i>thristmas Classic</i> Tournament (First Round) N UNIVERSITY University leads 1-0 -1, Away: 0-0, Neutral 	L W W U L W W W W W U L W W U L	55-59 80-51 61-57 91-64 76-78 65-78 74-59 72-59 81-65 60-44 48-76 52-50 64-57 54-47 61-78
Home: 7 <u>Date</u> 12/30/83 1/6/96 1/7/97 2/12/97 1/17/98 12/30/98 2/3/09 2/5/00 2/3/01 2/10/02 1/29/03 1/31/04 2/2/05 2/15/05 3/19/06 * - Nike C # - NCAA BOSTO Boston Home: 0 Date 1/19/86	 40, Away: 3-4, Neutra <u>Site</u> Chestnut Hill, Mass. * Notre Dame, Ind. Chestnut Hill, Mass. Notre Dame, Ind. Chestnut Hill, Mass. West Lafayette, Ind. # Christmas Classic Tournament (First Round) N UNIVERSITY University leads 1-0 -1, Away: 0-0, Neutra Site Notre Dame, Ind. 	L W W U U W W W W U U W W W U U D I: 0-0	55-59 80-51 61-57 91-64 76-78 65-78 74-59 72-59 81-65 60-44 48-76 52-50 64-57 54-47 61-78
Home: 7 <u>Date</u> 12/30/83 1/6/96 1/7/97 2/12/97 1/17/98 12/30/98 2/3/09 2/5/00 2/3/01 2/10/02 1/29/03 1/31/04 2/10/05 2/15/05 3/19/06 * - Nike C # - NCAA BOSTO Boston Home: 0 Date 1/19/86 BOWLI	 4-0, Away: 3-4, Neutra <u>Site</u> Chestnut Hill, Mass. * Notre Dame, Ind. Chestnut Hill, Mass. Notre Dame, Ind. Chestnut Hill, Mass. West Lafayette, Ind. # Christmas Classic Tournament (First Round) N UNIVERSITY University leads 1-0 -1, Away: 0-0, Neutra <u>Site</u> Notre Dame, Ind. 	L W W U U W W W W U U W W W U U D I: 0-0	55-59 80-51 61-57 91-64 76-78 65-78 74-59 72-59 81-65 60-44 48-76 52-50 64-57 54-47 61-78
Home: 7 <u>Date</u> 12/30/83 1/6/96 1/7/97 2/12/97 1/17/98 12/30/98 2/3/09 2/5/00 2/3/01 2/2/00 1/29/03 1/31/04 2/2/05 2/15/05 3/19/06 * - Nike C # - NCAA BOSTO Boston Home: 0 Date 1/19/86 BOWLII Notre D	 40, Away: 3-4, Neutra <u>Site</u> Chestnut Hill, Mass. * Notre Dame, Ind. Chestnut Hill, Mass. Notre Dame, Ind. Chestnut Hill, Mass. West Lafayette, Ind. # <i>Thistmas Classic</i> Tournament (First Round) N UNIVERSITY University leads 1-0 -1, Away: 0-0, Neutra <u>Site</u> Notre Dame, Ind. 	L W W W W W W W W W W W W U L D 1: 0-0 L	55-59 80-51 61-57 91-64 76-78 65-78 74-59 72-59 81-65 60-44 48-76 52-50 64-57 54-47 61-78
Home: 7 <u>Date</u> 12/30/83 1/6/96 1/7/97 2/12/97 1/17/98 12/30/98 2/3/09 2/5/00 2/3/01 2/2/00 1/29/03 1/31/04 2/2/05 2/15/05 3/19/06 * - Nike C # - NCAA BOSTO Boston Home: 0 Date 1/19/86 BOWLII Notre D Home: 1	 4-0, Away: 3-4, Neutra <u>Site</u> Chestnut Hill, Mass. * Notre Dame, Ind. Chestnut Hill, Mass. Notre Dame, Ind. Chestnut Hill, Mass. West Lafayette, Ind. # <i>thristmas Classic</i> Tournament (First Round) N UNIVERSITY University leads 1-0 -1, Away: 0-0, Neutra <u>Site</u> Notre Dame, Ind. 	L W W W W W W W W W W W W U L D 1: 0-0 L	55-59 80-51 61-57 91-64 76-78 65-78 74-59 72-59 81-65 60-44 48-76 52-50 64-57 54-47 61-78 <u>Score</u> 72-74
Home: 7 <u>Date</u> 12/30/83 1/6/96 1/7/97 2/12/97 1/17/98 12/30/98 2/3/99 2/5/00 2/3/01 2/3/01 1/29/03 1/31/04 2/2/05 2/15/05 3/19/06 * – Nike C # – NCAA BOSTO Boston Home: 0 Date 1/19/86 BOWLI Notre D Home: 1 Date	 4-0, Away: 3-4, Neutra <u>Site</u> Chestnut Hill, Mass. * Notre Dame, Ind. Chestnut Hill, Mass. Notre Dame, Ind. Chestnut Hill, Mass. West Lafayette, Ind. # <i>Inistmas Classic</i> Tournament (First Round) N UNIVERSITY University leads 1-0 -1, Away: 0-0, Neutra <u>Site</u> Notre Dame, Ind. 	L W W W W W W W W W W W U L L H I: 0-0 L	55-59 80-51 61-57 91-64 76-78 65-78 74-59 72-59 81-65 60-44 48-76 52-50 64-57 54-47 61-78 <u>Score</u> 72-74
Home: 7 <u>Date</u> 12/30/83 1/6/96 1/7/97 2/12/97 1/17/98 12/30/98 2/3/99 2/3/01 2/10/02 1/29/03 1/31/04 2/2/05 3/19/06 * – Nike C # – NCAA BOSTO Boston Home: 0 Date 1/19/86 BOWLII Notre D Home: 1 Date 1/26/96	 4-0, Away: 3-4, Neutra <u>Site</u> Chestnut Hill, Mass. * Notre Dame, Ind. Chestnut Hill, Mass. Notre Dame, Ind. Chestnut Hill, Mass. West Lafayette, Ind. # <i>Inistmas Classic</i> Tournament (First Round) N UNIVERSITY University leads 1-0 -1, Away: 0-0, Neutra <u>Site</u> Notre Dame, Ind. 	L W W W W W W W W W W W U L L C I: 0-0 L L I: 0-0 W	55-59 80-51 61-57 91-64 76-78 65-78 74-59 72-59 81-65 60-44 48-76 52-50 64-57 54-47 61-78 <u>Score</u> 72-74 <u>Score</u> 92-67
Home: 7 <u>Date</u> 12/30/83 1/6/96 1/7/97 2/12/97 1/17/98 12/30/98 2/3/99 2/3/01 2/10/02 1/29/03 1/31/04 2/2/05 3/19/06 * – Nike C # – NCAA BOSTO Boston Home: 0 Date 1/19/86 BOWLLI Notre D Home: 1 Date 1/26/96 11/23/96	 4-0, Away: 3-4, Neutra <u>Site</u> Chestnut Hill, Mass. * Notre Dame, Ind. Chestnut Hill, Mass. Notre Dame, Ind. Chestnut Hill, Mass. West Lafayette, Ind. # <i>Inistmas Classic</i> Tournament (First Round) N UNIVERSITY University leads 1-0 -1, Away: 0-0, Neutra <u>Site</u> Notre Dame, Ind. NG GREEN ame leads 2-0 -0, Away: 1-0, Neutra <u>Site</u> Notre Dame, Ind. Bowling Green, Ohio 	L W W W W W W W W W W W U L L H I: 0-0 L	55-59 80-51 61-57 91-64 76-78 65-78 74-59 72-59 81-65 60-44 48-76 52-50 64-57 54-47 61-78 <u>Score</u> 72-74
Home: 7 <u>Date</u> 12/30/83 1/6/96 1/7/97 2/12/97 1/17/98 12/30/98 2/3/99 2/3/01 2/10/02 1/29/03 1/31/04 2/2/05 3/19/06 * – Nike C # – NCAA BOSTO Boston Home: 0 Date 1/19/86 BOWLII Notre D Home: 1 Date 1/26/96	 4-0, Away: 3-4, Neutra <u>Site</u> Chestnut Hill, Mass. * Notre Dame, Ind. Chestnut Hill, Mass. Notre Dame, Ind. Chestnut Hill, Mass. West Lafayette, Ind. # <i>Inistmas Classic</i> Tournament (First Round) N UNIVERSITY University leads 1-0 -1, Away: 0-0, Neutra <u>Site</u> Notre Dame, Ind. NG GREEN ame leads 2-0 -0, Away: 1-0, Neutra <u>Site</u> Notre Dame, Ind. Bowling Green, Ohio 	L W W W W W W W W W W W U L L C I: 0-0 L L I: 0-0 W	55-59 80-51 61-57 91-64 76-78 65-78 74-59 72-59 81-65 60-44 48-76 52-50 64-57 54-47 61-78 <u>Score</u> 72-74 <u>Score</u> 92-67
Home: 7 <u>Date</u> 12/30/83 1/6/96 1/7/97 2/12/97 1/17/98 12/30/98 2/3/99 2/5/00 2/3/01 2/10/02 1/29/03 1/31/04 2/2/05 2/15/05 3/19/06 * – Nike C # – NCAA BOSTO Boston Home: 0 Date 1/19/86 BOWLII Notre D Home: 1 Date 1/26/96 11/23/96 BRADI	 4-0, Away: 3-4, Neutra <u>Site</u> Chestnut Hill, Mass. * Notre Dame, Ind. Chestnut Hill, Mass. Notre Dame, Ind. Chestnut Hill, Mass. West Lafayette, Ind. # <i>Inistmas Classic</i> Tournament (First Round) N UNIVERSITY University leads 1-0 -1, Away: 0-0, Neutra <u>Site</u> Notre Dame, Ind. NG GREEN ame leads 2-0 -0, Away: 1-0, Neutra <u>Site</u> Notre Dame, Ind. Bowling Green, Ohio <u>EY</u> 	L W W W W W W W W W W W U L L C I: 0-0 L L I: 0-0 W	55-59 80-51 61-57 91-64 76-78 65-78 74-59 72-59 81-65 60-44 48-76 52-50 64-57 54-47 61-78 <u>Score</u> 72-74 <u>Score</u> 92-67
Home: 7 <u>Date</u> 12/30/83 1/6/96 1/7/97 2/12/97 1/17/98 12/30/98 2/3/99 2/3/01 2/10/02 1/29/03 1/31/04 2/2/05 3/19/06 * – Nike C # – NCAA BOSTO Boston Home: 0 Date 1/19/86 BOWLII Notre D BRADI Notre D	 4-0, Away: 3-4, Neutra <u>Site</u> Chestnut Hill, Mass. * Notre Dame, Ind. Chestnut Hill, Mass. Notre Dame, Ind. Chestnut Hill, Mass. West Lafayette, Ind. # <i>Inistmas Classic</i> Tournament (First Round) N UNIVERSITY University leads 1-0 -1, Away: 0-0, Neutra <u>Site</u> Notre Dame, Ind. NG GREEN ame leads 2-0 -0, Away: 1-0, Neutra <u>Site</u> Notre Dame, Ind. Bowling Green, Ohio JEY ame leads 1-0 	L W W W W W W W W W W W W U L L L L L L	55-59 80-51 61-57 91-64 76-78 65-78 74-59 72-59 81-65 60-44 48-76 52-50 64-57 54-47 61-78 <u>Score</u> 72-74 <u>Score</u> 92-67
Home: 7 <u>Date</u> 12/30/83 1/6/96 1/7/97 2/12/97 1/17/98 12/30/98 2/3/99 2/3/01 2/10/02 1/29/03 1/31/04 2/2/05 3/19/06 * – Nike C # – NCAA BOSTO Boston Home: 0 Date 1/19/86 BOWLII Notre D BRADI Notre D	 40, Away: 3-4, Neutra <u>Site</u> Chestnut Hill, Mass. * Notre Dame, Ind. Chestnut Hill, Mass. Notre Dame, Ind. Chestnut Hill, Mass. West Lafayette, Ind. # <i>Chestnut Hill</i>, Mass. West Lafayette, Ind. <i>Chestnut Hill</i>, Mass. West Lafayette, Ind. <i>Chestnut Hill</i>, Mass. West Lafayette, Ind. <i>Site</i> Notre Dame, Ind. Bowling Green, Ohio <i>EY</i> ame leads 1-0 HO, Away: 1-0, Neutra	L W W W W W W W W W W W W U L L L L L L	55-59 80-51 61-57 91-64 76-78 65-78 74-59 72-59 81-65 60-44 48-76 52-50 64-57 54-47 61-78 <u>Score</u> 72-74 <u>Score</u> 92-67 85-70
Home: 7 <u>Date</u> 12/30/83 1/6/96 1/7/97 2/12/97 1/17/98 12/30/98 2/3/99 2/5/00 2/3/01 2/10/02 1/29/03 1/31/04 2/2/05 3/19/06 * - Nike C # - NCAA BOSTO Boston 7 Home: 0 Date 1/29/86 BOWLII Notre D Home: 1 Date 1/26/96 11/23/96	 4-0, Away: 3-4, Neutra <u>Site</u> Chestnut Hill, Mass. * Notre Dame, Ind. Chestnut Hill, Mass. Notre Dame, Ind. Chestnut Hill, Mass. West Lafayette, Ind. # <i>Inistmas Classic</i> Tournament (First Round) N UNIVERSITY University leads 1-0 -1, Away: 0-0, Neutra <u>Site</u> Notre Dame, Ind. NG GREEN ame leads 2-0 -0, Away: 1-0, Neutra <u>Site</u> Notre Dame, Ind. Bowling Green, Ohio JEY ame leads 1-0 	L W W W W W W W W W W W W U L L L L L L	55-59 80-51 61-57 91-64 76-78 65-78 74-59 72-59 81-65 60-44 48-76 52-50 64-57 54-47 61-78 <u>Score</u> 72-74 <u>Score</u> 92-67

BRIGHAM YOUNG

BRIGH	AM YOUNG		
	ame leads 1-0		
	-0, Away: 0-0, Neutr	al: 1-0	
<u>Date</u> 12/5/87	<u>Site</u> Green Bay, Wis. *	W	<u>Score</u> 81-69
* – Phoen		vv	01-05
BROW			
	-		
Home: (ame leads 1-0)-0,Away: 1-0, Neutr	al: 0-0	
Date	Site		Score
12/5/93	Providence, R.I. *	W	58-54
* – Brown	PowerBar Tournament		
BUTLE	R		
	ame leads 19-6		
	0-3, Away: 7-3, Neut	ral: 2-0	
<u>Date</u> 12/1/80	<u>Site</u> Notre Dame, Ind.	L	<u>Score</u> 51-60
12/1/80	Indianapolis, Ind.	L	58-67
12/2/82	Notre Dame, Ind.	W	80-73
1/30/85	Indianapolis, Ind.	W	79-40
2/28/85	Notre Dame, Ind.	W W	99-36
1/29/86 2/26/86	Indianapolis, Ind. Notre Dame, Ind.	W	91-40 77-48
1/21/89	Indianapolis, Ind.	W	61-40
3/5/89	Notre Dame, Ind.	W	88-65
1/9/90	Notre Dame, Ind.	W	74-59
2/13/90 3/10/90	Indianapolis, Ind. Dayton, Ohio *	W W	59-46 67-66
1/7/91	Indianapolis, Ind.	W	80-64
2/12/91	Notre Dame, Ind.	W	94-62
3/9/91	Dayton, Ohio *	W	62-52
1/23/92	Indianapolis, Ind. Notre Dame, Ind.	L W	63-77 79-70
2/22/92 1/30/93	Indianapolis, Ind.	vv L	79-70 70-82
3/4/93	Notre Dame, Ind.	Ĺ	69-80
1/22/94	Notre Dame, Ind.	L	62-65
2/10/94	Indianapolis, Ind.	W	82-80
2/10/95 11/18/97	Notre Dame, Ind. Notre Dame, Ind.	W W	68-56 71-65
11/18/98	Indianapolis, Ind.	W	71-60
12/1/99	Notre Dame, Ind.	W	77-57
* – MCC T	ournament		
CEDAR	VILLE		
	ame leads 1-0		
	-0, Away: 0-0, Neutr	al: 1-0	
<u>Date</u> 12/1/79	<u>Site</u> Upland, Ind. *	W	<u>Score</u> 73-60
	Invitational	**	15-00
	AL FLORIDA		
	ame leads 1-0		
	-0, Away: 1-0, Neutr	al: 0-0	
Date	Site		<u>Score</u>
11/25/89	Orlando, Fla. *	W	81-61
* – Rotary	Classic		
CENTR	AL MICHIGAN		
	Michigan leads 1-		
	-1, Away: 0-0, Neutr	al: 0-0	C
<u>Date</u> 12/21/83	<u>Site</u> Notre Dame, Ind.	L	<u>Score</u> 69-72
		Ц	00 12
CHICA			
	ame leads 1-0 -0,Away: 1-0, Neutr	-1· 0-0	
Date Date	Site		Score
1/24/80	Chicago, Ill.	W	70-61
CHICA	GO STATE		
Notre D	ame leads 2-0		
Home: (-0, Away: 0-0, Neutr	al: 2-0	
Date	Site		Score
1/13/79 1/11/80	DeKalb, Ill. * DeKalb, Ill. #	W W	78-55 68-61
	rn Illinois Tournament	**	00-01
	Invitational		
CINCIN	NATI		
	ame leads 2-0		
	-0, Away: 1-0, Neutr	al: 0-0	
Date	<u>Site</u>	117	Score
2/13/82 2/25/06	Notre Dame, Ind. Cincinnati, Ohio	W W (ot)	67-58 75-66
4/23/00	cinciniati, Ollio		10-00

政

UNIVERSITY OF NOTRE DAME_{\odot}

_

Notre D	ame leads 1-0 1-0, Away: 0-0, Neutra	.l. 0.0	
Date	Site	al: 0-0	Scor
11/1/78	Notre Dame, Ind.	W	81-5
	LAND STATE		
	ame leads 5-0		
	ame leads 5-0 3-0, Away: 2-0, Neutra	al: 0-0	
Date	Site		<u>Scor</u>
1/20/87	Notre Dame, Ind.	W	85-6
2/17/88	Cleveland, Ohio	W	87-6
1/9/95 2/16/95	Notre Dame, Ind. Cleveland, Ohio	W W (ot)	90-6 83-7
11/26/02	Notre Dame, Ind.	W	107-6
COLOR			
	lo leads 3-0		
	0-0, Away: 0-1, Neutra	al: 0-2	
Date	Site		Sco1
12/6/86	Austin, Texas *	L	53-7
12/27/94	Seattle, Wash. #	L	70-9
11/15/03 * - Texas		L (ot)	63-6
	le Times Husky Classic		
! - WBCA			
COLOF	RADO STATE		
	ame leads 3-1		
	2-0, Away: 1-1, Neutra	al: 0-0	
<u>Date</u>	Site		Scor
11/21/01	Fort Collins, Colo.	L	66-7
12/23/02 12/29/03	Notre Dame, Ind.	W W	46-4 63-5
12/29/03	Fort Collins, Colo. Notre Dame, Ind.	W	69-4
CONCO			00 1
	-		
	ame leads 1-0 1-0, Away: 0-0, Neutra	J. 0.0	
Date 1	Site	al. U-U	Scor
12/6/80	Notre Dame, Ind.	W	82-5
CONNE	ECTICUT		
	ECTICUT ticut leads 19-4		
Connec	ECTICUT ticut leads 19-4 2-6,Away: 1-9, Neutra	al: 1-4	
Connec Home: 2 Date	ticut leads 19-4 2-6, Away: 1-9, Neutra <u>Site</u>		
Connec Home: <u>Date</u> 1/18/96	ticut leads 19-4 2-6, Away: 1-9, Neutra <u>Site</u> Notre Dame, Ind.	L	64-8
Connec Home: 2 <u>Date</u> 1/18/96 2/24/96	ticut leads 19-4 2-6, Away: 1-9, Neutra Site Notre Dame, Ind. Storrs, Conn.	L L	64-8 79-8
Connec Home: 2 <u>Date</u> 1/18/96 2/24/96 3/5/96	ticut leads 19-4 2-6, Away: 1-9, Neutra Site Notre Dame, Ind. Storrs, Conn. Storrs, Conn. *	L L L	64-8 79-8 54-7
Connec Home: 2 <u>Date</u> 1/18/96 2/24/96	ticut leads 19-4 2-6, Away: 1-9, Neutra Site Notre Dame, Ind. Storrs, Conn.	L L	64-8 79-8 54-7 49-7
Connec Home: <u>Date</u> 1/18/96 2/24/96 3/5/96 2/9/97	ticut leads 19-4 2-6, Away: 1-9, Neutra Site Notre Dame, Ind. Storrs, Conn. Storrs, Conn. * Storrs, Conn.	L L L L	64-8 79-8 54-7 49-7 77-8
Connec Home: <u>Date</u> 1/18/96 2/24/96 3/5/96 2/9/97 3/4/97	ticut leads 19-4 2-6, Away: 1-9, Neutra Site Notre Dame, Ind. Storrs, Conn. Storrs, Conn. * Storrs, Conn. Storrs, Conn. *	L L L L	64-8 79-8 54-7 49-7 77-8 59-7
Connec: Home: <u>Date</u> 1/18/96 2/24/96 3/5/96 2/9/97 3/4/97 12/6/97 2/21/98 3/2/98	ticut leads 19-4 2-6, Away: 1-9, Neutra Site Notre Dame, Ind. Storrs, Conn. * Storrs, Conn. * Storrs, Conn. * Notre Dame, Ind. Storrs, Conn. Piscataway, N.J. *	L L L L L L L	64-8 79-8 54-7 49-7 77-8 59-7 61-7 53-7
Connec: Home: Date 1/18/96 2/24/96 3/5/96 2/9/97 3/4/97 12/6/97 2/21/98 3/2/98 12/8/98	ticut leads 19-4 2-6, Away: 1-9, Neutra Site Notre Dame, Ind. Storrs, Conn. Storrs, Conn. * Storrs, Conn. * Notre Dame, Ind. Storrs, Conn. Piscataway, N.J. * Notre Dame, Ind.	L L L L L L L L	64-8 79-8 54-7 49-7 77-8 59-7 61-7 53-7 81-10
Connec Home: 2 Date 1/18/96 2/24/96 3/5/96 2/9/97 3/4/97 12/6/97 2/21/98 3/2/98 12/8/98 3/2/99	ticut leads 19-4 2-6, Away: 1-9, Neutra Site Notre Dame, Ind. Storrs, Conn. Storrs, Conn. * Storrs, Conn. * Notre Dame, Ind. Storrs, Conn. Piscataway, N.J. * Notre Dame, Ind. Piscataway, N.J. *	L L L L L L L L L	64-8 79-8 54-7 49-7 77-8 59-7 61-7 53-7 81-10 75-9
Connec Home: 2 Date 1/18/96 2/24/96 3/5/96 2/9/97 3/4/97 12/6/97 2/21/98 3/2/98 12/8/98 3/2/99 2/26/00	ticut leads 19-4 2-6, Away: 1-9, Neutra Site Notre Dame, Ind. Storrs, Conn. Storrs, Conn. * Storrs, Conn. * Notre Dame, Ind. Storrs, Conn. Piscataway, N.J. * Notre Dame, Ind. Piscataway, N.J. * Hartford, Conn.	L L L L L L L L L	64-8 79-8 54-7 49-7 77-8 59-7 61-7 53-7 81-10 75-9 59-7
Connec Home: 2 Date 1/18/96 2/24/96 3/5/96 2/9/97 3/2/97 2/21/98 3/2/98 12/8/98 3/2/98 3/2/98 2/26/00 1/15/01	ticut leads 19-4 2-6, Away: 1-9, Neutra Site Notre Dame, Ind. Storrs, Conn. Storrs, Conn. * Storrs, Conn. * Notre Dame, Ind. Storrs, Conn. Piscataway, N.J. * Notre Dame, Ind. Piscataway, N.J. *	L L L L L L L L L	64-8 79-8 54-7 49-7 77-8 59-7 61-7 53-7 81-10 75-9 59-7 92-7
Connect Home: 2 Date 1/18/96 2/24/96 3/5/96 2/9/97 3/4/97 12/6/97 2/21/98 3/2/98 12/8/98 3/2/99 2/26/00 3/6/01 3/30/01	ticut leads 19-4 2-6, Away: 1-9, Neutra Site Notre Dame, Ind. Storrs, Conn. Storrs, Conn. * Storrs, Conn. * Notre Dame, Ind. Storrs, Conn. Piscataway, N.J. * Notre Dame, Ind. Piscataway, N.J. * Hartford, Conn. Notre Dame, Ind.	L L L L L L L W	64-8 79-8 54-7 49-7 77-8 59-7 61-7 53-7 81-10 75-9 59-7 92-7 76-7 90-7
Connect Home: 2 Date 1/18/96 2/24/96 3/5/96 2/9/97 3/4/97 12/6/97 2/21/98 3/2/98 12/8/98 3/2/99 2/26/00 1/15/01 3/6/01 3/30/01 1/21/02	ticut leads 19-4 2-6, Away: 1-9, Neutra Site Notre Dame, Ind. Storrs, Conn. * Storrs, Conn. * Storrs, Conn. * Notre Dame, Ind. Storrs, Conn. Piscataway, N.J. * Notre Dame, Ind. Piscataway, N.J. * Hartford, Conn. Storrs, Conn. * St. Louis, Mo. # Hartford, Conn.	L L L L L L W L W L	64-8 79-8 54-7 49-7 77-8 59-7 61-7 53-7 81-10 75-9 59-7 92-7 76-7 90-7 53-8
Connect Home: 2 Date 1/18/96 2/24/96 3/5/96 2/2/9/97 3/4/97 12/6/97 2/21/98 3/2/98 3/2/98 3/2/99 2/26/00 1/15/01 3/6/01 3/30/01 1/21/02 1/20/03	ticut leads 19-4 2-6, Away: 1-9, Neutra Site Notre Dame, Ind. Storrs, Conn. Storrs, Conn. * Storrs, Conn. * Notre Dame, Ind. Storrs, Conn. Piscataway, N.J. * Notre Dame, Ind. Piscataway, N.J. * Hartford, Conn. Notre Dame, Ind. Storrs, Conn. * St. Louis, Mo. # Hartford, Conn. Notre Dame, Ind.	L L L L L L L W L W L L	64-8 79-8 54-7 49-7 77-8 59-7 61-7 53-7 81-10 75-9 59-7 92-7 76-7 90-7 53-8 52-7
Connec Home: 2 Date 1/18/96 2/24/96 3/5/96 2/24/96 3/5/96 2/21/98 3/2/99 2/26/00 1/15/01 3/30/01 3/30/01 1/21/02 1/20/03 2/23/03	ticut leads 19-4 2-6, Away: 1-9, Neutra Site Notre Dame, Ind. Storrs, Conn. Storrs, Conn. * Storrs, Conn. * Notre Dame, Ind. Storrs, Conn. Piscataway, N.J. * Notre Dame, Ind. Piscataway, N.J. * Hartford, Conn. Notre Dame, Ind. Storrs, Conn. * St. Louis, Mo. # Hartford, Conn. Notre Dame, Ind. Storrs, Conn.	L L L L L L L W L W L L L	64-8 79-8 54-7 49-7 77-8 59-7 61-7 53-7 81-10 75-9 59-7 76-7 90-7 53-8 52-7 59-7
Connect Home: 2 Date 1/18/96 2/24/96 3/5/96 2/9/97 3/2/99 2/21/98 3/2/99 2/26/00 1/15/01 3/30/01 1/21/02 2/23/03 1/13/04	ticut leads 19-4 2-6, Away: 1-9, Neutra Site Notre Dame, Ind. Storrs, Conn. Storrs, Conn. Storrs, Conn. Storrs, Conn. Notre Dame, Ind. Storrs, Conn. Piscataway, N.J. * Notre Dame, Ind. Piscataway, N.J. * Hartford, Conn. Notre Dame, Ind. Storrs, Conn. * St. Louis, Mo. # Hartford, Conn. Notre Dame, Ind. Storrs, Conn. Notre Dame, Ind. Storrs, Conn. Notre Dame, Ind.	L L L L L L L W L W L W L W W	64-8 79-8 54-7 49-7 77-8 59-7 61-7 53-7 81-10 75-9 59-7 92-7 76-7 90-7 53-8 52-7 53-7 53-7 66-5
Connec Home: 2 Date 1/18/96 2/24/96 3/5/96 2/9/97 3/2/98 12/6/97 2/21/98 3/2/98 3/2/98 12/8/98 3/2/99 2/26/00 1/15/01 3/6/01 3/30/01 1/21/02 1/20/03 2/23/03 1/13/04 1/12/05	ticut leads 19-4 2-6, Away: 1-9, Neutra Site Notre Dame, Ind. Storrs, Conn. Storrs, Conn. Storrs, Conn. Storrs, Conn. Notre Dame, Ind. Storrs, Conn. Piscataway, N.J. * Notre Dame, Ind. Piscataway, N.J. * Hartford, Conn. Notre Dame, Ind. Storrs, Conn. * St. Louis, Mo. # Hartford, Conn. Notre Dame, Ind. Storrs, Conn. Notre Dame, Ind. Storrs, Conn. Notre Dame, Ind.	L L L L L L L W L W L L L	64-8 79-8 54-7 49-7 77-8 59-7 61-7 53-7 81-10 75-9 76-7 92-7 76-7 90-7 53-8 52-7 53-8 52-7 59-7 66-5 50-6
Connect Home: 2 Date 1/18/96 2/24/96 3/5/96 2/9/97 3/2/99 2/21/98 3/2/99 2/26/00 1/15/01 3/30/01 1/21/02 2/23/03 1/13/04	ticut leads 19-4 2-6, Away: 1-9, Neutra Site Notre Dame, Ind. Storrs, Conn. Storrs, Conn. Storrs, Conn. Storrs, Conn. Notre Dame, Ind. Storrs, Conn. Piscataway, N.J. * Notre Dame, Ind. Piscataway, N.J. * Hartford, Conn. Notre Dame, Ind. Storrs, Conn. * St. Louis, Mo. # Hartford, Conn. Notre Dame, Ind. Storrs, Conn. Notre Dame, Ind. Storrs, Conn. Notre Dame, Ind.	L L L L L L L W L L W L L W L	$\begin{array}{c} 64.8\\ 79.8\\ 54.7\\ 49.7\\ 77.8\\ 59.7\\ 61.7\\ 53.7\\ 81.10\\ 75.9\\ 59.7\\ 92.7\\ 76.7\\ 90.7\\ 53.8\\ 52.7\\ 59.7\\ 59.7\\ 59.6\\ 50.6\\ 65.5\end{array}$
Connect Home: 2 Date 1/18/96 2/24/96 3/5/96 2/24/97 3/4/97 12/6/97 2/21/98 3/2/98 3/2/98 3/2/99 2/26/00 1/15/01 3/6/01 1/21/02 1/20/03 2/23/03 1/13/04 1/12/05 1/30/05 3/7/05 2/19/06	ticut leads 19-4 2-6, Away: 1-9, Neutra Site Notre Dame, Ind. Storrs, Conn. Storrs, Conn. * Storrs, Conn. * Notre Dame, Ind. Storrs, Conn. * Notre Dame, Ind. Piscataway, N.J. * Notre Dame, Ind. Piscataway, N.J. * Hartford, Conn. Notre Dame, Ind. Storrs, Conn. Notre Dame, Ind. Storrs, Conn. Notre Dame, Ind. Storrs, Conn. Notre Dame, Ind. Storrs, Conn. Hartford, Conn. Hartford, Conn.	L L L L L L L W L W L W L W L L L L	$\begin{array}{c} 64.8\\ 79.8\\ 79.8\\ 54.7\\ 49.7\\ 77.8\\ 59.7\\ 61.7\\ 53.7\\ 81.10\\ 75.9\\ 75.9\\ 75.9\\ 76.7\\ 92.7\\ 76.7\\ 92.7\\ 76.7\\ 92.7\\ 76.7\\ 53.8\\ 52.7\\ 59.7\\ 66.5\\ 50.6\\ 65.5\\ 54.6\\ 64.7\end{array}$
Connec Home: 2 Date 1/18/96 2/24/96 3/5/96 2/9/97 3/2/99 2/21/98 3/2/99 2/26/00 1/15/01 3/30/01 1/21/02 2/23/03 1/13/04 1/12/05 1/30/05 3/7/05 3/7/05 3/19/06 3/5/06	ticut leads 19-4 2-6, Away: 1-9, Neutra Site Notre Dame, Ind. Storrs, Conn. Storrs, Conn. Storrs, Conn. Storrs, Conn. Piscataway, N.J. * Notre Dame, Ind. Piscataway, N.J. * Hartford, Conn. Notre Dame, Ind. Storrs, Conn. * St. Louis, Mo. # Hartford, Conn. Notre Dame, Ind. Storrs, Conn. Notre Dame, Ind. Storrs, Conn. Notre Dame, Ind. Storrs, Conn. Hartford, Conn. Hartford, Conn. * Notre Dame, Ind. Storrs, Conn. Hartford, Conn. * Notre Dame, Ind. Hartford, Conn. *	L L L L L L L W L W L W L W L W L	$\begin{array}{c} 64.8\\ 79.8\\ 79.8\\ 54.7\\ 49.7\\ 59.7\\ 61.7\\ 53.7\\ 81.10\\ 75.8\\ 59.7\\ 92.7\\ 76.7\\ 92.7\\ 76.7\\ 92.7\\ 53.8\\ 52.7\\ 59.7\\ 66.5\\ 54.6\\ 64.7\end{array}$
Connect Home: 2 Date 1/18/96 2/24/96 3/5/96 2/9/97 3/2/98 12/6/97 2/21/98 3/2/99 2/26/00 1/15/01 3/6/01 3/30/01 1/21/02 2/23/03 1/13/04 1/12/05 1/30/05 3/7/05 3/7/05 3/5/06 * - <i>BIG E4</i>	ticut leads 19-4 2-6, Away: 1-9, Neutra Site Notre Dame, Ind. Storrs, Conn. Storrs, Conn. Storrs, Conn. Storrs, Conn. Notre Dame, Ind. Storrs, Conn. Piscataway, N.J. * Notre Dame, Ind. Piscataway, N.J. * Hartford, Conn. Notre Dame, Ind. Storrs, Conn. Hartford, Conn. * Notre Dame, Ind. Storrs, Conn. Hartford, Conn. * Notre Dame, Ind. Storrs, Conn. Hartford, Conn. *	L L L L L L L W L W L U U L U L L L L L	$\begin{array}{c} 64.8\\ 79.8\\ 79.8\\ 54.7\\ 49.7\\ 59.7\\ 61.7\\ 53.7\\ 81.10\\ 75.8\\ 59.7\\ 92.7\\ 76.7\\ 92.7\\ 76.7\\ 92.7\\ 53.8\\ 52.7\\ 59.7\\ 66.5\\ 54.6\\ 64.7\end{array}$
Connec Home: 2 Date 1/18/96 2/24/96 3/5/96 2/24/96 3/5/96 2/21/98 3/2/99 2/26/00 1/15/01 3/30/01 1/21/02 2/23/03 1/13/04 1/12/05 1/30/05 3/7/05 3/7/05 3/5/06 * - BIG EA # - NCAA	ticut leads 19-4 2-6, Away: 1-9, Neutra Site Notre Dame, Ind. Storrs, Conn. Storrs, Conn. Storrs, Conn. Storrs, Conn. Piscataway, N.J. * Notre Dame, Ind. Storrs, Conn. Piscataway, N.J. * Hartford, Conn. Notre Dame, Ind. Storrs, Conn. Hartford, Conn. Notre Dame, Ind. Storrs, Conn. Hartford, Conn. * Notre Dame, Ind. Storrs, Conn. Hartford, Conn. * Notre Dame, Ind. Hartford, Conn. *	L L L L L L L W L W L U U L U L L L L L	$\begin{array}{c} 64.8\\ 79.8\\ 79.8\\ 54.7\\ 49.7\\ 59.7\\ 61.7\\ 53.7\\ 81.10\\ 75.8\\ 59.7\\ 92.7\\ 76.7\\ 92.7\\ 76.7\\ 92.7\\ 53.8\\ 52.7\\ 59.7\\ 66.5\\ 54.6\\ 64.7\end{array}$
Connect Home: 2 Date 1/18/96 2/24/96 3/5/96 2/24/97 3/4/97 12/6/97 2/21/98 3/2/98 12/8/98 2/26/00 1/15/01 3/30/01 2/23/03 2/23/03 1/13/04 1/20/03 2/23/03 1/13/04 1/12/05 1/30/05 2/19/06 3/5/06 * - BIG E/ # - NCAA CREIG	ticut leads 19-4 2-6, Away: 1-9, Neutra Site Notre Dame, Ind. Storrs, Conn. * Storrs, Conn. * Storrs, Conn. * Notre Dame, Ind. Storrs, Conn. * Notre Dame, Ind. Piscataway, N.J. * Hartford, Conn. Notre Dame, Ind. Storrs, Conn. * St. Louis, Mo. # Hartford, Conn. Notre Dame, Ind. Storrs, Conn. Hartford, Conn. * Notre Dame, Ind. Hartford, Conn. * Notre Dame, Ind. Hartford, Conn. * Notre Dame, Ind. Hartford, Conn. *	L L L L L L L W L W L U U L U L L L L L	$\begin{array}{c} 64.8\\ 79.8\\ 79.8\\ 54.7\\ 49.7\\ 77.8\\ 59.7\\ 61.7\\ 53.7\\ 81.10\\ 75.9\\ 75.9\\ 75.9\\ 76.7\\ 92.7\\ 76.7\\ 92.7\\ 76.7\\ 92.7\\ 76.7\\ 53.8\\ 52.7\\ 59.7\\ 66.5\\ 50.6\\ 65.5\\ 54.6\\ 64.7\end{array}$
Connect Home: 2 Date 1/18/96 2/24/96 3/5/96 2/9/97 3/2/98 12/6/97 2/21/98 3/2/99 2/26/00 1/15/01 3/30/01 1/21/02 2/23/03 1/13/04 1/12/05 1/30/05 3/7/05 2/19/06 3/5/06 * - BIG E/2 # - NCAA CREIG Notre D	ticut leads 19-4 2-6, Away: 1-9, Neutra Site Notre Dame, Ind. Storrs, Conn. * Storrs, Conn. * Storrs, Conn. * Notre Dame, Ind. Storrs, Conn. * Notre Dame, Ind. Piscataway, N.J. * Notre Dame, Ind. Piscataway, N.J. * Hartford, Conn. Notre Dame, Ind. Storrs, Conn. * St. Louis, Mo. # Hartford, Conn. Notre Dame, Ind. Storrs, Conn. Notre Dame, Ind. Storrs, Conn. Hartford, Conn. * Notre Dame, Ind. Storrs, Conn. Hartford, Conn. * Notre Dame, Ind. Storrs, Conn. Hartford, Conn. * Notre Dame, Ind. Storrs, Conn. Hartford, Conn. * AST Tournament Tournament (National Sen HTON Pame leads 1-0	L L L L L L L W L L W L L L U W L L L L	$\begin{array}{c} 64.8\\ 79.8\\ 79.8\\ 54.7\\ 49.7\\ 77.8\\ 59.7\\ 61.7\\ 53.7\\ 81.10\\ 75.9\\ 75.9\\ 75.9\\ 76.7\\ 92.7\\ 76.7\\ 92.7\\ 76.7\\ 92.7\\ 76.7\\ 53.8\\ 52.7\\ 59.7\\ 66.5\\ 50.6\\ 65.5\\ 54.6\\ 64.7\end{array}$
Connect Home: 2 Date 1/18/96 2/24/96 3/5/96 2/9/97 3/2/98 12/6/97 2/21/98 3/2/99 2/26/00 1/15/01 3/30/01 1/21/02 2/23/03 1/13/04 1/12/05 1/30/05 3/7/05 3/7/05 2/19/06 * - BIG E/2 # - NCAA CREIG Notre D Home: 0	ticut leads 19-4 2-6, Away: 1-9, Neutra Site Notre Dame, Ind. Storrs, Conn. * Storrs, Conn. * Storrs, Conn. * Notre Dame, Ind. Storrs, Conn. * Notre Dame, Ind. Piscataway, N.J. * Notre Dame, Ind. Piscataway, N.J. * Hartford, Conn. Notre Dame, Ind. Storrs, Conn. * St. Louis, Mo. # Hartford, Conn. Notre Dame, Ind. Storrs, Conn. Notre Dame, Ind. Storrs, Conn. Hartford, Conn. * Notre Dame, Ind. Hartford, Conn. * Storrament (National Sen HTON Pame leads 1-0 D-0, Away: 0-0, Neutra	L L L L L L L W L L W L L L U W L L L L	$\begin{array}{c} 64.8\\ 79.8\\ 79.8\\ 54.7\\ 49.7\\ 77.8\\ 59.7\\ 61.7\\ 53.7\\ 81.10\\ 75.9\\ 59.7\\ 76.7\\ 92.7\\ 76.7\\ 92.7\\ 76.7\\ 59.7\\ 66.5\\ 50.6\\ 65.5\\ 50.6\\ 64.7\\ 60.7\\ 60.7\\ \end{array}$
Connec Home: 2 Date 1/18/96 2/24/96 3/5/96 2/2/997 3/4/97 12/6/97 2/21/98 12/8/98 3/2/99 2/26/00 1/15/01 3/6/01 3/6/01 1/21/02 1/20/03 2/23/03 1/15/01 3/7/05 2/19/06 3/5/06 * - BIG E/4 * - NCAA CREIG Notre D Home: (Date	ticut leads 19-4 2-6, Away: 1-9, Neutra Site Notre Dame, Ind. Storrs, Conn. Storrs, Conn. * Storrs, Conn. * Notre Dame, Ind. Storrs, Conn. * Notre Dame, Ind. Piscataway, N.J. * Notre Dame, Ind. Piscataway, N.J. * Hartford, Conn. Notre Dame, Ind. Storrs, Conn. * St. Louis, Mo. # Hartford, Conn. Notre Dame, Ind. Storrs, Conn. Notre Dame, Ind. Storrs, Conn. Notre Dame, Ind. Storrs, Conn. Hartford, Conn. * Notre Dame, Ind. Storrs, Conn. Hartford, Conn. * Notre Dame, Ind. Storrs, Conn. Hartford, Conn. * Notre Dame, Ind. Hartford, Con	L L L L L L L L W L L W L L W L L L U W L L L L	64-8 79-8 59-7 77-8 59-7 61-7 53-7 81-10 75-9 59-7 76-7 92-7 76-7 90-7 53-8 52-7 59-7 66-5 50-6 65-5 50-6 64-7 60-7
Connect Home: 2 Date 1/18/96 2/24/96 3/5/96 2/9/97 3/2/98 12/6/97 2/21/98 3/2/99 2/26/00 1/15/01 3/30/01 1/21/02 2/23/03 1/13/04 1/12/05 1/30/05 3/7/05 3/7/05 2/19/06 * - BIG E/2 # - NCAA CREIG Notre D Home: 0	ticut leads 19-4 2-6, Away: 1-9, Neutra Site Notre Dame, Ind. Storrs, Conn. Storrs, Conn. * Storrs, Conn. * Storrs, Conn. * Notre Dame, Ind. Piscataway, N.J. * Notre Dame, Ind. Piscataway, N.J. * Hartford, Conn. Notre Dame, Ind. Storrs, Conn. * St. Louis, Mo. # Hartford, Conn. Notre Dame, Ind. Storrs, Conn. Notre Dame, Ind. Storrs, Conn. Notre Dame, Ind. Storrs, Conn. Hartford, Conn. * Notre Dame, Ind. Hartford, Conn. * Notre Dame, Ind. HTON Pame leads 1-0 -0, Away: 0-0, Neutra Site Minneapolis, Minn. *	L L L L L L L W L L W L L L U W L L L L	Scon 64-8 79-8 54-7 49-7 77-8 59-7 61-7 53-7 81-10 75-9 59-7 92-7 76-7 90-7 53-8 52-7 59-7 66-5 50-6 65-5 54-6 64-7 60-7
Connec Home: 2 Date 1/18/96 2/24/96 3/5/96 2/21/97 3/4/97 12/6/97 2/21/98 3/2/99 2/26/00 1/15/01 3/6/01 3/6/01 1/21/02 1/20/03 2/23/03 1/15/01 3/6/01 2/23/03 1/15/01 3/6/01 1/21/02 1/20/03 2/23/03 1/13/04 1/12/05 3/7/05 2/19/06 3/5/06 * - BIG E2 # - NCAA CREIG Notre D Home: (Date 1/9/82 * - Dial C	ticut leads 19-4 2-6, Away: 1-9, Neutra Site Notre Dame, Ind. Storrs, Conn. Storrs, Conn. * Storrs, Conn. * Storrs, Conn. * Notre Dame, Ind. Piscataway, N.J. * Notre Dame, Ind. Piscataway, N.J. * Hartford, Conn. Notre Dame, Ind. Storrs, Conn. * St. Louis, Mo. # Hartford, Conn. Notre Dame, Ind. Storrs, Conn. Notre Dame, Ind. Storrs, Conn. Notre Dame, Ind. Storrs, Conn. Notre Dame, Ind. Storrs, Conn. Hartford, Conn. * Notre Dame, Ind. Storrs, Conn. Hartford, Conn. * Notre Dame, Ind. Storrs, Conn. Hartford, Conn. * Notre Dame, Ind. Hartford, Conn. * Notre Dame, Ind.	L L L L L L L L W L L W L L W L L L U W L L L L	64-8 79-8 59-7 77-8 59-7 61-7 53-7 81-10 75-9 59-7 76-7 92-7 76-7 90-7 53-8 52-7 59-7 66-5 50-6 65-5 50-6 64-7 60-7
Connec Home: 2 Date 1/18/96 2/24/96 3/5/96 2/24/97 2/21/98 12/6/97 2/21/98 12/8/98 3/2/99 2/26/00 1/15/01 3/6/01 3/6/01 1/21/02 1/20/03 2/23/03 1/15/01 3/6/01 2/23/03 1/15/01 3/7/05 2/19/06 3/5/06 Notre D Home: (Date 1/9/82 * - Dial C DAVID	ticut leads 19-4 2-6, Away: 1-9, Neutra Site Notre Dame, Ind. Storrs, Conn. Storrs, Conn. * Storrs, Conn. * Storrs, Conn. * Notre Dame, Ind. Piscataway, N.J. * Notre Dame, Ind. Piscataway, N.J. * Hartford, Conn. Notre Dame, Ind. Storrs, Conn. * St. Louis, Mo. # Hartford, Conn. Notre Dame, Ind. Storrs, Conn. Notre Dame, Ind. Storrs, Conn. Notre Dame, Ind. Storrs, Conn. Notre Dame, Ind. Storrs, Conn. Hartford, Conn. * Notre Dame, Ind. Storrs, Conn. Hartford, Conn. * Notre Dame, Ind. Storrs, Conn. Hartford, Conn. * Notre Dame, Ind. Hartford, Conn. * Startford, Conn. * Start	L L L L L L L L W L L W L L W L L L U W L L L L	64-8 79-8 59-7 77-8 59-7 61-7 53-7 81-10 75-9 59-7 76-7 92-7 76-7 90-7 53-8 52-7 59-7 66-5 50-6 65-5 50-6 64-7 60-7
Connec Home: 2 Date 1/18/96 2/24/96 3/5/96 3/5/96 3/2/97 3/4/97 12/6/97 2/21/98 3/2/98 3/2/99 2/26/00 1/15/01 3/30/01 1/21/02 1/20/03 2/23/03 1/13/04 1/12/05 3/7/05 2/19/06 3/5/06 * - BIG E/ # - NCAA CREIG Notre D Home: C Date 1/9/82 * - Dial C DAVID Notre D	ticut leads 19-4 2-6, Away: 1-9, Neutra Site Notre Dame, Ind. Storrs, Conn. * Storrs, Conn. * Storrs, Conn. * Notre Dame, Ind. Storrs, Conn. * Notre Dame, Ind. Piscataway, N.J. * Hartford, Conn. Notre Dame, Ind. Storrs, Conn. * St. Louis, Mo. # Hartford, Conn. Notre Dame, Ind. Storrs, Conn. Hartford, Conn. * Notre Dame, Ind. Storrs, Conn. Hartford, Conn. * Notre Dame, Ind. Storrs, Conn. Hartford, Conn. * Notre Dame, Ind. Hartford, Conn. * Notre Dame, Ind. Storrs, Conn. Hartford, Conn. * Notre Dame, Ind. Storrs, Conn. Hartford, Conn. * Notre Dame, Ind. Hartford, Conn. * Notre Dame, Ind. Storrs, Conn. Hartford, Conn. * Site Minneapolis, Minn. * Zassic SON	L L L L L L L L L L L L L L L L L L L	64-8 79-8 59-7 77-8 59-7 61-7 53-7 81-10 75-9 59-7 76-7 92-7 76-7 90-7 53-8 52-7 59-7 66-5 50-6 65-5 50-6 64-7 60-7
Connec Home: 2 Date 1/18/96 2/24/96 3/5/96 3/5/96 3/2/97 3/4/97 12/6/97 2/21/98 3/2/98 3/2/99 2/26/00 1/15/01 3/30/01 1/21/02 1/20/03 2/23/03 1/13/04 1/12/05 3/7/05 2/19/06 3/5/06 * - BIG E/ # - NCAA CREIG Notre D Home: C Date 1/9/82 * - Dial C DAVID Notre D	ticut leads 19-4 2-6, Away: 1-9, Neutra Site Notre Dame, Ind. Storrs, Conn. Storrs, Conn. * Storrs, Conn. * Storrs, Conn. * Notre Dame, Ind. Piscataway, N.J. * Notre Dame, Ind. Piscataway, N.J. * Hartford, Conn. Notre Dame, Ind. Storrs, Conn. * St. Louis, Mo. # Hartford, Conn. Notre Dame, Ind. Storrs, Conn. Notre Dame, Ind. Storrs, Conn. Notre Dame, Ind. Storrs, Conn. Notre Dame, Ind. Storrs, Conn. Hartford, Conn. * Notre Dame, Ind. Storrs, Conn. Hartford, Conn. * Notre Dame, Ind. Storrs, Conn. Hartford, Conn. * Notre Dame, Ind. Hartford, Conn. * Startford, Conn. * Start	L L L L L L L L L L L L L L L L L L L	64-8 79-8 59-7 77-8 59-7 61-7 53-7 81-10 75-9 59-7 76-7 92-7 76-7 90-7 53-8 52-7 59-7 66-5 50-6 65-5 50-6 64-7 60-7

	I		
	me leads 22-6		
)-3, Away: 11-3, Ne	utral: 1-0	C .
<u>Date</u> 3/6/83	<u>Site</u> Notre Dame, Ind.	W (ot)	<u>Score</u> 68-64
3/3/84	Dayton, Ohio	W	63-57
2/5/85	Dayton, Ohio	W	81-66
3/6/85	Notre Dame, Ind.	W	72-57
2/5/86	Notre Dame, Ind.	L	58-61
3/8/86	Dayton, Ohio Notre Dame, Ind.	W L	66-62 54-55
1/28/87 3/7/87	Dayton, Ohio	W	59-48
2/13/88	Notre Dame, Ind.	W	60-58
3/12/88	Dayton, Ohio	W	77-64
1/28/89	Notre Dame, Ind.	W	72-57
2/23/89 1/23/90	Dayton, Ohio Dayton, Ohio	L W	55-67 85-60
3/1/90	Notre Dame, Ind.	W	76-47
3/9/90	Dayton, Ohio *	W	67-59
1/21/91	Notre Dame, Ind.	W	79-49
2/28/91	Dayton, Ohio	L W	76-79
3/8/91 1/9/92	Dayton, Ohio * Notre Dame, Ind.	W (2ot)	81-61 76-70
2/8/92	Dayton, Ohio	L L	62-63
3/12/92	Cincinnati, Ohio *	W	74-55
1/7/93	Dayton, Ohio	W	72-60
2/13/93	Notre Dame, Ind.	W	92-80
3/8/93 1/4/94	Notre Dame, Ind. * Dayton, Ohio	L W	74-78 63-55
1/4/94	Notre Dame, Ind.	W	80-63
12/13/03	Notre Dame, Ind.	W	78-41
12/9/04	Dayton, Ohio	W	65-39
* – MCC To	urnament		
DELAWA	ARE		
	e leads 1-0		
	0, Away: 0-0, Neut	ral: 0-1	6
<u>Date</u> 12/20/80	<u>Site</u> Philadelphia, Pa. *	L	<u>Score</u> 56-70
	oliday Tournament	Ц	0010
DEPAUL	-		
	eads 15-10		
	5, Away: 4-9, Neut	ral: 0-1	
Date	Site		Score
1/30/79 2/27/82	Chicago, Ill. Notre Dame, Ind.	L L	53-82 55-60
2/27/83	Chicago, Ill.	W	52-50
1/21/84	Chicago, Ill.	L	46-62
1/30/84	Notre Dame, Ind.	W	78-62
1/27/85	Chicago, Ill.	L	64-72
2/24/85 1/26/86	Notre Dame, Ind. Notre Dame, Ind.	W	
2/23/86	Notic Danie, ind.	W/	68-57 55-53
	Chicago, Ill.	W W	55-53
1/18/87	Chicago, Ill. Notre Dame, Ind.	W W L	
1/18/87 2/21/87	Notre Dame, Ind. Chicago, Ill.	W L W	55-53 73-58 68-80 53-44
2/21/87 1/20/88	Notre Dame, Ind. Chicago, Ill. Chicago, Ill.	W L W L	55-53 73-58 68-80 53-44 77-80
2/21/87 1/20/88 2/28/88	Notre Dame, Ind. Chicago, Ill. Chicago, Ill. Notre Dame, Ind.	W L W L L	55-53 73-58 68-80 53-44 77-80 68-69
2/21/87 1/20/88 2/28/88 1/24/89	Notre Dame, Ind. Chicago, Ill. Chicago, Ill. Notre Dame, Ind. Chicago, Ill.	W L W L L L	55-53 73-58 68-80 53-44 77-80 68-69 62-83
2/21/87 1/20/88 2/28/88	Notre Dame, Ind. Chicago, Ill. Chicago, Ill. Notre Dame, Ind.	W L W L L	55-53 73-58 68-80 53-44 77-80 68-69
2/21/87 1/20/88 2/28/88 1/24/89 3/24/89	Notre Dame, Ind. Chicago, Ill. Chicago, Ill. Notre Dame, Ind. Chicago, Ill. Amarillo, Texas *	W L L L L L W	55-53 73-58 68-80 53-44 77-80 68-69 62-83 69-77 64-71 81-66
2/21/87 1/20/88 2/28/88 1/24/89 3/24/89 1/27/90 1/11/91 2/11/92	Notre Dame, Ind. Chicago, Ill. Chicago, Ill. Notre Dame, Ind. Chicago, Ill. Amarillo, Texas * Notre Dame, Ind. Chicago, Ill. Notre Dame, Ind.	W L W L L L L W L	55-53 73-58 68-80 53-44 77-80 68-69 62-83 69-77 64-71 81-66 49-62
2/21/87 1/20/88 2/28/88 1/24/89 3/24/89 1/27/90 1/11/91 2/11/92 1/25/93	Notre Dame, Ind. Chicago, Ill. Chicago, Ill. Notre Dame, Ind. Chicago, Ill. Amarillo, Texas * Notre Dame, Ind. Chicago, Ill. Notre Dame, Ind. Chicago, Ill.	W L U L L L U L L L	55-53 73-58 68-80 53-44 77-80 68-69 62-83 69-77 64-71 81-66 49-62 55-71
2/21/87 1/20/88 2/28/88 1/24/89 3/24/89 1/27/90 1/11/91 2/11/92 1/25/93 1/11/94	Notre Dame, Ind. Chicago, Ill. Notre Dame, Ind. Chicago, Ill. Amarillo, Texas * Notre Dame, Ind. Chicago, Ill. Notre Dame, Ind. Chicago, Ill. Notre Dame, Ind.	W L L L L L L W L W	55-53 73-58 68-80 53-44 77-80 68-69 62-83 69-77 64-71 81-66 49-62 55-71 77-63
2/21/87 1/20/88 2/28/88 1/24/89 3/24/89 1/27/90 1/11/91 2/11/92 1/25/93	Notre Dame, Ind. Chicago, Ill. Chicago, Ill. Notre Dame, Ind. Chicago, Ill. Amarillo, Texas * Notre Dame, Ind. Chicago, Ill. Notre Dame, Ind. Chicago, Ill.	W L U L L L U L L L	55-53 73-58 68-80 53-44 77-80 68-69 62-83 69-77 64-71 81-66 49-62 55-71
2/21/87 1/20/88 2/28/88 1/24/89 3/24/89 1/27/90 1/11/91 2/11/92 1/25/93 1/11/94 1/16/95 12/31/01 12/11/02	Notre Dame, Ind. Chicago, Ill. Ohicago, Ill. Notre Dame, Ind. Chicago, Ill. Amarillo, Texas * Notre Dame, Ind. Chicago, Ill. Notre Dame, Ind. Chicago, Ill. Notre Dame, Ind. Chicago, Ill. Notre Dame, Ind. Chicago, Ill.	W L L L L L L W L W L W L	$\begin{array}{c} 55\text{-}53\\ 73\text{-}58\\ 68\text{-}80\\ 53\text{-}44\\ 77\text{-}80\\ 62\text{-}83\\ 69\text{-}77\\ 64\text{-}71\\ 81\text{-}66\\ 49\text{-}62\\ 55\text{-}71\\ 77\text{-}63\\ 87\text{-}96\\ 79\text{-}50\\ 59\text{-}75\\ \end{array}$
2/21/87 1/20/88 2/28/88 1/24/89 3/24/89 1/27/90 1/11/91 2/11/92 1/25/93 1/11/94 1/16/95 12/31/01 12/31/01 12/11/02 1/17/06	Notre Dame, Ind. Chicago, Ill. Chicago, Ill. Notre Dame, Ind. Chicago, Ill. Amarillo, Texas * Notre Dame, Ind. Chicago, Ill. Notre Dame, Ind.	W L L L L L L W L W L W L W	$\begin{array}{c} 55\text{-}53\\ 73\text{-}58\\ 68\text{-}80\\ 53\text{-}44\\ 77\text{-}80\\ 68\text{-}69\text{-}77\\ 64\text{-}71\\ 81\text{-}66\\ 49\text{-}62\\ 55\text{-}71\\ 77\text{-}63\\ 87\text{-}96\\ 79\text{-}50\\ 59\text{-}75\\ 78\text{-}75\\ \end{array}$
2/21/87 1/20/88 2/28/88 1/24/89 3/24/89 1/27/90 1/11/91 2/11/92 1/25/93 1/11/94 1/16/95 12/31/01 12/11/02 1/17/06 2/12/06	Notre Dame, Ind. Chicago, Ill. Ohicago, Ill. Notre Dame, Ind. Chicago, Ill. Amarillo, Texas * Notre Dame, Ind. Chicago, Ill. Notre Dame, Ind. Chicago, Ill. Notre Dame, Ind. Chicago, Ill. Notre Dame, Ind. Chicago, Ill.	W L L L L L L W L W L W L	$\begin{array}{c} 55\text{-}53\\ 73\text{-}58\\ 68\text{-}80\\ 53\text{-}44\\ 77\text{-}80\\ 62\text{-}83\\ 69\text{-}77\\ 64\text{-}71\\ 81\text{-}66\\ 49\text{-}62\\ 55\text{-}71\\ 77\text{-}63\\ 87\text{-}96\\ 79\text{-}50\\ 59\text{-}75\\ \end{array}$
2/21/87 1/20/88 2/28/88 1/24/89 3/24/89 1/27/90 1/11/91 2/11/92 1/25/93 1/11/94 1/16/95 12/31/01 12/31/01 12/31/01 12/11/02 1/17/06 2/12/06 * - NWTT	Notre Dame, Ind. Chicago, Ill. Chicago, Ill. Notre Dame, Ind. Chicago, Ill. Amarillo, Texas * Notre Dame, Ind. Chicago, Ill. Notre Dame, Ind. Chicago, Ill. Notre Dame, Ind. Chicago, Ill. Notre Dame, Ind. Chicago, Ill. Notre Dame, Ind. Chicago, Ill.	W L L L L L L W L W L W L W	$\begin{array}{c} 55\text{-}53\\ 73\text{-}58\\ 68\text{-}80\\ 53\text{-}44\\ 77\text{-}80\\ 68\text{-}69\text{-}77\\ 64\text{-}71\\ 81\text{-}66\\ 49\text{-}62\\ 55\text{-}71\\ 77\text{-}63\\ 87\text{-}96\\ 79\text{-}50\\ 59\text{-}75\\ 78\text{-}75\\ \end{array}$
2/21/87 1/20/88 2/28/88 1/24/89 3/24/89 1/27/90 1/11/91 2/11/92 1/25/93 1/11/94 1/16/95 12/31/01 12/31/01 12/31/01 12/11/02 1/17/06 2/12/06 * - NWIT DETROI	Notre Dame, Ind. Chicago, Ill. Chicago, Ill. Notre Dame, Ind. Chicago, Ill. Amarillo, Texas * Notre Dame, Ind. Chicago, Ill. Notre Dame, Ind. Chicago, Ill.	W L L L L L L W L W L W L W	$\begin{array}{c} 55\text{-}53\\ 73\text{-}58\\ 68\text{-}80\\ 53\text{-}44\\ 77\text{-}80\\ 68\text{-}69\text{-}77\\ 64\text{-}71\\ 81\text{-}66\\ 49\text{-}62\\ 55\text{-}71\\ 77\text{-}63\\ 87\text{-}96\\ 79\text{-}50\\ 59\text{-}75\\ 78\text{-}75\\ \end{array}$
2/21/87 1/20/88 2/28/88 1/24/89 3/24/89 1/27/90 1/11/91 2/11/92 1/25/93 1/11/94 1/16/95 12/31/01 12/11/02 1/17/06 2/12/06 * - NWTT DETROI Notre Da	Notre Dame, Ind. Chicago, Ill. Chicago, Ill. Notre Dame, Ind. Chicago, Ill. Amarillo, Texas * Notre Dame, Ind. Chicago, Ill. Notre Dame, Ind. Chicago, Ill.	W L L L L L W L W L W L W L W L	$\begin{array}{c} 55\text{-}53\\ 73\text{-}58\\ 68\text{-}80\\ 53\text{-}44\\ 77\text{-}80\\ 68\text{-}69\text{-}77\\ 64\text{-}71\\ 81\text{-}66\\ 49\text{-}62\\ 55\text{-}71\\ 77\text{-}63\\ 87\text{-}96\\ 79\text{-}50\\ 59\text{-}75\\ 78\text{-}75\\ \end{array}$
2/21/87 1/20/88 2/28/88 1/24/89 3/24/89 1/27/90 1/11/91 2/11/92 1/25/93 1/11/94 1/16/95 12/31/01 12/11/02 1/17/06 2/12/06 * - <i>NWTT</i> DETROI Notre Dat Home: 12 Date	Notre Dame, Ind. Chicago, Ill. Chicago, Ill. Notre Dame, Ind. Chicago, Ill. Amarillo, Texas * Notre Dame, Ind. Chicago, Ill. Notre Dame, Ind. Chicago, Ill.	W L W L L L U W L U W L W L W L W L W T L	$\begin{array}{c} 55\text{-}53\\ 73\text{-}58\\ 68\text{-}80\\ 53\text{-}44\\ 77\text{-}80\\ 68\text{-}69\text{-}77\\ 64\text{-}71\\ 81\text{-}66\\ 49\text{-}62\\ 55\text{-}71\\ 77\text{-}63\\ 87\text{-}96\\ 79\text{-}50\\ 59\text{-}75\\ 78\text{-}75\\ \end{array}$
2/21/87 1/20/88 2/28/88 1/24/89 3/24/89 3/24/89 1/27/90 1/11/91 2/11/92 1/25/93 1/11/94 1/16/95 12/31/01 12/11/02 1/17/06 2/12/06 * - <i>NWTT</i> DETROI Notre Da Home: 12 Date 1/21/83	Notre Dame, Ind. Chicago, Ill. Ohicago, Ill. Notre Dame, Ind. Chicago, Ill. Amarillo, Texas * Notre Dame, Ind. Chicago, Ill. Notre Dame, Ind. Chicago, Ill.	W L W L L L U W L W L W L W W L W W W	55-53 73-58 68-80 53-44 77-80 68-69 62-83 69-77 64-71 81-66 49-62 55-71 77-63 87-96 79-50 59-75 78-75 50-79
2/21/87 1/20/88 2/28/88 1/24/89 3/24/89 3/24/89 1/27/90 1/11/91 2/11/92 1/25/93 1/11/94 1/16/95 12/31/01 12/11/02 1/17/06 2/12/06 * - <i>NWIT</i> DETROI Notre Da Home: 12 Date 1/21/83 2/14/84	Notre Dame, Ind. Chicago, Ill. Ohicago, Ill. Notre Dame, Ind. Chicago, Ill. Amarillo, Texas * Notre Dame, Ind. Chicago, Ill. Notre Dame, Ind. Chicago, Ill.	W L W L L L L W U L W L W L W L W W L W W W	55-53 73-58 68-80 53-44 77-80 68-69 62-83 69-77 64-71 81-66 49-62 55-71 87-96 79-50 59-75 78-75 50-79 Score 78-61 72-67
2/21/87 1/20/88 2/28/88 1/24/89 3/24/89 1/27/90 1/11/91 2/11/92 1/25/93 1/11/94 1/16/95 12/31/01 12/11/02 1/17/06 2/12/06 * - <i>NWIT</i> DETROI Notre Da Home: 12 Date 1/21/83 2/14/84 2/18/84	Notre Dame, Ind. Chicago, Ill. Chicago, Ill. Notre Dame, Ind. Chicago, Ill. Amarillo, Texas * Notre Dame, Ind. Chicago, Ill. Notre Dame, Ind. Chicago, Ill. Notre Dame, Ind. Chicago, Ill. Notre Dame, Ind. Chicago, Ill. Notre Dame, Ind. Chicago, Ill. T Teleads 22-2 20, Away: 9-2, New <u>Site</u> Notre Dame, Ind. Notre Dame, Ind. Notre Dame, Ind. Notre Dame, Ind. Notre Dame, Ind. Detroit, Mich.	W L W L L L U W L W L W L W L W L W L W	55-53 73-58 68-80 53-44 77-80 68-69 62-83 69-77 64-71 81-66 49-62 55-71 77-63 87-96 79-55 59-75 59-75 59-75 50-79 Score 78-61 72-67 80-85
2/21/87 1/20/88 2/28/88 1/24/89 3/24/89 3/24/89 1/27/90 1/11/91 2/11/92 1/25/93 1/11/94 1/16/95 12/31/01 12/11/02 1/17/06 2/12/06 * - <i>NWIT</i> DETROI Notre Da Home: 12 Date 1/21/83 2/14/84	Notre Dame, Ind. Chicago, Ill. Ohicago, Ill. Notre Dame, Ind. Chicago, Ill. Amarillo, Texas * Notre Dame, Ind. Chicago, Ill. Notre Dame, Ind. Chicago, Ill.	W L W L L L L W U L W L W L W L W W L W W W	55-53 73-58 68-80 53-44 77-80 68-69 62-83 69-77 64-71 81-66 49-62 55-71 87-96 79-50 59-75 78-75 50-79 Score 78-61 72-67
2/21/87 1/20/88 2/28/88 1/24/89 3/24/89 1/27/90 1/11/91 2/11/92 1/25/93 1/11/94 1/16/95 12/31/01 12/31/01 12/31/01 12/31/01 12/11/02 1/17/06 2/12/06 * - NWIT DETROI Notre Da Home: 12 Date 1/21/83 2/14/84 2/18/84 1/19/85	Notre Dame, Ind. Chicago, Ill. Chicago, Ill. Notre Dame, Ind. Chicago, Ill. Amarillo, Texas * Notre Dame, Ind. Chicago, Ill. Notre Dame, Ind. Chicago, Ill.	W L W L L L U W L W U L W U L W U U W U U W U U W W U U W W W W	55-53 73-58 68-80 53-44 77-80 68-69 62-83 69-77 64-71 81-66 49-62 55-71 77-63 87-96 79-50 59-75 50-79 <u>Score</u> 78-75 50-79 <u>Score</u> 78-61 72-67 78-85 76-62
2/21/87 1/20/88 2/28/88 1/24/89 3/24/89 3/24/89 1/27/90 1/11/91 2/11/92 1/25/93 1/11/94 1/16/95 12/31/01 12/11/02 1/17/06 2/12/06 * - <i>NWIT</i> DETROI Notre Da Home: 12 Date 1/21/83 2/14/84 2/18/84 1/19/85 2/17/85 1/17/86 2/15/86	Notre Dame, Ind. Chicago, Ill. Ohicago, Ill. Notre Dame, Ind. Chicago, Ill. Amarillo, Texas * Notre Dame, Ind. Chicago, Ill. Notre Dame, Ind. Notre Dame, Ind. Detroit, Mich. Notre Dame, Ind. Notre Dame, Ind. Notre Dame, Ind. Detroit, Mich.	W L W L L L L W U L W U L W U L W W L W W U U W W W W	55-53 73-58 68-80 53-44 77-80 68-69 62-83 69-77 64-71 81-66 49-62 55-71 77-63 87-96 79-50 59-75 78-75 50-79 Score 78-61 72-67 80-85 76-62 36-55 67-56
2/21/87 1/20/88 2/28/88 1/24/89 3/24/89 1/27/90 1/11/91 2/11/92 1/25/93 1/11/94 1/16/95 12/31/01 12/11/02 1/17/06 2/12/06 * - <i>NWTT</i> DETROI Notre Dat Home: 12 Date 1/21/83 2/14/84 1/19/85 2/17/85 1/17/86	Notre Dame, Ind. Chicago, Ill. Chicago, Ill. Notre Dame, Ind. Chicago, Ill. Amarillo, Texas * Notre Dame, Ind. Chicago, Ill. Notre Dame, Ind. Chicago, Ill. Detroit, Mich. Detroit, Mich. Notre Dame, Ind. Notre Dame, Ind.	W L W L L L U W L W U L W U L W U U W U U W U U W W U U W W W W	55-53 73-58 68-80 53-44 77-80 68-69 62-83 69-77 64-71 81-66 49-62 55-71 77-63 87-96 79-50 59-75 78-75 50-79 Score 78-61 72-67 80-85 76-653 72-58




Danielle Green posted a double-double with 20 points and 15 rebounds as Notre Dame defeated No. 6 Duke in 1998.

2/11/88	Notre Dame, Ind.	W	79-51
1/19/89	Notre Dame, Ind.	W	76-67
2/2/89	Detroit, Mich.	W	71-57
2/15/90	Notre Dame, Ind.	W	99-58
3/6/90	Detroit, Mich.	W	86-72
1/3/91	Notre Dame, Ind.	W	87-53
2/14/91	Detroit, Mich.	W	87-62
1/29/92	Detroit, Mich.	W	86-70
2/20/92	Notre Dame, Ind.	W	66-58
3/13/92	Cincinnati, Ohio *	W	85-44
1/14/93	Notre Dame, Ind.	W	80-55
2/20/93	Detroit, Mich.	W	68-55
1/29/94	Notre Dame, Ind.	W	80-67
2/24/94	Detroit, Mich.	W	87-76
1/14/95	Detroit, Mich.	W	67-65
2/25/95	Notre Dame, Ind.	W	83-62
* - MCC 7	ournament		
DUKE			
	ame leads 4-1		
	2-0, Away: 1-1, Neutr	al: 1-0	
Date	Site		<u>Score</u>
3/22/86	Amarillo, Texas *	W	74-67
2/6/88	Durham, N.C.	W	78-66
11/22/97	Durham, N.C.	L	62-80
11/21/98	Notre Dame, Ind.	W	84-57
11/17/04	Notre Dame, Ind. ^	W	76-65
* - NWIT	son WNIT (Semifinal)		
DUQUE	, j		
	ame leads 2-0		
	-0, Away: 1-0, Neutr	al: 0-0	
Date	Site		Score
2/6/93	Notre Dame, Ind.	W	95-67
3/1/93	Pittsburgh, Pa.	W	91-63
EAST (AROLINA		
	ame leads 2-0		
	- 0, Away: 1-0, Neutr	al: 0-0	0
Date	Site		Score
12/30/82	Notre Dame, Ind.	W	52-50
1/5/84	Greenville, N.C.	W	66-50

2006-07 WOMEN'S BASKETBALL

179

All-Time Series



Notre Dame pulled out a one-point win over Illinois State in 1983, thanks to a team-high 14 points from Laura Dougherty.

EASTERN MICHIGAN

	ame leads 2-0 -0,Away: 1-0, Neut	ral: 0-0	
Date	Site		Score
12/15/82	Notre Dame, Ind.	W	75-58
11/30/84	Ypsilanti, Mich.	W	70-59
EVANS	VILLE		
	ame leads 18-1		
	-0, Away: 8-1, Neut	ral: 1-0	
Date	Site		Score
1/27/84	Notre Dame, Ind.	W	77-56
3/10/84	Evansville, Ind.	W	80-68
2/1/85	Notre Dame, Ind.	W	74-53
3/3/85	Evansville, Ind.	W	72-70
2/2/86	Evansville, Ind.	W	76-55
2/28/86	Notre Dame, Ind.	W	73-57
1/12/89	Evansville, Ind.	W	75-65
2/9/89	Notre Dame, Ind.	W	71-55
3/10/89	Dayton, Ohio *	W	75-66
1/29/90	Notre Dame, Ind.	W	79-45
2/3/90	Evansville, Ind.	W	70-58
11/26/90	Notre Dame, Ind.	W	83-65
2/2/91	Evansville, Ind.	W	73-56
2/13/92	Notre Dame, Ind.	W	78-62
2/24/92	Evansville, Ind.	W	79-65
1/28/93	Evansville, Ind.	L	69-73
3/6/93	Notre Dame, Ind.	W	74-62
1/20/94	Notre Dame, Ind.	W	93-48
2/12/94	Evansville, Ind.	W	89-62
, ,	ournament		55 62
FAIRFI	ELD		
Notre D	ame leads 1-0		

Home: 0-0, Away: 0-0, Neutral: 1-0					
<u>Date</u>	Site			<u>Score</u>	
12/28/87	Villanova, I	Pa. *	W	75-62	
* – Wildcat	Tournamen	t			

FORD	łAM		
	ame leads 1-0 l-0,Away: 0-0, Neut	ral: 0-0	
Date	Site		Score
11/27/00	Notre Dame, Ind.	W	89-44
	DA INTERNATIO	NAL	
	ame leads 1-0)-0,Away: 1-0, Neut		
Date	Site	lai. 0-0	Score
12/19/99	Miami, Fla.	W	68-62
FRANK	LIN		
	n leads 1-0		
Home: (Date)-0, Away: 0-0, Neut Site	ral: 0-1	Score
3/3/79	Terre Haute, Ind. *	L	64-69
* – IAIAW	Tournament		
GEORO	GETOWN		
	ame leads 20-2	1	
Date	1 0-0, Away: 8-1, Neu <u>Site</u>	tral: 2-1	Score
1/6/83	Washington, D.C.	W	78-68
12/8/84	Notre Dame, Ind.	W	72-49
12/2/88	Richmond, Va. *	L	60-70
12/30/92	Notre Dame, Ind.	W (ot) W	78-72 83-62
12/30/93 1/21/96	Washington, D.C. Notre Dame, Ind.	W	92-61
2/10/96	Washington, D.C.	W	81-63
1/25/97	Notre Dame, Ind.	W	67-63
3/3/97	Storrs, Conn. !	W	83-43
1/6/98	Washington, D.C.	W	69-44
2/18/98 1/2/99	Notre Dame, Ind. Washington, D.C.	W W	80-54 93-61
1/2/99	Washington, D.C.	W	93-01 82-60
1/29/00	Notre Dame, Ind.	W	87-56
2/24/01	Notre Dame, Ind.	W	65-53
3/4/01	Storrs, Conn.!	W	89-33
2/23/02	Washington, D.C.	W	86-66
2/5/03 1/7/04	Notre Dame, Ind. Washington, D.C.	W L	74-49 73-76
2/4/04	Notre Dame, Ind.	W	66-52
2/12/05	Notre Dame, Ind.	W	72-58
1/21/06	Washington, D.C.	W	54-52
	ors Women's Classic		
	ST Tournament GE WASHINGTON	r	
	ame leads 2-0		
Home: 1	1-0, Away: 0-0, Neut	ral: 1-0	
<u>Date</u>	Site		<u>Score</u>
3/24/97	Columbia, S.C. *	W	62-52
3/19/00 * - NC44	Notre Dame, Ind. ! Tournament (East Regio	W nal Final)	95-60
	Tournament (Second Roi		
GEORO		-	
	a leads 2-1		
)-1, Away: 0-1, Neut	ral: 1-0	
Date	Site		Score
12/8/91	Athens, Ga.	L (ot)	86-90
12/21/92 11/24/00	Notre Dame, Ind. Madison, Wis. *	L W	75-81 75-73
	es vs. Cancer Challenge		1010
	GIA TECH		
Notre D	ame leads 1-0		
)-0, Away: 1-0, Neut	ral: 0-0	0
<u>Date</u> 11/30/96	<u>Site</u> Atlanta, Ga. *	W	<u>Score</u> 76-69
	ort Inn Downtown Classic		10.05
GOSHE	EN		
	ame leads 6-0		
	2-0, Away: 2-0, Neut	ral: 2-0	~
Date	<u>Site</u> Cooker Ind	137	Score
2/13/78 2/10/79	Goshen, Ind. Notre Dame, Ind.	W W	62-57 68-64
	Goshen, Ind.	W	52-49
2/9/80 2/23/80	Angola, Ind. *	W	61-54
2/9/80 2/23/80 3/1/80	Angola, Ind. * Notre Dame, Ind. #	W	80-66
2/9/80 2/23/80 3/1/80 2/5/81	Angola, Ind. *		

C

	ame leads 2-0 -0, Away: 0-0, Neuti	ral: 1-0	
Date	<u>Site</u>	** 7	Score
1/31/78 2/23/80	Notre Dame, Ind. Angola, Ind. *	W W	68-25 61-45
, ,	District Tournament	vv	01-40
GREEN			
	ame leads 1-0)-0,Away: 0-0, Neuti	ral: 1-0	
Date	Site		Score
3/6/80	Upland, Ind. *	W	55-51
* – AIAW I	Midwest Regional		
HAWAI	I		
	leads 1-0		
	-0, Away: 0-0, Neut	ral: 0-1	0
<u>Date</u> 3/22/81	<u>Site</u> Anchorage, Alaska *	L	<u>Score</u> 55-61
	ern Lights Tournament	L	55-0.
HUNTIN	ů.		
	ame leads 4-0		
	-0, Away: 2-0, Neuti	ral: 2-0	
Date	Site		Score
2/24/78	Rensselear, Ind. *	W	62-52
12/9/78	Huntington, Ind. #	W	74-60
2/12/80	Huntington, Ind. Notre Dame, Ind. %	W W	70-64 52-40
2/29/80 * – North I	District Tournament	vv	52-40
	gton Tournament		
	a State Tournament at S	aint Mary's	
IDAHO	1		
Idaho le	ads 1-0		
	-0, Away: 0-0, Neutr	r al: 0-1	
Date	<u>Site</u>	I (at)	Score
3/21/86 * - NWIT	Amarillo, Texas *	L (ot)	65-67
ILLINO	16		
-	-		
Home: 1	leads 4-1 -1,Away: 0-3, Neuti	ral: 0-0	
Date	Site		Score
11/6/78	Champaign, Ill.	L	60-81
2/28/81	Notre Dame, Ind.	L	53-88
2/16/82 11/24/98	Champaign, Ill.	L W	53-83 101-92
11/24/98	Notre Dame, Ind. Champaign, Ill.	L	67-77
		Ц	01-11
	IS-CHICAGO		
	ame leads 9-2 -1,Away: 5-1, Neuti	ral: 0-0	
Date	Site		Score
2/19/80	Chicago, Ill.	L	59-71
1/18/81	Notre Dame, Ind.	L	61-78
1/23/83	Chicago, Ill.	W	88-61
2/27/84	Chicago, Ill. Notro Damo, Ind	W W	77-58
1/14/85 2/10/86	Notre Dame, Ind. Chicago, Ill.	W	70-49 67-42
2/18/87	Notre Dame, Ind.	W	90-5
3/2/88	Chicago, Ill.	W	79-50
12/9/92	Chicago, Ill.	W	76-71
11/27/93	Notre Dame, Ind.	W	93-50
2/12/95	Notre Dame, Ind.	W	73-57
	IS STATE		
	ame leads 2-1		
ILLINO Notre D		ral: 0-0	
ILLINO Notre D Home: 1	-1,Away: 1-0, Neutr		C
ILLINO Notre D Home: 1 Date	Site		<u>Score</u> 48-4
ILLINO Notre D Home: 1 Date 2/19/83	<u>Site</u> Normal, Ill.	W	48-47
ILLINO Notre D Home: 1 Date	Site		
ILLINO Notre D Home: 1 Date 2/19/83 2/8/84 11/12/04	<u>Site</u> Normal, Ill. Notre Dame, Ind.	W L	48-47 59-61

妕

INDIANA

Notre D	ame leads 6-3	-1.00	
	3-2, Away: 3-1, Neuti	ral: 0-0	C
$\underline{Date}_{2/0/82}$	<u>Site</u> Notro Damo, Ind	W (ot)	<u>Score</u> 63-61
3/9/83	Notre Dame, Ind.	W (ot)	
12/9/86	Notre Dame, Ind. Bloomington, Ind.	L L	71-80 59-62
12/21/87 1/3/89	Notre Dame, Ind.	W	56-49
12/6/89	Bloomington, Ind.	W	75-67
12/6/90	Notre Dame, Ind.	L	76-79
11/24/95	Bloomington, Ind.	W	82-73
12/11/96	Notre Dame, Ind.	W	71-63
11/23/05	Bloomington, Ind.	W	74-61
INDIA	NA TECH		
	ame leads 1-0		
	-0, Away: 1-0, Neutra	al: 0-0	
<u>Date</u>	Site		<u>Score</u>
2/15/78	Fort Wayne, Ind.	W	68-51
IONA			
	ame leads 2-0		
	-0, Away: 0-0, Neutra	al: 1-0	~
<u>Date</u>	<u>Site</u>		<u>Score</u>
12/19/80	Philadelphia, Pa. *	W	69-65
11/29/05	Notre Dame, Ind.	W	74-55
	Holiday Tournament		
IOWA			
	ame leads 1-0		
	-0, Away: 1-0, Neutra	al: 0-0	C
Date 11/17/06	<u>Site</u> Iowa City, Iowa *	W	<u>Score</u> 61-50
11/17/96 * - Presec	son WNIT (Second Round		01-30
)	
IOWA S			
	ame leads 1-0	1.00	
	-0, Away: 0-0, Neutra	al: 0-0	C
<u>Date</u> 2/6/83	<u>Site</u> Notre Dame, Ind.	W	<u>Score</u> 69-58
	Notice Dame, ind.	**	05-50
IPFW			
	ame leads 3-0	.1.00	
	2-0, Away: 1-0, Neutra Site	a1: U-U	Saara
<u>Date</u> 1/24/78	Notre Dame, Ind.	W	<u>Score</u> 68-39
1/24/79	Fort Wayne, Ind.	W	49-41
12/21/03	Notre Dame, Ind.	W	82-54
JAMES	MADISON		
	Madison leads 2-0		
	0-0, Away: 0-0, Neutra	al: 0-2	
Date	Site		Score
1/3/86	Coral Gables, Fla. *	L	51-53
12/29/88	Philadelphia, Pa. #	L	49-65
* – Burger	· King Classic		
# – Saint J	loseph's Invitational		
KANSA	S STATE		
Notre D	ame leads 1-0		
	0-0, Away: 1-0, Neutra	al: 0-0	~
Date	<u>Site</u>		Score
3/25/03	Manhattan, Kan. * Tournament (Second Rou	W	59-53
		nu)	
KENT S			
	ame leads 1-0 -0, Away: 0-0, Neutra	.1.00	
Date	Site	al: 0-0	Score
11/15/96	Notre Dame, Ind. *	W	66-41
	son WNIT (First Round)		
LASAL	LE		
	leads 5-4		
	2-2, Away: 1-3, Neutra	al: 1-0	
Date	Site	-	Score Score
1/6/85	Philadelphia, Pa.	L	66-71
1/5/92	Notre Dame, Ind.	L	65-86
1/2/93	Philadelphia, Pa.	L	63-69
2/4/93	Notre Dame, Ind.	W	61-58
1/15/94	Philadelphia, Pa.	W	92-73
2/17/94	Notre Dame, Ind.	L	75-85
3/6/94	Indianapolis, Ind. *	W	79-55
1/91/05		117	07.05
1/21/95	Notre Dame, Ind.	W	87-65
2/18/95		W L	87-65 68-84

政

LIBERT	Y		
	ame leads 2-0		
	-0, Away: 0-0, Neutı	al: 2-0	
Date	<u>Site</u>	117	Score
11/24/89 12/5/99	Orlando, Fla. * Richmond, Va. #	W W	113-35 85-68
* – Rotary		**	05-00
	via Women's Basketball	Invitational	
LSU			
LSU lead	ls 2-1		
	-0, Away: 0-2, Neutr	al: 0-0	
<u>Date</u>	Site		Score
3/2/92	Baton Rouge, La.	L	62-72
12/19/93	Notre Dame, Ind.	W	82-80
3/15/99 * - NC44	Baton Rouge, La. * Tournament (Second Rou	L (md)	64-74
		unu)	
	ANA TECH		
	na Tech leads 2-1 -1,Away: 0-1, Neutı]. 1_A	
Date	Site	al: 1-0	Score
2/11/83	Notre Dame, Ind.	L	39-81
1/12/84	Ruston, La.	L	56-83
12/28/90	Philadelphia, Pa. *	W	71-66
* – Texaco	o-Hawk Classic		
LOUIS	/ILLE		
Louisvil	le leads 3-1		
	-1,Away: 1-1, Neutr	al: 0-1	
Date	Site		Score
3/22/91	Amarillo, Texas *	L	75-80
1/15/92 2/21/94	Notre Dame, Ind.	L W	53-64 69-54
1/14/06	Louisville, Ky. Louisville, Ky.	L	51-61
* – <i>NWIT</i>	Louisvine, ity.	Ц	51-01
LOYOL	A (III)		
	ame leads 20-3		
	ame leads 20-3 0-1, Away: 9-2, Neut	tral: 1.0	
Date	<u>Site</u>		<u>Score</u>
2/4/83	Notre Dame, Ind.	W	80-61
1/18/84	Notre Dame, Ind.	L	56-59
3/8/84	Chicago, Ill.	L	53-64
2/20/85	Notre Dame, Ind.	W	84-59
2/26/85	Chicago, Ill.	W	64-63
1/23/86 2/21/86	Notre Dame, Ind.	W W	75-54 79-67
12/13/86	Chicago, Ill. Notre Dame, Ind.	W	65-62
11/28/87	Chicago, Ill.	W	67-61
2/18/89	Chicago, Ill.	L	77-108
3/2/89	Notre Dame, Ind.	W	77-57
3/11/89	Dayton, Ohio *	W	75-53
1/16/90	Notre Dame, Ind.	W	85-72
2/6/90	Chicago, Ill.	W	75-63 CC 55
1/15/91 2/5/91	Chicago, Ill. Notre Dame, Ind.	W W	66-55 81-61
2/1/92	Notre Dame, Ind.	W	78-66
2/27/92	Chicago, Ill.	W	73-66
2/16/93	Notre Dame, Ind.	W	76-50
2/18/93	Chicago, Ill.	W	74-60
2/5/94	Chicago, Ill.	W	81-67
3/3/94	Notre Dame, Ind.	W	84-75
2/4/95 * - MCC T	Chicago, Ill.	W	92-76
LOYOL	1 /		
	ame leads 2-0	-1.0.0	
Home: 1 Date	-0, Away: 1-0, Neutr Site	741: U-U	Score
12/21/91	Notre Dame, Ind.	W	84-49
12/19/92	Baltimore, Md.	W	55-48
	A MARYMOUNT		
	ame leads 1-0		
	ame leads 1-0 -0,Away: 1-0, Neuti	al: 0-0	
Date	Site		Score
1/3/87	Los Angeles, Calif.	W	78-40
	IESTER		
	ame leads 1-0		
	ame leads 1-0 -0,Away: 1-0, Neuti	al: 0-0	
Date	Site		Score
2/9/78	Manchester, Ind.	W	74-49



Megan Duffy scored a career-high 32 points against Marquette in 2006, including this off-handed layup at the horn in overtime to help the Irish to a 67-65 win.

MARION

Series tied 2-2 Home: 1-1, Away: 0-1, Neutral: 1-0				
<u>Date</u>	Site		Score	
2/18/78	Notre Dame, Ind.	W	62-50	
2/16/79	Marion, Ind.	L	63-65	
11/30/79	Upland, Ind. *	W	68-60	
2/15/80	Notre Dame, Ind.	L	61-62	
* – Taylor	Invitational			

MARQUETTE

	ame leads 27-4		
	16-1, Away: 10-3, Net	utral: 1-0	
Date	<u>Site</u>	т	<u>Score</u> 41-66
2/3/78	Milwaukee, Wis.	L	
2/3/79	Notre Dame, Ind.	W	60-57
2/2/80	Notre Dame, Ind.	L	46-67
1/10/81	Milwaukee, Wis.	L	55-62
1/10/82	Minneapolis, Minn. *	W	50-36
1/30/82	Notre Dame, Ind.	W	60-43
2/25/83	Milwaukee, Wis.	W	74-50
11/22/83	Notre Dame, Ind.	W	96-63
12/13/85	Milwaukee, Wis.	W	90-46
1/13/86	Notre Dame, Ind.	W	75-42
1/31/87	Notre Dame, Ind.	W	95-60
2/28/87	Milwaukee, Wis.	W	77-53
1/26/88	Notre Dame, Ind.	W	88-51
2/20/88	Milwaukee, Wis.	W	79-69
12/7/88	Notre Dame, Ind.	W	70-66
12/9/89	Milwaukee, Wis.	W	87-67
1/18/90	Notre Dame, Ind.	W	81-64
12/21/90	Notre Dame, Ind.	W	109-56
1/19/91	Milwaukee, Wis.	W	91-73
11/27/91	Notre Dame, Ind.	W	83-68
12/1/92	Milwaukee, Wis.	L	62-66
12/1/93	Notre Dame, Ind.	W	90-76
2/1/95	Milwaukee, Wis.	W	87-66
12/8/95	Notre Dame, Ind.	W	84-62
1/2/00	Notre Dame, Ind.	W	75-60
12/21/00	Milwaukee, Wis.	W	75-56
12/22/01	Notre Dame, Ind.	W	60-33
12/31/02	Milwaukee, Wis.	W	75-68
1/1/04	Notre Dame, Ind.	W	72-64
12/19/04	Milwaukee, Wis.	W	50-47
1/10/06	Notre Dame, Ind.	W (ot)	67-65
* – Dial C			0,00

2006-07 WOMEN'S BASKETBALL

All-Time Series



In just her fourth collegiate game, Alicia Ratay scored a career-high 32 points on 12-of-15 shooting as the Irish blitzed North Carolina in 1999.

Marylaı	nd leads 3-1		
Home: ()-2, Away: 1-1, Neutr	al: 0-0	
<u>Date</u>	Site		Score
1/8/83	College Park, Md.	L	62-84
11/26/83	Notre Dame, Ind. *	L	57-75
1/9/85	College Park, Md.	W	49-40
1/10/87	Notre Dame, Ind.	L	48-69
* – Notre	Dame Thanksgiving Class	ic	
MASSA	CHUSETTS		
Notre D	ame leads 1-0		
Home ()-0, Away: 0-0, Neutr	al: 1-0	
nome. c			
	Site		<u>Score</u>
Date		W	<u>Score</u> 90-72
Date	Site	W	-
<u>Date</u> 3/25/95	<u>Site</u> Amarillo, Texas *	W	-
<u>Date</u> 3/25/95 * – <i>NWIT</i> MEMPI Notre D	Site Amarillo, Texas * HIS ame leads 1-0		-
<u>Date</u> 3/25/95 * – <i>NWIT</i> MEMPI Notre D	<u>Šite</u> Amarillo, Texas *		-
<u>Date</u> 3/25/95 * – <i>NWIT</i> MEMPI Notre D Home: (Site Amarillo, Texas * HIS ame leads 1-0		-
Date 3/25/95 * - <i>NWIT</i> MEMPI Notre D Home: (Date	Site Amarillo, Texas * HIS ame leads 1-0 -0, Away: 0-0, Neutr		90-72

MIAM	I (FLA.))	
Notre l	Dame le	ads 14-3	
Home:	6-2, Awa	y: 7-1, No	eutral: 1-0
Data	Sito		

<u>Date</u>	Site		Score
1/5/86	Coral Gables, Fla. *	W	59-53
2/7/87	Notre Dame, Ind.	L	61-62
1/7/88	Coral Gables, Fla.	W	83-68
1/27/96	Coral Gables, Fla.	W	67-50
2/20/96	Notre Dame, Ind.	W	86-70
1/29/97	Coral Gables, Fla.	W	72-71
1/8/98	Notre Dame, Ind.	W	75-47
2/3/98	Coral Gables, Fla.	L	76-77
2/23/99	Notre Dame, Ind.	W	89-62
1/22/00	Coral Gables, Fla.	W	76-54
2/22/00	Notre Dame, Ind.	W	83-68
3/5/00	Storrs, Conn. !	W	67-52
2/20/01	Notre Dame, Ind.	W	81-43
1/2/02	Coral Gables, Fla.	W	69-65
1/11/03	Notre Dame, Ind.	L	70-80
1/28/04	Coral Gables, Fla.	W	59-50
2/25/04	Notre Dame, Ind.	W	93-58
* – Burge	r King Classic		
! - BIG EA	ST Tournament		

MIAMI (OHIO)

Miami leads 4-1 Home: 1-2,Away: 0-1, Neutral: 0-1					
<u>Date</u>	Site		Score		
1/17/81	Notre Dame, Ind.	L	53-93		
2/6/82	Oxford, Ohio	L	61-65		
12/10/82	Notre Dame, Ind.	W	64-59		
2/17/91	Notre Dame, Ind.	L	65-69		
12/28/94	Seattle, Wash. *	L	76-79		
* - Seattle	e Times Husky Classic				

MICHIGAN

Notre Dame leads 7-6 Home: 6-1,Away: 1-4, Neutral: 0-1

Data	Cit.a		Coord
<u>Date</u>	Site		<u>Score</u>
1/20/79	Ann Arbor, Mich.	L	66-93
12/8/79	Notre Dame, Ind.	L (ot)	60-66
2/20/81	Ann Arbor, Mich.	L	65-96
1/24/82	Notre Dame, Ind.	W	71-48
12/12/82	Ann Arbor, Mich.	W	62-58
12/9/83	Notre Dame, Ind.	W	66-50
12/2/84	Ann Arbor, Mich.	L	64-75
12/5/85	Notre Dame, Ind.	W	76-71
12/13/91	Ann Arbor, Mich.	L	75-86
12/12/92	Notre Dame, Ind.	W	62-54
3/19/01	Notre Dame, Ind. *	W	88-54
12/2/01	Grand Rapids, Mich. #	L	63-78
11/18/05	Notre Dame, Ind.	W	55-45
* – NCAA	Tournament (Second Rou	nd)	
# – Wome	n's College Basketball Shoi	vcase	

MICHIGAN STATE

Michigan State leads 8-4	
Home: 2-4, Away: 2-4, Neutral: 0	-0

Date	Site		Score
2/26/81	East Lansing, Mich.	L	45-76
3/6/82	Notre Dame, Ind.	L	59-68
2/3/84	East Lansing, Mich.	L	72-73
12/20/84	Notre Dame, Ind.	W	71-59
1/24/88	East Lansing, Mich.	W	57-55
12/13/89	Notre Dame, Ind.	L	48-64
12/7/94	Notre Dame, Ind.	L	73-75
12/21/95	East Lansing, Mich.	L (ot)	83-87
12/21/98	East Lansing, Mich.	W	75-64
12/11/99	Notre Dame, Ind.	W	84-54
11/26/03	East Lansing, Mich.	L	63-92
12/2/04	Notre Dame, Ind.	L (ot)	73-82

Score

59-46

MIDDLE TENNESSEE

Notre Dame leads 1-0 Home: 1-0,Away: 0-0, Neutral: 0-0

DateSite3/23/04Notre Dame, Ind. *

* _	NCAA	Tournament (Second Round)	
	NINE	SOTA	

MINNESOTA

Minnesota leads 1-0 Home: 0-1, Away: 0-0, Neutral: 0-0

 Date
 Site
 Score

 3/16/94
 Notre Dame, Ind. *
 L
 76-81

 * - NCAA Tournament (First Round)
 *
 Content of the second s

MISSOU	JRI		
	ame leads 1-0		
Home: 0- Date	-0, Away: 0-0, Neuti Site	ral: 1-0	Score
1/2/82	Kansas City, Mo.	W	60-53
MISSOU	JRI STATE		
	ame leads 2-0	1.1.0	
Date	-0, Away: 0-0, Neuti Site	ral: 1-0	Score
3/13/98	Lubbock, Texas *	W	78-64
3/21/04 * - NCAA	Notre Dame, Ind. * Tournament (First Roun	W (ot)	69-65
	ol formerly Southwest M	-	
MONTA	NA		
	leads 1-0		
Home: 0- Date	-0, Away: 0-0, Neuti Site	ral: 0-1	<u>Score</u>
12/31/86		L	48-50
	Times Classic		
	ST. JOSEPH		
	ame leads 2-0 -0, Away: 1-0, Neuti	ral: 0-0	
<u>Date</u>	Site		Score
1/26/80 2/5/82	Notre Dame, Ind. Cincinnati, Ohio	W W	78-76 70-54
	ST. MARY'S	vv	70-34
	51. MARI'S t. Mary's leads 1-0		
	-0, Away: 0-0, Neuti		
Date	<u>Site</u> Dhiladalahia Da *	T	Score
12/19/81 * – Penn He	Philadelphia, Pa. * Diday Tournament	L	44-57
NEBRA	-		
Series ti	ed 1-1		
	-1, Away: 0-0, Neutr	ral: 0-0	C
<u>Date</u> 2/25/82	<u>Site</u> Notre Dame, Ind.	L (2ot)	<u>Score</u> 88-98
11/14/04	Notre Dame, Ind. *	W	73-57
	on WNIT (Second Round	1)	
NEW MI	EXICO ame leads 1-0		
	-0, Away: 0-0, Neuti	ral: 1-0	
<u>Date</u>	Site		Score
3/15/02 * - NCAA 7	Knoxville, Tenn. * Tournament (First Round	W 1)	58-44
	CAROLINA	9	
	ame leads 2-0		
Home: 0	-0, Away: 0-0, Neutr	r al: 2-0	
<u>Date</u> 12/4/99	<u>Site</u> Richmond, Va. #	W	<u>Score</u> 99-86
12/3/00	Lake Buena Vista, Fla.		78-55
	via Women's Basketball Elite Classic	Invitational	
	CAROLINA STA	TE	
	ame leads 1-0		
	-0, Away: 0-0, Neutr	ral: 1-0	
Date 11/20/06	<u>Site</u> Buston La *	W	Score
11/20/96 * – Preseas	Ruston, La. * son WNIT (Third Place C		64-53
NORTH	EAST MISSOUR	I STATE	
Northea	st Missouri State	leads 1-0	
	-0, Away: 0-0, Neutr	ral: 0-1	S
<u>Date</u> 1/12/80	<u>Site</u> DeKalb, Ill. *	L	<u>Score</u> 43-77
	Invitational		

政

	ame leads 8-5	1. 0. 1	
Date	-1,Away: 4-3, Neutra Site	1: 0-1	Score
2/11/78	Notre Dame, Ind.	L	58-65
1/12/79	DeKalb, Ill. *	Ŵ	62-60
12/12/81	Notre Dame, Ind.	W	67-52
12/12/84	DeKalb, Ill.	W	71-60
12/15/85	Notre Dame, Ind.	W	88-65
1/13/87	DeKalb, Ill.	L	71-81
2/24/87	Notre Dame, Ind.	W	82-66
1/14/88	Notre Dame, Ind.	W L	89-66 74.05
3/9/88 3/23/91	DeKalb, Ill. Amarillo, Texas #	L	74-95 82-84
2/23/95	DeKalb, Ill.	Ŵ	58-51
3/10/95	DeKalb, Ill. %	L	64-87
12/30/04	DeKalb, Ill.	W	73-49
* - Northe	ern Illinois Tournament		
# - <i>NWIT</i>			
	Tournament		
	WESTERN		
	ame leads 2-1 -0, Away: 1-1, Neutra	1. 0.0	
Date	Site	1. 0-0	Score
12/7/83	Evanston, Ill.	L	74-78
11/30/87	Notre Dame, Ind.	W	69-49
11/29/88	Evanston, Ill.	W	75-63
NORTH	WESTERN STATE		
	estern State leads 1	-0	
	-0, Away: 0-0, Neutra		
Date	Site		Score
3/24/95	Amarillo, Texas *	L	93-103
* – NWIT			
OAKLA	ND		
	ame leads 1-0		
	-0, Away: 0-0, Neutra	1: 0-0	
Date	Site		Score
12/9/87	Notre Dame, Ind.	W	100-51
OHIO			
	ame leads 1-0		
	-0, Away: 0-0, Neutra	l: 1-0	
Date	Site		Score
11/29/96	Atlanta, Ga. *	W	95-82
* – Comfo	rt Inn Downtown Classic		
OHIO S	STATE		
Series t	ied 1-1		
Home: 1	-0, Away: 0-1, Neutra	1: 0-0	
Date	Site	_	<u>Score</u>
1/4/97	Columbus, Ohio	L	67-74
11/20/04	Notre Dame, Ind. *	W	66-62
	son WNIT (Championship)		
OKLAH			
	ma leads 1-0)-0,Away: 0-0, Neutra	1.01	
Date	<u>Site</u>	1: 0-1	Score
	Seattle, Wash. *	L	54-57
12/30/86		-	0101
12/30/86 * – Seattle			
* – Seattle	Times Classic		
* – Seattle	Times Classic OMINION		
* - Seattle OLD D Old Dor	Times Classic OMINION ninion leads 5-1	1. 0. 1	
* – Seattle OLD D Old Dor Home: 1	Times Classic OMINION ninion leads 5-1 I-1,Away: 0-3, Neutra	1: 0-1	Score
* - Seattle OLD D Old Dor Home: 1 Date	Times Classic OMINION ninion leads 5-1 I-1, Away: 0-3, Neutra Site		<u>Score</u> 57-71
* - Seattle OLD D Old Don Home: 1 Date 12/29/83	Times Classic OMINION ninion leads 5-1 I-1,Away: 0-3, Neutra Site Chestnut Hill, Mass. *	L	57-71
* - Seattle OLD D Old Don Home: 1 Date 12/29/83 1/10/89	Times Classic OMINION ninion leads 5-1 (-1,Away: 0-3, Neutra Site Chestnut Hill, Mass. * Notre Dame, Ind.		57-71 65-82
* - Seattle OLD D Old Don Home: 1 Date 12/29/83	Times Classic OMINION ninion leads 5-1 I-1,Away: 0-3, Neutra Site Chestnut Hill, Mass. *	L L	57-71
* - Seattle OLD D Old Dor Home: 1 Date 12/29/83 1/10/89 1/12/90 2/23/91 3/7/92	Times Classic OMINION ninion leads 5-1 (-1, Away: 0-3, Neutra Site Chestnut Hill, Mass. * Notre Dame, Ind. Norfolk, Va.	L L W L	57-71 65-82 61-62 70-58 76-85
* - Seattle OLD D Old Don Home: 1 Date 12/29/83 1/10/89 1/12/90 2/23/91 3/7/92 1/2/94	Times Classic OMINION ninion leads 5-1 -1, Away: 0-3, Neutra Site Chestnut Hill, Mass. * Notre Dame, Ind. Norfolk, Va. Notro Dame, Ind. Norfolk, Va. Notrolk, Va.	L L L W	57-71 65-82 61-62 70-58
* - Seattle OLD D Old Don Home: 1 Date 12/29/83 1/10/89 1/12/90 2/23/91 3/7/92 1/2/94	Times Classic OMINION ninion leads 5-1 -1,Away: 0-3, Neutra Site Chestnut Hill, Mass. * Notre Dame, Ind. Norfolk, Va. Notrolk, Va.	L L W L	57-71 65-82 61-62 70-58 76-85
* - Seattle OLD D Old Don Home: 1 Date 12/29/83 1/10/89 1/12/90 2/23/91 3/7/92 1/2/94	Times Classic OMINION ninion leads 5-1 -1,Away: 0-3, Neutra Site Chestnut Hill, Mass. * Notre Dame, Ind. Norfolk, Va. Notrolk, Va. Norfolk, Va. Norfolk, Va. Norfolk, Va. Norfolk, Va.	L L W L	57-71 65-82 61-62 70-58 76-85
* - Seattle OLD DO Old Dor Home: I 2/29/83 1/10/89 1/12/90 2/23/91 3/7/92 1/2/94 * - Nike C PACIFIC Notre D	Times Classic OMINION minion leads 5-1 -1, Away: 0-3, Neutra Site Chestnut Hill, Mass. * Notre Dame, Ind. Norfolk, Va. Notrolk, Va. Norfolk, Va. Norfolk, Va. hristmas Classic C ame leads 1-0	L L W L L	57-71 65-82 61-62 70-58 76-85
* - Seattle OLD DO Old Don Home: I 2/29/83 1/10/89 1/12/90 2/23/91 3/7/92 1/2/94 * - Nike C PACIFIC Notre D Home: C	Times Classic OMINION minion leads 5-1 -1, Away: 0-3, Neutra Site Chestnut Hill, Mass. * Notre Dame, Ind. Norfolk, Va. Notro Dame, Ind. Norfolk, Va. Notrolk, Va. Norfolk, Va. Norfolk, Va. Norfolk, Va. Norfolk, Va. C ame leads 1-0 -0, Away: 0-0, Neutra	L L W L L	57-71 65-82 61-62 70-58 76-85 67-76
* - Seattle OLD DO Old Don Home: I 12/29/83 1/10/89 1/12/90 2/23/91 3/7/92 1/2/94 * - Nike C PACIFIC Notre D Home: O Date	Times Classic OMINION ninion leads 5-1 -1, Away: 0-3, Neutra Site Chestnut Hill, Mass. * Notre Dame, Ind. Norfolk, Va. Norfolk, Va. Norfolk, Va. Norfolk, Va. Norfolk, Va. Norfolk, Va. C ame leads 1-0 -0, Away: 0-0, Neutra Site	L L W L L	57-71 65-82 61-62 70-58 76-85 67-76 <u>Score</u>
* - Seattle OLD DO Old Dor Home: 1 2/29/83 1/10/89 1/12/90 2/23/91 3/7/92 1/2/94 * - Nike C PACIFIC Notre D Home: C Date 3/23/95	Times Classic OMINION minion leads 5-1 -1, Away: 0-3, Neutra Site Chestnut Hill, Mass. * Notre Dame, Ind. Norfolk, Va. Notro Dame, Ind. Norfolk, Va. Notrolk, Va. Norfolk, Va. Norfolk, Va. Norfolk, Va. Norfolk, Va. C ame leads 1-0 -0, Away: 0-0, Neutra	L L W L L	57-71 65-82 61-62 70-58 76-85 67-76
* - Seattle OLD DO Old Don Home: I 12/29/83 1/10/89 1/12/90 2/23/91 3/7/92 1/2/94 * - Nike C PACIFIC Notre D Home: O Date	Times Classic OMINION ninion leads 5-1 -1, Away: 0-3, Neutra Site Chestnut Hill, Mass. * Notre Dame, Ind. Norfolk, Va. Norfolk, Va. Norfolk, Va. Norfolk, Va. Norfolk, Va. Norfolk, Va. C ame leads 1-0 -0, Away: 0-0, Neutra Site	L L W L L	57-71 65-82 61-62 70-58 76-85 67-76 <u>Score</u>

	C LUTHERAN		
	ame leads 1-0		
Home: 0 Date	-0, Away: 1-0, Neutra <u>Site</u>	al: 0-0	Score
3/12/80	Tacoma, Wash. *	W	57-48
	lational Tournament		
-	YLVANIA		
	ame leads 1-0 -0,Away: 1-0, Neutra	al: 0-0	
Date	Site		<u>Score</u>
12/18/81 * – Penn H	Philadelphia, Pa. * <i>Joliday Tournament</i>	W	62-47
PENN S	-		
-	ate leads 4-0		
	-1, Away: 0-1, Neutra	al: 0-2	C
<u>Date</u> 11/22/91	<u>Site</u> Notre Dame, Ind.	L	<u>Score</u> 70-86
1/19/93	University Park, Pa.	L	66-87
12/1/95 3/27/04	Kona, Hawaii * Hartford, Conn. !	L L	77-86 49-55
* – Kona V	Vomen's Basketball Classi	ic	
	ournament (East Regiona	l Semifino	al)
PITTSB			
	ame leads 16-0 -0,Away: 8-0, Neutra	al: 1-0	
Date	Site		Score
2/7/96 2/17/96	Notre Dame, Ind. Pittsburgh, Pa.	W W	90-51 89-51
1/18/97	Notre Dame, Ind.	W	65-49
12/31/97	Pittsburgh, Pa.	W	66-46 75 co
2/15/98 1/16/99	Notre Dame, Ind. Pittsburgh, Pa.	W W	75-60 81-72
1/18/00	Pittsburgh, Pa.	W	67-53
2/9/00 2/7/01	Notre Dame, Ind. Notre Dame, Ind.	W W	81-74 72-58
2/27/01	Pittsburgh, Pa.	W	82-63
2/5/02	Pittsburgh, Pa.	W	68-56 77.00
2/26/03 3/8/03	Notre Dame, Ind. Piscataway, N.J. *	W W	77-69 73-65
2/21/04	Pittsburgh, Pa.	W	72-68
2/5/05	Pittsburgh, Pa.	W	75-47
2/28/06 * - BIG EA	Notre Dame, Ind. ST Tournament	W	72-65
PROVII			
	ame leads 14-0		
Home: 7	-0, Away: 7-0, Neutra	al: 0-0	
Date			Score
<u>Date</u> 1/14/86	<u>Site</u> Providence, R.I.	W	<u>Score</u> 90-80
1/14/86 12/7/96	<u>Site</u> Providence, R.I. Notre Dame, Ind.	W	90-80 91-75
1/14/86 12/7/96 2/16/97	<u>Site</u> Providence, R.I. Notre Dame, Ind. Providence, R.I.	W W	90-80 91-75 97-74
1/14/86 12/7/96	<u>Site</u> Providence, R.I. Notre Dame, Ind.	W	90-80 91-75
1/14/86 12/7/96 2/16/97 1/24/98 1/10/99 1/30/99	Site Providence, R.I. Notre Dame, Ind. Providence, R.I. Notre Dame, Ind. Notre Dame, Ind. Providence, R.I.	W W W W	90-80 91-75 97-74 109-60 79-56 97-59
1/14/86 12/7/96 2/16/97 1/24/98 1/10/99 1/30/99 2/1/00	Site Providence, R.I. Notre Dame, Ind. Providence, R.I. Notre Dame, Ind. Notre Dame, Ind. Providence, R.I. Providence, R.I.	W W W W W	90-80 91-75 97-74 109-60 79-56 97-59 90-60
1/14/86 12/7/96 2/16/97 1/24/98 1/10/99 1/30/99	Site Providence, R.I. Notre Dame, Ind. Providence, R.I. Notre Dame, Ind. Notre Dame, Ind. Providence, R.I.	W W W W W W	90-80 91-75 97-74 109-60 79-56 97-59
1/14/86 12/7/96 2/16/97 1/24/98 1/10/99 1/30/99 2/1/00 1/31/01 1/5/02 1/19/02	Site Providence, R.I. Notre Dame, Ind. Providence, R.I. Notre Dame, Ind. Providence, R.I. Providence, R.I. Notre Dame, Ind. Notre Dame, Ind. Providence, R.I.	W W W W W W W	90-80 91-75 97-74 109-60 79-56 97-59 90-60 64-44 72-66 69-41
1/14/86 12/7/96 2/16/97 1/24/98 1/10/99 1/30/99 2/1/00 1/31/01 1/5/02 1/19/02 2/16/03	Site Providence, R.I. Notre Dame, Ind. Providence, R.I. Notre Dame, Ind. Notre Dame, Ind. Providence, R.I. Providence, R.I. Notre Dame, Ind. Providence, R.I. Providence, R.I. Providence, R.I.	W W W W W W W W	90-80 91-75 97-74 109-60 79-56 97-59 90-60 64-44 72-66 69-41 67-61
1/14/86 12/7/96 2/16/97 1/24/98 1/10/99 1/30/99 2/1/00 1/31/01 1/5/02 1/19/02	Site Providence, R.I. Notre Dame, Ind. Providence, R.I. Notre Dame, Ind. Providence, R.I. Providence, R.I. Notre Dame, Ind. Notre Dame, Ind. Providence, R.I.	W W W W W W W W W W	$\begin{array}{c} 90\text{-}80\\ 91\text{-}75\\ 97\text{-}74\\ 109\text{-}60\\ 79\text{-}56\\ 97\text{-}59\\ 90\text{-}60\\ 64\text{-}44\\ 72\text{-}66\\ 69\text{-}41\\ 67\text{-}61\\ 81\text{-}51\\ 75\text{-}57\\ \end{array}$
1/14/86 12/7/96 2/16/97 1/24/98 1/10/99 1/30/99 2/1/00 1/31/01 1/5/02 1/19/02 2/16/03 2/14/04 2/9/05 2/4/06	Site Providence, R.I. Notre Dame, Ind. Providence, R.I. Notre Dame, Ind. Providence, R.I. Providence, R.I. Providence, R.I. Notre Dame, Ind. Providence, R.I. Providence, R.I. Notre Dame, Ind. Providence, R.I. Notre Dame, Ind. Providence, R.I. Notre Dame, Ind.	W W W W W W W W W	$\begin{array}{c} 90\text{-}80\\ 91\text{-}75\\ 97\text{-}74\\ 109\text{-}60\\ 79\text{-}56\\ 97\text{-}59\\ 90\text{-}60\\ 64\text{-}44\\ 72\text{-}66\\ 69\text{-}41\\ 67\text{-}61\\ 81\text{-}51\\ \end{array}$
1/14/86 12/7/96 2/16/97 1/24/98 1/10/99 2/1/00 1/31/01 1/5/02 1/19/02 2/16/03 2/14/04 2/9/05 2/4/06 PURDU	Site Providence, R.I. Notre Dame, Ind. Providence, R.I. Notre Dame, Ind. Notre Dame, Ind. Providence, R.I. Providence, R.I. Notre Dame, Ind. Providence, R.I. Providence, R.I. Notre Dame, Ind. Providence, R.I. Notre Dame, Ind. Providence, R.I. Notre Dame, Ind. Providence, R.I. Notre Dame, Ind. Providence, R.I. Notre Dame, Ind.	W W W W W W W W W W	$\begin{array}{c} 90\text{-}80\\ 91\text{-}75\\ 97\text{-}74\\ 109\text{-}60\\ 79\text{-}56\\ 97\text{-}59\\ 90\text{-}60\\ 64\text{-}44\\ 72\text{-}66\\ 69\text{-}41\\ 67\text{-}61\\ 81\text{-}51\\ 75\text{-}57\\ \end{array}$
1/14/86 12/7/96 2/16/97 1/24/98 1/10/99 2/1/00 1/31/01 1/5/02 1/19/02 2/16/03 2/14/04 2/9/05 2/4/06 PURDU Purdue	Site Providence, R.I. Notre Dame, Ind. Providence, R.I. Notre Dame, Ind. Providence, R.I. Providence, R.I. Providence, R.I. Notre Dame, Ind. Providence, R.I. Providence, R.I. Notre Dame, Ind. Providence, R.I.	W W W W W W W W W W W W	$\begin{array}{c} 90\text{-}80\\ 91\text{-}75\\ 97\text{-}74\\ 109\text{-}60\\ 79\text{-}56\\ 97\text{-}59\\ 90\text{-}60\\ 64\text{-}44\\ 72\text{-}66\\ 69\text{-}41\\ 67\text{-}61\\ 81\text{-}51\\ 75\text{-}57\\ \end{array}$
1/14/86 12/7/96 2/16/97 1/24/98 1/10/99 2/1/00 1/31/01 1/5/02 1/19/02 2/16/03 2/14/04 2/9/05 2/4/06 PURDU Purdue Home: 3 Date	Site Providence, R.I. Notre Dame, Ind. Providence, R.I. Notre Dame, Ind. Providence, R.I. Providence, R.I. Providence, R.I. Notre Dame, Ind. Providence, R.I. Notre Dame, Ind. E E Ieads 14-5 4, Away: 0-8, Neutra	W W W W W W W W W W W W W W W W W	90-80 91-75 97-74 109-60 79-56 97-59 90-60 64-44 72-66 69-41 67-61 81-51 75-57 66-48 <u>Score</u>
1/14/86 12/7/96 2/16/97 1/24/98 1/10/99 2/1/00 1/31/01 1/5/02 1/19/02 2/16/03 2/14/04 2/9/05 2/4/06 PURDU Purdue Home: 3 Date 11/26/84	Site Providence, R.I. Notre Dame, Ind. Providence, R.I. Notre Dame, Ind. Providence, R.I. Providence, R.I. Providence, R.I. Notre Dame, Ind. Providence, R.I. Providence, R.I. Notre Dame, Ind. Providence, R.I. Notre Dame, Ind. Providence, R.I. Notre Dame, Ind. E leads 14-5 4, Away: 0-8, Neutra	W W W W W W W W W W W W W W W L	90-80 91-75 97-74 109-60 79-56 97-59 90-60 64-44 72-66 69-41 67-61 81-51 75-57 66-48 <u>Score</u> 59-62
1/14/86 12/7/96 2/16/97 1/24/98 1/10/99 2/1/00 1/31/01 1/5/02 1/19/02 2/16/03 2/14/04 2/9/05 2/4/06 PURDU Purdue Home: 3 Date	Site Providence, R.I. Notre Dame, Ind. Providence, R.I. Notre Dame, Ind. Providence, R.I. Providence, R.I. Providence, R.I. Notre Dame, Ind. Providence, R.I. Notre Dame, Ind. E E Ieads 14-5 4, Away: 0-8, Neutra	W W W W W W W W W W W W W W W W W W L L L	90-80 91-75 97-74 109-60 79-56 97-59 90-60 64-44 72-66 69-41 67-61 81-51 75-57 66-48 <u>Score</u>
1/14/86 12/7/96 2/16/97 1/24/98 1/10/99 2/1/00 1/31/01 1/5/02 1/19/02 2/14/04 2/9/05 2/4/06 PURDU Purdue Home: 3 Date 11/26/84 11/30/85 12/1/91 12/4/92	Site Providence, R.I. Notre Dame, Ind. Providence, R.I. Notre Dame, Ind. Providence, R.I. Providence, R.I. Providence, R.I. Providence, R.I. Providence, R.I. Notre Dame, Ind. Providence, R.I. Notre Dame, Ind. Providence, R.I. Notre Dame, Ind. E E E E E E E E E E E E E E E E E E E	W W W W W W W W W W W W W W W U U L L L L	90-80 91-75 97-74 109-60 79-56 97-59 90-60 64-44 72-66 69-41 67-61 81-51 75-57 66-48 <u>Score</u> 59-62 54-71 66-80 41-74
1/14/86 12/7/96 2/16/97 1/24/98 1/10/99 2/1/00 1/31/01 1/5/02 1/19/02 2/16/03 2/14/04 2/9/05 2/4/06 PURDU Purdue Home: 3 Date 11/26/84 11/30/85 12/1/91 12/4/92 12/8/93	Site Providence, R.I. Notre Dame, Ind. Providence, R.I. Notre Dame, Ind. Providence, R.I. Providence, R.I. Providence, R.I. Providence, R.I. Providence, R.I. Providence, R.I. Notre Dame, Ind. Providence, R.I. Notre Dame, Ind. Providence, R.I. Notre Dame, Ind. E E E E E E A, Away: 0-8, Neutra Site Notre Dame, Ind. West Lafayette, Ind. West Lafayette, Ind. West Lafayette, Ind.	W W W W W W W W W W W W W W W W W W L L L	90-80 91-75 97-74 109-60 79-56 97-59 90-60 64-44 72-66 69-41 67-61 81-51 75-57 66-48 <u>Score</u> 59-62 54-71 66-80 41-74 59-66
1/14/86 12/7/96 2/16/97 1/24/98 1/10/99 2/1/00 1/31/01 1/5/02 1/19/02 2/14/04 2/9/05 2/4/06 PURDU Purdue Home: 3 Date 11/26/84 11/30/85 12/1/91 12/4/92 12/8/93 11/30/94 3/15/96	Site Providence, R.I. Notre Dame, Ind. Providence, R.I. Notre Dame, Ind. Providence, R.I. Providence, R.I. Providence, R.I. Providence, R.I. Providence, R.I. Notre Dame, Ind. Providence, R.I. Notre Dame, Ind. Providence, R.I. Notre Dame, Ind. E E E E E E E E E E E E E E E E E E E	W W W W W W W W W W W W W W W W W W W	90-80 91-75 97-74 109-60 79-56 97-59 90-60 64-44 72-66 69-41 67-61 81-51 75-57 66-48 <u>Score</u> 59-62 54-71 66-80 41-74 59-66 83-87 73-60
1/14/86 12/7/96 2/16/97 1/24/98 1/10/99 2/1/00 1/31/01 1/5/02 1/19/02 2/16/03 2/14/04 2/9/05 2/4/06 PURDU Purdue Home: 3 Date 11/26/84 11/30/85 12/1/91 12/4/92 12/8/93 11/30/94 3/15/96 12/5/96	Site Providence, R.I. Notre Dame, Ind. Providence, R.I. Notre Dame, Ind. Notre Dame, Ind. Providence, R.I. Providence, R.I. Providence, R.I. Providence, R.I. Providence, R.I. Notre Dame, Ind. Providence, R.I. Notre Dame, Ind. E E E E E E A, Away: 0-8, Neutra Site Notre Dame, Ind. West Lafayette, Ind. West Lafayette, Ind. Notre Dame, Ind. West Lafayette, Ind. Notre Dame, Ind. West Lafayette, Ind. Notre Dame, Ind. Uwest Lafayette, Ind. Notre Dame, Ind. Lubbock, Texas * West Lafayette, Ind.	W W W W W W W W W W W W W W W U L L L L	90-80 91-75 97-74 109-60 79-56 97-59 90-60 64-44 72-66 69-41 67-61 81-51 75-57 66-48 <u>Score</u> 59-62 54-71 66-80 41-74 59-66 83-87 73-60 58-73
1/14/86 12/7/96 2/16/97 1/24/98 1/10/99 2/1/00 1/31/01 1/5/02 1/19/02 2/14/04 2/9/05 2/4/06 PURDU Purdue Home: 3 Date 11/26/84 11/30/85 12/1/91 12/4/92 12/8/93 11/30/94 3/15/96 12/5/96 12/10/97	Site Providence, R.I. Notre Dame, Ind. Providence, R.I. Notre Dame, Ind. Providence, R.I. Providence, R.I. Providence, R.I. Providence, R.I. Providence, R.I. Notre Dame, Ind. Providence, R.I. Notre Dame, Ind. Providence, R.I. Notre Dame, Ind. E E Eads 14-5 4, Away: 0-8, Neutra Site Notre Dame, Ind. West Lafayette, Ind. West Lafayette, Ind. Notre Dame, Ind. West Lafayette, Ind. Notre Dame, Ind. Uwest Lafayette, Ind. Notre Dame, Ind. Uwest Lafayette, Ind. Notre Dame, Ind. West Lafayette, Ind. Notre Dame, Ind. Uubbock, Texas * West Lafayette, Ind. Notre Dame, Ind.	W W W W W W W W W W W W W W W W W W W	90-80 91-75 97-74 109-60 79-56 97-59 90-60 64-44 72-66 81-51 75-57 66-48 <u>Score</u> 59-62 54-71 66-80 41-74 59-66 83-87 73-60 58-73 77-71
1/14/86 12/7/96 2/16/97 1/24/98 1/10/99 2/1/00 1/31/01 1/5/02 2/14/04 2/9/05 2/4/06 PURDU Purdue Home: 3 Date 11/26/84 11/30/85 12/1/91 12/4/92 12/8/93 11/30/94 3/15/96 12/10/97 3/21/98 12/8/99	Site Providence, R.I. Notre Dame, Ind. Providence, R.I. Notre Dame, Ind. Providence, R.I. Providence, R.I. Providence, R.I. Providence, R.I. Providence, R.I. Notre Dame, Ind. Providence, R.I. Notre Dame, Ind. Providence, R.I. Notre Dame, Ind. E E E E E E E E E E E E E E E E E E E	W W W W W W W W W W W W W W U U L L L L	90-80 91-75 97-74 109-60 79-56 97-59 90-60 64-44 72-66 69-41 67-61 81-51 75-57 66-48 <u>Score</u> 59-62 59-62 59-62 59-62 59-62 59-66 83-87 73-60 58-73 77-71 65-70 61-71
1/14/86 12/7/96 2/16/97 1/24/98 1/10/99 2/1/00 1/31/01 1/5/02 2/16/03 2/14/04 2/9/05 2/4/06 PURDU Purdue Home: 3 Date 11/26/84 11/30/85 12/1/91 12/4/92 12/8/93 11/30/94 3/15/96 12/10/97 3/21/98 12/8/99 12/9/00	Site Providence, R.I. Notre Dame, Ind. Providence, R.I. Notre Dame, Ind. Notre Dame, Ind. Providence, R.I. Providence, R.I. Providence, R.I. Providence, R.I. Providence, R.I. Notre Dame, Ind. Providence, R.I. Notre Dame, Ind. E Ieads 14-5 -4, Away: 0-8, Neutra Site Notre Dame, Ind. West Lafayette, Ind. West Lafayette, Ind. Notre Dame, Ind. West Lafayette, Ind. Notre Dame, Ind. Uwest Lafayette, Ind. Notre Dame, Ind. Lubbock, Texas * West Lafayette, Ind. Notre Dame, Ind. Lubbock, Texas # West Lafayette, Ind. Notre Dame, Ind. Lubbock, Texas # West Lafayette, Ind. Notre Dame, Ind.	W W W W W W W W W W W W W U L L L L L L	90-80 91-75 97-74 109-60 79-56 97-59 90-60 64-44 72-66 69-41 67-61 81-51 75-57 66-48 <u>Score</u> 59-62 54-71 66-80 41-74 59-66 83-87 73-60 58-73 77-71 65-70 61-71 72-61
1/14/86 12/7/96 2/16/97 1/24/98 1/10/99 2/1/00 1/31/01 1/5/02 2/14/04 2/9/05 2/4/06 PURDU Purdue Home: 3 Date 11/26/84 11/30/85 12/1/91 12/4/92 12/8/93 11/30/94 3/15/96 12/10/97 3/21/98 12/8/99	Site Providence, R.I. Notre Dame, Ind. Providence, R.I. Notre Dame, Ind. Providence, R.I. Providence, R.I. Providence, R.I. Providence, R.I. Providence, R.I. Notre Dame, Ind. Providence, R.I. Notre Dame, Ind. Providence, R.I. Notre Dame, Ind. E E E E E E E E E E E E E E E E E E E	W W W W W W W W W W W W W W U U L L L L	90-80 91-75 97-74 109-60 79-56 97-59 90-60 64-44 72-66 69-41 67-61 81-51 75-57 66-48 <u>Score</u> 59-62 59-62 59-62 59-62 59-62 59-66 83-87 73-60 58-73 77-71 65-70 61-71



Jacqueline Batteast lets out a scream after blocking a lastsecond three-point try in Notre Dame's 66-62 win over Ohio State in the 2004 Preseason WNIT championship game.

# - NCAA Tournament (Midwest Regional Semifinal) % - NCAA Tournament (National Championship) ^ - NCAA Tournament (East Regional Semifinal) + - BIG EAST/Big Ten Challenge PURDUE-CALUMET Notre Dame leads 2-0 Home: 1-0, Away: 1-0, Neutral: 0-0 Date Site Score 1/18/78 Hammond, Ind. W 50-40 2/7/80 Notre Dame, Ind. W 79-38 RICE	46
Notre Dame leads 2-0 Score Home: 1-0, Away: 1-0, Neutral: 0-0 Date Date Site Score 1/18/78 Hammond, Ind. W 50-44 2/7/80 Notre Dame, Ind. W 79-38 RICE Score Score Score	46
Home: 1-0, Away: 1-0, Neutral: 0-0 Date Site Score 1/18/78 Hammond, Ind. W 50-44 2/7/80 Notre Dame, Ind. W 79-38 RICE	46
2/7/80 Notre Dame, Ind. W 79-38 RICE	
RICE	38
Series tied 1-1	_
Home: 1-0, Away: 0-1, Neutral: 0-0	
Date Site Score	
12/31/00 Notre Dame, Ind. W 80-40	
12/28/01 Houston, Texas L 61-72	72
RICHMOND	
Notre Dame leads 1-0	
Home: 0-0, Away: 0-0, Neutral: 1-0	
Date Site Score	ore
3/25/89 Amarillo, Texas * W 51-46	46
* – NWIT	
RUTGERS	
Rutgers leads 13-9	_
Home: 5-2, Away: 3-8, Neutral: 1-3	
Date Site Score	
11/27/82 Chicago, Ill. * L 74-81	81
1/9/86 Piscataway, N.J. L 61-69	
11/29/86 Notre Dame, Ind. L 50-71	
11/28/95 Notre Dame, Ind. W 66-54	
2/3/96 Piscataway, N.J. L 62-73	
1/21/97 Notre Dame, Ind. W 76-61	
3/2/97 Storrs, Conn. ! W 86-58	
12/3/97 Piscataway, N.J. L 67-80	
2/24/98 Notre Dame, Ind. W 71-64	64
2/13/99 Piscataway, N.J. L 57-77	77

All-Time Series



Ericka Haney was one of six Notre Dame players to score in double figures in a 1999 win over St. John's, tallying 16 points.

	BROSE Dame leads 4-0		
! – BIG EA	AST Tournament		
	ge Crush Classic		
1/24/06	Piscataway, N.J.	L	43-69
2/19/05	Piscataway, N.J.	L	48-59
1/23/05	Notre Dame, Ind.	W	63-47
3/7/04	Hartford, Conn. !	L	45-51
2/28/04	Piscataway, N.J.	L	55-69
1/18/03	Notre Dame, Ind.	L	61-64
2/16/02	Piscataway, N.J.	W	57-52
2/17/01	Piscataway, N.J.	L	53-54
1/6/01	Notre Dame, Ind.	Ŵ	67-46
3/6/00	Storrs, Conn. !	L (ot)	72-81
2/19/00	Piscataway, N.J.	W (ot)	78-74
3/1/99	Piscataway, N.J. !	W	68-61

Home: 4-0, Away: 0-0, Neutral: 0-0				
<u>Date</u>	Site		<u>Score</u>	
1/18/80	Notre Dame, Ind.	W	54-52	
2/7/81	Notre Dame, Ind.	W	56-49	
12/20/86	Notre Dame, Ind.	W	66-50	
12/12/87	Notre Dame, Ind.	W	86-73	

ST. FRANCIS (ILL.)

	ame leads 2-1 -1,Away: 1-0, Neut	ral: 0-0	
Date	Site		<u>Score</u>
12/11/80	Notre Dame, Ind.	L	54-57
1/13/82	Joliet, Ill.	W	61-57
12/4/82	Notre Dame, Ind.	W	86-42
ST. FRA	NCIS (IND.)		
	ame leads 1-0		
Home: ()-0, Away: 0-0, Neut i	ral: 1-0	
Date	Site		Score
2/25/78	Rensselear, Ind. *	W	61-45

2/25/78 Rensselear, Ind. * * - North District Tournament

ST. JOHN'S Notre Dame leads 15-1 Home: 7-0,Away: 7-1, Neutral: 1-0 Date Śite

<u>Date</u>	Site		<u>Score</u>
1/4/96	Jamaica, N.Y.	W	74-48
1/24/96	Notre Dame, Ind.	W	66-53
2/2/97	Jamaica, N.Y.	W	75-47
1/10/98	Jamaica, N.Y.	W	77-57
2/12/98	Notre Dame, Ind.	W	76-44
2/28/98	Piscataway, N.J. *	W	94-57
1/23/99	Notre Dame, Ind.	W	99-60
1/26/00	Jamaica, N.Y.	W	69-49
2/12/00	Notre Dame, Ind.	W	94-51
1/9/01	Jamaica, N.Y.	W	84-49
2/13/02	Notre Dame, Ind.	W	66-31
1/14/03	Jamaica, N.Y.	W	71-42
2/12/03	Notre Dame, Ind.	W	76-48
2/17/04	Jamaica, N.Y.	W	69-56
1/26/05	Notre Dame, Ind.	W	72-65
1/4/06	Jamaica, N.Y.	L	63-66
* – BIG EAS	ST Tournament		

ST. JOSEPH'S (IND.)

Notre Dame leads 4-3 Home: 2-0, Away: 2-3, Neutral: 0-0

ALCOHIC: L	nomer = officiary = officiaries of				
<u>Date</u>	Site		Score Score		
12/6/77	Rensselear, Ind.	W	79-67		
3/5/78	Rensselear, Ind. *	L	64-65		
2/13/79	Rensselear, Ind.	L	62-67		
2/24/79	Rensselear, Ind. #	W (ot)	70-69		
1/16/80	Notre Dame, Ind.	W	72-64		
2/17/81	Rensselear, Ind.	L	64-84		
12/2/81	Notre Dame, Ind.	W	78-44		
* – IAIAW	Tournament				
# – North District Tournament					

SAINT JOSEPH'S (PA.)					
Series tied 1-1 Home: 0-0,Away: 1-1, Neutral: 0-0					
<u>Date</u>	Site		Score		
1/24/87	Philadelphia, Pa.	L	57-71		
12/29/90	Philadelphia, Pa. *	W	72-53		
* – Texac	o-Hawk Classic				
SAINT	LOUIS				
	Dame leads 6-1 3-1,Away: 3-0, Neutı	ral: 0-0			
<u>Date</u>	Site		<u>Score</u>		
1/20/80	Notre Dame, Ind.	L	49-65		
1/14/89	St. Louis, Mo.	W	79-54		
0/11/00		***	70.04		

St. Louis, Mo.	W	79-54
Notre Dame, Ind.	W	78-34
Notre Dame, Ind.	W	84-50
St. Louis, Mo.	W	78-48
St. Louis, Mo.	W	97-48
Notre Dame, Ind.	W	87-47
	Notre Dame, Ind. Notre Dame, Ind. St. Louis, Mo. St. Louis, Mo.	Notre Dame, Ind. W Notre Dame, Ind. W St. Louis, Mo. W St. Louis, Mo. W

<u>Score</u> 61-57

SAINT MARY'S (CALIF.)

	```	
	ame leads 1-0 )-0,Away: 0-0, Neutr	al: 1-0
<u>Date</u>	Site	
3/13/99	Baton Rouge, La. *	W
* – NCAA	Tournament (First Round	)
SAINT	MARY'S (IND.)	
Notre Dame leads 10-0 Home: 5-0.Away: 4-0. Neutral: 1-0		

Date	Site		<u>Score</u>
2/6/78	Notre Dame, Ind.	W	61-51
2/20/78	Notre Dame, Ind. *	W	69-59
12/11/78	Notre Dame, Ind.	W	71-54
1/27/79	Notre Dame, Ind. *	W	70-43
2/23/79	Rensselear, Ind. #	W	61-49
12/4/79	Notre Dame, Ind. *	W	81-45
1/30/80	Notre Dame, Ind.	W	73-56
12/8/80	Notre Dame, Ind.	W	71-52
1/28/81	Notre Dame, Ind. *	W	59-44
12/8/81	Notre Dame, Ind.	W	92-29
* – at Saint	t Mary's		
# – North L	District Tournament		

SAN DI	EGO		
	ame leads 1-0	1.0.0	
Date	-0, Away: 0-0, Neutra <u>Site</u>	1:0-0	<u>Score</u>
3/17/00	Notre Dame, Ind. *	W	87-61
	ournament (First Round)		
	EGO STATE go State leads 1-0		
	-0, Away: 0-0, Neutra	d: 0-1	
<u>Date</u> 3/21/81	<u>Site</u> Anchorage, Alaska *	L	<u>Score</u> 34-71
	rn Lights Tournament	L	54-71
SAN FR	ANCISCO		
	ame leads 2-0	1.0.0	
Home: I	-0, Away: 1-0, Neutra <u>Site</u>	1:0-0	Score
12/28/97	Notre Dame, Ind.	W	62-47
11/28/98	San Francisco, Calif.	W	74-43
SANTA	CLAKA ara leads 1-0		
	ara leads 1-0 -0, Away: 0-0, Neutra	d: 0-1	
Date	<u>Site</u>	T	<u>Score</u> 65-81
3/21/91 * – <i>NWIT</i>	Amarillo, Texas *	L	05-81
SETON	HALL		
Notre Da	ame leads 14-4		
Home: 7 Date	-2, Away: 6-2, Neutra Site	d: 1-0	Score
12/11/93	Notre Dame, Ind.	L	55-62
11/26/94	South Orange, N.J.	L (ot)	60-65 88 70
1/2/96 3/4/96	South Orange, N.J. Storrs, Conn. *	W (ot) W	88-79 69-58
1/2/97	South Orange, N.J.	W	87-47
2/22/97 1/31/98	Notre Dame, Ind. Notre Dame, Ind.	W W	75-61 91-35
1/20/99	South Orange, N.J.	W	87-47
2/6/99 1/11/00	Notre Dame, Ind. Notre Dame, Ind.	W W	77-49 80-52
1/21/01	South Orange, N.J.	W	72-47
1/9/02 2/2/02	Notre Dame, Ind. South Orange, N.J.	W W	79-45 65-60
3/1/03	Notre Dame, Ind.	W	62-60
2/8/04 1/2/05	South Orange, N.J. Notre Dame, Ind.	L W	45-51 54-33
3/1/05	South Orange, N.J.	W	41-35
1/7/06 * PIC EA	Notre Dame, Ind. ST Tournament	L	61-74
	CAROLINA		
	arolina leads 2-0		
	-1,Away: 0-1, Neutra	<b>d: 0-0</b>	
<u>Date</u> 1/31/81	<u>Site</u> Notre Dame, Ind.	L	<u>Score</u> 48-124
2/20/82	Columbia, S.C.	L	54-76
SOUTH	DAKOTA		
	akota leads 2-0	1.0.0	
Date	-1, Away: 0-1, Neutra <u>Site</u>	ц: 0-0	Score
1/14/80	Vermillion, S.D.	L	61-76
11/22/80	Notre Dame, Ind.	L	60-67
	FLORIDA ame leads 3-1		
	-1,Away: 1-0, Neutra	d: 1-0	
<u>Date</u>	<u>Site</u> Notre Dame, Ind.	W	<u>Score</u> 73-50
12/13/97 12/19/98	Tampa, Fla.	W	83-63
1/28/06	Notre Dame, Ind.	L (ot)	64-68 72.66
3/4/06 * – BIG EA	Hartford, Conn. * ST Tournament	W	73-66
	ERN ILLINOIS-		
	DSVILLE		
Notre Da	ame leads 1-0 -0, Away: 0-0, Neutra		
Home: U Date	- <b>U, Away: U-U, Neutra</b> <u>Site</u>	ui 1-V	Score
1/11/80 * - Hushia	DeKalb, Ill. * Invitational	W	65-51
– muskle	monunonui		

政

* – Huskie Invitational

SMU		
Series t	ied 1-1 l-0, Away: 0-1, Neut	
Date	Site	rali: U
1/17/82	Notre Dame, Ind.	W
1/15/84	Dallas, Texas	L
SPRIN	G ARBOR	
	Arbor leads 1-0	
	)-0, Away: 0-0, Neut	ral: 0
Date	Site	
3/8/80	Upland, Ind.*	L
* – AIAW I	Midwest Regional	
STANF	ORD	
	d leads 2-0	
	<b>)-1, Away: 0-1, Neut</b>	ral: 0
<u>Date</u> 12/2/90	<u>Site</u> Stanford, Calif.	L
11/24/91	Notre Dame, Ind.	L
		-
SYRAC		
	ame leads 19-2 9-0,Away: 9-1, Neut	ral: 1
Date 0	Site	
1/16/88	Notre Dame, Ind.	W
2/4/89	Syracuse, N.Y.	L
12/8/90	Notre Dame, Ind.	W
12/31/91	Syracuse, N.Y.	W
1/10/96	Notre Dame, Ind.	W
3/3/96 1/15/97	Storrs, Conn. * Syracuse, N.Y.	W W
2/6/97	Notre Dame, Ind.	Ŵ
1/21/98	Syracuse, N.Y.	W
1/26/99	Syracuse, N.Y.	W
2/17/99	Notre Dame, Ind.	W
1/15/00	Notre Dame, Ind.	W
2/14/01	Syracuse, N.Y.	W
1/29/02 3/3/02	Notre Dame, Ind. Piscataway, N.J. *	W L
3/4/03	Syracuse, N.Y.	W
1/21/04	Syracuse, N.Y.	W
3/2/04	Notre Dame, Ind.	W
1/5/05	Notre Dame, Ind.	W
1/19/05	Syracuse, N.Y.	W
1/31/06 * - BIG F	Syracuse, N.Y. ^ AST Tournament	W
	played at Carrier Dome	
TAYLO		
	ame leads 2-0	
Home: 2	2-0, Away: 0-0, Neut	ral: ()
Date	Site	
1/14/81	Notre Dame, Ind.	W
2/10/82	Notre Dame, Ind.	W
TEMPL		
Series (		
	2-0, Away: 0-2, Neut	ral: (
<u>Date</u> 12/29/89	<u>Site</u> Philadelphia, Pa.	L
12/28/91	Philadelphia, Pa.	L
12/21/93	Notre Dame, Ind.	Ŵ
12/14/02	Notre Dame, Ind.	W
TENNE	SSEE	
	see leads 17-0	
Home: (	)-7, Away: 0-7, Neut	ral: 0
Date	Site	
11/25/83	Notre Dame, Ind. *	L
11/24/84	Knoxville, Tenn.	L
12/9/85 2/14/87	Notre Dame, Ind. Knoxville, Tenn.	L
2/3/88	Notre Dame, Ind.	L
2/20/89	Knoxville, Tenn.	I
12/3/89	Notre Dame, Ind.	L
2/9/91	Knoxville, Tenn.	L
1/12/92	Notre Dame, Ind.	L
1/4/93	Knoxville, Tenn.	L
1/7/94	Notre Dame, Ind. Ruston, La. !	L
11/19/96 3/29/97	Cincinnati, Ohio @	L
3/17/02	Knoxville, Tenn. #	L
12/28/02	Indianapolis, Ind.	L

1D

<u>Score</u> 76-70 63-64

<u>Score</u> 56-61

<u>Score</u> 67-97

76-88

<u>Score</u> 81-64

56-63 71-66 81-60

91-52

70-55

72-45

90-73 87-69

94-61 82-60 71-56

75-61 71-46

79-84 62-54 64-35 54-33 75-58 74-61 67-55

<u>Score</u> 77-71 79-41

<u>Score</u> 61-70

69-80 83-51 84-61

<u>Score</u> 56-71 57-62

63-71 55-90

71-91 43-98

54-77

71-88

82-85

48-79

70-105 59-72 66-80 50-89 61-77

11/30/03	Knoxville, Tenn.	L	59-83
12/31/05	Notre Dame, Ind.	L	51-62
	Dame Thanksgiving Cla		01 01
	son WNIT (Semifinal)	3310	
		Comifinal)	
	Tournament (National		
# - NCAA	Tournament (Second Re	Suna)	
TEXAS			
Series t	ied 1.1		
	-0, Away: 1-1, Neut	ral: 0-0	
Date	Site		<u>Score</u>
12/5/86	Austin, Texas*	L	59-84
3/17/97	Austin, Texas !	Ŵ	86-83
* – Texas		**	00.00
	Tournament (Second Ro	und)	
		unu)	
TEXAS	A&M		
Texas A	&M leads 1-0		
Home: (	)-0, Away: 0-0, Neut	ral: 0-1	
<u>Date</u>	Site		<u>Score</u>
12/3/95	Kona, Hawaii *	L (ot)	84-88
* – Kona V	Vomen's Basketball Clas		
TOU			
TCU			
Notre D	ame leads 1-0		
Home: 1	-0, Away: 0-0, Neut	ral: 0-0	
<u>Date</u>	Site		<u>Score</u>
12/13/90	Notre Dame, Ind.	W	78-67
TEVAS	STATE		
TEXAS			
	ame leads 1-0	1.1.1	
	0-0, Away: 0-0, Neut	ral: 1-0	
<u>Date</u>	Site		<u>Score</u>
1/4/86	Coral Gables, Fla. *	W	68-43
* – Burger	King Classic		
<u>NOTE</u> : Sch	ool formerly Southwest	Texas State	
TEXAS	TECH		
	ech leads 2-1 )-0, Away: 1-1, Neut	wal: 0.1	
		1ai. v-i	C
Date	<u>Site</u>	т	Score
3/17/96	Lubbock, Texas *	L	67-82
3/15/98	Lubbock, Texas *	W	74-59
0.000		L	65-69
3/25/00	Memphis, Tenn. !		
* – NCAA	Tournament (Second Re	ound)	
* – NCAA	-	ound)	inal)
* – NCAA	Tournament (Second Re Tournament (Mideast Re	ound)	inal)
* – NCAA ! – NCAA : <b>TOLED</b>	Tournament (Second Re Tournament (Mideast Re O	ound)	inal)
* - NCAA ! - NCAA : TOLED Notre D	Tournament (Second Re Tournament (Mideast Re O ame leads 3-2	ound) egional Semifi	inal)
* - NCAA ! - NCAA TOLED Notre D Home: 2	Tournament (Second Re Tournament (Mideast Re O ame leads 3-2 2-0, Away: 1-1, Neut	ound) egional Semifi	
* - NCAA ! - NCAA TOLED Notre D Home: 2 Date	Tournament (Second Ro Tournament (Mideast Re O ame leads 3-2 2-0, Away: 1-1, Neut Site	ound) egional Semifi t <b>ral: 0-1</b>	Score
* - NCAA ! - NCAA ? <b>TOLED</b> Notre D Home: 2 Date 12/19/88	Tournament (Second Ro Tournament (Mideast Ro <b>O</b> ame leads 3-2 -0, Away: 1-1, Neut Site Notre Dame, Ind.	ound) egional Semifi t <b>ral: 0-1</b> W	<u>Score</u> 77-70
* - NCAA ! - NCAA : <b>TOLED</b> Notre D Home: 2 Date 12/19/88 3/23/89	Tournament (Second Re Tournament (Mideast Re O ame leads 3-2 :0, Away: 1-1, Neut Site Notre Dame, Ind. Amarillo, Texas *	ound) egional Semifi t <b>ral: 0-1</b> W L	<u>Score</u> 77-70 62-85
* – NCAA ! – NCAA 2 <b>TOLED</b> Notre D Home: 2 Date 12/19/88 3/23/89 1/6/90	Tournament (Second Ro Tournament (Mideast Ro <b>O</b> ame leads 3-2 : <b>-0, Away: 1-1, Neut</b> <u>Site</u> Notre Dame, Ind. Amarillo, Texas * Toledo, Ohio	ound) egional Semif t <b>ral: 0-1</b> W L L L	<u>Score</u> 77-70 62-85 69-70
* - NCAA !- NCAA : <b>TOLED</b> Notre D Home: 2 Date 12/19/88 3/23/89 1/6/90 12/2/98	Tournament (Second Ro Tournament (Mideast Ro O ame leads 3-2 2-0, Away: 1-1, Neut Site Notre Dame, Ind. Amarillo, Texas * Toledo, Ohio Notre Dame, Ind.	ound) egional Semifi t <b>ral: 0-1</b> W L L W W	<u>Score</u> 77-70 62-85 69-70 82-64
* - NCAA ! - NCAA : <b>TOLED</b> Notre D Home: 2 Date 12/19/88 3/23/89 1/6/90 12/2/98 11/20/99	Tournament (Second Ro Tournament (Mideast Ro <b>O</b> ame leads 3-2 : <b>-0, Away: 1-1, Neut</b> <u>Site</u> Notre Dame, Ind. Amarillo, Texas * Toledo, Ohio	ound) egional Semif t <b>ral: 0-1</b> W L L L	<u>Score</u> 77-70 62-85 69-70
* - NCAA ! - NCAA : <b>TOLED</b> Notre D Home: 2 Date 12/19/88 3/23/89 1/6/90 12/2/98 11/20/99 * - NWIT	Tournament (Second Ro Tournament (Mideast Ro O ame leads 3-2 2-0, Away: 1-1, Neut Site Notre Dame, Ind. Amarillo, Texas * Toledo, Ohio Notre Dame, Ind. Toledo, Ohio	ound) egional Semifi t <b>ral: 0-1</b> W L L W W	<u>Score</u> 77-70 62-85 69-70 82-64
* - NCAA ! - NCAA : <b>TOLED</b> Notre D Home: 2 Date 12/19/88 3/23/89 1/6/90 12/2/98 11/20/99 * - NWIT UC IRV	Tournament (Second Ro Tournament (Mideast Ro O ame leads 3-2 2-0, Away: 1-1, Neut Site Notre Dame, Ind. Amarillo, Texas * Toledo, Ohio Notre Dame, Ind. Toledo, Ohio Notre Dame, Ind. Toledo, Ohio	ound) egional Semifi t <b>ral: 0-1</b> W L L W W	<u>Score</u> 77-70 62-85 69-70 82-64
* - NCAA ! - NCAA : <b>TOLED</b> Notre D Home: 2 Date 12/19/88 3/23/89 1/6/90 12/2/98 11/20/99 * - NWIT UC IRV Notre D	Tournament (Second Ro Tournament (Mideast Re O ame leads 3-2 2-0, Away: 1-1, Neut Site Notre Dame, Ind. Amarillo, Texas * Toledo, Ohio Notre Dame, Ind. Toledo, Ohio INE ame leads 1-0	ound) egional Semifi t <b>ral: 0-1</b> W L L W W W	<u>Score</u> 77-70 62-85 69-70 82-64
* - NCAA ! - NCAA : <b>TOLED</b> Notre D Home: 2 Date 12/19/88 3/23/89 1/6/90 12/2/98 11/20/99 * - NWIT UC IRV Notre D Home: 0	Tournament (Second Re Tournament (Mideast Re O ame leads 3-2 2-0, Away: 1-1, Neut Site Notre Dame, Ind. Amarillo, Texas * Toledo, Ohio Notre Dame, Ind. Toledo, Ohio INE ame leads 1-0 b-0, Away: 1-0, Neut	ound) egional Semifi t <b>ral: 0-1</b> W L L W W W	<u>Score</u> 77-70 62-85 69-70 82-64 68-52
* - NCAA ! - NCAA : <b>TOLED</b> Notre D Home: 2 Date 12/19/88 3/23/89 1/6/90 12/2/98 11/20/99 * - NWIT UC IRV Notre D	Tournament (Second Re Tournament (Mideast Re O ame leads 3-2 2-0, Away: 1-1, Neut Site Notre Dame, Ind. Amarillo, Texas * Toledo, Ohio Notre Dame, Ind. Toledo, Ohio INE ame leads 1-0 -0, Away: 1-0, Neut Site	ound) egional Semifi tral: 0-1 W L L W W W	Score 77-70 62-85 69-70 82-64 68-52 Score
* - NCAA ! - NCAA : <b>TOLED</b> Notre D Home: 2 Date 12/19/88 3/23/89 1/6/90 12/2/98 11/20/99 * - NWIT UC IRV Notre D Home: 0 Date 12/2/94	Tournament (Second Re Tournament (Mideast Re O ame leads 3-2 2-0, Away: 1-1, Neut Site Notre Dame, Ind. Amarillo, Texas * Toledo, Ohio Notre Dame, Ind. Toledo, Ohio INE ame leads 1-0 -0, Away: 1-0, Neut Site Irvine, Calif. *	ound) egional Semifi tral: 0-1 W L L W W W	<u>Score</u> 77-70 62-85 69-70 82-64 68-52
* - NCAA ! - NCAA : <b>TOLED</b> Notre D Home: 2 Date 12/19/88 3/23/89 1/6/90 12/2/98 11/20/99 * - NWIT UC IRV Notre D Home: 0 Date 12/2/94	Tournament (Second Re Tournament (Mideast Re O ame leads 3-2 2-0, Away: 1-1, Neut Site Notre Dame, Ind. Amarillo, Texas * Toledo, Ohio Notre Dame, Ind. Toledo, Ohio INE ame leads 1-0 -0, Away: 1-0, Neut Site	ound) egional Semifi tral: 0-1 W L L W W W	Score 77-70 62-85 69-70 82-64 68-52 Score
* - NCAA ! - NCAA <b>TOLED</b> Notre D Home: 2 Date 12/19/88 3/23/89 1/6/90 12/2/98 11/20/99 * - NWIT UC IRV Notre D Home: 0 Date 12/2/94 * - UCI/N	Tournament (Second Re Tournament (Mideast Re O ame leads 3-2 2-0, Away: 1-1, Neut Site Notre Dame, Ind. Amarillo, Texas * Toledo, Ohio Notre Dame, Ind. Toledo, Ohio INE ame leads 1-0 -0, Away: 1-0, Neut Site Irvine, Calif. *	ound) egional Semifi tral: 0-1 W L L W W W	Score 77-70 62-85 69-70 82-64 68-52 Score
* - NCAA ! - NCAA : <b>TOLED</b> Notre D Home: 2 Date 12/19/88 3/23/89 1/6/90 12/2/98 11/20/99 * - NWIT UC IRV Notre D Home: 0 Date 12/2/94 * - UCI/NO	Tournament (Second Re Tournament (Mideast Re O ame leads 3-2 2-0, Away: 1-1, Neut Site Notre Dame, Ind. Marrillo, Texas * Toledo, Ohio Notre Dame, Ind. Toledo, Ohio INE ame leads 1-0 9-0, Away: 1-0, Neut Site Irvine, Calif. * ewport Beach Marriott (Comparison)	ound) egional Semifi tral: 0-1 W L L W W W	Score 77-70 62-85 69-70 82-64 68-52 Score
* - NCAA ! - NCAA ! - NCAA <b>TOLED</b> Notre D Home: 2 Date 12/19/88 3/23/89 1/6/90 12/2/98 11/20/99 * - NWIT UC IRV Notre D Home: 0 Date 12/2/94 * - UCI/NC	Tournament (Second Re Tournament (Mideast Re O ame leads 3-2 2-0, Away: 1-1, Neut Site Notre Dame, Ind. Amarillo, Texas * Toledo, Ohio Notre Dame, Ind. Toledo, Ohio INE ame leads 1-0 9-0, Away: 1-0, Neut Site Irvine, Calif. * ewport Beach Marriott (C	pund) egional Semifi tral: 0-1 W L L W W W	Score 77-70 62-85 69-70 82-64 68-52 Score
* - NCAA ! - NCAA ! - NCAA <b>TOLED</b> Notre D Home: 2 Date 12/19/88 3/23/89 1/6/90 12/2/98 11/20/99 * - NWIT UC IRV Notre D Home: 0 Date 12/2/94 * - UCI/N UCLA Ic Home: 3	Tournament (Second Re Tournament (Mideast Re O ame leads 3-2 2-0, Away: 1-1, Neut Site Notre Dame, Ind. Amarillo, Texas * Toledo, Ohio Notre Dame, Ind. Toledo, Ohio INE ame leads 1-0 4-0, Away: 1-0, Neut Site Irvine, Calif. * ewport Beach Marriott (C eads 8-4 4-2, Away: 1-5, Neut	pund) egional Semifi tral: 0-1 W L L W W W	Score 77-70 62-85 69-70 82-64 68-52 <u>Score</u> 72-71
* - NCAA ! - NCAA : <b>TOLED</b> Notre D Home: 2 Date 12/19/88 3/23/89 1/6/90 12/2/98 11/20/99 * - NWIT UC IRV Notre D Home: 0 Date 12/2/94 * - UCI/M UCLA le Home: 3 Date	Tournament (Second Re Tournament (Mideast Re O ame leads 3-2 2-0, Away: 1-1, Neut Site Notre Dame, Ind. Amarillo, Texas * Toledo, Ohio Notre Dame, Ind. Toledo, Ohio Notre Dame, Ind. Toledo, Ohio INE ame leads 1-0 -0, Away: 1-0, Neut Site Irvine, Calif. * ewport Beach Marriott (C cads 8-4 i-2, Away: 1-5, Neut	pund) egional Semifi tral: 0-1 W L L W W W W Classic	Score 77-70 62-85 69-70 82-64 68-52 Score 72-71
* - NCAA ! - NCAA ! - NCAA <b>TOLED</b> Notre D Home: 2 Date 12/19/88 3/23/89 1/6/90 12/2/98 11/20/99 * - NWIT UC IRV Notre D Home: 0 Date 12/2/94 * - UCI/NK UCLA Ice Home: 3 Date 12/5/81	Tournament (Second Re Tournament (Mideast Re O ame leads 3-2 2-0, Away: 1-1, Neut Site Notre Dame, Ind. Amarillo, Texas * Toledo, Ohio Notre Dame, Ind. Toledo, Ohio INE ame leads 1-0 -0, Away: 1-0, Neut Site Irvine, Calif. * ewport Beach Marriott (C ceads 8-4 -2, Away: 1-5, Neut Site Notre Dame, Ind.	pund) egional Semifi tral: 0-1 W L L W W W W Classic	Score 77-70 62-85 69-70 82-64 68-52 <u>Score</u> 72-71 <u>Score</u> 45-50
* - NCAA ! - NCAA ! - NCAA <b>TOLED</b> Notre D Home: 2 Date 12/19/88 3/23/89 1/6/90 12/2/98 11/20/99 * - NWIT UC IRV Notre D Home: 0 Date 12/2/94 * - UCI/NO UCLA IE Home: 3 Date 12/5/81 11/26/82	Tournament (Second Re Tournament (Mideast Re O ame leads 3-2 2-0, Away: 1-1, Neut Site Notre Dame, Ind. Amarillo, Texas * Toledo, Ohio Notre Dame, Ind. Toledo, Ohio INE ame leads 1-0 -0, Away: 1-0, Neut Site Irvine, Calif. * ewport Beach Marriott (C eads 8-4 -2, Away: 1-5, Neut Site Notre Dame, Ind. Chicago, Ill. *	cound) egional Semifi tral: 0-1 W L L W W W Classic	Score 77-70 62-85 69-70 82-64 68-52 Score 72-71 Score 45-50 54-82
* - NCAA ! - NCAA ! - NCAA <b>TOLED</b> Notre D Home: 2 Date 12/19/88 3/23/89 1/6/90 12/2/98 11/20/99 * - NWIT UC IRV Notre D Home: 0 Date 12/2/94 * - UCI/N UCLA le Home: 3 Date 12/2/81 11/26/82 1/30/83	Tournament (Second Re Tournament (Mideast Re O ame leads 3-2 2-0, Away: 1-1, Neut Site Notre Dame, Ind. Amarillo, Texas * Toledo, Ohio Notre Dame, Ind. Toledo, Ohio INE ame leads 1-0 4-0, Away: 1-0, Neut Site Irvine, Calif. * ewport Beach Marriott (C ads 8-4 5-2, Away: 1-5, Neut Site Notre Dame, Ind. Chicago, Ill. * Westwood, Calif.	cund) egional Semifi tral: 0-1 W L L W W W tral: 0-0 Classic	Score 77-70 62-85 69-70 82-64 68-52 Score 72-71 Score 72-71 Score 45-50 54-82 53-84
* - NCAA ! - NCAA ! - NCAA <b>TOLED</b> Notre D Home: 2 Date 12/19/88 3/23/89 1/6/90 12/2/98 11/20/99 * - NWIT UC IRV Notre D Home: 0 Date 12/2/94 * - UCI/NO UCLA UCLA 1e Home: 3 Date 12/5/81 11/26/82 1/30/83 12/3/83 12/3/83	Tournament (Second Re Tournament (Mideast Re O ame leads 3-2 2-0, Away: 1-1, Neut Site Notre Dame, Ind. Amarillo, Texas * Toledo, Ohio Notre Dame, Ind. Toledo, Ohio INE ame leads 1-0 9-0, Away: 1-0, Neut Site Irvine, Calif. * ewport Beach Marriott ( Site Notre Dame, Ind. Chicago, III. * Westwood, Calif. Notre Dame, Ind.	pund) egional Semifi tral: 0-1 W L L W W W tral: 0-0 Classic	Score 77-70 62-85 69-70 82-64 68-52 Score 72-71 Score 45-50 54-82 53-84 70-61
* - NCAA ! - NCAA ! - NCAA <b>TOLED</b> Notre D Home: 2 Date 12/19/88 3/23/89 1/6/90 12/2/98 11/20/99 * - NWT UC IRV Notre D Home: 0 Date 12/2/94 * - UCI/M UCLA le Home: 3 Date 12/5/81 11/26/82 1/30/83 12/30/84	Tournament (Second Re Tournament (Mideast Re O ame leads 3-2 2-0, Away: 1-1, Neut Site Notre Dame, Ind. Amarillo, Texas * Toledo, Ohio Notre Dame, Ind. Toledo, Ohio INE ame leads 1-0 4-0, Away: 1-0, Neut Site Irvine, Calif. * ewport Beach Marriott (C ads 8-4 3-2, Away: 1-5, Neut Site Notre Dame, Ind. Chicago, Ill. * Westwood, Calif.	pund) egional Semifi tral: 0-1 W L L W W W tral: 0-0 Classic tral: 0-1 L L L W L	Score 77-70 62-85 69-70 82-64 68-52 Score 72-71 Score 45-50 54-82 53-84 70-61 51-78
* - NCAA ! - NCAA ! - NCAA <b>TOLED</b> Notre D Home: 2 Date 12/19/88 3/23/89 1/6/90 12/2/98 11/20/99 * - NWIT UC IRV Notre D Home: 0 Date 12/2/94 * - UCI/M UCLA le Home: 3 Date 12/5/81 11/26/82 12/30/83 12/30/84 12/21/85	Tournament (Second Re Tournament (Mideast Re O ame leads 3-2 2-0, Away: 1-1, Neut Site Notre Dame, Ind. Amarillo, Texas * Toledo, Ohio Notre Dame, Ind. Toledo, Ohio INE ame leads 1-0 -0, Away: 1-0, Neut Site Irvine, Calif. * ewport Beach Marriott (C Site Notre Dame, Ind. Chicago, Ill. * Westwood, Calif. Notre Dame, Ind. Westwood, Calif. Notre Dame, Ind.	pund) egional Semifi tral: 0-1 W L L W W W W Classic	Score 77-70 62-85 69-70 82-64 68-52 Score 72-71 Score 45-50 54-82 53-84 70-61 51-78 67-73
* - NCAA ! - NCAA ! - NCAA <b>TOLED</b> Notre D Home: 2 Date 12/19/88 3/23/89 1/6/90 12/2/98 11/20/99 * - NWIT UC IRV Notre D Home: 0 Date 12/2/94 * - UCI/NK UCLA LE Home: 3 Date 12/5/81 11/26/82 1/3/83 12/3/83 12/3/83 12/3/83 12/3/83 12/3/83	Tournament (Second Re Tournament (Mideast Re O ame leads 3-2 2-0, Away: 1-1, Neut Site Notre Dame, Ind. Amarillo, Texas * Toledo, Ohio Notre Dame, Ind. Toledo, Ohio INE ame leads 1-0 -0, Away: 1-0, Neut Site Irvine, Calif. * ewport Beach Marriott (C Eads 8-4 -2, Away: 1-5, Neut Site Notre Dame, Ind. Chicago, Ill. * Westwood, Calif. Notre Dame, Ind. Westwood, Calif. Notre Dame, Ind. Westwood, Calif.	cound) egional Semifi tral: 0-1 W L L W W W Classic tral: 0-1 L L L W L L L L U U L	Score 77-70 62-85 69-70 82-64 68-52 Score 72-71 Score 45-50 54-82 53-84 70-61 51-78 67-73 65-67
* - NCAA ! - NCAA ! - NCAA <b>TOLED</b> Notre D Home: 2 Date 12/19/88 3/23/89 1/6/90 12/2/98 11/20/99 * - NWIT UC IRV Notre D Home: 0 Date 12/2/94 * - UCI/NO UCLA I Home: 3 Date 12/5/81 11/26/82 1/30/83 12/30/84 12/21/85 1/5/87 12/22/89	Tournament (Second Re Tournament (Mideast Re O ame leads 3-2 2-0, Away: 1-1, Neut Site Notre Dame, Ind. Amarillo, Texas * Toledo, Ohio Notre Dame, Ind. Toledo, Ohio INE ame leads 1-0 -0, Away: 1-0, Neut Site Irvine, Calif. * ewport Beach Marriott O cads 8-4 -2, Away: 1-5, Neut Site Notre Dame, Ind. Chicago, Ill. * Westwood, Calif. Notre Dame, Ind. Westwood, Calif. Notre Dame, Ind. Westwood, Calif. Notre Dame, Ind. Westwood, Calif. Notre Dame, Ind.	cound) egional Semifi tral: 0-1 W L L W W W Classic tral: 0-1 L L L L W L L L L U W L L L L U W	Score 77-70 62-85 69-70 82-64 68-52 Score 72-71 <u>Score</u> 72-71 <u>Score</u> 45-50 54-82 53-84 70-61 51-73 67-73 65-67 61-60
* - NCAA ! - NCAA ! - NCAA ! - NCAA <b>TOLED</b> Notre D Home: 2 Date 12/19/88 3/23/89 1/6/90 12/2/98 11/20/99 * - NWIT UC IRV Notre D Home: 0 Date 12/2/94 * - UCI/N UCLA te Home: 3 Date 12/5/81 11/26/82 1/30/83 12/30/84 12/21/85 15/87 12/22/89 11/30/90	Tournament (Second Re Tournament (Mideast Re O ame leads 3-2 2-0, Away: 1-1, Neut Site Notre Dame, Ind. Amarillo, Texas * Toledo, Ohio Notre Dame, Ind. Toledo, Ohio INE ame leads 1-0 -0, Away: 1-0, Neut Site Irvine, Calif. * ewport Beach Marriott (C ads 8-4 -2, Away: 1-5, Neut Site Notre Dame, Ind. Chicago, Ill. * Westwood, Calif. Notre Dame, Ind. Westwood, Calif.	cund) egional Semifi tral: 0-1 W L L W W W Classic	Score 77-70 62-85 69-70 82-64 68-52 Score 72-71 Score 72-71 Score 45-50 54-82 53-84 70-61 51-78 67-73 65-67 61-60 75-89
* - NCAA ! - NCAA ! - NCAA <b>TOLED</b> Notre D Home: 2 Date 12/19/88 3/23/89 1/6/90 12/2/98 11/20/99 * - NWT UC IRV Notre D Home: 0 Date 12/2/94 * - UCI/N UCLA IE Home: 3 Date 12/5/81 11/26/82 1/30/83 12/3/83 12/30/84 12/21/85 1/5/87 12/22/89 11/30/90 3/18/92	Tournament (Second Re Tournament (Mideast Re O ame leads 3-2 2-0, Away: 1-1, Neut Site Notre Dame, Ind. Amarillo, Texas * Toledo, Ohio Notre Dame, Ind. Toledo, Ohio INE ame leads 1-0 4-0, Away: 1-0, Neut Site Irvine, Calif. * ewport Beach Marriott (C ads 8-4 5-2, Away: 1-5, Neut Site Notre Dame, Ind. Chicago, III. * Westwood, Calif. Notre Dame, Ind. Westwood, Calif. Notre Dame, Ind. Westwood, Calif. Notre Dame, Ind. Westwood, Calif. Notre Dame, Ind. Westwood, Calif.	pund) egional Semifi tral: 0-1 W L L W W W tral: 0-0 Classic tral: 0-1 L L U L L U L L U L L U L L U L L U L L U L L U L L L L U L L L L L L L L L L L L L L L L L L L L	Score 77-70 62-85 69-70 82-64 68-52 Score 72-71 Score 72-71 Score 72-71 Score 72-71 Score 72-71 Score 72-71 Score 72-71 Score 72-71 Score 72-71 Score 72-71 Score 72-71 Score 72-71 Score 72-71 Score 72-71 Score 72-71 Score 72-71 Score 72-71 Score 72-71 Score 72-71 Score 72-71 Score 72-71 Score 72-71 Score 72-71 Score 72-71 Score 72-71 Score 72-71 Score 72-71 Score 72-71 Score 72-71 Score 72-71 Score 72-71 Score 72-71 Score 72-71 Score 72-71 Score 72-71 Score 72-71 Score 72-71 Score 72-71 Score 72-71 Score 72-71 Score 72-71 Score 72-71 Score 72-71 Score 72-71 Score 72-71 Score 72-71 Score 72-71 Score 72-71 Score 72-71 Score 72-71 Score 72-71 Score 72-71 Score 72-73 Score 72-73 Score 72-73 Score 72-73 Score 72-73 Score 72-73 Score 72-73 Score 72-73 Score 72-73 Score 72-73 Score 72-73 Score 72-73 Score 72-73 Score 72-73 Score 72-73 Score 72-73 Score 72-73 Score 72-73 Score 72-73 Score 72-73 Score 72-73 Score 72-73 Score 72-73 Score 72-73 Score 72-73 Score 73-73 Score 73-73 Score 73-73 Score 73-73 Score 73-73 Score 73-73 Score 73-73 Score 73-73 Score 73-73 Score 73-73 Score 73-73 Score 73-73 Score 73-73 Score 73-73 Score 73-73 Score 73-73 Score 73-73 Score 73-73 Score 73-73 Score 73-73 Score 73-73 Score 73-73 Score 73-73 Score 73-73 Score 73-73 Score 73-73 Score 73-73 Score 73-73 Score 73-73 Score 73-73 Score 73-73 Score 73-73 Score 73-73 Score 73-73 Score 73-73 Score 73-73 Score 73-73 Score 73-73 Score 73-73 Score 73-73 Score 73-73 Score 73-73 Score 73-73 Score 73-73 Score 73-73 Score 73-73 Score 73-73 Score 73-73 Score 73-73 Score 73-73 Score 73-73 Score 73-73 Score 73-73 Score 73-73 Score 73-73 Score 73-73 Score 73-73 Score 73-73 Score 73-73 Score 73-73 Score 73-73 Score 73-73 Score 73-73 Score 73-73 Score 73-73 Score 73-73 Score 73-73 Score 73-73 Score 73-73 Score 73-73 Score 73-73 Score 73-73 Score 73-73 Score 73-73 Score 73-73 Score 73-73 Score 73-73 Score 73-73 Score 73-73 Score 73-73 Score 73-73 Score 73-73 Score 73-73 Score 73-73 Score 73-73 Score 73-73 Score 73-73 Score 73-73 Score 73-73 Score 73-73 Score
* - NCAA ! - NCAA ! - NCAA <b>TOLED</b> Notre D Home: 2 Date 12/19/88 3/23/89 1/6/90 12/2/98 11/20/99 * - NWIT UC IRV Notre D Home: 0 Date 12/2/94 * - UCI/N UCLA le Home: 3 Date 12/5/81 11/26/82 1/30/83 12/30/84 12/21/85 1/5/87 12/22/89 11/30/90 3/18/92 11/30/97	Tournament (Second Re Tournament (Mideast Re O ame leads 3-2 -0, Away: 1-1, Neuting Site Notre Dame, Ind. Amarillo, Texas * Toledo, Ohio Notre Dame, Ind. Toledo, Ohio INE ame leads 1-0 -0, Away: 1-0, Neuting Site Irvine, Calif. * europort Beach Marriott (C 	cound) egional Semifi tral: 0-1 W L L W W W Classic tral: 0-1 L L L W L L L U U U U U U U U U U U U U	Score 77-70 62-85 69-70 82-64 68-52 Score 72-71 Score 72-71 Score 72-71 Score 72-71 Score 72-71 Score 72-71 Score 72-71 Score 72-71 Score 72-71 Score 72-71 Score 72-71 Score 72-71 Score 72-71 Score 72-71 Score 72-71 Score 72-71 Score 72-71 Score 72-71 Score 72-71 Score 72-71 Score 72-71 Score 72-71 Score 72-71 Score 72-71 Score 72-71 Score 72-71 Score 72-71 Score 72-71 Score 72-71 Score 72-71 Score 72-71 Score 72-71 Score 72-71 Score 72-71 Score 72-71 Score 72-71 Score 72-71 Score 72-71 Score 72-71 Score 72-71 Score 72-71 Score 73-85 Score 73-85 Score 73-85 Score 73-85 Score 73-85 Score 73-85 Score 73-85 Score 73-85 Score 73-85 Score 73-85 Score 73-85 Score 73-85 Score 73-85 Score 73-85 Score 73-85 Score 73-85 Score 73-85 Score 73-85 Score 73-85 Score 73-85 Score 73-85 Score 73-85 Score 73-85 Score 73-85 Score 73-85 Score 73-85 Score 73-85 Score 73-85 Score 73-85 Score 73-85 Score 73-85 Score 73-85 Score 73-85 Score 73-85 Score 73-85 Score 73-85 Score 73-85 Score 73-85 Score 73-85 Score 73-85 Score 73-85 Score 73-85 Score 73-85 Score 73-85 Score 73-85 Score 73-75 Score 73-75 Score 73-75 Score 73-75 Score 73-75 Score 73-75 Score 73-75 Score 73-75 Score 73-75 Score 73-75 Score 73-75 Score 73-75 Score 73-75 Score 73-75 Score 73-75 Score 73-75 Score 73-75 Score 73-75 Score 73-75 Score 73-75 Score 73-75 Score 73-75 Score 73-75 Score 73-75 Score 73-75 Score 73-75 Score 73-75 Score 73-75 Score 73-75 Score 73-75 Score 73-75 Score 73-75 Score 73-75 Score 73-75 Score 73-75 Score 73-75 Score 73-75 Score 73-75 Score 73-75 Score 73-75 Score 73-75 Score 73-75 Score 73-75 Score 73-75 Score 73-75 Score 73-75 Score 73-75 Score 73-75 Score 73-75 Score 73-75 Score 73-75 Score 73-75 Score 73-75 Score 73-75 Score 73-75 Score 73-75 Score 73-75 Score 73-75 Score 73-75 Score 73-75 Score 73-75 Score 73-75 Score 73-75 Score 73-75 Score 73-75 Score 73-75 Score 73-75 Score 73-75 Score 73-75 Score 73-75 Score 73-75 Score 73-75 Score 73-75 Score 73-75 Score 73-75 Score 73-75 Score
* - NCAA ! - NCAA ! - NCAA <b>TOLED</b> Notre D Home: 2 Date 12/19/88 3/23/89 1/6/90 12/2/98 11/20/99 * - NWIT UC IRV Notre D Home: 0 Date 12/2/94 * - UCI/NC UCLA IE Home: 3 Date 12/5/81 11/26/82 1/30/83 12/30/84 12/21/85 1/5/87 12/22/89 11/30/90 3/18/92 11/30/97 11/14/98	Tournament (Second Re Tournament (Mideast Re O ame leads 3-2 2-0, Away: 1-1, Neutl Site Notre Dame, Ind. Amarillo, Texas * Toledo, Ohio Notre Dame, Ind. Toledo, Ohio INE ame leads 1-0 -0, Away: 1-0, Neutl Site Irvine, Calif. * ewport Beach Marriott (C Site Notre Dame, Ind. Chicago, Ill. * Westwood, Calif. Notre Dame, Ind. Westwood, Calif. Westwood, Calif. # Westwood, Calif. # Westwood, Calif. # Westwood, Calif.	pund) egional Semifi tral: 0-1 W L L W W W tral: 0-0 Classic tral: 0-1 L L U L L U L L U L L U L L U L L U L L U L L U L L L L U L L L L L L L L L L L L L L L L L L L L	Score 77-70 62-85 69-70 82-64 68-52 Score 72-71 Score 72-71 Score 72-71 Score 72-71 Score 72-71 Score 72-71 Score 72-71 Score 72-71 Score 72-71 Score 72-71 Score 72-71 Score 72-71 Score 72-71 Score 72-71 Score 72-71 Score 72-71 Score 72-71 Score 72-71 Score 72-71 Score 72-71 Score 72-71 Score 72-71 Score 72-71 Score 72-71 Score 72-71 Score 72-71 Score 72-71 Score 72-71 Score 72-71 Score 72-71 Score 72-71 Score 72-71 Score 72-71 Score 72-71 Score 72-71 Score 72-71 Score 72-71 Score 72-71 Score 72-71 Score 72-71 Score 72-71 Score 72-71 Score 72-71 Score 72-71 Score 72-71 Score 72-71 Score 72-71 Score 72-71 Score 72-71 Score 72-71 Score 72-71 Score 72-71 Score 72-73 Score 72-73 Score 72-73 Score 72-73 Score 72-73 Score 72-73 Score 72-73 Score 72-73 Score 72-73 Score 72-73 Score 72-73 Score 72-73 Score 72-73 Score 72-73 Score 72-73 Score 72-73 Score 72-73 Score 72-73 Score 72-73 Score 72-73 Score 72-73 Score 72-73 Score 72-73 Score 72-73 Score 72-73 Score 73-73 Score 73-73 Score 73-73 Score 73-73 Score 73-73 Score 73-73 Score 73-73 Score 73-73 Score 73-73 Score 73-73 Score 73-73 Score 73-73 Score 73-73 Score 73-73 Score 73-73 Score 73-73 Score 73-73 Score 73-73 Score 73-73 Score 73-73 Score 73-73 Score 73-73 Score 73-73 Score 73-73 Score 73-73 Score 73-73 Score 73-73 Score 73-73 Score 73-73 Score 73-73 Score 73-73 Score 73-73 Score 73-73 Score 73-73 Score 73-73 Score 73-73 Score 73-73 Score 73-73 Score 73-73 Score 73-73 Score 73-73 Score 73-73 Score 73-73 Score 73-73 Score 73-73 Score 73-73 Score 73-73 Score 73-73 Score 73-73 Score 73-73 Score 73-73 Score 73-73 Score 73-73 Score 73-73 Score 73-73 Score 73-73 Score 73-73 Score 73-73 Score 73-73 Score 73-73 Score 73-73 Score 73-73 Score 73-73 Score 73-73 Score 73-73 Score 73-73 Score 73-73 Score 73-73 Score 73-73 Score 73-73 Score 73-73 Score 73-73 Score 73-73 Score 73-73 Score 73-73 Score 73-73 Score 73-73 Score 73-73 Score 73-73 Score 73-73 Score 73-73 Score 73-73 Score 73-73 Score 73-73 Score 73-73 Score 73-73 Score 73-73 Score 73-73 Score 73-73 Score 73-73 Score
* - NCAA ! - NCAA ! - NCAA <b>TOLED</b> Notre D Home: 2 Date 12/19/88 3/23/89 1/6/90 12/2/98 11/20/99 * - NWIT UC IRV Notre D Home: 0 Date 12/2/94 * - UCI/NC UCLA 16 Home: 3 Date 12/5/81 11/26/82 1/30/83 12/3/83 12/30/83 12/3/83 12/30/83 12/30/84 12/21/85 1/5/87 12/22/89 11/30/90 3/18/92 11/30/97 11/14/98 * - Orange	Tournament (Second Re Tournament (Mideast Re Tournament (Mideast Re O ame leads 3-2 2-0, Away: 1-1, Neutl Site Notre Dame, Ind. Toledo, Ohio INE ame leads 1-0 -0, Away: 1-0, Neutl Site Irvine, Calif. * ewport Beach Marriott (C 	cral: 0-1 W L W W W W Classic Cral: 0-1 L L L W W Classic Cral: 0-1 L L L W W Classic	Score 77-70 62-85 69-70 82-64 68-52 Score 72-71 Score 72-71 Score 72-71 Score 72-71 Score 72-71 Score 72-71 Score 72-71 Score 72-71 Score 72-71 Score 72-71 Score 72-71 Score 72-71 Score 72-71 Score 72-71 Score 72-71 Score 72-71 Score 72-71 Score 72-71 Score 72-71 Score 72-71 Score 72-71 Score 72-71 Score 72-71 Score 72-71 Score 72-71 Score 72-71 Score 72-71 Score 72-71 Score 72-71 Score 72-71 Score 72-71 Score 72-71 Score 72-71 Score 72-71 Score 72-71 Score 72-71 Score 72-71 Score 72-71 Score 72-71 Score 72-71 Score 72-71 Score 73-85 Score 73-85 Score 73-85 Score 73-85 Score 73-85 Score 73-85 Score 73-85 Score 73-85 Score 73-85 Score 73-85 Score 73-85 Score 73-85 Score 73-85 Score 73-85 Score 73-85 Score 73-85 Score 73-85 Score 73-85 Score 73-85 Score 73-85 Score 73-85 Score 73-85 Score 73-85 Score 73-85 Score 73-85 Score 73-85 Score 73-85 Score 73-85 Score 73-85 Score 73-85 Score 73-85 Score 73-85 Score 73-85 Score 73-85 Score 73-85 Score 73-85 Score 73-85 Score 73-85 Score 73-85 Score 73-85 Score 73-85 Score 73-85 Score 73-85 Score 73-85 Score 73-85 Score 73-75 Score 73-75 Score 73-75 Score 73-75 Score 73-75 Score 73-75 Score 73-75 Score 73-75 Score 73-75 Score 73-75 Score 73-75 Score 73-75 Score 73-75 Score 73-75 Score 73-75 Score 73-75 Score 73-75 Score 73-75 Score 73-75 Score 73-75 Score 73-75 Score 73-75 Score 73-75 Score 73-75 Score 73-75 Score 73-75 Score 73-75 Score 73-75 Score 73-75 Score 73-75 Score 73-75 Score 73-75 Score 73-75 Score 73-75 Score 73-75 Score 73-75 Score 73-75 Score 73-75 Score 73-75 Score 73-75 Score 73-75 Score 73-75 Score 73-75 Score 73-75 Score 73-75 Score 73-75 Score 73-75 Score 73-75 Score 73-75 Score 73-75 Score 73-75 Score 73-75 Score 73-75 Score 73-75 Score 73-75 Score 73-75 Score 73-75 Score 73-75 Score 73-75 Score 73-75 Score 73-75 Score 73-75 Score 73-75 Score 73-75 Score 73-75 Score 73-75 Score 73-75 Score 73-75 Score 73-75 Score 73-75 Score 73-75 Score 73-75 Score 73-75 Score 73-75 Score 73-75 Score 73-75 Score
* - NCAA ! - NCAA ! - NCAA <b>TOLED</b> Notre D Home: 2 Date 12/19/88 3/23/89 1/6/90 12/2/98 11/20/99 * - NWIT UC IRV Notre D Home: 0 Date 12/2/94 * - UCI/NC UCLA 16 Home: 3 Date 12/5/81 11/26/82 1/30/83 12/3/83 12/30/83 12/3/83 12/30/83 12/30/84 12/21/85 1/5/87 12/22/89 11/30/90 3/18/92 11/30/97 11/14/98 * - Orange	Tournament (Second Re Tournament (Mideast Re O ame leads 3-2 2-0, Away: 1-1, Neutl Site Notre Dame, Ind. Amarillo, Texas * Toledo, Ohio Notre Dame, Ind. Toledo, Ohio INE ame leads 1-0 -0, Away: 1-0, Neutl Site Irvine, Calif. * ewport Beach Marriott (C Site Notre Dame, Ind. Chicago, Ill. * Westwood, Calif. Notre Dame, Ind. Westwood, Calif. Westwood, Calif. # Westwood, Calif. # Westwood, Calif. # Westwood, Calif.	cral: 0-1 W L W W W W Classic Cral: 0-1 L L L W W Classic Cral: 0-1 L L L W W Classic	Score 77-70 62-85 69-70 82-64 68-52 Score 72-71 Score 72-71 Score 72-71 Score 72-71 Score 72-71 Score 72-71 Score 72-71 Score 72-71 Score 72-71 Score 72-71 Score 72-71 Score 72-71 Score 72-71 Score 72-71 Score 72-71 Score 72-71 Score 72-71 Score 72-71 Score 72-71 Score 72-71 Score 72-71 Score 72-71 Score 72-71 Score 72-71 Score 72-71 Score 72-71 Score 72-71 Score 72-71 Score 72-71 Score 72-71 Score 72-71 Score 72-71 Score 72-71 Score 72-71 Score 72-71 Score 72-71 Score 72-71 Score 72-71 Score 72-71 Score 72-71 Score 72-71 Score 73-85 Score 73-85 Score 73-85 Score 73-85 Score 73-85 Score 73-85 Score 73-85 Score 73-85 Score 73-85 Score 73-85 Score 73-85 Score 73-85 Score 73-85 Score 73-85 Score 73-85 Score 73-85 Score 73-85 Score 73-85 Score 73-85 Score 73-85 Score 73-85 Score 73-85 Score 73-85 Score 73-85 Score 73-85 Score 73-85 Score 73-85 Score 73-85 Score 73-85 Score 73-85 Score 73-85 Score 73-85 Score 73-85 Score 73-85 Score 73-85 Score 73-85 Score 73-85 Score 73-85 Score 73-85 Score 73-85 Score 73-85 Score 73-85 Score 73-85 Score 73-85 Score 73-85 Score 73-75 Score 73-75 Score 73-75 Score 73-75 Score 73-75 Score 73-75 Score 73-75 Score 73-75 Score 73-75 Score 73-75 Score 73-75 Score 73-75 Score 73-75 Score 73-75 Score 73-75 Score 73-75 Score 73-75 Score 73-75 Score 73-75 Score 73-75 Score 73-75 Score 73-75 Score 73-75 Score 73-75 Score 73-75 Score 73-75 Score 73-75 Score 73-75 Score 73-75 Score 73-75 Score 73-75 Score 73-75 Score 73-75 Score 73-75 Score 73-75 Score 73-75 Score 73-75 Score 73-75 Score 73-75 Score 73-75 Score 73-75 Score 73-75 Score 73-75 Score 73-75 Score 73-75 Score 73-75 Score 73-75 Score 73-75 Score 73-75 Score 73-75 Score 73-75 Score 73-75 Score 73-75 Score 73-75 Score 73-75 Score 73-75 Score 73-75 Score 73-75 Score 73-75 Score 73-75 Score 73-75 Score 73-75 Score 73-75 Score 73-75 Score 73-75 Score 73-75 Score 73-75 Score 73-75 Score 73-75 Score 73-75 Score 73-75 Score 73-75 Score 73-75 Score 73-75 Score 73-75 Score 73-75 Score
* - NCAA ! - NCAA ! - NCAA <b>TOLED</b> Notre D Home: 2 Date 12/19/88 3/23/89 1/6/90 12/2/98 11/20/99 * - NWIT UC IRV Notre D Home: 0 Date 12/2/94 * - UCI/NC UCLA 16 Home: 3 Date 12/5/81 11/26/82 1/30/83 12/30/83 12/30/83 12/30/84 12/21/85 1/5/87 12/22/89 11/30/90 3/18/92 11/30/97 11/14/98 * - Orange	Tournament (Second Re Tournament (Mideast Re Tournament (Mideast Re O ame leads 3-2 2-0, Away: 1-1, Neutl Site Notre Dame, Ind. Toledo, Ohio INE ame leads 1-0 -0, Away: 1-0, Neutl Site Irvine, Calif. * ewport Beach Marriott (C 	cral: 0-1 W L W W W W Classic Cral: 0-1 L L L W W Classic Cral: 0-1 L L L W W Classic	Score 77-70 62-85 69-70 82-64 68-52 Score 72-71 Score 72-71 Score 72-71 Score 72-71 Score 72-71 Score 72-71 Score 72-71 Score 72-71 Score 72-71 Score 72-71 Score 72-71 Score 72-71 Score 72-71 Score 72-71 Score 72-71 Score 72-71 Score 72-71 Score 72-71 Score 72-71 Score 72-71 Score 72-71 Score 72-71 Score 72-71 Score 72-71 Score 72-71 Score 72-71 Score 72-71 Score 72-71 Score 72-71 Score 72-71 Score 72-71 Score 72-71 Score 72-71 Score 72-71 Score 72-71 Score 72-71 Score 72-71 Score 72-71 Score 72-71 Score 72-71 Score 72-71 Score 73-85 Score 73-85 Score 73-85 Score 73-85 Score 73-85 Score 73-85 Score 73-85 Score 73-85 Score 73-85 Score 73-85 Score 73-85 Score 73-85 Score 73-85 Score 73-85 Score 73-85 Score 73-85 Score 73-85 Score 73-85 Score 73-85 Score 73-85 Score 73-85 Score 73-85 Score 73-85 Score 73-85 Score 73-85 Score 73-85 Score 73-85 Score 73-85 Score 73-85 Score 73-85 Score 73-85 Score 73-85 Score 73-85 Score 73-85 Score 73-85 Score 73-85 Score 73-85 Score 73-85 Score 73-85 Score 73-85 Score 73-85 Score 73-85 Score 73-85 Score 73-85 Score 73-85 Score 73-75 Score 73-75 Score 73-75 Score 73-75 Score 73-75 Score 73-75 Score 73-75 Score 73-75 Score 73-75 Score 73-75 Score 73-75 Score 73-75 Score 73-75 Score 73-75 Score 73-75 Score 73-75 Score 73-75 Score 73-75 Score 73-75 Score 73-75 Score 73-75 Score 73-75 Score 73-75 Score 73-75 Score 73-75 Score 73-75 Score 73-75 Score 73-75 Score 73-75 Score 73-75 Score 73-75 Score 73-75 Score 73-75 Score 73-75 Score 73-75 Score 73-75 Score 73-75 Score 73-75 Score 73-75 Score 73-75 Score 73-75 Score 73-75 Score 73-75 Score 73-75 Score 73-75 Score 73-75 Score 73-75 Score 73-75 Score 73-75 Score 73-75 Score 73-75 Score 73-75 Score 73-75 Score 73-75 Score 73-75 Score 73-75 Score 73-75 Score 73-75 Score 73-75 Score 73-75 Score 73-75 Score 73-75 Score 73-75 Score 73-75 Score 73-75 Score 73-75 Score 73-75 Score 73-75 Score 73-75 Score 73-75 Score 73-75 Score 73-75 Score 73-75 Score 73-75 Score 73-75 Score 73-75 Score



Sheila McMillen scored 29 points and buried six threepoint field goals to lift Notre Dame to a 93-91 doubleovertime win at UCLA in 1997.

UC SAN	ITA BARBARA		
	ame leads 2-0		
	-0, Away: 1-0, Neutr	al: 1-0	~
Date	Site		Score
11/28/97	Santa Barbara, Calif.	W	86-75
3/19/05	Fresno, Calif. *	W	61-51
	Tournament (First Round)	)	
UPPER	IOWA		
	ame leads 1-0	1.1.0	
	-0, Away: 0-0, Neutra	al: 1-0	0
Date	Site		Score 51 40
1/12/79	DeKalb, Ill. *	W	71-49
	rn Illinois Tournament		
USC			
	ame leads 7-1	1.0.1	
	-0, Away: 3-0, Neutra	al: 0-1	C
Date	<u>Site</u> Fullerton Calif	L	<u>Score</u> 53-69
1/2/85	Fullerton, Calif. Notre Dame, Ind.	W	55-69 74-59
12/27/99 12/28/00	Los Angeles, Calif.	W	74-39
12/20/00	Notre Dame, Ind.	W	62-49
11/29/02	Los Angeles, Calif.	W	69-57
12/22/03	Notre Dame, Ind.	W	73-62
11/26/04	Los Angeles, Calif.	W	60-56
11/27/05	Notre Dame, Ind.	W	73-62
, ,	ERNATIONAL		
	ame leads 1-0		
	-0, Away: 0-0, Neutra	al: 1-0	
Date	Site		Score
3/20/86	Amarillo, Texas *	W	86-61
* – NWIT			
UTAH			
Notre D	ame leads 2-0		
Home: 0	-0, Away: 0-0, Neutra	al: 2-0	
Date	Site		<u>Score</u>
3/24/01	Denver, Colo. *	W	69-54
12/18/05	Las Vegas, Nev. ^	W	68-55
	Tournament (Midwest Reg	gional Sem	ifinal)
	the Desert		
VALPA	RAISO		
	ame leads 19-0		
	-0, Away: 8-0, Neutra	al: 2-0	<b>C</b>
Date 12/2/77	<u>Site</u>	117	Score
12/3/77	Notre Dame, Ind.	W	48-41
12/1/78	Valparaiso, Ind.	W W	57-43 66-52
12/9/78	Huntington, Ind. * Notre Dame, Ind.	W	66-52 57-43
1/22/79	noue Danie, iliu.	٧V	57-45

### 2006-07 WOMEN'S BASKETBALL

185

# All-Time Series



In a 2004 win over Washington, Crystal Erwin turned in one of the finest shooting performances ever by a Notre Dame player at the Joyce Center, going 9-for-9 from the field and scoring a career-high 24 points.

2/22/79	Rensselear, Ind. #	W	52-49
1/22/80	Valparaiso, Ind.	W	65-55
1/22/81	Notre Dame, Ind.	W	57-48
1/21/82	Valparaiso, Ind.	W	84-27
12/19/87	Notre Dame, Ind.	W	93-60
2/25/88	Valparaiso, Ind.	W	91-56
12/17/95	Notre Dame, Ind.	W	90-44
12/21/96	Valparaiso, Ind.	W	75-56
12/29/99	Notre Dame, Ind.	W	88-63
11/17/00	Valparaiso, Ind.	W	71-46
11/18/01	Notre Dame, Ind.	W	42-35
12/4/02	Valparaiso, Ind.	W	74-68
11/21/03	Notre Dame, Ind.	W	74-57
11/30/04	Valparaiso, Ind.	W	69-59
12/28/05	Notre Dame, Ind.	W	58-50
* – Hunting	gton Tournament		
# – North I	District Tournament		

#### VANDERBILT

Notre Dame leads 2-1	
Notre Dame leaus 2-1	
	-
Home: 1-0, Away: 0-1, Neutral:	• •
nome: I-V. Away: V-I. Neurral:	1-V

Date	Site		Score
1/8/89	Nashville, Tenn.	L	64-86
1/4/90	Notre Dame, Ind.	W	77-63
3/26/01	Denver, Colo. *	W	72-64
* – NCAA	Tournament (Midwest Re	egional Find	al)

#### VILLANOVA

## Notre Dame leads 13-8 Home: 6-2, Away: 5-5, Neutral: 2-1

<u>Date</u>	Site		<u>Score</u>
1/6/81	Villanova, Pa.	L	57-70
1/3/83	Villanova, Pa.	W	72-68
2/11/84	Notre Dame, Ind.	W	85-79
12/29/87	Villanova, Pa. *	L	55-56
2/14/96	Notre Dame, Ind.	W	72-56
1/12/97	Villanova, Pa.	W	77-54
2/19/97	Notre Dame, Ind.	W	68-51
1/28/98	Villanova, Pa.	L	54-70
3/1/98	Piscataway, N.J. #	W	56-48
12/12/98	Notre Dame, Ind.	W	63-62
2/10/99	Villanova, Pa.	W	74-52

2/28/99	Piscataway, N.J. #	W	83-53
2/16/00 12/6/00	Villanova, Pa. Notre Dame, Ind.	W W	70-52 64-33
1/12/02	Villanova, Pa.	vv L	59-60
2/26/02	Notre Dame, Ind.	L	45-48
1/25/03	Villanova, Pa.	W	58-56
3/9/03	Piscataway, N.J. #	L	39-50
1/24/04	Notre Dame, Ind.	W	38-36
1/9/05	Villanova, Pa.	L	54-59
2/7/06 * Wilde	Notre Dame, Ind. at Tournament	L (ot)	65-69
= willace # – BIG E	AST Tournament		
VINCE			
	nes leads 1-0		
	0-0, Away: 0-0, Neutr	al: 0-1	
<u>Date</u>	Site		Score
	Rensselaer, Ind. *	L	69-73
	Tournament		
VIRGI			
	a leads 2-0 0-0,Away: 0-1, Neutr	al: 0-1	
<u>Date</u>	Site	un v-1	Score
2/22/81	Chicago, Ill.	L	40-68
1/4/88	Charlottesville, Va.	L	59-79
VIRGI	NIA TECH		
	ame leads 5-1		
Home: 3 Date	<b>3-0, Away: 1-1, Neutr</b> Site	al: 1-0	Scoro
1/3/01	Blacksburg, Va.	W	<u>Score</u> 75-64
1/13/01	Notre Dame, Ind.	W	75-55
3/5/01	Storrs, Conn. *	W	67-49
1/26/02	Notre Dame, Ind.	W	64-57
2/9/03	Blacksburg, Va.	L	50-53
	Notre Dame, Ind.	W	53-40
	AST Tournament		
	INGTON		
	ame leads 2-1 1-0, Away: 0-1, Neutr	al: 1-0	
Date	Site		Score
			Q0 67
12/2/95	Kona, Hawaii *	W	80-67
12/2/95	Seattle Wash	L	74-85
12/2/95 12/7/03 12/11/04	Seattle, Wash. Notre Dame, Ind.	L W	
12/2/95 12/7/03 12/11/04 * – Kona	Seattle, Wash. Notre Dame, Ind. Women's Basketball Class	L W	74-85
12/2/95 12/7/03 12/11/04 * – Kona <b>WESTE</b>	Seattle, Wash. Notre Dame, Ind. Women's Basketball Class	L W	74-85
12/2/95 12/7/03 12/11/04 * – Kona WESTE Notre D	Seattle, Wash. Notre Dame, Ind. Women's Basketball Class	L W sic	74-85
12/2/95 12/7/03 12/11/04 * – Kona WESTE Notre D Home: S Date	Seattle, Wash. Notre Dame, Ind. Women's Basketball Class CRN MICHIGAN Dame leads 8-0 5-0, Away: 3-0, Neutr Site	L W sic	74-85
12/2/95 12/7/03 12/11/04 * – Kona WESTE Notre D Home: ! Date 12/8/82	Seattle, Wash. Notre Dame, Ind. Women's Basketball Class CRN MICHIGAN Dame leads 8-0 5-0, Away: 3-0, Neutr Site Kalamazoo Mich	L W sic	74-85 72-58 <u>Score</u> 68-62
12/2/95 12/7/03 12/11/04 * - Kona WESTE Notre D Home: ! Date 12/8/82 12/14/83	Seattle, Wash. Notre Dame, Ind. Women's Basketball Class CRN MICHIGAN Ame leads 8-0 5-0, Away: 3-0, Neutr Site Kalamazoo, Mich. Notre Dame, Ind.	L W ral: 0-0 W W	74-85 72-58 <u>Score</u> 68-62 75-54
12/2/95 12/7/03 12/11/04 * - Kona WESTE Notre D Home: ! Date 12/8/82 12/14/83 12/5/84	Seattle, Wash. Notre Dame, Ind. Women's Basketball Class CRN MICHIGAN Dame leads 8-0 5-0, Away: 3-0, Neutr Site Kalamazoo, Mich. Notre Dame, Ind. Notre Dame, Ind.	L W ral: 0-0 W W W W	74-85 72-58 <u>Score</u> 68-62 75-54 76-46
12/2/95 12/7/03 12/11/04 * - Kona WESTF Notre D Home: ! Date 12/8/82 12/14/83 12/5/84 12/2/85	Seattle, Wash. Notre Dame, Ind. Women's Basketball Class CRN MICHIGAN Dame leads 8-0 5-0, Away: 3-0, Neutre Site Kalamazoo, Mich. Notre Dame, Ind. Notre Dame, Ind. Kalamazoo, Mich.	L W ral: 0-0 W W W W W	74-85 72-58 <u>Score</u> 68-62 75-54 76-46 94-65
12/2/95 12/7/03 12/11/04 * - Kona WESTH Notre D Home: ! Date 12/8/82 12/14/83 12/5/84 12/2/85 2/3/87	Seattle, Wash. Notre Dame, Ind. Women's Basketball Class CRN MICHIGAN Dame leads 8-0 5-0, Away: 3-0, Neutre Site Kalamazoo, Mich. Notre Dame, Ind. Kalamazoo, Mich. Notre Dame, Ind.	L W ral: 0-0 W W W W	74-85 72-58 <u>Score</u> 68-62 75-54 76-46
12/2/95 12/7/03 12/11/04 * - Kona WESTE Notre D Home: ! Date 12/8/82 12/14/83 12/5/84	Seattle, Wash. Notre Dame, Ind. Women's Basketball Class CRN MICHIGAN Dame leads 8-0 5-0, Away: 3-0, Neutre Site Kalamazoo, Mich. Notre Dame, Ind. Notre Dame, Ind. Kalamazoo, Mich.	L W ral: 0-0 W W W W W W W	74-85 72-58 <u>Score</u> 68-62 75-54 76-46 94-65 65-58
12/2/95 12/7/03 12/11/04 * - Kona WESTF Notre D Home: 1 Date 12/8/82 12/14/83 12/5/84 12/2/85 2/3/87 12/18/00 12/12/01 11/20/05	Seattle, Wash. Notre Dame, Ind. Women's Basketball Class CRN MICHIGAN Dame leads 8-0 5-0, Away: 3-0, Neutr Site Kalamazoo, Mich. Notre Dame, Ind. Notre Dame, Ind. Kalamazoo, Mich.	L W ral: 0-0 W W W W W W W W W	74-85 72-58 <u>Score</u> 68-62 75-54 76-46 94-65 65-58 84-54
12/2/95 12/7/03 12/11/04 * - Kona WESTF Notre D Home: 1 Date 12/8/82 12/14/83 12/5/84 12/2/85 2/3/87 12/12/01 12/12/01 11/20/05 WEST	Seattle, Wash. Notre Dame, Ind. Women's Basketball Class CRN MICHIGAN Dame leads 8-0 5-0, Away: 3-0, Neutr Site Kalamazoo, Mich. Notre Dame, Ind. Notre Dame, Ind. Kalamazoo, Mich.	L W ral: 0-0 W W W W W W W W W W	74-85 72-58 <u>Score</u> 68-62 75-54 75-54 75-54 65-58 84-54 71-48
12/2/95 12/7/03 12/11/04 * - Kona WESTF Notre D Home: 1 Date 12/8/82 12/14/83 12/5/84 12/2/85 2/3/87 12/18/00 12/12/01 11/20/05 WEST N Notre D	Seattle, Wash. Notre Dame, Ind. Women's Basketball Class CRN MICHIGAN Dame leads 8-0 5-0, Away: 3-0, Neutr Site Kalamazoo, Mich. Notre Dame, Ind. Notre Dame, Ind. Mame Leads 14-1	L W ral: 0-0 W W W W W W W W W W W W W W W W	74-85 72-58 <u>Score</u> 68-62 75-54 75-54 75-54 65-58 84-54 71-48
12/2/95 12/7/03 12/11/04 * - Kona WESTF Notre D Home: 1 Date 12/8/82 12/14/83 12/25/84 12/2/85 2/3/87 12/18/00 12/12/01 11/20/05 WEST Notre D Home: 1	Seattle, Wash. Notre Dame, Ind. Women's Basketball Class CRN MICHIGAN Dame leads 8-0 5-0, Away: 3-0, Neutr Site Kalamazoo, Mich. Notre Dame, Ind. Notre Dame, Ind.	L W ral: 0-0 W W W W W W W W W W W W W W W W	74-85 72-58 <u>Score</u> 68-62 75-54 76-46 94-65 65-58 84-54 71-48 71-68
12/2/95 12/7/03 12/11/04 * - Kona WESTF Notre D Home: 1 Date 12/8/82 12/14/83 12/5/84 12/2/85 12/18/00 12/12/01 11/20/05 WEST V Notre D Home: 2 Date	Seattle, Wash. Notre Dame, Ind. Women's Basketball Class CRN MICHIGAN Dame leads 8-0 5-0, Away: 3-0, Neutre Site Kalamazoo, Mich. Notre Dame, Ind. Notre Dame, Ind.	L W <b>*al: 0-0</b> W W W W W W W W W W W W W W	74-85 72-58 52-58 568-62 75-54 76-46 94-65 65-58 84-54 71-48 71-68 71-68
12/2/95 12/7/03 12/11/04 * - Kona WESTE Notre D Home: 1 Date 12/8/82 12/8/82 12/8/82 12/18/83 12/5/84 12/2/85 12/18/00 12/12/01 11/20/05 WEST 1 Notre D Home: 2 Date 2/26/96	Seattle, Wash. Notre Dame, Ind. Women's Basketball Class CRN MICHIGAN Dame leads 8-0 5-0, Away: 3-0, Neutre Site Kalamazoo, Mich. Notre Dame, Ind. Notre Dame,	L W ral: 0-0 W W W W W W W W W W W W W W W W	74-85 72-58 <u>Score</u> 68-62 75-54 76-46 94-65 65-58 84-54 71-48 71-68
12/2/95 12/7/03 12/11/04 * - Kona WESTF Notre D Home: 1 Date 12/8/82 12/14/83 12/5/84 12/2/85 2/3/87 12/18/00 12/12/01 11/20/05 WEST Notre D	Seattle, Wash. Notre Dame, Ind. Women's Basketball Class CRN MICHIGAN Dame leads 8-0 5-0, Away: 3-0, Neutre Site Kalamazoo, Mich. Notre Dame, Ind. Notre Dame, Ind.	L W ral: 0-0 W W W W W W W W W W W W W W W W W W	74-85 72-58 52-58 55-54 76-46 94-65 65-58 84-54 71-48 71-68 55-58 84-54 71-68 71-68
12/2/95 12/7/03 12/11/04 * - Kona WESTF Notre D Home: ! Date 12/8/82 12/14/83 12/5/84 12/2/85 2/3/87 12/18/00 12/12/01 11/20/05 WEST N Notre D Home: ' Date 2/26/96 1/9/97 2/25/97 1/14/98	Seattle, Wash. Notre Dame, Ind. Women's Basketball Class CRN MICHIGAN Dame leads 8-0 5-0, Away: 3-0, Neutr Site Kalamazoo, Mich. Notre Dame, Ind. Notre Dame, Ind. Site Morgantown, WVa. Notre Dame, Ind. Morgantown, WVa. Notre Dame, Ind.	L W ral: 0-0 W W W W W W W W W W W W W W W W W W	74-85 72-58 72-58 86-62 75-54 76-46 94-65 65-58 84-54 71-48 71-68 <u>Score</u> 73-55 103-58 80-67 86-78
12/2/95 12/7/03 12/11/04 * - Kona WESTF Notre D Home: 1 Date 12/8/82 12/14/83 12/5/84 12/2/85 2/3/87 12/18/00 12/12/01 11/20/05 WEST V Notre D Home: 1 Date 2/26/96 1/9/97 2/25/97 1/14/98 1/7/99	Seattle, Wash. Notre Dame, Ind. Women's Basketball Class CRN MICHIGAN ame leads 8-0 5-0, Away: 3-0, Neutre Site Kalamazoo, Mich. Notre Dame, Ind. Notre Dame, Ind. VIRGINIA Dame leads 14-1 7-0, Away: 6-1, Neutre Site Morgantown, W.Va. Notre Dame, Ind. Morgantown, W.Va. Notre Dame, Ind. Notre Dame, Ind.	L W ral: 0-0 W W W W W W W W W W W W W W W W W W	74-85 72-58 72-58 86-62 75-54 76-46 94-65 65-58 84-54 71-48 71-68 <u>Score</u> 73-55 103-58 80-67 86-78 111-90
12/2/95 12/7/03 12/11/04 * - Kona WESTF Notre D Home: 12/8/82 12/14/83 12/5/84 12/2/85 2/3/87 12/12/01 11/20/05 WEST V Notre D Home: 2/26/96 1/9/97 2/25/97 1/14/98 2/20/99	Seattle, Wash. Notre Dame, Ind. Women's Basketball Class CRN MICHIGAN Dame leads 8-0 5-0, Away: 3-0, Neutre Site Kalamazoo, Mich. Notre Dame, Ind. Notre Dame, Ind. Site Morgantown, W.Va. Notre Dame, Ind. Morgantown, W.Va. Notre Dame, Ind. Morgantown, W.Va.	L W ral: 0-0 W W W W W W W W W W W W W W W W W W	74-85 72-58 72-58 <u>Score</u> 75-54 76-46 94-65 65-58 84-54 71-48 71-68 71-68 71-68 71-68 71-68 71-68 71-68 71-68 71-68 71-68 71-68 71-68 71-68 71-68 71-68 71-68 71-68 71-68 71-68 71-68 71-68 71-68 71-68 71-68 71-68 71-68 71-68 71-68 71-68 71-68 71-68 71-68 71-68 71-68 71-68 71-68 71-68 71-68 71-68 71-68 71-68 71-68 71-68 71-68 71-68 71-68 71-68 71-68 71-68 71-68 71-68 71-68 71-68 71-68 71-68 71-68 71-68 71-68 71-68 71-68 71-68 71-68 71-68 71-68 71-68 71-68 71-68 71-68 71-68 71-68 71-68 71-68 71-68 71-68 71-68 71-68 71-68 71-68 71-68 71-68 71-68 71-68 71-68 71-68 71-68 71-68 71-68 71-68 71-68 71-68 71-68 71-68 71-68 71-68 71-68 71-68 71-68 71-68 71-68 71-68 71-68 71-68 71-68 71-68 71-68 71-68 71-68 71-68 71-68 71-68 71-68 71-68 71-68 71-68 71-68 71-68 71-68 71-68 71-68 71-68 71-68 71-68 71-68 71-68 71-68 71-68 71-68 71-68 71-68 71-68 71-68 71-68 71-68 71-68 71-68 71-68 71-68 71-68 71-68 71-68 71-68 71-68 71-68 71-68 71-68 71-68 71-68 71-68 71-68 71-68 71-68 71-68 71-68 71-68 71-68 71-68 71-68 71-68 71-68 71-68 71-68 71-68 71-68 71-68 71-68 71-68 71-68 71-68 71-68 71-68 71-68 71-68 71-68 71-68 71-68 71-68 71-68 71-68 71-68 71-68 71-68 71-68 71-68 71-68 71-68 71-68 71-68 71-68 71-68 71-68 71-68 71-68 71-68 71-68 71-68 71-68 71-68 71-68 71-68 71-68 71-68 71-68 71-68 71-68 71-68 71-68 71-68 71-68 71-68 71-68 71-68 71-68 71-68 71-68 71-68 71-68 71-68 71-68 71-68 71-68 71-68 71-68 71-68 71-68 71-68 71-68 71-68 71-68 71-68 71-68 71-68 71-68 71-68 71-68 71-68 71-68 71-68 71-68 71-68 71-68 71-68 71-68 71-68 71-68 71-68 71-68 71-68 71-68 71-68 71-68 71-68 71-68 71-68 71-68 71-68 71-68 71-68 71-68 71-68 71-68 71-68 71-68 71-68 71-68 71-68 71-68 71-68 71-68 71-68 71-68 71-68 71-68 71-68 71-68 71-68 71-68 71-68 71-68 71-68 71-68 71-68 71-68 71-68 71-68 71-68 71-68 71-68 71-68 71-68 71-68 71-68 71-68 71-68 71-68 71-68 71-68 71-68 71-68 71-68 71-68 71-68 71-68 71-68 71-68 71-68 71-68 71-68 71-68 71-68 71-68 71-68 71-68 71-68 71-68 71-68 71-68 71-68 71-68 71-68 71-68 71-68 71-68 71-68 710-78 71-68 710-78 710-78 7100000000000000000
12/2/95 12/7/03 12/11/04 * - Kona WESTF Notre D Home: 1 Date 12/8/82 12/14/83 12/5/84 12/2/85 2/3/87 12/18/00 12/12/01 11/20/05 WEST 1 Notre D Home: 7 Date 2/26/96 1/9/97 2/25/97 11/14/98 2/20/99 1/5/00	Seattle, Wash. Notre Dame, Ind. Women's Basketball Class. CRN MICHIGAN Dame leads 8-0 5-0, Away: 3-0, Neutre Site Kalamazoo, Mich. Notre Dame, Ind. Notre Dame, Ind. Site Morgantown, W.Va. Notre Dame, Ind. Morgantown, W.Va. Notre Dame, Ind. Notre Dame, Ind. Notre Dame, Ind. Notre Dame, Ind. Notre Dame, Ind. Notre Dame, Ind.	L W al: 0-0 W W W W W W W W W W W W W W W W W W	74-85 72-58 72-58 <u>Score</u> 68-62 75-54 76-46 94-65 65-58 84-54 71-48 71-68 73-55 103-58 80-67 86-78 111-90 89-54 75-54
12/2/95 12/7/03 12/11/04 * - Kona WESTE Notre D Home: 1 2/8/82 12/8/82 12/14/83 12/14/83 12/14/83 12/14/83 12/14/83 12/12/01 11/20/05 WEST N Notre D Home: 2 Date 2/26/96 1/9/97 2/25/97 1/14/98 1/7/99 2/20/99 1/25/00 1/24/01	Seattle, Wash. Notre Dame, Ind. Women's Basketball Class. CRN MICHIGAN Dame leads 8-0 5-0, Away: 3-0, Neutre Site Kalamazoo, Mich. Notre Dame, Ind. Notre Dame, Ind. Notre Dame, Ind. Notre Dame, Ind. Notre Dame, Ind. Notre Dame, Ind. Notre Dame, Ind. Kalamazoo, Mich. VIRGINIA Dame leads 14-1 7-0, Away: 6-1, Neutre Site Morgantown, W.Va. Notre Dame, Ind. Morgantown, W.Va. Notre Dame, Ind. Notre Dame, Ind. Morgantown, W.Va. Notre Dame, Ind. Morgantown, W.Va.	L W *al: 0-0 W W W W W W W W W W W W W W W W W W	74-85 72-58 72-58 <u>Score</u> 68-65 75-54 76-46 94-65 65-58 84-54 71-48 71-68 71-68 73-55 103-58 80-67 86-78 101-90 89-54 87-64
12/2/95 12/7/03 12/11/04 * - Kona WESTF Notre D Home: 1 Date 12/8/82 12/14/83 12/5/84 12/2/85 2/3/87 12/18/00 12/12/01 11/20/05 WEST N Notre D Home: 2 Date 2/26/96 1/9/97 1/14/98 1/7/99 2/20/99 1/5/00 1/24/01 2/19/02	Seattle, Wash. Notre Dame, Ind. Women's Basketball Class CRN MICHIGAN Dame leads 8-0 5-0, Away: 3-0, Neutre Site Kalamazoo, Mich. Notre Dame, Ind. Notre Dame, Ind. Kalamazoo, Mich. VIRGINIA Dame leads 14-1 7-0, Away: 6-1, Neutre Site Morgantown, W.Va. Notre Dame, Ind. Morgantown, W.Va.	L W al: 0-0 W W W W W W W W W W W W W W W W W W	74-85 72-58 72-58 <u>Score</u> 68-62 75-54 76-46 94-65 65-58 84-54 71-48 71-68 73-55 103-58 80-67 86-78 111-90 89-54 75-54
12/2/95 12/7/03 12/11/04 * - Kona WESTF Notre D Home: 1 Date 12/8/82 12/14/83 12/5/84 12/2/85 2/3/87 12/18/00 12/12/01 11/20/05 WEST V Notre D Home: 1 Date 2/26/97 1/14/98 1/7/99 2/20/99 1/5/00 1/24/01 1/24/01 1/24/01	Seattle, Wash. Notre Dame, Ind. Women's Basketball Class. CRN MICHIGAN Dame leads 8-0 5-0, Away: 3-0, Neutre Site Kalamazoo, Mich. Notre Dame, Ind. Notre Dame, Ind. Notre Dame, Ind. Notre Dame, Ind. Notre Dame, Ind. Notre Dame, Ind. Notre Dame, Ind. Kalamazoo, Mich. VIRGINIA Dame leads 14-1 7-0, Away: 6-1, Neutre Site Morgantown, W.Va. Notre Dame, Ind. Morgantown, W.Va. Notre Dame, Ind. Notre Dame, Ind. Morgantown, W.Va. Notre Dame, Ind. Morgantown, W.Va.	L W •al: 0-0 W W W W W W W W W W W W W W W W W W	74-85 72-58 72-58 86-62 75-54 94-65 65-58 84-54 71-48 71-68 71-68 73-55 103-58 80-67 86-78 111-90 89-54 75-54 75-54 75-54 75-54 72-63
12/2/95 12/7/03 12/11/04 * - Kona WESTF Notre D Home: 12/8/82 12/14/83 12/5/84 12/2/85 2/3/87 12/18/00 12/12/01 11/20/05 WEST V Notre D Home: 2/26/96 1/9/97 2/25/97 1/14/98 1/2/09 1/2/00 1/24/01 2/19/02 2/20/99 1/5/00 1/24/01 2/19/03 2/1/03 1/17/04	Seattle, Wash. Notre Dame, Ind. Women's Basketball Class CRN MICHIGAN Dame leads 8-0 5-0, Away: 3-0, Neutr Site Kalamazoo, Mich. Notre Dame, Ind. Notre Dame, Ind. Notre Dame, Ind. Notre Dame, Ind. Notre Dame, Ind. Notre Dame, Ind. Notre Dame, Ind. VIRGINIA Dame leads 14-1 7-0, Away: 6-1, Neutr Site Morgantown, W.Va. Notre Dame, Ind. Morgantown, W.Va.	L W w w w w w w w w w w w w w	74-85 72-58 72-58 86-62 75-54 76-46 94-65 65-58 84-54 71-48 71-68 73-55 103-58 80-67 86-78 8111-90 89-54 75-54 87-64 72-63 66-59 80-67 81-64
12/2/95 12/7/03 12/11/04 * - Kona WESTF Notre D Home: 1 Date 12/8/82 12/14/83 12/5/84 12/2/85 2/3/87 12/18/00 12/12/01 12/12/01 12/12/01 12/2/05 WEST 1 Notre D Home: 7 Date 2/26/96 1/9/97 2/25/97 1/14/98 2/26/95 1/2/00 1/24/01 2/100 1/24/01 1/17/04 2/103 1/17/04 2/26/05	Seattle, Wash. Notre Dame, Ind. Women's Basketball Class. CRN MICHIGAN Dame leads 8-0 5-0, Away: 3-0, Neutre Site Kalamazoo, Mich. Notre Dame, Ind. Notre Dame, Ind. Morgantown, W.Va. Notre Dame, Ind. Morgantown, W.Va. Notre Dame, Ind. Notre Dame, Ind. Morgantown, W.Va. Notre Dame, Ind. Morgantown, W.Va.	L W w w w w w w w w w w w w w	74-85 72-58 72-58 <u>Score</u> 68-65 75-54 76-46 94-65 65-58 84-54 71-48 71-68 73-55 103-58 80-67 80-67 80-67 80-54 89-54 87-64 72-63 69-64 89-54 87-64 72-63 66-59 69-64 82-57
12/2/95 12/7/03 12/11/04 * - Kona WESTF Notre D Home: 12/8/82 12/14/83 12/5/84 12/2/85 2/3/87 12/18/00 12/12/01 11/20/05 WEST V Notre D Home: 2/26/96 12/20/97 2/225/97 1/14/98 1/7/99 2/220/99 1/24/01 2/19/02 1/8/03 2/1/03 1/17/04 2/26/05 3/6/05	Seattle, Wash. Notre Dame, Ind. Women's Basketball Class. CRN MICHIGAN Dame leads 8-0 5-0, Away: 3-0, Neutre Site Kalamazoo, Mich. Notre Dame, Ind. Notre Dame, Ind. Kalamazoo, Mich. VIRGINIA Dame leads 14-1 7-0, Away: 6-1, Neutre Site Morgantown, WVa. Notre Dame, Ind. Morgantown, WVa.	L W w w w w w w w w w w w w w	74-85 72-58 72-58 <u>Score</u> 68-62 75-54 65-58 84-54 71-48 71-68 73-55 103-58 80-67 73-55 103-58 80-67 86-78 111-90 89-54 75-54 87-64 72-63 69-64 51-64 82-57 70-59
12/2/95 12/7/03 12/11/04 * - Kona WESTF Notre D Home: 1 Date 12/8/82 12/14/83 12/5/84 12/2/85 2/3/87 12/18/00 12/12/01 11/20/05 WEST V Notre D Home: 1 Date 2/26/96 1/9/97 2/25/97 1/14/98 1/7/99 2/20/99 1/5/00 1/24/01 1/24/01 1/24/01 1/24/03 1/17/04 2/19/02 1/8/03 2/1/03 1/17/04 2/20/05	Seattle, Wash. Notre Dame, Ind. Women's Basketball Class. CRN MICHIGAN Dame leads 8-0 5-0, Away: 3-0, Neutre Site Kalamazoo, Mich. Notre Dame, Ind. Notre Dame, Ind. Morgantown, W.Va. Notre Dame, Ind. Morgantown, W.Va. Notre Dame, Ind. Notre Dame, Ind. Morgantown, W.Va. Notre Dame, Ind. Morgantown, W.Va.	L W w w w w w w w w w w w w w	74-85 72-58 72-58 <u>Score</u> 68-65 75-54 76-46 94-65 65-58 84-54 71-48 71-68 73-55 103-58 80-67 80-67 80-67 80-54 89-54 87-64 72-63 69-64 89-54 87-64 72-63 66-59 69-64 82-57

#### WISCONSIN

12/30/88

Philadelphia, Pa. *

* – Saint Joseph's Invitational

W

61-50

政

-			
	Dame leads 5-2		
Date	1-1,Away: 3-1, Neut Site	ral: 1-0	Scoro
3/1/87	Madison, Wis.	W	<u>Score</u> 80-70
12/4/93	Providence, R.I. *	W	77-55
12/9/96	Notre Dame, Ind.	L	69-81
12/8/97	Madison, Wis.	L	77-89
11/22/00	Madison, Wis. #	W	83-56
12/4/03	Notre Dame, Ind.	W	82-64
12/4/05	Madison, Wis.	W	77-72
* - Brown	n PowerBar Tournament		
# – Coach	es vs. Cancer Challenge		
WISCO	<b>DNSIN-GREEN BA</b>	Y	
Series	tied 1-1		
Home:	<b>0-0, Away: 1-1, Neut</b>	ral: 0-0	
<u>Date</u>	Site		<u>Score</u>
12/4/87	Green Bay, Wis. *	L	65-69
1/25/95	Green Bay, Wis.	W	67-56
* – Phoen	ux Classic		
WISCO	<b>DNSIN-LACROSSE</b>	4	
Wiscon	sin-LaCrosse lead	s 1-0	
Home:	1-0, Away: 0-1, Neut	ral: 0-0	
Date	Site		Score
3/15/80		L	57-80
* – AIAW	National Tournament		
WISCO	<b>DNSIN-MILWAUKH</b>	<b>E</b>	
Notre D	Dame leads 1-0		
	1-0, Away: 0-0, Neut	ral: 0-0	
Date	Site		Score
1/28/95	Notre Dame, Ind.	W	98-50
WRIGH	HT STATE		
	-		
	Dame leads 2-0 1-0, Away: 1-0, Neut	ral: 0.0	
Date	Site		Score
1/7/95	Dayton, Ohio	W	76-41
1/19/95	Notre Dame, Ind.	W	67-48
XAVIE	R		
	Dame leads 20-3		
	8-2, Away: 10-1, Neu	tral: 2-0	
Date	Site		Score
1/7/84	Cincinnati, Ohio	W	85-68
2/25/84	Notre Dame, Ind.	W	91-77
2/9/85	Notre Dame, Ind.	W	107-61
3/9/85	Cincinnati, Ohio	W	78-50
2/8/86	Notre Dame, Ind.	W	104-57
3/6/86	Cincinnati, Ohio	W	76-43
1/26/89	Notre Dame, Ind.	W	66-52
2/25/89	Cincinnati, Ohio	W	69-56
1/25/90	Cincinnati, Ohio	W	92-59
2/26/90	Notre Dame, Ind.	W	85-61
1/29/91	Notre Dame, Ind.	W	74-50
3/2/91	Cincinnati, Ohio Notro Damo, Ind	W	69-53 66 69
1/7/92 2/6/92	Notre Dame, Ind. Cincinnati, Ohio	L L	66-69 86-104
3/14/92	Cincinnati, Ohio *	W	59-54
1/9/93	Cincinnati, Ohio	W	64-56
2/11/93	Notre Dame, Ind.	L	68-70
1/27/94	Notre Dame, Ind.	W	72-58
2/26/94	Cincinnati, Ohio	W	72-67
3/8/94	Indianapolis, Ind. *	W	72-63
1/5/95	Cincinnati, Ohio	W	72-63
3/1/95	Notre Dame, Ind.	W	86-73
3/9/95	DeKalb, Ill. *	W	83-52
* - MCC	Tournament		
YOUNG	GSTOWN STATE		
	Dame leads 1-0		
	0-0, Away: 0-0, Neut	ral: 1-0	
Date 12/20/00	<u>Site</u> Dhiladalahia Da *	117	Score
12/30/88	Philadelphia, Pa. *	W	61-50

## Series vs. Opponents

	Games	Won	<u>Lost</u>
Alaska-Anchorage	1	1	<u>1030</u>
Adrian	1	0	1
Alabama Alcorn State	4	1 1	$3 \\ 0$
Arizona	4	3	1
Arizona State	3	1	2
Arkansas State	1	1	0
Army Auburn	1	1 1	0
Augustana	1	1	0
Ball State	3	1	2
Boston College	15	10	5
Boston University Bowling Green	1 2	0 2	1
Bradley	1	1	0
Brigham Young	1	1	0
Brown	1 25	1 19	0 6
Butler Cedarville	23	19	0
Central Florida	1	1	ů 0
Central Michigan		0	1
Chicago Chicago Stata	1 2	1	0
Chicago State Cincinnati	2	2 2	0
Clark	1	1	0
Cleveland State	5	5	0
Colorado Colorado State	3 4	0 3	3
Concordia	4	3 1	0
Connecticut	23	4	19
Creighton	1	1	0
Davidson Dayton	1 28	1 22	0 6
Delaware	20	0	1
DePaul	25	10	15
Detroit	24	22	2
Duke Duquesne	5 2	4 2	1 0
East Carolina	2	2	0
Eastern Michigan	2	2	0
Evansville	19	18	1
Fairfield Florida International	1	1 1	0
Fordham	1	1	0
Franklin	1	0	1
Georgetown	<b>22</b> 2	<b>20</b> 2	<b>2</b> 0
George Washington Georgia	2	2	2
Georgia Tech	1	1	0
Goshen	6	6	0
Grace Greenville	2 1	2 1	0 0
Hawaii	1	0	1
Huntington	4	4	0
Idaho	1	0	1
Illinois Illinois-Chicago	5 11	1 9	4 2
Illinois State	3	2	1
Indiana	9	6	3
Indiana Tech	1	1	0
Iona Iowa	2 1	2 1	0 0
Iowa State	1	1	0
IPFW	3	3	0
James Madison	2	0	2
Kansas State Kent State	1	1 1	0 0
LaSalle	9	4	5
Liberty	2	2	0
LSU	3	1	2
Louisiana Tech <b>Louisville</b>	3 <b>4</b>	1 1	2 3
LJUIJVIIIC	*	Ĩ	9



Behind Karen Robinson's 16 points, Notre Dame won the 1990 Texaco-Hawk Classic with a 72-53 win over Saint Joseph's (Pa.) at the famed Palestra in Philadelphia.

Gas		Wom	Loct		lomoo	Wom	Loct
Loyola (III.)	<u>nes</u> 23	20	<u>Lost</u> 3	Saint Mary's (Ind.)	<b>iames</b> 10	<u>Won</u> 10	<u>LUSL</u> ()
Loyola (Md.)	23	20	0	San Diego	10	10	0
Loyola Marymount	1	1	0	San Diego State	1	0	1
Manchester	1	1	0	San Francisco	2	2	0
Marion	4	2	2	Santa Clara	1	0	1
Marquette	31	27	4	Seton Hall	18	14	4
Maryland	4	1	3	South Carolina	2	0	2
Massachusetts	1	1	õ	South Dakota	2	Ő	2
Memphis	1	1	Ő	South Florida	4	3	1
Miami (Fla.)	17	14	3	SIU-Edwardsville	1	1	0
Miami (Ohio)	5	1	4	SMU	2	1	1
Michigan	13	7	6	Spring Arbor	1	0	1
Michigan State	12	4	8	Stanford	2	0	2
Middle Tennessee	1	1	0	Syracuse	21	19	2
Minnesota	1	0	1	Taylor	2	2	0
Missouri	1	1	0	Temple	4	2	2
Missouri State*	2	2	0	Tennessee	17	0	17
Montana	1	0	1	Texas	2	1	1
Mount St. Joseph	2	2	0	Texas A&M	1	0	1
Mount St. Mary's	1	0	1	TCU	1	1	0
Nebraska	2	1	1	Texas State**	1	1	0
New Mexico	1	1	0	Texas Tech	3	1	2
North Carolina	2	2	0	Toledo	5	3	2
North Carolina State	1	1	0	UC Irvine	1	1	0
Northeast Missouri State	1	0	1	UCLA	12	4	8
Northern Illinois	13	8	5	UC Santa Barbara	2	2	0
Northwestern	3	2	1	Upper Iowa	1	1	0
Northwestern State	1	0	1	USC	8	7	1
Oakland	1	1	0	U.S. International	1	1	0
Ohio	1	1	0	Utah	2	2	0
Ohio State	2	1	1	Valparaiso	19	19	0
Oklahoma	1	0	1	Vanderbilt	3	2	1
Old Dominion	6	1	5	Villanova	21	13	8
Pacific	1	1	0	Vincennes	1	0	1
Pacific Lutheran	1	1	0	Virginia	2	0	2
Pennsylvania	1	1	0	Virginia Tech	6	5	1
Penn State	4	0	4	Washington	3	2	1
Pittsburgh	16	16	0	Western Michigan	8	8	0
Providence	14	14	0	West Virginia	15	14	1
Purdue	19	5	14	Wisconsin	7	5	2
Purdue-Calumet	2	2	0	Wisconsin-Green Bay	2	1	1
Rice	2	1	1	Wisconsin-LaCrosse	1	0	1
Richmond	1	1	0	Wisconsin-Milwaukee	1	1	0
Rutgers	22	9	13	Wright State	2	2	0
St. Ambrose	4	4	0	Xavier	23	20	3
St. Francis (III.)	3	2	1	Youngstown State	1	1	0
St. Francis (Ind.)	1	1	0	Totals	859	593	266
St. John's	16	15	1				
St. Joseph's (Ind.)	7	4	3	* - school formerly Southy			
Saint Joseph's (Pa.)	2	1	1	** - school formerly South			
Saint Louis	7	6	1	<b>boldface</b> indicates 2006-	J7 oppone	nt	
Saint Mary's (Calif.)	1	1	0				

## Honors & Awards

In both their junior and senior seasons (1996 and 1997), Katryna Gaither (left) and Beth Morgan (right) were selected to the Associated Press honorable mention All-America team.



Awarded to a Notre Dame	e senior student-athlete
who is most exemplary a	s a student and leader.
Krissi Davis	
Megan Duffy	
Lisa Kuhns	
Maggie Lally	
Carol Lally	
Kara Leary	
Ruth Riley	

#### Francis Patrick O'Connor Award

Sheila McMillen	
Coquese Washington	

## Academic All-America[®]

Icam Member	of the real	_
Ruth Riley		Ĺ

#### Academic All-America[®] Women's Basketball Team Member of the Year

#### Academic All-America® Team

Megan Duffy	
Maggie Lally	1980, 1981 (Second Team)
Shari Matvey	
Ruth Riley	
Mary Beth Schueth	1983 (Second Team)

#### Naismith Player of the Year

Ruth Riley ......2001

<b>Associated Press Player of the Year</b>	,
Ruth Riley20	)01

#### 

#### Naismith Coach of the Year

Muffet McGraw	2001
Muffet McGraw	2001



Sports Illustrated Player of a Ruth Riley	the Year
Ruth Riley	
Sports Illustrated for Wom Player of the Year	ien
Ruth Riley	
Sports Illustrated for Wom of the Year	
Muffet McGraw	
Frances Pomeroy Naismith	Award
Megan Duffy	2006

#### 

### United States Basketball Writers Association Freshman of the Year

#### United States Basketball Writers Association Women's Basketball Scholar-Athlete of the Year

Ruth Riley ......2000

#### Associated Press All-America Team

Jacqueline Batteast	
	2004 (Honorable Mention)
Megan Duffy 2005	, 2006 (Honorable Mention)
Katryna Gaither 1996	, 1997 (Honorable Mention)
Niele Ivey	2001 (Third Team)
Beth Morgan1996	, 1997 (Honorable Mention)
Alicia Ratay2000	, 2002 (Honorable Mention)
Ruth Riley	
	1999 (Third Team)

#### UPI All-America Team

Katryna Gaither ......1996 (Honorable Mention) Beth Morgan ......1996 (Honorable Mention)

#### KODAK/WBCA All-America Team

acqueline Batteast	
Ruth Riley	2001

#### KODAK/WBCA All-America Team Finalist (Honorable Mention All-America)

R

		-
Jacqueline Batteast	.2002,	2004
Megan Duffy		
Katryna Gaither		
Beth Morgan		
Ruth Riley		
Karen Robinson		

#### Basketball Times All-America Team


Jacqueline Batteast ......2004 (Fifth Team)

Successful Farming All-America	
Team	
heila McMillen	.1999

NCAA Final Four
Most Outstanding Player
Ruth Riley2001

## NCAA Final Four

All-Iournament leam	
Niele Ivey	2001
Ruth Riley	2001



Notre Dame has produced two BIG EAST Most Improved Player honorees, with Kelley Siemon the first Irish cager to win the award in 2001.

#### **NCAA Tournament Regional MVP**

Katryna Gaither	199	7 (East	Region)
Ruth Riley	.2001 (M	lidwest	Region)

#### NCAA Regional All-Tournament Team

Jacqueline Batteast	
Katryna Gaither	
Beth Morgan	
Alicia Ratay	
Ruth Riley	2001 (Midwest Region)
	2000 (Mideast Region)
Kelley Siemon	

#### National Women's Invitation All-Tournament Team

Katryna Gaither	1995
Karen Robinson	1991
Mary Gavin	1986
Trena Keys	1986

#### Preseason WNIT All-Tournament Team

Jacqueline Batteast (MVP)	
Megan Duffy	
Katryna Gaither	

#### **CBS/Chevrolet Player of the Game**

Katryna Gaither	
	(Jan. 4 vs. Ohio State)

#### WBCA/Robin Roberts Broadcasting Scholarship Award

<u>productions</u> periodicipation p	
Courtney LaVere20	006
<b>BIG EAST Player of the Year</b>	

Jacqueline Batteast	.2005
Ruth Riley	.2001

#### **BIG EAST Coach of the Year**

#### **BIG EAST Defensive** Player of the Year

I layer of the leaf	
Ruth Riley	1999, 2000, 2001

#### **BIG EAST Most Improved Player**

Megan Duffy	2004
Kelley Siemon	2001

#### **BIG EAST Rookie of the Year**

Jacqueline Batteast	2002
Alicia Ratay	

## BIG EAST Female Scholar-Athlete of the Year

## Ruth Riley ......2001

```
BIG EAST Women's Basketball
Scholar-Athlete of the Year
```

Megan Duffy	
Alicia Ratay	2003
Ruth Rilev	



Jacqueline Batteast became the second Notre Dame player ever selected as the BIG EAST Conference Player of the Year when she was honored following the 2004-05 season.

#### **BIG EAST All-Conference Team**

Jacqueline Batteast	
	2002, 2003 (Second Team)
Megan Duffy	
	2004 (Honorable Mention)
Katryna Gaither	
Niele Ivey	
	2000 (Second Team)
	1999 (Third Team)
Sheila McMillen	
Beth Morgan	
Alicia Ratay	2003 (Honorable Mention)
	2002 (First Team)
	2001 (Third Team)
Ruth Riley1	1999, 2000, 2001 (First Team)
Kelley Siemon	2001 (Honorable Mention)

#### **BIG EAST All-Freshman Team**

Charel Allen	2005
Jacqueline Batteast	2002
Courtney LaVere	2003
Alicia Ratay	2000
Ruth Riley	

#### **BIG EAST All-Tournament Team**

Megan Duffy	
Katryna Gaither	
Sheila McMillen	
Beth Morgan	
Ruth Riley	
Kelley Siemon	

#### **BIG EAST Player of the Week**

Jacqueline Batteast	
	2004 (Nov. 22, Dec. 20)
	2003 (Dec. 29)
Teresa Borton	
Melissa D'Amico	
Megan Duffy	
	2003 (Dec. 8)
Katryna Gaither	1997 (Nov. 25, Dec. 2, Jan. 13)
	1996 (Jan. 9 & 16)
Danielle Green	
Niele Ivey	
	1999 (Feb. 8)
	1998 (Nov. 16, Dec. 15)
Sheila McMillen	
Beth Morgan	
	1995 (Dec. 4)
Alicia Ratay	
	2002 (Feb. 18 & 25)
Ruth Riley	
	2000 (Feb. 21)
	1999 (Jan. 11, Feb. 1, Dec. 6)
	1998 (Dec. 28)
Valless Ciama an	

#### BIG EAST Rookie/Freshman of the Week

Charel Allen	
Jacqueline Batteast	2002 (Jan. 7 & 28, Feb. 11)
	2001 (Dec. 3, 10 & 17)
Diana Braendly	
Katy Flecky	
Ericka Haney	
Sherisha Hills	
Courtney LaVere	
Alicia Ratay200	0 (Jan. 10, Feb. 7, 14 & 21)
	1999 (Dec. 6 & 20)
Ruth Riley	
Lindsay Schrader	

#### **BIG EAST Weekly Honor Roll**

Megan Duffy	2005 (Nov. 28, Dec. 5, Dec. 19)
Courtney LaVere	
Lindsay Schrader	

| _____

# I R I S H

## Honors & Awards

#### **BIG EAST Academic All-Star Team**

DIG EAST Academic	All-Star lealli
Jeannine Augustin	
Jacqueline Batteast	
Diana Braendly	
Teresa Borton	2002, 2003, 2004, 2005
Megan Duffy	2003, 2004, 2005, 2006
Imani Dunbar	
Crystal Erwin	
Stacy Fields	
Katy Flecky	
Tulyah Gaines	
Breona Gray	
Danielle Green	
Monique Hernandez	
Kari Hutchinson	
Adrienne Jordan	
Jeneka Joyce	
Jill Krause	
Courtney LaVere	
Sheila McMillen	
Beth Morgan	
Mollie Peirick	
Carey Poor	
Susie Powers	
Alicia Ratay	2000, 2001, 2002, 2003
Ruth Riley	1998, 1999, 2000, 2001
Lindsay Schrader	
Le'Tania Severe	
Karen Swanson	2000, 2001, 2002, 2003
Amanda Tsipis	
Anne Weese	
Kelsey Wicks	



Second on Notre Dame's career rebounding list, Letitia Bowen was a two-time all-Midwestern Collegiate Conference selection in 1993 and 1994, helping the Irish win the MCC Tournament title and an automatic NCAA Tournament berth in '94.

_____



#### Midwestern Collegiate Conference Player of the Year

#### Midwestern Collegiate Conference Coach of the Year

Muffet McGraw.....1991

#### Midwestern Collegiate Conference Newcomer of the Year

#### Midwestern Collegiate Conference Tournament MVP

Krissi Davis	.1989, 1991
Margaret Nowlin	
Karen Robinson	

#### All-Midwestern Collegiate Conf. Team

Letitia Bowen	
	1993 (Second Team)
Krissi Davis	
	1990 (Second Team)
Katryna Gaither	
Sara Liebscher	
Beth Morgan	
Margaret Nowlin	
Karen Robinson	1989, 1990, 1991 (First Team)
Coquese Washington .	

#### Midwestern Collegiate Conference All-Newcomer Team

Stacy Fields	
Comalita Haysbert	
Michelle Marciniak	
Beth Morgan	
Kristin Knapp	
Mollie Peirick	
Coquese Washington	

Widely respected for her work ethic on the court, Teresa Borton was just as diligent in the classroom, becoming one of only five Notre Dame players to earn a place on the BIG EAST Academic All-Star Team four times.

#### Midwestern Collegiate Conference All-Tournament Team

Letitia Bowen	
Krissi Davis	
Beth Morgan	
Margaret Nowlin	
Sherri Orlosky	
Karen Robinson	

#### Midwestern Collegiate Conference Players of the Week

Letitia Bowen	
Krissi Davis	
	1990 (March 6)
Katryna Gaither	
Comalita Haysbert	
Michelle Marciniak	
Beth Morgan	
	1993 (Dec. 26)
Margaret Nowlin	
	1990 (Feb. 18)
Sherri Orlosky	
Karen Robinson	
	1990 (Jan. 28)
	1988 (Dec. 5)

#### North Star Conference Player of the Year

#### North Star Conference Coach of the Year

Mary DiStanislao	1985,	1986
Muffet McGraw		1988

#### **All-North Star Conference Team**

Sandy Botham	1986, 1987, 1988 (First Team)
	1985 (Second Team)
Heidi Bunek	
Mary Gavin	
	1986, 1988 (Second Team)
Mary Beth Schueth	
	1984 (Second Team)

1ND

### UNIVERSITY OF NOTRE DAME $_{\odot}$



The name Notre Dame has appeared prominently on the rosters of the USA Women's Basketball national team squads during the last decade.

Most recently, All-America point guard **Megan Duffy** ('06) played on the 2005 USA World University Games Team. Duffy was the starting point guard in all seven games for Team USA, averaging 6.1 points and 2.1 assists with a team-high .400 three-point percentage as the United States went a perfect 7-0 and won the gold medal.

In 2004, standout center **Ruth Riley** ('01) was a member of the U.S. Senior National Team that went undefeated and won the gold medal at the Athens Olympics. Riley averaged 3.4 points and 2.4 rebounds per

game with a .667 field goal percentage during the Games, seeing action in seven of Team USA's eight contests.

Riley thus became one of only six players in history to win a NCAA title (Notre Dame -2001), a WNBA championship (Detroit -2003 and 2006) and an Olympic gold medal (2004). She also capped off an unprecedented gold rush by Notre Dame alumnae in Athens, as former Irish student-athletes won four gold medals at the '04 Olympics.

Riley's Olympic stint was her third with the USA Women's Basketball program. As a member of the 1999 U.S. World University Games team, she was the third-leading scorer (10.3 ppg.) and second-leading rebounder (5.1 rpg.) as she helped her squad, coached by Penn State's Rene Portland, to a 4-2 record in capturing the silver medal. She scored in double figures in four of the six contests with her best game coming against South Africa when she had 16 points and nine rebounds, personal highs during the tournament. Riley also averaged 7.3 points and 5.3 rebounds at the Spanish International Tournament, a tuneup to the World University Games.

Following her freshman season, Riley was a dominant force as a member of the 1998 USA Women's Select Team. She helped the squad to a 7-1 record against teams from Puerto Rico, Poland and Spain during its 15day tour. The team was headed up by current Ole Miss head coach Carol Ross.

Riley was the team's second leading scorer (10.3 ppg.) and top rebounder (7.5 rpg.). She recorded two double-double performances as the Irish went 3-0 against Puerto Rico to open the tour. She had 12 points and 11 rebounds in the opening game,



Former Notre Dame All-American Ruth Riley (second from right) and her U.S. Olympic teammates celebrate their gold medal at the 2004 Athens Games.

and in the third and final contest versus Puerto Rico, Riley finished with 20 points and 10 rebounds. In the eight-game tour, Riley led the team in rebounding on four occasions.

Former class of 1997 standouts **Beth Morgan (Cunningham)** and **Katryna Gaither** also have been members of USA teams, competing in the summer of 1999. Both played on the U.S. Pan American Games team that won the bronze medal in Winnipeg, Manitoba, Canada.

Morgan played in all seven games during the Pan Am Games and averaged 5.1 points, while Gaither played in six contests and registered 1.2 points and 1.3 rebounds.

Morgan, Notre Dame's all-time leading scorer, was the first Irish player ever invited to a national team tryout in Colorado Springs, Colo., in June of 1996. The Bloomington, Ind., native earned a spot on the USA Women's Select Team, a special developmental squad designed by USA Basketball to help give elite college players additional international experience while improving the United States' talent pool.

After being named to the squad, Morgan and the squad remained in Colorado Springs to train and scrimmage with the 1996 USA Jones Cup Team against the Russian Olympic Team.

The BIG EAST Conference was well-represented on that '96 Select team as Connecticut mentor Geno Auriemma served as head coach, while former Seton Hall forward Dana Wynne also earned a spot on the 15-player roster.

In the summer of '97, Morgan and Gaither, who ended her Irish career as the second alltime leading scorer and rebounder in school history, were named to the USA Women's World Championship Qualifying Team. The team, coached by current Auburn head coach and 2000 U.S. Olympic mentor Nell Fortner, captured the silver medal at the World Championship Qualifying Tournament in Sao Paulo, Brazil.

Prior to the Qualifying Tournament, the squad made a three-game sweep of the Canadian National Team and won both of its contests against the German National Team. The squad posted a 4-1 record and finished first at the Grand Prix of Slovakia in Myjvava, Slovakia, and went undefeated posting a 3-0 mark with victories over Lithuania, Germany and Italy to win the Super Cup tournament in Bremen, Germany.

## **Irish And Team USA**

#### MEGAN DUFFY

2005 - World University Games Team*

#### **KATRYNA GAITHER**

1997 - World Championship Qualifying Team**1999 - Pan Am Games Team***

#### **BETH MORGAN**

1996 - USA Basketball Select Team

- 1997 World Championship Qualifying Team**
- 1997 World University Games Team*
- 1999 Pan Am Games Team***

#### **RUTH RILEY**

1998 - USA Basketball Select Team

- 1999 World University Games Team**
- 2004 Senior National (Olympic) Team*

* - won gold medal

** - won silver medal *** - won bronze medal

## Fighting Irish Travel

Besides being one of the most consistently successful programs in the nation, the Irish also are one of the most well-traveled. Since joining the BIG EAST Conference in 1995-96, the team has played in 62 different cities located in 30 states and the District of Columbia, spanning more than 5,000 miles and six time zones. All along the way, the Irish have traveled in comfort, flying chartered aircraft to and from virtually all road sites, allowing student-athletes to miss only a bare minimum of class time.

In addition, Notre Dame takes advantage of an NCAA rule allowing teams to take a foreign exhibition tour once every four years. In the summer of 2002, the Irish crossed the Atlantic for a 12-day trip to Italy, Monaco and France, during which they hit the court against some of Europe's top club teams. Notre Dame went 3-1 on its trip, which was the first foreign tour in program history. The Irish already are scheduled for another international adventure in May 2007, with Spain the tentative destination.

Below is a list of the cities and states Notre Dame has visited during the past decade, with opponents and/or events in parentheses. Upcoming 2006-07 stops are indicated in **bold type**:

#### ARIZONA

Tempe (Arizona State) Tucson (Arizona)

#### CALIFORNIA

Fresno (NCAA Tournament) Los Angeles (USC) San Francisco (San Francisco) Santa Barbara (UC Santa Barbara) Westwood (UCLA)

**COLORADO** Boulder (Colorado, WBCA Classic) Denver (NCAA Tournament) Fort Collins (Colorado State)

**CONNECTICUT** Hartford (Connecticut, BIG EAST Championship, NCAA Tournament) Storrs (Connecticut, BIG EAST Championship)

**DISTRICT OF COLUMBIA** Washington (Georgetown)

FLORIDA Coral Gables (Miami) Lake Buena Vista (Honda Elite 4 Classic) Miami (Florida International) Tampa (South Florida)

#### **GEORGIA**

Atlanta (Georgia Tech, Comfort Inn Downtown Classic)



In May 2007, Notre Dame is scheduled to embark on a 10-day tour of Spain, highlighted by a stop in the historic city of Seville.

HAWAII Kailua-Kona (Kona Women's Basketball Classic)

ILLINOIS Champaign (Illinois) Chicago (DePaul) DeKalb (Northern Illinois)

#### INDIANA

Bloomington (Indiana) Indianapolis (Butler, Tennessee) **Valparaiso (Valparaiso)** West Lafayette (Purdue, NCAA Tournament)

IOWA Iowa City (Iowa)

KANSAS Manhattan (Kansas State, NCAA Tournament)

**KENTUCKY** Louisville (Louisville)

LOUISIANA Baton Rouge (LSU, NCAA Tournament) Ruston (Preseason WNIT)

MASSACHUSETTS Boston (Boston College)

#### MICHIGAN

Ann Arbor (Michigan) East Lansing (Michigan State) Grand Rapids (Women's College Basketball Showcase) Kalamazoo (Western Michigan)

MISSOURI

St. Louis (NCAA Final Four)

**NEVADA** Las Vegas (Duel in the Desert)

#### **NEW JERSEY**

New Brunswick (Rutgers, BIG EAST Championship) South Orange (Seton Hall)

**NEW YORK** New York City (St. John's) Syracuse (Syracuse)

NORTH CAROLINA Durham (Duke)

#### OHIO

Bowling Green (Bowling Green) Cincinnati (Cincinnati, NCAA Final Four) Columbus (Ohio State) Dayton (Dayton, NCAA Tournament) Toledo (Toledo)

PENNSYLVANIA

Philadelphia (Villanova) Pittsburgh (Pittsburgh) University Park (Penn State)

**RHODE ISLAND** Providence (Providence)

**SOUTH CAROLINA** Columbia (NCAA Tournament)

TENNESSEE Knoxville (Tennessee, NCAA Tournament) Memphis (NCAA Tournament)

**TEXAS** Austin (Texas, NCAA Tournament) Houston (Rice) Lubbock (Texas Tech, NCAA Tournament)

VIRGINIA Blacksburg (Virginia Tech) Richmond (Wachovia Women's Basketball Invitational)

**WASHINGTON** Seattle (Washington)

**WEST VIRGINIA** Morgantown (West Virginia)

WISCONSIN Madison (Wisconsin, Coaches vs. Cancer Challenge) Milwaukee (Marquette)

## UNIVERSITY OF NOTRE DAME $_{\odot}$

I R I S