BELLARMI	NE FAST FACTS
Name:	Bellarmine University
Location:	Louisville, KY
Founded:	1950
Enrollment:	3,331 (Fall 2019)
President:	Dr. Susan M. Donovan
Athletic Director:	Scott Wiegandt
Nickname:	Knights
Colors:	Scarlet and Silver
Affiliation:	NCAA Division II*
Conference:	Great Lakes Valley*
Home Arena:	Knights Hall
Capacity:	2,196
Sports Info. Dir.	John Spugnardi
Sports Info Phone	502-272-8078 (o)
	502-905-0922 (c)
* Bellarmine joining	ASUN conference and
going DI beginning i	in 2020-21. (see page 11.)

2	010 20 Ballarmina Mania	Dookotholl
10/29	019-20 Bellarmine Men's I @ Louisville (exh)	L 75-65
11/7	@ Notre Dame (exh)	7 PM
11/8	Northwood	8 PM
11/9	Saginaw Valley	8 PM
11/13	KY Wesleyan	7 PM
11/20	@ Lindenwood	TBA
11/27	Spring Hill	3 PM
12/3	@ Indianapolis	7:30 PM
12/15	Mount St. Joseph	3 PM
12/18	@ Christian Brothers	ТВА
1/2	IL-Springfield	8 PM
1/4	Lewis	3:15 PM
1/9	@ McKendree	8:30 PM
1/11	@ Southern Indiana	8:30 PM
1/16	MO-St. Louis	8 PM
1/18	@ Lindenwood	4:15 PM
1/20	Indianapolis	8 PM
1/23	SW Baptist	8 PM
1/25	Drury	3:15 PM
1/30	@ IL-Springfield	8:30 PM
2/1	@ Lewis	4:15 PM
2/6	@ William Jewell	8:30 PM
2/8	@ Rockhurst	4:15 PM
2/13	Truman ST	8 PM
2/15	Quincy	3:15 PM
2/20	@ Missouri S&T	8:30 PM
2/22	@ Maryville	4:15 PM
2/27	Southern Indiana	8 PM
2/29	McKendree	3:15 PM

# BELLARMINE KNIGHTS BASKETBALL

Nov. 1, 2019 • 7 p.m. • South Bend, Ind. • Joyce Center Bellarmine University Knights (2018-19: 28-5, 14-4 GLVC) vs.

University of Notre Dame (2018-19: 14-19, 3-15 ACC)

#### **SERIES HISTORY:**

Reg Season: 12/3/58--ND 87, Bell 55; 12/1/61--ND 71, Bell 52 Exhibition: 11/6/06--ND 85, Bell 57

BE	LLA	RMINE PRO	BABLE STARTE	RS				3-19 ST ROM E	
Pos.		Player	Hometown	High School (Previous)	Ht.	CI.	Pts.	Rbs.	Ast.
F	0	Ethan Claycomb	Vincennes, Ind.	Lincoln (Indiana State)	6-7	Jr.	1.4	0.6	0.5
F	5	Chris Palombizio	Chesterton, Ind.	Chesterton (Oakland U.)	6-7	Sr.	1.7	0.9	0.3
G	1	Juston Betz	New Albany, Ind.	Providence	6-2	So.	0.5	0.5	0.6
G	31	Parker Chitty	Columbus, Ind.	Columbus East (Eastern Ky.)	6-2	Jr.	3.0	1.1	2.1
F	32	Pedro Bradshaw	Russellville, Ky.	Russellville (Eastern Ky.)	6-7	So.	2.4*	1.8*	0.4*
0FF	THE	BENCH							
G	2	Alec Pfriem	Cincinnati, Ohio	Moeller	6-5	Fr.			
F	4	Ben Weyer	Ft. Thomas, Ky.	Newport Central Catholic	6-7	Sr.	11.5	4.9	1.2
G	10	Garrett Tipton	Columbus, Ohio	Bishop Harley	6-5	Fr.			
F	11	Alex Cook	Louisville, Ky.	Male	6-7	Sr.	9.6	3.9	0.8
G	13	Dylan Penn	Evansville, Ind.	Reitz Memorial	6-3	So.	3.6	1.1	0.9
G	22	Bash Wieland	Cincinnati, Ohio	Lakota East	6-4	Fr.			
G	23	Cobe Penny	Lawrenceburg, Ky.	Anderson County	6-0	So.	3.2	1.2	0.4
G	25	CJ Fleming	Cincinnati, Ohio	LaSalle	6-0	Jr.	6.9	1.4	1.2
F	30	Nick Thelen	Edgewood, Ky.	Covington Catholic	6-8	Fr.			
(	33	Baylor Younker	Knoxville, Tenn.	Grace Christian Academy	6-10	Fr.			
G	34	Drew Comer	Greensburg, Ind.	Greensburg	6-4	Fr.			
COAC	CH: So	ott Davenport, 15th	season (344-101, 77%)						
Assis	tants	: Beau Braden, Doug	Davenport Volunteer a	ssistants: Al Davis, Austin Ga	lloway				

# GAME NOTES: Bellarmine vs. Notre Dame

**Heavy Praise:** In the Street & Smith's 2019-20 Preseason Yearbook, BU's Ben Weyer was named as a 2nd Team All-American.

**Milestone Watch**: Two of BU's seniors are well within reach of entering Bellarmine's 1,000 point club. Ben Weyer needs just 149 points, and Alex Cook is 192 shy of the mark. Weyer and Cook would become the 40th and 41st players to score 1,000 points.

Milestone Watch (Part 2): Bellarmine Coach Scott Davenport is just two wins shy of tying the school record set by Bellarmine Hall of Famer Joe Reibel for most wins by a men's basketball coach with 346.

Notre Dame-Bellarmine connections: In basketball terms, the most significant connection is former Notre Dame Head Coach John MacLeod (1991-99), who is a 1959 graduate of Bellarmine and played for the Knights. In fact, he lettered in three sports

at BU (basketball, baseball, track). Also of note, Bellarmine's second president, Dr. Joseph J. McGowan, was a Notre Dame grad.

**BU Sharpshooters:** Bellarmine has ranked in the NCAA's top 10 in field goal percentage every year since 2008:

Year	Rank	FG %	Record
2019	1st	54.5%	28-5
2018	2nd*	53.0%	29-3
2017	1st	53.5 %	32-3
2016	3rd	51.2 %	23-7
2015	1st	53.5 %	31-4
2014	1st	52.9 %	23-8
2013	6th	50.5 %	24-8
2012	1st	54.2 %	29-4
2011	1st	52.1 %	33-2
2010	9th	50.1 %	23-9
2009	4th	50.7 %	26-7
2008	4th	51.3 %	17-11
* Essentially	tie for 1st, m	argin just .0002	257 of a point

# 2019-20 Bellarmine Knights Men's Basketball

NO.	NAME	YR.	POS.	HT.	WT.	HOMETOWN	HIGH SCHOOL (PREVIOUS)	Pronunciation
0	Ethan Claycomb	Jr.	F	6-7	205	Vincennes, IN	Lincoln (Indiana State)	
1	Juston Betz	R-So.	G	6-3	190	New Albany, IN	Providence	
2	Alec Pfriem	Fr.	G	6-5	205	Cincinnati, OH	Moeller	FREEM
4	Ben Weyer	Sr.	F	6-7	220	Ft. Thomas, KY	Newport Central Catholic	WIRE
5	Chris Palombizio	Sr.	F	6-7	210	Chesterton, IN	Chesterton (Oakland)	PAL-um-BEE-zee-oh
10	Garrett Tipton	Fr.	G	6-5	190	Columbus, OH	Bishop Hartley	
11	Alex Cook	Sr.	F	6-7	210	Louisville, KY	Male	
13	Dylan Penn	So.	G	6-3	185	Evansville, IN	Reitz Memorial	
22	Bash Wieland	Fr.	G	6-4	205	Cincinnati, OH	Lakota East	WE-land
23	Cobe Penny	So.	G	6-0	190	Lawrenceburg, KY	Anderson County	COE-bee
25	CJ Fleming	Jr.	G	6-0	180	Cincinnati, OH	LaSalle	
30	Nick Thelen	Fr.	F	6-8	205	Edgewood, KY	Covington Catholic	Thee-luhn
31	Parker Chitty	Sr.	G	6-2	170	Columbus, IN	Columbus East (Eastern Ky.)	
32	Pedro Bradshaw	So.	G	6-7	180	Russellville, KY	Russellville (Eastern Kentucky)	
33	Baylor Younker	Fr.	С	6-10	215	Knoxville, TN	Grace Christian Academy	YONK-er
34	Drew Comer	Fr.	G	6-4	185	Greensburg, IN	Greensburg	

HEAD COACH: Scott Davenport, 15th season

ASSISTANT COACHES: Beau Braden, Doug Davenport, Al Davis, Austin Galloway

DII Bulletin Preseason Top 25

Nova Southeastern

NW Missouri St.

UC San Diego

So. Nazarene

Valdosta St.

TEAM TRAINER: Brad Bluestone

SPORTS PERFORMANCE: Steve Hartman

TEAM PASTOR: Fr. Dale Cieslik

MANAGERS: Sheldan Christmas, Garrett Inman, Harry Moberly, Matt Simon, Zane Powers

# PRESEASON POLLS/RANKINGS

1.

2.

#### NABC Coaches Poll 1. Northwest Missouri State 2. Nova Southeastern (Fla.) 2. 3. Bellarmine (Ky.) 3. 4. West Liberty (W.Va.) 5. UC San Diego 6. 7. 8. 9. 10 11. 12 13 14 15

6. Lincoln Memorial (Tenn.)	6.	West Liberty
7. West Texas A&M	7.	Bellarmine
8. Queens (N.C.)	8.	Northern State
9. Southern Nazarene (Okla.)	9.	Lincoln Memorial
10. Missouri Southern	10.	Augusta
11. Indiana (Pa.)	11.	Indiana (Pa.)
12. Valdosta State (Ga.)	12.	West Texas A&M
13. Augusta (Ga.)	13.	Bentley
14. Colorado School of Mines	14.	Jefferson
15. Northern State (S.D.)	15.	Colorado Mines
16. Alabama Huntsville	16.	Ashland
17. Findlay (Ohio)	17.	Queens (NC)
18. Southern Indiana	18.	Christian Brothers
19. Ashland (Ohio)	19.	Missouri Southern
20. St. Edward's (Texas)	20.	Southern Indiana
21. Saint Anselm (N.H.)	21.	Morehouse
22. Daemen (N.Y.)	22.	Findlay
23. Concordia (Calif.)	23.	Bridgeport
24. Tarleton State (Texas)	24.	Seattle Pacific
25. Morehouse (Ga.)	25.	Slippery Rock

7. 8. 9. 10. 11. 12. 13. 14. 15. 16. 17. 18. 19. 20. 21. 22. 23.	Nova Southeastern West Texas A&M Missouri Southern Queens (NC) Tarleton State Lincoln Memorial St. Edwards Alabama-Huntsville Findlay Davenport Indiana (Pa.) Southern Nazarene Azusa Pacific USC Aiken Colorado School of Mines Concoridia (CA) Lewis Ashland Catawba Florida Southern Daemen UC San Diego
--	---

NCAA.com DII Preseason Top 25

**Bellarmine** 

West Liberty

Northwest Missouri State

#### Street & Smith's DII Preseason Top 10 NW Missouri State 2. Nova Southeastern Bellarmine 4. Missouri Southern 5. Tarleton State Lincoln Memorial 6. 7. West Liberty Azusa Pacific

#### Poll

9. 10.	Alabama-Huntsville Concordia-Irvine
<b>201</b> 1 2 3 4 5 6 7 8 9 10 11	9-20 GLVC Preseason P Bellarmine Southern Indiana Indianapolis Drury Lewis Rockhurst Missouri-St. Louis Truman State McKendree Lindenwood Illinois Springfield
12 13 14	Maryville Southwest Baptist Quincv
14	QUILICY

William Jewell Missouri S&T



# O ETHAN CLAYCOMB

Junior

6-7• Forward

Vincennes, IN

Lincoln H.S. (Indana State U.)

Major: Accounting

Parents: Shelly and Kevin Claycomb

#### **Player Notes:**

- > Redshirted as true freshman, then played first season at Indiana State (2017-18).
- > Academic All-GLVC selection (2019)

#### **Fun Fact:**

> Also played on high school golf team, and still carries a single-digit handicap.



# ALEG PERIEM

Freshman

6-5 • Guard

Cincinnati, OH

Moeller H.S.

Major: Business Administration Parents: Holly and

**Bob Pfriem** 

#### **Player Notes:**

- > Averaged 15 points, 7 rebounds and 4 assists a game as HS senior.
- > Named 2nd Team All-State, 1st Team All-District, and 1st Team All-City.

#### **Fun Fact:**

Helped lead Moeller High School to back-to-back state titles in Ohio with the 2018-19 team going 29-0.



# JUSTON BETZ

Sophomore

6-2 • Guard

New Albany, IN

Providence H.S.

Maior: Accounting


Parents: David and Rose Betz

#### **Player Notes:**

- > Redshirted as a freshman (junior academically)
- > Academic All-GLVC selection (2018, 2019)

#### **Fun Facts:**

> Younger brother of former Bellarmine track and field athlete Maryashley Betz and is cousin to former Bellarmine volleyball player Jacquie Hornung. (Also a distant cousin to Notre Dame Heisman Trorphy winner and NFL Hall of Famer Paul Hornung.)





Senior

6-7 • Forward

Ft. Thomas, KY

Newport Central Catholic H.S.

Major: Sports Administration

Parents: Joe and Kim Weyer

#### **Player Notes:**

- > Preseason 2nd Team All-American (Street & Smith's, 2019-20)
- > 3x Academic All-GLVC Selection
- > 2016-17 GLVC All-Freshman Team

#### **Fun Facts:**

- > Winner of the KABC Larry Conley Ultimate Teammate Award at the 2016 Kentucky High School "Sweet 16."
- > Named to Kentucky All Star Team.
- > Came in at 230 pounds, but lost 20 pounds before starting collegiate career.



### 5 CHRIS PALOMBIZIO

Senior

6-7 • Forward

Chesterton, IN

Chesterton H.S. (Oakland U.)

Major: Psychology

Parents: Dan and Cheryl Palombizio

#### **Player Notes:**

- > 2x first team all-state selection in high school
- > Played first two years at Oakland University

#### **Fun Fact:**

> Father, Dan, played professional basketball in the NBA and overseas and collegiately for Ball State and Purdue.



# GARRETT TIPTON

Freshman

6-5 • Guard

Columbus, OH

Bishop Hartley H.S.

Major: Business Administration

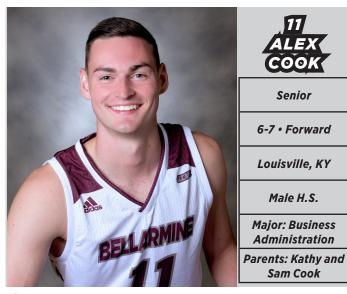
Parents: Gary and Jenny Tipton

#### **Player Notes:**

>Redshirted last season.

#### **Fun Fact:**

> Has family ties to two Major League Baseball players. Tipton's uncle Jeff Shaw was a relief pitcher for 13 years in the big leagues, and Jeff's son (Tipton's cousin), Travis, is currently in "the show." Last season, he was the starting third baseman for the Milwaukee Brewers.



#### **Player Notes:**

- > 2016-17 GLVC All-Freshman Team
- > 2017-18 GLVC All-Tournament Team

#### **Fun Facts:**

- > Was the featured player on an ESPN No. 1 Play of the Day when his desperation shot from beyond midcourt gave his Male Bulldogs a victory over district rival St. Xavier.
- > Member of 2015-16 Kentucky All-Star Team.
- > Has extensive shoe collection (wears size 16).



#### 13 DYLAN PENN

Sophomore

6-3 • Guard

Evansville, IN

Reitz Memorial H.S.

Major: Chemistry

Parent: Erica Penn

#### **Player Notes:**

> Virtually ambidextrous will shoot and pass with either hand. A natural lefty, Penn made a shot of approximately 95 feet after practice earlier this season throwing overhanded with his right hand from the opposite baseline.

#### **Fun Facts:**

> Former high school teammate of Bellarmine All-American and current German professional Adam Eberhard > Placed first in Indiana H.S. sectional and seventh in the state in the 400m as a senior



# 22 BASH WIELAND

Freshman

6-4 • Guard

Cincinnati, OH

Lakota East H.S.

Major: Business Administration

Parents: Doc and Brande Wieland

#### **Player Notes:**

> Named Conference and District 15 (Ohio) Player of the Year after averaging 19.5 points, 4.5 rebounds and 2.0 assists a game.

#### **Fun Fact:**

> Also played baseball in high school (pitcher).



# 23 COBE PENNY

Sophomore

6-0 • Guard

Lawrenceburg, KY

Anderson County

Major: Criminal Justice

Parent: Stephanie Penny

#### **Player Notes:**

- > 2018 Honorable Mention All-State as a HS senior
- > Member of 2018 Kentucky All-Star Team
- > Anderson County High School all time-leading scorer (Passed his brother, CJ, and former Kentucky Wildcat Jimmy Dan Conner)

#### **Fun Facts:**

> Brother, CJ, played collegiate basketball at Asbury University



#### 25 CJ FLEMING

Junior

6-0 • Guard

Cincinnati, OH

LaSalle H.S.

Major: Education

Parents: Dan and Melissa Fleming

#### **Player Notes:**

- > 2017-18 GLVC All-Freshman Team
- > 2x Academic All-GLVC selection

#### **Fun Facts:**

- > Father, Dan, was high school coach.
- > Became interested in going to school at Bellarmine after attending an NCAA Regional game in Knights Hall when his brother, Ryan, played for Northern Kentucky.



# 30 NICK THELEN

Freshman

6-8 • Forward

Edgewood, KY

Covington Catholic

Major: Business Administration

Parents: Ashley and Jon Thelen

#### **Player Notes:**

> Played for Covington Catholic High School, which won the 2018 state championship

#### **Fun Fact:**

> Older brother Jake was an All-American at Bellarmine, currently on the coaching staff at the University of Georgia.



# DARKER CHITTY

Senior

6-2 • Guard

Cincinnati, IN

Columbus East H.S.

Major: Communication

Parents: Brent and Kris Chitty

#### **Player Notes:**

> 2017-18 GLVC All-Defensive Team

#### **Fun Facts:**

- > Grew up in Evansville, Indiana and was childhood friends with former Bellarmine All-American Adam Eberhard.
- > Father, Brent, was high school head coach at Columbus East



# 33 BAYLOR YOUNKER

Freshman

6-10 · Center

Knoxville, TN

Grace Christian Academy

Major: Mathematics

Parents: Jenna Johnson and Joel Younker


#### **Player Notes:**

> Redshirted last season.

#### **Fun Facts:**

> Mother is a gold medal-winning Olympic swimmer (1984 Los Angeles). She won three total medals: Two golds (4x100-meter freestyle relay and 4×100-meter medley relay) and a a silver (100-meter butterfly).

>High school coach was Brandon Clifford, who played for the Knights (and Coach Davenport) in 2007 season.



# 32 PEDRO BRADSHAW

Sophomore

6-7 • Guard

Russellville, KY

Russellville H.S.

Major: Communication Parents: Ricky Rogers and Virginia Bradshaw

#### **Player Notes:**

> Played the 2018-19 season at Eastern Kentucky University after beginning his collegiate career at Belmont (Tenn.) > Played all five positions at Russellville High School, where he was a Kentucky Mr. Basketball finalist and named first-team All-State. Finished as the high school's all-time leading scorer (1,938 points) and rebounder (1,169).

#### **Fun Fact:**

> Goes by "Pedro" after grandfather randomly nicknamed him as a young child.



# 34 DREW/ COMER

Freshman

6-4 • Guard

Greensburg, IN

Greensburg

Major: Accounting

Parents: Kurt and Heather Comer

#### **Player Notes:**

> Helped lead perennial Indiana high school powerhouse Greensburg to a 24-2 record as a senior, being named the team's most valuable player after averaging 17.7 points, 3.2 rebounds and 2.4 assists. Also named honorambel mention All-State by the Indianapolis Star.

#### **Fun Fact:**

> Father also was a college basketball player, competing for Eastern Illinois.

#### 2019–20 Bellarmine Basketball • Single Game Highs (returning players only)

#### Juston Betz

Points: 3, Martin Methodist -- 12/29/18; Indianapolis -- 2/21/19 Rebounds: 2, Quincy -- 1/10/19; Martin Methodist -- 12/29/18 Assists: 2, Missouri S&T -- 01/26/19; Quincy -- 1/10/19;

Steals: 1, at Ky. Wesleyan -- 11/14/18

FG made: 1, Martin Methodist -- 12/29/18; Indianapolis -- 2/21/19 FG attempts: 2, Quincy -- 1/10/19; Christian Brothers -- 12/8/18 3FG made: 1, Martin Methodist -- 12/29/18; Indianapolis -- 2/21/19

3FG attempts: 2, Quincy -- 1/10/19

FT made: 1, Missouri S&T -- 01/26/19; Barry -- 12/18/18 FT attempts: 2, Missouri S&T -- 01/26/19; Barry -- 12/18/18

#### Chitty, Parker

Points: 13, vs Northwood -- 11/11/17 Rebounds: 5, Illinois Springfield -- 02/03/18 Assists: 7, Martin Methodist -- 12/29/18 Steals: 3, Maryville -- 01/04/18; Midway -- 12/9/17

Blocks: 2, Lindenwood -- 11/28/18

FG made: 5, vs Northwood -- 11/11/17 FG attempts: 9, vs Northwood -- 11/11/17

3FG made: 3, at Rockhurst -- 02/15/18; vs Truman State (Mo.) 3FG attempts: 6, Missouri S&T -- 01/20/18; Lewis -- 12/2/17

FT made: 5, Northern Michigan -- 12/19/18 FT attempts: 8, Northern Michigan -- 12/19/18

#### Ethan Claycomb

Points: 7, Quincy -- 1/10/19 Rebounds: 3, Quincy -- 1/10/19 Assists: 3, McKendree -- 2/16/19

Steals: 1, at William Jewell -- 01/17/19; at III. Springfield -- 03/02/19;

Blocks: 1, at McKendree -- 02/28/19 FG made: 3, Quincy -- 1/10/19 FG attempts: 5, Quincy -- 1/10/19 3FG made: 1, Martin Methodist -- 12/29/18

3FG attempts: 2, Quincy -- 1/10/19; Martin Methodist -- 12/29/18 FT made: 1, Quincy -- 1/10/19; Martin Methodist -- 12/29/18

FT attempts: 2, Quincy -- 1/10/19

#### Alex Cook

Points: 24, at William Jewell -- 01/17/19; at Truman -- 02/17/18

Rebounds: 11, vs Ulndy -- 03/03/18

Assists: 4. 5 times

Steals: 4. vs Rockhurst -- 03/07/19

Blocks: 4 [t-6th], at McKendree -- 02/03/18; FG made: 9, at William Jewell -- 01/17/19

FG attempts: 12, Indianapolis -- 2/21/19

3FG made: 2, 6 times

3FG attempts: 5, at Truman -- 02/17/18 FT made: 9, vs William Jewell -- 03/02/18 FT attempts: 10, vs William Jewell -- 03/02/18

#### CJ Fleming

Points: 14, Wisconsin-Parkside -- 12/7/17 Rebounds: 6, Truman State -- 01/12/19

Assists: 4, Quincy -- 1/10/19

Steals: 6 [t-2nd], at McKendree -- 02/03/18; at McKendree

Blocks: 1. 6 times

FG made: 5, Indiana Southeast -- 11/15/17; Wisconsin-Parkside -- 1

FG attempts: 9, vs Southern Indiana -- 3/19/19 3FG made: 4, Wisconsin-Parkside -- 12/7/17 3FG attempts: 9, vs Southern Indiana -- 3/19/19

FT made: 6, at Indianapolis -- 02/09/19; vs Saginaw Valley

FT attempts: 6, 4 times

#### Chris Palombizio

Points: 6, Quincy -- 1/10/19

Rebounds: 4, Missouri S&T -- 01/26/19 Assists: 2, Indianapolis -- 2/21/19 Steals: 2, McKendree -- 2/16/19 FG made: 3, Quincy -- 1/10/19 FG attempts: 6, Quincy -- 1/10/19 3FG made: 1, vs Walsh -- 3/16/19

3FG attempts: 1, at William Jewell -- 01/17/19; Quincy -- 1/10/19; vs Walsh

FT made: 1, McKendree -- 2/16/19 FT attempts: 3, McKendree -- 2/16/19

#### Dylan Penn

Points: 13, Quincy -- 1/10/19

Rebounds: 5, Martin Methodist -- 12/29/18

Assists: 3, 5 times

Steals: 3, Quincy -- 1/10/19

FG made: 6, Quincy -- 1/10/19; Indianapolis -- 2/21/19

FG attempts: 10, Indianapolis -- 2/21/19 3FG made: 1, McKendree -- 2/16/19

3FG attempts: 1, 10 times

FT made: 6, Illinois Springfield -- 2/14/19 FT attempts: 6, Illinois Springfield -- 2/14/19

#### Cobe Penny

Points: 9, Martin Methodist -- 12/29/18

Rebounds: 3, at McKendree -- 02/28/19; Martin Methodist -- 12/29/18 Assists: 2, Martin Methodist -- 12/29/18; McKendree -- 2/16/19

Steals: 2, Martin Methodist -- 12/29/18

Blocks: 1, Missouri S&T -- 01/26/19; Quincy -- 1/10/19; Barry -- 12/18/18 FG made: 3, Martin Methodist -- 12/29/18; McKendree -- 2/16/19; vs Walsh

FG attempts: 4, Martin Methodist -- 12/29/18; McKendree -- 2/16/19 3FG made: 1, Martin Methodist -- 12/29/18; Christian Brothers -- 12/8/18;

3FG attempts: 2, Martin Methodist -- 12/29/18

FT made: 2, at III. Springfield -- 03/02/19; Martin Methodist -- 12/29/18 FT attempts: 2, at III. Springfield -- 03/02/19; Martin Methodist -- 12/29/18

#### Ben Weyer

Points: 26, McKendree -- 2/16/19

Rebounds: 10, Lindenwood -- 11/28/18; Northern Michigan -- 12/19/18;

Assists: 4, Missouri S&T -- 01/20/18

Steals: 3, at Southern Indiana -- 12/01/18; Midway -- 12/9/17

Blocks: 3, vs UIndy -- 03/03/18; vs Mines -- 03/22/17

FG made: 10, McKendree -- 2/16/19 FG attempts: 14, McKendree -- 2/16/19

3FG made: 5 [t-7th], 5 times

3FG attempts: 11 [t-2nd], Illinois Springfield -- 2/14/19

FT made: 6, Southern Indiana -- 02/02/19; Illinois Springfield -- 2/14/19 FT attempts: 6, Southern Indiana -- 02/02/19; Illinois Springfield -- 2/14/19

# **Head Coach - Scott Davenport**



On April 29, 2005, Scott Davenport became the 11th coach in Bellarmine University men's basketball history, and in six years took BU all the way to the top by leading the Knights to the 2011 NCAA Division II Tournament national championship. For his efforts, he was named national Coach of the Year by two different organizations: the National Association of Basketball Coaches and the Division II Bulletin.

Bellarmine remains one of the premier programs in Division Il under Davenport, who boasts a career record of 344-101 through the 2018-19 season and ranks third nationally among

active Division II coaches with a winning percentage of better than 77 percent.

# COLLEGIATE HEAD COACHING RECORD

2018-19	Bellarmine	28-5
<i>2017-18</i>	Bellarmine	29-3
2016-17	Bellarmine	32-4
2015-16	Bellarmine	23-7
2014-15	Bellarmine	31-4
2013-14	Bellarmine	<i>23-</i> 8
2012-13	Bellarmine	24-8
2011-12	Bellarmine	29-4
2010-11	Bellarmine	<i>33-2</i>
2009-10	Bellarmine	23-9
2008-09	Bellarmine	26-7
<i>2007-08</i>	Bellarmine	<i>17-11</i>
2006-07	Bellarmine	12-15
2005-06	Bellarmine	14-14

Career Record: 344-101 (77%)

Taking over a program that had made the NCAA tournament field just nine times in the history of the program that dates back to 1950, Davenport has now led the Knights to 11 consecutive NCAA appearances and has accumulated a 26-10 record in tournament play for an incredible 72.2 winning percentage. Davenport has guided the Knights to four Final Four appearances with the last coming in 2016-17.

Davenport also has transformed Knights Hall into one of the top home court advantages in Division II basketball. In the decade spanning 2009 to 2019, the Knights boasted a 152-9 record at Knights Hall, winning 67 in a row during one stretch.

The 2019 Knights won Bellarmine's third-straight Great Lakes Valley Conference Tournament crown, and during his 14 years at Bellarmine, five players have been named to All-America squads, 33 have been named to All-GLVC teams while three have earned conference Player of the Year accolades, three were named Defensive Player of the Year, and another player was named GLVC Freshman of the Year and National Player of the Year. Davenport is a 4-time GLVC Coach of the Year.

Prior to coming to Bellarmine, Davenport served nine years as an assistant coach at the University of Louisville under national championship-winning Hall of Fame coaches Denny Crum and Rick Pitino. He also served a year as an assistant coach on Mike Pollio's staff at Virginia Commonwealth where he coached alongside future Kentucky coach Tubby Smith.

Before heading to Louisville, Davenport spent 10 seasons as the head coach at Ballard High School, where he won a state championship in 1988 and coached two future NBA players in DeJuan Wheat and Allan Houston.

Away from basketball, Davenport is a tireless community advocate and motivational speaker. Davenport is involved with several organizations, including Kids Center Pediatric Therapy, Down Syndrome of Louisville, Backside Learning Center of Churchill Downs, Family Scholar House, Little Sisters of the Poor, Kids Cancer Alliance, Dreams with Wings, Mark Lehmann Foundation, LMPD Foundation, various veterans organizations and the Jefferson County School System. In 2019 he was named the inaugural winner of the "John Asher Spirit Award"

A Louisville native with undergraduate and graduate degrees from the University of Louisville, Davenport and his wife, Sharon, have two sons, Russ and Doug. Coach Davenport also became a grandfather in 2018, as Russ and his wife, Ashley, welcomed a daughter (Wren Elisabeth).

#### ASSISTANT COACHES

#### **Beau Braden**

A native of Louisville, Braden played basketball at DeSales High School before going on to Centre College where he was a four-year player and two-time team captain. His coaching resume includes stops

at Georgetown, St. Catharine, Morehead, and the University of Tennessee.

#### Doug Davenport

Coach Davenport's son, Doug is a 2010 BU graduate and was a guard for the Knights. Upon graduation, he served on the coaching staff at Xavier before joining the Louisville staff (2013-15) and serving as an assistant at Eastern Kentucky for the 2016 season.



Overall record: 28-5 Conf: 14-4 Home: 13-2 Away: 9-2 Neutral: 6-1

As	Total 3-Poir	t F-Throw	Rebounds			
1				dg a t	o blk stl	pts avg
22 Corbett, Chivarsky, 31-30 817 26,4152-291 82 36-100 36 41-59 69 33 182 215 6.9 50 1 39 32 22 29 381 12.3   4 Weyer, Ben 32-37 27832.31135-261 5152-140 37 47-56 88 83 37 119 156 4.9 62 0 2 85 46 15 24 316 9.6   4 Uenkins, Tyler 33-33 789 23.9 88 1-12.3   4 Jenkins, Tyler 33-33 789 23.9 88 1-12.3   4 Jenkins, Tyler 33-33 789 23.9 88 1-12.3   5 Fenny, Cobe 13-0 80 6.2 17-20 54 14-35   5 Fenny, Cobe 13-0 80 6.2 17-20 77 3-6 6.5 5-5 10-5 10-5 10-3 10-3 5 4 8 12 9 14 16 185 6.4   5 Fenny, Cobe 13-0 80 6.2 17-20 77 3-6 6.5 5-5 10-0 2 13 15 12 11 0 5 6 3 3 4 2 3 2   10 Chitty, Parker 33-0 526 15-9 29-74 39 13-41 31 29-42 69 9 27 36 1.1 0 5 6 3 3 4 2 3 2   11 Chitty, Parker 33-0 526 15-9 29-74 39 13-41 31 29-42 69 9 27 36 1.1 0 0 5 6 3 3 4 2 3 2   12 Chitty, Parker 33-0 526 15-9 29-74 39 13-41 31 29-42 69 9 27 36 1.1 0 0 5 6 6 3 0 4 2 3 2   13 Chitty, Parker 33-0 526 15-9 29-74 39 13-41 31 29-42 69 9 27 36 1.1 0 0 5 6 6 3 0 42 3 2   14 Chitty, Parker 33-0 526 15-9 29-74 39 13-41 31 29-42 69 9 27 36 1.1 0 0 5 6 6 3 0 42 3 2   15 Chitty, Parker 33-0 526 15-9 29-74 39 13-41 31 29-42 69 9 27 36 1.1 0 0 5 6 6 3 0 42 3 2   15 Chitty, Parker 33-0 526 15-9 29-74 39 13-41 31 29-42 69 9 27 36 1.1 0 0 5 6 6 3 0 42 3 2   15 Chitty, Parker 33-0 526 15-9 29-74 39 13-41 31 29-42 69 9 27 36 1.1 0 0 5 6 6 3 0 3 2 2 0 1 7   15 Hunter, Skyler 21-0 128 6.1 13-37 35 4-21 19 4-4 1000 8 17 25 3 8 11 0.9 11 0 0 5 6 6 3 0 3 2 2 0 1 7   15 Hunter, Skyler 21-0 128 6.1 13-37 35 4-21 19 4-4 1000 8 17 25 3 8 11 0.9 11 0 0 5 6 6 3 0 0 0 0 0 0 0 0 0 0 0 0 0 0 0 0 0						
04 Weyer, Ben 32-32 738 23.1135-261 51 52-140 37 47-56 8.3 37 119 156 4.9 62 0 39 26 17 27 369 11.5 11 Cook, Alex 33-6 628 18.913-179 8.6 31 4-31 4.5 76.88 86 28 102 130 3.9 60 0 28 54 152 24 31 6 9.6 14 Lepkins, Tyler 33-33 789 23.9 88-169 52 28-72 38 46-74 62 10 40 50 1.5 70 1 88 55 47 250 7.6 25 Fleming, CJ 33-4 776 23.5 861 33 51 46-98 46 454-99 11 0 35 45 1.4 51 0 39 22 4 33 227 6.9 12 Remser, Daniel 29-29 707 24.4 65-120 54 14-35 40 41-46 89 17 58 75 2.6 84 4 81 29 14 16 185 6.4 16 19 10 10 20-27 74 6 25 31 1.1 31 0 .5 6 2 2 0 7 10 3 .6 6 19 10 20 10 20 10 10 20-27 74 6 25 31 1.1 31 0 .5 6 6 3 3 42 3.2 10 10 10 10 20-27 74 6 25 31 1.1 31 0 .5 6 6 3 3 42 3.2 10 10 10 10 10 10 20 10 10 10 10 10 10 10 10 10 10 10 10 10			3 182 215 6.9 50		2 22 29	381 12.3
14 Jenkins, Tyler   33-33   789   23   98   169   52   29   77   25   76   68   55   4   77   250   76   76   25   Fleming, CJ   33   477   62   56   61   30   22   42   32   277   69   12   88   85   42   77   250   76   12   28   27		.37 47-56 .83 3	7 119 156 4.9 62	0 39 2	6 17 27	369 11.5
25 Fleming, GJ 33-4 77623,5 68-133 51 46-98 46 45-49 9.1 10 35 45 1.4 51 0 39 22 4 33 227 6.9 12 Ramser, Daniel 29-9 70724 46 65-102 54 11-5 40 41-46 89 17 58 75 2.6 84 4 81 29 14 16 185 6.4 30 Penn, Dylan 29-0 260 9.0 41-68 60 1-10 10 20-27 7.4 6 25 31 1.1 31 0 26 22 0 7 103 3.6 15 Penny, Cohe 1-30 80 6.2 17-22 77 3.6 50 5-5 1000 2 13 15 1.2 11 0 5 6 3 3 42 3.2 16 Chitty, Parker 33-0 62515.9 29-74 39 13-41 31 29-42 6.9 9 27 36 1.1 31 0 0 26 22 0 7 103 3.6 10 10 10 10 10 10 10 10 10 10 10 10 10	11 Cook, Alex 33-6 623 18.9113-178 .63 14-31	.45 76-88 .86 2	8 102 130 3.9 60	0 28 5	4 15 24	316 9.6
12 Ramser, Daniel 29-29 70724 4 65-120 54 14-35 40 41-46 89 17 58 75 2 6 84 4 81 29 14 16 185 6.4 30 Penn, Dylan 29-0 260 9.0 41-66 86 1-10 10 20-27 74 6.2 53 11 1.1 81 0.2 62 22 0 71 70 3 6 15 Penny, Cobe 13-0 80 6.2 17-22 77 3-6 5.0 5-5 1000 2 13 15 1.2 11 0 2 6 6 3 3 42 3 2 3 1 Chitty, Parker 33-0 \$52159 29-74 39 13-41 31 29-42 89 9 27 36 1.1 60 0 70 42 4 24 100 3.0 10 Palombizlo, Chris 12-0 49 4.1 9-18 50 1-3 3.3 1-4 25 3 8 11 0.9 11 0 4 6 0 2 20 1.7 23 Hunter, Skyler 21-0 128 6.1 13-37 35 4-21 19 4-4 1000 8 17 25 1.2 9 0 2 3 1 2 34 1.6 40 Claycomb, Chan 14-0 75 54 6.14 57 1-6 1.6 2-3 6.6 5 3 8 0.6 7 0 7 0 10 13 10 2 4 8 1.0 2 2 2 1.7 24 8 12 1.0 10 10 10 10 10 10 10 10 10 10 10 10 10	14 Jenkins, Tyler 33-33 789 23.9 88-169 .52 28-72	.38 46-74 .62 1	0 40 50 1.5 70	1 88 5	5 4 27	250 7.6
30 Penn, Dylan	25 Fleming, CJ 33-4 776 23.5 68-133 .51 46-98	.46 45-49 .91 1	0 35 45 1.4 51	0 39 2	2 4 33	227 6.9
15 Penny, Cobe   13-0   80 62   17-22   77   3-6   50   5-5   1000   2   13   15   12   11   00   0   5   6   3   3   42   3.2     15 Chitty, Parker   33-0   525   15-9   297-4   39   13-4   31   294-2   69   9   27   36   1.1   60   0   70   42   42   4100   00     16 Claycomb, Ethan   14-0   75   54   8-14   57   16   16   2-3   66   5   3   8   16   10   0   0   0   2   3   1   2   34   1.6     16 Claycomb, Ethan   14-0   75   54   8-14   57   16   16   2-3   66   5   3   8   0.6   0   0   1   2   3   1   2   34   1.6     17 Claycomb, Ethan   14-0   75   54   8-14   57   16   16   2-3   66   5   3   8   0.6   0   0   1   2   3   1   2   34   1.6     18 Claycomb, Ethan   14-0   75   54   8-14   57   16   16   2-3   66   5   3   8   0.6   0   0   1   2   3   1   2   34   1.6     18 Claycomb, Ethan   14-0   75   54   8-14   57   56   16   2-3   66   5   3   8   0.6   0   0   3   2   0   3   2   0   3   1   0   1     28 Betz, Juston   17-0   64   3.8   6-9   66   0-0   00   1-2   50   4   3   7   0   5   6   0   10   2   0   1   8   0     Team   30   6650   795-172   42278-803   37516-649   79   239   809   104 31   8550   6   591   379   106227   264   80.2     Doponents	12 Ramser, Daniel 29-29 707 24.4 65-120 .54 14-35	.40 41-46 .89 1	7 58 75 2.6 84	4 81 2	9 14 16	185 6.4
11 Chitty, Parker 33-0 52516-9 29-74	30 Penn, Dylan 29-0 260 9.0 41-68 .60 1-10	.10 20-27 .74	6 25 31 1.1 31	0 26 2	2 0 7	103 3.6
10 Palombizio, Chris   12-0   49   41   9-18   50   1-3   33   1-4   25   3   8   11   0.9   11   0   4   6   0   2   20   1.7						
23 Hunter, Skyler   21-0   128 6.1   13-37   35 4-21   19 4-4   1000   8   17 25   1.2   9 0   2   3   1 2   34   1.4   14   15 5   4   10   75   16   16   2-3   66   5   3   8   10   7   0   7   0   1   3   9   1.4   32   Schurfranz, Willie   15-0   54   3.6   6-9   66   0-0   0.0   1-2   5.0   4   3   7   0.5   4   0   3   2   0   3   13   0.9   24   8   24   24   25   25   40   2-4   5.0   1   7   8   0.5   6   0   10   2   0   1   8   0.5   1   0   1   0   0   1   0   0   1   0   0		.31 29-42 .69	9 27 36 1.1 60	0 70 4	2 4 24	100 3.0
10   10   10   10   10   10   10   10						
22 Schurfranz, Willie 15-0 54 3.6 6.9 66 0-0 00 1-2 50 4 3 7 0.5 4 0 3 2 0 3 13 0.9 24 Betz, Juston 17-0 64 3.8 2-7 .28 2-5 .40 2-4 .50 1 7 8 0.5 6 0 10 2 0 1 8 0.5  Team  Total	== ::=::, =:: <b>/</b> :=: =: - :== -:: := -: :== :=:					
Team	•					
Team	•					
Total	24 Betz, Juston 17-0 64 3.8 2-7 .28 2-5					8 0.5
Description						
TEAM STATISTICS						
SCORING   2648   2120   11/09/18   at Saginaw Valley   W   73-62   251	Opponents 33 6650 725-172 .42278-803	.34392-528 .74 25	66 612 868 26.3 627	14 385 48	1 53 186	212 64.2
SCORING   2648   2120   11/09/18   at Saginaw Valley   W   73-62   251	TEAM STATISTICS DELL ODD	Data Onn	onont.		Scoro	Λ ++
Points per game 80.2 64.2 11/10/18 vs Northwood W 88-77 73 Scoring margin +16.0 - 11/14/18 at Ky. Wesleyan W 83-57 1678 FIELD GOALS-ATT 949-1742 725-1723 11/24/18 WAYNE STATE W 81-61 1647 Field goal pct .545 .421 11/28/18 LINDENWOOD W 74-60 1529 3 POINT FG-ATT 234-633 278-803 12/01/18 at Southern Indiana W 92-80 2172 3-point FG pct .370 .346 12/81/8 CHRISTIAN BROTHERS W 87-52 1584 3-pt FG made per gam 7.1 8.4 12/18/18 BARRY W 90-67 1829 FREE THROWS-ATT 516-649 392-528 12/19/18 NORTHERN MICHIGAN W 84-75 1429 Free throw pct .795 .742 12/29/18 MARTIN METHODIST W 105-62 1163 F-Throws made per ga 15.6 11.9 01/03/19 at Missouri-St. Louis W 66-53 401 REBOUNDS 1048 686 01/10/5/19 at Maryville (MO) Wot 89-83 339 Rebounds per game 31.8 26.3 11/10/19 QUINCY W 99-58 2042 Rebounding margin +5.5 - 01/12/19 TRUMAN STATE W 70-51 1831 ASSISTS 591 385 01/17/19 at William Jewell W 85-65 412 Assist per game 11.5 14.6 01/26/19 MISSOURI SET W 82-71 250 TURNOVERS 379 481 01/24/19 DRURY UNIVERSITY W 81-59 1841 Turnover margin +3.1 - 02/20/219 SOUTHERN INDIANA L 76-80 2196 Assist/furnover ratio 1.6 0.8 2/7/19 at Lewis L 69-78 3170 Steals per game 6.9 5.6 2/14/19 ILLINOS SPRINGFIELD W 73-65 1622 BLOCKS 106 53 2 13954 2/2/19 INDIANAPOLIS W 96-66 1982 ATTENDANCE 26532 13954 2/2/19 INDIANAPOLIS W 97-59 725 SCOE by Periods 1st 2nd OT Totals Policy of Totals 9501155 15 2120 3/16/19 vs Walsh W 81-61 427 3/17/19 vs Finidlay W 74-59 473						
Scoring margin						
FIELD GOALS-ATT   949-1742   725-1723   11/24/18   WAYNE STATE   W   81-61   1647   1648   1649						
Field goal pct						
3 POINT FG-ATT   234-633   278-803   12/01/18   at Southern Indiana   W   92-80   2172   3-point FG pct   370   346   12/8/18   CHISTIAN BROTHERS   W   87-52   1584   3-pt FG made per gam   7.1   8.4   12/18/18   BARRY   W   90-67   1829   FREE THROWS-ATT   516-649   392-528   12/19/18   NORTHERN MICHIGAN   W   84-75   1429   Free throw pct   7.95   7.42   12/29/18   MARTIN METHODIST   W   105-62   1163   F-Throws made per ga   15.6   11.9   0.10/03/19   at Missouri-St. Louis   W   66-53   401   REBOUNDS   1048   868   0.10/05/19   at Maryville (MO)   W   89-83   339   Rebounds per game   31.8   26.3   1.1/10/19   QUINCY   W   99-58   2042   Rebounding margin   +5.5   0.1/12/19   TRUMAN STATE   W   70-51   1831   ASSISTS   5.91   385   0.1/17/19   at Rockhurst   W   85-65   412   Assists per game   17.9   11.7   0.1/19/19   at Rockhurst   W   82-71   250   TURNOVERS   379   481   0.1/24/19   DRURY UNIVERSITY   W   81-59   1841   Turnover per game   11.5   4.6   0.1/26/19   MISSOURIS & W   91-60   1883   Turnover margin   +3.1   0.2/02/19   SOUTHERN INDIANA   L   76-80   2196   Assist/turnover ratio   1.6   0.8   2/7/19   at Lewis   L   61-65   572   572   572   572   572   574   572   574						
3-point FG pct						
3-pt FG made per gam 7.1 8.4 12/18/18 BARRY W 90-67 1329 FREE THROWS-ATT 516-649 392-528 12/19/18 NORTHERN MICHIGAN W 84-75 1429 Free throw pct .795 .742 12/29/18 MARTIN METHODIST W 105-62 1163 F-Throws made per ga 15.6 11.9 .01/03/19 at Missouri-St. Louis W 66-53 401 REBOUNDS 1048 868 .01/05/19 at Maryville (MO) Wot 89-83 339 Rebounds per game 31.8 26.3 .1/10/19 QUINCY W 99-58 2042 Rebounding margin +5.501/12/19 RUMNAN STATE W 70-551 1831 ASSISTS 591 385 .01/17/19 at William Jewell W 85-65 412 Assists per game 17.9 11.7 .01/19/19 at Rockhurst W 82-71 250 TURNOVERS 379 481 .01/24/19 DRURY UNIVERSITY W 81-59 1841 Turnovers per game 11.5 14.6 .01/26/19 MISSOURI S&T W 91-60 1883 Turnover margin +3.102/02/19 SOUTHERN INDIANA L 76-80 2196 Assist/furnover ratio 1.6 0.8 .2/7/19 at Lewis L 61-65 572 STEALS 227 186 .02/09/19 at Indianapolis L 69-78 3170 Steals per game 6.9 5.6 .2/14/19 ILLINOIS SPRINGFIELD W 73-65 1622 BLOCKS 106 53 .2/16/19 MCKENDREE W 95-74 1849 ATTENDANCE 26532 13954 .2/21/19 INDIANAPOLIS W 96-66 1982 ATTENDANCE 1st 2nd OT Totals 93/07/19 vs Rockhurst Wot 75-64 259 Score by Periods 1st 2nd OT Totals 93/07/19 vs Rockhurst Wot 75-64 259 Score by Periods 1st 2nd OT Totals 93/10/19 vs Southern Indiana W 67-61 497 93/10/19 vs Findlay W 74-59 473						
FRÈE THROWS-ATT 516-649 392-528						
Free throw pct				77.7		
F-Throws made per ga						
REBOUNDS         1048         868         • 01/05/19         at Maryville (MO)         wot         89-83         339           Rebounds per game         31.8         26.3         • 1/10/19         QUINCY         W         99-58         2042           Rebounding margin         +5.5         -         • 01/12/19         TRUMAN STATE         W         70-51         1831           ASSISTS         591         385         • 01/17/19         at William Jewell         W         85-65         412           Assists per game         17.9         11.7         • 01/19/19         at Rockhurst         W         82-71         250           TURNOVERS         379         481         • 01/26/19         DRURY UNIVERSITY         W         81-59         1841           Turnover per game         11.5         14.6         • 01/26/19         MISSOURI S&T         W         91-60         1883           Turnover margin         +3.1         -         • 02/02/19         SOUTHERN INDIANA         L         76-80         2196           Assist/turnover ratio         1.6         0.8         2/17/19         at Lewis         L         61-65         572           STEALS         227         186         • 02/09/19 <td></td> <td></td> <td></td> <td></td> <td></td> <td></td>						
Rebounds per game         31.8         26.3         1/10/19         QUINCY         W         99-58         2042           Rebounding margin         +5.5         -         01/12/19         TRUMAN STATE         W         70-51         1831           ASSISTS         591         385         01/17/19         at William Jewell         W         85-65         412           Assists per game         17.9         11.7         01/19/19         at Rockhurst         W         82-71         250           TURNOVERS         379         481         01/24/19         DRURY UNIVERSITY         W         81-59         1841           Turnover margin         +3.1         -         02/02/19         MISSOURI S&T         W         91-60         1883           Turnover margin         +3.1         -         02/02/19         SOUTHERN INDIANA         L         76-80         2196           Assist/turnover ratio         1.6         0.8         21/19         SOUTHERN INDIANA         L         61-65         572           STEALS         227         186         02/09/19         at Lewis         L         61-65         572           Steals per game         6.9         5.6         21/4/19         ILLINOIS						
Rebounding margin	Rebounds per game 31.8 26.3					
ASSISTS 591 385 • 01/17/19 at William Jewell W 85-65 412 Assists per game 17.9 11.7 • 01/19/19 at Rockhurst W 82-71 250 TURNOVERS 379 481 • 01/24/19 DRURY UNIVERSITY W 81-59 1841 Turnovers per game 11.5 14.6 • 01/26/19 MISSOURI S&T W 91-60 1883 Turnover margin +3.1 - 02/02/19 SOUTHERN INDIANA L 76-80 2196 Assist/turnover ratio 1.6 0.8 21/7/19 at Lewis L 61-65 572 STEALS 227 186 02/09/19 at Indianapolis L 69-78 3170 Steals per game 6.9 5.6 21/41/19 ILLINOIS SPRINGFIELD W 73-65 1622 BLOCKS 106 53 21/16/19 MCKENDREE W 95-74 1849 Blocks per game 3.2 1.6 22/11/19 INDIANAPOLIS W 96-66 1982 ATTENDANCE 26532 13954 22/23/19 LEWIS UNIVERSITY L 62-63 2105 Home games-Avg/Gam 15-1769 11-978 02/28/19 at McKendree W 75-48 785 Neutral site-Avg/Game - 7-457 03/02/19 at III. Springfield W 90-59 725  Score by Periods 1st 2nd OT Totals Deponents 9501155 15 2120 31/16/19 vs Walsh W 81-61 427 3/17/19 vs Findlay W 74-59 473						
Assists per game						
TURNOVERS         379         481         • 01/24/19         DRURY UNIVERSITY         W         81-59         1841           Turnover per game         11.5         14.6         • 01/26/19         MISSOURI S&T         W         91-60         1883           Turnover margin         +3.1         -         • 02/02/19         SOUTHERN INDIANA         L         76-80         2196           Assist/turnover ratio         1.6         0.8         • 2/7/19         at Lewis         L         61-65         572           STEALS         227         186         • 02/09/19         at Indianapolis         L         69-78         3170           Steals per game         6.9         5.6         • 2/14/19         ILLINOIS SPRINGFIELD         W         73-65         1622           BLOCKS         106         53         • 2/16/19         MCKENDREE         W         95-74         1849           Blocks per game         3.2         1.6         • 2/21/19         INDIANAPOLIS         W         96-66         1982           ATTENDANCE         26532         13954         • 2/23/19         LEWIS UNIVERSITY         L         62-63         2105           Home games-Avg/Gam         15-1769         11-978         03	Assists per game 17.9 11.7					
Turnovers per game         11.5         14.6         • 01/26/19         MISSOURIS&T         W         91-60         1883           Turnover margin         +3.1         -         • 02/02/19         SOUTHERN INDIANA         L         76-80         2196           Assist/turnover ratio         1.6         0.8         • 2/7/19         at Lewis         L         61-65         572           STEALS         227         186         • 02/09/19         at Indianapolis         L         69-78         3170           Steals per game         6.9         5.6         • 2/14/19         ILLINOIS SPRINGFIELD         W         73-65         1622           BLOCKS         106         53         • 2/16/19         MCKENDREE         W         95-74         1849           Blocks per game         3.2         1.6         • 2/21/19         INDIANAPOLIS         W         96-66         1982           ATTENDANCE         26532         13954         • 2/23/19         LEWIS UNIVERSITY         L         62-63         2105           Home games-Avg/Gam         15-1769         11-978         • 02/28/19         at McKendree         W         75-48         785           Neutral site-Avg/Game         -         7-457	TURNOVERS 379 481			W	81-59	
Turnover margin +3.1 - 02/02/19 SOUTHERN INDIANA L 76-80 2196 Assist/turnover ratio 1.6 0.8 - 2/7/19 at Lewis L 61-65 572 STEALS 227 186 - 02/09/19 at Indianapolis L 69-78 3170 Steals per game 6.9 5.6 - 2/14/19 ILLINOIS SPRINGFIELD W 73-65 1622 BLOCKS 106 53 - 2/16/19 MCKENDREE W 95-74 1849 Blocks per game 3.2 1.6 - 2/21/19 INDIANAPOLIS W 96-66 1982 ATTENDANCE 26532 13954 - 2/23/19 LEWIS UNIVERSITY L 62-63 2105 Home games-Avg/Gam 15-1769 11-978	Turnovers per game 11.5 14.6			W	91-60	
Assist/turnover ratio         1.6         0.8         2/7/19         at Lewis         L         61-65         572           STEALS         227         186         02/09/19         at Indianapolis         L         69-78         3170           Steals per game         6.9         5.6         2/14/19         ILLINOIS SPRINGFIELD         W         73-65         1622           BLOCKS         106         53         2/16/19         MCKENDREE         W         95-74         1849           Blocks per game         3.2         1.6         2/21/19         INDIANAPOLIS         W         96-66         1982           ATTENDANCE         26532         13954         2/23/19         LEWIS UNIVERSITY         L         62-63         2105           Home games-Avg/Gam         15-1769         11-978         02/28/19         at McKendree         W         75-48         785           Neutral site-Avg/Game         -         7-457         03/02/19         at III. Springfield         W         90-59         725           Score by Periods         1st 2nd OT Totals         03/09/19         vs Southern Indiana         W         67-61         497           Bellarmine         12851331         32         2648	Turnover margin +3.1 -			L		
STEALS         227         186         * 02/09/19         at Indianapolis         L         69-78         3170           Steals per game         6.9         5.6         * 2/14/19         ILLINOIS SPRINGFIELD         W         73-65         1622           BLOCKS         106         53         * 2/16/19         MCKENDREE         W         95-74         1849           Blocks per game         3.2         1.6         * 2/21/19         INDIANAPOLIS         W         96-66         1982           ATTENDANCE         26532         13954         * 2/23/19         LEWIS UNIVERSITY         L         62-63         2105           Home games-Avg/Gam         15-1769         11-978         * 02/28/19         at McKendree         W         75-48         785           Neutral site-Avg/Game         - 7-457         * 03/02/19         at III. Springfield         W         90-59         725           Score by Periods         1st 2nd OT Totals         03/09/19         vs Southern Indiana         W         67-61         497           Bellarmine         12851331         32         2648         03/10/19         vs Drury         W         65-48         753           Opponents         9501155         15         212				L	61-65	
BLOCKS         106         53         * 2/16/19         MCKENDREE         W         95-74         1849           Blocks per game         3.2         1.6         * 2/21/19         INDIANAPOLIS         W         96-66         1982           ATTENDANCE         26532         13954         * 2/23/19         LEWIS UNIVERSITY         L         62-63         2105           Home games-Avg/Gam         15-1769         11-978         * 02/28/19         at McKendree         W         75-48         785           Neutral site-Avg/Game         - 7-457         * 03/02/19         at III. Springfield         W         90-59         725           03/07/19         vs Rockhurst         Wot         75-64         259           Score by Periods         1st 2nd OT Totals         03/09/19         vs Southern Indiana         W         67-61         497           Bellarmine         12851331         32         2648         03/10/19         vs Drury         W         65-48         753           Opponents         9501155         15         2120         3/16/19         vs Walsh         W         81-61         427           3/17/19         vs Findlay         W         74-59         473				L		
Blocks per game 3.2 1.6 * 2/21/19 INDIANAPOLIS W 96-66 1982 ATTENDANCE 26532 13954 * 2/23/19 LEWIS UNIVERSITY L 62-63 2105 Home games-Avg/Gam 15-1769 11-978 * 02/28/19 at McKendree W 75-48 785 Neutral site-Avg/Game - 7-457 * 03/02/19 at III. Springfield W 90-59 725 03/07/19 vs Rockhurst Wot 75-64 259 Score by Periods 1st 2nd OT Totals Bellarmine 12851331 32 2648 03/10/19 vs Drury W 65-48 753 Opponents 9501155 15 2120 3/16/19 vs Walsh W 81-61 427 3/17/19 vs Findlay W 74-59 473		* 2/14/19 ILLII	NOIS SPRINGFIELD	W	73-65	1622
ATTENDANCE 26532 13954 * 2/23/19 LEWIS UNIVERSITY L 62-63 2105 Home games-Avg/Gam 15-1769 11-978 * 02/28/19 at McKendree W 75-48 785 Neutral site-Avg/Game - 7-457 * 03/02/19 at III. Springfield W 90-59 725 03/07/19 vs Rockhurst Wot 75-64 259 Score by Periods 1st 2nd OT Totals 03/09/19 vs Southern Indiana W 67-61 497 Bellarmine 12851331 32 2648 03/10/19 vs Drury W 65-48 753 Opponents 9501155 15 2120 3/16/19 vs Walsh W 81-61 427 3/17/19 vs Findlay W 74-59 473		* 2/16/19 MCF	KENDREE	W	95-74	1849
ATTENDANCE 26532 13954				W	96-66	
Neutral site-Avg/Game       -       7-457       * 03/02/19 at III. Springfield       W       90-59 725         Score by Periods       1st 2nd OT Totals       03/07/19 vs Rockhurst       Wot 75-64 259         Bellarmine       12851331 32 2648       03/09/19 vs Southern Indiana       W 67-61 497         Opponents       9501155 15 2120       3/16/19 vs Walsh W 81-61 427         3/17/19 vs Findlay       W 74-59 473				L		
Neutral site-Avg/Game         -         7-457         * 03/02/19 at III. Springfield         w         90-59 725           Score by Periods         1st 2nd OT Totals         03/07/19 vs Rockhurst         wt 75-64 259           Bellarmine         12851331 32 2648 03/10/19 vs Drury         03/10/19 vs Drury         w 65-48 753           Opponents         9501155 15 2120 3/17/19 vs Findlay         w 74-59 473			cKendree	W		
Score by Periods         1st 2nd OT Totals         03/07/19 vs Rockhurst 03/09/19 vs Southern Indiana         Wot Work 07-64 www. 67-61 497         259 ws Southern Indiana           Bellarmine Opponents         12851331 32 2648 03/10/19 vs Drury www. 65-48 753         03/10/19 vs Walsh www. 81-61 427         W 81-61 427           Opponents 09501155 15 2120 0473         3/17/19 vs Findlay www. 74-59 473	Neutral site-Avg/Game - 7-457	* 03/02/19 at III	l. Springfield	W		
Score by Periods         1st 2nd OT Totals         03/09/19         vs Southern Indiana         w         67-61         497           Bellarmine         12851331         32         2648         03/10/19         vs Drury         w         65-48         753           Opponents         9501155         15         2120         3/16/19         vs Walsh         w         81-61         427           3/17/19         vs Findlay         w         74-59         473				Wot		259
Opponents 9501155 15 2120 3/16/19 vs Walsh w 81-61 427 3/17/19 vs Findlay w 74-59 473		03/09/19 vs S	outhern Indiana	W		497
3/17/19 vs Findlay w 74-59 473		03/10/19 vs D	rury	W	65-48	753
	Opponents 9501155 15 2120			W		
3/19/19 vs Southern Indiana ∟ 69-76 717				W		
		3/19/19 vs S	outhern Indiana	L	69-76	717

<sup>\* -</sup> Conference game

# Bellarmine vs. Louisville Oct. 29, 2019

					5 – .	Bella Bella 10/29/1	Dindal basketball box 500fe - Hinal Bellarmine at Louisville 10/29/19 KFC Yurl Center, Louisville	e at	Loui	SVIII o								Game I	Game Duration: 750
1						Ħ	2019-20 Men's Basketbal	ven's t	askett	E S					Ö	cials:	Officials: Bert Smith. James Breeding. Gred Ev	res Breedin	Geo Ev
Bellamine - 65		æ	Record: 0-0	9															,
			FG	3Ъ	ㅂ	Reb	Rebounds Fouls	S	sino		TD 07 20 01	Ç	1	Blocks	_		Shooti	Shooting By Period	poju
NO, Name	2	Ē	Ψ	ΜA	M-A	я В	R TOT		문		ą.	2	<u>-</u>	88	<u>.</u>	ŀ	1st FG%	11-26	42.3%
4 Ben Weyer	F 29:21	-	5-12	3-7	2-2	0	5	5	7	15	7	0	-	_	0	3	3PT%		40.0%
11 Alex Cook	F 33:23		5-10	1-2	9-10	_	8	-	7	20	7	4	0	_	·	-10	% E	9-10	%06
13 Dylan Penn	G 27:09	60	2-6	0-0	2-4	<b>~</b>	-	4	4	12	-	4	0	0	0	-13	2nd FG%	10-21	47.6%
25 CJ Fleming	G 30:42	:42	2.7	1-5	0-0	0	0	4	-	2	0	_	-	_	0	7	3PT%		14.3%
32 Pedro Bradshaw	G 14:29	.29	4	6	2-2	0	_	2	-	2	2	-	0	0	2	φ	FT%	9-12	75%
0 Ethan Claycomb	22	22:41	1-2	0-1	1-2	0	2		~	3	7	0	7	0	0	Ņ	GM FG%		44 7%
23 Cobe Penny	23	22:26	3-6	-	0-0	<del>-</del>	3	- 7	0	9	0	7	0	0	-	-	361		8.4%
1 Juston Betz	10	10:10	9-0	0-0	0-0	0	_	2	0	0	က	0	-	0	0	4	%	77-81	81.8%
5 Chris Palombizio	8	06:20	0-0	0-0	2-5	0	_	0	-	7	0	0	0	0	0	φ	Dead	Dead Ball Rebounds: 2,	unds: 2,
10 Garrett Tipton	2	01:42	2	9	2	0	0	_	0	0	0	0	0	0	0	ιņ			
2 Alec Pfriem	10	01:37	0-0	0-0	0-0	0	_	0	0	0	0	0	0	0	0	3			
Team						0	0 0	_		0		0							
Totals			21-47	5-17	21 47 5 17 18 22 3 23 26 16 17 65 12 12	3 2	23 21	9 16	3 17	99	12	12	5 3	3	3 -10	10			
							l	l			۴	٤	Technica Fours: NONE	2	2	١			

ž	NO, Name	Ē	<b>ĕ</b>	ΔĀ	Ψ.	뚱		둳	6		!		-	& &	-	1st FG%	17.26	453
4	Ben Weyer	F 29:21	5-12	3-7	2-2	0	2	5	2	12	2	0	-	1	3	3PT%	4-10	40.0
=	1 Alex Cook	F 33:23		1-2	9-10	-	8	0	7	20	7	4	0	1 0			9-10	8
5		G 27:09		9-0	2-4	τ-	-	4	4	12	-	4	0	0 0	-13	5rd	10-21	47.6
22	5 CJ Fleming	G 30:42	2-7	1-5	0-0	0	0	4	-	2	0	-	-	1 0	7		1-7	14.3
32	2 Pedro Bradshaw	G 14:29	4	9-	2-5	0	_	2	-	2	7	-	0	0 2	φ		9-12	22
0	Ethan Claycomb	22:41	1-2	0-1	1-2	0	2	-	-	က	7	0	2	0 0	7		21.47	4 8
8	3 Cobe Penny	22:26	3-6	٥-	0-0	<del>-</del>	3	-	0	9	0	7	0	0	7	% E	7-1	5 2
_	Juston Betz	10:10	9	9	9	0	_	7	0	0	က	0	-	0 0	4	% <u>-</u>	77.0	ō
2	Chris Palombizio	06:20	9	9-0	2-5	0	_	0	-	7	0	0	0	0 0	φ	Dead B	Dead Ball Rebounds:	gpu
7	10 Garrett Tipton	01:42	9	0+0	9	0	0	_	0	0	0	0	0	0 0	ç			
7	Alec Pfriem	01:37	9	0.0	ş	0		-	0	0	0	0	0	0	က			
Te	Feam					0	0	0		0		0						
Ď	Totals		21-47	21-5	18-22	3	23 2	26 16	3 17	99	12	12	2	3 3	-10			
											ř	chn	ca	<b>Technical Fouls:</b> NONE	NON			
2	Louisville - 75	æ	Record: 0-0	9														
			FG	ЗР	ы	Rek	Rebounds	_	Fouls	40	94	-	Ŧ	Blocks	, ,	Shooting By Period	g By Pei	poi
ž	NO. Name	Ē	Ā	ΔA	M.A	క	품	TOT PF	. B	-		2	<u></u>	88	_	1st FG%	12.33	364
10	) Samuell Williamson	F 31:28	6-13	2-4	33	2	<u>4</u>	9	3	17	-	2	-	\  °	2	3PT%	4-16	25.0
24	1 Dwayne Sutton	F 33:22	7-12	0-3	4-4	2	8	3	5	18	7	2	_	0	_	FT%	26	833
8		F 38:11	10-21	5-11	3-4	0	5		4	28	2	4	က	2	12	Sud FG%	15-31	484
7	Darius Perry	G 33:30	3-7	1-2	<del>6</del>	0		ω.	3	10	7	0	7	0	=	3PT%	4-12	333
8	Ryan McMahon	G 24:22	9-0	0-5	9	0	0	_	-	0	3	_	0	0	∞		6-8 8-0	88
0	Lamarr Kimble	17:53	-	9	9-0	0	<u>_</u>	- 2	0	7	က	0	0	0	6		27.64	42.2
22		07:07	0-0	0-0	9	0	0	3	0	0	0	7	0	1	_	34%	8-28	286
Ξ	<ol> <li>Quinn Slazinski</li> </ol>	08:03	9	9-0	9	_	,	_	0	0	0	_	0	0	_	% 1.	2 :	8
e	Jae'Lyn Withers	01:05	0-1	9-1	0-0	_	,	_	0	0	0	0	0	0	-	Dead B	Dead Ball Rebounds:	g
×	20 Josh Nickelberry	04:59	-5	0-1	9	0	0	0 0	0	0	0	0	0	0 0	<u>٠</u>			
Te	Feam					3	0	3		0		0						
Ď	Totals		27-64	8-28	27 64 8 28 13 15	15	25 4	40 17	16	92	16	12	7	3 3	3 10			
						l	١	l	l	l	1	1	1		l			

#### 200 REBS DEADB 4 20 **ω** ο 41.7% 26.3% 63.2% 22 Bellarmine vs. Notre Dame Game: Game: Game: 57 82 21 11/06/06 7:30 p.m. at Joyce Center (Notre Dame, Ind.) 39.1% 22.2% 50.0% 34 REBOUNDS Nov. 6, 2006 22 9-23 2-9 4-8 17 7 0-0 2nd Half: 2nd Half: 2nd Half: TOT-FG 3-PT FG-FGA FG-FGA 0-0 0-1 1-4 0-0 TOT-FG FG-FGA 3-10 30.0% 8-11 72.7% 44.0% 4-10 20-48 5-11 27-55 0-0 2-3 1-5 9 1-2 Bellarmine vs Notre Dame HOME TEAM: Notre Dame (0-0) VISITORS: Bellarmine (0-0) ## Player Name 33 LARKAI, Dzaflo.... f 42 CLIFFORD, Brandon.. f 12 BRAMES, Adam.... g 20 TIESI, Ryan.... g 24 FIXNN, Marcus... g 03 WACHTEL, Jeff... 04 PAIT, Matt... 05 JACKSON, Jamie... 10 OTTE, Matt... 11 ALLEN, Kevin... 31 DEWASTERS, Matt... 32 VIETH, Mark.... LARKAI, Dzaflo..... f TOTAL FG% 1st Half: 11-25 BRAMES, Adam....g MCALARNEY, Kyle.... g CARTER, Russell.....g ## Player Name 33 HILLESIAND, Zach... f 40 ZELLER, Luke... f 15 FALLS, Colin.... c 23 MCALARNEY, Kyle... g 43 CARTER, Russell... g 22 JACKSON, Tory... 22 JACKSON, Tory... 24 PERSES, Johathan... 25 AKERS, Ryan... 26 FEOFLES, Johathan... 27 AKERS, Ryan... 28 HARANGODY, Luke... ZELLER, Luke..... Totals..... Totals..... 1st Half: Throw % 1st Half: 3-Pt. FG% Evans .1,0

echnical fouls: Bellarmine-None. Notre Dame-None Officials: Ray Perone, J.D. Collins, Ron Tyburski Total - 57 - 85 2nd 24 35 1st 33 50 Notre Dame.... ttendance: 8129 score by Periods D-492970

REBS 5

49.1% 55.6% 70.0%

Game:

50.0% 28.6% 62.5%

2-7

2nd Half: 1, 2nd Half: 2

48.1% 72.7% 72.7%

OCTAL RG% 1st Half: 13-27
3-Pt. RG% 1st Half: 8-11
7 Throw % 1st Half: 16-22

Technical Fouls: NONE

Period by Period Scoring 1st 2nd TOT 9 72 45 32 33

å 2

Points from
Turnovers
Paint
Second Chance
Fast Breaks

4 (1<sup>st</sup> 11:45) 11 (2<sup>nd</sup> 0:47)

Bel

 Best Scoring Run
 8 (1<sup>st</sup>11:45)
 9 (2<sup>nd</sup> 0:47)

 Lead Changes
 14

27:19

07:39

Time with Lead Lead Changes Biggest lead



Bellarmine announced in June that it had accepted an invitation for the university to join the ASUN Conference. The move will elevate the university's athletic programs to NCAA Division I status beginning the summer of 2020.

Bellarmine will be the only private DI university in Kentucky, and one of the few Division I Catholic universities in the South.

With the addition of the Bellarmine Knights in the 2020-21 season, the ASUN Conference will have 10 members spread across seven mostly southeastern states, from Florida to New Jersey. The conference has been an ESPN broadcast partner since 1989, with game coverage airing on ESPN+.

Bellarmine fields 17 sports sponsored by the ASUN Conference: Baseball, Basketball (Men's and Women's), Cross Country (Men's and Women's), Golf (Men's and Women's), Soccer (Men's and Women's), Softball, Tennis (Men's and Women's), Track (Indoor/Outdoor Men's and Women's), Volleyball.

Additionally, Bellarmine fields teams in Men's Lacrosse (DI program since 2005, will continue as a member of the Southern Conference), Men's and Women's Swimming (will participate in the Coastal Collegiate Sports Association), Field Hockey and Wrestling, the latter two of which are currently slated to compete in DI with independent status.

The Knights will compete for one more season in the Great Lakes Valley Conference, a DII conference that Bellarmine helped launch in 1978.

#### About ASUN

The ASUN Conference is a NCAA Division I league committed to Building Winners for Life by meeting the challenge of maintaining the highest standards in academic and athletic achievement with a true balance between student and athlete. The ASUN includes a blend of the most prestigious and dynamic private and public institutions in the region: Florida Gulf Coast University, Jacksonville University, Kennesaw State University, Liberty University, Lipscomb University, New Jersey Institute of Technology, University of North Alabama, University of North Florida and Stetson University. The addition of Bellarmine University will bring the ASUN membership up to 10 institutions for the 2020-21 academic year.

#### **About Bellarmine**

Bellarmine University (Louisville, Ky.) is an inclusive independent Catholic university with a strong liberal arts focus that educates students in mind, body, and spirit for meaningful lives, rewarding careers, ethical leadership, and service to improve the human condition. Founded in 1950, Bellarmine offers more than 60 majors with an undergraduate and graduate enrollment of nearly 3,500 students and has an alumni community of more than 25,000. The Bellarmine Knights field teams in 22 sports, including an NCAA Division I men's lacrosse program. Bellarmine is listed as a top U.S. university by publications including The Princeton Review, Forbes and U.S. News and World Report.



Radio/Television Chart Bellarmine Knights



Ethan Claycomb 6-7 • Forward • R-Jr. Vincennes, IN



Juston Betz 6-3 • Guard • R-So. New Albany, IN



Alec Pfriem 6-5 • Guard • Fr. Cincinnati, OH



Ben Weyer 6-7 • Forward • Sr. Ft. Thomas, KY



Chris Palombizio 6-7 • Forward • Sr. Chesterton, IN



Garrett Tipton 6-5 • Guard • R-Fr. Columbus, OH



Alex Cook 6-7 • Forward • Sr. Louisville, KY



Dylan Penn 6-3 • Guard • So. Evansville, IN



Bash Wieland 6-4 • Guard • Fr. Cincinnati, OH



Cobe Penny 6-0 • Guard • So. Lawrenceburg, KY




CJ Fleming 6-0 • Guard • Jr. Cincinnati, OH



Nick Thelen 6-8 • Forward • Fr. Edgewood, KY



Parker Chitty 6-2 • Guard • Sr. Columbus, IN



Pedro Bradshaw 6-7 • Guard • So. Russellville, KY

No.

13

23

2

30

10

4

22

Pos.

G

G

G

F

G

F

G

Yr.

So.

So.

Fr.

Fr.

R-Fr

Jr.

Fr.

R-Fr



Baylor Younker 6-10 • Center • R-Fr. Knoxville, TN

Ht.

6-3

6-0

6-5

6-8

6-5

6-7

6-4

6-10

Wt.

190

190

205

205

190

220

205

215

# **Alphabetical Roster**

Name

Dylan Penn

Cobe Penny

Alec Pfriem

Nick Thelen

Ben Weyer

**Garrett Tipton** 

Bash Wieland



Name	No.	Pos.	Yr.	Ht.	Wt.
Juston Betz	1	G	R-So	6-3	190
Pedro Bradshaw	32	G	R-So	6-7	180
Parker Chitty	31	G	Sr.	6-2	170
Ethan Claycomb	0	F	Jr.	6-7	205
Drew Comer	34	G	Fr.	6-4	185
Alex Cook	11	F	Sr.	6-7	210
CJ Fleming	25	G	So.	6-0	180
Chris Palombizio	5	F	Sr.	6-7	210



t Davenport Beau Braden, Asst. Coach



Doug Davenport, Asst. Coach



Al Davis, Volunteer Asst.



Austin Galloway, Vol. Asst.



Scott Davenport Head Coach, 15th Season