

2018-19 UCONN WOMEN'S BASKETBALL

1995, 2000, 2002, 2003, 2004, 2009, 2010, 2013, 2014, 2015, 2016 NCAA Champions

BASKETBALL. IT'S A CONNECTICUT THING.

2019-20 SCHEDULE & RESULTS

Overall: 7-0 | American: 1-0 Home: 2-0 | Away: 5-0 | Neutral: 0-0

DATE	OPPONENT (TV) TIME	/RESULTS
11/10	CAL+	W, 72-61
11/13	at Vanderbilt	W, 64-51
11/17	at Temple*	W, 83-54
11/19	VIRGINIA^	W, 83-44
11/24	at Ohio State	W 73-62
11/26	at Dayton	W, 75-37
12/05	at Seton Hall	W, 92-78
12/08	NOTRE DAME1+ (ESPN)	4 p.m.
12/16	at DePaul (FS1)	8 p.m.
12/22	vs. Oklahoma ² (CBSSN)	4 p.m.
01/02	WICHITA STATE* (SNY/ESPN3	7 p.m.
01/05	at SMU* (SNY/ESPN3)	4 p.m.
01/09	BAYLOR ^A (ESPN/ESPN2)	7 p.m.
01/11	HOUSTON*^ (SNY/ESPN3)	1 p.m.
01/14	at Memphis* (SNY/ESPN3)	8 p.m.
01/16	at UCF* (SNY/ESPN3)	6 p.m.
01/19	TULSA*+ (SNY/ESPN3)	Noon
01/23	TENNESSEE ³ (ESPN)	7 p.m.
01/25	at ECU* (SNY/ESPN3)	1 p.m.
01/27	U.S. NATIONAL TEAM [^] - exh.	7 p.m.
01/30	CINCINNATI*+ (SNY/ESPN3)	7 p.m.
02/03	OREGON+ (ESPN2)	7 p.m.
02/07	MEMPHIS*+ (SNY/ESPN3)	7 p.m.
02/10	at South Carolina (ESPN2)	7 p.m.
02/16	at USF* (SNY/ESPN3)	2 p.m.
02/19	TULANE*^ (SNY/ESPN3)	7 p.m.
02/22	UCF*+ (SNY/ESPN3)	1 p.m.
02/26	at Cincinnati* (SNY/ESPN3)	7 p.m.
02/29	at Houston* (SNY/ESPN3)	3 p.m.
03/02	USF*^ (ESPN2)	7 p.m.

Home games in CAPS

- + Gampel Pavilion (Storrs, Conn.)
- ^ XL Center (Hartford, Conn.)
- 1 Women's Jimmy V Classic
- 2 Hall of Fame Showcase (Mohegan Sun Arena, Uncasville, Conn.)
- 3 Basketball Hall of Fame Revival Series

Rankings AP/USA Today Coaches All times Eastern

ATHLETIC COMMUNICATIONS

WBB Contact - Anna LaBonte Email - anna.labonte@uconn.edu Cell - 860-617-6092

Office - 860-486-2241

#4/4 UCONN vs. NOTRE DAME

7-0, 1-0 AMERICAN

5-5, 0-0 ACC

DEC. 8 | 4 P.M. | STORRS, CONN. | GAMPEL PAVILION (10,167)

TV: ESPN | Adam Amin (pxp), Rebecca Lobo (analyst), Holly Rowe (sideline)
Radio: UConn IMG Sports Network | Bob Joyce (pxp), Debbie Fiske (analyst)
Live Stats: uconn.statbroadcast.com

FAST BREAK

- The No. 4 UConn women's basketball team returns to Storrs to face Notre Dame in the Women's Jimmy V Classic.
- The Huskies are 37-13 all-time against the Irish. This is the first time since Jan. 27, 2007 that UConn has faced an unranked Notre Dame team.
- UConn is in the middle of three straight games against former BIG EAST opponents (Seton Hall, Notre Dame, DePaul). The Huskies will rejoin the BIG EAST next season.
- UConn is coming off a 92-78 win over Seton Hall. Freshman **Aubrey Griffin** broke out for 25 points and 12 rebounds at the university both her parents attended.
- Senior **Crystal Dangerfield** will return to the UConn lineup Sunday after missing the last two games with an injury.
- Since the 1993-94 season, the Huskies have posted a 286-24 (.922) record in non-conference play.
- Senior Crystal Dangerfield was named the American's Preseason Co-Player of the Year and was unanimously picked to the preseason first team. Junior Megan Walker was also named to the first team while sophomore Christyn Williams was tabbed to the third team.
- Sophomores **Christyn Williams** and **Olivia Nelson-Ododa** picked up experience with Team USA over the summer. The duo won gold at the 2019 Pan Am Games in 3x3 while Nelson-Ododa also won gold with the senior national team at the 2019 AmeriCup.
- The Huskies are ranked No. 4 in the latest AP and USA Today Coaches Polls.

PROBABLE STARTERS



2019-20 HUSKIES

NO.	NAME	HT	CL	POS	NOTES
3	Megan Walker	6-1	Jr.	F	Leads team with 21.6 points per game
5	Crystal Dangerfield	5-5	Sr.	G	Missed last two games with an injury
10	Molly Bent	5-9	Sr.	G	Made first career start at Dayton
13	Christyn Williams	5-11	So.	G	Preseason Third Team All-American Athletic Conf.
14	Evelyn Adebayo	6-2	R-Sr.	F	Transfer from Murray State
20	Olivia Nelson-Ododa	6-5	So.	F	Second nationally in blocks/blocks per game
22	Evina Westbrook	6-0	Jr.	G	Transfer from Tennessee; will sit out 2019-20
24	Anna Makurat	6-1	Fr.	G	Leads team with 24 assists
25	Kyla Irwin	6-2	Sr.	F	Set career high with 13 pts. vs. Virginia
32	Batouly Camara	6-2	R-Sr.	F	Currently out for 6-8 weeks
44	Aubrey Griffin	6-1	Fr.	G	Posted 25 points and 12 rebounds at Seton Hall

QU	ICK	FA	C1	S
UNI	/ERS	ITY	IN	FO

Location	Storrs, Conn.
Founded	1881
Enrollment	
Colors	National Flag Blue & White
Nickname	Huskies
Conference	. American Athletic Conference
President	Thomas C. Katsouleas
Director of Athletic	csDavid Benedict
SWA	Adrianne Swinney
Home Court	Gampel Pavilion (10,167)
	XL Center (15,558)

TEAM INFORMATION

2018-19 Record35-3
Home14-0
Away12-2
Neutral 9-1
American Athletic Conference Record 16-0
Home8-0
Away 8-0
Finish First
TournamentChampions
NCAA Tournament3-1 (Final Four)
AP Final Ranking2nd
USA Today Final Ranking3rd
Starters Returning/Lost
Letterwininers Returning/Lost7/3
Newcomers4

PROGRAM HISTORY

COACHING STAFF

COACHING STAFF	
Head Coach	Geno Auriemma
Alma Mater	West Chester '81
Career Record (35th Yr.)	1,069-139 (.883)
Associate Head Coach	Chris Dailey
Alma Mater	Rutgers '82
Assistant Coach	
Alma Mater	Connecticut '01
Assistant Coach	Jasmine Lister
Alma Mater	Vanderbilt '14
WBB Office Phone	(860) 486-4756



2019-20 HUSKIES

NO.	NAME	HT	POS	YR	HOMETOWN/PREV. SCHOOL
3	Megan Walker	6-1	F	Jr.	Chesterfield, Va./Monacan HS
5	Crystal Dangerfield	5-5	G	Sr.	Murfreesboro, Tenn./Blackman HS
10	Molly Bent	5-9	G	Sr.	Centerville, Mass./Tabor Academy
13	Christyn Williams	5-11	G	So.	Little Rock, Ark./Central Arkansas HS
14	Evelyn Adebayo	6-2	F	R-Sr.	London, England/Murray State
20	Olivia Nelson-Ododa	6-4	F	So.	Winder, Ga./Winder Barrow HS
22	Evina Westbrook	6-0	G	Jr.	Salem, Ore./Tennessee
24	Anna Makurat	6-1	G	Fr.	Sierakowice, Poland/Sport Championship School
25	Kyla Irwin	6-2	F	Sr.	State College, Pa./State College HS
32	Batouly Camara	6-2	F	R-Sr.	New York, N.Y./Blair Academy
44	Aubrey Griffin	6-1	G	Fr.	Ossining, N.Y./Ossining
l					

QUICK STATS

Returning Starters (3)

0.0 2.0 0.0 1.3 PG SPG
DG SDG
10 000
8.0 0.0
4.3 1.4
0.0
0.0 0.0
PG SPG
0.0
0.1 1.1
() B

GP-GS

PPG

RPG APG

BPG SPG

PRONUNCIATION

Geno Auriemma or-ee-EHM-uh Evelyn Adebayo ah-day-BUY-oh

Batouly Camara buh-TWO-lee ka-MAR-uh

HT

CL POS

Kyla Irwin KYE-luh

Anna Makurat ah-nuh MAH-kerr-aht

Olivia Nelson-Ododa uh-DOE-duh

THE MATCHUP SERIES NOTES

- UConn is 7-0 all-time vs. Notre Dame in the month of December.
- This is the first time since Jan. 27, 2007 that UConn has faced an unranked Notre Dame team.

QUICK FACTS

Overall	UConn, 37-13
Auriemma vs. Seton Hall	37-13
First Meeting	Jan. 18, 1996
Last Meeting	April 5, 2019
Last UConn Win	Dec. 2, 2018
Last Notre Dame Win	April 5, 2019
Series Record at UConn	UConn, 15-3
Gampel Pavilion	
XL Center	4-0
Series Record at Notre Dame	UConn, 12-4
Series Record at Neutral Sites	,
Series Streak	Notre Dame, 1-0
Most UConn Points 1	06, Dec. 8, 1998
Most Notre Dame Points	96, March 4, 2013
Fewest UConn Points	51, Jan. 13, 2004
Fewest Notre Dame Points4	14, March 8, 2010

LAST 10 MEETINGS

04/07/13	#3 UConn 85, #2 ND 65	١
04/08/14	#1 UConn 79, #2 ND 58	Ν
12/06/14	#1 UConn 76, #2 ND 58	F
04/07/15	#1 UConn 63, #2 ND 53	Ν
12/05/15	#1 UConn 91, #3 ND 81	H
12/07/16	#1 UConn 72, #2 ND 61	F
12/03/17	#1 UConn 80, #3 ND 71	H
03/30/18	#3 ND 91, #1 UConn 89 (OT)	Ν
12/02/18	#2 UConn 89, #1 ND 71	F
04/05/19	#3 ND 81, #2 UConn 76	Ν

NOTRE DAME

STAT COMPARISON

UCONN	NOIR	E DAINE
77.4	Scoring Offense	65.9
55.3	Scoring Defense	64.4
+22.1	Scoring Margin	+1.5
.474	Field Goal Pct	425
.336	Field Goal Pct. Defense	361
.378	3-PT Field Goal Pct	228
.299	. 3-PT Field Goal Pct. Defense	269
.722	Free Throw Pct	645
42.4	Rebounding Avg	35.7
35.3	Rebounds Against Avg	44.2
+7.1	Rebounding Margin	8.5
18.1	Assists/Game	12.9
12.7	Turnovers/Game	16.6
14.6	Turnovers Forced/Game	18.7
+1.9	Turnover Margin	+2.1
8.7	Steals/Game	8.5
5.7	Blocks/Game	3.8

LAST TIME OUT

- UConn tallied a 92-78 win over former and future BIG EAST foe Seton Hall last Thursday.
- Freshman **Aubrey Griffin** broke out off the bench with 25 points and 12 rebounds. Both of Griffin's parent attended Seton Hall with her father playing basketball and her mother running track for the Pirates.
- In addition to Griffin's career game, senior **Molly Bent** set a personal best in points (10) while freshman **Anna Makurat** did the same in rebounds (10).
- UConn trailed Seton Hall 28-19 at the end of the first quarter.

BLOCK PARTY

- The Huskies currently rank ninth nationally with 6.0 blocks per game.
- Sophomore **Olivia Nelson-Ododa** has 30 of UConn's 40 blocks this season.
- Nelson-Ododa ranks second nationally with 28 blocks and 4.29 blocks per game.
- Nelson-Ododa has three games with five or more blocks, including a career-high seven vs. Dayton.

HOME SWEET HOME

- The Huskies have a 571-32 (.946) record in games played at Gampel Pavilion or the XL Center.
- The program boasts a record of 293-7 (.976) in Gampel since the 1993-94 season, and the Huskies have won 156 of their last 187 games in the Storrs facility.
- UConn's last loss at the XL Center came on Feb. 18, 2013 (#1 Baylor, 76-70).
- The program's last loss at Gampel was on Jan. 5, 2013 (#5 Notre Dame, 73-72).
- UConn has won 94 straight games at home.

UCONN ANNOUNCES 2020 SIGNEES

- The Huskies will welcome five freshmen in 2020 as UConn announced its 2020 signing class in November.
- The incoming class features 5-11 guard Paige Bueckers, 6-2 guard Aaliyah Edwards, 6-5 forward Piath Gabriel, 5-11 guard Mir McLean and 5-10 guard Nika Muhl.
- UConn has espnW's No. 2 overall class, which includes No. 1 Bueckers, No. 21 McLean and No. 26 Edwards.

UCONN DOMINANT DURING NON-CONFERENCE

- Since the 1993-94 season, the Huskies have posted a 286-24 (.922) record in non-conference play.
- UConn will have a tough run in non-conference play this season as they face preseason No. 1 Oregon, No. 2 Baylor, No. 8 South Carolina, No. 16 Notre Dame and No. 18 DePaul.

UCONN IN THE AP POLL

- UConn is fourth in the latest Associated Press poll.
- The Huskies have been ranked in the AP poll for 490 consecutive weeks, including 266 straight weeks in the top 10.
- This season marks the 22nd time UConn has been ranked in the top five to start the season.
- Connecticut has been ranked No. 1 for a record 241 total weeks.
- The last time UConn was ranked out of the top five was Jan. 29, 2007.

SOPHOMORES PLAY FOR TEAM USA

- Sophomores Christyn Williams and Olivia Nelson-Ododa spent their summers competing for the red, white and blue.
- Williams and Nelson-Ododa both won gold in 3x3 at the 2019 Pan Am Games.
- Williams played for the U.S. 3x3 team in Chengdu, China; Turin, Italy; Ekaterinburg, Russia; and La Rochelle, France.
- Nelson-Ododa played for the U.S. Senior National Team, helping the USA to gold at the 2019 AmeriCup.

HUSKIES TO COMPETE AGAINST U.S.

- UConn will face the U.S. National Team in an exhibition on Jan. 27.
- Team USA has already qualified for the 2020 Olympics and is competing in at least five exhibitions vs. collegiate teams.
- Former UConn standouts Sue Bird and Diana Taurasi are two of eight Team USA members who will compete against the Huskies.
- The exhibition comes in the middle of five games in 12 days for UConn. The span is bookended by games vs. Tennessee and Oregon.

THE AMERICAN'S FINEST

- UConn has dominated the American Athletic Conference since joining the league ahead of the 2013-14 season.
- The Huskies have won every conference regular season and tournament title since joining the American.
- UConn hasn't dropped a game in regular season conference play, and the Huskies own an 105-0 record in American games.
- Including the postseason, UConn is 121-0 in American games.

ACTIVE STREAKS

- 96 straight home wins (last loss at XL: Feb. 18, 2013, 76-70, #1 Baylor); (last loss at Gampel: Jan. 5, 2013, 73-72, #5 Notre Dame).
- 967 straight games without back-to-back losses, including 900 wins (last back-to-back losses: March 7 & 17, 1993).

WESTBROOK'S WAIVER DENIED

- Junior **Evina Westbrook's** waiver and appeal to play immediately were denied by the NCAA.
- Westbrook will sit out the 2019-20 season per NCAA transder rules.
- The Salem, Ore., native will have two more years of eligibility.

Game 8 | Notre Dame | Gampel Pavilion | Dec. 8

7	THE	HUS	SKIES	WH	EN

THE HUSKIES WHEN
Overall7-0
In American Games1-0
Playing Ranked Opponents0-0
At Home
In XL Center
Away5-0
Neutral
Leading After 1Q6-0
Trailing After 1Q1-0
Tied After 1Q0-0
Leading at Half7-0
Trailing at Half
Leading After 3Q
Tied After 3Q0-0
In Overtime
Game Decided by 10+ Points7-0
Game Decided by 6-9 Points0-0
Game Decided by 1-5 Points0-0
Scoring 80+ Points
Scoring 70-79 Points
Scoring 60-69 Points
Scoring 50-59 Points
Allowing 80+ Points
Allowing 70-79 Points
Allowing 60-69 Points
Allowing 50-59 Points2-0
Allowing <50 Points2-0
Shooting 50% or Better 3-0
Shooting Between 40-49.9%
Shooting Between 30-39.9%
Shooting Between 20-20.9%
Opponent Shoots 50% or Better0-0
Opponent Shoots 40-49.9%
Opponent Shoots 30-39.9%
Opponent Shoots 20-29.9%
Opponent Shoots Less Than 20%0-0
Outrebounding Opponent 5-0
Opponent Outrebounds 1-0
Tied in Rebounds
UConn has 10+ Steals
UConn Shoots 70% FTs4-0 Bench Outscores Opponent Bench2-0
One Player in Double Figures0-0
Two Players in Double Figures
Three Players in Double Figures3-0
Four Players in Double Figures 4-0
Five+ Players in Double Figures0-0
No Players in Double Figures0-0
In November 6-0
In December1-0
In January
In March0-0
In April
On Monday
On Tuesday
On Wednesday1-0
On Thursday1-0
On Friday
On Saturday
On Sunday3-0

HUSKIES EARN CONFERENCE AWARDS

- · Senior Crystal Dangerfield was named the American Athletic Conference Preseason Co-Player of the Year and was unanimously named to the conference preseason first team.
- Junior Megan Walker was also named to the first team after being an all-conference third team pick in 2018-19.
- · Sophomore Christyn Willams, the 2019 American Freshman of the Year, was selected to the preseason second team.

HUSKIES WELCOME FOUR NEWCOMERS

- UConn features two transfers and two freshmen this season.
- The Huskies added redshirt senior Evelyn Adebayo (Murray State) and junior Evina Westbrook (Tennessee) as transfers.
- UConn has No. 33 recruit Aubrey Griffin and Poland native Anna Makurat as freshmen.

THE GOLD STANDARD

- · UConn is the premier women's basketball program in the nation. The Huskies have won 11 NCAA Championships and made an appearance in a record 20 NCAA Final Fours.
- · The Huskies have won 49 total conference championships.
- · Among UConn's lengthy accomplishments in player development include 42 WBCA All-Americans, 10 National Players of the Year, 21 Olympic gold medalists and 38 WNBA Draft picks.

UCONN IN 46TH SEASON

- The Huskies will compete in the program's 46th season in 2019-20.
- In 45 seasons, UConn has posted a 1,160-303 (.793) overall record, which ranks second in NCAA Division I (Tennessee, 1,344).
- The Huskies are one of just nine programs with more than 1,000 all-time wins.
- UConn's all-time win percentage (.793) ranks second in NCAA Division I (Tennessee, .808).
- · Connecticut leads the nation with 11 NCAA Championships and 20 Final Four appearances, including 12 straight.

2018-19 REVIEW

- · UConn posted a 35-3 record last season, including the team's record 12th straight Final Four appearance.
- The Huskies won the American Athletic Conference regular season and tournament titles for the sixth straight season with no losses in league
- · Katie Lou Samuelson and Napheesa Collier were named WBCA All-Americans.

IN THE POLLS

4000	CIATED DDECC TOD	0F (D 0)	
A550	CIATED PRESS TOP		_
Rk.	Team	Record	Prev.
1	Stanford (23)	8-0	3
2	Louisville (5)	8-0	8
3	Oregon	6-1	3 8 1 4 7 5 2 12
4	UConn (2)	6-0	4
5	Oregon State	7-0	7
6	South Carolina	8-1	5
7	Baylor	7-1	2
8	Florida State	7-0	12
1 2 3 4 5 6 7 8 9	Maryland	7-1	9
10	Mississippi State	8-1	10
11	UCLA	7-0	11
12	Texas A&M	5-1	6
13	North Carolina State	8-0	12
14	Indiana	6-1	17
15	Kentucky	7-0	14
16	DePaul	6-1	16
17	Tennessee	7-0	20
18	Gonzaga	6-1	22
19	Michigan State	6-1	15
20	Arizona	7-0	24
21	Miami (Fla.)	5-2	19
22	Missouri State	7-1	NR
23	Arkansas	7-1	25
24	Michigan	6-1	NR
27	Michigan	J 1	1417

USA TODAY/WBCA COACHES (Dec. 3)

25

LSU

	I ODAI/NIDGA GGA		ار د
Rk.	Team	Record	Prev.
1	Stanford (24)	8-0	
2	Louisville (5)	8-0	9
3	Oregon (1)	6-1	1
4	UConn (2)	6-0	4
1 2 3 4 5 6 7	Oregon State	7-0	5
6	Baylor	7-1	2
7	South Carolina	8-1	3 9 1 4 5 2 6 8
8 9	Mississippi State	8-1	8
	Maryland	7-1	10
10	Florida State	7-0	13
11	UCLA	7-0	11
12	NC State	8-0	12
13	Texas A&M	5-1	7
14	Kentucky	7-0	14
15	DePaul	6-1	17
16	Indiana	6-1	23
17	Gonzaga	6-1	21
18	Missouri State	7-1	19
19	Tennessee	7-0	25
19	Arizona	8-0	22
21	Michigan State	6-1	15
22	Miami (Fla.)	5-2	18
23	Arkansas	7-1	24
24	South Dakota	7-1	NR
25	Michigan	6-1	NR

THE AMERICAN STANDINGS

	Conf	erence	Overall		
UConn	1-0	1.000	7-0	1.000	
USF	0-0	.000	6-4	.600	
Wichita State	0-0	.000	4-3	.571	
Cincinnati	0-0	.000	4-4	.500	
Memphis	0-0	.000	4-4	.500	
UCF .	0-0	.000	4-4	.500	
Houston	0-0	.000	4-5	.444	
Tulane	0-0	.000	4-5	.444	
SMU	0-0	.000	3-4	.429	
Tulsa	0-0	.000	3-5	.375	
ECU	0-0	.000	3-6	.333	
Temple	0-1	.000	5-4	.556	

UCONN NATIONAL/CONFERENCE RANKINGS

TEAM			
CATEGORY	AMOUNT	NATIONAL	CONFERENCE
Scoring Offense	77.4	35	1
Scoring Defense	55.3	36	2
Scoring Margin	+22.1	23	1
Field-Goal Percentage	47.4	17	1
Field-Goal Percentage Defense	33.6	24	2
Rebounds Per Game	42.4	56	3
Three-Point Field Goals Per Game	7.7	59	1
Three-Point Field Goal Percentage	37.8	27	1
Assists Per Game	18.1	21	1
Turnovers Per Game	12.7	24	2
Assist-Turnover Ratio	+1.43	12	1
Turnover Margin	+1.86	126	6
Blocked Shots Per Game	5.7	13	1
Personal Fouls Per Game	9.9	1	1

INDIVIDUAL

NR

CATEGORY	PLAYER	AMOUNT	NATIONAL	CONFERENCE
Points Per Game	Walker	21.6	8	1
Rebounds Per Game	Nelson-Ododa	9.3	57	3
Defensive Rebounds Per Game	Walker	7.6	19	1
Three-Point Field-Goal Percentage	Walker	47.2	35	1
Double-Doubles	Nelson-Ododa	3	42	4
Assist-Turnover Ratio	Makurat	+3.43	9	1
Blocked Shots Per Game	Nelson-Ododa	4.29	2	1
Blocked Shots	Nelson-Ododa	30	2	1

WEEK-BY-WEEK IN THE POLLS

ASSOCIATED PRESS PRE N10N17 N25 D2

UConn	5	4	4	4	4
Baylor	2	2	2	2	7
DePaul	18	18	19	16	16
Notre Dame	16	15	RV	RV	RV
Oregon	1	1	1	1	3
South Carolina	8	6	5	5	6
Tennessee	RV	RV	23	20	17
USF	RV	25	RV	21	NR

USA TODAY COACHES PRE N18 N26 D3

UConn	4	4	4	4
Baylor	2	2	2	6
California	RV	NR	NR	NR
DePaul	20	20	17	15
Notre Dame	14	RV	RV	RV
Oregon	1	1	1	3
Orogon	- 1	- 1	- 1	5
South Carolina	10	6	6	7
•	10		6	7
South Carolina	10	6 RV	6	7 19
South Carolina Tennessee	10 RV RV	6 RV	6 25 NR	7 19

BASKETBALL. IT'S A CONNECTICUT THING. THE LAST TIME...

100 POINTS BY A TEAM

UConn 110, vs. Towson (3/22/19) Opponent 102, UCLA (11/17/98)

50+ POINT WIN

UConn 102-45 (+57) vs. Memphis (2/20/19) Opponent 93-37 (+56) at St. John's (1/24/84)

40-49 POINT WIN

UConn 110-61 (+49) vs. Towson (3/22/19) Opponent 98-58 (+40) at Penn State (1/8/83)

OVERTIME GAME

UConn Win 76-65 vs. USF (12/1/05) UConn Loss 91-89 vs. Notre Dame (3/30/18)

5+ PLAYERS IN DOUBLE-DIGIT SCORING

UConn vs. Louisville (3/31/19) Opponent Notre Dame (12/2/18)

40+ REBOUNDS

UConn 45, at Seton Hall (12/5/19) Opponent 40, Vanderbilt (11/13/19)

20+ ASSISTS

UConn 21, vs. Virginia (11/19/19) Opponent 20, Maryland (12/28/15)

25+ TURNOVERS

UConn 35, at Notre Dame (3/4/13) Opponent 26, ECU (2/6/19)

10+ BLOCKS

UConn 10, vs. SMU (1/23/19) Opponent 11, Baylor (12/18/11)

30+ POINTS

UConn 37, Collier, vs. ECU (3/9/19) Opponent 32, Young, Notre Dame (3/30/18)

15+ REBOUNDS

UConn 16, Collier, vs. Buffalo (3/24/19) Opponent 17, Brown, Baylor (1/3/19)

UCONN LOST BACK-TO-BACK GAMES

March 7 & 17, 1993 (968 games)

UCONN LOST A REGULAR SEASON GAME

Jan. 31, 2018 (78-69, #3 Louisville)

UCONN LOST IN REGULAR SEASON REGULATION

Jan. 31, 2018 (78-69, #3 Louisville)

UCONN LOST TO AN UNRANKED TEAM

Feb. 18, 2012 (57-56, St. John's)

UCONN LOST AT HOME

Gampel: Jan. 5, 2013 (73-72, #5 Notre Dame) XL Center: Feb. 18, 2013 (76-70, #1 Baylor)

UCONN WAS RANKED (AP POLL)

 No. 1
 Dec. 31, 2018

 No. 2-5
 Dec. 2, 2019

 No. 6-10
 Jan. 29, 2007

 No. 11-25
 March 7, 2005

UCONN PLAYED A RANKED TEAM (AP POLL)

 No. 1
 Notre Dame, Dec. 2, 2018

 No. 2-5
 Louisville, March 31, 2019

 No. 6-10
 Baylor, Jan. 3, 2019

 No. 11-25
 UCLA, March 29, 2019

UCONN BEAT A RANKED OPPONENT

 No. 1
 Notre Dame, Dec. 2, 2018

 No. 2-5
 Louisville, March 31, 2019

 No. 6-10
 South Carolina, March 26, 2018

 No. 11-25
 UCLA, March 29, 2019

UCONN LOST TO A RANKED OPPONENT

 No. 1
 Baylor, Feb. 18, 2013

 No. 2-5
 Notre Dame, April 5, 2019

 No. 6-10
 Baylor, Jan. 3, 2019

 No. 11-25
 LSU, March 26, 2007



Entering his 35th season in 2019-20, Geno Auriemma has redefined the meaning of success in as head coach of the University of Connecticut women's basketball program. During his illustrious tenure, Auriemma has transformed the Huskies into an unmatched program of excellence.

Arriving to Storrs prior to the 1985-96 season, Auriemma has taken a program with just one winning season to its current state, which includes 11 NCAA Championships, 20 Final Fours, six perfect seasons and 49 conference championships.

A 2006 inductee to both the Naismith Memorial Basketball Hall of Fame and the Women's Basketball Hall of Fame, Auriemma became just the fourth women's basketball coach to reach 1,000 career wins on Dec. 19, 2017. He was the fastest coach to reach the mark, doing so in his 1,135th career game, and owns the best win percentage in the sport (.884).

Auriemma has been named Naismith National Coach of the Year eight times, AP National Coach of the Year nine times, WBCA National Coach of the Year seven times and conference coach of the year 14 times.

Under Auriemma, 24 Huskies have been selected as WBCAAll-Americans for 44 total recognitions while a Husky has been named National Player of the Year 13 times.

He is the first coach in women's basketball history to guide a team to five consecutive Final Four appearances on two separate occasions and the current run of 12 consecutive Final Fours is also a record.

Off the court, the Huskies boast a perfect 100 percent graduation rate among four-year student-athletes while regularly participating in community service and outreach.

Since joining the American Athletic Conference, UConn has won the league's regular season and tournament titles in each of the last five seasons while not dropping a game in conference play. UConn has swept both conference titles in the same year 20 times under Auriemma and a total of 23 Huskies have been named conference player of the year.

Auriemma served as head coach of the U.S. Women's National team for eight years, leading Team USA to the 2012 and 2016 Olympic gold medals. He also led the United States to gold in the 2010 and 2014 FIBA World Championships.

Auriemma is a 1981 graduate of West Chester with a bachelor of arts in political science. He and his wife, Kathy, have three children and three grandchildren.

THE AURIEMMA FILE COACHING HIGHLIGHTS

- · Naismith Memorial Basketball Hall of Fame
- · Women's Basketball Hall of Fame
- · Eight-time Naismith National Coach of the Year
- · Nine-time AP National Coach of the Year
- Seven-time WBCA National Coach of the Year
- 14-time Conference Coach of the Year
- 11 NCAA Championships
- 44 WBCA All-Americans
- Eight National Players of the Year
- Three Olympic Gold Medals
- 14 Olympians

COACHING EXPERIENCE

- · Head Coach, UConn, 1985-pres.
- · Asst. Coach, Virginia, 1981-85
- Asst. Coach, Bishop Kenrick HS, 1979-81
- · Asst. Coach, St. Joseph's, 1978-79
- Head Coach, U.S. Women's National Team, 2009-16
- Asst. Coach, U.S. Women's National Team, 2000
- Head Coach, U.S U18 National Team, 2000

EDUCATION

Degree: B.A. Political Science Alma Mater: West Chester '81

PERSONAL

Birth Place: Montella, Italy Hometown: Norristown, Pa.

Family: Married to Kathy Auriemma; has three children: Jenna, Alysa and Michael; has three grandsons

CAREER HONORS

NAISMITH NATIONAL COACH OF THE YEAR

1995, '97, '00, '02, '08, '09, '16, '17

AP NATIONAL COACH OF THE YEAR

1995, '97, '00, '03, '08, '09, '11, '16, '17

WBCA NATIONAL COACH OF THE YEAR

1997, '00, '02, '08, '09, '11, '16, '17

CONFERENCE COACH OF THE YEAR

1989, '95, '97, '00, '02, '03, '08, '09, '10, '11, '14, '15, '16, '17

NAISMITH MEMORIAL BASKETBALL HALL OF FAME - Class of 2006

WOMEN'S BASKETBALL HALL OF FAME - Class of 2006

MILESTONE WINS

1	at Iona, 11/23/85 (73-67)
100	vs. Iowa State, 12/31/90 (69-56)
200	vs. Pitt, 1/2/95 (100-67
300	vs. Rhode Island, 11/29/97 (101-38)
400	at Illinois, 12/10/00 (97-55)
500	vs. Texas, 4/6/03 (71-69)
600	vs. Sacred Heart, 12/31/06 (82-40)
700	vs. Hofstra, 11/27/09 (91-46)
800	vs. Notre Dame, 3/6/12 (63-54)
900	vs. Cincinnati, 2/3/15 (96-36)
1,000	vs. Oklahoma, 12/19/17 (88-64)

AURIEMMA YEAR-BY-YEAR

Year	Overall	Pct.	Conf.	Pct.	NCAA Tournament
1985-86	12-15	.444	4-12	.250	
1986-87	14-13	.519	9-7	.563	
1987-88	17-11	.607	9-7	.563	
1988-89	24-6#*	.800	13-2	.867	First Round
1989-90	25-6#	.806	14-2	.875	Second Round
1990-91	29-5#*	.853	14-2	.875	Final Four
1991-92	23-11	.676	13-5	.722	Second Round
1992-93	18-11	.621	12-6	.667	First Round
1993-94	30-3#*	.936	17-1	.994	Final Eight
1994-95	35-0#*	1.000	18-0	1.000	NATIONAL CHAMPIONS
1995-96	34-4#*	.895	17-1	.944	Final Four
1996-97	33-1#*	.971	18-0	1.000	Final Eight
1997-98	34-3#*	.919	17-1	.944	Final Eight
1998-99	29-5#*	.853	17-1	.944	Sweet 16
1999-00	36-1#*	.973	16-0	1.000	NATIONAL CHAMPIONS
2000-01	32-3#*	.914	15-1	.938	Final Four
2001-02	39-0#*	1.000	16-0	1.000	NATIONAL CHAMPIONS
2002-03	37-1#	.973	16-0	1.000	NATIONAL CHAMPIONS
2003-04	31-4#	.886	14-2	.875	NATIONAL CHAMPIONS
2004-05	25-8*	.758	13-3	.867	Sweet 16
2005-06	32-5*	.865	14-2	.875	Final Eight
2006-07	32-4#	.889	16-0	1.000	Final Eight
2007-08	36-2#*	.947	15-1	.944	Final Four
2008-09	39-0#*	1.000	16-0	1.000	NATIONAL CHAMPIONS
2009-10	39-0#*	1.000	16-0	1.000	NATIONAL CHAMPIONS
2010-11	36-2#*	.947	16-0	1.000	Final Four
2011-12	33-5*	.868	13-3	.813	Final Four
2012-13	35-4	.897	14-2	.875	NATIONAL CHAMPIONS
2013-14	40-0#*	1.000	18-0	1.000	NATIONAL CHAMPIONS
2014-15	38-1#*	.974	18-0	1.000	NATIONAL CHAMPIONS
2015-16	38-0#*	1.000	18-0	1.000	NATIONAL CHAMPIONS
2016-17	36-1#*	.973	16-0	1.000	Final Four
2017-18	36-1#*	.973	16-0	1.000	Final Four
2018-19	35-3#*	.921	16-0	1.000	Final Four
	1 s 1,062-13		504-61	.892	11 NATIONAL TITLES

^{# -} Conference Regular Season Champions

AURIEMMA ALL-TIME VS. OPPONENTS

Alabama Albany Arizona Arizona State Arkansas Army Auburn Ball State Baylor Boston College Boston University Brown Buffalo BYU California Cal Davis Cal Northridge Cal Santa Barbara Central Connecticut Chattanooga Cincinnati Clemson Cleveland State Colgate College of Charleston Colorado State Corpiell Creighten	2212124143451336212422031533111	00010001390000100000010000000	1.000 1.000	George Mason Geo. Washington Georgetown Georgia Georgia State Georgia Tech Green Bay Hampton Hartford Harvard Havarii Hofstra Holy Cross Houston Howard Idaho Idaho State Illinois Indiana State Illinois	2 4 4 3 3 1 2 2 2 1 1 4 1 2 2 2 1 9 8 2 1 1 3 1 5 4 2 2 3 4 2 0 4 2 8 5 18	00310000001010000000210010300122000000151	1.000 1.000 934 750 1.000 1.000 1.000 1.000 1.000 950 1.000 1.000 1.000 1.000 1.000 1.000 1.000 1.000 1.000 1.000 1.000 1.000
Chattanooga	2 20	Ŏ	1.000	lona	5 4	0	1.000
Clemson	3	0	.750	Iowa State	2	1	.667
Colgate	5 3	Ŏ	1.000	Kansas State	3 4	Ŏ 1	1.000
Colorado State Coppin State	1	0	1.000	Lafayette	2	0	1.000
Cornell Creighton	1	0	1.000	Lehigh Long Island LSU	4	0	1.000
Dartmouth Dayton	2 4	0	1.000 1.000	Louisiana Tech	8 5	2	.889 .714
Denver DePaul	1 16	0	1.000 1.000	Louisville Loyola (Md.)	18	0	1.000
Drexel Duke	16 2 11	0 3 0	1.000 .786	Maine Manhattan	1	0	1.000
Duquesne E. Washington ECU	3 1 11	0	1.000	Marist Marquette	9	0	1.000
Fairtieid	8 1	0	1.000 1.000 1.000	Maryland Massachusetts	3	1	1.000 .750 .783
Fairleigh Dickinson Florida FIU	1 2 1 9	0 0 0	1.000 1.000 1.000	Miami Michigan State	1 3 1 4 9 6 3 18 2 2 3	1	.783 .667 1.000
Florida State Fordham	9	0	1.000 1.000 1.000	Minnesota Mississippi State Memphis	3 10	0 1 0	.750 1.000

N	EIN I 2							
	Monmouth Morgan State Nebraska Nevada New Hampshire Niagara North Carolina UNC Charlotte North Carolina St. Northeastern Northern Arizona Northern Arizona Northern Colorado Northwestern Notre Dame Oakland (Mich.) Ohio State Oklahoma Old Dominion Ole Miss Oregon Oregon State Pacific Penn State Pennsylvania Pepperdine Pittsburgh Prairie View A&M Providence Purdue Queens Quinnipiac Rhode Island Richmond Robert Morris Rutgers SMU St. Bonaventure St. Francis (Pa.) St. John's St. Joseph's (Pa.) St. Louis St. Peter's (N.J.) Sacred Heart	11311171641116261271322914412361282134011345112	00001040210001000100000004011000006000081000	1.000 1.000	San Diego State San Francisco Seton Hall Siena Southern Southern California South Carolina So. Mississippi Stanford Stony Brook Syracuse Temple Tennessee Tenn. Christian Texas Texas A&M Toledo Towson Tulane Tulsa UCF UCLA UMBC UNLV USF U.S. International Vanderbilt Vermont Villanova Virginia Va. Common. Virginia Tech Wake Forest Washington West Virginia Western Michigan Wichita State Wright State Xavier Yale	228111281111385131103121191151120643661103324111211	1020000070609000000000001201120100000000	.667 1.000 9.59 1.000

^{* -} Conference Tournament Champions



EVELYN **ADEBAYO**

R-SR | F | 6-2 | LONDON, ENGLAND | MURRAY STATE

SEASON/CAREER HIGHS

JEAJOI	y CARLER HIGHS	
	SEASON	CAREER
POINTS	2 at Temple (11/17/19)	28 at Tennessee (12/28/18)
FG MADE	1 at Temple (11/17/19)	10 at Tennessee (12/28/18)
3 FG MADE	<u>-</u>	3 at Eastern Kentucky (2/14/19)
FT MADE	1 vs. Virginia (11/17/19)	11 at UT Martin (1/10/19)
REBOUNDS	3 at Dayton (11/26/19)	20 vs. Eastern Illinois (2/7/19)
ASSISTS	-	3 (4x) last at Morehead State (2/28/19)
BLOCKS		2 at Southeastern Missouri (1/12/19)
STEALS		3 (2x) last at Jacksonville State (1/31/19)
MINUTES	8 at Dayton (11/26/19)	40 (5x) last at Morehead State (2/28/19)

PLAYER NOTES SEASON NOTES

CAREER NOTES

- 2019 All-OVC First Team
- 2019 OVC All-Newcomer Team
- Set Murray State's single-season double-double record with 19
- Played basketball at Murray State in 2018-19 Played at Gardner-Webb from 2015-17

PERSONAL

Hometown: London, England High School: Barking Abbey School

Family: Daughter of Susan Adebayo ... has three siblings, Steven, Nelson and Cynthia

Major: Currently pursuing a master's degree in

sport management.

OPPONENT	FG	PCT.	3FG	PCT.	FT	PCT.	O-D-T	PF	PTS	Α	то	BLK	STL	MIN
11/10 CAL	dnp													
11/13 at Vanderbilt	0-0	.000	0-0	.000	0-0	.000	0-0-0	0	0	0	0	0	0	4
11/17 at Temple	1-1	1.000	0-0	.000	0-0	.000	0-1-1	0	2	0	0	0	0	1_
11/19 VIRGINIA	0-1	.000	0-0	.000	1-2	.500	0-0-0	1	0	0	0	0	0	6
11/24 at Ohio State	dnp													
11/26 at Dayton	0-0	.000	0-0	.000	0-0	.000	1-2-3	1	0	0	1	0	0	88
12/05 at Seton Hall	dnp													
12/08 NOTRE DAME														
12/16 at DePaul														
12/22 vs. Oklahoma														
01/02 WICHITA STATE														
01/05 at SMU														
01/09 BAYLOR														
01/11 HOUSTON														
01/14 at Memphis														
01/16 at UCF														
01/19 TULSA														
01/23 TENNESSEE														
01/25 at ECU														
01/30 CINCINNATI														
02/03 OREGON														
02/07 MEMPHIS														
02/10 at South Carolina														
02/16 at USF														
02/19 TULANE														
02/22 UCF														
02/26 at Cincinnati														
02/29 at Houston														
03/02 USF														

ADEBA	YO CA	AREEI	R ST	ATS																				
SEASON	GP-GS	Mins	M/G	FG	FGA	PCT	3FG	3FGA	PCT	FT	FTA	PCT	OR	DR	Rebs	R/G	PF	Ast	A/G	TO	Blk	Stl	Pts	P/G
2015-16	29-0	278	9.6	28	78	.359	0	10	.000	17	25	.680	20	40	60	2.1	24	5	0.2	24	8	2	73	2.5
2016-17	27-7	485	18.0	54	149	.362	7	26	.269	38	54	.704	58	84	142	5.3	48	13	0.5	45	13	14	153	5.7
2017-18	red	shirt sea	son																					
2018-19	30-30	1048	34.9	190	406	.468	32	89	.360	134	172	.779	57	285	342	11.4	63	41	1.4	107	9	28	546	18.2
2019-20	4-0	18	4.6	1	2	.500	0	0	.000	1	2	.500	1	3	4	1.0	1	0	0.0	1	0	0	3	8.0
TOTAL	90-37	1831	20.3	273	635	.430	39	125	.312	190	253	.751	135	412	547	6.1	136	59	0.7	177	30	44	775	8.6



MOLLY BENT

SR | G | 5-9 | CENTERVILLE, MASS. | TABOR ACADEMY

SEASON/CAREER HIG	GHS
-------------------	-----

	, 0,	
	SEASON	CAREER
POINTS	10 at Seton Hall (12/5/19)	10 at Seton Hall (12/5/19)
FG MADE	4 at Seton Hall (12/5/19)	4 at Seton Hall (12/5/19)
3 FG MADE	2 at Seton Hall (12/5/19)	2 (4x) last at Seton Hall (12/5/19)
FT MADE		7 vs. Wichita State (2/10/18)
REBOUNDS	4 (2x) last at Seton Hall (12/5/19)	5 at Cincinnati (2/7/17)
ASSISTS	3 at Seton Hall (12/5/19)	5 vs. SMU (2/11/17)
BLOCKS		1 at SMU (1/14/17)
STEALS	3 at Dayton (11/26/19)	3 (3x) last at Dayton (11/26/19)
MINUTES	31 at Dayton (11/26/19)	31 at Dayton (11/26/19)

PLAYER NOTES SEASON NOTES

- Made first career start at Dayton (11/26/19); played career-high 31 minutes
- Scored career-high 10 points in second career start at Seton Hall (12/5/19)

PERSONAL

Hometown: Centerville, Mass. High School: Tabor Academy

Family: Daughter of George and Kathy Bent ... has three siblings, George, John and Sarah.

Major: Mathematics with minors in statistics and English.

OPPONENT		. O	250	- -		ВОТ	0 D T	DE	DTC		то	DLK	O.T.I	RAINI
OPPONENT	FG	PC I.	3FG	PC1.	FI	PC1.	O-D-T	PF	PIS	Α	10	BLK	SIL	WIIN
11/10 CAL	dnp													
11/13 at Vanderbilt	dnp													
11/17 at Temple	0-0	.000	0-0	.000		.000	0-0-0	1_	0	2	0	0	0	2
11/19 VIRGINIA	0-0	.000	0-0	.000	0-0	.000	0-0-0	1	0	1	0	0	1	11
11/24 at Ohio State	0-0	.000	0-0	.000	0-0	.000	0-0-0	0	0	0	0	0	0	2_
*11/26 at Dayton	2-4	.500	0-1	.000	0-0	.000	0-4-4	0	4	2	3	0	3	31_
*12/05 at Seton Hall	4-7	.571	2-3	.667	0-0	.000	0-4-4	0	10	3	1	0	0	27
12/08 NOTRE DAME														
12/16 at DePaul														
12/22 vs. Oklahoma														
01/02 WICHITA STATE														
01/05 at SMU														
01/09 BAYLOR														
01/11 HOUSTON														
01/14 at Memphis														
01/16 at UCF														
01/19 TULSA														
01/23 TENNESSEE														
01/25 at ECU														
01/30 CINCINNATI														
02/03 OREGON														
02/07 MEMPHIS														
02/10 at South Carolina														
02/16 at USF														
02/19 TULANE														
02/22 UCF														
02/26 at Cincinnati														
02/29 at Houston														
03/02 USF														

BENT (CAREE	R ST/	ATS																					
SEASON	GP-GS	Mins	M/G	FG	FGA	PCT	3FG	3FGA	PCT	FT	FTA	PCT	OR	DR	Rebs	R/G	PF	Ast	A/G	TO	Blk	Stl	Pts	P/G
2016-17	31-0	288	9.3	10	33	.303	5	15	.333	5	8	.625	11	27	38	1.2	23	35	1.1	20	1	13	30	1.0
2017-18	31-0	234	7.5	11	23	.478	2	6	.333	8	10	.800	4	32	36	1.2	16	19	0.6	30	0	13	32	1.0
2018-19	27-0	206	7.6	20	40	.500	11	20	.550	2	8	.250	6	12	18	0.7	10	22	8.0	16	0	11	53	2.0
2019-20	5-2	73	14.6	6	11	.545	2	4	.500	0	0	.000	0	8	8	1.6	2	8	1.6	4	0	4	14	2.8
TOTAL	94-2	802	8.5	47	107	.439	20	45	.444	15	26	.577	21	79	100	1.1	51	84	0.9	70	1	41	129	1.4



BATOULY CAMARA

R-SR | F | 6-2 | NEW YORK, N.Y. | KENTUCKY

SEASON	I/CAREER HIGHS	
	SEASON	CAREER
POINTS		14 at South Carolina (2/4/16)
FG MADE		7 at South Carolina (2/4/16)
3 FG MADE		
FT MADE		4 vs. Auburn (1/17/16)
REBOUNDS		10 vs. South Carolina (1/14/16)
ASSISTS		3 vs. Temple (2/18/18)
BLOCKS		2 (9x) last vs. Houston (3/2/19)
STEALS		2 vs. Saint Francis (3/17/18)

33 vs. LSU (2/7/16)

PLAYER NOTES SEASON NOTES

- Had a knee scope on Nov. 4; out for 6-8 weeks

CAREER NOTES

- Played basketball at Kentucky for one season before transferring to UConn.

USA BASKETBALL

- Earned a spot on the 2014 Women's U18 National Team trials roster.

PERSONAL

Hometown: New York, N.Y. **High School:** Blair Academy

Family: Daughter of Fanta Kaba ... has three

siblings: Mohammed, Diaka and Aicha.

Major: Currently pursuing a master's degree in

sport management.

2019-20 GAME-BY-GAME

MINUTES

2019-20 GAM														
OPPONENT	FG	PCT.	3FG	PCT.	FT	PCT.	O-D-T	PF	PTS	Α	TO	BLK	STL	MIN
11/10 CAL	dnp													
11/13 at Vanderbilt	dnp													
11/17 at Temple	dnp													
11/19 VIRGINIA	dnp													
11/24 at Ohio State	dnp													
11/26 at Dayton	dnp													
12/05 at Seton Hall	dnp													
12/08 NOTRE DAME														
12/16 at DePaul														
12/22 vs. Oklahoma														
01/02 WICHITA STATE														
01/05 at SMU														
01/09 BAYLOR														
01/11 HOUSTON														
01/14 at Memphis														
01/16 at UCF														
01/19 TULSA														
01/23 TENNESSEE														
01/25 at ECU														
01/30 CINCINNATI														
02/03 OREGON														
02/07 MEMPHIS														
02/10 at South Carolina														
02/16 at USF														
02/19 TULANE														
02/22 UCF														
02/26 at Cincinnati														
02/29 at Houston														
03/02 USF														

CAMAR	RA CAI	₹EER	SIA	IS																				
SEASON	GP-GS	Mins	M/G	FG	FGA	PCT	3FG	3FGA	PCT	FT	FTA	PCT	OR	DR	Rebs	R/G	PF	Ast	A/G	TO	Blk	Stl	Pts	P/G
2015-16	33-14	603	18.3	71	144	.493	0	1	.000	25	47	.532	34	108	142	4.3	89	19	0.6	60	30	6	167	5.1
2016-17	reds	shirt sea	son																					
2017-18	23-0	110	4.8	12	33	.364	0	0	.000	5	9	.556	14	16	30	1.3	15	10	0.4	8	2	4	29	1.3
2018-19	25-0	120	4.8	17	34	.500	0	1	.000	5	9	.556	9	20	29	1.2	15	9	0.4	10	5	6	39	1.6
2019-20	0-0	0	0.0	0	0	.000	0	0	.000	0	0	.000	0	0	0	0.0	0	0	0.0	0	0	0	0	0.0
TOTAL	81-14	833	10.3	100	211	.474	0	2	.000	35	65	.538	57	144	201	2.5	119	38	0.5	78	37	16	235	2.9



CRYSTAL DANGERFIELD

SR | G | 5-5 | MURFREESBORO, TENN. | BLACKMAN

SEASON	I/CAREER HIGHS		
	SEASON	CAREER	
POINTS	23 at Ohio State (11/24/19)	26 at Temple (1/19/19)	
FG MADE	8 at Ohio State (11/24/19)	10 at Temple (1/19/19)	
3 FG MADE	4 at Ohio State (11/24/19)	6 vs. Stanford (11/12/17)	
FT MADE	3 at Ohio State (11/24/19)	5 (2x) last vs. Buffalo (3/24/19)	
REBOUNDS	6 at Ohio State (11/24/19)	8 at Louisville (1/31/19)	
ASSISTS	6 at Ohio State (11/24/19)	12 vs. ECU (2/6/19)	
BLOCKS		1 (3x) last vs. UCF (1/27/19)	
STEALS	3 vs. Virginia (11/19/19)	4 (8x) last at Cincinnati (2/2/19)	
MINUTES	40 (2x) last at Ohio State (11/24/19)	40 (12x) last at Ohio State (11/24/19)	

PLAYER NOTES SEASON NOTES

- Missed games vs. Dayton and Seton Hall with back spasms

SEASON HONORS

- Preseason American Co-Player of the Year
- Preseason All-AAC First Team
- Nancy Lieberman Award Watch List
- Wooden Award Watch List
- Naismith Trophy Watch List
- Wade Trophy Watch List

CAREER HONORS

- 2019 NCAA Regional All-Tournament Team
- 2019 AAC First Team
- 2019 AAC All-Tournament Team
- 2018 AAC Third Team
- 2018 AAC All-Tournament Team
- 2017 AAC All-Freshman Team

USA BASKETBALL

- 2015 FIBA U19 World Championship gold medalist
- 2013 FIBA Americans U16 Championship gold
- 2017 FIBA U19 World Cup silver medalist
- One of five U.S. athletes to play on two USA U19 World Cup teams
- Named to 2016 USA U18 National Team but withdrew due to injury

PERSONAL

Hometown: Murfreesboro, Tenn.

High School: Blackman

Family: Daughter of Chris and Davonna Dangerfield ... has two older siblings, Komar and Brooke

... both parents served in the U.S. Army.

Major: Communication

2019-20 GAME-BY-GAME

ADDONENT		DAT	^	-		ВОТ	0 D =	ъ-	DTC		т.	DI I	O.T.	
OPPONENT							O-D-T	PF	PTS	Α_	TO		STL	
*11/10 CAL	5-14	.357	2-5	.400		1.000	2-3-5	1	14	2	3	0	1	40
*11/13 at Vanderbilt	3-8	.375	2-6	.333	0-0	.000	1-0-1	1_	8	4	4	0	2	39
*11/17 at Temple	5-12		3-7	.429		1.000		3	14	3	1	0	2	39
*11/19 VIRGINIA	3-9	.333	2-6	.333	0-0	.000	0-4-4	1	8	1	0	0	3	31
*11/24 at Ohio State	8-15	.533	4-8	.500	3-4	.750	0-6-6	0	23	6	3	0	2	40
11/26 at Dayton	dnp													
12/05 at Seton Hall	dnp													
12/08 NOTRE DAME														
12/16 at DePaul														
12/22 vs. Oklahoma														
01/02 WICHITA STATE														
01/05 at SMU														
01/09 BAYLOR														
01/11 HOUSTON														
01/14 at Memphis														
01/16 at UCF														
01/19 TULSA														
01/23 TENNESSEE														
01/25 at ECU														
01/30 CINCINNATI														
02/03 OREGON														
02/07 MEMPHIS														
02/10 at South Carolina														
02/16 at USF														
02/19 TULANE														
02/22 UCF														
02/26 at Cincinnati														
02/29 at Houston														
03/02 USF														

DANGERFIELD SEASON/CAREER SUPERLATIVES

	Season	Caree
Double-Digit Points	3	59
Double-Digit Assists	0	4
Double-Doubles	0	4

DANGE	ERFIEL	D CA	REE	R S1	TATS																			
SEASON	GP-GS	Mins	M/G	FG	FGA	PCT	3FG	3FGA	PCT	FT	FTA	PCT	OR	DR	Rebs	R/G	PF	Ast	A/G	TO	Blk	Stl	Pts	P/G
2016-17	31-6	743	24.0	73	181	.403	26	82	.317	16	27	.593	8	61	69	2.2	39	114	3.7	53	1	29	188	6.1
2017-18	35-35	1004	28.7	123	271	.454	62	138	.449	25	31	.806	9	63	72	2.1	35	142	4.1	53	0	59	333	9.5
2018-19	38-38	1327	34.9	184	427	.431	82	233	.352	61	66	.924	13	112	125	3.3	53	225	5.9	73	2	60	511	13.4
2019-20	5-5	188	37.5	24	58	.414	13	32	.406	6	7	.857	3	15	18	3.6	6	16	3.2	11	0	10	67	13.4
TOTAL	109-84	3262	29.9	404	937	.431	183	485	.377	108	131	.824	33	251	284	2.6	133	497	4.6	190	0	158	1099	10.1



KYLA IRWIN

SR | F | 6-2 | STATE COLLEGE, PA. | STATE COLLEGE HS

SEASON	I/CAREER HIGHS	
	SEASON	CAREER
POINTS	13 vs. Virginia (11/19/19)	13 vs. Virginia (11/19/19)
FG MADE	4 vs. Virginia (11/19/19)	4 (3x) last vs. Virginia (11/19/19)
3 FG MADE	2 (2x) last at Dayton (11/26/19)	2 (5x) last at Dayton (11/26/19)
FT MADE	3 vs. Virginia (11/19/19)	3 (3x) last vs. Virginia (11/19/19)
REBOUNDS	6 (2x) last at Dayton (11/26/19)	10 at Saint Louis (12/4/18)
ASSISTS	6 at Dayton (11/26/19)	6 at Dayton (11/26/19)
BLOCKS	2 vs. Virginia (11/19/19)	2 vs. Virginia (11/19/19)
STEALS		2 (3x) last vs. ECU (2/6/19)
MINUTES	36 at Dayton (11/26/19)	36 at Dayton (11/24/19)

PLAYER NOTES SEASON NOTES

- Set career highs in points and blocks and tied career highs for FG made, 3 FG made and assists vs. Virginia (11/19/19)

PERSONAL

Hometown: State College, Pa. **High School:** State College

Family: Daughter of Rob and Bethany Irwin ... has five siblings: Kate, Kristin, Robbie, Chris and

Patrick.

Major: Speech, language and hearing science

2019-20 OAM	L-D	1-0	7 1.	-										
OPPONENT	FG	PCT.	3FG	PCT.	FT	PCT.	O-D-T	PF	PTS	Α	TO	BLK	STL	MIN
*11/10 CAL	0-0	.000	0-0	.000	0-0	.000	0-1-1	1	0	0	0	0	0	11_
11/13 at Vanderbilt	dnp													
11/17 at Temple	3-3	1.000	1-1	1.000	0-0	.000	0-0-0	7	0	0	0	0	0	5_
11/19 VIRGINIA	4-4	1.000	2-2	1.000	3-4	.750	3-3-6	0	13	5	2	2	0	24_
11/24 at Ohio State	1-1	1.000	1-1	1.000	0-0	.000	0-2-2	1	3	1	1	0	0	19_
*11/26 at Dayton	3-4	.750	2-3	.667	0-0	.000	1-5-6	0	8	6	0	0	0	36
*12/05 at Seton Hall	0-1	.000	0-1	.000	0-0	.000	0-0-0	0	0	5	1	0	0	30_
12/08 NOTRE DAME														
12/16 at DePaul														
12/22 vs. Oklahoma														
01/02 WICHITA STATE														
01/05 at SMU														
01/09 BAYLOR														
01/11 HOUSTON														
01/14 at Memphis														
01/16 at UCF														
01/19 TULSA														
01/23 TENNESSEE														
01/25 at ECU														
01/30 CINCINNATI														
02/03 OREGON														
02/07 MEMPHIS														
02/10 at South Carolina														
02/16 at USF														
02/19 TULANE														
02/22 UCF														
02/26 at Cincinnati														
02/29 at Houston														
03/02 USF														

IRWIN	CARE	ER ST	ATS																					
SEASON	GP-GS	Mins	M/G	FG	FGA	PCT	3FG	3FGA	PCT	FT	FTA	PCT	OR	DR	Rebs	R/G	PF	Ast	A/G	TO	Blk	Stl	Pts	P/G
2016-17	31-0	243	7.8	24	52	.462	6	17	.353	15	23	.652	11	29	40	1.3	20	14	0.5	15	0	10	69	2.2
2017-18	31-0	291	9.4	33	70	.471	7	25	.280	2	9	.222	22	19	41	1.3	35	17	0.5	21	1	8	75	2.4
2018-19	30-2	310	10.3	19	46	.413	9	23	.391	1	5	.200	16	36	52	1.7	21	22	0.7	21	2	9	48	1.6
2019-20	6-3	125	20.9	11	13	.846	6	8	.750	3	4	.750	4	11	15	2.5	2	17	2.8	4	2	0	31	5.2
TOTAL	98-5	967	9.9	87	181	.481	28	73	.384	21	41	.512	53	95	148	1.5	78	70	0.7	61	5	27	223	2.3



MEGAN WALKER

JR | F | 6-1 | CHESTERFIELD, VA. | MONACAN

SEASON/CAREER HIGHS

	SEASON	CAREER
POINTS	29 at Seton Hall (12/5/19)	34 at Tulane (1/16/19)
FG MADE	10 (2x) last at Seton Hall (12/5/19)	11 at Tulane (1/16/19)
3 FG MADE	4 at Dayton (11/26/19)	4 (4x) last at Dayton (11/26/19)
FT MADE	6 at Seton Hall (12/5/19)	8 at Tulane (1/16/19)
REBOUNDS	12 at Dayton (11/26/19)	12 (3x) last at Dayton (11/26/19)
ASSISTS	4 at Ohio State (11/24/19)	5 vs. Purdue (11/24/18)
BLOCKS	1 (3x) last at Seton Hall (12/5/19)	2 vs. Louisville (3/31/19)
STEALS	3 at Vanderbilt (11/13/19)	5 vs. ECU (2/6/19)
MINUTES	40 (2x) last at Seton Hall (12/5/19)	40 (5x) last at Seton Hall (12/5/19)

PLAYER NOTES SEASON NOTES

- Has scored double-digit points in each game with four 20+ point performances

SEASON HONORS

- Preseason All-AAC First Team
- Cheryl Miller Award Watch List
- Naismith Trophy Watch List

CAREER HONORS

- 2019 All-AAC Third Team
- 2019 AAC All-Tournament Team

USA BASKETBALL

- Won gold at 2016 FIBA Americas U18 Championship
- Won silver medals at the 2017 FIBA U19 World Cup and 2016 FIBA 3x3 U18 World Champion-ship
- Member of 2016 U18 National Team and 2017 U19 National Team.

PERSONAL

Hometown: Chesterfield, Va. **High School:** Monacan

Family: Daughter of Johnetta and Keith Walker

... has one brother, Johnathan.

Major: Human development and family studies

2019-20 GAME-BY-GAME

2019-20 GAM	E-D	1 - G	MI											
OPPONENT	FG	PCT.	3FG	PCT.	FT	PCT.	O-D-T	PF	PTS	Α	TO	BLK	STL	MIN
*11/10 CAL	8-16	.500	2-3	.667	3-4	.750	0-10-10	4	21	1	2	1	0	35_
*11/13 at Vanderbilt	10-20	.500	3-8	.375	2-3	.667	0-8-8	2	25	2	1	0	3	38
*11/17 at Temple	5-11	.455	2-5	.400	3-4	.750	0-6-6	1	15	3	3	1	1	39
*11/19 VIRGINIA	7-15	.467	2-3	.667	3-4	.750	2-7-9	2	19	3	1	0	1	33
*11/24 at Ohio State	7-16	.438	1-5	.200	4-4	1.000	0-8-8	2	19	4	3	0	1	40_
*11/26 at Dayton	9-19	.474	4-6	.667	1-2	.500	0-12-12	3	23	2	5	1	0	33
*12/05 at Seton Hall	10-21	.476	3-6	.500	6-7	.857	3-2-5	3	29	3	4	1	1	40
12/08 NOTRE DAME														
12/16 at DePaul														
12/22 vs. Oklahoma														
01/02 WICHITA STATE														
01/05 at SMU														
01/09 BAYLOR														
01/11 HOUSTON														
01/14 at Memphis														
01/16 at UCF														
01/19 TULSA														
01/23 TENNESSEE														
01/25 at ECU														
01/30 CINCINNATI														
02/03 OREGON														
02/07 MEMPHIS														
02/10 at South Carolina														
02/16 at USF														
02/19 TULANE														
02/22 UCF														
02/26 at Cincinnati														
02/29 at Houston														
03/02 USF														

WALKER SEASON/CAREER SUPERLATIVES

	Season	Caree
Double-Digit Points	7	40
Double-Digit Rebounds	2	10
Double-Doubles	2	8

WALKE	ER CAI	REER	STA	TS																				
SEASON	GP-GS	Mins	M/G	FG	FGA	PCT	3FG	3FGA	PCT	FT	FTA	PCT	OR	DR	Rebs	R/G	PF	Ast	A/G	TO	Blk	Stl	Pts	P/G
2017-18	32-0	495	15.5	68	153	.444	13	35	.371	37	49	.755	23	82	105	3.3	29	29	0.9	28	5	11	186	5.8
2018-19	36-36	1125	31.3	168	367	.458	50	126	.397	49	66	.742	53	188	241	6.7	82	68	1.9	74	9	37	435	12.1
2019-20	7-7	260	37.1	56	118	.475	17	36	.472	22	28	.786	5	53	58	8.3	17	18	2.6	19	4	7	151	21.6
TOTAL	75-43	1880	25.1	292	638	.458	80	197	.406	108	143	.755	81	323	404	5.4	128	115	1.5	121	18	55	772	10.3



EVINA WESTBROOK

JR | G | 6-0 | SALEM, ORE. | TENNESSEE

SEASON/CAREE	R HIGHS
--------------	---------

	·, · · · · · · · · · · · · · · · · · ·	
	SEASON	CAREER
POINTS		29 (2x) last vs. Stanford (12/18/18)
FG MADE		12 at Oklahoma State (12/2/18)
3 FG MADE		3 (2x) last at Alabama (1/17/19)
FT MADE		8 vs. Belmont (12/30/18)
REBOUNDS		8 at Missouri (2/17/19)
ASSISTS		10 (2x) last vs. Auburn (2/14/19)
BLOCKS		3 (2x) last at Notre Dame (1/18/18)
STEALS		7 vs. Presbyterian (11/11/19)
MINUTES	_	42 at Texas A&M (1/11/18)

PLAYER NOTES SEASON NOTES

- Redshirting 2019-20 per NCAA transfer rules

CAREER HONORS

- 2018 SEC All-Freshman Team

USA BASKETBALL

- Won gold at 2016 FIBA Americas U18 Championship

PERSONAL

Hometown: Salem, Ore. **High School:** South Salem

Family: Daughter of James and Eva Westbrook ... has four siblings, James and Tko Westbrook,

Bryce Clifton and Tyler Antoun.

OPPONENT	— — FG	PCT	3FG	PCT	FT	PCT	O-D-T	ΡF	PTS	Δ	TΩ	BLK	STI	MIN
11/10 CAL	dnp	101.	01 0		•	101.	Q-D-1		1 10		10	DLIN	012	
11/13 at Vanderbilt	dnp													
11/17 at Temple	dnp													
11/19 VIRGINIA	dnp													
11/24 at Ohio State	dnp													
11/26 at Dayton	dnp													
12/05 at Seton Hall	dnp													
12/08 NOTRE DAME														
12/16 at DePaul														
12/22 vs. Oklahoma														
01/02 WICHITA STATE														
01/05 at SMU														
01/09 BAYLOR														
01/11 HOUSTON														
01/14 at Memphis														
01/16 at UCF														
01/19 TULSA														
01/23 TENNESSEE														
01/25 at ECU														
01/30 CINCINNATI														
02/03 OREGON														
02/07 MEMPHIS														
02/10 at South Carolina														
02/16 at USF														
02/19 TULANE														
02/22 UCF														
02/26 at Cincinnati														
02/29 at Houston														
03/02 USF														

WESTE	ROOK	CAR	EER	SIA	115																			
SEASON	GP-GS	Mins	M/G	FG	FGA	PCT	3FG	3FGA	PCT	FT	FTA	PCT	OR	DR	Rebs	R/G	PF	Ast	A/G	TO	Blk	Stl	Pts	P/G
2017-18	33-33	926	28.1	104	267	.390	27	85	.318	41	80	.513	23	69	92	2.8	77	143	4.3	121	23	30	276	8.4
2018-19	31-31	952	30.7	166	396	.419	38	100	.380	93	129	.721	26	87	113	3.6	90	163	5.3	101	3	49	463	14.9
2019-20	red	shirt sea	son																					
Total	64-64	1878	29.3	270	663	.407	65	185	.351	134	209	.641	49	156	205	3.2	167	306	4.8	222	26	79	739	11.5



OLIVIA **NELSON-ODODA**

SO | F | 6-5 | WINDER, GA. | WINDER BARROW

SEASON/CAREER HIGHS

	SEASON	CAREER	
POINTS	15 at Temple (11/17/19)	15 at Temple (11/17/19)	
FG MADE	7 (2x) last at Dayton (11/26/19)	7 (2x) last at Dayton (11/26/19)	
3 FG MADE			
FT MADE	5 at Temple (11/17/19)	7 vs. Seton Hall (12/8/18)	
REBOUNDS	13 vs. Cal (11/10/19)	17 vs. ECU (3/9/19)	
ASSISTS	4 (3x) last at Temple (11/17/19)	4 (3x) last at Temple (11/17/19)	
BLOCKS	7 at Dayton (11/26/19)	7 at Dayton (11/26/19)	
STEALS	3 vs. Cal (11/10/19)	4 at USF (3/4/19)	
MINUTES	38 at Ohio State (11/24/19)	38 at Ohio State (11/24/19)	

PLAYER NOTES SEASON NOTES

- Ranks second nationally with 30 blocks and 4.29 blocks per game
- Started the season with three straight double-doubles

SEASON HONORS

- American Player of the Week (11/18/19)
- Lisa Leslie Award Watch List

USA BASKETBALL

- Won gold with U.S. Senior National Team at 2019 FIBA AmeriCup
- Won 3x3 gold at the 2019 Pan Am Games
- Member of 2018 U18 U.S. National Team
- Won gold at FIBA Americans U18 Championship
- Member of 2016 U17 National Team
- Won bronze at FIBA U17 World Championship

PERSONAL

Hometown: Winder, Ga. **High School:** Winder Barrow

Family: Daughter of Sebastian Ododa and Heather Nelson-Ododa ... has two brothers, Alonso and Isaiah ... father, Sebastian, played basketball for Huntington University and the Kenyan National Team ... brother, Alonso, played collegiately for Richmond and Pitt and is currently in

the NBA G League.

Major: Economics

2019-20 GAM	E-D	1-6	MI											
OPPONENT	FG	PCT.	3FG	PCT.	FT F	PCT.	O-D-T	PF	PTS	Α	TO	BLK	STL	MIN
*11/10 CAL	4-15	.267	0-2	.000	3-3 1	.000	6-7-13	4	11	4	3	3	3	37
*11/13 at Vanderbilt	7-13	.538	0-0	.000	0-2 .	.000	7-5-12	3	14	4	4	5	2	14
*11/17 at Temple	5-13	.385	0-0	.000	5-5 1	.000	7-3-10	15	15	4	3	5	0	35
*11/19 VIRGINIA	3-4	.750	0-0	.000	3-5 .	750	1-5-6	3	9	2	3	4	1	19
*11/24 at Ohio State	3-7	.429	0-0	.000	0-0 .	.000	6-6-12	4	6	3	3	4	2	38
*11/26 at Dayton	7-17	.412	0-1	.000	0-0 .	.000	3-5-8	3	14	3	1	7	2	30
*12/05 at Seton Hall	4-5	.800	0-1	.000	0-0 .	.000	0-4-4	3	8	1	3	2	0	8
12/08 NOTRE DAME														
12/16 at DePaul														
12/22 vs. Oklahoma														
01/02 WICHITA STATE														
01/05 at SMU														
01/09 BAYLOR														
01/11 HOUSTON														
01/14 at Memphis														
01/16 at UCF														
01/19 TULSA														
01/23 TENNESSEE														
01/25 at ECU														
01/30 CINCINNATI														
02/03 OREGON														
02/07 MEMPHIS														
02/10 at South Carolina														
02/16 at USF														
02/19 TULANE														
02/22 UCF														
02/26 at Cincinnati														
02/29 at Houston														
03/02 USF														

NELSO	N-OD	ODA (CAR	EER	STA	TS																		
SEASON	GP-GS	Mins	M/G	FG	FGA	PCT	3FG	3FGA	PCT	FT	FTA	PCT	OR	DR	Rebs	R/G	PF	Ast	A/G	TO	Blk	Stl	Pts	P/G
2018-19	38-4	533	14.0	58	111	.523	0	0	.000	50	94	.532	46	99	145	3.8	75	25	0.7	33	54	15	166	4.4
2019-20	7-7	209	29.9	33	74	.446	0	4	.000	11	14	.786	30	35	65	9.3	21	21	3.0	20	30	10	77	11.0
TOTAL	45-11	741	16.5	91	185	.492	0	4	.000	61	108	.565	76	134	210	4.7	96	46	1.0	53	84	25	243	5.4



HRISTYN **WILLIAMS**

SO | G | 5-11 | LITTLE ROCK, ARK. | CENTRAL ARKANSAS

SEASON	/CAREER HIGHS	
	SEASON	CAREER
POINTS	24 vs. Cal (11/10/19)	28 at Notre Dame (12/3/18)
FG MADE	10 vs. Cal (11/10/19)	11 at Notre Dame (12/3/18)
3 FG MADE	2 (3x) last at Dayton (11/26/19)	5 vs. Purdue (11/24/18)
FT MADE	3 vs. Cal (11/10/19)	6 vs. ECU (3/9/19)
REBOUNDS	8 at Ohio State (11/24/19)	8 at Ohio State (11/24/19)
ASSISTS	4 (2x) last at Dayton (11/26/19)	6 vs. ECU (3/9/19)
BLOCKS		2 vs. UCF (3/11/19)
STEALS	3 at Vanderbilt (11/13/19)	4 (2x) last at Tulsa (2/24/19)
MINUTES	40 (3x) last at Ohio State (11/24/19)	40 (9x) last at Ohio State (11/24/19)

PLAYER NOTES SEASON NOTES

SEASON HONORS

- Preseason All-AAC Second Team
- Ann Meyers Drysdale Award Watch List
- Naismith Trophy Watch List

CAREER HONORS

- 2019 American Freshman of the Year
- 2019 American All-Freshman Team
- 2019 AAC All-Tournament Team

USA BASKETBALL

- Member of 2018 U18 U.S. National Team
- Won gold at FIBA Americans U18 Championship
- Won gold at 2017 FIBA 3x3 U18 World Cup
- Youngest member of 2017 U19 Team
- 2017 FIBA U19 World Cup silver medalist
- 2016 FIBA U17 World Championship bronze medalist

PERSONAL

Hometown: Little Rock, Ark. High School: Central Arkansas

Family: Daughter of Cheryl and Sherman Williams ... has five older siblings: Timothy, Andrew, Shelly, Amanda and Timia ... brother, Timothy, played baseball at Crowder College ... began playing basketball at 3 years old ... favorite player is LeBron James.

Major: Sociology with a minor in women's gen-

der studies

OPPONENT			3FG	PCT.	FT PCT.	O-D-T	PF	PTS	Α	то	BLK	STL	MIN
*11/10 CAL	10-17		1-3		4-6 .500	1-6-7	1	24	3	1	0	2	40
*11/13 at Vanderbilt	5-15	.333	1-5	.200	2-2 1.000	1-2-3	1	13	2	2	0	3	40
*11/17 at Temple	8-12	.667	2-4	.500	1-1 1.000	1-2-3	19	0	1	2	0	2	38
*11/19 VIRGINIA	7-14	.500	1-6	.167	2-3 .667	1-2-3	3	17	2	0	0	1	32
*11/24 at Ohio State	9-15	.600	2-4	.500	0-0 .000	1-7-8	2	20	4	2	0	0	40
*11/26 at Dayton	5-12	.417	2-6	.333	2-2 1.000	2-3-5	0	14	4	1	0	1	37
*12/05 at Seton Hall	6-12	.500	0-2	.000	0-0 .000	2-2-4	3	12	3	3	0	0	28
12/08 NOTRE DAME													
12/16 at DePaul													
12/22 vs. Oklahoma													
01/02 WICHITA STATE													
01/05 at SMU													
01/09 BAYLOR													
01/11 HOUSTON													
01/14 at Memphis													
01/16 at UCF													
01/19 TULSA													
01/23 TENNESSEE													
01/25 at ECU													
01/30 CINCINNATI													
02/03 OREGON													
02/07 MEMPHIS													
02/10 at South Carolina													
02/16 at USF													
02/19 TULANE													
02/22 UCF													
02/26 at Cincinnati													
02/29 at Houston													
03/02 USF													

WILLIA	MS C	AREE	R ST	ATS	;																			
SEASON	GP-GS	Mins	M/G	FG	FGA	PCT	3FG	3FGA	PCT	FT	FTA	PCT	OR	DR	Rebs	R/G	PF	Ast	A/G	TO	Blk	Stl	Pts	P/G
2018-19	38-38	1217	32.0	171	343	.499	47	128	.367	54	73	.740	49	73	122	3.2	69	86	2.3	52	8	46	443	11.7
2019-20	7-7	255	36.4	50	97	.515	9	30	.300	10	14	.714	9	24	33	4.7	10	19	2.7	11	0	9	119	17.0
TOTAL	45-45	1473	32.7	221	440	.502	56	158	.354	64	87	.736	58	97	155	3.4	79	105	2.3	63	8	55	562	12.5



AUBREY GRIFFIN

FR | G | 6-1 | OSSINING, N.Y. | OSSINING HS

_		\sim	NI A	10	A F	REE			\sim 1	10
3	13	UI	N		Ah	C C C	ĸ	пι	UГ	13

	., .,		
	SEASON	CAREER	
POINTS	25 at Seton Hall (12/5/19)	25 at Seton Hall (12/5/19)	
FG MADE	7 at Seton Hall (12/5/19)	7 at Seton Hall (12/5/19)	
3 FG MADE	1 at Seton Hall (12/5/19)	1 at Seton Hall (12/5/19)	
FT MADE	10 at Seton Hall (12/5/19)	10 at Seton Hall (12/5/19)	
REBOUNDS	12 at Seton Hall (12/5/19)	12 at Seton Hall (12/5/19)	
ASSISTS	2 vs. Virginia (11/19/19)	2 vs. Virginia (11/19/19)	
BLOCKS	2 vs. Cal (11/10/19)	2 vs. Cal (11/10/19)	
STEALS	4 at Vanderbilt (11/13/19)	4 at Vanderbilt (11/13/19)	
MINUTES	31 at Seton Hall (12/5/19)	31 at Seton Hall (12/5/19)	

PLAYER NOTES SEASON HONORS

- Broke out for career-high 25 points and 12 rebounds at Seton Hall, where both her parents attended and were student-athletes

BEFORE UCONN

- No. 33 in Class of 2019 by ESPN
- No. 6 recruit at her position
- 2019 McDonald's All-American
- 2019 WBCA All-American
- 2019 Miss New York Basketball

PERSONAL

Hometown: Ossining, N.Y. **High School:** Ossining

Family: Daughter of Adrian and Audrey Griffin ... has three siblings: Vanessa, Alan and Adrian Jr. ... father played basketball at Seton Hall and in the NBA for nine seasons, and is currently an assistant coach for the Toronto Raptors ... mother ran track and was an All-American at Seton Hall ... brother Alan currently plays at Illinois.

2019-20 GAM	E-D	1-6	MI											
OPPONENT	FG	PCT.	3FG	PCT.	FT	PCT.	O-D-T	PF	PTS	Α	TO	BLK	STL	MIN
11/10 CAL	0-1	.000	0-0	.000	1-4	.250	0-2-2	1	1	0	0	2	2	19
11/13 at Vanderbilt	2-5	.400	0-1	.000	0-0	.000	2-3-5	0	4	0	4	0	4	18
11/17 at Temple	3-4	.750	0-0	.000	3-5	.600	3-5-8	1	9	1	0	0	2	17
11/19 VIRGINIA	2-3	.667	0-0	.000	2-5	.400	1-2-3	1	6	2	2	0	2	15
11/24 at Ohio State	1-3	.333	0-0	.000	0-0	.000	1-1-2	0	2	0	0	0	1	7
11/26 at Dayton	3-4	.750	0-0	.000	0-0	.000	0-4-4	1	6	0	1	0	0	14
12/05 at Seton Hall	7-14	.500	1-4	.250	10-12	2.833	6-6-12	1	25	1	2	1	2	31
12/08 NOTRE DAME														
12/16 at DePaul														
12/22 vs. Oklahoma														
01/02 WICHITA STATE														
01/05 at SMU														
01/09 BAYLOR														
01/11 HOUSTON														
01/14 at Memphis														
01/16 at UCF														
01/19 TULSA														
01/23 TENNESSEE														
01/25 at ECU														
01/30 CINCINNATI														
02/03 OREGON														
02/07 MEMPHIS														
02/10 at South Carolina														
02/16 at USF														
02/19 TULANE														
02/22 UCF														
02/26 at Cincinnati														
02/29 at Houston														
03/02 USF														

GRIFFI	N CAR	REER	STA	ΓS																				
SEASON	GP-GS	Mins	M/G	FG	FGA	PCT	3FG	3FGA	PCT	FT	FTA	PCT	OR	DR	Rebs	R/G	PF	Ast	A/G	TO	Blk	Stl	Pts	P/G
2019-20	7-0	121	17.2	18	34	.529	1	5	.200	16	26	.615	13	23	36	5.1	5	4	0.6	9	3	13	53	7.6
TOTAL	7-0	121	17.2	18	34	.529	1	5	.200	16	26	.615	13	23	36	5.1	5	4	0.6	9	3	13	53	7.6
18															Gam	18 A	Not	re Da	me l	Gam	nel P	avilio	n I D	ec 8



ANNA MAKURAT

FR | G | 6-1 | SIERAKOWICE, POLAND | SPORT CHAMPIONSHIP SCHOOL

SEASON/CAREER HIGHS

	SEASON	CAREER
POINTS	10 vs. Virginia (11/19/19)	10 vs. Virginia (11/19/19)
FG MADE	4 vs. Virginia (11/19/19)	4 vs. Virginia (11/19/19)
3 FG MADE	2 (3x) last at Seton Hall (12/5/19)	2 (3x) last at Seton Hall (12/5/19)
FT MADE	1 vs. Cal (11/10/19)	1 vs. Cal (11/10/19)
REBOUNDS	11 at Seton Hall (12/5/19)	11 at Seton Hall (12/5/19)
ASSISTS	7 at Temple (11/17/19)	7 at Temple (11/17/19)
BLOCKS	1 vs. Virginia (11/19/19)	1 vs. Virginia (11/19/19)
STEALS	2 (2x) last at Vanderbilt (11/13/19)	2 (2x) last at Vanderbilt (11/13/19)
MINUTES	30 at Seton Hall (12/5/19)	30 at Seton Hall (12/5/19)

PLAYER NOTES SEASON NOTES

- Made first career start at Vanderbilt (11/13)

BEFORE UCONN

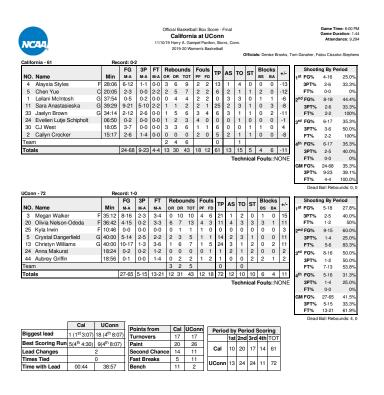
- Played last two seasons for Arka Gdynia in the Basket Liga Kobiet, Poland's top women's basketball league
- Represented Poland in the 2017 U-20 Women's European Championship
- First UConn player from Poland

PERSONAL

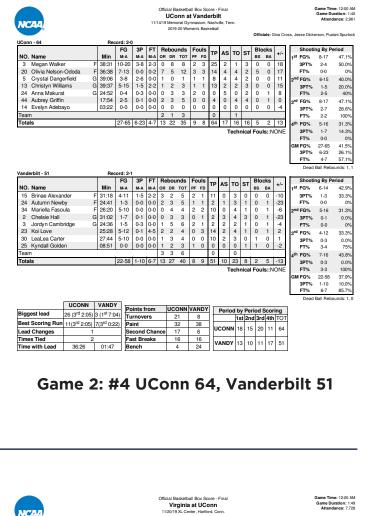
Hometown: Sierakowice, Poland High School: Sport Championship School Family: Daughter of Rafal and Magdalena Makurat ... has an older sister, Ola, who plays at Utah.

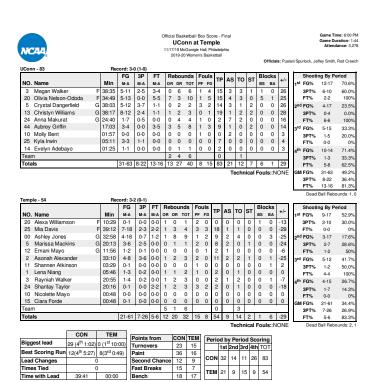
2019-20 GAM	C-D	1-0	AI											
OPPONENT	FG	PCT.	3FG	PCT.	FT	PCT.	O-D-T	PF	PTS	Α	TO	BLK	STL	MIN
11/10 CAL	0-2	.000	0-2	.000	1-2	.500	0-0-0	0	1	2	1	0	2	18
*11/13 at Vanderbilt	0-4	.000	0-3	.000	0-0	.000	0-3-3	2	0	5	0	0	2	25
*11/17 at Temple	1-7	.143	0-5	.000	0-0	.000	0-4-4	1	2	7	2	0	0	25
*11/19 VIRGINIA	4-9	.444	2-6	.333	0-0	.000	1-5-6	2	10	5	2	1	2	29
*11/24 at Ohio State	0-4	.000	0-3	.000	0-0	.000	0-1-1	0	0	1	2	0	1	14
11/26 at Dayton	2-2	1.000	2-2	1.000	0-0	.000	1-1-2	0	6	2	0	0	1	11
12/05 at Seton Hall	3-6	.500	2-3	.667	0-0	.000	3-8-11	0	8	2	0	0	0	30
12/08 NOTRE DAME														
12/16 at DePaul														
12/22 vs. Oklahoma														
01/02 WICHITA STATE														
01/05 at SMU														
01/09 BAYLOR														
01/11 HOUSTON														
01/14 at Memphis														
01/16 at UCF														
01/19 TULSA														
01/23 TENNESSEE														
01/25 at ECU														
01/30 CINCINNATI														
02/03 OREGON														
02/07 MEMPHIS														
02/10 at South Carolina														
02/16 at USF														
02/19 TULANE														
02/22 UCF														
02/26 at Cincinnati														
02/29 at Houston														
03/02 USF														

MAKUR	RAT C <i>F</i>	AREE	R ST	ATS																				
SEASON	GP-GS	Mins	M/G	FG	FGA	PCT	3FG	3FGA	PCT	FT	FTA	PCT	OR	DR	Rebs	R/G	PF	Ast	A/G	TO	Blk	Stl	Pts	P/G
2019-20	7-4	152	21.7	10	34	.294	6	24	.250	1	2	.500	5	22	27	3.9	5	24	3.4	7	1	8	27	3.9
TOTAL	7-4	152	21.7	10	34	.294	6	24	.250	1	2	.500	5	22	27	3.9	5	24	3.4	7	1	8	27	3.9

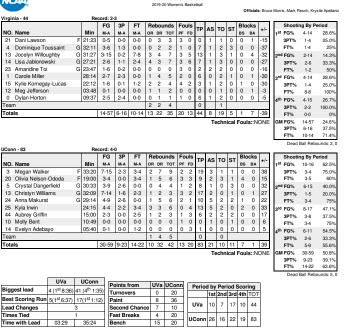




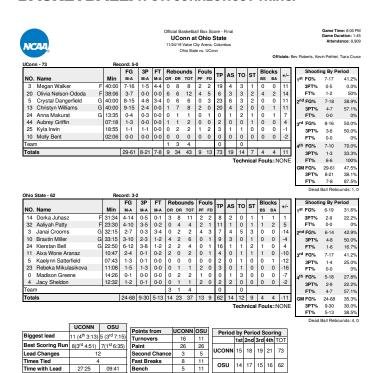




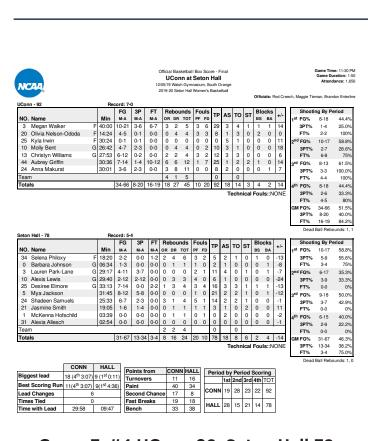
Game 3: #4 UConn 83, Temple 54



Game 4: #4 UConn 83, Virginia 44



Game 5: #4 UConn 73, Ohio State 62



Game 7: #4 UConn 92, Seton Hall 78



lavto	n - 37		Rec	ord: 3-3															Dead	Ball Reb	ounds: 1,
-,	··· •·			FG	3P	FT	Re	bou	nds	Fo	uls	ΤP	AS	то.	СТ	Blo	cks	+/-	Shootin	ng By P	eriod
NO.	Name		Min	M-A	M-A	M-A	OR	DR	тот	PF	FD	IP	AS	10	51	BS	BA	+/-	1st FG%	4-15	26.7
5	Kyla Whitehead	F	28:26	2-4	0-0	0-0	5	1	6	2	2	4	2	2	0	0	1	-19	3PT%	1-6	16.7
13	Julia Chandler	F	29:06	3-10	0-3	0-0	3	2	5	3	0	6	1	2	0	1	1	-14	FT%	4-4	100
1	Araion Bradshaw	G	22:13	1-8	0-2	0-0	0	5	5	0	0	2	2	1	0	0	0	-27	2 nd FG%	3-18	16.7
4	Shakeela Fowler	G	14:18	0-6	0-1	0-0	0	2	2	1	0	0	1	1	0	0	2	-12	3PT%	3-9	33.3
42	Jayla Scaife	G	29:50	3-14	2-5	4-4	0	6	6	1	3	12	0	2	0	1	3	-25	FT%	0-0	0
21	Erin Whalen		30:16	1-10	0-5	0-0	0	2	2	2	0	2	1	2	1	1	0	-35	3rd FG%	3-19	15.8
12	Jenna Giacone		28:44	4-15	2-8	1-2	0	4	4	1	1	11	1	0	0	0	1	-28	3PT%	0-6	0.0
23	Mariah Perez		07:08	0-0	0-0	0-0	1	0	1	0	2	0	0	0	0	0	0	-19	FT%	1-2	50
14	Ella Skeens		04:38	0-1	0-1	0-0	1	0	1	0	0	0	0	0	0	0	0	-4	4th FG%	4-16	25.0
3	Brittany Ward		02:35	0-0	0-0	0-0	0	0	0	0	0	0	0	1	0	0	0	-3	3PT%	0-4	0.0
10	Christine Szabo		01:23	0-0	0-0	0-0	0	0	0	0	0	0	0	0	0	0	0	-2	FT%	0-0	0
11	Amari Davidson		01:23	0-0	0-0	0-0	0	0	0	0	0	0	0	0	0	0	0	-2	GM FG%	14-68	20.6
Tear	n						4	0	4			0		0					3PT%	4-25	16.0
Γota	ıls			14-68	4-25	5-6	14	22	36	10	8	37	8	11	1	3	8	-38	FT%	5-6	83.39

	UC	DAY									
a			Points from	UC	DAY	Peri	od b	y Pe	riod	Sco	oring
Biggest lead	40 (4 th 6:18)	1 (1 st 9:12)	Turnovers	8	7		1st	2nd	3rd	4th	TOT
Best Scoring Run	13(1 st 1:46)	6(4 th 3:27)	Paint	34	14		1	_			
Lead Changes	4		Second Chance	9	11	UC	29	12	20	14	75
Times Tied	0		Fast Breaks	11	5	DAY	40	9	7	۰	37
Time with Lead	38:07	01:41	Bench	12	13	DAT	13	9	/	8	3/

Game 6: #5 UConn 75, Dayton 37

GAME-BY-GAME STARTERS

Date	Opponent		Score			Starters			FG	%	3FG %	FT	%	reb	a s	ti	to	a/to	pts	pt%
11-10-19	California	W	72-61	03 WALKER	05 DANGERFIELD	13 WILLIAMS	20 NELSON-ODODA	25 IRWIN	27-62	44	5-13 38	11-15	73	36	10	6	9	1.1	70	97.2
11-13-19	at Vanderbilt	W	64-51	03 WALKER	05 DANGERFIELD	13 WILLIAMS	20 NELSON-ODODA	24 MAKURAT	25-60	42	6-22 27	4-7	57	27	17	12	11	1.5	60	93.8
11-17-19	at Temple	W	83-54	03 WALKER	05 DANGERFIELD	13 WILLIAMS	20 NELSON-ODODA	24 MAKURAT	24-55	44	7-21 33	10-11	91	25	18	5	11	1.6	65	78.3
11-19-19	Virginia	W	83-44	03 WALKER	05 DANGERFIELD	13 WILLIAMS	20 NELSON-ODODA	24 MAKURAT	24-51	47	7-21 33	8-11	73	28	13	8	6	2.2	63	75.9
11-24-19	at Ohio State	W	73-62	03 WALKER	05 DANGERFIELD	13 WILLIAMS	20 NELSON-ODODA	24 MAKURAT	27-57	47	7-20 35	7-8	88	35	18	6	13	1.4	68	93.2
11-26-19	at Dayton	W	75-37	03 WALKER	10 BENT	13 WILLIAMS	20 NELSON-ODODA	25 IRWIN	26-56	46	8-17 47	3-4	75	35	17	6	10	1.7	63	84.0
12-05-19	at Seton Hall	W	92-78	03 WALKER	10 BENT	13 WILLIAMS	20 NELSON-ODODA	25 IRWIN	24-46	52	5-13 38	6-7	86	17	15	1	12	1.3	59	64.1
Starter Averages									25-55 4	16	6-18 35	7-9	78	29.0 1	5.4 6.	3 10	.3	1.5	64.0	82.7
Bench Averages									5-8 5	59	1-2 56	3-5	62	13.4	2.7 2.	4 2	.4	1.1	13.4	17.3

Starting Line	ıp Used				Games	Record
03 WALKER	05 DANGERFIELD	13 WILLIAMS	20 NELSON-ODODA	25 IRWIN	1	1-0
03 WALKER	05 DANGERFIELD	13 WILLIAMS	20 NELSON-ODODA	24 MAKURAT	4	4-0
03 WALKER	10 BENT	13 WILLIAMS	20 NELSON-ODODA	25 IRWIN	2	2-0

GAME-BY-GAME LEADERS

Opponent	Date	Score	Points	Rebounds	Assists	Steals	Blocked shots
California	11-10-19	72-61	24-WILLIAMS,CHRISTYN	13-NELSON-ODODA,OLIV	4-NELSON-ODODA,OLIV	3-NELSON-ODODA,OLIV	3-NELSON-ODODA,OLIV
Vanderbilt	11-13-19	64-51	25-WALKER,MEGAN	12-NELSON-ODODA,OLIV	5-MAKURAT,ANNA	4-GRIFFIN,AUBREY	5-NELSON-ODODA,OLIV
Temple	11-17-19	83-54	19-WILLIAMS,CHRISTYN	10-NELSON-ODODA,OLIV	7-MAKURAT,ANNA	2-DANGERFIELD,CRYST WILLIAMS,CHRISTYN GRIFFIN,AUBREY	5-NELSON-ODODA,OLIV
Virginia	11-19-19	83-44	19-WALKER,MEGAN	9-WALKER,MEGAN	5-MAKURAT,ANNA IRWIN,KYLA	3-DANGERFIELD,CRYST	4-NELSON-ODODA,OLIV
Ohio State	11-24-19	73-62	23-DANGERFIELD,CRYST	12-NELSON-ODODA,OLIV	6-DANGERFIELD,CRYST	2-DANGERFIELD,CRYST NELSON-ODODA,OLIV	4-NELSON-ODODA,OLIV
Dayton	11-26-19	75-37	23-WALKER,MEGAN	12-WALKER,MEGAN	6-IRWIN,KYLA	3-BENT,MOLLY	7-NELSON-ODODA,OLIV
Seton Hall	12-05-19	92-78	29-WALKER,MEGAN	12-GRIFFIN, AUBREY	5-IRWIN,KYLA	2-GRIFFIN,AUBREY	2-NELSON-ODODA,OLIV

UCONN INDIVIDUAL HIGHS

POINTS	20		Magan Walker at Satan Hall (12/05/10)
PUINTS	29		Megan Walker - at Seton Hall (12/05/19)
	25		Aubrey Griffin - at Seton Hall (12/05/19)
	25		Megan Walker - at Vanderbilt (11/13/19)
	24		Christyn Williams - California (11/10/19)
	23		Megan Walker - at Dayton (11/26/19)
	23		Crystal Dangerfield - at Ohio St. (11/24/19)
FIELD GOALS MADE	10		Megan Walker - at Seton Hall (12/05/19)
	10		Megan Walker - at Vanderbilt (11/13/19)
	10		Christyn Williams - California (11/10/19)
FIELD GOAL ATTEMPTS	21		Megan Walker - at Seton Hall (12/05/19)
	20		Megan Walker - at Vanderbilt (11/13/19)
FIELD GOAL PERCENTAGE (min 5 made)	.667	(8-12)	Christyn Williams - at Temple (11/17/19)
	.600	(9-15)	Christyn Williams - at Ohio St. (11/24/19)
3 PT FG MADE	4		Megan Walker - at Dayton (11/26/19)
	4		Crystal Dangerfield - at Ohio St. (11/24/19)
3 PT FG ATTEMPTS	8		Crystal Dangerfield - at Ohio St. (11/24/19)
	8		Megan Walker - at Vanderbilt (11/13/19)
3 PT FG PERCENTAGE (min 2 made)	1.000	(2-2)	Anna Makurat - at Dayton (11/26/19)
	1.000	(2-2)	Kyla Irwin - Virginia (11/19/19)
FREE THROWS MADE	10		Aubrey Griffin - at Seton Hall (12/05/19)
	6		Megan Walker - at Seton Hall (12/05/19)
FREE THROW ATTEMPTS	12		Aubrey Griffin - at Seton Hall (12/05/19)
	7		Megan Walker - at Seton Hall (12/05/19)
FREE THROW PERCENTAGE (min 3 made)	1.000	(5-5)	Olivia Nelson-Ododa - at Temple (11/17/19)
	1.000	(4-4)	Megan Walker - at Ohio St. (11/24/19)
	1.000	(3-3)	Olivia Nelson-Ododa - California (11/10/19)
REBOUNDS	13		Olivia Nelson-Ododa - California (11/10/19)
	12		Aubrey Griffin - at Seton Hall (12/05/19)
	12		Megan Walker - at Dayton (11/26/19)
	12		Olivia Nelson-Ododa - at Ohio St. (11/24/19)
	12		Olivia Nelson-Ododa - at Vanderbilt (11/13/19)
ASSISTS	7		Anna Makurat - at Temple (11/17/19)
	6		Kyla Irwin - at Dayton (11/26/19)
	6		Crystal Dangerfield - at Ohio St. (11/24/19)
STEALS	4		Aubrey Griffin - at Vanderbilt (11/13/19)
	3		Molly Bent - at Dayton (11/26/19)
	3		Crystal Dangerfield - Virginia (11/19/19)
	3		Christyn Williams - at Vanderbilt (11/13/19)
	3		Megan Walker - at Vanderbilt (11/13/19)
	3		Olivia Nelson-Ododa - California (11/10/19)
BLOCKED SHOTS	7		Olivia Nelson-Ododa - at Dayton (11/26/19)
	5		Olivia Nelson-Ododa - at Temple (11/17/19)
	5		Olivia Nelson-Ododa - at Vanderbilt (11/13/19)
TURNOVERS	5		Megan Walker - at Dayton (11/26/19)
	4		Megan Walker - at Seton Hall (12/05/19)
	4		Aubrey Griffin - at Vanderbilt (11/13/19)
	4		Olivia Nelson-Ododa - at Vanderbilt (11/13/19)
	4		Crystal Dangerfield - at Vanderbilt (11/13/19)
FOULS	4		Olivia Nelson-Ododa - at Ohio St. (11/24/19)
	4		Megan Walker - California (11/10/19)
	T:		3

BASKETBALL. IT'S A CONNECTICUT THING. OPPONENT INDIVIDUAL HIGHS

OILLINI IIIDIV			1110110
POINTS	25		Sara Anastasieska - California (11/10/19)
	21		Mya Jackson - at Seton Hall (12/05/19)
	18		Mia Davis - at Temple (11/17/19)
	16		Desiree Elmore - at Seton Hall (12/05/19)
	16		Kierstan Bell - at Ohio St. (11/24/19)
FIELD GOALS MADE	9		Sara Anastasieska - California (11/10/19)
	8		Mya Jackson - at Seton Hall (12/05/19)
FIELD GOAL ATTEMPTS	21		Sara Anastasieska - California (11/10/19)
	18		Mia Davis - at Temple (11/17/19)
FIELD GOAL PERCENTAGE (min 5 made)	.857	(6-7)	Shadeen Samuels - at Seton Hall (12/05/19)
	.667	(8-12)	Mya Jackson - at Seton Hall (12/05/19)
3 PT FG MADE	5		Mya Jackson - at Seton Hall (12/05/19)
- · · · · · · · · · · · · · · · · · · ·	5		Sara Anastasieska - California (11/10/19)
3 PT FG ATTEMPTS	12		Alexis Lewis - at Seton Hall (12/05/19)
JIII GAITEM 13	10		Sara Anastasieska - California (11/10/19)
3 PT FG PERCENTAGE (min 2 made)	.667	(2-3)	Shadeen Samuels - at Seton Hall (12/05/19)
3 FT T G F ENCENTAGE (IIIII 2 IIIaue)	.667	(2-3)	Braxtin Miller - at Ohio St. (11/24/19)
	.667	(2-3)	Carole Miller - Virginia (11/19/19)
	.667	(2-3)	Mia Davis - at Temple (11/17/19)
FREE THROWS MADE	7	(2-3)	Jocelyn Willoughby - Virginia (11/19/19)
FREE I TROWS MADE			
	4		Jayla Scaife - at Dayton (11/26/19) Koi Love - at Vanderbilt (11/13/19)
EDEC TUDOW ATTEMPTS	4		
FREE THROW ATTEMPTS	8		Jocelyn Willoughby - Virginia (11/19/19)
	5	(4.4)	Koi Love - at Vanderbilt (11/13/19)
FREE THROW PERCENTAGE (min 3 made)	1.000	(4-4)	Jayla Scaife - at Dayton (11/26/19)
	.875	(7-8)	Jocelyn Willoughby - Virginia (11/19/19)
REBOUNDS	11		Dorka Juhasz - at Ohio St. (11/24/19)
	9		Ashley Jones - at Temple (11/17/19)
	9		Alaysia Styles - California (11/10/19)
ASSISTS	4		Lauren Park-Lane - at Seton Hall (12/05/19)
	4		Janai Crooms - at Ohio St. (11/24/19)
STEALS	3		Janai Crooms - at Ohio St. (11/24/19)
	3		Dominique Toussaint - Virginia (11/19/19)
	3		Chelsie Hall - at Vanderbilt (11/13/19)
BLOCKED SHOTS	2		Chen Yue - California (11/10/19)
	1		Desiree Elmore - at Seton Hall (12/05/19)
	1		Selena Philoxy - at Seton Hall (12/05/19)
	1		Julia Chandler - at Dayton (11/26/19)
	1		Erin Whalen - at Dayton (11/26/19)
	1		Jayla Scaife - at Dayton (11/26/19)
	1		Dorka Juhasz - at Ohio St. (11/24/19)
	1		Aaliyah Patty - at Ohio St. (11/24/19)
TURNOVERS	5		Janai Crooms - at Ohio St. (11/24/19)
	4		Ashley Jones - at Temple (11/17/19)
	4		Koi Love - at Vanderbilt (11/13/19)
	4		Chelsie Hall - at Vanderbilt (11/13/19)
	1 4		Mariella Fasoula - at Vanderbilt (11/13/19)
	4		Alaysia Styles California (11/10/10)
	4		Alaysia Styles - California (11/10/19)
FOULS			Shadeen Samuels - at Seton Hall (12/05/19)
FOULS	4		
FOULS	4 5		Shadeen Samuels - at Seton Hall (12/05/19)
FOULS	5 4		Shadeen Samuels - at Seton Hall (12/05/19) Alexis Lewis - at Seton Hall (12/05/19)

UCONN TEAM HIGHS

POINTS	92		at Seton Hall (12/05/19)
	83		Virginia (11/19/19)
	83		at Temple (11/17/19)
	75		at Dayton (11/26/19)
	73		at Ohio St. (11/24/19)
FIELD GOALS MADE	34		at Seton Hall (12/05/19)
	31		at Dayton (11/26/19)
	31		at Temple (11/17/19)
FIELD GOAL ATTEMPTS	66		at Seton Hall (12/05/19)
	65		at Vanderbilt (11/13/19)
	65		California (11/10/19)
FIELD GOAL PERCENTAGE	.515	(34-66)	at Seton Hall (12/05/19)
	.508	(30-59)	Virginia (11/19/19)
3 PT FG MADE	10		at Dayton (11/26/19)
	9		Virginia (11/19/19)
3 PT FG ATTEMPTS	23		Virginia (11/19/19)
	23		at Vanderbilt (11/13/19)
3 PT FG PERCENTAGE	.526		at Dayton (11/26/19)
	.400	(8-20)	at Seton Hall (12/05/19)
FREE THROWS MADE	16		at Seton Hall (12/05/19)
	14		Virginia (11/19/19)
FREE THROW ATTEMPTS	22		Virginia (11/19/19)
	21		California (11/10/19)
FREE THROW PERCENTAGE	.875	(7-8)	at Ohio St. (11/24/19)
	.842	(16-19)	at Seton Hall (12/05/19)
REBOUNDS	49		at Dayton (11/26/19)
	45		at Seton Hall (12/05/19)
ASSISTS	21		Virginia (11/19/19)
	21		at Temple (11/17/19)
STEALS	16		at Vanderbilt (11/13/19)
	11		Virginia (11/19/19)
BLOCKED SHOTS	8		at Dayton (11/26/19)
	7		Virginia (11/19/19)
TURNOVERS	16		at Vanderbilt (11/13/19)
	14		at Seton Hall (12/05/19)
	14		at Ohio St. (11/24/19)
FOULS	13		Virginia (11/19/19)
	12		California (11/10/19)

UCONN TEAM LOWS

POINTS	64		at Vanderbilt (11/13/19)
	72		California (11/10/19)
	73		at Ohio St. (11/24/19)
	75		at Dayton (11/26/19)
	83		Virginia (11/19/19)
	83		at Temple (11/17/19)
FIELD GOALS MADE	27		at Vanderbilt (11/13/19)
	27		California (11/10/19)
FIELD GOAL ATTEMPTS	59		Virginia (11/19/19)
	61		at Ohio St. (11/24/19)
FIELD GOAL PERCENTAGE	.415	(27-65)	at Vanderbilt (11/13/19)
	.415	(27-65)	California (11/10/19)
3 PT FG MADE	5		California (11/10/19)
	6		at Vanderbilt (11/13/19)
3 PT FG ATTEMPTS	15		California (11/10/19)
	19		at Dayton (11/26/19)
3 PT FG PERCENTAGE	.261	(6-23)	at Vanderbilt (11/13/19)
	.333	(5-15)	California (11/10/19)
FREE THROWS MADE	3		at Dayton (11/26/19)
	4		at Vanderbilt (11/13/19)
FREE THROW ATTEMPTS	4		at Dayton (11/26/19)
	7		at Vanderbilt (11/13/19)
FREE THROW PERCENTAGE	.571	(4-7)	at Vanderbilt (11/13/19)
	.619	(13-21)	California (11/10/19)
REBOUNDS	35		at Vanderbilt (11/13/19)
	40		at Temple (11/17/19)
ASSISTS	12		California (11/10/19)
	17		at Vanderbilt (11/13/19)
STEALS	3		at Seton Hall (12/05/19)
	7		at Dayton (11/26/19)
	7		at Ohio St. (11/24/19)
	7		at Temple (11/17/19)
BLOCKED SHOTS	4		at Seton Hall (12/05/19)
	4		at Ohio St. (11/24/19)
TURNOVERS	10		Virginia (11/19/19)
	10		California (11/10/19)
FOULS	8		at Dayton (11/26/19)
	8		at Temple (11/17/19)

BASKETBALL. IT'S A CONNECTICUT THING. OPPONENT TEAM HIGHS

62	<u> </u>	111	<i>,</i> ,,,,,,,,,,,,,,,,,,,,,,,,,,,,,,,,,,,	
California (11/10/19)	POINTS	78		at Seton Hall (12/05/19)
S4		62		at Ohio St. (11/24/19)
STEELD GOALS MADE		61		California (11/10/19)
FIELD GOALS MADE		54		at Temple (11/17/19)
24		51		at Vanderbilt (11/13/19)
California (11/10/19)	FIELD GOALS MADE	31		at Seton Hall (12/05/19)
FIELD GOAL ATTEMPTS		24		at Ohio St. (11/24/19)
B		24		California (11/10/19)
FIELD GOAL PERCENTAGE	FIELD GOAL ATTEMPTS	68		at Dayton (11/26/19)
A63 (31-67) at Seton Hall (12/05/19) at Vanderbilt (11/13/19)		68		at Ohio St. (11/24/19)
379 (22-58) at Vanderbilt (11/13/19) 3		68		California (11/10/19)
3 PT FG MADE	FIELD GOAL PERCENTAGE	.463	(31-67)	at Seton Hall (12/05/19)
9		.379	(22-58)	at Vanderbilt (11/13/19)
9 California (11/10/19)	3 PT FG MADE	13		at Seton Hall (12/05/19)
3 PT FG ATTEMPTS		9		at Ohio St. (11/24/19)
30				California (11/10/19)
3 PT FG PERCENTAGE	3 PT FG ATTEMPTS	34		at Seton Hall (12/05/19)
382 (13-34) at Seton Hall (12/05/19)		30		at Ohio St. (11/24/19)
Transfer Free Throws Made	3 PT FG PERCENTAGE	.391	(9-23)	California (11/10/19)
The first throw attempts		.382	(13-34)	at Seton Hall (12/05/19)
FREE THROW ATTEMPTS 14 Virginia (11/19/19) 13 at Ohio St. (11/24/19) FREE THROW PERCENTAGE 1.000 (4-4) California (11/10/19) .857 (6-7) at Vanderbilt (11/13/19) REBOUNDS 43 California (11/10/19) ASSISTS 18 at Seton Hall (12/05/19) ASSISTS 18 at Seton Hall (12/05/19) 3t Ohio St. (11/24/19) at Ohio St. (11/24/19) STEALS 9 at Ohio St. (11/24/19) BLOCKED SHOTS 4 at Ohio St. (11/24/19) California (11/10/19) California (11/10/19) TURNOVERS 23 at Vanderbilt (11/13/19) Virginia (11/19/19) Virginia (11/19/19) FOULS 20 at Seton Hall (12/05/19)	FREE THROWS MADE	10		Virginia (11/19/19)
13		6		
1.000	FREE THROW ATTEMPTS	14		
SET Colifornia (11/13/19) California (11/10/19) at Vanderbilt (11/13/19) ASSISTS 18 at Seton Hall (12/05/19) at Ohio St. (11/24/19) STEALS 9 at Ohio St. (11/24/19) at Vanderbilt (11/13/19) BLOCKED SHOTS 4 California (11/10/19) California (11/10/19) TURNOVERS 23 at Vanderbilt (11/13/19) Virginia (11/19/19) FOULS 20 at Seton Hall (12/05/19)		13		
REBOUNDS 43 California (11/10/19) at Vanderbilt (11/13/19) ASSISTS 18 at Seton Hall (12/05/19) at Ohio St. (11/24/19) STEALS 9 at Ohio St. (11/24/19) at Vanderbilt (11/13/19) BLOCKED SHOTS 4 at Ohio St. (11/24/19) California (11/10/19) TURNOVERS 23 at Vanderbilt (11/13/19) Virginia (11/19/19) FOULS 20 at Seton Hall (12/05/19)	FREE THROW PERCENTAGE	1.000		
ASSISTS			(6-7)	
ASSISTS 18 at Seton Hall (12/05/19) at Ohio St. (11/24/19) 8 at Ohio St. (11/24/19) at Vanderbilt (11/13/19) BLOCKED SHOTS 4 at Ohio St. (11/24/19) at Ohio St. (11/24/19) California (11/10/19) TURNOVERS 23 at Vanderbilt (11/13/19) Virginia (11/19/19) FOULS 20 at Seton Hall (12/05/19)	REBOUNDS	43		
STEALS 9 at Ohio St. (11/24/19) 8 at Vanderbilt (11/13/19) BLOCKED SHOTS 4 at Ohio St. (11/24/19) California (11/10/19) California (11/10/19) TURNOVERS 23 at Vanderbilt (11/13/19) FOULS 20 at Seton Hall (12/05/19)		<u> </u>		
STEALS 9 at Ohio St. (11/24/19) at Vanderbilt (11/13/19) BLOCKED SHOTS 4 at Ohio St. (11/24/19) California (11/10/19) TURNOVERS 23 at Vanderbilt (11/13/19) Virginia (11/19/19) FOULS 20 at Seton Hall (12/05/19)	ASSISTS	:		
BLOCKED SHOTS 4 at Ohio St. (11/24/19) California (11/10/19) California (11/10/19) TURNOVERS 23 at Vanderbilt (11/13/19) FOULS 20 at Seton Hall (12/05/19)		<u> </u>		
BLOCKED SHOTS 4 at Ohio St. (11/24/19) California (11/10/19) TURNOVERS 23 at Vanderbilt (11/13/19) Virginia (11/19/19) Virginia (11/19/19) FOULS 20 at Seton Hall (12/05/19)	STEALS	9		
TURNOVERS 23 at Vanderbilt (11/13/19) FOULS 20 at Seton Hall (12/05/19)		8		
TURNOVERS 23 at Vanderbilt (11/13/19) 19 Virginia (11/19/19) FOULS 20 at Seton Hall (12/05/19)	BLOCKED SHOTS	4		
19 Virginia (11/19/19) FOULS 20 at Seton Hall (12/05/19)				
FOULS 20 at Seton Hall (12/05/19)	TURNOVERS	:		
				÷
20 Virginia (11/19/19)	FOULS	1		
		20		Virginia (11/19/19)

BASKETBALL. IT'S A CONNECTICUT THING. OPPONENT TEAM LOWS

POINTS	37		at Dayton (11/26/19)
	44		Virginia (11/19/19)
	51		at Vanderbilt (11/13/19)
	54		at Temple (11/17/19)
	61		California (11/10/19)
FIELD GOALS MADE	14		at Dayton (11/26/19)
	14		Virginia (11/19/19)
FIELD GOAL ATTEMPTS	57		Virginia (11/19/19)
	58		at Vanderbilt (11/13/19)
FIELD GOAL PERCENTAGE	.206	(14-68)	at Dayton (11/26/19)
	.246	(14-57)	Virginia (11/19/19)
3 PT FG MADE	1		at Vanderbilt (11/13/19)
	4		at Dayton (11/26/19)
3 PT FG ATTEMPTS	10		at Vanderbilt (11/13/19)
	16		Virginia (11/19/19)
3 PT FG PERCENTAGE	.100	(1-10)	at Vanderbilt (11/13/19)
	.160	(4-25)	at Dayton (11/26/19)
FREE THROWS MADE	3		at Seton Hall (12/05/19)
	4		California (11/10/19)
FREE THROW ATTEMPTS	4		at Seton Hall (12/05/19)
	4		California (11/10/19)
FREE THROW PERCENTAGE	.385	(5-13)	at Ohio St. (11/24/19)
	.714	(10-14)	Virginia (11/19/19)
REBOUNDS	24		at Seton Hall (12/05/19)
	32		at Temple (11/17/19)
ASSISTS	8		at Dayton (11/26/19)
	8		Virginia (11/19/19)
STEALS	1		at Dayton (11/26/19)
	2		at Temple (11/17/19)
BLOCKED SHOTS	1		Virginia (11/19/19)
	1		at Temple (11/17/19)
TURNOVERS	8		at Seton Hall (12/05/19)
	11		at Dayton (11/26/19)
FOULS	8		at Vanderbilt (11/13/19)
	10		at Dayton (11/26/19)

BASKETBALL. IT'S A CONNECTICUT THING. UCONN SEASON/CAREER STATISTICS

				Seasor	ո Stat	istic	5							Career	Stati	stics				
Player	GP-GS	MIN/G	FG%	3FG%	FT%	R/G	A/G	STL	BLK	PTS/G	GP-GS	MIN/G	FG%	3FG%	FT%	R/G	A/G	STL	BLK	PTS/G
ADEBAYO, Evelyn	4-0	4.6	.500	.000	.500	1.0	0.0	0	0	0.8	4-0	4.6	.500	.000	.500	1.0	0.0	0	0	0.8
BENT, Molly	5-2	14.6	.545	.500	.000	1.6	1.6	4	0	2.8	94-2	8.5	.439	.444	.577	1.1	0.9	41	1	1.4
DANGERFIELD, Crystal	5-5	37.5	.414	.406	.857	3.6	3.2	10	0	13.4	109-84	29.9	.431	.377	.824	2.6	4.6	158	3	10.1
GRIFFIN, Aubrey	7-0	17.2	.529	.200	.615	5.1	0.6	13	3	7.6	7-0	17.2	.529	.200	.615	5.1	0.6	13	3	7.6
IRWIN, Kyla	6-3	20.9	.846	.750	.750	2.5	2.8	0	2	5.2	98-5	9.9	.481	.384	.512	1.5	0.7	27	5	2.3
MAKURAT, Anna	7-4	21.7	.294	.250	.500	3.9	3.4	8	1	3.9	7-4	21.7	.294	.250	.500	3.9	3.4	8	1	3.9
NELSON-ODODA, Olivia	7-7	29.9	.446	.000	.786	9.3	3.0	10	30	11.0	45-11	16.5	.492	.000	.565	4.7	1.0	25	84	5.4
WALKER, Megan	7-7	37.1	.475	.472	.786	8.3	2.6	7	4	21.6	75-43	25.1	.458	.406	.755	5.4	1.5	55	18	10.3
WILLIAMS, Christyn	7-7	36.4	.515	.300	.714	4.7	2.7	9	0	17.0	45-45	32.7	.502	.354	.736	3.4	2.3	55	8	12.5

Scoring

			Seas	on Sta	tistics				Career Statistics										
Player	FG-FGA	FG%	3FG-3FGA	3FG%	FT-FTA	FT%	PTS	PTS/G	FG-FGA	FG%	3FG-3FGA	3FG%	FT-FTA	FT%	PTS	PTS/G			
ADEBAYO, Evelyn	1-2	.500	0-0	.000	1-2	.500	3	0.8	1-2	.500	0-0	.000	1-2	.500	3	0.8			
BENT, Molly	6-11	.545	2-4	.500	0-0	.000	14	2.8	47-107	.439	20-45	.444	15-26	.577	129	1.4			
DANGERFIELD, Crystal	24-58	.414	13-32	.406	6-7	.857	67	13.4	404-937	.431	183-485	.377	108-131	.824	1099	10.1			
GRIFFIN, Aubrey	18-34	.529	1-5	.200	16-26	.615	53	7.6	18-34	.529	1-5	.200	16-26	.615	53	7.6			
IRWIN, Kyla	11-13	.846	6-8	.750	3-4	.750	31	5.2	87-181	.481	28-73	.384	21-41	.512	223	2.3			
MAKURAT, Anna	10-34	.294	6-24	.250	1-2	.500	27	3.9	10-34	.294	6-24	.250	1-2	.500	27	3.9			
NELSON-ODODA, Olivia	33-74	.446	0-4	.000	11-14	.786	77	11.0	91-185	.492	0-4	.000	61-108	.565	243	5.4			
WALKER, Megan	56-118	.475	17-36	.472	22-28	.786	151	21.6	292-638	.458	80-197	.406	108-143	.755	772	10.3			
WILLIAMS, Christyn	50-97	.515	9-30	.300	10-14	.714	119	17.0	221-440	.502	56-158	.354	64-87	.736	562	12.5			

Totals

			S	eason S	tatistic	s					С	areer S	tatistic	s		
Player	O-REB	D-REB	TOTAL	PF	FO	Α	TO	A/TO	O-REB	D-REB	TOTAL	PF	FO	Α	TO	A/TO
ADEBAYO, Evelyn	1	3	4	1	0	0	1	0.0	1	3	4	1	0	0	1	0.0
BENT, Molly	0	8	8	2	0	8	4	2.0	21	79	100	51	0	84	70	1.2
DANGERFIELD, Crystal	3	15	18	6	0	16	11	1.5	33	251	284	133	0	497	190	2.6
GRIFFIN, Aubrey	13	23	36	5	0	4	9	0.4	13	23	36	5	0	4	9	0.4
IRWIN, Kyla	4	11	15	2	0	17	4	4.3	53	95	148	78	0	70	61	1.1
MAKURAT, Anna	5	22	27	5	0	24	7	3.4	5	22	27	5	0	24	7	3.4
NELSON-ODODA, Olivia	30	35	65	21	0	21	20	1.1	76	134	210	96	1	46	53	0.9
WALKER, Megan	5	53	58	17	0	18	19	0.9	81	323	404	128	0	115	121	1.0
WILLIAMS, Christyn	9	24	33	10	0	19	11	1.7	58	97	155	79	0	105	63	1.7

SEASON/CONFERENCE STATISTICS

				Overa	all Sta	tistics	5						(Confer	ence S	tatisti	cs			
Player	GP-GS	MIN/G	FG%	3FG%	FT%	R/G	A/G	STL	BLK	PTS/G	GP-GS	MIN/G	FG%	3FG%	FT%	R/G	A/G	STL	BLK	PTS/G
WALKER, Megan	7-7	37.1	.475	.472	.786	8.3	2.6	7	4	21.6	1-1	38.6	.455	.400	.750	6.0	3.0	1	1	15.0
WILLIAMS, Christyn	7-7	36.4	.515	.300	.714	4.7	2.7	9	0	17.0	1-1	38.3	.667	.500	1.000	3.0	1.0	2	0	19.0
DANGERFIELD, Crystal	5-5	37.5	.414	.406	.857	3.6	3.2	10	0	13.4	1-1	38.1	.417	.429	1.000	2.0	3.0	2	0	14.0
NELSON-ODODA, Olivia	7-7	29.9	.446	.000	.786	9.3	3.0	10	30	11.0	1-1	34.8	.385	.000	1.000	10.0	4.0	0	5	15.0
GRIFFIN, Aubrey	7-0	17.2	.529	.200	.615	5.1	0.6	13	3	7.6	1-0	17.1	.750	.000	.600	8.0	1.0	2	0	9.0
IRWIN, Kyla	6-3	20.9	.846	.750	.750	2.5	2.8	0	2	5.2	1-0	5.2	1.000	1.000	.000	0.0	0.0	0	0	7.0
MAKURAT, Anna	7-4	21.7	.294	.250	.500	3.9	3.4	8	1	3.9	1-1	24.7	.143	.000	.000	4.0	7.0	0	0	2.0
BENT, Molly	5-2	14.6	.545	.500	.000	1.6	1.6	4	0	2.8	1-0	1.9	.000	.000	.000	0.0	2.0	0	0	0.0
ADEBAYO, Evelyn	4-0	4.6	.500	.000	.500	1.0	0.0	0	0	0.8	1-0	1.4	1.000	.000	.000	1.0	0.0	0	0	2.0
Totals	7		.474	.378	.722	42.4	18.1	61	40	77.4	16		.497	.346	.723	40.3	22.1	174	76	82.8
Opponent	7		.336	.299	.704	35.3	11.4	36	17	55.3	1		.344	.269	.833	32.0	9.0	2	1	54.0

-					
	•	^	r	n	~

			Overa	II Stat	istics				Conference Statistics										
Player	FG-FGA	FG%	3FG-3FGA	3FG%	FT-FTA	FT%	PTS	PTS/G	FG-FGA	FG%	3FG-3FGA	3FG%	FT-FTA	FT%	PTS	PTS/G			
WALKER, Megan	56-118	.475	17-36	.472	22-28	.786	151	21.6	5-11	.455	2-5	.400	3-4	.750	15	15.0			
WILLIAMS, Christyn	50-97	.515	9-30	.300	10-14	.714	119	17.0	8-12	.667	2-4	.500	1-1	1.000	19	19.0			
DANGERFIELD, Crystal	24-58	.414	13-32	.406	6-7	.857	67	13.4	5-12	.417	3-7	.429	1-1	1.000	14	14.0			
NELSON-ODODA, Olivia	33-74	.446	0-4	.000	11-14	.786	77	11.0	5-13	.385	0-0	.000	5-5	1.000	15	15.0			
GRIFFIN, Aubrey	18-34	.529	1-5	.200	16-26	.615	53	7.6	3-4	.750	0-0	.000	3-5	.600	9	9.0			
IRWIN, Kyla	11-13	.846	6-8	.750	3-4	.750	31	5.2	3-3	1.000	1-1	1.000	0-0	.000	7	7.0			
MAKURAT, Anna	10-34	.294	6-24	.250	1-2	.500	27	3.9	1-7	.143	0-5	.000	0-0	.000	2	2.0			
BENT, Molly	6-11	.545	2-4	.500	0-0	.000	14	2.8	0-0	.000	0-0	.000	0-0	.000	0	0.0			
ADEBAYO, Evelyn	1-2	.500	0-0	.000	1-2	.500	3	0.8	1-1	1.000	0-0	.000	0-0	.000	2	2.0			
Totals	209-441	.474	54-143	.378	70-97	.722	542	77.4	487-980	.497	126-364	.346	225-311	.723	1325	82.8			
Opponent	150-447	.336	49-164	.299	38-54	.704	387	55.3	21-61	.344	7-26	.269	5-6	.833	54	54.0			

Totals

			Ov	erall	Stat	tistics						Conf	ferenc	e St	tatisti	cs		
Player	O-REB	D-REB	TOTAL	PF	FO	Α	то	A/TO	HI PTS	O-REB	D-REB	TOTAL	PF	FO	Α	то	A/TO	HI PTS
WALKER, Megan	5	53	58	17	0	18	19	0.9	29	0	6	6	1	0	3	3	1.0	15
WILLIAMS, Christyn	9	24	33	10	0	19	11	1.7	24	1	2	3	0	0	1	2	0.5	19
DANGERFIELD, Crystal	3	15	18	6	0	16	11	1.5	23	0	2	2	3	0	3	1	3.0	14
NELSON-ODODA, Olivia	30	35	65	21	0	21	20	1.1	15	7	3	10	1	0	4	3	1.3	15
GRIFFIN, Aubrey	13	23	36	5	0	4	9	0.4	25	3	5	8	1	0	1	0	1.0	9
IRWIN, Kyla	4	11	15	2	0	17	4	4.3	13	0	0	0	0	0	0	0	0.0	7
MAKURAT, Anna	5	22	27	5	0	24	7	3.4	10	0	4	4	1	0	7	2	3.5	2
BENT, Molly	0	8	8	2	0	8	4	2.0	10	0	0	0	1	0	2	0	2.0	0
ADEBAYO, Evelyn	1	3	4	1	0	0	1	0.0	2	0	1	1	0	0	0	0	0.0	2
Totals	84	213	297	69	0	127	89	1.4	92	186	458	644	175	0	354	206	1.7	83
Opponent	87	160	247	104	-	80	102	0.8	78	12	20	32	15	-	9	14	0.6	54

BASKETBALL. IT'S A CONNECTICUT THING. CONFERENCE ONLY STATISTICS

Game Records				
Record	Overall	Home	Away	Neutral
ALL GAMES	1-0	0-0	1-0	0-0
CONFERENCE	1-0	0-0	1-0	0-0
NON-CONFERENCE	0-0	0-0	0-0	0-0

1	Score by Periods						
ļ	Team	1st	2nd	3rd	4th	ОТ	тот
l	UConn	32	14	11	26	0	83
l	Opponents	21	9	15	9	0	54

	-		
Team	ROX	Score	3

Na	Dlaver				Tot	al	3-Po	int	F-Th	row		Rebo	ound	s								
NO.	Player	GP-GS	MIN	AVG	FG-FGA	FG%	3FG-FGA	3FG%	FT-FTA	FT%	OFF	DEF	тот	AVG	PF	DQ	Α	то	BLK	STL	PTS	AVG
13	WILLIAMS, Christyn	1-1	38:17	38.3	8-12	.667	2-4	.500	1-1	1.000	1	2	3	3.0	0	0	1	2	0	2	19	19.0
20	NELSON-ODODA, Olivia	1-1	34:49	34.8	5-13	.385	0-0	.000	5-5	1.000	7	3	10	10.0	1	0	4	3	5	0	15	15.0
03	WALKER, Megan	1-1	38:35	38.6	5-11	.455	2-5	.400	3-4	.750	0	6	6	6.0	1	0	3	3	1	1	15	15.0
05	DANGERFIELD, Crystal	1-1	38:03	38.1	5-12	.417	3-7	.429	1-1	1.000	0	2	2	2.0	3	0	3	1	0	2	14	14.0
44	GRIFFIN, Aubrey	1-0	17:03	17.1	3-4	.750	0-0	.000	3-5	.600	3	5	8	8.0	1	0	1	0	0	2	9	9.0
25	IRWIN, Kyla	1-0	05:11	5.2	3-3	1.000	1-1	1.000	0-0	.000	0	0	0	0.0	0	0	0	0	0	0	7	7.0
14	ADEBAYO, Evelyn	1-0	01:25	1.4	1-1	1.000	0-0	.000	0-0	.000	0	1	1	1.0	0	0	0	0	0	0	2	2.0
24	MAKURAT, Anna	1-1	24:40	24.7	1-7	.143	0-5	.000	0-0	.000	0	4	4	4.0	1	0	7	2	0	0	2	2.0
10	BENT, Molly	1-0	01:57	1.9	0-0	.000	0-0	.000	0-0	.000	0	0	0	0.0	1	0	2	0	0	0	0	0.0
Tea	im										2	4	6					1				
To	tal	1	200		31-63	.492	8-22	.364	13-16	.813	13	27	40	40.0	8	0	21	12	6	7	83	83.0
Ор	ponents	1	200		21-61	.344	7-26	.269	5-6	.833	12	20	32	32.0	15	-	9	14	1	2	54	54.0

Team Statistics

	UCONN	OPI
Scoring	83	54
Points per game	83.0	54.0
Scoring margin	+29.0	-
Field goals-att	31-63	21-61
Field goal pct	.492	.344
3 point fg-att	8-22	7-26
3-point FG pct	.364	.269
3-pt FG made per game	8.0	7.0
Free throws-att	13-16	5-6
Free throw pct	.813	.833
F-Throws made per game	13.0	5.0
Rebounds	40	32
Rebounds per game	40.0	32.0
Rebounding margin	+8.0	-
Assists	21	9
Assists per game	21.0	9.0
Turnovers	12	14
Turnovers per game	12.0	14.0
Turnover margin	+2.0	-
Assist/turnover ratio	1.8	0.6
Steals	7	2
Steals per game	7.0	2.0
Blocks	6	1
Blocks per game	6.0	1.0
Winning streak	6	-
Home win streak	2	-
Attendance	0	3278
Home games-Avg/Game	0-0	1-3278
Neutral site-Avg/Game	-	0-0

Date	Opponent		Score	Att.
11/17/2019	at Temple	W	83-54	3278

BASKETBALL. IT'S A CONNECTICUT THING. LAST FIVE GAMES

Game Records				
Record	Overall	Home	Away	Neutral
ALL GAMES	5-0	1-0	4-0	0-0
CONFERENCE	1-0	0-0	1-0	0-0
NON-CONFERENCE	4-0	1-0	3-0	0-0

Score by Periods						
Team	1st	2nd	3rd	4th	ОТ	TOT
UConn	121	88	95	102	0	406
Opponents	86	57	75	57	0	275

Team Box Score

Na	Player				Tota	ı	3-Poi	nt	F-Th	ow		Reb	ounds	5								
NO.	Player	GP-GS	MIN	AVG	FG-FGA	FG%	3FG-FGA	3FG%	FT-FTA	FT%	OFF	DEF	TOT	AVG	PF	DQ	Α	то	BLK	STL	PTS	AVG
03	WALKER, Megan	5-5	185:49	37.2	38-82	.463	12-25	.480	17-21	.810	5	35	40	8.0	11	0	15	16	3	4	105	21.0
13	WILLIAMS, Christyn	5-5	175:02	35.0	35-65	.538	7-22	.318	5-6	.833	7	16	23	4.6	8	0	14	8	0	4	82	16.4
05	DANGERFIELD, Crystal	3-3	108:36	36.2	16-36	.444	9-21	.429	4-5	.800	0	12	12	4.0	4	0	10	4	0	7	45	15.0
20	NELSON-ODODA, Olivia	5-5	135:52	27.2	22-46	.478	0-2	.000	8-9	.889	17	23	40	8.0	14	0	13	13	22	5	52	10.4
44	GRIFFIN, Aubrey	5-0	83:51	16.8	16-28	.571	1-4	.250	15-22	.682	11	18	29	5.8	4	0	4	5	1	7	48	9.6
25	IRWIN, Kyla	5-2	114:34	22.9	11-13	.846	6-8	.750	3-4	.750	4	10	14	2.8	1	0	17	4	2	0	31	6.2
24	MAKURAT, Anna	5-3	108:24	21.7	10-28	.357	6-19	.316	0-0	.000	5	19	24	4.8	3	0	17	6	1	4	26	5.2
10	BENT, Molly	5-2	72:55	14.6	6-11	.545	2-4	.500	0-0	.000	0	8	8	1.6	2	0	8	4	0	4	14	2.8
14	ADEBAYO, Evelyn	3-0	14:56	5.0	1-2	.500	0-0	.000	1-2	.500	1	3	4	1.3	1	0	0	1	0	0	3	1.0
Tea	im										9	16	25					2				
Tot	:al	5	1000		155-311	.498	43-105	.410	53-69	.768	59	160	219	43.8	48	0	98	63	29	35	406	81.2
Op	ponents	5	1000		104-321	.324	39-131	.298	28-43	.651	61	103	164	32.8	78	-	57	64	11	23	275	55.0

Team Statistics

	UCONN	OP
Scoring	406	275
Points per game	81.2	55.0
Scoring margin	+26.2	
Field goals-att	155-311	104-321
Field goal pct	.498	.324
3 point fg-att	43-105	39-131
3-point FG pct	.410	.298
3-pt FG made per game	8.6	7.8
Free throws-att	53-69	28-43
Free throw pct	.768	.651
F-Throws made per game	10.6	5.6
Rebounds	219	164
Rebounds per game	43.8	32.8
Rebounding margin	+11.0	
Assists	98	57
Assists per game	19.6	11.4
Turnovers	63	64
Turnovers per game	12.6	12.8
Turnover margin	+0.2	
Assist/turnover ratio	1.6	0.9
Steals	35	23
Steals per game	7.0	4.6
Blocks	29	11
Blocks per game	5.8	2.2
Winning streak	7	
Home win streak	2	
Attendance	7728	18191
Home games-Avg/Game	1-7728	4-4548
Neutral site-Avg/Game	-	0-0

Date	Opponent		Score	Att.
11/17/2019	at Temple	W	83-54	3278
11/19/2019	Virginia	W	83-44	7728
11/24/2019	at Ohio St.	W	73-62	8909
11/26/2019	at Dayton	W	75-37	4348
12/05/2019	at Seton Hall	W	92-78	1656

LAST WEEK'S GAMES

Game Records				
Record	Overall	Home	Away	Neutral
ALL GAMES	2-0	0-0	2-0	0-0
CONFERENCE	0-0	0-0	0-0	0-0
NON-CONFERENCE	2-0	0-0	2-0	0-0

Score by Periods						
Team	1st	2nd	3rd	4th	ОТ	TOT
UConn	44	30	39	35	0	148
Opponents	27	26	22	24	0	99

Team Box Score

NIA	Diaman				Tota	al	3-Poi	nt	F-Th	row	ı	Rebo	ound	s								
NO.	Player	GP-GS	MIN	AVG	FG-FGA	FG%	3FG-FGA	3FG%	FT-FTA	FT%	OFF	DEF	тот	AVG	PF	DQ	Α	то	BLK	STL	PTS	AVG
05	DANGERFIELD, Crystal	1-1	40:00	40.0	8-15	.533	4-8	.500	3-4	.750	0	6	6	6.0	0	0	6	3	0	2	23	23.0
03	WALKER, Megan	2-2	73:54	37.0	16-35	.457	5-11	.455	5-6	.833	0	20	20	10.0	5	0	6	8	1	1	42	21.0
13	WILLIAMS, Christyn	2-2	76:43	38.4	14-27	.519	4-10	.400	2-2	1.000	3	10	13	6.5	2	0	8	3	0	1	34	17.0
20	NELSON-ODODA, Olivia	2-2	67:36	33.8	10-24	.417	0-1	.000	0-0	.000	9	11	20	10.0	7	0	6	4	11	4	20	10.0
25	IRWIN, Kyla	2-1	54:47	27.4	4-5	.800	3-4	.750	0-0	.000	1	7	8	4.0	1	0	7	1	0	0	11	5.5
44	GRIFFIN, Aubrey	2-0	21:12	10.6	4-7	.571	0-0	.000	0-0	.000	1	5	6	3.0	1	0	0	1	0	1	8	4.0
24	MAKURAT, Anna	2-1	24:29	12.2	2-6	.333	2-5	.400	0-0	.000	1	2	3	1.5	0	0	3	2	0	2	6	3.0
10	BENT, Molly	2-1	33:28	16.7	2-4	.500	0-1	.000	0-0	.000	0	4	4	2.0	0	0	2	3	0	3	4	2.0
14	ADEBAYO, Evelyn	1-0	07:51	7.9	0-0	.000	0-0	.000	0-0	.000	1	2	3	3.0	1	0	0	1	0	0	0	0.0
Tea	am										2	7	9					1				
To	tal	2	400		60-123	.488	18-40	.450	10-12	.833	18	74	92	46.0	17	0	38	27	12	14	148	74.0
Ор	ponents	2	400		38-136	.279	13-55	.236	10-19	.526	28	45	73	36.5	23	-	22	23	7	10	99	49.5

Team Statistics

	UCONN	OPF
Scoring	148	99
Points per game	74.0	49.5
Scoring margin	+24.5	-
Field goals-att	60-123	38-136
Field goal pct	.488	.279
3 point fg-att	18-40	13-55
3-point FG pct	.450	.236
3-pt FG made per game	9.0	6.5
Free throws-att	10-12	10-19
Free throw pct	.833	.526
F-Throws made per game	5.0	5.0
Rebounds	92	73
Rebounds per game	46.0	36.5
Rebounding margin	+9.5	-
Assists	38	22
Assists per game	19.0	11.0
Turnovers	27	23
Turnovers per game	13.5	11.5
Turnover margin	-2.0	-
Assist/turnover ratio	1.4	1.0
Steals	14	10
Steals per game	7.0	5.0
Blocks	12	7
Blocks per game	6.0	3.5
Winning streak	6	-
Home win streak	2	-
Attendance	0	13257
Home games-Avg/Game	0-0	2-6629
Neutral site-Avg/Game	-	0-0

Date	Opponent	Score	Att.	
11/24/2019	at Ohio St.	W	73-62	8909
11/26/2019	at Dayton	W	75-37	4348

COMBINED TEAM STATISTICS

Game Records											
Record	Overall	Home	Away	Neutral							
ALL GAMES	7-0	2-0	5-0	0-0							
CONFERENCE	1-0	0-0	1-0	0-0							
NON-CONFERENCE	6-0	2-0	4-0	0-0							

	Score by Periods						
	Team	1st	2nd	3rd	4th	ОТ	тот
l	UConn	152	127	139	124	0	542
l	Opponents	109	87	103	88	0	387

		_
Tasm	RAV	Score

Na	Dlaver				Tota	I	3-Poi	nt	F-Th	row	Rebounds		;									
NO.	o. Player	GP-GS	MIN	AVG	FG-FGA	FG%	3FG-FGA	3FG%	FT-FTA	FT%	OFF	DEF	TOT	AVG	PF	DQ	Α	то	BLK	STL	PTS	AVG
03	WALKER, Megan	7-7	259:33	37.1	56-118	.475	17-36	.472	22-28	.786	5	53	58	8.3	17	0	18	19	4	7	151	21.6
13	WILLIAMS, Christyn	7-7	254:39	36.4	50-97	.515	9-30	.300	10-14	.714	9	24	33	4.7	10	0	19	11	0	9	119	17.0
05	DANGERFIELD, Crystal	5-5	187:42	37.5	24-58	.414	13-32	.406	6-7	.857	3	15	18	3.6	6	0	16	11	0	10	67	13.4
20	NELSON-ODODA, Olivia	7-7	209:12	29.9	33-74	.446	0-4	.000	11-14	.786	30	35	65	9.3	21	0	21	20	30	10	77	11.0
44	GRIFFIN, Aubrey	7-0	120:41	17.2	18-34	.529	1-5	.200	16-26	.615	13	23	36	5.1	5	0	4	9	3	13	53	7.6
25	IRWIN, Kyla	6-3	125:20	20.9	11-13	.846	6-8	.750	3-4	.750	4	11	15	2.5	2	0	17	4	2	0	31	5.2
24	MAKURAT, Anna	7-4	151:40	21.7	10-34	.294	6-24	.250	1-2	.500	5	22	27	3.9	5	0	24	7	1	8	27	3.9
10	BENT, Molly	5-2	72:55	14.6	6-11	.545	2-4	.500	0-0	.000	0	8	8	1.6	2	0	8	4	0	4	14	2.8
14	ADEBAYO, Evelyn	4-0	18:18	4.6	1-2	.500	0-0	.000	1-2	.500	1	3	4	1.0	1	0	0	1	0	0	3	0.8
Tea	im										14	19	33					3				
Tot	:al	7	1400		209-441	.474	54-143	.378	70-97	.722	84	213	297	42.4	69	0	127	89	40	61	542	77.4
Ор	ponents	7	1400		150-447	.336	49-164	.299	38-54	.704	87	160	247	35.3	104	-	80	102	17	36	387	55.3

Team Statistics

	UCONN	OPF
Scoring	542	387
Points per game	77.4	55.3
Scoring margin	+22.1	-
Field goals-att	209-441	150-447
Field goal pct	.474	.336
3 point fg-att	54-143	49-164
3-point FG pct	.378	.299
3-pt FG made per game	7.7	7.0
Free throws-att	70-97	38-54
Free throw pct	.722	.704
F-Throws made per game	10.0	5.4
Rebounds	297	247
Rebounds per game	42.4	35.3
Rebounding margin	+7.1	-
Assists	127	80
Assists per game	18.1	11.4
Turnovers	89	102
Turnovers per game	12.7	14.6
Turnover margin	+1.9	-
Assist/turnover ratio	1.4	0.8
Steals	61	36
Steals per game	8.7	5.1
Blocks	40	17
Blocks per game	5.7	2.4
Winning streak	7	-
Home win streak	2	-
Attendance	17022	21152
Home games-Avg/Game	2-8511	5-4230
Neutral site-Avg/Game	-	0-0

i caiii itcsaits				
Date	Opponent		Score	Att.
11/10/2019	California	W	72-61	9294
11/13/2019	at Vanderbilt	w	64-51	2961
11/17/2019	at Temple	w	83-54	3278
11/19/2019	Virginia	w	83-44	7728
11/24/2019	at Ohio St.	w	73-62	8909
11/26/2019	at Dayton	w	75-37	4348
12/05/2019	at Seton Hall	w	92-78	1656

2019-20 UCONN Huskies



F | 6-1 | JR



CRYSTAL DANGERFIELD G | 5-5 | SR



MOLLY BENT G | 5-9 | SR



CHRISTYN WILLIAMS G | 5-11 | SO



EVELYN ADEBAYO F | 6-2 | R-SR



OLIVIA NELSON-ODODA F | 6-5 | SO



EVINA WESTBROOK G | 6-0 | JR



ANNA MAKURAT G | 6-1 | FR



KYLA IRWIN F | 6-2 | SR



F | 6-2 | R-SR



BATOULY CAMARA AUBREY GRIFFIN G | 6-1 | FR





CHRIS DAILEY



SHEA RALPH

