

# 2018-19 NOTRE DAME WOMEN'S LACROSSE HISTORY AND RECORDS PACKET



# YEAR-BY-YEAR RESULTS

	1997		
	Won 5, Lost 4		
	Coach: Tracy Coy	ne	
Cap	tains: Mara Grace, Tara Pie	rce, Eilee	en Regan
3/12	vs. Fairfield (Ashland, Va.)	W	18-11
3/14	at Gannon	W	17-8
3/19	at Vanderbilt	L	13-20
3/21	Denver	W	15-4
3/24	Stanford	W	19-13
3/29	at Duquesne	W	15-4
3/31	vs. Davidson (Pittsburgh, Pa.)	L	8-21
4/6	Ohio State	L	7-11
4/13	at St. Joseph's	L	10-21

**1998** Won 7, Lost 6

Coach: Tracy Coyne Captains: Kerry Callahan, Mara Grace,

Eileen Regan

	Lifeen kegan		
3/9	at UC Davis	W	12-4
3/10	at Stanford	W	16-13
3/13	at Denver	W	19-5
3/18	Colgate	L	6-15
3/22	Vanderbilt	L	6-19
3/24	Duquesne	W	17-9
3/27	at Davidson	W	18-11
3/29	at #5 Duke	L	5-19
4/4	at Ohio State	W	10-9
4/11	Syracuse	L	9-20
4/19	Gannon	W	20-10
4/24	at Columbia	L	11-12
4/25	at Harvard	L	9-18
	1999		
	Won 9, Lost 6		
	Coach: Tracy Coyne		
	Captain: Kerry Callah	an	
3/8	vs. Boston College (Fairfax, Va.)	W	13-9
3/11	vs. Richmond (St. Petersburg, Fla.)	W	14-13 (20T)
3/17	at Gannon	W	20-10
3/23	at #19 Syracuse	L	11-18
3/26	Ohio State	L	12-15
3/28	Connecticut	W	18-9
4/3	at Villanova	W	15-9
4/5	at Pennsylvania	W	11-4
4/9	Davidson	W	18-2
4/11	Denver	W	21-6
4/13	at #19 Vanderbilt	L	9-18
4/16	#3 Duke	L	5-14
4/18	#16 Yale	L	10-14
4/23	at Harvard	L	10-15
4/24	vs. Columbia (Cambridge, Mass.)	W	13-5
	vs. columbia (cambridge, mass.)		15 5



### 1997 Notre Dame Women's Lacrosse Team

Front Row (I-r): Stephanie Fox, Jennifer Lamprecht, Meg Bowman, Kelly Gleason, Amy McGann, Michele Costello, Kerry Callahan, Debbie Prisinzano, Holly Michael. Middle Row (I-r): Eileen Regan, Mara Grace, Cara Buchanan, Assistant Coach Kirsten Wagner, Head Coach Tracy Coyne, Assistant Coach Liz Downing, Tara Pierce, Catherine Simmons, Kathryn Cavanaugh. Back Row (I-r): Volunteer assistant coach Ben Harries, senior manager Megan McLaughlin, Margaret Cholis, Jessica Grom, Amy Grace, Beth Murray, Colleen Reilly, Andrea Alloco, Carla Fornelos, Megan Schmitt, Kerry Audley, athletic trainer Bucky Wilson.

	2000 2000		
	Won 5, Lost 10		
	Coach: Tracy Coyne		
Ca	ptains: Kathryn Lam, Lael O'S	haug	hnessy,
	Kathryn Perrella		
3/5	at Denver	W	18-7
3/10	Ohio	W	22-3
3/12	Richmond	W	14-13
3/16	vs. #16 Syracuse (Cocoa Beach, Fla.)	L	3-9
3/23	at Ohio State	L	9-10
3/25	at Johns Hopkins	L	7-9
4/2	#13 Vanderbilt	L	6-10
4/5	at #6 Georgetown	L	4-14
4/8	at Connecticut	L	7-17
4/9	at Boston College	W	13-10
4/13	at #4 Duke	L	3-15
4/15	vs. #14 Yale (Durham, N.C.)	L	3-16
4/22	Columbia	W	15-4
4/24	Harvard	L	10-12
4/29	at #19 Rutgers	L	7-14
	2001		
	Won 10, Lost 5 (4-2 in BIG	EAST	)
6	Coach: Tracy Coyne ptains: Kathryn Lam, Lael O'S	haua	hnorry
La	Alissa Moser	nauy	iiiessy,
3/2	at #8 James Madison	L	4-15
3/13	at Virginia Tech*	W	19-8
3/17	at Boston College*	W	8-7
3/18	at Harvard	W	8-3
3/25	Denver	W	20-2
3/27	at Ohio	W	18-9
3/31	vs. #17 Delaware (Nashville, Tenn.)	W	13-11
4/1	at Vanderbilt	L	9-11
4/8	Connecticut*	W	19-5
4/13	at #4 Duke	L	4-16
		W	9-6

4/22	#5 Georgetown*	L	7-17
4/25	Ohio State n/m	W	18-12
4/29	Rutgers*	W	12-8
5/5	at #11 Syracuse*	L	10-13
*BIG E	AST Game		

### 2002

### Won 13, Lost 5 (5-1 in BIG EAST) Coach: Tracy Coyne Captains: Tina Fedarcyk, Kathryn Lam, Alissa Moser

3/3	Ohio	W	15-3
3/10	at Stanford	W	10-5
3/14	vs. George Mason (Winter Park, Fla.)	W	10-8
3/17	Boston College*	W	14-5
3/19	#10 Cornell	L	9-10 (ot)
3/26	Delaware	W	9-7
3/30	Virginia Tech*	W	15-4
4/3	#7 Syracuse*	W	12-7
4/6	at Connecticut*	W	12-9
4/9	at #15 Ohio State	L	11-12
4/12	#7 Duke	L	9-10 (3ot)
4/14	#12 Yale	W	11-8
4/20	at #2 Georgetown*	L	8-17
4/25	at Northwestern	W	11-3
4/28	at Rutgers*	W	9-2
5/3	#10 Vanderbilt	W	10-9 (ot)
5/9	#12 Ohio State #	W	11-7
5/12	at #1 Princeton %	L	5-11
*BIG EA	ST Game		
# NCAA	A First Round (Notre Dame, Ind.)		
96 N <b>r</b> A	A Quarterfinals (Princeton N I )		

% NCAA Quarterfinals (Princeton, N.J.)

2003

	2003 Won 8, Lost 7 (4-2 in B	IG FAST	[)
	Coach: Tracy Coy		')
Ca	aptains: Elizabeth Knight, K	Celly M	cCardell
3/2	at #9 Cornell	L	5-13
3/11	at Ohio	W	19-4
3/15	at Boston College*	W	13-12
3/18	vs. #13 Yale (at Orlando, Fla.)	L	6-7
3/25	#16 Ohio State	L	9-12
3/29	at Virginia Tech*	W	16-13
4/2	at #8 Syracuse*	L	6-9
4/5	#19 Connecticut*	W	15-7
4/11	at #3 Duke	L	7-10
4/13	#16 Stanford	L	13-14 (2ot)
4/19	#5 Georgetown*	L	15-16 (ot)
4/22	Davidson	W	18-6
4/26	Northwestern	W	13-9
4/27	#20 Rutgers*	W	13-6
5/1	at #15 Vanderbilt	W	22-11
*BIG E	AST Game		
	2004		

# Won 12, Lost 5 (4-2 in BIG EAST) Coach: Tracy Coyne Captains: Andrea Kinnik, Meredith Simon 2/27 at California W 12-11 (ot) 2/29 at #15 Stanford W 16-5

-,			
2/29	at #15 Stanford	W	16-5
3/7	#19 Cornell	W	20-7
3/10	vs. #2 Duke \$	W	11-9
3/14	vs. #6 James Madison \$	W	9-7
3/2	Virginia Tech*	W	18-11
3/28	Boston College*	W	17-7
4/3	at Connecticut*	W	14-8
4/6	Ohio University	W	13-8
4//10	at Ohio State	W	14-6
4/17	at #5 Georgetown*	L	7-9
4/20	at #11 Northwestern	L	5-9
4/23	#9 Johns Hopkins	L	12-13
4/25	at Rutgers*	L	6-7
5/1	#14 Syracuse*	W	13-11
5/8	#11 Vanderbilt	W	11-8
5/13	at #8 Northwestern #	L	8-10
\$at Orla	ando, Fla.		
*BIG EA	ST Game		
# NCA	A First Round (Evanston, III.)		

	2005		
	Won 3, Lost 12 (1-4 in BIG	EAS	ST)
	Coach: Tracy Coyne		
C	aptains: Carol Dixon, Jess Mik	ula,	Lindsay
	Shaffer		
2/27	at Ohio	W	16-10
3/3	#3 Northwestern	L	11-18
3/6	at Cornell	L	8-11
3/9	at Vanderbilt	L	9-10 (ot)
3/13	at #16 James Madison	L	5-10
3/22		W	18-10
3/26	at Boston College*	L	9-10 (ot)
4/1	Connecticut*	L	10-13
4/3	Rutgers*	W	12-9
4/8	#2 Duke	L	8-11
4/10	Stanford	L	5-6
4/16	#3 Georgetown*	L	6-14
4/24		L	9-10
4/30	at #13 Syracuse*	L	9-14
5/7	Ohio State	L	10-14
0.02	AST Game		
# NCA	A First Round (Evanston, III.)		
	2006		
	Won 15, Lost 4 (4-1 in BIG	EAS	T)
	Coach: Tracy Coyne		
Capt	ains: Carol Dixon, Crysti Foote	, Lei	na Zentgraf
2/24	at California	W	23-11
2/26	at #20 Stanford	W	12-11 (2ot)
3/3	Ohio	W	18-6
3/5	#18 Cornell	W	17-15
3/8	Lehigh	W	20-4
3/12	#16 James Madison	W	12-11
3/16	#19 Loyola (Md.) (Wellington, Fla.)	۴W	13-9
3/18	at #1 Northwestern	L	12-21
3/25	Canisius	W	18-2
3/31	at Connecticut*	W	13-9
4/5	at Ohio State	W	13-6
4/9	at #4 Duke	L	10-11
4/15	at #4 Georgetown*	L	10-11 (2ot)
4/23	at Rutgers*	W	13-8
4/29	#13 Syracuse*	W	11-10
5/7	Vanderbilt	W	12-11
5/14	#10 Cornell \$	W	16-8
	#4 Georgetown %	W	12-9
5/27	vs. #7 Dartmouth &	L	8-14
* BIG E	AST Game		
\$ NCA	A First Round Game (at Notre Dame, Ir	ıd.)	
% NCA	A Quarterfinals (at Notre Dame, Ind.)		
& NCA	A Semifinals (at Boston, Mass.)		

# YEAR-BY-YEAR RESULTS

### 2007

Won 11, Lost 6 (3-2 in BIG EAST) Coach: Tracy Coyne Captains: Kaki Orr, Lena Zentgraf, Caitlin McKinnev

	carcini mckinney		
2/18	vs. #12 James Madison (Charlottesville,	Va.) W	10-9 (3ot)
2/24	#18 Stanford	W	12-11 (2ot)
3/1	#1 Northwestern	L	10-18
3/4	at #11 Cornell	W	13-9
3/10	at Canisius	W	18-8
3/14	vs. #18 Yale *	W	9-7
3/18	at #12 Syracuse*	L	13-16
3/21	Ohio State	W	16-9
3/25	at Loyola (MD)*	W	11-1
3/30	#19 Connecticut*	W	12-11
4/1	Duquesne	W	15-7
4/5	#4 Duke	L	10-20
4/7	California	W	16-11
4/14	#9 Georgetown*	W	13-8
4/18	at #14 Vanderbilt	L	9-13
4/21	#18 Rutgers*	L	7-8
4/27	#10 Georgetown @	L	10-12
*BIG E/	IST Game		
@ BIG	EAST Semifinals (at Syracuse, N	.Y.)	

### 2008

Won 12, Lost 7 (4-1 in BIG EAST) Coach: Tracy Coyne

Captains: Caitlin McKinney, Becky Ranck

2/15	Canisius	W	22-10
2/17	Duquesne	W	16-4
2/24	at Ohio State	W	14-11
3/2	at Stanford	L	9-13
3/6	vs. Oregon #	L	13-14
3/8	vs. California ^	W	18-8
3/13	Delaware	W	16-8
3/16	#6 Syracuse*	L	13-16 (2ot)
3/22	Loyola (Md.)*	W	13-10
3/25	at Hofstra	W	14-13
3/29	at Connecticut*	W	18-11
4/2	at #7 Duke	W	12-8
4/9	at #1 Northwestern	L	2-16
4/12	at#7 Georgetown*	W	10-8
4/16	#13 Vanderbilt	L	6-9
4/20	at Rutgers*	W	20-9
4/25	#7 Georgetown @	L	14-15 (3ot)
5/3	#15 Cornell	W	15-11
5/11	at#1 Northwestern \$	L	7-15
# East-V	Vest Challenge (at San Diego, Calif.)		
^ East-	West Challenge (at Pasadena, Calif.)		
* BIG E/	AST Game		
@ BIG E	AST Semifinals (at Notre Dame, Ind.)		
\$ NCAA	First Round (at Evanston, III.)		

# YEAR-BY-YEAR RESULTS

	2009		
	Won 16, Lost 5 (5-2 in BIG	EAST	[)
	Coach: Tracy Coyne	: F	
	Captains: Shannon Burke, Jill		
2/14	at Duquesne	W	22-7
2/20	#1 Northwestern	L	5-21
2/22	Ohio State	W	14-11
2/28	Stanford	W	17-8
3/7	at #13 Dartmouth	W	16-11
3/10	vs. #15 James Madison (Orlando, Fla.)	W	16-12
3/14	Hofstra	W	17-15
3/17	Rutgers*	W	18-9
3/22	California	W	20-4
3/27	#6 Georgetown*	L	12-14
3/29	#13 Loyola (MD)*	W	16-13
4/3	at Cincinnati*	W	16-5
4/5	at Louisville*	W	20-8
4/11	at #9 Syracuse*	L	13-14
4/15	at #12 Vanderbilt	L	11-18
4/18	Connecticut*	W	20-5
4/24	vs. #8 Syracuse @	W	16-10
4/26	vs. #7 Georgetown @	W	12-10
5/2	at #19 Cornell	W	11-9
5/10	#12 Vanderbilt \$	W	19-13
5/16	at #3 North Carolina &	L	10-16
* BIG	EAST Game		
@ BIG	EAST Championship (at Washington, D	.C.)	
	A First Round (at Notre Dame, Ind.)		
	AA Quarterfinals (at Chapel Hill, N.C.)		

|--|

Won 11, Lost 7 (6-2 in BIG EAST) Coach: Tracy Coyne Captains: Shaylyn Blaney, Rachel Guerrera,							
						Gina Scioscia, Maggie Zentgraf	
2/23	at Hofstra	W	13-12				
2/27	Duquesne	W	15-10				
3/7	#20 Dartmouth	L	8-12				
3/13	at California	W	14-12 (ot)				
3/20	at #11 Boston University	W	7-6 (2ot)				
3/24	#12 Vanderbilt	L	9-10				
3/27	Louisville*	W	11-9				
3/30	at #1 Northwestern	L	5-15				
4/3	at #15 Georgetown*	L	10-12				
4/5	at #13 Loyola (MD*)	W	11-10				
4/9	Villanova*	W	16-0				
4/11	#7 Syracuse*	W	6-5				
4/17	Cincinnati*	W	15-5				
4/22	at #18 Ohio State	W	12-11				
4/24	at Rutgers*	L	11-12 (ot)				
5/1	at Connecticut*	W	16-9				
5/6	vs. #11 Syracuse @	L	11-12 (4ot)				
5/15	at #2 Northwestern \$	L	7-19				
* BIG E	AST Game						
@ RIG	FAST Championshin (at Piscataw	av NI)					

@ BIG EAST Championship (at Piscataway, N.J.)

\$ NCAA First Round (at Evanston, III.)

#### 2011 Won 10, Lost 9 (6-2 in BIG EAST) **Coach: Tracy Coyne** Captains: Shaylyn Blaney, Jackie Doherty 2/11 at California W 20-6 2/13 at #13 Stanford L 12-13 2/19 #2 Northwestern 11-14 2/27 at Duguesne W 12-10 3/10 Ohio State L 8-13 3/15 Boston University W 14-5 3/20 Cornell L 5-6 (20T) 3/27 at Hofstra 9-10 Rutgers\* 4/1 W 11-6 4/3 #5 Loyola (Md.)\* L 10-13 4/8 Villanova\* W 15-4 4/10 at #13 Syracuse\* L 7-12 4/16 Connecticut\* W 15-5 4/20 at #17 Vanderbilt L 10-12 (OT) 4/23 #16 Georgetown\* W 13-10 4/29 at Louisville\* W 16-15 5/1 at Cincinnati\* W 17-6 5/5 at #16 Georgetown@ W 15-12 5/7 vs. #9 Loyola@ L 10-12 \*BIG EAST Game @ BIG EAST Championship (at Washington, D.C.) 2012 Won 13, Lost 5 (6-2 in BIG EAST)

### Won 13, Lost 5 (6-2 in BIG EAST) Coach: Christine Halfpenny Captains: Maggie Tamasitis, Megan Sullivan, Jordy Shoemaker

2/19	#6 Stanford	W	17-14				
2/25	vs. Duquesne	W	17-7				
3/4	at #10 Ohio State	W	16-7				
3/10	at Boston University	W	14-11				
3/13	vs. Yale\$	W	15-9				
3/17	vs. #16 Cornell ^	W	17-13				
3/24	Louisville*	W	13-11				
3/30	at Rutgers*	W	13-12				
4/1	at #15 Loyola (Md.)*	L	11-17				
4/5	#3 Syracuse*	L	10-16				
4/7	Villanova*	W	18-5				
4/14	Connecticut*	W	16-9				
4/18	#18 Vanderbilt	W	12-11				
4/21	at #15 Georgetown*	W	7-6 (20T)				
4/25	at #1 Northwestern	L	7-17				
4/28	Cincinnati*	W	22-2				
5/3	vs. #12 Loyola (Md.)@	L	9-11				
5/12	vs. #1 Northwestern&	L	7-12				
\$ Delra	y Beach, Fla.						
^ Orlando, Fla. Wide World of Sports							
*BIG EAST Game							
@ BIG EAST Championship (at Syracuse, N.Y.)							
& NCAA First/Second Round Championship (Evanston, III.)							

Fighting Irish 🙀

Won 12, Lost 5 (5-3 i Coach: Christine H ains: Jenny Granger, Stanford 3 Ohio State Duquesne troit tson University Janderbilt 9 Rutgers* anova* Louisville* Sincinnati* 7 Loyola (Md.)* Georgetown* ±5 Syracuse* ±19 Connecticut* Northwestern rquette #20 Stanford& Lime	alfpenny	t Smith 12-10 13-8 10-8 22-1 16-11 12-11 9-6 14-2 16-15 (201 13-6 13-14 (201 13-12 8-11 7-10
ains: Jenny Granger, Stanford 3 Ohio State Duquesne troit tost University Anderbilt 29 Rutgers* anova* Louisville* Gincinnati* 7 Loyola (Md.)* Georgetown* #5 Syracuse* #19 Connecticut* Northwestern rquette #20 Stanford&	Margares W W W W W W W W W W U U U L L L	12-10 13-8 10-8 22-1 16-11 12-11 9-6 14-2 16-15 (201 13-6 13-14 (201 13-12 8-11 7-10
Stanford 3 Ohio State Duquesne troit ston University Janderbilt 9 Nutgers* anova* Louisville* Gincinnati* 7 Loyola (Md.)* Georgetown* #5 Syracuse* #19 Connecticut* Northwestern rquette #20 Stanford&	W W W W W W W U U L L L	12-10 13-8 10-8 22-1 16-11 12-11 9-6 14-2 16-15 (201 13-6 13-14 (201 13-12 8-11 7-10
2 Ohio State Duquesne troit ston University Anderbilt 9 Rutgers* anova* Louisville* Gincinnati* 7 Loyola (Md.)* Georgetown* #5 Syracuse* #19 Connecticut* Northwestern rquette #20 Stanford&	W W W W W W U U L L	13-8 10-8 22-1 16-11 12-11 9-6 14-2 16-15 (201 13-6 13-14 (201 13-12 8-11 7-10
Duquesne troit ston University Anderbilt 9 Rutgers* anova* Louisville* Gincinnati* 7 Loyola (Md.)* Georgetown* #5 Syracuse* #19 Connecticut* Northwestern rquette #20 Stanford&	W W W W W W L L L	10-8 22-1 16-11 12-11 9-6 14-2 16-15 (201 13-6 13-14 (201 13-12 8-11 7-10
troit ston University /anderbilt 9 Rutgers* anova* Louisville* Gincinnati* 7 Loyola (Md.)* Georgetown* #5 Syracuse* #19 Connecticut* Northwestern rquette #20 Stanford&	W W W W W U L L L	22-1 16-11 12-11 9-6 14-2 16-15 (201 13-6 13-14 (201 13-12 8-11 7-10
ston University /anderbilt 9 Rutgers* anova* Louisville* Gincinnati* 7 Loyola (Md.)* Georgetown* #5 Syracuse* #19 Connecticut* Northwestern rquette #20 Stanford&	W W W W U U L L	16-11 12-11 9-6 14-2 16-15 (201 13-6 13-14 (201 13-12 8-11 7-10
Anderbilt 9 Rutgers* anova* Louisville* Gincinnati* 7 Loyola (Md.)* Georgetown* #5 Syracuse* #19 Connecticut* Northwestern rquette #20 Stanford&	W W W U U L L	12-11 9-6 14-2 16-15 (201 13-6 13-14 (201 13-12 8-11 7-10
Anorent anova* Louisville* Gincinnati* 7 Loyola (Md.)* Georgetown* #5 Syracuse* #19 Connecticut* Northwestern rquette #20 Stanford&	 W W U U L L	9-6 14-2 16-15 (201 13-6 13-14 (201 13-12 8-11 7-10
anova* Louisville* Gincinnati* 7 Loyola (Md.)* Georgetown* #5 Syracuse* #19 Connecticut* Northwestern rquette #20 Stanford&	W W L U L L	14-2 16-15 (201 13-6 13-14 (201 13-12 8-11 7-10
incinnati* Gincinnati* 7 Loyola (Md.)* Georgetown* #5 Syracuse* #19 Connecticut* Northwestern rquette #20 Stanford&	W W L W L L	16-15 (201 13-6 13-14 (201 13-12 8-11 7-10
Gincinnati* 7 Loyola (Md.)* Georgetown* #5 Syracuse* #19 Connecticut* Northwestern rquette #20 Stanford&	W L W L L	13-6 13-14 (201 13-12 8-11 7-10
7 Loyola (Md.)* Georgetown* #5 Syracuse* #19 Connecticut* Northwestern rquette #20 Stanford&	L W L L	13-14 (201 13-12 8-11 7-10
Georgetown* #5 Syracuse* #19 Connecticut* Northwestern rquette #20 Stanford&	W L L L	13-12 8-11 7-10
Georgetown* #5 Syracuse* #19 Connecticut* Northwestern rquette #20 Stanford&	L L L	8-11 7-10
#5 Syracuse* #19 Connecticut* Northwestern rquette #20 Stanford&	L	7-10
#19 Connecticut* Northwestern rquette #20 Stanford&	L	
rquette #20 Stanford&	-	
#20 Stanford&	w	8-10
#20 Stanford&		14-5
		7-8
NUCL		70
t/Second Round Champion	nchin (Fvano	ton III )
		wn, m.,
2014		
Won 10, Lost 9 (2-	,	
Coach: Christine H		
: Julia Giorgio, Molly		n, Margare
Smith, Barbara S	Sullivan	
cinnati	W	25-1
7 Boston College*	L	10-15
2 Stony Brook	W	8-7
#1 North Carolina*	L	9-19
/irginia Tech*	W	18-9
#4 Northwestern	W	9-8
uisville*	W	12-9
Richmond	W	13-6
#2 Maryland*	Ľ	10-16
rquette	W	12-5
/illanova	W	17-8
		10-11
	-	8-13
5	-	12-10
		9-12
		10-18
# i syracuse@		11-16
		18-4
h Point&	L	8-10
h Point&		
	1 Stanford 5 Virginia* #13 Ohio State #1 Syracuse@ #1 Syracuse@ h Point& Duke& anioachin (at Chartaut Will	Virginia* L Duke* W #13 Ohio State L Syracuse* L #1 Syracuse@ L Ih Point& W

# YEAR-BY-YEAR RESULTS

### 2015 Won 11, Lost 9 (3-4 in ACC) Coach: Christine Halfpenny Captains: Leah Gallagher, Shauna Pugliese, Barbara Sullivan 2/13 at Cincinnati W 14-5 2/15 Detroit W 17-5

2/15	Detroit	W	17-5
2/20	at #19 Stanford	L	10-12
2/22	at California	W	17-7
3/1	at #5 Duke*	L	3-17
3/6	at #3 Boston College*	L	6-15
3/10	at #18 SBU	L	5-9
3/14	Virginia Tech*	W	15-8
3/21	#15 Ohio State	W	13-5
3/25	at Marquette	W	18-8
3/29	#3 North Carolina*	L	8-9
4/4	at #4 Virginia*	W	14-4
4/7	at #7 Syracuse*	W	12-11(OT)
4/12	Michigan	W	21-12
4/16	#7 Northwestern	L	9-10
4/19	#14 Louisville*	L	8-10
4/23	#5 Virginia@	W	7-6
4/24	#2 North Carolina@	L	4-18
5/8	#14 Ohio State&	W	13-11
5/10	at #9 Northwestern&	L	11-16
*ACC G	ame	@ ACC Champ	ionship
& NCA	A Championship		

### 2016

### Won 14, Lost 7 (4-3 in ACC) Coach: Christine Halfpenny Captains: Brie Custis, Stephanie Peragallo, Barbara Sullivan, Stephanie Toy

2/6	at Jacksonville	W	18-5
2/13	#15 Stanford	W	13-9
2/21	#9 Boston College*	W	14-4
2/26	Colorado	W	14-4
2/28	California	W	21-2
3/5	at #11 Louisville*	L	9-10 (OT)
3/8	at Virginia Tech*	W	19-10
3/9	Liberty	W	25-2
3/13	#7 Princeton	W	16-11
3/19	#9 Virginia*	W	16-4
3/26	#5 Syracuse*	L	11-12
3/28	at Marquette	W	17-9
4/3	at #3 North Carolina*	L	8-14
4/10	at #13 Northwestern	L	12-17
4/16	#13 Duke*	W	10-9 (OT)
4/18	#5 USC	L	4-5
4/23	at #9 Ohio State	W	17-9
4/28	vs. #8 Louisville@	W	12-10
4/29	vs. #4 Syracuse@	L	5-9
5/15	#10 Northwestern&	W	15-3
5/21	at #3 North Carolina&	L	6-10
*ACC G	ame	@ ACC Champi	onship
& NCAA	Championship 2016		

 2017

 Won 11, Lost 8 (4-3 in ACC)

 Coach: Christine Halfpenny

 Coach: Christine Halfpenny

 Captains: Casey Pearsall, Cortney Fortunato, Katherine Eilers, Alex Dalton

 2/5
 Northwestern
 L
 13-14

 2/10
 Liberty
 W
 18-2

	2/10	Liberty	W	18-2
	2/11	Detroit	W	24-9
	2/14	Marquette	W	21-9
	2/18	at Michigan	W	12-5
	2/23	at Elon	W	16-7
	2/26	at Duke*	W	12-11
	3/4	Louisville*	W	9-7
	3/7	Ohio State	W	16-13
	3/11	at Princeton	L	8-14
	3/15	at Towson	L	11-14
	3/18	at Virginia*	L	5-15
	3/26	at Syracuse*	W	16-7
	4/2	North Carolina*	L	9-16
	4/6	at Kennesaw State	W	24-4
	4/15	Virginia Tech*	W	13-9
	4/22	at Boston College*	L	10-16
	4/27	Boston College@	L	14-17
	5/12	Cornell&	L	7-12
*ACC Game			@ ACC Champior	nship
	& NCAA	Championship		

### 2018

### Won 10, Lost 9 (3-4 in ACC) Coach: Christine Halfpenny Captains: Sydney Cardozo, Molly Cobb & Samantha Giacolone

2/10	#6 Boston College*	L	11-13		
2/17	at Jacksonville	W	17-6		
2/18	at Stetson	W	21-7		
2/23	#7 USC	L	8-11		
2/25	Elon	W	11-9		
2/28	Marquette	W	15-10		
3/4	at Louisville*	W	14-9		
3/11	at #24 Virginia Tech*	L	6-9		
3/14	at High Point	L	7-13		
3/17	#8 Virginia*	L	10-17		
3/24	#7 Syracuse*	W	11-10 (OT)		
3/31	at #5 North Carolina*	L	12-13		
4/3	Michigan	W	14-8		
4/8	at #9 Northwestern	L	10-20		
4/15	#19 Duke	W	10-9		
4/18	at Albany	L	7-10		
4/21	San Diego State	W	16-7		
4/26	Virginia@	W	11-0		
4/27	Boston College@	L	7-17		
*ACC G	ame	@ ACC Championship			

### Won 14, Lost 7 (4-3 in ACC)

# ALL-TIME RECORD VS. OPPONENTS

W L Pct.

0 0

0 0 .000 .000

1 2

0 0 .000

0

0 0 .000

1 0 1.000

0 1 .000

0

0 0

0 0 .000

0 0 .000 .000

0

0 0 .000

0 0

0 0 .000

2 0 1.000 .000

0 0 .500

2 2

0 1.000 1

0 0

0 .000

1

Neutral

.000

.333

.000

.500

.000 0

.000

.000 0

.000

.000 0 0

.000 0 0 .000

.800 1 0 1.000

.000 0 2 .000

.154 1

.000 0 0

.625 0 1 .000

.500 1 0 1.000

.200 1 4 .250

.000 0 0 .000

All-Time Series Records																					
Team		Overall			Home			Away		N	eutral	Team		0	verall			Home			Away
	W	L Pct.	W	L	Pct.	W	L	Pct.	W	L	Pct.		W	L	Pct.	W	L	Pct.	W	L	Pct.
Albany	0	1 .000	0	0	.000	0	1	.000	0	0	.000	Johns Hopkins	0	3	.000	0	1	.000	0	2	.000
Boston College	7	7 .500	3	2	.600	3	3	.500	1	2	.500	Kennesaw State	1	0	1.000	0	0	.000	1	0	1.000
Boston Universit	y 4	0 1.000	2	0	1.000	2	0	1.000	0	0	.000	Lehigh	1	0	1.000	1	0	1.000	0	0	.000
California	10	0 1.000	4	0	1.000	5	0	1.000	1	0	1.000	Liberty	2	0	1.000	2	0	1.000	0	0	.000
California-Davis	1	0 1.000	0	0	.000	1	0	1.000	0	0	.000	Louisville	9	2	.818	4	1	.800	4	1	.800
Canisius	3	0 1.000	2	0	1.000	1	0	1.000	0	0	.000	Loyola (Md.)	5	4	.555	3	2	.600	1	1	.500
Cincinnati	7	0 1.000	3	0	1.000	4	0	1.000	0	0	.000	Marquette	6	0	1.000	4	0	1.000	2	0	1.000
Colgate	0	1 .000	0	0	.000	0	1	.000	0	0	.000	Maryland	0	1	.000	0	0	.000	0	1	.000
Colorado	1	0 1.000	1	0	1.000	0	0	.000	0	0	.000	Michigan	3	0	1.000	2	0	1.000	1	0	1.000
Columbia	2	1 .667	1	0	1.000	0	1	.000	1	0	1.000	North Carolina	0	8	.000	0	2	.000	0	4	.000
Connecticut	12	3 .800	5	1	.833	7	2	.778	0	0	.000	Northwestern	4	19	.174	1	7	.125	2	11	.154
Cornell	7	5 .583	4	1	.800	2	3	.400	1	0	1.000	Ohio	7	0	1.000	4	0	1.000	3	0	1.000
Dartmouth	1	2 .333	0	1	.000	1	0	1.000	0	1	.000	Ohio State	15	8	.652	7	5	.583	7	3	.850
Davidson	3	1 .750	2	0	1.000	1	0	1.000	0	1	.000	Oregon	0	1	.000	0	0	.000	0	0	.000
Delaware	3	0 1.000	2	0	1.000	0	0	.000	1	0	1.000	Pennsylvania	1	0	1.000	0	0	.000	1	0	1.000
Denver	5	0 1.000	3	0	1.000	2	0	1.000	0	0	.000	Princeton	1	2	.333	1	0	1.000	0	2	.000
Detroit	3	0 1.000	3	0	1.000	0	0	.000	0	0	.000	Richmond	3	0	1.000	1	0	1.000	1	0	1.000
Duke	6	11 .353	3	5	.375	2	6	.250	1	0	1.000	Rutgers	10	4	.714	6	1	.857	4	3	.571
Duquesne	9	0 1.000	5	0	1.000	4	0	1.000	0	0	.000	San Diego State	1	0	1.000	1	0	1.000	0	0	.000
Elon	2	0 1.000	1	0	.000	1	0	1.000	0	0	.000	St. Joseph's	0	1	.000	0	0	.000	0	1	.000
Fairfield	1	0 1.000	0	0	.000	0	0	.000	1	0	1.000	Stanford	10	7	.588	5	3	.625	5	3	.625
Gannon	3	0 1.000	1	0	1.000	2	0	1.000	0	0	.000	Stetson	1	0	1.000	0	0	.000	1	0	
George Mason	1	0 1.000	0	0	.000	0	0	.000	1	0	1.000	Stony Brook	1	1	.500	1	0	1.000	1	1	.500
Georgetown	8	11 .421	4	5	.444	3	5	.375	1	1	.500	Syracuse	8	17	.320	5	5	.500	2	8	.200
Harvard	1	3 .250	0	1	.000	1	2	.333	0	0	.000	Towson	0	1	.000	0	0	.000	0	1	.000
High Point	1	1 .500	1	0	1.000	0	1	.000	0	0	.000	USC	0	2	.000	0	2	.000	0	0	.000
Hofstra	2	1 .667	1	0	1.000	1	1	.500	0	0	.000	Vanderbilt	7	11	.389	5	4	.556	2	7	.222
Jacksonville	2	0 1.000	0	0	.000	2	0	1.000	0	0	.000	Villanova	6	0	1.000	3	0	1.000	3	0	1.000
James Madison	4	2 .667	1	0	1.000	0	2	.000	3	0	1.000	Virginia	4	3	.571	1	1	.500	1	2	.333
												Virginia Tech	8	1	.889	4	0	1.000	4	1	.800
												Yale	4	3	.571	1	1	.500	1	0	1.000

Teams in **bold** are 2019 opponents





SHAYLYN BLANEY Midfield • Stony Brook. New York 2011 All-American Second Team IWLCA All-American









- American First Team womenslacrosse. com All-American
- 2008 All-American Second Team IWLCA All-American
- Second Team Warrior/Inside Lacrosse All-American
- Third Team womenslacrosse com All-American 2007 All-American
- ALEX DALTON Midfield • Needham, Massachusetts 2017 All-American 2015 All-American Second Team IWLCA All-American





**CRYSTI FOOTE** 

NewYork

Midfield/Attack • Suffern.

First Team IWLCA All-American

2006 All-American

First Team Warrior/Inside

Lacrosse All-American

com All- American

2005 All-American

First Team womenslacrosse.





#### **CORTNEY FORTUNATO** Attack/Midfield • Northport.

New York 2017 All-American Second Team IWI CA All-American

 Tewaaraton Award Nominee 2016 All-American

 First Team IWLCA All-American Tewaaraton Award Nominee

- Third Team IWLCA All-American First two-time IWLCA
- All-American in program's history.
- Finished career as Notre Dame's leader in games played, goals, assists and points.

### 2015 All-American

- First Team IWLCA All-American Tewaaraton Award Nominee
- 2014 All-American First Team Womensl ax com
- All-American Third Team IWLCA All-
- American























Second Team Warrior/Inside

# **ALL-AMERICANS**

Third Team Warrior/Inside

Lacrosse All-American

Second Team womensla-

crosse.com All-American

Third Team Warrior/Inside

Third Team womenslacrosse.

2015 All-American

Third Team IWLCA All-

American

Lacrosse All-American

com All-American

2006 All-American

Third Team IWLCA All-

American

#### ANDREA KINNIK

Midfield/Defender. • West Chester, Pennsylvania 2004 All-American

- Third Team Warrior/Inside Lacrosse All-American Third Team womenslacrosse.com All-American
- 2003 All-American Third Team womenslacrosse.com All- American

### **KATHRYN LAM**

Defense • Plainsboro, New Jersev 2002 All-American

- Second team IWLCA All-American
- Second team Warrior/Inside Lacrosse All-American

#### CAITLIN McKINNEY

Midfield/Attack • Lafavette Hill, Pennsylvania 2008 All-American First Team IWI CA All-

- American First Team womenslacrosse. com All- American
- 2007 All-American
- Second Team IWLCA All-American

### ABBY OWEN

Midfield • Briarcliff Manor, New York 2004 All-American

- Third Team IWLCA All-American
- Third Team Warrior/Inside Lacrosse All-American

### CASEY PEARSALL

Midfield • Wilton, Connecticut 2017 All-American

- First Team IWI CA All-American Tewaaraton Award Watch List 2016 All-American
- Third Team IWI CA All-American

### GINA SCIOSCIA

Attack • Summit, New Jersey 2009 All-American

- Second Team IWLCA All-American
- Third Team womenslacrosse.com All-American

### DANIELLE SHEARER

Midfield/Attack • Hampstead, Maryland 2003 All-American

- Third Team Warrior/Inside Lacrosse All-American 2002 All-American
- Second Team IWLCA All-American
- Second Team Warrior/Inside Lacrosse All-American

#### Lacrosse All-American

- Second Team womenslacrosse.
- com All-American
  - First Notre Dame women's lacrosse player to be named first team All-American

2019 WOMEN'S LACROSSE













2010 All-American

American

Second Team IWLCA All-

2009 All-American

Second Team IWLCA

Second Team IWLCA All-

Third Team Warrior/Inside

Third Team womenslacrosse.

Lacrosse All-American

com All-American

2006 All-American

Second Team IWI CA All-

American

All-American

# ALL-AMERICANS



MARGARET SMITH Midfield - Westminster, Maryland 2012 All-American • Third Team IWLCA All-American • Third Team Synapse Sports All-American



### BARBARA SULLIVAN | 2013 All-American

Defender - Garden City, New York 2016 All-American • First Team IWLCA All-American • Tewaaraton Award Finalist 2015 All-American • First Team IWLCA All-

American • Tewaaraton Award Finalist  First Team IWLCA All-American
 First Team WomensLax.com All-American
 First Team Synapse Sports All-American



#### MAGGIE TAMASITIS Attack - Boyertown, Pennsylvania 2012 All-American - Second Team IWLCA All-American - Third Team Synapse Sports All-American

2011 All-American • Third Team IWLCA All-American



### JEN WHITE Goalkeeper • Annapolis, Maryland 2003 All-American

Third Team IWLCA All- American



### Notre Dame Women's Lacrosse in the NCAA Championship

The Notre Dame Fighting Irish women's lacrosse team has advanced to the NCAA tournament 10 times since the 2002 campaign, highlighted by the 2006 appearance in the national semifinals in Boston, Massachusetts.

In just 20 seasons as a Division I program, Notre Dame women's lacrosse has become a major player on the national lacrosse scene.

The Irish first appeared in the tournament following the 2002 season and hosted their first-ever tournament game versus Ohio State, taking an 11-7 win over the Buckeyes. That win moved Notre Dame into the quarterfinals on the road at Princeton. The Tigers ended the Irish season with an 11-5 loss at the hands of the eventual national champions.

After just missing the tournament in 2003, Notre Dame was back again in 2004 and would travel to Midwest-rival Northwestern in the first round. The Wildcats handed the Irish a 10-8 loss in their second tourney appearance.

In 2006, the Irish returned to the NCAA Tournament, recording the biggest turnaround in NCAA history, going from 3-12 in '05 to 15-4, a +10 change. That helped the Irish get their second-ever home NCAA game as they played host to Cornell. Notre Dame responded with a 16-8 win to advance to the quarterfinals for the second time in program history. That game would also be at Moose Krause Stadium against fourth-ranked Georgetown, a team the Irish had never beaten. That seven-game losing streak came to an end as the Irish handed the Hoyas a 12-9 loss to move on to the NCAA finals, held at Boston University. In the semifinals, the Irish faced Dartmouth and saw the most successful season in the

Notre Dame's NCAA Championship Results 2002 – Quarterfinals #7 Notre Dame 11, #12 Ohio State 7 #1 Princeton 11, #7 Notre Dame 5 2004 - First Round #8 Northwestern 10, #9 Notre Dame 8 2006 - Semifinals #7 Notre Dame 16, #10 Cornell 8 #7 Notre Dame 12, #4 Georgetown 9 #8 Dartmouth 14, #7 Notre Dame 8 2008 - First Round #1 Northwestern 15, #10 Notre Dame 7 2009 - Quarterfinals #6 Notre Dame 19, #12 Vanderbilt 13 #3 North Carolina 16, #6 Notre Dame 10 2010 - First Round #2 Northwestern 19, #14 Notre Dame 7 2012 - First Round #2 Northwestern 12, #8 Notre Dame 7 2013 - First Round #20 Stanford 8, #9 Notre Dame 7 2014 – Second Round #14 Notre Dame 18, High Point 4 #9 Duke 10, #14 Notre Dame 8 2015 – Second Round #12 Notre Dame 13, #14 Ohio State 11 #9 Northwestern 16, #12 Notre Dame 11 2016 - Quarterfinals #6 Notre Dame 15, #10 Northwestern 3 #3 North Carolina 10, #6 Notre Dame 6 2017 - First Round #12 Cornell 12, #15 Notre Dame 7

program's history come to an end as the Big Green downed Notre Dame, 14-8, to move on to the finals against Northwestern.

For the first time in the program's history, the lrish advanced to the NCAAs in three consecutive seasons, doing so from 2008-10. in 2010, they traveled to Evanston, Illinois, where they dropped a 19-7 decision to Northwestern. That followed a trip to the quarterfinals in 2009 and a first round loss to Northwestern in 2008.

Following a year's absence, the Irish returned to the NCAAs in 2012, losing to eventual national champion Northwestern, 12-7 in Evanston.

Notre Dame returned to Evanston in 2013, but faced Stanford in the first round. The Irish rallied from a G-3 second-half deficit to take a 7-6 lead with five minutes remaining in regulation. The Cardinal would answer with a pair of goals in the final two minutes to grab an 8-7 victory.

Last season, Notre Dame was selected as a topeight seed nationally and was awarded the privilege of hosting its first and second round games. It marked the fourth time that the Irish had played host to the NCAAs and the first since 2006.

The Irish defeated Big South champion High Point, 18-4, in the first round before falling, 10-8, to Duke in the second round.

#### 2002 NCAA Tournament – First Round

#### #7 Notre Dame 11, #12 Ohio State 7 May 9, 2002 • Notre Dame, Ind.

Making their first-ever NCAA Tournament appearance, the Notre Dame Fighting Irish opened at home against 12th-ranked Ohio State and had to battle back from a three-goal deficit in the second half to pull out an 11-7 win over the Buckeyes.

Sophomore Meredith Simon led the way with three goals and two assists while Alissa Moser, Natalie Loftus and Kassen Delano each scored two goals in



Jen White led Notre Dame to the NCAA quarterfinals in 2002. She recorded 11 saves in a win over Ohio State and 11 more in the 11-5 loss to Princeton in the quarterfinals. the victory. Lauren Cochran led Ohio State with three goals while Regina Oliver had a pair for the Buckeyes.

Ohio State led 5-3 at halftime and had a 7-4 lead with 20 minutes left when the Irish offense went into gear, scoring the final seven goals of the game for the 11-7 win.

Notre Dame fired 30 shots on goal to Ohio State's 25. Irish goalkeeper Jen White made 11 saves in the victory while Erin Forquer surrendered 11 goals while making 14 saves.

The win moved the Irish into the quarterfinals against top-ranked Princeton.

#12 Ohio State	5	2	- 7
#7 Notre Dame	3	8	- 11

#### Scoring (goal-assist)

Ohio State: Cochran (3-0); Oliver (2-0); Bounds (1-1); Mirick (1-0).

Notre Dame: Simon (3-2); Loftus (2-1); Moser (2-0); Delano (2-0);

Weille (1-1); Shearer (1-1); Scarola (0-1).

#### Goalkeepers (min.; goals against; saves)

**Ohio State:** Forquer (60:00, 11 goals, 14 saves) **Notre Dame:** White (60:00, 7 goals, 11 saves)

Team Statistics	OSU	ND
Total Shots	25	30
Free Position Shots	1	6
Shots on Goal	15	25
Draw Control	12	10
Ground Balls	17	30

### 2002 NCAA Tournament – Quarterfinals

#1 Princeton 11, #7 Notre Dame 5 May 12, 2002 • Princeton, N.J.

The Notre Dame women's lacrosse team saw its dream season come to an end in Princeton, N.J., as the Irish fell to top-ranked Princeton, 11-5, in an NCAA Quarterfinal contest.

The loss ended Notre Dame's season with a 13-5 record, the best in the program's six-year history. Princeton advanced to the NCAA semifinals with the victory.

Princeton's offense was led by Whitney Miller, Lauren Simone and Charlotte Kenworthy as each player recorded three goals and two assists for five points in the game. The Irish got two goals each from Danielle Shearer and Meredith Simon while Natalie Loftus had a single goal.

The Tigers jumped out to a 5-1 lead in the first half as Notre Dame goalkeeper Jen White made several big saves to keep the game close.

Second-half goals by Loftus and Simon would cut the lead to 6-3, but that would be as close as the Irish would get in the 11-5 loss.

The Tigers outshot the Irish, 36-20, in the game. White made 11 saves for Notre Dame while Sarah Kolodner had five saves in the victory.

#7 Notre Dame	1	4	-	5
#1 Princeton	5	6	-	11

# NCAA TOURNAMENT HISTORY

# NCAA TOURNAMENT HISTORY

Fighting Irish 📫

### Scoring (goal-assist)

Notre Dame: Shearer (2-0); Loftus (1-1); Simon (2-0); Weille (0-1). Princeton: Kenworthy (3-2); Miller (3-2); Simone (3-2); Hogan (1-1); Biles (1-0); Hammerberg (0-1).

#### Goalkeepers (min.; goals against; saves)

Notre Dame: White (60:00, 11 goals, 11 saves) Princeton: Kolodner (60:00, 5 goals, 5 saves)

Team Statistics	ND	<b>PU</b>
Total Shots	20	36
Free Position Shots	6	3
Shots on Goal	10	22
Draw Control	8	10
Ground Balls	20	26

#### 2004 NCAA Tournament – First Round

#### #8 Northwestern 10, #9 Notre Dame 8 May 13, 2004 • Evanston, III.

Notre Dame made its second appearance in the NCAA Tournament in 2004 and the Irish faced one of their biggest rivals, the Northwestern Wildcats.

The two teams met at Lakeside Field where the Wildcats rallied from a 6-4 halftime deficit to pull out a 10-8 win to advance to the NCAA Quarterfinals.

The Irish were led offensively by senior midfielder Kassen Delano who equaled a career-best four-point game on three goals and an assist. Crysti Foote scored two goals and added an assist in the loss.

Northwestern's Kristen Kjellman matched Delano with three goals and an assist while Laura Glassanos had three goals of her own to pace the Wildcats.

The Irish led 3-1 on goals by Kristen Gaudreau, Lauren Fischer and Foote only to see the Wildcats



Kassen Delano had a career-best four-point game (3g, 1a) as Notre Dame lost a tough, 10-8 decision at Northwestern in the 2004 NCAA Tournament.



Jill Byers led the Irish to the quarterfinals of the 2009 NCAA Championship during her final season. In two games she scored nine goals and had two assists against No. 12 Vanderbilt and No. 3 North Carolina.

score three goals in a 1:04 span to make it 4-3. Delano scored the final three goals of the half to send the game to the intermission with Notre Dame leading 6-4.

Two goals by Northwestern's Aly Josephs early in the second half tied the game at 6-6. Abby Owen scored her only goal of the game with just over 21 minutes left to put Notre Dame ahead for the final time at 7-6.

Kjellman then sandwiched a pair of goals around Albrecht's second goal of the game to make it 9-7 with 8:15 left. Foote scored her second of the day with 6:25 left on the clock to narrow the Northwestern lead to 9-8. Glassanos closed out the scoring with 1:25 left for the 10-8 win.

The Irish out shot Northwestern by a 19-18 margin. Carol Dixon had seven saves while Ashley Gersuk finished with six in the game.

#9 Notre Dame	6	2	-	8
#8 Northwestern	4	6	- '	10

#### Scoring (goal-assist)

Notre Dame: Delano (3-1); C. Foote (2-1); Owen (1-1); Fischer (1-1); Simon (0-2); Gaudreau (1-0).

Northwestern: Kjellman (3-1); Glassanos (3-0); Josephs (2-0); Albrecht (2-0); Boege (0-1).

Goalkeepers (min.; goals against; saves) Notre Dame: Dixon (60:00, 10 goals, 7 saves) Northwestern: Gersuk (60:00, 8 goals, 6 saves)

Team Statistics	ND	NU
Total Shots	19	18
Free Position Shots	3	3
Shots on Goal	14	17
Draw Control	10	10
Ground Balls	19	15

#### 2006 NCAA Tournament – First Round

#7 Notre Dame 16, #10 Cornell 8 May 14, 2006 • Notre Dame, Ind.

After a year away, Notre Dame women's lacrosse returned to the NCAA Tournament, opening at Moose Krause Stadium, versus Cornell. The Irish scored early and often in dispatching the Big Red by a 16-8 score. Senior Crysti Foote and freshman Jillian Byers led Notre Dame with four goals and a pair of assists each, improving the Irish to 14-3 on the year. The win advanced Notre Dame to the quarterfinals versus No. 4 Georetown.

Caitlin McKinney added three goals while Heather Ferguson and Kaki Orr scored twice and Brittany Fox scored a solo goal in the win.

Carol Dixon paced the Irish defense as she made 12 saves in the game.

Noelle Dowd led Cornell (12-4) with four goals on the afternoon. Allison McKeown, Allison Schindler, Mimi Baveye and Courtney Farrell scored single goals for the Big Red.

Cornell jumped out to an early 3-0 lead over the first 8:19 of the game. Following the third goal, head coach Tracy Coyne called a timeout to settle her team down. The strategy worked as Foote scored a little over a minute later to start the Irish on a 10-1 run that would give Notre Dame a six-goal lead early in the second half.

The lead would reach 11-5 early in the second half before Cornell got a pair of goals at 18:07 and 16:56 to cut the Irish lead to 11-7. Notre Dame then ran off the next five goals in a seven-minute span to make it 16-7. Dowd would close the scoring with 1:33 left for the final of 16-8.

Notre Dame out shot Cornell by a 29-26 margin. Maggie Fava made eight saves while giving up 15 goals. Mary Montague gave up one goal on the only shot she would face.

The win marked the 200th victory of Irish head coach Tracy Coyne's career.

#10 Cornell	4	4	-	8
#7 Notre Dame	8	8	-	16

#### Scoring (goal-assist)

Cornell: Dowd (4-0); McKeown (1-0); Schindler (1-0); Bavaye (1-0); Farrell (1-0); Schmidlapp (0-1); Simmons (0-1). Notre Dame: C. Foote (4-2); Byers (4-2); McKinney (3-0); H. Ferguson (2-1); Orr (2-0); Fox (1-0); Carpenter (0-1); Murphy (0-1).

**Fig** 

### Fighting Irish

Goalkeepers (min.; goals against; saves)

Cornell: Fava (53:05, 15 goals, 8 saves) Montague (6:55, 1 goal, 0 saves) Notre Dame: Dixon (60:00, 8 goals, 12 saves)

Team Statistics Total Shots Free Position Shots Shots on Goal Draw Control	<b>CU</b> 26 5 20 13	ND 29 6 24 13
Ground Balls	17	2
Ground Balls	17	2

#### 2006 NCAA Tournament - Quarterfinals

#7 Notre Dame 12, #4 Georgetown 9 May 20, 2006 • Notre Dame, Ind.

For six years, the Georgetown Hoyas stood in the way of the Notre Dame women's lacrosse team in its attempt to win a BIG EAST Conference title.

Three times, including the 2006 season, the Irish finished second to the Hoyas in the league with their lone conference loss coming at Georgetown. Now, only the Hoyas stood in the way of Notre Dame in its bid to advance to the NCAA Finals in Boston, Mass.

Things would be different this time around thanks to the trio of Crysti Foote, Jillian Byers and Caitlin McKinney who combined for nine goals and six assists to lead the lrish to their first win in eight tries against the Hoyas, a 12-9 NCAA quarterfinal victory, that sent the Irish on to the NCAA semifinals at Boston University.

Mary Carpenter, Jane Stoeckert and Heather Ferguson also scored for Notre Dame in the upset victory.

Georgetown got three goals each from Coco Stanwick and Schuyler Sutton while Lucy Poole, Paige Andrews and Courtney Hubschman each scored once



Notre Dame's first-ever win against Georgetown on May 20, 2006 sent the Irish to the 2006 NCAA Finals in Boston, Mass.

#### for the Hoyas, who fell to 14-4 for the season.

The Irish got off to a fast start, taking a 4-1 lead less than 14 minutes into the game as Byers scored Notre Dame's first three goals on the way to a fivepoint game (3q, 2a).

Georgetown roared back, scoring the next five goals to take a 6-4 lead and Foote's goal for the Irish with 1:32 left in the first half cut the Hoyas' lead to one at 6-5.

Notre Dame came out fast in the second half and tied the game when Ferguson converted on a freeposition goal at 28:35 to make it 6-6.

Stanwick scored her second of the afternoon at 26:18 to restore the Georgetown lead at 7-6. The score would stay that way until 20:57 when McKinney scored her first goal of the half on a free-position shot to even the score at 7-7.

Stanwick gave Georgetown its final lead of the game (8-7) when she scored at 18:47. From there, the potent Notre Dame attack took over as the Irish scored four straight goals — one by McKinney, one by Carpenter and two by Foote — to make it 11-8. Sutton scored with 7:37 left to make it 11-9 and McKinney closed the scoring with her third goal with 4:08 left in the game.

For the game, the Irish out shot Georgetown 26-18 and allowed just seven shots in the second half. Carol Dixon made three saves for Notre Dame while Koch had eight saves for the Hoyas.

#4 Georgetown	6	3	_	9
#7 Notre Dame	5	7	-	12

#### Scoring (goal-assist)

Georgetown: Stanwick (3-2); Sutton (3-0); Poole (1-1); Zorzi (0-2); Andrews (1-0); Hubschman (1-0).

Notre Dame: C. Foote (3-4); Byers (3-2); McKinney (3-1); Carpenter

(1-1); Stoeckert (1-0); H. Ferguson (1-0).

### Goalkeepers (min.; goals against; saves)

Georgetown: Koch (60:00, 12 goals, 8 saves) Notre Dame: Dixon (60:00, 9 goals, 3 saves)

Team Statistics Total Shots	<b>GU</b> 18 2	ND 26
Free Position Shots Shots on Goal	1	4 20
Draw Control Ground Balls	11 15	13 21

#### 2006 NCAA Tournament - Semifinals

#### #7 Dartmouth 14, #6 Notre Dame 8 May 26, 2006 • Boston, Mass.

Notre Dame saw its dream season come to an end in the NCAA semifinals at Boston University's Nickerson Field as the Irish were defeated by the Dartmouth Big Green, 14-8, in front of a crowd of 3,701. The loss ended Notre Dame's finest season ever at 15-4, while Dartmouth moved on to face Northwestern in the NCAA title game.

As usual, the Irish were paced by All-American and Tewaaraton Trophy finalist Crysti Foote who had

# NCAA TOURNAMENT HISTORY

three goals and two assists in her final game for the Irish. Caitlin McKinney added three goals of her own and Heather Ferguson scored twice on the evening.

Dartmouth was led by Whitney Douthett with four goals and two assists and Kristen Zimmer also had six points with three goals and three assists. Casey Hazel, Sarah Szefi and Kristen Barry each had two goals to round out the Big Green scoring.

Known for its stingy defense, Dartmouth took the play to the Irish early in the game, scoring the first four goals. Douthett scored twice with Szefi and Zimmer contributing a goal each in the first eight minutes.

McKinney and Foote answered for the Irish, cutting the lead to 4-2. A Dartmouth goal made it 5-2 but Foote scored again with less than seven minutes left in the half to make it 5-3. Kristen Barry's goal at 27:28 gave the Big Green a 6-3 lead at the half.

Dartmouth got off to a fast start in the second half, scoring the first three goals to make it 9-3.

McKinney and Ferguson scored 3:10 apart to make it 9-5 but again Dartmouth scored three straight to open a seven-goal lead. Foote scored her third of the game to make it 12-6 only to see Hazel and Leibovitz close the Big Green scoring with under six minutes left to run the lead to 14-6. McKinney (her third) and Ferguson (her second) each scored in the last minute of the game for the 14-8 final.

Dartmouth out shot Notre Dame, 25-19. Carol Dixon finished with six saves while Devon Wills had four stops for the Big Green.

#7 Dartmouth	5	6	8	- '	14
#6 Notre Dame		3	5	-	8

#### Scoring (goal-assist)

Dartmouth: Douthett (4-2); Zimmer (3-3); Hazel (2-2); Szefi (2-1); Barry (2-0); Leibovitz (1-0). Notre Dame: C. Foote (3-2); McKinney (3-1); H.

Ferguson (2-0).

#### Goalkeepers (min.; goals against; saves)

Dartmouth: Wills (60:00, 8 goals, 4 saves) Notre Dame: Dixon (60:00, 14 goals, 6 saves)

Team Statistics	DC	ND
Total Shots	25	19
Free Position Shots	3	4
Shots on Goal	20	12
Draw Control	11	13
Ground Balls	18	14

#### 2008 NCAA Tournament – First Round

#### #1 Northwestern 15, #10 Notre Dame 7 May 11, 2008 • Evanston, III.

The Notre Dame women's lacrosse team ran into a second-half Northwestern buzz-saw that saw the Wildcats snap a 5-5 halftime tie and outscore the Irish, 10-2, on the way to a 15-7 win in the first-round NCAA Tournament game at Lakeside Field.

Northwestern's Hannah Nielsen scored five of her six goals and teammate Hilary Bowen got five (2g, 3a) of her game-high eight points (5g, 3a) in the

# NCAA TOURNAMENT HISTORY



Crysti Foote's brilliant behind-the-back goal was one of three she scored in her final game at Notre Dame, an NCAA semifinal loss to Dartmouth (14-8) on May 26, 2006 at Boston University's Nickerson Field.

second half to pace the Wildcat attack.

Sophomore Gina Scioscia led Notre Dame with three goals in the contest while senior Heather Ferguson had two goals and an assist. Juniors Alicia Billings and Jane Stoeckert each scored once while junior Shannon Burke had the first two-assist game of her career.

The loss ended 10th-ranked Notre Dame's season with a 12-7 record. Northwestern, ranked first in the IWLCA poll improved to 18-1 on the year. Ferguson and Bowen traded goals to start the game and it would remain 1-1 until the 19:29 mark when Ferguson converted a feed from Burke, whipping a shot over Morgan Lathrop's right shoulder for a 2-1 Irish lead.

Notre Dame's lead would go to 3-1 when Scioscia scored her first goal of the game at 10:35.

The teams traded goals when Nielsen got her first of six at 8:56 only to see Stoeckert score 29 seconds later for a 4-2 lead.

Northwestern knotted the score with goals from Bowen and Matthews to make it 4-4 with 3-42 left in the first half. Billings put the Irish ahead 5-4 at 3:19 but Bowen tied the game with nine seconds left in the half for a 5-5 score.

The second half belonged to the Wildcats as they ran off the first four goals of the stanza to take a 9-5 lead with 20:50 remaining and cruised to the 15-7 final score.

The win was the seventh consecutive win for Northwestern in the all-time series with Notre Dame and was the second time that the Wildcats have eliminated the Irish in NCAA Tournament play as they also did it in 2004.

#10 Notre Dame	5	2	-	7
#1 Northwestern	5	10	-	15

#### Scoring (goal-assist)

Notre Dame: Scioscia (3-0); H. Ferguson (2-1); Burke (0-2), Stoeckert (1-0); Billings (1-0). Northwestern: Bowen (5-3); Nielsen (6-1); Dowd (2-0); Donohue (1-1); Matthews (1-0); Frank (0-1).

#### Goalkeepers (min.; goals against; saves)

Notre Dame: Goodman (60:00, 15 goals, 9 saves)

Northwestern: Lathrop (60:00, 7 goals, 8 saves)

Team Statistics Total Shots	<b>ND</b> 19	<b>NU</b> 33
Free Position Shots	3	4
Shots on Goal	15	24
Draw Control	13	11
Ground Balls	13	22

#### 2009 NCAA Tournament – First Round

#### #6 Notre Dame 19, #12 Vanderbilt 13 May 10, 2009 • Notre Dame, Ind.

The Notre Dame women's lacrosse team put its high-powered offense on display as they ran past Vanderbilt, 19-13, in the opening round of the NCAA women's lacrosse tournament at Alumni Field.

Three Irish players - Kailene Abt, Jillian Byers and Gina Scioscia - had five-point games with Abt and Byers scoring four goals with one assist and Scioscia getting three goals with a pair of assists. Shaylyn Blaney added four goals of her own in helping the Irish advance to NCAA Quarterfinals. Jackie Doherty scored twice while Ansley Stewart and Maggie Tamasitis each got on the scoresheet with one goal each.

Vanderbilt was lead by Carter Foote with five points (1g, 4a) while Ally Carey and Sarah Downing had three goals each. Cara Giordano and Allie Frank scored twice for the Commodores while Katherine Denkler and Laura Keenan had one goal each.

The victory improved the Irish to 16-4 on the year with the 16 wins being a new school record. Vanderbilt's season came to an end at 10-7.

The two teams started the game slowly, trading goals over the first 16:50 of the game on the way to a 4-4 tie. From there, the Irish went on the offensive, scoring nine of the final 12 goals of the first half for a 13-7 halftime lead.

Abt took over the first five minutes of the second half as she had a hand in three consecutive goals on the way to a 16-7 lead. Byers' fourth goal of the game made it 17-7. From there, Vanderbilt would out score Notre Dame, 6-2, over the final 20:26 of the game for the final score of 19-13.

In the game, the Irish out shot the Commodores by a 34-22 margin. Vanderbilt goalkeeper Natalie Wills had six saves in the game while, Erin Goodman had five in the game.

#12 Vanderbilt	7	6	-	13
#6 Notre Dame	13	6	-	19

#### Scoring (goal-assist)

**Vanderbilt:** Foote (1-4); Carey (3-1); Downing (3-0); Giordano (2-0); Frank (2-0); Denkler (1-0); Keenan (1-0).

**Notre Dame:** Byers (4-1); Abt (4-1); Scioscia (3-2); Blaney (4-0); Doherty (2-1); Stewart (1-0); Tamasitis (1-0); Keena (0-1).

#### Goalkeepers (min.; goals against; saves)

Vanderbilt: Wills (60:00, 19 goals, 6 saves) Notre Dame: Goodman (60:00, 13 goals, 5 saves)

Team Statistics	VU	ND
Total Shots	22	34
Free Position Shots	6	4
Shots on Goal	18	25
Draw Control	17	18
Ground Balls	18	24

#### 2009 NCAA Tournament – Quarterfinals

#### #3 North Carolina 16, #6 Notre Dame 10 May 16, 2009 • Chapel Hill, N.C.

The Notre Dame women's lacrosse team saw its 2009 season come to an end at the hands of the North Carolina Tar Heels in the second round of the NCAA Tournament played at hot, muggy Fetzer Field on the UNC campus on a Saturday afternoon.

The Tar Heels used a balanced attack, strong goalkeeping and a stingy defense as they held the Irish to just 10 goals in a 16-10 loss.

Senior Jillian Byers, playing in her final game for Notre Dame, led the Irish with five goals and one assist, including all four Notre Dame goals in the second half. Kailene Abt scored twice while Kaitlin Keena added a goal and two assists. Junior Gina Scioscia and Jackie Doherty added a goal and an assist in the game. Sophomore Ansley Stewart assisted on a pair of goals.

North Carolina's balanced attack featured three players with three goals each as Corey Donohue, Jenn Russell and Megan Bosica led the Tar Heels offense. Kristen Carr and Chelsea Brooks each had two goals with Laura Zimmerman, Kristen Taylor and Katie Brooks adding a goal each. Taylor added three assists while Russell had one to lead Carolina with four-point games.

The Tar Heels out shot the Irish, 34-28, in the game. Junior goalkeeper Logan Ripley made 12 saves in the game while Erin Goodman had nine stops in the Irish goal.

The loss ended one of the best campaigns in the Notre Dame program's history as the Irish finished the year with a 16-5 overall record.

#6 Notre Dame	6	4	-	10
#3 North Carolina	8	8	-	16

Fighting Irish 🚻



#### Scoring (goal-assist)

Notre Dame: Byers (5-1); Keena (1-2); Abt (2-0); Stewart (0-2); Scioscia (1-1); Doherty (1-1).

North Carolina: Russell (3-1); Kr. Taylor (1-3); Bosica (3-0); Donohue (3-0); Carr (2-0); Parks (2-0); Zimmerman (1-0); Brooks (1-0).

#### Goalkeepers (min.; goals against; saves)

Notre Dame: Goodman (60:00, 16 goals, 9 saves)

North Carolina: Ripley (60:00, 10 goals, 12 saves)

Team Statistics Total Shots Free Position Shots Shots on Goal Draw Control	ND 28 6 22 12	<b>UNC</b> 34 3 25 16
Ground Balls	4	5

#### 2010 NCAA Tournament – First Round

#### #2 Northwestern 19, #14 Notre Dame 7 May 15, 2010 • Evanston, III.

The Notre Dame women's lacrosse team advanced to the NCAA Tournament for the third consecutive season, a first in the program's 14-year history. The Irish stay was short though as their season ended with a first round loss at Northwestern's Lakeside Field in Evanston, III.

The Wildcats snapped a 3-3 first-half tie by out scoring the Irish, 8-1, over the final 17 minutes of the first half to take an 11-4 lead at the break on the way to a 19-7 victory.

Northwestern got eight-point games from Katrina Dowd (5g, 3a) and Shannon Smith (4g, 4a) with Erin Fitzgerald (three goals), Danielle Spencer and Ali Cassera (two each) scoring multiple goals on the way to the win.

Notre Dame was led by Gina Scioscia, who closed out her Irish career, with a goal and three assists. Jenny Granger added a pair of goals with Megan Sullivan, Ansley Stewart, Maggie Tamasitis and Kailene Abt getting one goal each.

The Wildcats out shot the Irish, 39-21, in the game. Notre Dame goaltender Ellie Hilling made nine saves in her first NCAA Tournament game. Brianne Lomanto gave up six goals in 52:48 while making seven saves in the game. Darby St. Clair-Barrie played the final 7:12, giving up one goal while making one save.

The loss closed out the Irish season with an 11-7 overall record.

#14	Notre Dame	4	3	-	7
#2	Northwestern	11	8	-	19

#### Scoring (goal-assist)

**Notre Dame:** Scioscia (1-3); Granger (2-0); Sullivan (1-1); Stewart (1-0); Tamasitis (1-0); Abt (1-0), Keena (0-1). Northwestern: Dowd (5-3); Smith (4-4); Fitzgerald (3-1); Spencer (2-0); Cassera (2-0); Matthews (1-0); Frank (1-0); Macaluso (0-1).

#### Goalkeepers (min.; goals against; saves)

Notre Dame: Hilling (60:00, 19 goals, 9 saves) Northwestern: Lomanto (52:48, 6 goals, 7 saves)

St. Clair-Barrie (7:12, 1 goal, 1 save)

<b>Team Statistics</b>	<b>ND</b>	NU
Total Shots	21	39
Free Position Shots	4	6
Shots on Goal	15	28
Draw Control	9	18
Ground Balls	15	22

### 2012 NCAA Tournament – First Round #2 Northwestern 12, #8 Notre Dame 7

May 12, 2012 • Evanston, III.

The No. 8 Notre Dame women's lacrosse team saw its first season under head coach Christine Halfpenny come to an end on Saturday afternoon at Northwestern's Lakeside Field, as the No. 2 Wildcats defeated the Irish, 12-7. The Irish end the season with a 13-5 record, a mark that is one of the best in school history.

In a game that was in doubt until the very end, the Wildcats used the draw (15-5) to control the possession for much of the game, as they outscored the lrish 7-4 in the second half to hold on for the win. Their last two goals came against an empty net as they lrish added an extra defender to try and get the ball back. The Wildcats piled up 25 shots compared to 15 for the lrish, and also scooped up 19 ground balls to Notre Dame's 14.

Leading the way for the Irish were junior Betsy Mastropieri and sophomore Kaitlyn Brosco, who each tallied a pair of goals. In her last game, Maggie Tamasitis scored a goal and dished out a pair of assists. Also scoring goals were Caitlin Gargan and Marqaret Smith.

Northwestern was led by Erin Fitzgerald's hat trick, while Lacey Vigmostad and Taylor Thornton scored two goals each. Alyssa Leonard dominated the draw control for the Wildcats, as she faced off against the Irish and collected eight, often times out of the air. Thornton led the way with five ground balls. Goalie Brianne LoManto picked up her 18th win, as she allowed seven goals while stopping five shots.

Despite only collecting two draws in nine opportunities, the Irish trailed by only two goals at halftime, 5-3. Notre Dame was helped by a ferocious defense that forced Northwestern into 11 turnovers. When the Irish did have the ball they were hurt by nine turnovers, many after forcing a Northwestern turnover. However, the Irish were efficient around the goal, scoring their three goals on only seven shots, while the Wildcats took 13 shots to score their five goals. The 5-3 margin put the Irish squarely in the game after trailing 12-3 just three weeks ago against the Wildcats at the half.

In the second half the two squads traded goals until the Wildcats went on a 3-0 run from 17:52 to

## NCAA TOURNAMENT HISTORY

11:39 to go up 10-5. The Irish cut the lead to 10-7 with 5:18 left after goals from Brosco and Mastropieri, but could get no closer.

The contest marked the final game in an Irish uniform for eight Notre Dame student-athletes. Seeing their final action were Tamasitis, Megan Sullivan, Kate Newall, Jordy Shoemaker, Flannery Nangle, Brittany Mallory, Kristin DeRespiris and Kelly Driscoll.

Tamasitis ends her career as the Irish leader in assists with 151. She is also fourth in points with 228. The Boyertown, Pa., product and senior teammate M. Sullivan end their careers tied for second for most games played with 76.

#8	Notre Dame	3	4	-	7
#2	Northwestern	5	7	-	12

### Scoring (goal-assist)

Notre Dame: Mastropieri, Betsy (2-0); Brosco, Kaitlyn (2-0); Tamisitis, Maggie (1-2); Gargan, Caitlin (1-0); Smith, Margaret (1-0); Granger, Jenny (0-1).

Northwestern: Fitzgerald, Erin (3-0); Vigmostad, Lacey (2-0); Thornton, Taylor (2-0); Smith, Shannon (1-2); Russo, Jessica (1-0); Macaluso, Amanda (1-0); Leonard, Alyssa (1-0); Mupo, Kara (1-0), DeRonda, Kat (0-1).

#### Goalkeepers (min.; goals against; saves)

Notre Dame: Hilling (58:17, 12 goals, 4 saves) Murray (1:43, 0 goals, 0 saves) Northwestern: Lomanto (52:48, 6 goals, 7 saves)

Team Statistics	ND	NU
Total Shots	15	25
Free Position Shots	1-1	3-4
Shots on Goal	14	16
Draw Control	5	15
Ground Balls	14	19

#### 2013 NCAA Tournament – First Round

#### #20 Stanford 8, #9 Notre Dame 7 May 10, 2013 • Evanston, III.

A Hannah Farr free position goal with four seconds remaining in regulation completed a Stanford comeback that overshadowed a late Notre Dame rally as the Cardinal advanced to the second round of the NCAA Championship with an 8-7 win over the Irish Friday night at Northwestern's Lakeside Field.

Having trouble on the offensive end all day, the Irish trailed 6-3 after a Julia Burns goal with 17:06 left in the second half gave the Cardinal a three goal lead. However, Notre Dame didn't give up as it put together a remarkable comeback. Having scored only three goals in the game's first 49 minutes, the Irish offense came alive as they proceeded to score four goals in the next six minutes to take a 7-6 lead with 5:07 remaining in the game.

Junior Lindsay Powell got the comeback started with an eight-meter goal at 11:15. Senior Betsy

# NCAA TOURNAMENT HISTORY

Mastropieri came off the bench and scored the next two goals for Notre Dame, putting one in on her own accord, while receiving help from Powell on the other. Both goals came within 1:22. With the score tied at six, junior Kaitlyn Brosco gave Notre Dame its first lead since the game's opening minutes as she swiveled around and powered the ball past Stanford goalie Lyndsey Munoz.

The Cardinal didn't give up though as they took possession with under two minutes remaining and were rewarded as Lucy Dikeou scored her third goal of the game to knot the score at seven.

Stanford again regained possession with under a minute remaining and caught a break as shooting space was called on the Irish defense with seven seconds remaining in the game. That penalty gave Farr a free position attempt to win the game. She capitalized, finding the back of the net with just four seconds remaining in regulation.

"Obviously it's incredibly disappointing to have a first round NCAA Tournament exit," said head coach Christine Halfpenny."After fighting incredibly hard all game, especially in the final 11 minutes, it's disappointing to have such an evenly contested game decided on an eight-meter goal with seven seconds left.

"The fight, heart and execution shown in the last 11 minutes of the game in the comeback attempt will certainly help build a foundation for the young players on this year's team for them to remember and build off of ron ext season."

#20	Stanford	4	4	-	8
#9	Notre Dame	2	5	-	7

#### Scoring (goal-assist)

Stanford: Dikeou, Lucy (3-0); Farr, Hannah (2-0); Burns, Julia (2-0; Kim, Anna (1-0), Fraser, Kyle (0-1).

Notre Dame: Powell, Lindsay (2-1); Mastropieri, Betsy (2-0); Gargan, Caitlin (1-0); Brosco, Kaitlyn (1-0); Toy, Stephanie (1-0).

Goalkeepers (min.; goals against; saves) Stanford: Munoz (60:00, 7 goals, 6 saves) Notre Dame: Hilling (60:00, 8 goals, 6 saves)

#### 2014 NCAA Tournament – First Round

#### #14 Notre Dame 18, High Point 4 May 9, 2014 • Notre Dame, Ind.

Cortney Fortunato (six points), Kaitlyn Brosco (five points) and Rachel Sexton (four goals) all scored at least a hat trick as the No. 8-seed Notre Dame women's lacrosse team cruised to an 18-4 win over High Point in the first round of the NCAA Women's Lacrosse Championship at Arlotta Stadium. The Irish remain perfect all-time in postseason play on their home field at 5-0. The 18 goals are the second-most the team has ever scored in NCAA Tournament play, eclipsed only by a 19-13 win over Vanderbilt on May 10, 2009. It was by far the largest margin of NCAA Tournament victory ever for the Irish as the 14 goals easily surpassed the eight-goal margin in a 16-8 win over Cornell on May 14, 2006. Fortunato's six points tonight are the most in the NCAAs for a Notre Dame player since Jillian Byers had five goals and an assist in a 16-10 loss at North Carolina in the 2009 guarterfinals.

Against the Panthers (15-5), Notre Dame wasted little time taking control of the contest. The Irish scored each of the game's first seven goals, including tallies on each of the team's first three shots. Casey Pearsall grabbed the game's opening draw and it led to an unassisted goal by Brosco at 29:11. Just under a minute later, Sexton converted a Fortunato pass into a goal at 28:15. Brosco scored again, this time on a free position shot, at 26:51 and momentum was all on the Irish side. Kiera McMullan would score twice, Sexton would add her second and Fortunato her first of three goals on the night in the game-opening 7-0 run. High Point scored two of the next three goals, coming off of the sticks of Kendyl Gardner and Sara Kuhlman, to make the score 7-2 at 7:25.

Notre Dame scored four times in the first half's final 4:37 to take a 12-2 lead into the locker rooms at halftime. Two of goals were by Sexton, giving her a career-high-tying four in the game's opening 29:43 alone. The lish also scored the first four goals of the second half to make it an 8-0 run in all and hold a 16-2 advantage. Fortunato scored twice in this string as a part of her three-goal, three-assist, six-point night. It was the freshman phenom's ninth hat trick of the year. The lirsh are now 8-1 when Fortunato collects a hat trick.

The two teams scored twice each over the game's final 16:18 to account for the 18-4 final score. Stephanie Toy and Shauna Pugliese picked up the late goals for Notre Dame while Kuhlman got her second for the Panthers and Alec Perry scored as well.

Liz O'Sullivan got the win in net for Notre Dame, playing the first 51:51 and making four saves while allowing four goals. Allie Murray played the last 8:09 and made two saves without allowing a score. Julie Burns started in net for High Point and went 25:23 while Hayley Peets played the remaining 34:37. Both netminders allowed nine goals and made five saves.

Notre Dame enjoyed a 34-15 edge in shots on the night and a 25-18 ground ball advantage. High Point won the battles in the center circle, winning 15 draws to Notre Dame's nine. The Panthers were hindered by 26 turnovers, however while Notre Dame committed just 15.

	High Point	2	2	-	4
#14	Notre Dame	12	6	-	18

### Scoring (goal-assist)

**High Point:** Kuhlman (2-0), Perry (1-0), Gardner (1-0), Carroll (0-1), Meier (0-1).

Notre Dame: Fortunato (3-3), Brosco (3-2), Sexton (4-0), Gargan (2-1), McMullan (2-1), Toy (2-0), Pugliese (1-0), Custis (1-0), Pearsall (0-1). Goalkeepers (min.; goals against; saves) High Point: Burns (25:23, 9 goals, 5 saves) Peets (34:37, 9 goals, 5 saves) Notre Dame: O'Sullivan (51:51, 4 goals, 4 saves) Murray (8:09, 0 goals, 2 saves)

Team Statistics	HP	ND
Total Shots	15	34
Free Position Shots	0-4	3-3
Shots on Goal	10	28
Draw Control	15	9
Ground Balls	18	25

### 2014 NCAA Tournament – Second Round

#### #9 Duke 10, #14 Notre Dame 8 May 11, 2014 • Notre Dame, Ind.

Rachel Sexton netted a hat trick for a No. 8-seed Notre Dame women's lacrosse team that was unrelenting in its attempt to even the score against Duke in an NCAA second round game at Arlotta Stadium, but the lrish couldn't quite get over the hump as the Blue Devils came away 10-8 victors. It was Notre Dame's first loss all-time in six NCAA Tournament home games as the lrish finish their season at 10-9.

Senior All-American candidate Margaret Smith made a defensive statement in her final collegiate appearance, causing five turnovers, gathering five ground balls and controlling four draws. Smith's final ground ball was her 64th of the season, breaking Holly Manthei's school record of 63 set back in 1998. During the game, she also broke the Notre Dame career record for caused turnovers, passing Jackie Doherty (2008-11) and ending her decorated career with 122 for the Irish.

Along with Sexton's hat trick, Brie Custis also had a three-point game with the sophomore scoring twice and adding an assist to accompany three draw controls, a caused turnover and one ground ball. Senior Lindsay Powell scored a pair of goals for Notre Dame as well. Sexton scored a total of seven goals in the team's two NCAA Tournament games after netting four in Friday night's win over High Point.

Duke posted some big offensive individual numbers as Maddy Morrissey scored four goals and assisted on two more while Kerrin Maurer had three goals and an assist. Kelsey Duryea made 11 saves in the Blue Devil net, several of them in crucial situations late in the game to maintain Duke's lead.

Notre Dame wasted no time in opening the scoring. Casey Pearsall controlled the opening draw and just 23 seconds into play, Sexton scored on a free position. Duke equalized just 23 seconds later though when Morrissey scored at 29:14. The first half of the opening stanza would be a low scoring one as over the next 16 minutes of play the only goal would come from Custis whose unassisted strike gave Notre Dame a 2-1 lead at 21:19. Once Brigid Smith scored from Maurer at 13:10, however, it triggered a five-goal Duke run that gave the Blue Devils a 4-2 lead at intermission and a 6-2 advantage by the 25:35 mark of the second half when Maurer completed her hat trick.

The teams traded each of the next four goals,

NCAA TOURNAMENT HISTORY

### 🚺 Fighting Irish

eventually making the score 8-4 for Duke with 17:07 left to play. Caitlin Gargan broke that run when she scored her 30th goal of the year, off of a Lauren Sullivan feed, at 21:44. Morrissey got that back on a free position shot at 19:04. Notre Dame responded with a Custis goal, set up by Stephanie Toy, at 17:49 but 42 seconds later Taylor Trimble scored for the Blue Devils.

Notre Dame mounted it's signature late-game rally at that point, scoring each of the next three goals to make the score 8-7. Powell scored on a free position at 13:34, followed by an unassisted Sexton goal at 11:53 and a second Powell strike, this one with a helper from Custis, at 8:29. Morrissey gave Duke some breathing room with a goal at 4:50 and, following a lengthy stall, the Blue Devils got an insurance goal from Smith with 27 seconds to play. Unfazed, as usual, Custis controlled the ensuing draw and Sexton tallied on a free position with 15 seconds to play, making it a 10-8 game, but Duke would get the final draw and hang on for the win.

Reflecting the tight nature of the game, shots were 21-20 for Notre Dame, ground balls went 22-18 for Duke, draw controls were 12-8 for Notre Dame and the Blue Devils committed more turnovers, 18-16. Liz O'Sullivan made five saves in the Notre Dame net, four of them in the second half.

The Irish should return strong in 2015. Of the team's 12 most frequent starters in 2014, 11 of them are set to return. Players who accounted for 295 of the team's 334 points scored (88-percent) will be wearing the Irish uniform in 2015 as well.

#9	Duke	4	6	-	10
#14	Notre Dame	2	6	-	8

#### Scoring (goal-assist)

Duke: Morrissey (4-2), Maurer (3-1), Smith (2-0), Trimble (1-0), Landon (0-1), Smesko (0-1), Trees (0-1).

Notre Dame: Sexton (3-0), Custis (2-1), Powell (2-0), Gargan (1-0), L. Sullivan (0-1), Toy (0-1).

#### Goalkeepers (min.; goals against; saves)

Duke: Duryea (60:00, 8 goals, 11 saves) Notre Dame: O'Sullivan (60:00, 10 goals, 5 saves)

Team Statistics	DU	ND
Total Shots	20	21
Free Position Shots	1-3	3-5
Shots on Goal	15	19
Draw Control	8	12
Ground Balls	22	18

#### 2015 NCAA First Round

#### #12 Notre Dame 13, #14 Ohio State 11 May 8, 2015 • Evanston, III.

Ohio State's women's lacrosse team raced out to a 7-4 lead late in the first half but a resilient Notre Dame squad scored seven straight goals to seize control of their NCAA tournament first round matchup late Friday night and roll to a 13-11 victory at Northwestern's Lakeside Field.

Scoring the first six goals of the second half

against the Buckeyes (13-8), the Irish (11-8) earned themselves a matchup with the homestanding Wildcats at 1 p.m. CDT on Sunday in the tournament's second round and a matchup of the top two teams in the Midwest.

Cortney Fortunato compiled a robust stat line for the Irish, scoring twice, adding two assists, controlling four draws, scooping up three ground balls and causing a turnover. The four draw controls matched her career high.

Along with Fortunato, Annaheim also had a fourpoint night on two goals and two assists. Stephanie Toy netted a hat trick while freshman Molly Cobb chipped in three assists. Cobb entered tonight with just two assists spread over 15 games played. A team which relies heavily on its starters, the Irish got five points off of its bench tonight with Cobb's three assists and Kiera McMullan's two goals. Sexton had a goal and an assist. This year, Notre Dame is 10-2 when Sexton picks up at least two points and just 1-6 when she is held to one or zero points.

Tonight marked Notre Dame's first win this year when trailing at the half and could not have come at a better time than in the NCAA tournament.

The two teams had met on March 21 at Notre Dame's Arlotta Stadium with a similar result - a close first half and then an Irish runaway in the second half. Notre Dame won that first meeting 13-5 after leading 3-2 at intermission. Tonight the Buckeye led 7-5 at halftime but eight second-half goals pushed the Irish over the top.

One category which made a significant difference in the game on Friday night was Notre Dame's draw controls, leading the Buckeyes 18-8, going 9-4 in both half. Barbara Sullivan led the way with eight draw controls, one shy of her own school single-game record sum of nine.

Liz O'Sullivan made seven saves in the Irish net while Tori DeScenza made 10 stops for the Buckeyes. Stephanie Peragallo caused a pair of turnovers playing in front of O'Sullivan.

The Buckeyes drew first blood on a Molly Wood free position goal but Notre Dame scored each of the next three goals over a 1:15 burst to take a 3-1 advantage. After the initial Buckeye goal, Brie Custis controlled the ensuing draw for the Irish. At the offensive end, Sexton found Fortunato for the goal, knotting the score at 1-1. Just nine second later, the Irish were on the board again. Annaheim controlled the draw and rushed up field, feeding McMullan for a goal. The Irish made it a 3-1 game when Toy rolled off of a defender and scored unassisted.

Ohio State scored six of the next seven goals, sandwiched around a Annaheim goal from Fortunato, to take a 7-4 edge by the time 8:11 left in the first half. Notre Dame got one of the goals back before intermission when McMullan scored on a free position with 7:56 to go, making it a 7-5 score at halftime.

The six-goal run to open the second half began when Custis set up Toy 1:05 into the half. Notre Dame forced the fourth and final tie of the game at 7-7 just 48 seconds later. Fortunato controlled the draw and dished to Katherine Eilers, a native of neighboring Winnteka, Illinois, who found the back of the net against the Buckeves. The Irish took the lead for good three minutes later on Fortunato's 56th goal of the

year. Sexton, Annaheim and Caitlin Gargan would also add goals for Notre Dame in this run that upped the Irish lead to 11-7.

Ohio State snapped the seven-goal Irish run on a Mary Kate Faccina free position goal at 17:42 of the second half, the first Buckeye goal in 21:29 of game action. It remained an 11-8 Irish lead until a crazy final 3:05 in which the Irish scored a pair of empty net goals but the Buckeyes continued to fight on the offensive end. Five goals were scored in those final 3:05, three of them by Ohio State, accounting for the 13-11 final.

Katie Chase, Cian Dabrowski and Wood each scored a pair of goals for Ohio State.

#14	Ohio State	7	4	_	11
#12	Notre Dame	5	8	-	13

#### Scoring (goal-assist)

Ohio State: Chase (2-0), Dabrowski (2-0), Wood (2-0), Porretto (1-1), Facchina (1-1), Hodgson (1-1), Cifarelli (1-0), Ayers (1-0).

Notre Dame: Toy (3-0), Fortunato (2-2), Annaheim (2-2), McMullan (2-0), Sexton (1-1), Gargan (1-0), Dalton (1-0), Eilers (1-0), Cobb (0-3), Custis (0-1).

#### Goalkeepers (min.; goals against; saves)

Ohio State: DeScenza (59:33, 12 goals, 10 saves)

Notre Dame: O'Sullivan (60:00, 11 goals, 7 saves)

Team Statistics	OSU	ND
Total Shots	23	27
Free Position Shots	4-6	1-2
Draw Controls	8	18
Ground Balls	14	12

#### 2015 NCAA Tournament – Second Round

#### #8 Northwestern 16, #12 Notre Dame 11 May 10, 2015 • Evanston, III.

A nine-goal second half offensive burst tore open a game that had been tied at halftime and pushed No. 8 seed Northwestern (14-6) past Notre Dame (11-9), 16-11, in an NCAA Tournament second round game on Sunday at the Wildcats' Lakeside Field.

Heidi Annaheim and Rachel Sexton each had a hat trick and an assist to pace Notre Dame on offense. Irish goalkeeper Liz O'Sullivan made 10 saves and senior Caitlin Gargan scored twice and added an assist for a three-point game.

Gargan crossed the 20-point plateau on the season during the game, giving the Irish a school-record nine players this spring with at least 20 points. Eight of those nine (all but Gargan) will return to the Irish in 2016 led by Cortney Fortunato who scored 56 goals and added 20 assists for 76 points in a 2015 season that will likely net her All-America accolades. Overall, players who accounted for 312 of Notre Dame's 336 points this year (93 percent) are expected back in 2016

Tewaaraton Award finalist Barbara Sullivan controlled four draws in the game today with a pair of



caused turnovers and a ground ball. She finishes the season with a school-record 85 draw controls while her 36 caused turnovers will likely continue to top the Atlantic Coast Conference.

The Wildcats scored five of the second half's first six goals to take command of the contest and ultimately earn a quarterfinal matchup next weekend at top-seeded Maryland. Kaleigh Craig and Seedend Lasota both scored five goals for Northwestern while Sheila Nesselbush added four more tallies.

The Irish got on the scoreboard first when Sexton set up Gargan for a goal just 1:01 into the game. After Northwestern tied the score, Notre Dame scored twice in a row to take a 3-1 lead. Annaheim struck first, picking the top corner on a free position shot. Gargan then sent a great pass from behind the net to Molly Cobb for the freshman's first career goal. Cobb had a goal and three assists in the team's two NCAA tournament games after compiling just two assists over her 15 regular season games played.

Northwestern tied the score at 3-3, but a threegoal run by the Irish gave Notre Dame a 6-3 cushion when 5:50 remained in the first half. Sexton and Brie Custis scored on free position shots to make it 5-3. Notre Dame's final goal in the stretch was one of its prettiest of the season. After Stephanie Toy gathered a lengthy rebound of a shot off of the crossbar, Toy initiated a tic-tac-toe passing play by dishing off to Kiera McMullan by the near post who connected with Sexton at the far post for the goal.

After the Wildcats tied the score at 6-6 with 57 seconds left in the half, Notre Dame responded just 14 seconds later to go back on top, 7-6. Fortunato controlled the draw and fed Annaheim for the second of her three goals in the game. Craig scored five seconds before halftime though, sending the teams to the break deadlocked at 7-7.

Northwestern scored five of the second half's first six goals to turn the game around and take a 12-8 lead. The lone goal for the Irish came when Annaheim scored on a feed from Casey Pearsall who played sparingly in the second half. It was Pearsall's first appearance since suffering an ankle injury on April 16 and her physical two-way presence had been sorely missed in the interim.

A free position goal by Sexton and a tally from Alex Dalton, set up by Annaheim, got the Irish to within three goals at 13-10 with 11:09 to play, but Northwestern did not allow the Irish to draw closer. Gargan scored, unassisted, with 3:18 to play but it was sandwiched between four Wildcat goals to account for the 16-11 final score. Senior All-American candidate Margaret Smith made a defensive statement in her final collegiate appearance, causing five turnovers, gathering five ground balls and controlling four draws. Smith's final ground ball was her 64th of the season, breaking Holly Manthei's school record of 63 set back in 1998. During the game, she also broke the Notre Dame career record for caused turnovers, passing Jackie Doherty (2008-11) and ending her decorated career with 122 for the Irish.

#12	Notre Dame	7	4	-	11
#8	Northwestern	7	9	-	16

#### Scoring (goal-assist)

Notre Dame: Sexton (3-1), Annaheim (3-1), Gargan (2-1), Dalton (1-0), Cobb (1-0), Custis (1-0), Fortunato (0-1), McMullan (0-1), Pearsall (0-1).

Northwestern: Craig (5-0), Lasota (5-0), Nesselbush (4-0), Esposito (1-1), Fredericks (1-0), Wessels (0-2), Carroll (0-1).

#### Goalkeepers (min.; goals against; saves)

Notre Dame: O'Sullivan (60:00, 16 goals, 10 saves)

Northwestern: Bianco (60:00, 11 goals, 2 saves)

Team Statistics	ND	NU
Total Shots	17	28
Free Position Shots	4-5	3-4
Draw Control	12	17
Ground Balls	11	19

### 2016 NCAA Tournament – Second Round

#### #6 Notre Dame 15, #10 Northwestern 3 May 15, 2016 • Notre Dame, Ind.

Sunday moming, thousands of Notre Dame students became Notre Dame alumni as they received their degrees. Hours later, 11 senior student-athletes and one graduate student on Notre Dame's women's lacrosse team ensured that their time at Notre Dame will continue as the Irish matriculated onto the NCAA quarterfinals for the first time since 2009.

The sixth-seeded Irish (14-6) outshot Northwestern 21-5 in the first half and outscored the Wildcats 8-0 in the second half en route to a 15-3 demolition of one of the sport's standard-bearers in an NCAA second round matchup at Arlotta Stadium.

Cortney Fortunato and Grace Muller both scored four goals to pace the Irish offense while the Notre Dame defense caused 16 turnovers (led by three apiece from Barbara Sullivan and Brie Custis) and held the Wildcats to a season-low 16 shots.

By scoring on just three goals it is the best scoring defensive performance against Northwestern since May 3, 2003, when Syracuse downed the Wildcats, 14-3, prior to the purple-clad northsiders claiming their seven national titles in eight years. The 12-goal defeat matches the worst in Northwestern's lengthy NCAA Championship history. The scope of the victory is only enhanced by the foe it came against as the lrish improved to 6-1 all-time in home NCAA play.

Notre Dame controlled the game on Sunday from start to finish, opening the game on a 4-0 run and closing it on a 9-0 run which was punctuated by seven second half saves from goalkeeper Samantha Giacolone.

Sullivan, now a Tewaaraton Award finalist for the second consecutive year, controlled five draws and collected three ground balls to accompany her three turnovers. She also stood front and center in an Irish defense that held an opponent to less than five goals for the school-record eighth time this year.

#10 Northwestern	3	0	_	3
#6 Notre Dame	7	8	-	15

#### Scoring (goal-assist)

Northwestern: Esposito (1-1), Lasota (1-0), Craig (1-0), Fredericks (0-1).

Notre Dame: Fortunato (4-1), C. Pearsall (2-3), Muller (4-0), McMullan (2-1), Sexton (2-0), Ortega (0-2), Toy (1-0).

#### Goalkeepers (min.; goals against; saves)

Northwestern: Weisse (60:00, 15 goals, 10 saves)

Notre Dame: Giacolone (56:52, 3 goals, 8 saves), Fantozzi (3:08, 0 goals, 1 save)

Team Statistics	NU	ND
Total Shots	16	35
Draw Control	9	11
Ground Balls	20	22

#### 2016 NCAA Tournament – Quarterfinals

#### #3 North Carolina 10, #6 Notre Dame 6 May 21, 2016 • Chapel Hill, N.C.

Cortney Fortunato and Kiera McMullan each scored twice and Samantha Giacolone made six saves, but it was not enough as Notre Dame saw its 2016 season come to a close with a hard-fought 10-6 loss in the NCAA Quarterfinals at ACC rival and third-ranked North Carolina on Saturday afternoon at Fetzer Field.

The Fighting Irish knotted the game at 3-3 on Alex Dalton's lone goal of the game with 10:36 remaining in the first half. However, UNC responded by netting three of the final four goals in the opening staraz to take a 6-4 lead into the dressing room. The Tar Heels then scored the first two goals of the second half before Notre Dame pulled within 8-5 on Fortunato's second tally of the day with 19:03 to play, but UNC's Molly Hendrick answered with a goal 52 seconds later and the Fighting Irish could not get doser than three scores the rest of the afternoon.

Notre Dame finished with a slim 21-19 edge in total shots, although North Carolina held a 16-14 advantage in shots on goal. Each team scooped 15 ground balls, while the Fighting Irish forced 13 UNC turnovers, committing 12 on their own.

Molly Cobb added the other goal for Notre Dame, while Marie McCool scored three goals and Hendrick added a pair of scores to lead North Carolina. UNC goalkeeper Megan Ward made eight saves between the pipes for the Tar Heels.

"The first thing you have to look at is (UNC goalkeeper) Megan Ward was outstanding today," Notre Dame head coach Christine Halfpenny said. "She was all over us. She turned away multiple point-blank opportunities and I think when your goalie is hot like that ... that's something that we struggled with today, adjusting our shooting and going 6-for-21, that's just a tough day out for us. We got our looks and just didn't finish them out today."

#6	Notre Dame	4	2	-	6
#3	North Carolina	6	4	-	10

#### Scoring (goal-assist)

Notre Dame: McMullan (2-0), Fortunato (2-0), Dalton (1-0), Cobb (1-0).

Draw Control

Ground Balls

North Carolina: McCool (3-0), Hazar (1-2), Hendrick (2-0), Messinger (1-1), Tracy (1-0), Reed (1-0), Devlin (1-0).

Goalkeepers (n	nin.; goals i	agaınst;	sav	es)
Notre Dame:	Giacolone	(60:00,	10	goals, 6
saves)				
North Carolina	: Ward (60:	00, 6 goa	ıls, i	8 saves)
Team Statistics	5	Ν	D	UNC
Total Shots		2	1	19
Shots on Goal		14	4	16

2017 NCAA Tournament – First Round

8

15 15

10

#### #12 Cornell 12, #15 Notre Dame 7 May 12, 2017 • Princeton, NJ.

Cortney Fortunato had two goals and 10 shots as the Irish fell to Cornell by a final score of 12-7 during the first round of the NCAA tournament.

Notre Dame led for much of the first half, going up 2-0 just over six minutes into the game. Shortly after the Big Red tied it at two a piece, Notre Dame took the lead for nearly the remainder of the half. Cornell tied it up again at five with just 1:39 remaining in the half. It was the last time the Irish would see the lead.

The second half was all Cornell, scoring three goals in less than six minutes to start the half, two of which came just 12 seconds apart. The Irish would try to rally, scoring two more goals to cut Cornell's lead to two (9-7) but again, the Big Red were just too much for the Irish and did not allow another goal against in the final 10 minutes of play.

In total, Notre Dame goalkeeper Samantha Giacolone saved nine shots, while Cornell's Renee Poullott saved 10.

The Irish were out shot 32-25 but held the advantage in caused turnovers with a narrow 8-7 margin. Draw control was all Cornell as they doubled that of the Irish, 14-7.

"We had a great, collective fight out there but couldn't gain enough draws in the second half to put ourselves in position to win," Notre Dame head coach Christine Halfpenny said.

Notre Dame is 7-5 all-time against Cornell and 7-12 in the NCAA tournament.

Notre Dame	5	2	_	7
Cornell	5	7	-	12

#### Scoring (goal-assist)

Notre Dame: Fortunato (2-0), Pearsall (1-1), Annaheim (1-1), Muller (1-0), Lynch (1-0) Cornell: Ellis (3-0), Reed (3-0), Dickson (2-2), Farinholt (2-1), Gilbert (1-1), Phillips (1-0)

Goalkeepers (min.; goals against; saves) Notre Dame: Giacolone (60:00, 12 goals, 9

saves) Cornell: Poullott (60:00, 7 goals, 10 saves)

### **Team Year-by-Year Statistics**

Year	W	L	Pct.	GPG	APG	PPG	SPG	GAA	SV/G	GB/G	DC/G	CT/G
997	5	4	.556	13.56	4.89	18.44	38.33	12.56	10.78	21.89	14.33	
)pponents				12.56	4.67	17.22	28.89	13.56	12.22	15.33	13.89	
998	7	6	.538	12.15	5.62	17.77	31.54	12.62	11.92	24.92	13.23	
pponents				12.62	4.92	17.54	29.85	12.15	13.31	22.00	13.69	
999	9	6	.600	13.33	6.33	19.67	34.73	11.19	11.67	22.73	13.47	
pponents				10.53	3.73	14.27	28.80	14.60	10.33	22.67	12.53	
2000	5	10	.333	9.40	4.80	14.20	26.20	10.87	12.93	27.40	12.67	
pponents				10.87	3.20	14.07	26.60	9.40	10.33	25.07	10.93	
001	10	5	.667	11.80	4.27	13.73	28.73	9.53	8.93	19.13	12.06	
pponents				10.87	3.20	14.07	26.60	9.40	10.33	25.07	10.93	
2002	13	5	.722	10.61	4.17	14.77	23.22	7.49	9.11	28.66	10.72	
pponents				7.61	2.44	10.06	22.83	10.44	10.38	19.77	10.44	
2003	8	7	.533	12.66	6.87	19.53	31.26	9.74	10.47	24.47	12.80	
)pponents				9.93	3.13	13.07	25.67	12.42	9.27	23.20	11.80	
004	12	5	.706	12.05	5.35	17.40	26.23	8.54	8.82	25.94	11.71	11.00
)pponents				8.59	2.76	11.35	22.47	12.05	12.12	18.71	11.00	7.64
005	3	12	.200	9.67	4.40	14.07	26.33	11.05	9.00	22.53	11.47	10.40
)pponents				11.20	4.06	15.27	26.40	9.54	10.20	19.67	11.47	7.80
006	15	4	.789	13.84	7.58	21.42	31.00	9,72	9.53	21.95	14.37	11.37
pponents				9.84	3.63	13.47	26.21	13.67	9.53	18.84	11.47	7.89
007	11	6	.647	12.00	6.47	18.47	28.11	10.32	8.65	18.12	13.24	9.88
pponents		-		10.47	3.82	14.29	25.71	11.83	12.00	16.59	11.47	8.41
008	12	7	.632	13.26	6.47	19.73	31.63	10.84	9.16	18.84	14.31	12.00
)pponents		-		11.00	4.00	15.00	26.79	13.07	11.63	16.05	11.11	7.53
2009	16	5	.762	15.29	7.14	22.43	33.33	11.10	8.10	21.00	14.62	10.52
pponents		-		11.10	4.10	15.20	25.19	15.29	10.90	16.19	13.81	6.29
2010	11	7	.611	10.94	5.00	15.94	28.10	9,73	7.27	18.44	11.78	10.27
)pponents		'		10.05	4.50	14.55	23.71	10.59	10.38	19.67	11.61	9.28
2011	10	9	.526	12.11	6.05	18.16	30.11	9.58	7.11	19.16	11.74	9.90
)pponents		-	1320	9.68	3.21	12.90	22.90	11.98	9.00	15.80	10.58	6.53
2012	13	5	.722	13.39	5.94	19.33	28.50	10.42	8.83	16.50	12.61	9.38
)pponents		2	.,	10.56	3.88	14.44	26.30	13.21	8.39	16.83	13.50	7.83
2013	12	5	.706	12.18	6.24	18.41	26.94	8.57	7.71	19.12	11.88	11.12
)pponents		2	.,	8.71	3.47	12.18	22.88	11.99	8.59	17.68	11.18	8.94
2014	10	9	.526	12.05	5.53	17.57	27.84	10.37	7.21	21.42	11.47	10.53
)pponents		-	1320	10.37	4.16	14.53	22.79	12.05	8.68	17.63	12.84	7.00
2015	11	9	.550	11.25	5.55	16.8	26.7	9.90	6.7	16.7	12.04	11.25
)pponents		,		9.90	4.00	13.9	21.4	11.25	8.7	16.05	10.35	7.25
2016	14	7	.667	13.43	6.62	20.04	31.2	8.00	6.76	20.00	12.57	14.00
pponents	17	'	.007	8.00	2.76	10.76	19.3	13.43	9.14	17.19	10.67	8.7 2016
	11	8	570									
017	11	ŏ	.578	12.47	4.84	15.10	28.68	10.1	9.36	16.44	10.07	9.05
Opponents				10.1	4.68	14.78	26.68	12.47	10.1	16.68	12.36	7.41
2018	10	9	.526	11.47	5.00	16.47	27.6	10.95	10.11	17.42	12.26	8.47
)pponents				10.95	3.95	14.89	21.05	11.47	8,95	17.47	11.95	8.46

ND	Cor.
25	32
17	21
7	14
7	14
	25

# ALL-TIME ROSTER

### All-Time Notre Dame NCAA Statistics



								Maggie Tamasitis	4	3	2	5	1	0	0
Player	GP	G	A	PTS	GB	DC	α	Kerry Van Shura	4	0	0	0	2	0	1
Brie Custis	7	4	2	6	4	4	9	Mary Carpenter	3	1	2	3	5	4	0
Katherine Eilers	7	1	0	1	9	4	3	Emily Conner	3	0	0	0	0	0	1
Cortney Fortunato	7	13	8	21	4	10	7	Kassen Delano	3	5	1	6	6	2	0
Stephanie Toy	7	8	1	9	7	2	6	Lauren Fenlon	3	0	0	0	9	1	2
Shannon Burke	6	0	2	2	8	10	6	Lauren Fischer	3	1	1	2	3	0	0
Jillian Bvers	6	16	6	22	4	11	2	Emma Claire Fontenot	3	0	0	0	0	1	1
Alex Dalton	6	3	0	3	13	9	9	Jenny Granger	3	2	1	3	3	1	2
Leah Gallagher	6	0	0	0	2	1	1	Kristin Hopson	3	0	0	0	7	0	3
Kiera McMullan	6	8	š	11	7	0	4	Andrea Kinnik	3	0	0	0	4	2	2
Casey Pearsall	6	3	5	8	6	6	3	Beth Koloup	3	0	0	0	5	3	2
Stephanie Perragallo	6	0	0	0	11	0	7	Betsy Mastropieri	3	4	0	4	2	1	0
Barbara Sullivan	6	0	0	0	16	20	11	Alissa Moser	3	2	0	2	4	3	2
Heidi Annaheim	5	6	4	10	1	2	1	Meghan Murphy	3	0	1	1	2	0	1
Molly Cobb	5	š	3	6	4	õ	4	Kaki Orr	3	2	0	2	7	6	4
Caitlin Gargan	5	8	2	10	6	2	0	Nikki Ortega	3	0	3	3	0	0	0
Rachel Sexton	5		1	13	5	õ	1	Lindsay Powell	3	4	1	5	1	0	0
Kailene Abt	4	7	1	8	2	8	1	Austin Pruitt	3	0	0	0	0	1	0
Alicia Billings	4	1	0	1	5	1	1	Meredith Simon	3	5	4	9	8	3	2
Shaylyn Blaney	4	4	Õ	4	2	7	3	Ansley Stewart	3	2	2	4	1	0	0
Kaitlyn Brosco	4	6	2	8	2	1	2	Sydney Cardozo	2	Ō	1	1	Ó	Ō	Ō
Jackie Doherty	4	3	2	5	13	6	6	Jenn Casadonte	2	0	0	0	0	0	0
Heather Ferguson	4	7	2	9	3	2	3	Caroline Dovle	2	0	0	0	1	0	0
Meaghan Fitzpatrick	4	0	0	Ó	5	1	3	Tina Fedarcyk	2	0	0	0	6	2	0
Crysti Foote	4	12	ğ	21	7	5	2	Sydney Flynn	2	0	0	0	0	0	0
Julia Giorgio	4	0	Ó	0	2	Ő	3	Maureen Henwood	2	0	0	0	5	0	0
Rachel Guerrera	4	0	0	0	2	1	1	Elizabeth Knight	2	0	Ō	Ō	1	Ō	Ō
Hannah Hartman	4	Õ	Ő	Ő	1	Ó	1	Kathryn Lam	2	0	0	0	5	5	0
Kaitlin Keena	4	1	4	5	3	4	1	Natalie Loftus	2	3	2	5	6	1	2
Caitlin McKinney	4	9	2	11	5	2	1	Danielle Lukish	2	0	0	0	1	0	0
Katherine McManus	4	Ó	0	0	1	Õ	0	Samantha Lynch	2	1	0	1	1	1	1
Grace Muller	4	5	0	5	3	4	1	Kelly McCardell	2	0	0	0	1	0	1
Kate Newall	4	0	Ő	Ő	3	3	0	Jaimie Morrison	2	0	0	0	0	0	0
Michelle Phillips	4	Ő	Õ	ŏ	2	Ő	ů.	Flannery Nangle	2	0	0	0	0	0	0
Becky Ranck	4	Ő	Ő	ő	3	4	7	Hannah Rees	2	0	0	Ō	0	0	0
Gina Scioscia	4	8	6	14	1	1	0	Anne Riley	2	Õ	Õ	Ő	2	ŏ	Õ
Molly Shawhan	4	0	0	0	1	ò	1	Kate Scarola	2	0	1	1	1	0	0
Margaret Smith	4	1	0	1	9	8	9	Jordy Shoemaker	2	0	0	0	0	0	1
Jane Stoeckert	4	2	0	2	ŝ	5	1	Eleanor Wielle	2	1	2	3	2	1	Ó
Lauren Sullivan	4	0	1	1	0	Ő	0	Lena Zentoraf	2	0	0	0	1	2	0
											0	0	1	2	2

**Player** 

GP G A PTS GB DC CT

Player	GP	G	A	PTS	GB	DC	СТ	
Bridget Bowers	1	0	0	0	0	0	0	
Savannah Buchanan	1	0	0	0	0	0	0	
Brie Custis	1	1	0	1	0	0	1	
Megan deMello	1	0	0	0	0	0	0	
Grace Dooley	1	0	0	0	1	0	0	
Elizabeth Driscoll	1	0	0	0	0	0	0	
Kelly Driscoll	1	0	0	0	0	0	0	
Lindsay Ferguson	1	0	0	0	0	0	0	
Brittany Fox	1	1	0	1	0	0	0	
Kristen Gaudreau	1	1	0	1	2	0	1	
Bridget Higgins	1	0	0	0	0	0	1	
Katie Killeen	1	0	0	0	0	0	0	
Brittany Mallory	1	0	0	0	0	0	0	
Mary McGrath	1	0	0	0	1	0	0	
Jess Mikula	1	0	0	0	0	0	1	
Abby Owen	1	1	1	2	1	1	1	
Hannah Proctor	1	0	0	0	0	0	0	
Shauna Pugliese	1	1	0	1	0	0	0	
Kathleen Roe	1	0	0	0	2	0	0	
Lindsay Schaffer	1	0	0	0	1	0	2	

### Goalkeepers

Player	GP	W-L-T	GA	SVS	SV%	GAVG	GB
Carol Dixon	4	2-2-0	41	28	.406	10.25	9
Liz O'Sullivan	4	2-2-0	41	26	.388	10.00	2
Erin Goodman	3	1-2-0	44	23	.343	14.67	11
Ellie Hilling	3	0-3-0	39	19	.328	13.13	4
Sam Giacolone	23	1-2-0	25	23	.479	8.33	8
Allie Murray	2	0-0-0	0	2	1.000	0.00	1
Jen White	2	1-1-0	18	19	.514	9.00	4
Nicole Fantozzi	1	0-0-0	0	1	1.000	0.00	0

Name	Years	Gms	G	Α	Pts	GB	DC	Pos.	Hometown
Kailene Abt ****	2008-11	75	108	27	135	73	91	М	Huntington, N.Y.
Andie Aldave*	2018-present	19	31	14	45	20	98	Μ	Catonsville, Md.
Andrea Allocco	1997	0	0	0	0	0	0	D	Columbia, Md.
Sydney Anderson	2017-present	6	0	0	0	0	0	D	Durham, N.C.
Heidi Annaheim ****	2014-17	54	59	29	88	48	20	Α	Kinnelon, N.J.
Kerry Audley *	1997-98	10	0	0	0	7	4	М	Vienna, Va.
Anne Barthleme	2003	1	0	0	0	0	0	D	Lutherville, Md.
Jen Berarducci	2000-01	4	0	0	0	1	0	D	Sykesville, Md.
Amelia Bernier	2010	2	0	1	1	0	0	М	Strafford, Pa.
Cece Biagini	2017-2018	3	0	0	0	0	0	М	Chevy Chase, Md.
Alicia Billings ***	2006-08	54	22	14	36	81	38	M/D	Potomac, Md.
Shaylyn Blaney ****	2008-11	77	162	26	188	137	1165	M/A	Stony Brook, N.Y.
Caitlin Blazic	2000	1	0	0	0	0	0	D	Valley Forge, Pa.
Jackie Bowers ***	2002-05	42	27	21	48	44	25	Α	Springfield, Pa.
Meg Bowman	1997-98	5	0	0	0	1	0	D/M	Arlington, Mass.
Maria Brooks	2007	2	0	0	0	0	0	Α	Timonium, Md.
Kaitlyn Brosco ****	2011-14	65	70	39	109	33	28	М	Shoreham, N.Y.
McKenzie Brown ***	2010-13	31	14	3	17	11	39	М	Greenwood Village, Colo.
Cara Buchanan *	1997	9	24	8	32	16	25	М	Potomac, Md.
Savannah Buchanan**	2017-present	38	46	26	72	72	112	Μ	Baltimore, Md.
Shannon Burke ****	2006-09	70	22	7	29	129	124	M/D	Baltimore, Md.
Jillian Byers ****	2006-09	76	262	74	336	88	154	M/A	Northport, N.Y.
Courtney Calabrese **	1998-99	28	69	9	78	29	16	Α	Darien, Conn.
Kerry Callahan ***	1997-99	37	83	63	146	54	29	Α	Churchville, Pa.
Sydney Cardozo ****	2015-2018	45	8	3	11	15	9	A/M	Richmond, Va.
Janel Carey	2010	2	0	0	0	0	0	M/D	Pittsburgh, Pa.



# ALL-TIME ROSTER

Name	Years	Gms	G	A	Pts	GB	DC	Pos.	Hometown
Mary Carpenter ***	2005-07	51	28	14	42	72	54	M	Rochester, N.Y.
Maddie Carr	2017-present	5	0	0	0	0	0	M	Rockville, MD
Jenn Casadonte *	2015-present	20	9	1	10	12	12	м	Dix Hills, N.Y.
Kathryn Cavanaugh *	1997	6	1	2	3	1	1	М	Longmont, Colo.
Margaret Cholis **	1997-98	13	2	0	2	12	2	D/M	Bethesda, Md.
Molly Cobb ****	2015-2018	73	47	19	66	66	37	М	Towson, Md.
Emily Conner ****	2010-13	70	3	0	3	45	15	D	Alexandria, Va.
Maura Costello *	2002-05	6	0	0	0	1	0	М	Manhasset, N.Y.
Michelle Costello	1997	3	0	0	0	0	0	D	Putnam Valley, N.Y.
Kristen Cousins	2011-13	9	3	1	4	0	1	D	Glen Ridge, N.J.
Francie Crowell	2010	2	0	0	0	0	0	M/D	Seal Beach, Calif.
Abi Cullinan ****	2015-2018	34	12	4	16	2	0	А	Pittsford, N.Y.
Brie Custis ****	2013-16	77	22	28	50	93	52	М	Salisbury, Md.
Alex Dalton ****	2014-17	70	36	15	41	139	120	М	Needham, Mass.
Kassen Delano ****	2001-04	62	50	17	67	86	70	M/D	Alexandria, Va.
Lauren deMello	2006-08	6	1	0	1	3	0	A	Manlius, N.Y.
Meghan deMello *	2003-06	20	0	0	0	1	0	М	Manlius, N.Y.
Kristin DeRespiris *	2009-12	11	0	0	0	1	2	D	Locust Valley, N.Y.
Margie Dillenburg	1998	2	0	1	1	1	3	A	Pittsburgh, Pa.
Angela Dixon ****	2000-03	48	37	24	61	27	6	A	Pennsauken, N.J.
Carol Dixon ****	2003-06	56	0	0	0	117	0	GK	Pennsauken, N.J.
Jackie Doherty ****	2008-11	73	21	18	39	177	112	M/D	Ellicott City, Md.
Lizzy Doherty	2018-present	3	0	0	0	0	0	D	Chatham, N.J.
Kelly Donnelly*	2017-present	25	3	0	3	10	9	M	Indianapolis, Ind.
Anne Dooley	2015	1	0	0	0	0	0	M	Chicago, III.
Grace Dooley **	2011-14	33	11	1	12	19	25	M	Chicago, III.
Caroline Doyle **** Maura Doyle ****	2015-2018 1998-01	42 55	0	0	0	22 52	1 72	D	Towson, Md.
Elizabeth Driscoll **		55 8	47 0	20 0	67 0	52 0	0	A/M A	Cockeysville, Md.
	2012-15 2009-12	8 27	10	3	13	3	2	D	Westport, Conn. Andover, Mass.
Kelly Driscoll *** Katherine Eilers ****	2009-12	77	9	4	13	5 81	2 46	M	Winnetka, III.
Katie Enrietto*	2014-17 2018-present	18	9 16	1	17	6	40 2	M	Winnetka, III.
Tina Fedarcyk ****	1999-02	63	10	6	16	177	2 96	D/M	Millersville, Md.
Lauren Fenlon ***	2008-11	66	1	1	2	74	13	D	Dayton, Md.
Heather Ferguson ****	2005-08	70	57	35	92	65	37	M/A	Newtown Sq., Pa.
Lindsey Ferguson **	2005-08	37	0	0	0	29	4	M/D	Newtown Sq., Pa.
Lauren Fischer ***	2003-00	52	64	20	84	71	6	A	Pittsburgh, Pa.
Meaghan Fitzpatrick ****	2004-07	65	0	20	2	100	35	D	Farmingdale, N.Y.
Sydney Flynn ***	2016-present	31	Ő	Ō	Ō	20	21	M	Louisville, Ky.
Emma Claire Fontenot**	2014-2017	35	3	2	5	12	7	М	Eden Prairie, Minn.
Crysti Foote ****	2003-06	66	161	76	237	101	103	M/A	Suffern, N.Y.
Julie Foote *	2005-08	16	4	2	6	5	2	А	Suffern, N.Y.
Cassie Ford	2017-present	13	2	3	5	1	7	M/A	Summit, N.J.
Carla Fornelos *	1997	9	2	1	3	15	8	М	Telford, Pa.
Cortney Fortunato ****	2014-17	79	225	86	311	106	52	Α	Northport, N.Y.
Brittany Fox **	2003-06	29	28	8	36	13	2	Α	Annapolis, Md.
Stephanie Fox **	1997-98	21	26	11	37	13	1	А	Bethesda, Md.
Leah Gallagher ****	2012-15	69	0	0	0	54	3	М	Radnor, Pa.
Caitlin Gargan ****	2012-15	70	75	32	107	46	22	М	Rocky Point, N.Y.
Kelly Gaudreau	2006-07	9	2	0	2	0	2	M/A	Annapolis, Md.
Kristen Gaudreau **	2001-04	42	14	2	16	51	17	A/D	Annapolis, Md.
Julia Giorgio ***	2011-14	39	1	0	1	15	11	А	Greenwich, Conn.
Kelly Gleason	1997	0	0	0	0	0	0	A	Santa Barbara, Calif.
Amy Grace	1997-98	5	0	0	0	2	0	D/M	Plandome, N.Y.
Mara Grace **	1997-98	22	26	9	35	37	70	M	Plandome, N.Y.
Jenny Granger ****	2010-13	70	89	49	138	48	53	М	East Setauket, N.Y.
Jessica Grom **	1997-98	22	3	0	3	39	9	D/M	Long Valley, N.J.
Rachel Guerrera ***	2007-10	59	0	0	0	80	15	D	Wantagh, N.Y.
Molly Hagan	2018-present	1	0	0	0	1	0	D	Pasadena, Calif.
Caroline Hamilton	1998	3	0	0	0	1	0	D	Setauket, N.Y.
Hannah Hartman ***	2013-16	43	6	4	10	24	8	M/D	Cockeysville, Md.
Maureen Henwood ****	1999-02	62	15	11	26	126	56	D/M	Marlton, N.J.

# ALL-TIME ROSTER

Name	Years	Gms	G	A	Pts	GB	DC	Pos.	Hometown
Bridget Higgins ***	2001-05	42	0	0	0	24	3	D	Wilton, Conn.
Kristin Hopson ***	2004-07	55	0	0	0	60	13	D	Radnor, Pa.
Maddie Howe *	2018-present	19	40	15	55	14	2	М	Fairport, N.Y.
Olivia Jacobsen*	2018-present	9	0	0	0	0	0	М	Sammamish, Wash.
Kaitlin Keena ****	2008-11	76	53	43	96	78	80	М	Vienna, Va.
Diana Kelly *	2018-present	19	9	4	13	16	7	М	Chatham, N.J.
Katie Killeen *	2003-06	20	0	0	0	7	2	D	Manhasset, N.Y.
Andrea Kinnik ***	2001-04	56	6	4	10	123	50	M/D	West Chester, Pa.
Elizabeth Knight ****	2000-03	55	0	1	1	37	10	D	Baltimore, Md.
Beth Koloup ***	2006-09	49	4	2	6	58	46	M/D	Phoenix, Md.
Kathryn Lam ****	1999-02	63	14	3	17	193	90	D	Plainsboro, N.J.
Jennifer Lamprecht *	1997-98	9	0	0	0	6	0	D	Blue Bell, Pa.
Sarah LeSueur ****	1998-01	52	1	2	3	87	21	D	Garden City, N.Y.
Meredith Locasto **	2008-11	16	3	0	3	1	1	M/A	Pittsburgh, Pa.
Natalie Loftus ****	1999-02	63	76	33	109	116	63	A/M	Baltimore, Md.
Lisa Lombardi Caitlin Lucas	2002-03 2005-06	4 3	2 1	0 1	2 2	4 0	0 2	M M/A	Milton, Mass.
Danielle Lukish	2003-00	10	0	0	2	2	2	D	Baldwin, N.Y. Lutherville, Md.
Samantha Lynch **	2015-10 2016-present	33	41	4	45	20	28	M	Huntington, N.Y.
Brittany Mallory *	2010-present	6	1	0	1	3	1	A/M	Sykesville, Md.
Holly Manthei *	1998	12	1	6	7	63	14	M	Burnsville, Minn.
Kate Marotta *	2002	12	5	1	6	5	1	M	Columbus, Ohio
Jesse Masinko**	2017-present	35	34	16	40	20	1	A	Roswell, Ga.
Betsy Mastropleri ****	2010-13	63	52	8	60	21	7	A	Richmond, Va.
Erin McBride**	2017-present	30	8	3	11	12	9	M	Marietta, Ga.
Kelly McCardell ****	2000-03	63	15	5	20	100	22	M/D	West Chester, Pa.
Amy McGann *	1997	5	1	0	1	3	1	A/M	Gales Ferry, Conn.
Annemarie McGrath	2006	3	0	0	0	1	0	M/D	Wayne, Pa.
Mary McGrath ***	2003-05	42	27	13	40	24	1	Α	Bryn Mawr, Pa.
Caitlin McKinney ****	2005-08	70	152	80	232	97	49	Α	Lafayette Hill, Pa.
Katherine McManus	2013-16	37	0	0	0	15	0	M/D	Sharon, Mass.
Kiera McMullan ***	2013-16	72	71	49	111	58	17	Α	West Nyack, N.Y.
Kaci Messier *	2018-present	12	4	0	4	4	0	М	Victor, N.Y.
Holly Michael **	1997-98	15	9	4	13	5	5	A	Aliquippa, Pa.
Olivia Mikkelsen	2015	6	0	0	0	0	1	_	
Jess Mikula ***	2002-05	46	3	1	2	79	39	D	Chester, Md.
Molly Miner	2003-04	2	0	0	0	1	0	D	Englewood, Colo.
Morgan Molinari	2003	1	0	0	0	0	0	A	Manhasset, N.Y.
Jaimie Morrison *** Alissa Moser ****	2010-13	53	72	30	102	23	9	A	Yorktown Hts., N.Y.
Grace Muller ***	1999-02 2014-17	62 76	67 84	18 12	85 96	115 56	126 37	A/M A	North Wales, Pa. Ruxton, Md.
Meghan Murphy ***	2014-17	70 54	49	30	90 79	47	22	M	Centennial, Colo.
Flannery Nangle **	2010-12	19	2	2	4	5	3	M/A	Auburn, N.Y.
Kate Newall ****	2009-12	69	6	6	12	58	48	M/D	Middlesex, England
Mia Novic *	2001-04	14	2	2	4	10	6	A	Murrysville, Pa.
Lael O'Shaughnessy ****	1998-01	56	122	68	190	92	74	A	Alexandria, Va.
Megan O'Shaughnessy	2004-05	2	0	0	0	0	0	A	Englewood, Colo.
Kaki Orr ***	2004-07	53	40	15	55	82	110	М	Darien, Conn.
Nikki Ortega ***	2016-present	59	60	52	112	42	12	Α	Centereach, N.Y.
Abby Owen **	2001-04	34	49	21	70	53	35	М	Briarcliff Manor, N.Y.
Casey Pearsall ****	2014-2017	73	84	78	162	109	170	М	Wilton, Conn.
Makenna Pearsall **	2017-present	31	5	2	7	38	8	M/D	Wilton, Conn.
Stephanie Peragallo ****	2013-16	77	0	2	2	126	17	D	Hauppauge, N.Y.
Kathryn Perrella **	1998-2000	43	55	26	81	53	30	Α	Valley Cottage, N.Y.
Michele Phillips ***	2013-16	36	3	6	9	9	4	Α	Alexandria, Va.
Tara Pierce *	1997	8	13	4	17	7	1	Α	New Canaan, Conn.
Meredith Potempa	2000	2	0	0	0	0	0	D	Hunt Valley, Md.
Lindsay Powell **	2011-14	37	65	10	75	20	34	M/A	Honeoye Falls, N.Y.
Debbie Prisinzano **	1997-98	22	0	0	0	33	4	D	Vienna, Va.
Hannah Proctor ***	2016-present	44	1	0	1	60	9	D	Radnor, Pa.
Austin Pruitt	2013-16	29	0	1	1	1	4	D	Richmond, Va.
Shauna Pugliese *** Becky Ranck ****	2012-15 2005-08	32 66	15 0	9 0	24 0	5 76	5 33	A D	Webster, N.Y. Radnor, Pa.



# ALL-TIME ROSTER

			-						
Name	Years	Gms	G	Α	Pts	GB	DC	Pos.	Hometown
Kathleen Roe*	2017-present	25	4	3	7	35	16	М	Denver, Colo.
Corey Samperton	2003-04	4	3	0	3	7	1	A	Bethesda, Md.
Katherine Scarola ***	1999-02	42	11	13	24	33	13	A/M	Windsor, Conn.
Megan Schmitt ***	1997-99	36	0	0	0	46	9	D	Yorktown, Va.
Haley Schultz	2017-present	10	1	1	2	0	4	Μ	Burnt Hills, N.Y.
Gina Scioscia ****	2007-10	62	116	106	222	42	25	Α	Summit, N.J.
Rachel Sexton ***	2013-16	66	116	29	145	45	7	Α	Sudbury, Mass.
Lindsay Shaffer **	2003-05	34	7	2	9	35	14	M/D	Seneca Falls, N.Y.
Molly Shawhan ****	2011-14	65	5	2	7	39	16	М	Fulton, Md.
Danielle Shearer ****	2000-03	63	130	66	196	120	76	M/A	Hampstead, Md.
Jordy Shoemaker ***	2009-12	52	3	0	3	40	9	M/D	Marblehead, Mass.
Meredith Simon ****	2001-04	64	109	49	158	123	90	M/A	Flemington, N.J.
Margaret Smith ****	2011-14	72	28	4	32	168	151	М	Westminster, Md
Ansley Stewart ***	2008-11	58	70	25	95	24	20	M/A	Alexandria, Va.
Jane Stoeckert ***	2006-08	54	52	31	83	34	56	М	Mendham, N.J.
Barbara Sullivan ****	2012-16	82	4	8	12	189	271	D	Garden City, N.Y.
Lauren Sullivan ***	2011-14	33	47	5	52	6	0	Ā	Winchester, Mass.
Megan Sullivan ****	2009-12	76	53	10	63	88	64	M	Winchester, Mass.
Maggie Tamasitis ****	2009-12	76	77	151	228	43	5	M/A	Boyertown, Pa.
Stephanie Toy ****	2013-16	77	60	25	85	78	22	M	Moorestown, N.J.
Michelle Tremblay *	2010-12	6	0	0	0	2	0	D	Tonka Bay, Minn.
Rachel Turk **	1999-00	28	0	1	1	25	5	D	Ambler, Pa.
Kerry Van Shura ****	2003-06	59	3	1	4	68	38	M/D	Bel Air, Md.
Eleanor Weille ***	2000-03	48	25	25	50	53	34	M	Garden City, N.Y.
Maureen Whitaker ***	1999-02	24	10	6	16	12	3	A	Doylestown, Pa.
Lena Zentgraf ***	2003, 2005-07	39	28	30	58	73	49	M/D	Charlottesville, Va.
Maggie Zentgraf ***	2003, 2003-07 2008-10	46	8	4	12	12	20	A	Charlottesville, Va.
wayye zentyiai	2000-10	40	0	4	12	12	20	А	Chanouesvine, va.
			AIL.1	ime Goalk	eeper Roste	A.F.			
Name	Years	Gms		GA	Sv.	Sv. Po	+	GAA	Hometown
Jennifer Blum*	2015	6		15	6	.286		12.56	nometown
Adele Bruggeman**	2013	8		8	5	.200		5.38	Cincinnati, Ohio
Bridget Deehan*	2011-15 2018-present	10		43	46	.505		9.92	Milton, Ga.
-					4 <b>10</b> 0	.000			,
Kristin DeRespiris	2009-12	1		1				26.28	Locust Valley, N.Y.
Carol Dixon **** Tara Durkin *	2003-06	56		517	486	.485		9.82	Pennsauken, N.J.
	2000-01	24		164	186	.531		11.19	Jenkintown, Pa.
Samantha Giacolone**	2016-present	59		528	467	.469		9.82	Manorville, N.Y.
Erin Goodman ***	2006-09	59		597	477	.444		10.64	Cortlandt Manor, N.Y.
Nicole Fantozzi	2016	5		4	1	.200		7.71	Brecksville, Ohio
Grace Steffens*	2017-present	5		2	5	.714		.400	Huntington, N.Y.
Ellie Hilling ****	2010-13	71		676	528	.439		9.77	Rochester, N.Y.
Katie Linhares	2004-05	3		2	2	.500		9.00	Greenwick, Conn.
Carrie Marshall **	1998-01	31		294	309	.512		11.74	Colorado Springs, Colo.
Allie Murray ***	2012-14	23		127	104	.450		9.87	Exton,Pa.
Beth Murray **	1997-98	15		87	85	.494		12.04	Rockville, Md.
Liz O'Sullivan *	2014-15	34		271	184	.404		7.97	New Canaan, Conn.
Catherine Simmons *	1997	8		55	40	.421		12.83	Baltimore, Md.
Jen White ***	2000-03	53		409	432	.514		8.79	Annapolis, Md.
Amy Winik	2008-09	11		25	11	.306		11.74	Freehold, N.J.

**Bold** = Current Player

\* indicates monograms won.

# ALL-TIME JERSEY NUMBERS

00 Catherine Simmons ('97) Carrie Marshall ('99) Jen White ('00-'03) 0 Carrie Marshall ('98) Cara Buchanan ('97) Holly Manthei ('98) Kate Marotta ('01-'02) Caitlin McKinney ('05-'08) Maggie Tamasitis ('09-'12) Kiera McMullan ('13-'16) Maddie Carr ('17-'18) Stephanie Fox ('97-'98) Jen Berarducci ('00-'01) Brittany Fox ('03-'06) Maria Brooks ('07) Meredith Locasto ('08-'11) Caitlin Gargan ('12-'13) Hannah Hartman ('14-'16) Kelly Donnelly ('17-'18) 3 Mara Grace ('97-'98) Katherine Scarola ('99) Danielle Shearer ('00-'03) Kristin Hopson ('04-'07) Jackie Doherty ('08-'11) Shauna Pugliese ('12-'15) Nikki Ortega ('16-'18) 4 Carrie Marshall ('00-'01) Lindsey Shaffer ('02-'05) Jill Byers ('06-'09) Kaitlyn Brosco ('11-'14) Emma Claire Fontenot ('15-'17) Lizzy Doherty ('18) 5 Kerry Callahan ('97-'99) Kelly McCardell ('00-'03) Meghan Murphy ('04-'07) Ansley Stewart ('08-'11) Rachel Sexton ('13-'16) Jesse Masinko ('17-'18) 6 Michele Costello ('97) Maura Doyle ('98-'01) Anne Barthelme ('03) Heather Ferguson ('05-'08) Megan Sullivan ('09-'12) Stephanie Tov ('13-'16) Kathleen Roe ('17-'18) Eileen Regan ('97-'98) Kimberly Rubeis ('99) Lauren Fischer ('01-'04) Lindsey Ferguson ('05-'08) Flannery Nangle ('09-'12) Danielle Lukish ('13-'16)

### Haley Schultz ('17-'18) 8 Kelly Gleason ('97) Caroline Hamilton ('98) Maureen Henwood ('99-'02) Lena Zentgraf ('03-'07) Kaitlin Keena ('08-'11) Stephanie Peragallo ('13-'16) Savannah Buchanan ('17-'18) 9 Jessica Grom ('97-98) Katherine Scarola ('00-'02) Kerry Van Shura ('03-'06) Blair Santaspirt ('07) Amelia Bernier ('09-'10) Grace Dooley ('12-'13) Sydney Cardozo ('15-'18) 10 Megan Schmitt ('97-'99) Tara Durkin ('00-'01) Lisa Lombardi ('02-'05) Alicia Billings ('06-'08) Janel Carey ('09-'10) Leah Gallagher ('12-'15) Hannah Proctor ('16-'18) 11 Amy Grace ('97-'98) Mia Novic ('01-'04) Caitlin Lucas ('05-'06) Meg Ryan ('07-'08) Kelly Driscoll ('09-'12) Austin Pruitt ('13-'16) Erin McBride ('18) 12 Holly Michael ('97-'98) Natalie Loftus ('99-'02) Katie Killeen ('03-'05) Gina Scioscia ('07-'10) Betsy Mastropieri ('11-'13) Alex Dalton ('14-'17) Diana Kelly ('18) 13 Andrea Alloco ('97) Margaret Cholis ('98) Andrea Kinnik ('01-'04) Julie Foote ('05-'08) Jenny Granger ('10-'13) Caitlin Gargan ('14-'15) Katherine Eilers ('16-'17) Andie Aldave ('18) 14 Lael O'Shaughnessy ('98-'01) Corey Samperton ('03-'04) Mary Carpenter ('05-'07) Jaimie Morrison ('10-'13) Heidi Annaheim ('14-'17) Olivia Jacobsen (\*18) 15 Jennifer Lamprecht ('97-'98)

UNIVERSITY OF NOTRE DAME®

Elizabeth Knight ('00-'03) Katie Linhares ('04-'05) Lauren deMello ('06-'08) Kristin DeRespiris ('09-'12) Cortney Fortunato ('14-'17) Kaci Messier (\*18) 16 Tara Pierce ('97) Courtney Calabrese ('98,-99) Abby Owen ('01-'04) Becky Ranck ('05-'08) Kate Newall ('09-'12) Michele Phillips ('13-'16) Cassie Ford ('17-'18) 17 Debbie Prisinzano ('97-'98) Tina Fedarcyk ('99-'02) Meghan deMello ('03-'06) Maggie Zentgraf ('07-'10) Lauren Sullivan ('11-'14) Barbara Sullivan ('15-'16) Sydney Anderson ('17-'18) 18 Meredith Potempa ('00-'01) Crysti Foote ('03-'06) Lindsay Powell ('11-'14) Caroline Doyle ('15-'18) 19 Eleanor Weille ('00-'03) Megan O'Shaughnessy ('04) Annemarie McGrath ('06) Rachel Guerrera ('07-'10) Julia Giorgio ('11-'14) Makenna Pearsall ('16-'18) 20 Caitlin Blazic ('00) Maura Costello ('02-'05) Kelly Gaudreau (06,07) Michelle Tremblay ('10-'12) Katherine Eilers ('14-'15) Jenn Casadonte ('16-'18) 21 Margaret Cholis ('97) Sarah LeSueur ('98-'01) Molly Miner ('03-'04) Shannon Burke ('06-'09) McKenzie Brown ('10-'13) Grace Muller ('14-'17) Nicole Massimino ('18) 22 Kerry Audley ('97-'98) Maureen Whitaker ('99-'02) Morgan Molinari ('03-'04) Megan O'Shaughnessy ('05) Beth Koloup ('06-'09) Margaret Smith ('11-'14) Molly Cobb ('15-'18) 23 Angela Dixon ('00-'03)

Meaghan Fitzpatrick ('04-'07)



Kailene Abt ('08-'11) Elizabeth Driscoll ('12-'15) Samantha Giacolone ('16-'18) 24 Kathrvn Perrella ('98-'00) Jackie Bowers ('02-'05) Mary Veith ('06-'07) Jordy Shoemaker ('09-'12) Hannah Hartman ('13) Casey Pearsall ('14-'17) Maddie Howe ('18) 25 Meg Bowman ('97-'98) Kathryn Lam ('99-'02) Kristen Cousins ('12-'13) Rory Byrne ('15-'16) Cece Biagini ('18) 26 Kathryn Cavanaugh ('97) Anne Riley ('00-'03) Lauren Fenlon ('08-'11) Katherine McManus ('13-'16) Sydney Flynn ('17-'18) 27 Meredith Simon ('01-'04) Jane Stoeckert ('06-'08) Molly Shawhan ('11-'14) Abi Cullinan ('15-'18) 28 Emily Conner ('10-'13) Hannah Rees ('14-'17) Katie Enrietto ('18) 29 Kassen Delano ('01-'04) Shaylyn Blaney ('08-'11) Barbara Sullivan ('12-'14) 30 Carla Fornelos ('97) Kristen Gaudreau ('01-'04) Grace Dooley ('11) Nicole Fantozzi ('16) Cece Biagini ('17) Molly Hagan ('18) 31 Amy McGann ('97) Julie Ravis ('00-'02) Kaki Orr ('04-'07) Francie Crowell ('10) 32 Colleen Reilly ('97) Margie Dillenburg ('98) Alissa Moser ('99-'02) Mary McGrath ('03-'05) Betsy Mastropieri ('10) Kristen Cousins ('11) Brittany Mallory ('12) Brie Custis ('13-'16) Bridget Deehan ('18)

33
Beth Murray ('97-'98)
Rachel Turk ('99-'01)
Jess Mikula ('02-'05)
Erin Goodman ('06-'09)
Ellie Hilling ('10-'13)
Jennifer Blum ('15)
Samantha Lynch ('16-'18)
34
Carol Dixon ('02-'06)
Amy Wink ('07-'09)
Adele Bruggeman ('11-'13)
Emma Claire Fontenot ('14)
Anne Dooley ('15)
35
Bridget Higgins ('01-'05)
Liz O'Sullivan ('14-'16)
36
Sydney Flynn ('16)
Grace Steffens ('17-'18)
39
Olivia Mikkelsen ('15)
99
Allie Murray ('12-'14)

**Bold** = Current Player

### **Team Records**

### Most Points/Home Game

37 – California, February 28, 2016
(21 goals, 16 assists)
36 – Cincinnati, February 12, 2014
(25 goals, 11 assists)

#### Most Points/Away Game

35 – at California, February 24, 2006 (23 goals, 12 assists)

### Most Points/Season

471 – 2009

### Most Goals/Home Game

25 – Liberty, March 9, 2016 25 – Cincinnati, February 12, 2014

#### Most Goals/Away Game

24 – at Kennesaw State, April 6, 2017

### Most Goals/Season

321 - 2009

#### Most Assists/Home Game

16 – California, February 28, 2016

#### Most Assists/Away Game

15 – at Jacksonville, February 6, 2016

### Most Assists/Season

150 - 2009

### Most Shots/Home Game

50 – Detroit Mercy, February 11, 2017

### Most Shots/Away Game

49 – at Duquesne, Feb. 14, 2009

#### **Most Shots/Season** 700 – 2009

Most Ground Balls/Home Game

38 – Columbia, April 22, 2000

### Most Ground Balls/Away Game

38 – vs. Yale (Durham, NC), April 15, 2000 38 – at California, Feb. 11, 2011

### Most Ground Balls/Season

516 - 2002

# ALL-TIME RECORDS

### Most Draw Controls/Home Game

22 – Liberty, March 9, 2016 22 – Detroit Mercy, February 11, 2017

**Most Draw Controls/Away Game** 21 – at Hofstra, March 25, 2008

### Most Draw Controls/Season 307 – 2009

Fewest Goals Allowed/Home Game 0 – Villanova, April 9, 2010

Fewest Goals Allowed/Away Game 1 – at Loyola (MD), March 25, 2007

Fewest Goals Allowed/Season 113 – 1997

Margin of Victory 24 – Cincinnati, February 12, 2014 21 – Detroit, March 5, 2013

Fastest Goal/First Half :06 – Cara Buchanan, at Davidson, March 31, 1997

### Fastest Goal/Second Half

:12 - Kerry Callahan, at Fairfield, March 11, 1997

### Individual Records

Most Points/Game	
Jillian Byers	7-5-12
April 18, 2009	Connecticut
Crysti Foote	9-2-11
February 24, 2006	at California
Cortney Fortunato	8-3-11
March 6, 2017	at Kennesaw State
Lael O'Shaughnessy	6-3-9
March 28, 1999	Connecticut
Kerry Callahan	
March 17, 1998	
Kerry Callahan	6-3-9
March 24, 1997	Stanford
Jillian Byers	5-4-9
March 8, 2006	Lehigh

### Individual Records

### Most Points/Home Game

Jillian Byers	7-5-12
April 18, 2009	Connecticut
Lael O'Shaughnessy	6-3-9
March 28, 1999	Connecticut
Kerry Callahan	6-3-9
March 24, 1997	Stanford
Jillian Byers	5-4-9
March 8, 2006	Lehigh
Crysti Foote	5-4-9

### Most Points/Road Game

Crysti Foote	9-2-11
February 24, 2006	at California
Cortney Fortunato	8-3-11
March 6, 2017	at Kennesaw State
Kerry Callahan	
	at Gannon
Crysti Foote	
March 31, 2006	at Connecticut
Crysti Foote	5-4-9
April 23, 2006	at Rutgers
Maggie Tamasitis	5-4-9
March 10, 2012	at Boston Univ.
Jaimie Morrison	4-5-9
April 5, 2013	at Louisville
Maggie Tamasitis	1-8-9
April 14, 2012	at Connecticut

### **Most Points/Half**

Jillian Byers	5-4-9
April 18, 2009	Connecticut (first half)

### Most Goals/Game

Crysti Foote	9
February 24, 2006	at California

### Most Goals/Home Game

Cortney Fortunato	8
March 14, 2015	Virginia Tech

### Most Goals/Away Game

Crysti Foote9
February 24, 2006at California



# **ALL-TIME RECORDS**

### Most Goals/Half

Cortney Fortunato6
March 6, 2017 at Kennesaw State
(first half)
Danielle Shearer 6
April 27, 2003 Rutgers (first half)
Danielle Shearer 6
May 5, 2001 at Syracuse (second half)
Courtney Calabrese 6
April 19, 1998 vs. Gannon (first half)
Most Assists/Game
Maggie Tamasitis8
April 14, 2012at Connecticut

### Most Assists/Home Game

Maggie Tamasitis	6
Feb. 19, 2012	Stanford
Maggie Tamasitis	6
April 28, 2012	Cincinnati
Maggie Tamasitis	6
April 16, 2011	Connecticut
Gina Scioscia	6
March 17, 2009	Rutgers

### Most Assists/Road Game

Maggie Tamasitis	8
April 14, 2012	. at Connecticut

### Most Assists/Half

Maggie Tamasitis	5
Feb. 19, 2012	Stanford (first half)
Maggie Tamasitis	5
April 28, 2012	Cincinnati (first half)
Most Saves/Game	
Carol Dixon	22
April 9, 2006	at Duke
Carrie Marshall	20
April 24, 1998	at Columbia
Tara Durkin	20
April 2, 2000	Vanderbilt

### Most Saves/Home Game

Tara Durkin	20
April 2, 2000	Vanderbilt

### Most Saves/Away Game

Carol Dixon	22
April 9, 2006	at Duke

### Most Ground Balls/Game

Holly Manthei	10
April 25, 1998 v	
(New York, N.Y.)	

### Most Draw Controls/Game

Andie Aldave11
February 18, 2018 at Stetson
Most Caused Turnovers/Game

#### Most Caused Turnovers/Game (2)

Barbara Sullivan (2x)	7
March 13, 2016	Princeton
Shaylyn Blaney	7
April 17, 2010	Cincinnati

### **Freshman Scoring Leaders**

1.	Jillian Byers (2006)	54-24-78
2.	Cortney Fortunato (2014)	46-17-63
3.	Maddie Howe (2018)	40-15-55
4.	Shaylyn Blaney (2008)	43-9-52
5.	Andie Aldave (2018)	. 31-14-45
4.	Courtney Calabrese (1998).	38-3-41
	Lael O'Shaughnessy (1998)	27-14-41
б.	Kaitlyn Brosco (2011)	32-8-40
	Caitlin McKinney (2005)	28-12-40
8.	Crysti Foote (2003)	27-11-38
•	Nikki Ortogo (2016)	21 14 25

9. Nikki Ortega (2016) ..... 21-14-35

### **Scoring Streaks**

Maggie Tamasitis51 games
(2/23/10-4/21/12 - 58g-122a-180 pts.)
Caitlin McKinney51 games
(4/24/05-4/9/08 - 124g-61a-185 pts.)
Gina Scioscia37 games
(2/22/09-5/16/10 - 88g-64a-152 pts.)
Danielle Shearer
(4/25/01-5/1/03 - 85g-51a-136 pts.)
Jillian Byers30 games
2/18/07 - 4/9/08 - 120g-19a-139 pts.)
Crysti Foote29 games
(4/22/05-5/26/06100g-52-152)
Kerry Callahan
(4/13/97-4/24/99 - 66g-53a-119 pts.)
Meredith Simon28 games
(3/25/03-5/13/04 - 68g-35a-103 pts.)
Lael O'Shaughnessy27 games
(4/4/98-4/5/00 - 78g-29a-107 pts.)
Jillian Byers 21 games
(2/14/09 - 5/16/09 - 83g-28a-111 pts.)

# ALL-TIME RECORDS

	Year-By-Year Leaders	;
Goals		
2018	Maddie Howe	40
2017	Cortney Fortunato	57
2016	Cortney Fortunato	56
2015	Cortney Fortunato	64
2014	Cortney Fortunato	46
2013	Jenny Granger	31
2012	Lindsay Powell	44
2011	Shaylyn Blaney	35
2010	Shaylyn Blaney	40
2009	Jillian Byers	83
2008	Jillian Byers	67
2007	Jillian Byers	58
2006	Crysti Foote	74
2005	Crysti Foote	34
2004	Meredith Simon	46
2003	Danielle Shearer	35
2002	Danielle Shearer	39
2001	Danielle Shearer	35
2000	Lael O'Shaughnessy	27
1999	Lael O'Shaughnessy	50
1998	Courtney Calabrese	38
1997	Cara Buchanan	24
Assists		
2018	Nikki Ortega	20
2017	Casey Pearsall	26
2016	Cortney Fortunato	27
2015	Cortney Fortunato	20
2014	Cortney Fortunato	17
2013	Jenny Granger	22
2012	Maggie Tamasitis	59
2011	Maggie Tamasitis	46
2010	Maggie Tamasitis	26
2009	Gina Scioscia	43
2008	Gina Scioscia	35
2007	Lena Zentgraf	22
2006	Crysti Foote	40
2005	Crysti Foote	16
2004	Meredith Simon	28
2003	Danielle Shearer	26
2002	Danielle Shearer	20
2001	Lael O'Shaughnessy	28
2000	Kathryn Perrella	11
1999	Kerry Callahan	32
1998	Kerry Callahan	20
1997	Kerry Callahan	11
Points		
2018	Maddie Howe	55
2017	Cortney Fortunato	78
2016	Cortney Fortunato	76
2015		, 0

2015

**Cortney Fortunato** 

2014	Cortney Fortunato	63
2013	Jenny Granger	53
2012	Maggie Tamasitis	82
2011	Maggie Tamasitis	67
2010	Gina Scioscia	63
2009	Jillian Byers	111
2008	Jillian Byers	81
2007	Jillian Byers	66
2006	Crysti Foote	114
2005	Crysti Foote	50
2004	Meredith Simon	74
2003	Danielle Shearer	61
2002	Danielle Shearer	59
2002	Lael O'Shaughnessy	52
2000	Lael O'Shaughnessy	33
1999	Lael O'Shaughnessy	69
1998	Kerry Callahan	50
1997	Cara Buchanan	32
		JZ
Groun		
2018	Samantha Giacolone	43
2017	Samantha Giacolone	45
2016	Barbara Sullivan	48
2015	Alex Dalton	43
2014	Magaret Smith	64
2013	Barbara Sullivan	57
2012	Barbara Sullivan	40
2011	Jackie Doherty	56
2010	Jackie Doherty	53
2009	Shannon Burke	60
2008	Erin Goodman	41
2007	Erin Goodman	43
2006	Mary Carpenter	51
2005	Carol Dixon	38
2004	Andrea Kinnik	56
2003	Andrea Kinnik	44
2002	Kathryn Lam	58
2001	Tina Fedarcyk	42
2000	Kathryn Lam	62
1999	Kathryn Lam	38
1998	Holly Manthei	63
1997	Eileen Regan	32
Durau	- Antuala	
	Controls	
<b>2018</b> 2017	Andie Aldave Casey Pearsall	<b>98</b> 58
	Barbara Sullivan	
2016 2015	Barbara Sullivan	65 05
2015		85
	Magaret Smith Barbara Sullivan	47
2013		67
2012	Margaret Smith	47
2011	Shaylyn Blaney	39
2010	Shaylyn Blaney	37
2009	Jillian Byers	55
2008	Jillian Byers	52


### UNIVERSITY OF NOTRE DAME®

91

		TT
2007	Kaki Orr	51
2006	Crysti Foote	44
2005	Crysti Foote	28
2004	Meredith Simon	33
2003	Danielle Shearer	33
2002	Alissa Moser	34
2001	Alissa Moser	40
2000	Alissa Moser	34
1999	Tina Fedarcyk	24
1998	Mara Grace	37
1997	Mara Grace	33
Caused	l Turnovers	
2018	Kathleen Roe	28
2017	Savannah Buchanan	26
2016	Barbara Sullivan	55
2015	Barbara Sullivan	36
2014	Magaret Smith	43
2013	Barbara Sullivan	34
2012	Barbara Sullivan	32
2011	Jackie Doherty	46
2010	Jackie Doherty	40
2009	Shannon Burke	44
2008	Shannon Burke	32
2007	Lena Zentgraf	27
2006	Becky Ranck	31
2005	Jess Mikula	23
2004	Andrea Kinnik	34
2003	Andrea Kinnik	22
2002	Tina Fedarcyk	24
2001	Tina Fedarcyk	30
2000	Kathryn Lam	35
1999	Tina Fedarcyk	27
1998	Holly Manthei	32
1		

Fighting Irish

Year-By-Year



Alissa Moser ('02) led the Irish in draw controls for three straight seasons ('00-'02) and graduated as the all-time leader in that category. She is currently second all-time with 126 draw controls in her career.

**Games Played** 

2015 Liz O'Sullivan

2014 Allie Murray

2013 Ellie Hilling 2012 Ellie Hilling

2011 Ellie Hilling

2010 Ellie Hilling

2009 Erin Goodman

2008 Erin Goodman 2007 Erin Goodman

2006 Carol Dixon

2005 Carol Dixon

2004 Carol Dixon

2003 Jen White

2002 Jen White

2001 Jen White

2000 Tara Durkin

1999 Carrie Marshall

1998 Carrie Marshall

1997 Catherine Simmons

Beth Murray

🚺 Fighting Irish

2018 Samantha Giacolone

2017 Samantha Giacolone

2016 Samantha Giacolone

**Goalkeeping Leaders** 

19

19

21

20

15 17

17

19

18

21

19

17

19

15

17

15

18

15

15

15

13

8

8

8

11

14 11

7 11

12

10

11

16

12

11

15

3

12

8

13

10

5

9

7

5

# ALL-TIME RECORDS

.454

.444

.492

.447

.505

.504 .545

.500

.548

.526

.485 .496

9.90

11.19

7.97

12.56

10.61

8.81

10.89

9.67

9.69

11.11

10.74

10.32

9.98

11.04

8.57

9.86

7.49

9.25

11.11

11.19

11.52

12.32

21

83

74

67

64

58

57

56

54

53

50


2015 Liz O'Sullivan	1,134:22	2008 Erin Goodman
2014 Allie Murray	616:23	2007 Erin Goodman
2013 Ellie Hilling	946:35	2006 Carol Dixon
2012 Ellie Hilling	980:36	2005 Carol Dixon
2011 Ellie Hilling	1,110:44	2004 Carol Dixon
2010 Ellie Hilling	1,114:03	2003 Jen White
2009 Erin Goodman	1,171:55	2002 Jen White
2008 Erin Goodman	1,117:21	2001 Jen White
2007 Erin Goodman	1,034:44	2000 Tara Durkin
2006 Carol Dixon	1,154:12	1999 Carrie Marshall
2005 Carol Dixon	902:08	1998 Carrie Marshall
2004 Carol Dixon	1,022:32	1997 Beth Murray
2003 Jen White	797:00	Goals Against Average
2002 Jen White	1,097:45	2018 Bridget Deehan
2001 Jen White	804:19	2017 Samantha Giacolone 1
2000 Tara Durkin	783:19	2017 Samantha Giacolone
1999 Carrie Marshall	847:25	2015 Jennifer Blum
1998 Carrie Marshall	629:00	2013 Jelinner Brunn 1 2014 Allie Murrav 1
1997 Beth Murray	282:41	2013 Ellie Hilling
Saves		2012 Ellie Hilling 1
2018 Samantha Giacolone	146	2011 Ellie Hilling
2017 Samantha Giacolone	140	2010 Ellie Hilling
2016 Samantha Giacolone	141	2009 Erin Goodman 1
2015 Liz O'Sullivan	128	2009 Erin Goodman 1
2014 Allie Murray	81	2007 Erin Goodman 1
2013 Ellie Hilling	139	2006 Carol Dixon
2012 Ellie Hilling	145	2005 Carol Dixon 1
2011 Ellie Hilling	131	2004 Carol Dixon
2010 Ellie Hilling	131	2003 Jen White
2009 Erin Goodman	161	2002 Jen White
2008 Erin Goodman	172	2001 Jen White
2007 Erin Goodman	142	2000 Tara Durkin 1
2006 Carol Dixon	185	1999 Carrie Marshall
2005 Carol Dixon	134	1998 Carrie Marshall 1
2004 Carol Dixon	149	1997 Beth Murray 1
2003 Jen White	133	
2002 Jen White	164	Single Season Leaders
2001 Jen White	124	Games Played
2000 Tara Durkin	176	1. 26 players (2009 & 2016)
1999 Carrie Marshall	158	
1998 Carrie Marshall	135	Goals
1997 Beth Murray	58	1. Jillian Byers (2009)
Save Percentage		2. Crysti Foote (2006)
2018 Bridget Deehan	.517	3. Jillian Byers (2008)
2017 Samantha Giacolone	.453	4. Cortney Fortunato (2016) 5. Jillian Byers (2007)
2016 Samantha Giacolone	.462	
2015 Liz O'Sullivan	.412	6. Cortney Fortunato (2017)
2014 Allie Murray	.412	7. Cortney Fortunato (2015) 8. Jillian Byers (2006)
2013 Ellie Hilling	.420	
2012 Ellie Hilling	.449	
2012 Ellie Hilling	.449	10. Lael O'Shaughnessy (1999)
2010 Ellie Hilling	.421	Assists
2009 Erin Goodman	.426	

Wins	
2018	Samantha Giacolone
2017	Samantha Giacolone
2016	Samantha Giacolone
2015	Liz O'Sullivan
2014	Allie Murray
2013	Ellie Hilling
2012	Ellie Hilling
2011	Ellie Hilling
2010	Ellie Hilling
2009	Erin Goodman
2008	Erin Goodman
2007	Erin Goodman
2006	Carol Dixon
2005	Carol Dixon
2004	Carol Dixon
2003	Jen White
2002	Jen White
2001	Jen White
2000	Tara Durkin
1999	Carrie Marshall
1998	Carrie Marshall
1997	Catherine Simmons

### Minutes

2018 Samantha Giacolone	881:26
2017 Samantha Giacolone	1,111:10
2016 Samantha Giacolone	1,233:56

# ALL-TIME RECORDS



Tina Fedarcyk ('02) was the backbone of the Irish defense from 1999-02. A two-time all-BIG EAST standout, she finished her career first in caused turnovers (107), second in ground balls (177) and second in draw controls (96).

1. Maggie Tamasitis (2012) 59 2. Maggie Tamasitis (2011) 46 3. Gina Scioscia (2009) 43 4. Crysti Foote (2006) 40 5. Gina Scioscia (2008) 35 6. Kerry Callahan (1999) 32 7. 28 Jillian Byers (2009) Meredith Simon (2004) 28 Lael O'Shaughnessy (2001) 28 10. Cortney Fortunato (2016) 27 Points 1. Crysti Foote (2006) 114 2. Jillian Byers (2009) 111

3.	Gina Scioscia (2009)	96	
4.	Cortney Fortunato (2016)	91	
5.	Maggie Tamasitis (2012)	82	
6.	Jillian Byers (2008)	81	
7.	Jillian Byers (2006)	78	
	Cortney Fortunato (2017)	78	
9.	Cortney Fortunato (2015)	76	
10.	Meredith Simon (2004)	74	
Ground Balls			
Ground	Balls		
Ground	<b>Balls</b> Margaret Smith (2014)	64	
		64 63	
1.	Margaret Smith (2014)		
1. 2.	Margaret Smith (2014) Holly Manthei (1998)	63	
1. 2. 3.	Margaret Smith (2014) Holly Manthei (1998) Kathryn Lam (2000)	63 62	
1. 2. 3. 4.	Margaret Smith (2014) Holly Manthei (1998) Kathryn Lam (2000) Shannon Burke (2009)	63 62 60	
1. 2. 3. 4. 5.	Margaret Smith (2014) Holly Manthei (1998) Kathryn Lam (2000) Shannon Burke (2009) Kathryn Lam (2002)	63 62 60 58	

8. Jackie Foherty (2011) Andrea Kinnik (2004) 10. Jackie Doherty (2010)

56

53

53

UNIVERSITY OF NOTRE DAME®

Jackie Doherty (2009)

Drav	w Controls	
1.	Andie Aldave (2018)	98
2.	Barbara Sullivan (2015)	85
3.	Barbara Sullivan (2013)	67
	Savannah Buchanan (2018)	67
5.	Barbara Sullivan (2016)	65
6.	Casey Pearsall (2017)	58
7.	Jillian Byers (2009)	55
8.	Jillian Byers (2008)	52
9.	Shannon Burke (2008)	51
	Kaki Orr (2007)	51
Cau	sed Turnovers	
1.	Barbara Sullivan (2016)	55
2.	Jackie Doherty (2011)	46
3.	Shannon Burke (2009)	44
4.	Margaret Smith (2014)	43
5.	Jackie Doherty (2010)	40
6.	Shaylyn Blaney (2011)	39
7.	Shaylyn Blaney (2010)	36
	Barbara Sullivan (2015)	36
9.	Kathryn Lam (2000)	35
10.	Barbara Sullivan (2013)	34
	Andrea Kinnik (2004)	34
	Single-Season Goalkeeping	
	Leaders	
Gan		
1.	Samantha Giacolone (2016)	21
	Erin Goodman (2009)	~ ~
2.	Liz O'Sullivan (2015)	20
4.	Samantha Giacolone (2017)	19
	Ellie Hilling (2011)	19
	Erin Goodman (2008)	19
	Carol Dixon (2006)	19
8.	Ellie Hilling (2010)	18
	Jen White (2002)	18
10.	Ellie Hilling (2013)	17
	Ellie Hilling (2012)	17
	Erin Goodman (2007)	17
	Carol Dixon (2004)	17
Win		
1.	Erin Goodman (2009)	16
2.	Carol Dixon (2006)	15
2	Samantha Giacolono (2016)	1/

Samantha Giacolone (2016) 14 3. 13

12

12

12

- Jen White (2002) 4. 5. Ellie Hilling (2012)
- Erin Goodman (2008) Carol Dixon (2004)
- Samantha Giacolone (2017) 11 8. Liz O'Sullivan (2015) 11 Ellie Hilling (2013) 11 Ellie Hilling (2010) 11 11 Erin Goodman (2007)


Minutes Played S. Giacolone (2016) 1,233:56 Erin Goodman (2009) 1,171:55 Liz O'Sullivan (2015) 1,134:22 Erin Goodman (2008) 1,117:21 Ellie Hilling (2010) 1,114:03 Carol Dixon (2006) 1,111:54 S. Giacolone (2017) 1,111:10 Ellie Hilling (2011) 1,110:44 Jen White (2002) 1,097:45 Erin Goodman (2007) 1,034:44 Carol Dixon (2004) 1.022:32 Saves Samantha Giacolone (2017) 180 Carol Dixon (2006) 179 Tara Durkin (2000) 176 Carrie Marshall (1999) 175 Erin Goodman (2008) 172

- 6. Jen White (2002) 164 7. Erin Goodman (2009) 161
- 8. Carol Dixon (2004) 149
- 9. 146 Samantha Giacolone (2018)
- 10. Ellie Hilling (2012) 145

### Save Percentage

1.	Tara Durkin (2000)	.548
2.	Jen White (2002)	.545
3.	Carrie Marshall (1999)	.526
4.	Carol Dixon (2004)	.505
5.	Jen White (2003)	.504
6.	Jen White (2001)	.500
7.	Carol Dixon (2006)	.492
8.	Carrie Marshall (1998)	.485
9.	Ellie Hilling (2013)	.465
10.	Samantha Giacolone (2	2016).462

### Goals Against Average



Jillian Byers closed her Notre Dame career as the program's all-time leader in goals (262) and points (336). She is fifth all-time in assists (74).

# Fighting Irish 📫

1.

2.

3.

4.

5.

6.

7.

7.

8.

9.

10.

1.

2.

3.

4.

5.

1.	Jen White (2002)	7.49	5.	Ма
2.	Samantha Giacolone (2016)	7.97	6.	Gir
3.	Carol Dixon (2004)	8.57	7.	Da
4.	Ellie Hilling (2013)	8.81	8.	Lae
5.	Jen White (2001)	9.25	9.	Sha
6.	Ellie Hilling (2011)	9.67	10.	Cas
7.	Ellie Hilling (2010)	9.69	<b>C</b>	
8.	Jen White (2003)	9.86	Grou	
9.		9.90	1.	Kat
10.	Carol Dixon (2006)	9.98	2.	Ba
			3.	Tin
	Career Leaders		- -	Jac
	es Played		5.	Ма
1.	Barbara Sullivan (2012-16)	82	6.	Ale
2.	Cortney Fortunato (2014-17)	79		Sha
3.	Katherine Eilers (2014-17)	77	8.	Sha
	Brie Custis (2013-16)	77	9.	Eri
	Stephanie Peragallo (2013-16)	77	10.	Ма
	Stephanie Toy (2013-16)	77	Drav	
	Shaylyn Blaney (2008-11)	77	1.	Ba
8.	Grace Muller (2014-17)	76	2.	Cas
	Jillian Byers (2006-09)	76	3.	Sha
	Kaitlin Keena (2008-11)	76	4.	Jilli
	Megan Sullivan (2009-12)	76	5.	Ма
	Maggie Tamasitis (2009-12)	76	6.	Ali
Goal			7.	Sha
1.	Jillian Byers (2006-09)	262	8.	Ale
1. 2.	Cortney Fortunato (2014-17)	202	9.	Sav
z. 3.	Shaylyn Blaney (2008-11)	162		Jac
з. 4.	Crysti Foote (2003-06)	162		
4. 5.	Caitlin McKinney (2005-08)	152	Caus	n ho:
5. 6.	•		1.	Bai
0. 7.	Danielle Shearer (2000-03)	130 122	2.	Ma
	Lael O'Shaughnessy (1998-01)		3.	Jac
8.	Rachel Sexton (2013-16)	116	4.	Sha
10	Gina Scioscia (2007-10)	116	ч. 5.	Tin
10.	Meredith Simon (2001-04)	109	5. 6.	Sha
Assis	ts		0. 7.	Ste
1.	Maggie Tamasitis (2009-12)	151	7. 8.	Be
2.	Gina Scioscia (2007-10)	106	0.	Kat
3.	Cortney Fortunato (2014-17)	86	10.	Ма
4.	Caitlin McKinney (2005-08)	80	10.	IVId
5.	Casey Pearsall (2014-17)	78	6	are
5.	Crysti Foote (2003-06)	76		
6.	Jillian Byers (2006-09)	74	Gam	Elli
7.	Lael O'Shaughnessy (1998-01)	68	1.	
8.	Danielle Shearer (2000-03)	66	2.	Sa
9.	Kerry Callahan (1997-99)	63	4	Eri
			4.	Car
Poin			5.	Jer
1.	Jillian Byers (2006-09)	336	6.	Cai
2.	Cortney Fortunato (2014-17)	311	7.	Liz
3.	Crysti Foote (2003-06)	237		Tai
4.	Caitlin McKinney (2005-08)	232	9.	All

_			
1	5.	Maggie Tamasitis (2009-12)	228
	6.	Gina Scioscia (2007-10)	222
	7.	Danielle Shearer (2000-03)	196
	8.	Lael O'Shaughnessy (1998-01)	190
	9.	Shaylyn Blaney (2008-11)	188
	10.	Casey Pearsall (2014-17)	162
		nd Balls	102
	1.	Kathryn Lam (1999-02)	193
	2.	Barbara Sullivan (2012-16)	188
	3.	Tina Fedarcyk (1999-02)	177
	-	Jackie Doherty (2008-11)	177
	5.	Margaret Smith (2011-14)	168
	6.	Alex Dalton (2014-17)	139
	0	Shannon Burke (2006-09)	139
	8.	Shaylyn Blaney (2008-11)	137
	9.	Erin Goodman (2006-09)	128
	10.	Maureen Henwood (1999-02)	126
		Controls	200
	1.	Barbara Sullivan (2012-16)	269 170
	2.	Casey Pearsall (2014-17)	
	3.	Shaylyn Blaney (2008-11)	165
	4.	Jillian Byers (2006-09)	154
	5.	Margaret Smith (2011-14)	151
	6.	Alissa Moser (1999-02)	126
	7.	Shannon Burke (2006-09)	124
	8.	Alex Dalton (2014-17)	120
	9.	Savannah Buchanan (2017-present)	<b>112</b> 112
		Jackie Doherty (2008-11)	112
	Caus	ed Turnovers	
	1.	Barbara Sullivan (2012-16)	159
	2.	Margaret Smith (2011-14)	122
	3.	Jackie Doherty (2008-11)	117
	4.	Shaylyn Blaney (2008-11)	113
	5.	Tina Fedarcyk (1999-02)	107
	6.	Shannon Burke (2006-09)	106
	7.	Stephanie Peragallo (2013-16)	102
	8.	Becky Ranck (2005-08)	83
		Kathryn Lam (1999-02)	83
	10.	Maureen Henwood (1999-02)	75
	C	areer Goalkeeping Leader	s
		es Played	
	1.	Ellie Hilling (2010-13)	71
	2.	Samantha Giacolone (2016-)	59
		Erin Goodman (2006-09)	59
	4.	Carol Dixon (2002-06)	56
	5.	Jen White (2000-03)	53
	6.	Carrie Marshall (1998-00)	31
	7.	Liz O'Sullivan (2014-)	24
		Tara Durkin (2000-01)	24
- 1			
	9.	Allie Murray (2012-14)	23

# HONORS & AWARDS

10.	Beth Murray (1997-98)	15
Win	S	
1.	Ellie Hilling (2010-13)	44
2.	Erin Goodman (2006-09)	39
3.	Samantha Giacolone (2	016-) 33
4.	Jen White (2000-03)	31
5.	Carol Dixon (2002-06)	30
6.	Carrie Marshall (1998-00)	16
	Liz O'Sullivan (2014-2016)	) 14
8.	Allie Murray (2012-14)	9
9.	Tara Durkin (2000-01)	5
	Catherine Simmons (1997	) 5
Min	utes Played	
1.	Ellie Hilling (2010-13)	4,151:58
2.	Erin Goodman (2006-09)	3,366:18
3.	S. Giacolone (2016-)	3,226:32
4.	Carol Dixon (2002-06)	3,157:36
5.	Jen White (2000-03)	2,789:15
6.	Liz O'Sullivan (2014-)	1,657:59
7.	Carrie Marshall (1998-00)	1,502:55
8.	Tara Durkin (2000-01)	783:19
9.	Allie Murray (2012-14)	772:00
10.	Beth Murray (1997-98)	282:41
Save	25	
1.	Ellie Hilling (2010-13)	528
2.	Carol Dixon (2002-06)	486
3.	Erin Goodman (2006-09)	477
<b>4</b> .	Samantha Giacolone(2	
5.	Jen White (2000-03)	432
5. 6.	Carrie Marshall (1998-00)	309
7.	Tara Durkin (2000-01)	186
8.	Allie Murray (2012-14)	100
9.	Beth Murray (1997-98)	85
10.	Liz O'Sullivan (2014-)	56
		- •

# ALL-TIME RECORDS

Percentage (Min. 50 Saves	)	
Tara Durkin (2000-01)	.531	
Jen White (2000-03)	.514	
Carrie Marshall (1998-00)	.512	
Beth Murray (1997-98)	.494	
Carol Dixon (2002-06)	.485	
Samantha Giacolone(2016	5-) .469	
Allie Murray (2012-14)	.450	
Erin Goodman (2006-09)	.444	
Ellie Hilling (2010-13)	.439	
-Against Average (Min. 50	Saves)	
Jen White (2000-03)	8.79	
Ellie Hilling (2010-13)	9.77	
Samantha Giacolone (2016-)	9.82	
Carol Dixon (2002-06)	9.82	
Allie Murray (2012-14)	9.87	
Liz O'Sullivan (2014-)	10.08	
Erin Goodman (2006-)	10.64	
Tara Durkin (2000-01)	11.19	
Carrie Marshall (1998-2001)	11.74	
<b>Bold</b> = Current Player		
Canadian Natio	nal Teams	
Crysti Foote (World Cup)		
	Jen White (2000-03) Carrie Marshall (1998-00) Beth Murray (1997-98) Carol Dixon (2002-06) Samantha Giacolone(2016 Allie Murray (2012-14) Erin Goodman (2006-09) Ellie Hilling (2010-13) -Against Average (Min. 50 S Jen White (2000-03) Ellie Hilling (2010-13) Samantha Giacolone (2016-) Carol Dixon (2002-06) Allie Murray (2012-14) Liz O'Sullivan (2014-) Erin Goodman (2006-) Tara Durkin (2000-01) Carrie Marshall (1998-2001) = Current Player Canadian Natio	

- 2009 Crysti Foote (World Cup, bronze medal) Julie Foote (World Cup, bronze medal)
- 2005 Tracy Coyne, head coach (World Cup) Crysti Foote (World Cup)
- 2001 Tracy Coyne, head coach (World Cup)

### **United States National Teams**

- 2016 Cortney Fortunato (World Cup Training Team) 2015 Samantha Giacolone (Under-19 Team)
  - Nikki Ortega (Under-19 Team) Hannah Proctor (Under-19 Team)
- 2011 Jillian Byers (U.S. National Senior Team) Barbara Sullivan (Under-19 Team) Allie Murray (Under-19 Team)
- 2010 Jillian Byers (U.S. National Elite Team)
- 2009 Jillian Byers (Developmental Team)
- 2008 Jillian Byers (Developmental Team)
- 2007 Shaylyn Blaney (Under-19 Team) Kailene Abt (Under-19 Team) Lauren Fenlon (Under-19 Team)
- 2006 Caitlin McKinney (Developmental Team)
- 2005 Caitlin McKinney (Developmental Team)
- 2003 Danielle Shearer (Developmental Team) Meaghan Fitzpatrick (Under-19 Team)
- 2002 Brooke Crawford (Developmental Team) Kathryn Lam (Developmental Team) Jen Newitt (Developmental Team)

<i>(</i> , , , , , , , , , , , , , , , , , , ,	
earer (Developmental Team)	
lagher (World Cup Team)	

Danielle She Danielle Gallagher (World Cup Team) 2001 Kathryn Lam (Developmental Team) 2000 Liz Downing (U.S. National Elite Team) 1999 Kelly McCardell (Under-19 Team) 1998 Liz Downing (U.S. National Elite Team) 1997 Liz Downing (U.S. National Elite Team) Liz Downing (alternate - World Cup Team) 1996 Liz Downing (U.S. National Elite Team) IWLCA Attack Player of the Year 2006 Crysti Foote **Inside Lacrosse Defender of the Year** 2014 Margaret Smith (co-player) WomensLax.com Rookie of the Year 2014 Cortney Fortunato **IWLCA Coach of the Year** 2006 Tracy Coyne Inside Lacrosse All-America Team 2014 Margaret Smith (first team) WomensLax.com All-America Team 2014 Margaret Smith **Cortney Fortunato** Inside Lacrosse All-Rookie Team 2014 Cortney Fortunato Alex Dalton



Four-time monogram winner Lael O'Shaughnessy graduated in 2001 as Notre Dame's all-time leader in goals (122), assists (68) and points (190).

	IWLCA/US Lacrosse All-America Team
2017	Casey Pearsall (first team)
	Cortney Fortunato (second team)
2016	Cortney Fortunato (first team)
	Barbara Sullivan (first team)
	Casey Pearsall (third team)
2015	Cortney Fortunato (first team)
	Barbara Sullivan (first team)
	Alex Dalton (second team)
	Casey Pearsall (third team)
2014	Margaret Smith (first team)
	Cortney Fortunato (third team)
2013	Barbara Sullivan (first team)
2012	Maggie Tamasitis (second team)
	Margaret Smith (third team)
2011	Jackie Doherty (first team)
	Shaylyn Blaney (second team)
	Maggie Tamasitis (third team)
2010	Jackie Doherty (first team)
	Shaylyn Blaney (second team)
2009	Shannon Burke (first team)
	Jillian Byers (first team)
	Shaylyn Blaney (second team)
	Gina Scioscia (second team)
2008	Caitlin McKinney (first team)
	Jillian Byers (second team)



Four-time monogram winner Kathryn Lam became one of Notre Dame's first All-Americans following the 2002 season as she was selected a second-team IWLCA All-American following her senior year.

# HONORS & AWARDS

- 2007 Jillian Byers (second team)
- 2006 Crysti Foote (first team) Jillian Byers (second team) Caitlin McKinney (third team)
- 2005 Crysti Foote (third team)
- 2004 Meredith Simon (first team) Andrea Kinnik (second team) Abby Owen (third team)
- 2003 Jen White (third team)
- 2002 Kathryn Lam (second team) Danielle Shearer (second team)

### LAXPOWER All-America Team

2014 Margaret Smith (first team) Cortney Fortunato (third team)

### IWLCA All-Academic Team

- 2018 Sydney Cardozo, Sydney Flynn, Makenna Pearsall
- 2017 Emma Claire Fontenot, Sydney Cardozo
- 2013 McKenzie Brown, Adele Bruggeman
- 2012 Kelly Driscoll, McKenzie Brown, Adele Bruggeman
- 2011 Kelly Driscoll, Meredith Locasto
- 2010 Lauren Fenlon, Rachel Guerrera, Meredith Locasto, Maggie Zentgraf
- 2009 Rachel Guerrera, Beth Koloup
- 2008 Erin Goodman, Jane Stoeckert
- 2007 Kristin Hopson, Meghan Murphy, Mary Carpenter, Caitlin McKinney
- 2006 Kristin Hopson, Meghan Murphy
- 2005 Bridget Higgins, Lindsay Shaffer
- 2004 Lauren Fischer, Mia Novic, Lindsay Shaffer
- 2003 Angela Dixon, Lauren Fischer
- 2001 Tina Fedarcyk, Kathryn Lam
- 2000 Sarah LeSeuer
- 1998 Kerry Callahan, Debra Prisinzano

### IWLCA/US Lacrosse All-Region West/Midwest Teams

- 2018 Savannah Buchanon (first team) Samantha Giacolone (second team) Hannah Proctor (second team) Andie Aldave (second team)
- 2017 Cortney Fortunato (first team) Casey Pearsall (first team) Alex Dalton (second team)
- 2016 Cortney Fortunato (first team) Casey Pearsall (first team) Barbara Sullivan (first team) Brie Custis (second team) Alex Dalton (second team) Rachel Sexton (first team)
- 2015 Alex Dalton (first team)

# HONORS & AWARDS



Goalkeeper Jen White ('03) was a third-team IWLCA All-American in 2003. She graduated as Notre Dame's all-time leader in games played by a goalie (53), wins (31), minutes (2,789:15), saves (432) and goals-against average (8.79).

Cortney Fortunato (first team) Casey Pearsall (first team) Barbara Sullivan (first team) Stephanie Peragallo (second team)

- 2014 Margaret Smith (first team) Cortney Fortunato (first team) Alex Dalton (second team)
- 2013 Ellie Hilling (first team) Margaret Smith (first team) Barbara Sullivan (first team) Jenny Granger (second team) Stephanie Pergallo (second team)
- 2012 Maggie Tamasitis (first team) Margaret Smith (first team) Barbara Sullivan (first team) Lindsay Powell (second team) Megan Sullivan (second team)
- 2011 Shaylyn Blaney (first team) Jackie Doherty (first team) Maggie Tamasitis (first team) Kaitlyn Brosco (second team) Lauren Fenlon (second team)
- 2010 Shaylyn Blaney (first team) Jackie Doherty (first team) Gina Scioscia (first team)'

Kailene Abt (second team) Rachel Guerrera (second team)

- 2009 Shaylyn Blaney (first team) Shannon Burke (first team) Jillian Byers (first team) Gina Scioscia (first team) Rachel Guerrera (second team)
- 2008 Shaylyn Blaney (first team) Jillian Byers (first team) Caitlin McKinney (first team) Shannon Burke (second team) Becky Ranck (second team)
- 2007 Jillian Byers (first team) Caitlin McKinney (first team) Lena Zentgraf (first team) Meaghan Fitzpatrick (second team) Kaki Orr (second team)
- 2006 Jillian Byers (first team) Crysti Foote (first team) Caitlin McKinney (first team) Mary Carpenter (second team) Carol Dixon (second team) Meaghan Fitzpatrick (second team)

### IWLCA/US Lacrosse All-Region Mid-Atlantic Teams

- 2005 Crysti Foote (first team) Meaghan Fitzpatrick (second team) Caitlin McKinney (second team) Lena Zentgraf (second team)
- 2004 Andrea Kinnik (first team) Abby Owen (first team) Meredith Simon (first team) Crysti Foote (second team)
- 2003 Crysti Foote (first team) Andrea Kinnik (first team) Danielle Shearer (first team) Meredith Simon (second team) Jen White (second team)
- 2002 Kathryn Lam (first team) Danielle Shearer (first team) Tina Fedarcyk (second team) Natalie Loftus (second team)
- 2001 Lael O'Shaughnessy (first team) Kathryn Lam (second team)
- 2000 Kathryn Lam (first team) Lael O'Shaughnessy (second team)
- 1999 Lael O'Shaughnessy (second team)

### IWLCA National Offensive Player of the Week

2016 Rachel Sexton (April 20)

	IWLCA National Defensive Player of the Week	
2017	Samantha Giacolone (March 29)	
2007	IWLCA Community Awareness Award	_
2007	Meghan Murphy	
	Yeardley Reynolds Love Unsung Hero Award	
2015	Katherine McManus	_
2014	Molly Shawhan	
2013	Molly Shawhan	
	Tewaaraton Trophy Finalist	
2016		
	Barbara Sullivan	
2009	Jillian Byers	
2006	Crysti Foote	
	Towasstan Tranky Naminas	
2017	Tewaaraton Trophy Nominee Cortney Fortunato	
2017	Barbara Sullivan	
.010	Cortney Fortunato	
2015	Barbara Sullivan	
	Cortney Fortunato	
2014	Margaret Smith	
2013	Barbara Sullivan	
2012	Maggie Tamasitis	
2009	Shaylyn Blaney	
	Jillian Byers	
2008	Jillian Byers	
	Caitlin McKinney	
2006	Crysti Foote	
2004	Meredith Simon	
	All-ACC Teams	
018	Samantha Giacolone (first team)	
	Savannah Buchanan (second team)	
	Hannah Proctor (second team)	
017	Cortney Fortunato (first team)	
	Casey Pearsall (first team)	
	Alex Dalton (second team)	
016	Cortney Fortunato (first team)	
	Barbara Sullivan (first team)	
	Casey Pearsall (second team)	
	Rachel Sexton (second team)	
0015	Stephanie Toy (second team) Barbara Sullivan (first team)	
2015	Cortney Fortunato (second team)	
2014	Margaret Smith (second team)	
	margaret smith (second teall)	
	ACC Offensive Player of the Week	
017	Cortney Fortunato (February 14)	_
	,	

.....

# HONORS & AWARDS

- 2016 Cortney Fortunato (February 23)
  - Cortney Fortunato (February 9)
- 2015 Cortney Fortunato (April 7)
- 2014 Cortney Fortunato (March 11)

### ACC Defensive Player of the Week

### 2018 Kathleen Roe (co-player of the week; March 27)

- 2017 Samantha Giacolone (March 28) Samantha Giacolone (March 7) Alex Dalton (February 28)
- 2016 Samantha Giacolone (February 23)
- 2015 Liz O'Sullivan (co-player of the week; April 7)
- 2014 Allie Murray (March 11)

### ACC Defensive Player of the Year

- 2016 Barbara Sullivan
- 2015 Barbara Sullivan

### All-ACC Tournament Teams

- 2016 Barbara Sullivan Samantha Giacolone
- 2014 Caitlin Gargan

### All-ACC Academic Team

- Andie Aldave Savannah Buchanan Samantha Giacolone Maddie Howe Hannah Proctor Alex Dalton **Cortney Fortunato** Samantha Giacolone Grace Muller Casey Pearsall **Brie Custis** Alex Dalton **Cortney Fortunato** Casey Pearsall **Rachel Sexton** Alex Dalton
  - Cortney Fortunato Caitlin Gargan

### **BIG EAST Attack Player of the Year**

- 2009 Jillian Byers (co)
- 2006 Crysti Foote
- 2004 Meredith Simon (co)

### **BIG EAST Midfielder of the Year**

- 2008 Caitlin McKinney
- 2004 Abby Owen
- 2002 Danielle Shearer

# **HONORS & AWARDS**

### **BIG EAST Coach of the Year**

2008 Tracy Covne

- 2006 Tracy Coyne
- 2004 Tracy Coyne

### All-BIG EAST Conference Teams

2013	Jenny Granger (first team)
	Ellie Hilling (first team)
	Margaret Smith (first team)
	Barbara Sullivan (first team)
	Jaimie Morrison (second team)
2012	Maggie Tamasitis (first team)
	Margaret Smith (first team)
	Barbara Sullivan (second team)
	Lindsay Powell (second team)
	Megan Sullivan (second team)
2011	Shaylyn Blaney (first team)
	Jackie Doherty (first team)
	Maggie Tamasitis (first team)
	Kailene Abt (second team)
	Kaitlyn Brosco (second team)
2010	Shaylyn Blaney (first team)
	Jackie Doherty (first team)
	Gina Scioscia (first team)
	Kailene Abt (second team)
	Rachel Guerrera (second team)
2009	Shaylyn Blaney (first team)
	Shannon Burke (first team)
	Jillian Byers (first team)
	Gina Scioscia (second team)
2008	Jillian Byers (first team)
	Caitlin McKinney (first team)
	Shaylyn Blaney (second team)
	Shannon Burke (second team)
	Becky Ranck (second team)
2007	Jillian Byers (first team)
	Meaghan Fitzpatrick (first team)
	Caitlin McKinney (first team)
	Kaki Orr (second team)
	Lena Zentgraf (second team)
2006	Jillian Byers (first team)
	Crysti Foote (first team)
	Caitlin McKinney (first team)
	Mary Carpenter (second team)
	Meaghan Fitzpatrick (second team)
2005	Crysti Foote (first team)
	Caitlin McKinney (second team)
	Jess Mikula (second team)
	Lena Zentgraf (second team)
2004	Andrea Kinnik (first team)
	Abby Owen (first team)
	Meredith Simon (first team)

Lauren Fischer (second team) Crysti Foote (second team) Jess Mikula (second team) 2003 Danielle Shearer (first team) Meredith Simon (first team) Kelly McCardell (second team) Abby Owen (second team) Jen White (second team) 2002 Natalie Loftus (first team) Danielle Shearer (first team) Jen White (first team) Tina Fedarcyk (second team) Alissa Moser (second team) 2001 Tina Fedarcyk (first team) Lael O'Shaughnessy (first team) Alissa Moser (second team) **BIG EAST Tournament Most Outstanding Player** 2009 Erin Goodman **All-BIG EAST Tournament Teams** 2012 Maggie Tamasitis 2011 Shaylyn Blaney Jackie Doherty Kaitlin Keena Maggie Tamasitis 2010 Shaylyn Blaney Ellie Hilling Gina Scioscia 2009 Kailene Abt Shannon Burke Jillian Byers Erin Goodman **Rachel Guerrera** Gina Scioscia 2008 Shaylyn Blaney **Caitlin McKinney BIG EAST Offensive Player of the Week** 2012 Maggie Tamasitis (Feb. 20) 2010 Shaylyn Blaney (April 12) 2009 Jillian Byers (April 20) Gina Scioscia (March 23) Jillian Byers (March 9) 2008 Jillian Byers (March 31) 2007 Jillian Byers (April 2)

- Jillian Byers (March 5) Caitlin McKinney (Feb. 26)
- 2006 Crysti Foote (April 3)
  - Crysti Foote (March 6)
  - Crysti Foote (Feb. 27)
- 2005 Crysti Foote (April 4)

2013	BIG EAST Defensive Player of the Week
2013	
2013	Margaret Smith (March 4)
2012	Ellie Hilling (March 5)
2010	Jackie Doherty (April 12)
	Ellie Hilling (March 29)
	Ellie Hilling (March 22)
2009	Rachel Guerrera (April 6)
	Erin Goodman (March 2)
2008	Shannon Burke (April 21)
	Kailene Abt (March 24)
2007	Meaghan Fitzpatrick (April 16)
	Alicia Billings (April 2)
2006	Kaki Orr (May 8)
	Carol Dixon (April 10)
2005	Jess Mikula (Feb. 28)

### **BIG EAST Weekly Honor Roll**

2013	Jaimie Morrison (March 4)
	Jaimie Morrison (March 11)
	Barbara Sullivan (March 11)
	Barbara Sullivan (March 18)
	Jenny Granger (March 25)
	Ellie Hilling (March 25)
	Jaimie Morrison (April 8)
	Barbara Sullivan (April 8)
	Ellie Hilling (April 15)
	Margaret Smith (April 29)
2012	Margaret Smith (Feb. 27)
	Maggie Tamasitis (March 12)
	Jaimie Morrison (March 19)
	Maggie Tamasitis (March 26)
	Margaret Smith (April 2)
	Barbara Sullivan (April 9)
	Maggie Tamasitis (April 16)
	Megan Sullivan (April 23)
	Ellie Hilling (April 23)
	Lindsay Powell (April 30)
2011	Jenny Granger (May 2)
	Kaitlyn Brosco (April 25)
	Jackie Doherty (April 25)
	Jackie Doherty (April 18)
	Margaret Smith (April 11)
	Jackie Doherty (April 4)
	Shaylyn Blaney (March 28)
	Jackie Doherty (March 21)
	Shaylyn Blaney (Feb. 28)
	Megan Sullivan (Feb. 28)
	Maggie Tamasitis (Feb. 21)
2010	Gina Scioscia (May 3)
	Gina Scioscia (April 19)
	Shaylyn Blaney (April 19)

# HONORS & AWARDS

Shaylyn Blaney (March 15) Kailene Abt (March 8) Shaylyn Blaney (March 1) Shaylyn Blaney (April 13) 2009 Jillian Byers (April 6) Gina Scioscia (March 30) Shannon Burke (March 23) Jillian Byers (March 16) Jillian Byers (March 2) 2008 Jillian Byers (April 21) Shaylyn Blaney (April 14) Erin Goodman (April 7) Shaylyn Blaney (April 7) Jillian Byers (March 24) Caitlin McKinney (March 17) Becky Ranck (March 10) Jillian Byers (March 10) Jillian Byers (March 3) Jillian Byers (Feb. 25) Shannon Burke (Feb. 25) 2007 Jillian Byers (April 23) Caitlin McKinney (April 16) Jane Stoeckert (April 9) Caitlin McKinney (March 25) Erin Goodman (March 25) Caitlin McKinney (March 19) Jillian Byers (March 12) Shannon Burke (March 12) Meaghan Fitzpatrick (Feb. 26)

### **BIG EAST Academic All-Stars**

Kailene Abt ('10, '11) Amelia Bernier ('10) Alicia Billings ('06, '08) Shaylyn Blaney ('10) Jackie Bowers ('03, '04) Kaitlyn Brosco ('13) McKenzie Brown ('10, '11, '12, '13) Adele Bruggeman ('11, '12, '13) Shannon Burke ('09) Jillian Byers ('08, '09) Janel Carev ('10) Mary Carpenter ('05, '06, '07) Emily Conner ('10, '12, '13) Maura Costello ('05) Francie Crowell ('10) Kassen Delano ('01, '03, '04) Meghan deMello ('05, '06) Kristin DeRespiris ('10, '11, '12) Angela Dixon ('01, '02, '03) Carol Dixon ('05, '06) Jackie Doherty ('11)

# HONORS & AWARDS

Maura Doyle ('01) Elizabeth Driscoll ('13) Kelly Driscoll ('10, '11, '12) Tina Fedarcyk ('01, '02) Lauren Fenlon ('09, '10, '11) Heather Ferguson ('05, '06, '07, '08) Lindsey Ferguson ('08) Lauren Fischer ('02, '03, '04) Meaghan Fitzpatrick ('04, '05, '06, '07) Crysti Foote ('03, '05, '06) Julie Foote ('08) Brittany Fox ('05, 06) Caitlin Gargan ('12, '13) Kristen Gaudreau ('03, '04) Julia Giorgio ('11, '12, '13) Erin Goodman ('07, '08, '09) Jenny Granger ('12, '13) Rachel Guerrera ('08, '09, '10) Hannah Hartman ('13) Maureen Henwood ('01, '02) Bridget Higgins ('03, '04, '05) Kristin Hopson ('05, '06, '07) Andrea Kinnik ('01, '03, '04) Elizabeth Knight ('01, '02, '03) Beth Koloup ('07, 08,'09) Kathryn Lam ('01, '02) Sarah LeSueur ('01) Meredith Locasto ('10, '11) Natalie Loftus ('01, '02) Danielle Lukish ('13) Kate Marotta ('02) Betsy Mastropieri ('13) Kelly McCardell ('01, '03) Mary McGrath ('05) Caitlin McKinney ('05, '06, '07, 08) Jess Mikula ('05) Jaimie Morrison ('12, '13) Alissa Moser ('01, '02) Meghan Murphy ('04, '06, '07) Allie Murray ('13) Flannery Nangle ('10, '11, '12) Kate Newall ('09, '10, '11, '12) Mia Novic ('04) Kaki Orr ('05, '06, '07) Lindsay Powell ('12, '13) Austin Pruitt ('13) Becky Ranck ('05, 06, '07, 08) Anne Riley ('01, '02, '03) Katherine Scarola ('01, '02) Gina Scioscia ('08, '10) Lindsay Shaffer ('04) Molly Shawhan ('11, '12, '13)

Danielle Shearer ('02, '03) Jordv Shoemaker ('10, '11, '12) Meredith Simon ('01, '02, '03, '04) Ansley Stewart ('09, '10, '11) Jane Stoeckert ('06, '08) Barbara Sullivan ('13) Lauren Sullivan ('11, '13) Megan Sullivan ('09, '10, '11, '12) Maggie Tamasitis ('09, '10, '11, '12) Michelle Tremblay ('11) Kerry Van Shura ('03, '04, '06) Eleanor Weille ('03) Maureen Whitaker ('02) Jen White ('02, '03) Amy Winik ('09) Lena Zentgraf ('07) Maggie Zentgraf ('09, '10)

### Capital One/CoSIDA Academic All-American

- 2008 Caitlin McKinney (at-large, district V)
   2007 Mary Carpenter (third team, at-large) Meghan Murphy (at-large, district V)
   2006 Meghan Murphy (third team, at large)
   1999 Kerry Callahan (spring at-large, second team)
   1998 Mara Grace (spring at-large, district V)

### Notre Dame National Monogram Club Most Valuable Player

2018	Savannah Buchanan
2017	Casey Pearsall
2016	Barbara Sullivan
2015	Barbara Sullivan
2014	Margaret Smith
2013	Barbara Sullivan
2012	Megan Sullivan
2011	Jackie Doherty
2010	Shaylyn Blaney
2009	Jillian Byers
2008	Caitlin McKinney
2007	Lena Zentgraf
2006	Crysti Foote
005	Jess Mikula
2004	Meredith Simon
2003	None selected
002	Kathryn Lam
2001	Lael O'Shaughnessy
2000	Kathryn Lam
1999	Tina Fedarcyk
1998	Kerry Callahan
1997	Eileen Regan

### Notre Dame Club of St. Joseph Valley Rockne Student-Athlete Award

2017	Alex Dalton
2016	Barbara Sullivan

- 2015 Leah Gallagher
- 2014 Margaret Smith
- 2013 Molly Shawhan
- 2012 Maggie Tamasitis 2011 Lauren Fenlon
- 2011 Lauren Fenion
- 2010 Rachel Guerrera
- 2009 Beth Koloup
- 2008 Becky Ranck 2007 Kristin Hopson
- 2007 Kristin Hopson 2006 Meghan Murphy
- 2005 Lindsay Shaffer
- 2003 Linusay Share
- 2004 Lauren Fischer
- 2003 Angela Dixon/Elizabeth Knight
- 2002 Maureen Whitaker
- 2001 Carrie Marshall
- 2000 Sarah LeSueur
- 1999 Kerry Callahan
- 1998 Debbie Prisinzano
- 1997 Kerry Callahan

### 2002 Award (Top defensive player)

2018	Hannah Proctor
2017	Katherine Eilers
2016	Barbara Sullivan
2015	Barbara Sullivan
2014	Margaret Smith
2013	Barbara Sullivan
2012	Barbara Sullivan
2011	Jackie Doherty
2010	Jackie Doherty
2009	Shannon Burke

### **Unsung Hero Award**

- 2014 Stephanie Toy/Leah Gallagher
- 2013 Betsy Mastropieri
- 2012 Adele Bruggeman
- 2011 Lauren Fenlon
- 2010 Lauren Fenlon
- 2009 Jackie Doherty

### Most Improved Player Award

- 2018 Caroline Doyle
- 2017 Emma Claire Fontenot
- 2016 Molly Cobb
- 2015 Heidi Annaheim
- 2014 Casey Pearsall
- 2013 Caitlin Gargan

# HONORS & AWARDS

- 2012 Lauren Sullivan /Julia Giorgio
- 2011 Jaimie Morrison
- 2010 Megan Sullivan
- 2009 Ansley Stewart

### Francis Patrick O'Connor Award

2008 Caitlin McKinney

### Christopher Zorich Award

- 2010 Maggie Zentgraf
- 2007 Meghan Murphy

### **Byron V. Kanaley Award**

- 2007 Meghan Murphy
- 1999 Kerry Callahan

### North-South Senior All-Star Game

- 2014 Margaret Smith
- 2013 Jenny Granger/Ellie Hilling
- 2012 Jordy Shoemaker/Megan Sullivan
- 2009 Shannon Burke/Jillian Byers/Erin Goodman
- 2008 Caitlin McKinney/Becky Ranck
- 2004 Andrea Kinnik/Meredith Simon
- 2003 Jen White
- 2002 Kathryn Lam/Tina Fedarcyk
- 2001 Lael O'Shaughnessy
- 1999 Kerry Callahan

### U.S. Lacrosse National Tournament Great Lakes Teams

- 2005 Crysti Foote/Julie Foote/Lindsey Ferguson Caitlin McKinney/Becky Ranck
- 2004 Jackie Bowers/Meaghan Fitzpatrick/Kristin Hopson Katie Killeen/Lena Zentgraf
- 2003 Jackie Bowers/Brooke Crawford/Jen Newitt Danielle Shearer/Jen White/Lena Zentgraf
- 2002 Danielle Gallagher/Maureen Henwood/Kathryn Lam Danielle Shearer/Jen White
- 2000 Angela Dixon/Liz Downing/Maureen Henwood Elizabeth Knight/Kathryn Lam/Kelly McCardell Alissa Moser/Lael O'Shauqhnessy/Danielle Shearer
- 1999 Liz Downing/Kathryn Lam/Alissa Moser Lael O'Shaughnessy
- 1998 Lael O'Shaughnessy

**Bold** = Current Player