

NOTRE DAME

FIGHTING IRISH MEDIA

Director
Athletics Communications

Dan Colleran

dcollera@nd.edu 574-339-9810 (cell)

GAMES 17-18

NOTRE DAME AT PENN STATE

JANUARY 28-29

| | SERIES INFORMATION | | | | | |
|---------------------------|---|--|--|--|--|--|
| Games 17 & 18 | Thur., Jan. 28 (6 p.m. ET) Fri., Jan. 29 (6 p.m. ET) | Pegula Ice Arena University Park, Pennsylvania | | | | |
| Records | Notre Dame Fighting Irish 7-8-1, 5-6-1-0-1-1 B1G | Penn State Nittany Lions 8-8-0, 6-8-0-1-0-0 B1G | | | | |
| TV and/or Streaming | TV: None Streaming: BTN+ | PxP: Brian Tripp Analyst: Eric Ohlson | | | | |
| Radio/Audio Coverage | 94.3 FM (South Bend) & UND.com | Darin Pritchett | | | | |

| | | THE SERIES |
|----------|------------|---|
| All-Time | ND, 13-5-4 | Last: ND, 4-2 Feb. 1, 2020 University Park, Pennsylvania Pegula Ice Arena |
| At PSU | ND, 5-2-3 | Last: ND, 4-2 Feb. 1, 2020 University Park, Pennsylvania Pegula Ice Arena |

| | COUNTDOWN TO PUCK DROP |
|-----|--|
| 523 | Head coach Jeff Jackson has 523 career wins, which ranks second among active NCAA Division I head coaches, spanning six seasons at Lake Superior State and 15+ seasons at Notre Dame. Jackson's win total also ranks12th all-time (George Gwozdecky ranks 11th with 526 career wins). |
| 133 | Senior Matt Hellickson has played 133 consecutive games, dating back to the first game of his freshman season. The 133 games played are the most by any active Big Ten player. |
| 23 | Freshman forward Landon Slaggert became the 23rd Irish player to take part in the World Junior Championship and he went on to earn a gold medal with the 2021 U.S. National Junior Team as Team USA posted a 2-0 victory in the gold-medal game (Jan. 5). |
| 15 | Fifteen sets of brothers have now suited up for the Irish, including current players Cam Burke (brother Cal graduated in 2020), Matt and Alex Steeves, Graham and Landon Slaggert and Brady Bjork (brother Anders played 2014–17). |
| 10 | As of Jan. 25, ten former Fighting Irish players appeared in the NHL so far this season: Anders Bjork (Boston Bruins), lan Cole (Colorado Avalanche/Minnesota), Jake Evans (Montreal Canadiens), Dennis Gilbert (Colorado Avalanche), Vinnie Hinostroza (Florida Panthers), Anders Lee (New York Islanders), Kyle Palmieri (New Jersey Devils), Cal Petersen (Los Angeles Kings), Bryan Rust (Pittsburgh Penguins), Riley Sheahan (Buffalo Sabres). |
| 9 | Nine current Notre Dame players have been selected in the NHL draft, including four forwards and five defensemen (see page 6 for a detailed list). |
| 8 | With the most recent being the 2019 Big Ten tournament title, Notre Dame has won eight conference championships in program history – each under Jeff Jackson (three regular-season). |
| 4 | Notre Dame is the only undefeated road team in the country with at least four games played (4-0-0). |
| 4 | Notre Dame has an active four-year NCAA tournament appearance streak, including Frozen Four appearances in 2017 and 2018, which is the longest streak in program history and is the fourth-longest active streak in the NCAA. The Irish have also appeared in |

seven of the last 10 NCAA Tournaments (due to the COVID-19 pandemic, the 2020 NCAA

tournament did not take place and all appearance streaks remain intact).

| | 2020- | 21 SC | HEDULE (7- | 6-1, 5-4-1-0-1- | 1 B1G) | |
|----------|-------|--------|-------------------|----------------------|--------|------------|
| Date | ND Rk | Opp Rk | Opponent | Location | TV | Time/Score |
| Nov. 13 | 20/RV | RV/RV | Wisconsin | Notre Dame, Ind. | NBCSN | L, 2-0 |
| Nov. 14 | 20/RV | RV/RV | Wisconsin | Notre Dame, Ind. | NHLN* | L, 5-3 |
| Nov. 27 | RV/ | 4/3 | at Michigan | Ann Arbor, Mich. | BTN+ | W, 3-2 |
| Nov. 28 | RV/ | 4/3 | at Michigan | Ann Arbor, Mich. | BTN+ | W, 2-1 |
| Dec. 3 | 16/13 | 20/RV | Arizona State | Notre Dame, Ind. | NHLN* | L, 6-3 |
| Dec. 4 | 16/13 | 20/RV | Arizona State | Notre Dame, Ind. | NBCSN^ | W, 5-4 |
| Dec. 12 | 15/15 | 14/RV | Ohio State | Notre Dame, Ind. | NBCSN^ | W, 3-0 |
| Dec. 13 | 15/15 | 14/RV | Ohio State | Notre Dame, Ind. | NBCSN^ | L, 3-2 |
| Dec. 19 | 16/RV | RV/ | Michigan State | Notre Dame, Ind. | NBCSN^ | T, 1-1 |
| Dec. 20 | 16/RV | RV/ | Michigan State | Notre Dame, Ind. | RSNs* | OTL, 4-3 |
| Jan. 9 | 18/RV | RV/RV | Arizona State | Notre Dame, Ind. | NHLN* | W, 5-4 |
| Jan. 10 | 18/RV | RV/RV | Arizona State | Notre Dame, Ind. | NHLN* | L, 5-3 |
| Jan. 15 | RV/RV | 1/1 | at Minnesota | Minneapolis, Minn. | FSN | W, 3-2 |
| Jan. 16 | RV/RV | 1/1 | at Minnesota | Minneapolis, Minn. | FSN | W, 2-1 |
| Jan. 21 | 16/RV | 8/9 | Michigan | Notre Dame, Ind. | RSNs | L, 5-1 |
| Jan. 22 | 16/RV | 8/9 | Michigan | Notre Dame, Ind. | NBCSN | L, 3-1 |
| Jan. 28 | RV/RV | RV/ | at Penn State | University Park, Pa. | BTN+ | 6 p.m. |
| Jan. 29 | RV/RV | RV/ | at Penn State | University Park, Pa. | BTN+ | 6 p.m. |
| Feb. 5 | | | at Ohio State | Columbus, Ohio | BTN | 4:30 p.m. |
| Feb. 6 | | | at Ohio State | Columbus, Ohio | BTN | 1:30 p.m. |
| Feb. 12 | | | Minnesota | Notre Dame, Ind. | NBCSN | 7:30 p.m. |
| Feb. 13 | | | Minnesota | Notre Dame, Ind. | RSNs | 5:30 p.m. |
| Feb. 19 | | | at Wisconsin | Madison, Wis. | TBA | TBA |
| Feb. 20 | | | at Wisconsin | Madison, Wis. | TBA | TBA |
| Feb. 26 | | | at Michigan State | East Lansing, Mich. | TBA | TBA |
| Feb. 27 | | | at Michigan State | East Lansing, Mich. | TBA | TBA |
| March 5 | | | Penn State | Notre Dame, Ind. | NBCSN | 7:30 p.m. |
| March 6 | | | Penn State | Notre Dame, Ind. | RSNs | 5:30 p.m. |
| March 16 | | | B1G Tournament | TBA | TBA | TBA |
| March 17 | | | B1G Tournament | TBA | TBA | TBA |
| March 18 | | | B1G Tournament | TBA | TBA | TBA |

All times Eastern

Rankings: USCHO.com/USAHM (at time of game)

* - Also televised on NBC Sports Chicago and Philadelphia

^ - Also streamed in Canada via TSN.ca and the TSN App



QUICK FACTS & MEDIA INFORMATION | GAME NOTES

| UNIVERSITY | INFORMATION |
|---|--|
| School | University of Notre Dame |
| Location | Notre Dame, IN 46556 |
| Founded | 1842 |
| Enrollment | 8,624 (undergraduate), 12,614 (total) |
| Nickname | Fighting Irish |
| Colors | Gold and Blue |
| Affiliation | NCAA Division I |
| Conference | Big Ten (B1G) |
| President | Rev. John I. Jenkins |
| Provost | Mary Lynn Miranda (since July 1, 2020) |
| NCAA Faculty Representative | Patricia Bellia (Harvard '91) |
| Athletics Director | Jack Swarbrick (Notre Dame '76) |
| Sr. Assoc. Athletic Director/Sport Admin. | Tom Nevala (Notre Dame '90) |
| Ticket Office Phone | (574) 631-7356 |
| Home Ice (capacity) | Compton Family Ice Arena (4,850) |
| | Charles "Lefty" Smith Rink |
| Ice Surface | 200 x 90 |

| HOCKE | STAFF INFORMATION |
|----------------------------------|---|
| Head Coach | Jeff Jackson (Michigan State '78) |
| Record at Notre Dame | 341-214-65 (16th season) |
| Record Overall | 523–266–90 (22nd season) |
| Regular Season Big Ten Record | 42-32-9 (fourth season) |
| Associate Head Coach | Paul Pooley (Ohio State '84) |
| Associate Head Coach | Andy Slaggert (Notre Dame'89) |
| Volunteer Assistant Coach | Jack Ceglarski (SUNY-Geneseo '17) |
| Coordinator of Hockey Operations | Nick Seirgiej (Wisconsin–River Falls '06) |
| Athletic Trainer | Kevin Ricks |
| Equipment Specialist | Ron Grove |
| Strength and Conditioning Coach | Tony Rolinski |
| Administrative Assistant | Sue Halasz |
| Hockey Office Phone | (574) 631-3630 |

| TEAM INFORMATION | | | | |
|-------------------------------|---|--|--|--|
| 2019-20 Overall Record | 15-15-7 | | | |
| 2019-20 Big Ten Record/Finish | 9-9-6-4 (5th) | | | |
| 2019-20 Post Season | Big Ten Quarterfinals | | | |
| Letter Winners Returning | 20 (12 forwards, 5 defensemen, 3 goaltenders) | | | |
| Letter Winners Lost | 5 (3 forwards, 1 defenseman, 1 goaltender) | | | |
| Newcomers | 6 (4 forwards, 2 defensemen) | | | |
| 2020-21 Captain | Nate Clurman | | | |
| 2020-21 Alternate Captains | Pierce Crawford, Matt Hellickson, Colin Theisen | | | |
| NCAA Appearances | 10 (Last: 2019) | | | |
| NCAA Frozen Four Appearances | Four (2008, 2011, 2017, 2018) | | | |
| All-Americans | 15 players/16 times (Last: Bobby Nardella 2019) | | | |
| Academic All-Americans | Nine (Last: Peter Schneider in 2015) | | | |

NOTES

FOR STARTERS

- The Fighting Irish head back out on the road after suffering a home sweep against seventh-ranked Michigan (Jan. 21-22), just one week after sweeping then top-ranked Minnesota on the road (Jan. 15-16).
- Penn State is coming off a weekend split with Wisconsin, dropping game one 4-1 (Jan. 21) before rebounding to take game two 5-4 (Jan. 22).
- Notre Dame (18 points) and Penn State (17 points) sit in fourth and fifth, respectively in the Big Ten standings heading into this week's series.
- Notre Dame is 2–0–1 in the last three meetings with the Nittany Lions.
- Penn State is the only Big Ten team Notre Dame has yet to play at least twice this
- The Irish are 4-0-0 on the road this season, posting series sweeps at Michigan (Nov. 27-28) and at Minnesota (Jan. 15-16).
- The Irish are the only team in the country with at least four road games played and an undefeated record (Lake Superior State is 3-0-0).
- Notre Dame's seven game-winning goals this season have been scored by six players: Jesse Lansdell, Alex Steeves, Grant Silianoff, Graham Slaggert (2), Nick Leivermann and
- Landon Slaggert returned from winning gold with Team USA at the IIHF World Junior Championship (Jan. 5) to score a pair of goals in Notre Dame's 5–3 win over Arizona State (Jan. 9) in his first game back.
- Leading scorer Alex Steeves (7-6-13) has recorded at least one point in 11 of Notre Dame's 16 games.
- Matt Hellickson has played 133-consecutive games dating back to the first game of his freshman season.
- Freshman defenseman and Edina, Minnesota native Jake Boltmann joined the Irish for the second semester.
- The Fighting Irish are in the midst of the 52nd season of NCAA Division I hockey for Notre Dame and the 16th under head coach Jeff Jackson.
- With last season being cut short due to the COVID-19 pandemic, Notre Dame remains the only team with multiple Big Ten Tournament Championships (2018 and 2019) and the Irish have an intact four-season NCAA tournament appearance.

| MED | MEDIA INFORMATION | | | | | |
|---|--|--|--|--|--|--|
| Director of Athletics Communications (Hockey Contact) | Dan Colleran | | | | | |
| Cell Phone | 574-339-9810 | | | | | |
| Email | dcollera@nd.edu | | | | | |
| Assistant Athletics Communications Director (Secondary Hockey Contact) | Pat Durant | | | | | |
| Cell Phone | 574-485-4521 | | | | | |
| Email | pdurant@nd.edu | | | | | |
| CFIA Press Box Phone | 574-631-4899 | | | | | |
| Mailing Address | University of Notre Dame 100 Compton Family Ice Arena Notre Dame, IN 44629 | | | | | |
| Media Availability | Coach Jackson and requested players are generally available once per game week and after a postgame cooling off period. Please contact Dan Colleran with requests or to be added to the email distribution list regarding availability. All availabilities will be via zoom. | | | | | |
| Additional Media Info | UND.com/pressbox | | | | | |

■ NotreDameHockey @@ND_Hockey



| No. | Name | Pos. | Ht. | Wt. | CI. | Hometown/Last Team |
|-----|--------------------|------|------|-----|-----|---|
| 1 | Dylan St. Cyr | G | 5-9 | 170 | Sr. | Northville, MI/USNTDP |
| 2 | Nate Clurman | D | 6-2 | 200 | Jr. | Boulder, CO/Sioux City (USHL) |
| 4 | Nick Leivermann | D | 5-11 | 180 | Jr. | Eden Prairie, MN/Penticton (BCHL) |
| 5 | Matt Hellickson | D | 6-1 | 192 | Sr. | Rogers, MN/Sioux City (USHL) |
| 6 | Jake Boltmann | D | 6-1 | 196 | Fr. | Edina, MN/Lincoln (USHL) |
| 8 | Matt Steeves | F | 6-0 | 193 | Sr. | Eden Prairie, MN/Muskegon (USHL) |
| 9 | Grant Silianoff | F | 5-11 | 167 | Fr. | Edina, MN/Cedar Rapids (USHL) |
| 10 | Cam Burke | F | 5-9 | 175 | Jr. | Boxborough, MA/Sioux Falls (USHL) |
| 12 | Ryder Rolston | F | 6-2 | 175 | Fr. | Birmingham, MI/Waterloo (USHL) |
| 13 | Colin Theisen | F | 6-0 | 181 | Sr. | Monroe, MI/Dubuque (USHL) |
| 14 | Jesse Lansdell | F | 5-11 | 181 | So. | Surrey, B.C./Vernon (BCHL) |
| 15 | Michael Graham | F | 6-2 | 195 | Jr. | Eden Prairie, MN/Dubuque (USHL) |
| 16 | Alex Steeves | F | 5-10 | 187 | Jr. | Eden Prairie, MN/Dubuque (USHL) |
| 17 | Pierce Crawford | F | 5-9 | 175 | Sr. | Park Ridge, IL/Youngstown (USHL) |
| 18 | Graham Slaggert | F | 6-0 | 185 | Jr. | South Bend, IN/Cedar Rapids (USHL) |
| 19 | Landon Slaggert | F | 6-0 | 185 | Fr. | South Bend, IN/USNTDP |
| 20 | Jake Pivonka | F | 6-0 | 198 | Jr. | Naperville, IL/USNTDP |
| 21 | Max Ellis | F | 5-9 | 160 | So. | Canton, MI/Muskegon (USHL) |
| 23 | Brady Bjork | F | 6-1 | 173 | Fr. | Mequon, WI/St. Cloud (NAHL) |
| 24 | Spencer Stastney | D | 5-11 | 187 | Jr. | Mequon, WI/USNTDP |
| 25 | Solag Bakich | F | 6-0 | 189 | So. | Dallas, TX/Waterloo (USHL) |
| 26 | Zach Plucinski | D | 6-1 | 206 | Fr. | Eagle River, AK/Omaha (USHL) |
| 27 | Trevor Janicke | F | 5-10 | 194 | So. | Maple Grove, MN/Central Illinois (USHL) |
| 28 | Christian DiCesare | D | 6-1 | 205 | So. | Morristown, NJ/Omaha (USHL) |
| 29 | Charlie Raith | D | 5-9 | 170 | Jr. | Winnetka, IL/Central Illinois (USHL) |
| 30 | Ryan Bischel | G | 6-1 | 180 | So. | Medina, MN/Fargo (USHL) |
| 33 | Nick Sanford | G | 6-1 | 189 | Sr. | Morristown, NJ/Boston (USPHL) |

| 1 Dylan Saint Sear | 27 Trevor Jan-ick-ee |
|------------------------|--|
| 9 Grant Sill-annOFF | 29 Charlie Rayth (rhymes with "faith") |
| 13 Colin Ty-sin | |
| 25 SO-lawg Bawk-itch | |
| 26 Zach Pluz-syn-ski | |

| COACHING STAFF | | | | |
|----------------------------------|---|--|--|--|
| Head Coach | Jeff Jackson (Michigan State '78) | | | |
| Associate Head Coach | Paul Pooley (Ohio State '84) | | | |
| Associate Head Coach | Andy Slaggert (Notre Dame '89) | | | |
| Volunteer Assistant Coach | Jack Ceglarski (SUNY-Geneseo '17) | | | |
| Coordinator of Hockey Operations | Nick Seirgiej (Wisconsin-River Falls '06) | | | |
| Athletic Trainer | Kevin Ricks | | | |
| Equipment Specialist | Ron Grove | | | |
| Strength and Conditioning Coach | Tony Rolinski | | | |

THE NOTRE DAME - PENN STATE SERIES

- Notre Dame has a 10-4-4 all-time record/series lead against Penn State in games
 played while both teams were at the NCAA DI level (ND leads 13-5-4 including games
 against Penn State from 1983-85).
- Last season, the Fighting Irish went 3-1-0 against Penn State as the teams split a series
 at the Compton Family Ice Arena as Penn State won game one 4-2 (Dec. 13) and a 4-2
 Notre Dame win on Dec. 13.
- Then at Penn State, the teams skated to a 3-3 tie in game one (Jan. 31), with Cam
 Burke's shootout winner securing the extra point, and Notre Dame posted a 4-2 win in
 game two (Feb. 1).
- In 2018–19, the teams met five times, culminating in Notre Dame's 3–2 win in the Big Ten Championship game on March 24, 2019.
- Spencer Stastney, Cal Burke and Cam Morrison (game winner) scored for the Irish in the championship game, while Cale Morris made 46 saves en route to earning Big Ten Tournament Most Outstanding Player honors for the second consecutive season.
- That championship game win over Penn State marked the 500th career victory for head coach Jeff Jackson.
- In 2017-18, Notre Dame was undefeated in five contests against Penn State (4-0-1) including a Big Ten Tournament semifinal victory.
- In the 2018 Big Ten Tournament semifinals at the Compton Family Ice Arena, Jack
 Jenkins netted the game winner with 31 seconds left in regulation for a 3-2 win, propelling the Irish to the championship and sparking their "cardiac kids" run where they won five straight games by scoring the game-winner in the final minute of regulation or in overtime.
- Notre Dame's career offensive leaders against Penn State include Matt Hellickson (14 GP, 3-9-12) and Michael Graham (9 GP, 1-3-4).
- In net, neither senior Dylan St. Cyr nor sophomore Ryan Bischel has started against the Nittany Lions as 2020 graduate Cale Morris went 9–3–2 in 14 career starts against Penn State over the previous three seasons.

SLAGGERT GOLDEN WITH TEAM USA

- Freshman forward Landon Slaggert and Team USA won the gold medal with a 2-0 victory over Canada at the 2021 International Ice Hockey Federation World Junior Championship on Tuesday night (Jan. 5) in the gold-medal game at Rogers Place.
- Slaggert skated in all seven games for the U.S. and became the first Fighting Irish player to medal at the event since 2018 when current Columbus Blue Jackets defenseman Andrew Peeke helped the U.S. secure the bronze in Buffalo in 2018.
- Notre Dame's other World Junior Championship medalists include Anders Bjork (bronze in 2016), Mario Lucia (gold in 2013), Kyle Palmieri (gold in 2010 and bronze in 2011), Kyle Lawson (bronze in 2007) and Ben Simon (silver in 1997).
- Including Slaggert, 23 Notre Dame players have now taken part in the IIHF World Junior Championships.
- Slaggert played in six games for the Irish during the first semester before joining up with Team USA.

| | 2020-2021 BIG TEN STANDINGS (AS OF JAN. 20) | | | | | | | | |
|----------------|---|-------|-----|-------|--------|-------|-------|-------|-------|
| Team | W-L-T-SO-OW-OL | Pct | Pts | GF-GA | W-L-T | Pct | GF-GA | W-L-T | W-L-T |
| Minnesota | 9-3-0-0-0 | 0.750 | 27 | 36-19 | 13-3-0 | 0.812 | 66-26 | 8-2-0 | 5-1-0 |
| Wisconsin | 7-5-0-0-0-1 | 0.611 | 22 | 42-33 | 9-7-0 | 0.562 | 57-46 | 5-5-0 | 4-2-0 |
| Michigan | 8-6-0-0-1-0 | 0.548 | 23 | 47-32 | 10-6-0 | 0.625 | 58-33 | 5-4-0 | 5-2-0 |
| Notre Dame | 5-6-1-1-0-1 | 0.500 | 18 | 24-29 | 7-8-1 | 0.469 | 40-48 | 3-8-1 | 4-0-0 |
| Penn State | 6-8-0-0-1-0 | 0.405 | 17 | 41-52 | 8-8-0 | 0.500 | 49-58 | 6-2-0 | 2-6-0 |
| Ohio State | 5-9-0-0-1 | 0.381 | 16 | 30-41 | 5-10-1 | 0.344 | 36-48 | 3-4-1 | 2-6-0 |
| Michigan State | 5-8-1-0-2-1 | 0.357 | 15 | 27-41 | 6-8-2 | 0.438 | 30-42 | 4-4-1 | 2-4-1 |



HOMETOWNS | HONORS & AWARDS | GAME NOTES

| WHERE THEY'RE | FROM |
|--------------------|--------------------------|
| Alaska (1) | |
| Zach Plucinski | Eagle River, Alaska |
| Colorado (1) | • |
| Nate Clurman | Boulder, Colorado |
| Illinois (3) | |
| Pierce Crawford | Park Ridge, Illinois |
| Jake Pivonka | Woodridge, Illinois |
| Charlie Raith | Winnetka, Illinois |
| Indiana (2) | |
| Graham Slaggert | South Bend, Indiana |
| Landon Slaggert | South Bend, Indiana |
| Massachusetts (1) | |
| Cam Burke | |
| Michigan (4) | |
| Max Ellis | Canton, Michigan |
| Ryder Rolston | Birmingham, Michigan |
| Dylan St. Cyr | Northville, Michigan |
| Colin Theisen | Monroe, Michigan |
| Minnesota (9) | |
| Ryan Bischel | Medina, Minnesota |
| Jake Boltmann | Edina, Minnesota |
| Michael Graham | Eden Prairie, Minnesota |
| Matt Hellickson | Rogers, Minnesota |
| Trevor Janicke | Maple Grove, Minnesota |
| Nick Leivermann | Eden Prairie Minnesota |
| Grant Silianoff. | Edina, Minnesota |
| Matt Steeves | Eden Prairie, Minnesota |
| Alex Steeves | Eden Prairie, Minnesota |
| New Jersey (2) | |
| Christian DiCesare | Morristown, New Jersey |
| Nick Sanford | Morristown, New Jersey |
| Texas (1) | |
| Solag Bakich | Dallas, Texas |
| Wisconsin (2) | |
| Brady Bjork | Mequon, Wisconsin |
| Spencer Stastney | Mequon, Wisconsin |
| Canada (1) | |
| Jesse Lansdell | Surrey, British Columbia |

| 2020-21 HONORS & AWARDS | | | | | |
|-------------------------|------|------|---|--|--|
| Player | Year | Pos. | Awards | | |
| Max Ellis | So. | F | Big Ten Second Star of the Week (Jan. 13) | | |
| Matt Hellickson | Sr. | D | Honorable Mention Preseason All-Big Ten (Nov. 11) | | |
| Spencer Stastney | Jr. | D | Second Team Preseason All-Big Ten (Nov. 11) | | |
| Graham Slaggert | Jr. | F | Big Ten First Star of the Week (Jan. 19) | | |
| Landon Slaggert | Fr | F | 2021 U.S. National Junior Team (Dec. 12) | | |
| Ryan Bischel | So | G | Big Ten First Star of the Week (Dec. 1) | | |
| Notre Dame | | | College Hockey News Team of the Week (Jan. 19) | | |

FAMILY TIES

- The 2020-21 Notre Dame roster features quite a few family connections to the program and hockey world.
- Two sets of brothers are currently on the roster, including Matt and Alex Steeves and Graham and Landon Slaggert.
- Cam Burke will play his first season without his older brother, Cal Burke, who signed with the Colorado organization following his senior season of 2019–20.
- Freshman forward Brady Bjork is the younger brother of former Irish All-American and current Boston Bruin's player Anders Bjork.
- The Slaggerts and Bjorks are the 14th and 15th sets of brothers to play for Notre Dame.
- The Slaggerts also are part of the fifth set of father-son combinations to suit up for the Irish, joining their father and associate head coach Andy Slaggert.
- Sophomore forward Trevor Janicke is the son of Curtis Janicke, who played for the Irish from 1989-93, appearing in 125 games while scoring 46 goals and adding 98 assists 144 points.
- Trevor and Curtis were the sixth father-son duo to play for the Irish.
- Senior goaltender Dylan St. Cyr's mother is Manon Rheaume, who played goaltender
 for Canada at the 1998 Olympic Winter Games and in several world championships and
 who was the first woman to appear in an NHL pre-season game when she skated for
 the Tampa Bay Lightning in 1992. St. Cyr's father, Gerry St. Cyr, played five seasons of
 professional hockey including with the AHL's New Haven Senators.
- Junior forward Jake Pivonka is the son of Czech Republic native and former NHL player
 Michael Pivonka, who played over 800 games with the Washington Capitals (1986-99).
- Sophomore forward Solag Bakich is the son of Huntley Bakich, who was a linebacker for the Fighting Irish football team during the Lou Holtz era.
- Freshman forward Ryder Rolston is the son of former NHLer and Stanley Cup Champion Brian Rolston.

THE SCHEDULE

- With a delayed start to the season due to the ongoing COVID-19 pandemic, each Big
 Ten team will play a 24-game conference schedule, plus an additional four games per
 school against Arizona State University hosted at Big Ten venues.
- This series vs. Arizona State opens the second half for Notre Dame.
- The Big Ten Conference announced the league's post-winter break schedule on Friday (Dec. 18), which includes nine Notre Dame series.
- In the second half, the Irish will host Arizona State (Jan. 9-10), Michigan (Jan. 21-22), Minnesota (Feb. 12-13) and Penn State (March 5-6) and have road series at Minnesota (Jan. 15-16), Penn State (Jan. 28-29), Ohio State (Feb. 5-6), Wisconsin (Feb. 19-20) and Michigan State (Feb. 26-27).
- As the season progresses, the ability to host fans will be informed by the University's health and safety guidelines along with the guidance of local health officials and the Big Ten Conference.

● @NDHockey ■ NotreDameHockey ◎ @ND_Hockey UND.COM



USCHO.com Division I Men's Poll (Week #11 // January 25, 2021)

| Rk. Team (1st-place votes) | Record | Points | Last Week |
|----------------------------|---------|--------|-----------------------|
| 1 Boston College (19) | 9-2-1 | 764 | 1 |
| 2 North Dakota (9) | 12-3-1 | 745 | 3 |
| 3 Minnesota State (10) | 9- 1-1 | 740 | 3 2 |
| 4 Minnesota (2) | 13-3-0 | 706 | 4 6 7 8 5 |
| 5 St. Cloud | 11-6-0 | 618 | 6 |
| 6 Minnesota Duluth | 8-5-2 | 576 | 7 |
| 7 Michigan | 10-6-0 | 553 | 8 |
| 8 Bowling Green | 14- 4-0 | 485 | |
| 9 Omaha | 9-4-1 | 440 | 11 |
| 10 Massachusetts | 9-5-3 | 415 | 8 |
| 11 Quinnipiac | 10-5-3 | 363 | 10 |
| 12 Clarkson | 9-6-3 | 334 | 14 |
| 13 Wisconsin | 9-7-0 | 333 | 12 |
| 14 Northeastern | 6-3-2 | 324 | 13 |
| 15 Boston University | 5- 1-0 | 240 | NR |
| 16 UMass Lowell | 3-1-0 | 174 | 15 |
| 17 Providence | 5-5-4 | 138 | 18 |
| 18 Michigan Tech | 7-3-1 | 92 | NR |
| 19 AIC | 10-3-0 | 86 | 20 |
| 20 Denver | 6-9-1 | 78 | 19 |

Others Receiving Votes: Notre Dame 65, Robert Morris 39, Bemidji State 32, Connecticut 21, Penn State 18, Lake Superior 13, Mercyhurst 7, Canisius 1.

> USA Today/USA Hockey Magazine Poll (Week #12 // January 25 2021)

| (VVCCR T | r i Z // Jailuai y | 43, E | U Z 1 / | |
|--------------------------------|---------------------------|-----------|----------------|----|
| Rk. Team | Points (1st-place votes) | Last Poll | Record | WR |
| 1.Boston College | 488 (23) | 1 | 9-2-1 | 12 |
| 2.Minnesota State University | 467 (7) | 2 | 9-1-1 | 12 |
| 3.University of North Dakotá | 461 (4) | 3 | 12-3-1 | 12 |
| 4.University of Minnesota | 422 | 4 | 13-3-0 | 12 |
| 5.St. Cloud State University | 352 | 6 | 11-6-0 | 8 |
| 6.University of Minnesota Dulu | th 311 | 7 | 8-5-2 | 12 |
| 7.Universitý of Michigan | 299 | 9 | 10-6-0 | 12 |
| 8.Bowling Green State Universi | ty 252 | 5 | 14-4-0 | 7 |
| 9.University of Nebraska-Omah | | 11 | 9-4-1 | 6 |
| 10.University of Massachusetts | 202 | 8 | 9-5-3 | 12 |
| 11.Quinnipiac University | 146 | 10 | 10-5-3 | 11 |
| 12.Northeastern University | 125 | 13 | 6-3-2 | 9 |
| 13.University of Wisconsin | 102 | 12 | 9-7-0 | 10 |
| 14.Clarkson University | 92 | 14 | 9-6-3 | 11 |
| 15.Boston University | 52 | NR | 5-1-0 | 1 |

Others Receiving Votes: University of Denver, 27; Michigan Tech University, 25; University of Massachusetts-Lowell, 16; University of Notre Dame, 15; AIC, 9; Robert Morris University, 4; UConn, 1; Mercyhurst University, 1; Providence College, 1.

| | Notre Dame in th | ie Polls |
|------------------------|------------------|------------------|
| Date | USCHO.com | USA Today |
| October 26 (Preseason) | 20 | - · |
| November 2 (Preseason) | | RV |
| November 16 | RV | RV |

| Dutt | 034110140111 | O Dit iouu j |
|------------------------|--------------|--------------|
| October 26 (Preseason) | 20 | ' |
| November 2 (Preseason) | | RV |
| November 16 | RV | RV |
| November 23 | RV | |
| November 30 | 16 | 13 |
| December 7 | 15 | 15 |
| December 14 | 16 | RV |
| December 21 | 18 | RV |
| December 28 | 18 | |
| January 4 | 18 | RV |
| January 11 | RV | RV |
| January 18 | 16 | RV |
| Januarý 25 | RV | |
| | | |

100% GRADUATION SUCCESS RATE

- The University of Notre Dame claimed the 2020 national championship for graduating student-athletes in all sports—in the process posting the top NCAA Graduation Success Rate (GSR) figure (98) for the 14th-straight year (released on Nov. 17, 2020 by the NCAA).
- The Fighting Irish hockey program posted a perfect 100 GSR in the latest rankings, tying for first among NCAA DI men's hockey teams.
- Notre Dame hockey also posted a 95% Federal Graduation Rate (t-5th).
- Former players Cal Petersen, Andrew Oglevie and Dennis Gilbert, who all left following their respective junior seasons, were working towards completing their degrees this past semester.

CLURMAN WEARS THE "C"

- Junior defenseman Nate Clurman is serving as the team captain for the 2020–21 season.
- A 2016 Colorado Avalanche draft pick, Clurman is the second junior defenseman in the last three seasons to captain the Irish following current Columbus blue liner Andrew Peeke, who was the captain for the 2018-19 season.
- Seniors Pierce Crawford, Matt Hellickson and Colin Theisen will serve as alternate
- Each of the four players are wearing a letter for the first time in their Irish careers.

OVERTIME/B1G STANDINGS IN 2020-21

- The overtime format for the 2020–21 season has changed to align more closely with most North American professional leagues.
- At the conclusion of the third period, if the game remains tied the teams will play a five minute, sudden victory 3-on-3 overtime period.
- If the game remains tied, there will be a three-round shootout.
- Big Ten Standings will be listed as: W-L-T-OTW-OTL-SOW
- Notre Dame's active players with overtime game-winning goals include Pierce Crawford (vs. Ohio State on Nov. 8, 2019) and Alex Steeves (at Wisconsin on Nov. 16, 2019).

NOTRE DAME IN THE 2020 NHL DRAFT

- A pair of Notre Dame freshman forwards were selected on the second day of the 2020 National Hockey League Draft, with Chicago taking Landon Slaggert in the third round (79th overall) and Colorado trading up to pick Ryder Rolston in the fifth round (139th overall).
- Freshman defenseman Jake Boltmann, who has joined the Irish in the midst of the 2020–21 season was also selected in the third round (80th overall) by the Calgary Flames in the 2020 NHL Draft.
- Including Boltmann, Slaggert and Rolston, 88 Notre Dame players have been selected in the NHL Draft with 41 of them being drafted during the Jeff Jackson era.
- Slaggert became Notre Dame's highest selection since Andrew Peeke and Cam Morrison were chosen with the 34th and 40th picks in 2016.
- Rolston, the son of former NHLer and Stanley Cup Champion Brian Rolston joins a pair of current Irish defensemen in Nate Clurman (161st in 2016) and Nick Leivermann (187th in 2017) as Colorado draftees.
- Brian Rolston played 50 games for the Avalanche during the 1999–00 season.
- Ryder Rolston joins an Avalanche organization that saw a pair of former Irish players suit up during the 2019–20 season, including former All-American Ian Cole and former NCAA Div. I Rookie of the Year T.J. Tynan. Recent graduate
- Last season's captain, Cal Burke, signed with the Colorado organization following Notre Dame's 2019-20 season as well.

@NDHockey



| NOTR | E DAME ALU | MS IN | THE NHL (2019-20) |
|-------------------|--------------------|-------|--|
| PLAYER | TEAM* | POS. | NOTES |
| Anders Bjork | Boston | F | 2020-21 will be his fourth season with the Bruins |
| lan Cole | Colorado | D | Won Stanley Cups with Pittsburgh in 2016 & 2017 One of Coach Jackson's first recruits at Notre Dame |
| Thomas DiPauli | Pittsburgh | F | Made his NHL debut in 2019-20 |
| Jake Evans | Montreal | F | Made his NHL debut in 2019-20 Re-signed with Montreal following the 2019-20 season |
| Steven Fogarty | New York Rangers | F | Signed with Buffalo after the 2019– 20 season |
| Dennis Gilbert | Chicago | D | Traded to Colorado following the 2019-20 season |
| Vinnie Hinostroza | Arizona | F | Signed with Florida after the 2019- 20 season |
| Stephen Johns | Dallas | D | Returned from a lengthy injury bat- tle in 2019-20 and was named a Bill Masterton Memorial Trophy finalist |
| Anders Lee | New York Islanders | F | Has served as the Islanders' captain in each of the last two seasons Notched a career-high 40 goals for the Islanders in 20-17-18 and has scored at least 15 goals in each of the last six seasons |
| Jordan Gross | Arizona | D | Made his NHL debut in 2019-20 Re-signed with Arizona following the 2019-20 season |
| Kyle Palmieri | New Jersey | F | A 10-year NHL veteran, has totaled 175 goals and 163 assists for 338 points in 561 regular-season games |
| Andrew Peeke | Columbus | D | Made his NHL debut in 2019-20 |
| Cal Petersen | Los Angeles | G | Made his NHL debut during the 2018-19 season to become the first Irish goaltender to play in the NHL |
| Bryan Rust | Pittsburgh | F | Won Stanley Cups with Pittsburgh in 2016 & 2017 |
| Riley Sheahan | Edmonton | F | Has played over 500 career NHL games for the Red Wings, Penguins, Panthers and Oilers |
| T.J. Tynan | Colorado | F | Palyed a career-high 16 NHL games for the Avalanche last season Was the NCAA's Rookie of the Year in 2010-11 when he had 54 points (23g-31a) in 44 games |

- Slaggert joins a Blackhawks organization that features Notre Dame alum Stan Bowman
 as the president and general manager, while this past season recent Irish defenseman
 Dennis Gilbert played 21 games on the Chicago blue line (he was traded to Colorado in
 the offseason).
- Recent graduate Cam Morrison also signed a two-year entry-level contract with the Blackhawks in August.
- The Irish have seen at least one player selected in the National Hockey League Entry Draft every year since 2004, and in 21 of the last 22 years.

THREE GOALS THE KEY TO VICTORY

- Over the past four seasons, the Fighting Irish are 53-8-3 when scoring at least three
 qoals.
- In 2019–20, the Irish were 10–1–2 when scoring at least three times, with the ties
 coming at Ohio State (Jan. 17) and versus Minnesota (Feb. 14) and the loss coming at
 home against Wisconsin (Jan. 24).
- In 2018-19, Notre Dame went 17-0-1 when scoring three or more goals.
- The lone tie in 2018-19 came when Notre Dame opened the season on Oct. 12 against
 Mercyhurst in the Ice Breaker -a game that ended knotted at 6-6 before Notre Dame
 won the shootout to advance to the championship game.
- The Irish were 20–3–0 when scoring at least three goals in 2017–18.

2021 B1G TOURNAMENT FORMAT

- The 2021 Big Ten Hockey Tournament will return to the one-weekend, singleelimination format and will feature all seven conference teams.
- The tournament will be held March 18–20 and will consist of six games (three games on Thursday; two games on Friday; and the championship game on Saturday).
- The site will be predetermined and announced by the conference at a later date.

OF NCAA NOTE

- With last season being cut short due to the COVID-19 pandemic, Notre Dame still has a
 program-best streak of four consecutive NCAA Tournament appearances in tact.
- It is also the fourth-longest active NCAA appearance streak.
- The Fighting Irish advanced to a regional final for the third consecutive season in 2019, having won regional final games in 2017 and 2018 to advance to back-to-back Frozen Fours.
- Notre Dame is one of three teams to make it to the NCAA Regional Finals in each of the last three NCAA Tournaments, joining Denver and Minnesota Duluth.
- The Fighting Irish have made seven of the last 10 NCAA tournaments, tied for the third most in the NCAA.

CURRENT IRISH IN THE NHL DRAFT

- Junior defenseman Nate Clurman: Colorado Avalanche, sixth round/161st overall (2016)
- Junior defenseman Nick Leivermann: Colorado Avalanche, seventh round/187th overall (2017)
- Senior defenseman Matt Hellickson: New Jersey Devils, seventh round/214th overall (2017)
- Junior forward Jake Pivonka: New York Islanders, fourth round/103rd overall (2018)
- Junior defenseman Spencer Stastney: Nashville Predators, fifth round/131st overall (2018)
- Sophomore forward Trevor Janicke: Anaheim Ducks, fifth round/132nd overall (2019)
- Freshman forward Landon Slaggert: Chicago Blackhawks, third round/79th overall (2020)
- Freshman defenseman Jake Boltmann: Calgary Flames, third round/80th overall (2020)
- Freshman forward Ryder Rolston: Colorado Avalanche, fifth round/139th overall (2020)

Y @NDHockey ■ NotreDameHockey ■ @ND_Hockey

* - NHL team during the 2019-20 season



PENN STATE

Series: ND leads 13-5-4 (22 games) // 10-4-4 since PSU was DI At Notre Dame: ND leads 8-3-1 // 6-3-1 At Penn State: ND leads 5-2-3 // 4-2-2 At Neutral Sites: 0-0-0 Overtime Wins: ND 2, PSU 1 One-Goal Wins: ND 5, PSU 2 Last Meeting: Feb. 1, 2020 (ND 4-2) Current Streak: ND 1-0-1

ALL-TIME SERIES RECORD

| Year | Host | Site | Arena | Win | Loss | Tie | Result |
|---------|------------|----------------------|--------------------------|--------|--------|--------|--------|
| 1983-84 | Penn State | University Park, Pa. | Penn State Ice Pavilion | | | T (OT) | 4-4 |
| | Penn State | University Park, Pa. | Penn State Ice Pavilion | W | | | 6-1 |
| 1984-85 | Notre Dame | Notre Dame, Ind. | Joyce Center | W | | | 8-2 |
| | Notre Dame | Notre Dame, Ind. | Joyce Center | W | | | 10-3 |
| 2015-16 | Penn State | University Park, Pa. | Pegula Ice Arena | W | | | 7-4 |
| | Penn State | University Park, Pa. | Pegula Ice Arena | | L | | 5-3 |
| 2016-17 | Notre Dame | Notre Dame, Ind. | Compton Family Ice Arena | | | T (OT) | 3-3 |
| | Notre Dame | Notre Dame, Ind. | Compton Family Ice Arena | | L (OT) | | 2-3 |
| 2017-18 | Notre Dame | Notre Dame, Ind. | Compton Family Ice Arena | W | | | 5-3 |
| | Notre Dame | Notre Dame, Ind. | Compton Family Ice Arena | W | | | 1-0 |
| | Penn State | University Park, Pa. | Pegula Ice Arena | W | | | 5-3 |
| | Penn State | University Park, Pa. | Pegula Ice Arena | | | T (OT) | 2-2 |
| | Notre Dame | Notre Dame, Ind. | Compton Family Ice Arena | W | | | 3-2 |
| 2018-19 | Penn State | University Park, Pa. | Pegula Ice Arena | W | | | 5-4 |
| | Penn State | University Park, Pa. | Pegula Ice Arena | | L | | 9-1 |
| | Notre Dame | Notre Dame, Ind. | Compton Family Ice Arena | W (OT) | | | 5-4 |
| | Notre Dame | Notre Dame, Ind. | Compton Family Ice Arena | | L | | 2-3 |
| | Notre Dame | Notre Dame, Ind. | Compton Family Ice Arena | W | | | 3-2 |
| 2019-20 | Notre Dame | Notre Dame, Ind. | Compton Family Ice Arena | | L | | 4-2 |
| | Notre Dame | Notre Dame, Ind. | Compton Family Ice Arena | W | | | 3-0 |
| | Penn State | University Park, Pa. | Pegula Ice Arena | | | T (OT) | 3-3 |
| | Penn State | University Park, Pa. | Pegula Ice Arena | W | | | 4-2 |



HEAD COACH JEFF JACKSON



- The 2020–21 season marks University of Notre Dame hockey coach Jeff Jackson's 16th season behind the Irish bench. During his first 15 seasons, the program has enjoyed a great deal of success, including four trips to the Frozen Four and eight conference championships.
- Jackson has over 30 years of coaching experience and led Notre
 Dame to back-to-back Big Ten tournament championship seasons in
 2018 and 2019 while also guiding the Irish to the 2018 national title
 game en route to being named the Spencer Penrose Award winner
 as the National Coach of the Year.
- Jackson was also named the Spencer Penrose award winner in 2007 and he is one of just 14 coaches to have earned the honor multiple times (dating back to 1951).
- Additionally, Jackson is the only coach to have earned the honor multiple times in the last 16 seasons.
- Jackson's Notre Dame teams have made 10 trips to the NCAA
 Championship (2007–09, 2011, 2013–14, 2016–19), advancing to the
 Frozen Four four times and playing in the 2008 and 2018 national title games.
- During his 15-year run, Notre Dame has become one of the nation's top teams while playing in the Central Collegiate Hockey Association, Hockey East and now Big Ten.
- Under Jackson, the Irish won the CCHA regular-season title twice (2006–07 and 2008–09) while earning three Mason Cup championships (2007, 2009 and the final one in 2013).
- Then, in the team's first season in the Big Ten (2017–18), Notre Dame captured both the regular season and conference championships and followed up by once again winning the conference tournament in year two (2018–19).
- Jackson's success on the ice also has had a major impact off the ice
 for the Irish. With the wins came a commitment from the University
 that led to the new home of Irish hockey The Compton Family
 lce Arena one of the finest college hockey facilities in the nation.
 The venue opened for business on Oct. 21, 2011.
- Since Jackson's arrival, the Irish have had 35 players selected in the National Hockey League Entry Draft (leading into the 2020 NHL Draft), including three first round selections. In that same span, 26 players from USA Hockey's National Team Developmental Program

| THE JEFF JACKSON FILE COLLEGIATE HEAD COACHING | | | | | |
|--|-------------------------------------|-------------|-----------|----|------|
| 22nc | 22nd-year as NCAA Div. I Head Coach | | | | |
| Alma | a Mater: Mich | nigan State | ('78,'79) | | |
| School | Seasons | Record Pct. | | | Pct. |
| Lake Superior State | 6 | 182 | 52 | 25 | .751 |
| Notre Dame | 16 | 341 | 212 | 65 | .608 |
| TOTALS | 22 | 523 | 266 | 90 | .646 |

| THE JEFF JACKSON FILE ADDITIONAL HEAD COACHING | | | | | |
|--|---------|-----|-----|-----|-----|
| Team | Seasons | | Rec | ord | |
| USNTDP (USHL) | 3 | N/A | N/A | N/A | N/A |
| Guelph (OHL) | 2 | 71 | 46 | 16 | 3 |

| | HONORS AND ACCOLADES | | |
|---------|------------------------|--|--|
| Year | Award | | |
| 1990-91 | CCHA Coach of the Year | | |
| 2006-07 | CCHA Coach of the Year | | |
| 2006-07 | Spencer Penrose Award | | |
| 2010-11 | CCHA Coach of the Year | | |
| 2017-18 | Spencer Penrose Award | | |

| | JACKSON AND THE FROZEN FOUR | | | |
|------|--|--|--|--|
| Year | Team | | | |
| 1992 | Lake Superior State (NCAA Champion) | | | |
| 1993 | Lake Superior State (NCAA Runner-Up) | | | |
| 1994 | Lake Superior State (NCAA Champion) | | | |
| 2008 | University of Notre Dame (NCAA Runner-Up) | | | |
| 2011 | University of Notre Dame (NCAA Semifinalist) | | | |
| 2017 | University of Notre Dame (NCAA Semifinalist) | | | |
| 2018 | University of Notre Dame (NCAA Runner-Up) | | | |

have matriculated to Notre Dame.

- During Jackson's tenure, the Irish have had eight players garner
 All-America honors Bobby Nardella in 2019, Cale Morris in 2018,
 Anders Bjork in 2017, Robbie Russo in 2015, Anders Lee in 2013, Ian
 Cole and Erik Condra in 2009 and David Brown in 2007. In addition,
 24 of Jackson's Notre Dame players have gone on to play in the NHL.
- Jackson entered the 2020-21 season with a 20-year collegiate record of 516-258-89 for a .649 winning percentage, the thirdhighest winning percentage among all active coaches with five years or more in Division I (entering 2020-21). His 516 career wins rank tied for 12th all-time in Division I and second among active coaches (entering 2020-21).



| JEFF JAC | KSON RECORDS <u>v</u> s | 5. DIVISION I TEAMS | JEFF JACKSON RECORDS VS. DIVISION I TEAMS | | | | | | | | |
|----------------------|-------------------------|---------------------|---|--|--|--|--|--|--|--|--|
| Team | W | L | T | | | | | | | | |
| Air Force | 3 | 0 | 0 | | | | | | | | |
| Alabama Huntsville | 8 | 1 | 0 | | | | | | | | |
| Alaska | 21 | 8 | 1 | | | | | | | | |
| Alaska Anchorage | 1 | 0 | 0 | | | | | | | | |
| Arizona State | 4 | 2 | 0 | | | | | | | | |
| Army | 1 | 0 | 0 | | | | | | | | |
| Bemidji State | 0 | 1 | 0 | | | | | | | | |
| Boston College | 11 | 10 | 0 | | | | | | | | |
| Boston University | 10 | 5 | 1 | | | | | | | | |
| Bowling Green | 43 | 11 | 4 | | | | | | | | |
| Brown | 0 | 1 | 0 | | | | | | | | |
| Canisius | 1 | 0 | 0 | | | | | | | | |
| Clarkson | 3 | 3 | 0 | | | | | | | | |
| Colgate | 1 | 0 | 0 | | | | | | | | |
| Colorado College | 0 | 1 | 0 | | | | | | | | |
| Connecticut | 4 | 1 | 1 | | | | | | | | |
| Cornell | 2 | 1 | 0 | | | | | | | | |
| Denver | 1 | 5 | 3 | | | | | | | | |
| Ferris State | 29 | 11 | 4 | | | | | | | | |
| Harvard | 1 | 1 | 0 | | | | | | | | |
| Holy Cross | 2 | 0 | 0 | | | | | | | | |
| Illinois-Chicago | 24 | 2 | 0 | | | | | | | | |
| Kent State | 7 | 0 | 1 | | | | | | | | |
| Lake Superior State | 22 | 4 | 4 | | | | | | | | |
| Laurentian | 2 | 0 | 0 | | | | | | | | |
| Maine | 9 | 4 | 1 | | | | | | | | |
| Massachusetts | 8 | 5 | 0 | | | | | | | | |
| Massachusetts Lowell | 4 | 9 | 2 | | | | | | | | |
| Mercyhurst | 1 | 0 | 2 | | | | | | | | |
| Merrimack | 6 | 2 | 1 | | | | | | | | |
| Miami | 20 | 16 | 10 | | | | | | | | |
| Michigan | 35 | 34 | 8 | | | | | | | | |
| Michigan State | 31 | 18 | 13 | | | | | | | | |
| Michigan Tech | 7 | 2 | 1 | | | | | | | | |
| Minnesota | 15 | 12 | 2 | | | | | | | | |
| Minnesota-Duluth | 6 | 9 | 2 | | | | | | | | |
| Minnesota State | 2 | 3 | 0 | | | | | | | | |
| Nebraska Omaha | 16 | 3 | 2 | | | | | | | | |
| New Hampshire | 6 | 3 | 1 | | | | | | | | |
| Niagara | 2 | 0 | 0 | | | | | | | | |
| Northeastern | 6 | 10 | 2 | | | | | | | | |
| North Dakota | 1 | 2 | 2 | | | | | | | | |
| Northern Michigan | 17 | 7 | 3 | | | | | | | | |
| Notre Dame | 11 | 2 | 0 | | | | | | | | |
| Ohio State | 36 | 19 | 8 | | | | | | | | |
| Penn State | 11 | 4 | 3 | | | | | | | | |
| Princeton | 4 | 1 | 0 | | | | | | | | |

| Toom | w | | 0/ | | | | | | |
|--------------------|---|----|----|--|--|--|--|--|--|
| POST-S | POST-SEASON RECORD VS. DIVISION I TEAMS | | | | | | | | |
| York University | 1 | 0 | 0 | | | | | | |
| Wisconsin | 8 | 7 | 1 | | | | | | |
| Western Michigan | 31 | 14 | 11 | | | | | | |
| Vermont | 6 | 2 | 2 | | | | | | |
| Union College | 1 | 1 | 0 | | | | | | |
| Toronto | 1 | 0 | 0 | | | | | | |
| St. Lawrence | 2 | 0 | 1 | | | | | | |
| St. Cloud State | 0 | 2 | 0 | | | | | | |
| Sacred Heart | 3 | 1 | 0 | | | | | | |
| Robert Morris | 1 | 1 | 0 | | | | | | |
| Rensselear | 7 | 1 | 0 | | | | | | |
| Providence College | 10 | 3 | 2 | | | | | | |

| TOTK UTILVEISITY | I | | 0 |
|----------------------|----------------|-------------------|-------|
| POST-SE | ASON RECORD VS | . DIVISION I TEAM | S |
| Team | W | L | % |
| Alabama Huntsville | 1 | 0 | 1.00 |
| Alaska | 2 | 2 | 0.50 |
| Alaska Anchorage | 1 | 0 | 1.00 |
| Bemidji State | 0 | 1 | 0.00 |
| Boston College | 2 | 2 | 0.50 |
| Boston University | 3 | 1 | 0.750 |
| Bowling Green | 4 | 0 | 1.00 |
| Clarkson | 3 | 2 | 0.75 |
| Cornell | 1 | 0 | 1.00 |
| Denver | 0 | 1 | 0.00 |
| Ferris State | 2 | 1 | 0.667 |
| Harvard | 1 | 0 | 1.00 |
| Illinois-Chicago | 6 | 0 | 1.00 |
| Lake Superior State | 3 | 1 | 0.750 |
| Maine | 0 | 1 | 0.00 |
| Massachusetts | 2 | 2 | 0.500 |
| Massachusetts Lowell | 2 | 4 | 0.333 |
| Merrimack | 1 | 0 | 1.00 |
| Miami | 2 | 2 | 0.50 |
| Michigan | 12 | 6 | 0.667 |
| Michigan State | 7 | 1 | 0.875 |
| Michigan Tech | 1 | 0 | 1.00 |
| Minnesota | 4 | 2 | .667 |
| Minnesota-Duluth | 1 | 2 | 0.333 |
| Nebraska Omaha | 2 | 0 | 1.00 |
| New Hampshire | 2 | 0 | 1.00 |
| Northeastern | 1 | 2 | 0.333 |
| Northern Michigan | 1 | 1 | 0.50 |
| Ohio State | 8 | 2 | 0.800 |
| Penn State | 2 | 0 | 1.00 |
| Providence College | 3 | 0 | 1.00 |
| St. Cloud State | 0 | 2 | 0.00 |
| Vermont | 0 | 1 | 0.00 |

y @NDHockey ■ NotreDameHockey @@ND_Hockey



| NOTRE DAME'S | 2020-21 RECORD WHEN |
|---|---------------------|
| Overall | 7-8-1 |
| In Big Ten regular season games | 5-6-1-0-1-1 |
| Non-conference games | 2-2-0 |
| Home | 3-8-1 |
| Road | 4-0-0 |
| Neutral | 0-0-0 |
| In overtime games | 0-1-1 |
| When Notre Dame scores first | 5-2-0 |
| When opponents score first | 2-6-1 |
| When Notre Dame leads after 1 period | 3-1-0 |
| When Notre Dame trails after 1 period | 0-5-1 |
| When score is tied after 1 period | 4-2-0 |
| When Notre Dame leads after 2 periods | 3-1-0 |
| When Notre Dame trails after 2 periods | 1-6-0 |
| When score is tied after 2 periods | 3-1-1 |
| When Notre Dame trails at any point in the third period | 1-8-0 |
| When Notre Dame outshoots opponent | 5-6-1 |
| When opponent outshoots Notre Dame | 2-2-0 |
| When shots are even | 0-0-0 |
| In Game 1 of series (reg. season) | 4-3-1 |
| In Game 2 of series (reg. season) | 3-5-0 |
| In Game 1 of Big Ten series | 3-2-1 |
| In Game 2 of Big Ten series | 2-4-0 |
| In one-goal games | 6-2-1 |
| In two-goal games | 0-3-0 |
| When scoring 0–1 goals | 0-3-1 |
| When scoring two or more goals | 7-3-0 |
| When scoring three or more goals | 5-4-0 |

| When scoring four or more goals | 2-0-0 |
|---------------------------------|-------|
| When scoring five or more goals | 2-0-0 |
| | |
| Against Ranked Opponents | |
| #1/1 Minnesota | 2-0-0 |
| #3/4 Michigan | 2-0-0 |
| #8/9 Michigan | 0-2-0 |
| #14/ Ohio State | 1-1-0 |
| #20/ Arizona State | 1-1-0 |
| #20/ Wisconsin | 0-2-0 |
| Total | 6-6-0 |
| | |
| Month-By-Month | |
| Notre Dame in November | 2-2-0 |
| Notre Dame in December | 2-3-1 |
| Notre Dame in January | 3-3-0 |
| Notre Dame in February | 0-0-0 |
| Notre Dame in March | 0-0-0 |
| | |
| Vs. Conferences | |
| Big Ten | 5-6-1 |
| Independent | 2-2-0 |
| | |



| THE LAST TIME | | | | | | | | | |
|---|--|--|--|--|--|--|--|--|--|
| TEAM | | | | | | | | | |
| Notre Dame won in overtime | November 16, 2019 at Wisconsin (5-4; Alex Steeves GWG) | | | | | | | | |
| Notre Dame lost in overtime | December 20, 2020 vs. Michigan State (4-3) | | | | | | | | |
| Notre Dame tied in overtime | December 19, 2020 vs. Michigan State (1-1) | | | | | | | | |
| Notre Dame scored 10 or more goals in a game | December 29, 2010 vs. Canisius (10-2) | | | | | | | | |
| Notre Dame allowed 10 or more goals in a game | March 12, 2005 at Michigan (10-1) | | | | | | | | |
| | | | | | | | | | |
| Notre Dame had a home shutout | December 12, 2020 vs. Ohio State (Dylan St. Cyr, 20 saves) | | | | | | | | |
| Notre Dame had a road shutout | March 6, 2020 at Minnesota (Cale Morris, 12 saves) | | | | | | | | |
| Notre Dame had a neutral site shutout | October 13, 2018 vs. Providence (Cale Morris, 22 saves) | | | | | | | | |
| Notre Dame was shutout at home | November 13, 2020 vs. Wisconsin (Robbie Beydoun 25 saves) | | | | | | | | |
| Notre Dame was shutout on the road or neutral | December 6, 2019 at Boston College (Spencer Knight, 26 saves; 4-0) | | | | | | | | |
| Notre Dame won 1-0 | March 6, 2020 at Minnesota (Cale Morris, 12 saves) | | | | | | | | |
| Notre Dame had 40 or more shots in a game | January 9, 2021 vs. Arizona State in a 5-4 win (41 Shots) | | | | | | | | |
| Notre Dame had 50 or more shots in a game | October 7, 2016 vs. Arizona State (51 shots) | | | | | | | | |
| Notre Dame surrendered 40 or more shots in a game | January 31, 2020 at Penn State in a 3-3 OT tie/ND shootout win (48 Shots) | | | | | | | | |
| Notre Dame surrendered 50 or more shots in a game | January 25, 2019 vs. Michigan State (52 shots) | | | | | | | | |
| 3 | | | | | | | | | |
| Notre Dame had three PP goals in a game | January 25, 2020 vs. Wisconsin (5-2 win) | | | | | | | | |
| Notre Dame had four PP goals in a game | October 7, 2016 vs. Arizona State (9–2 win; 6 PPG) | | | | | | | | |
| Notre Dame had six PP goals in a game | October 7, 2016 vs. Arizona State (9-2 win) | | | | | | | | |
| | February 13, 2009 vs. Northern Michigan (9-5 win) | | | | | | | | |
| Notre Dame had one short-handed goal | January 10, 2021 vs. Arizona State (Max Ellis, 5-3 loss) | | | | | | | | |
| Notre Dame had two short-handed goals | October 20, 2018 at Omaha (Cal Burke and Bobby Nardella, 8–2 win) January 7, 2011 at Northern Michigan (8–1 win) | | | | | | | | |
| Notre Dame surrendered five PP goals | December 4, 2004 vs. Michigan (8-0 loss) | | | | | | | | |
| Notre Dame surrendered four PP goals | February 1, 2013 at Ohio State (6-3 loss) | | | | | | | | |
| Notre Dame surrendered three PP goals | December 13, 2020 vs. Ohio State (3–2 loss) | | | | | | | | |
| Notre Dame surrendered two short-handed goals | February 8, 2013 vs. Michigan (7-4 win) | | | | | | | | |
| | | | | | | | | | |
| Notre Dame played a #1 ranked team | January 16, 2021 at Minnesota (W, 2–1) | | | | | | | | |
| Notre Dame tied a #1 ranked team | October 13 2017 vs. Denver (T, 2-2 in OT) | | | | | | | | |
| Notre Dame defeated a #1 ranked team | January 16, 2021 at Minnesota (W, 2-1) | | | | | | | | |
| Notre Dame defeated a #1 ranked team at home | November 8, 2013 vs. Minnesota (W, 4-1) | | | | | | | | |
| Notre Dame swept a series vs. a #1 ranked team | January 15-16, 2021 at Minnesota (W, 2-1 & 3-1) | | | | | | | | |
| Notre Dame swept a series versus a top-10 opponent | January 15-16, 2021 at #1 Minnesota (W, 2-1 & 3-1) | | | | | | | | |
| Notre Dame erased a two-goal deficit to win or tie | December 4, 2020 vs. Arizona State (W, 5-4) | | | | | | | | |
| Notre Dame erased a two-goal, third period deficit to win | December 4, 2020 vs. Arizona State (W, 5-4) | | | | | | | | |
| | March 1, 2019 vs. Penn State (W, 5–4) | | | | | | | | |
| Had at least eight penalty kills | October 20, 2018 at Omaha (ND 8-for-9 on the PK) | | | | | | | | |
| Notre Dame took zero penalties in a game | Feb. 23, 2019 at Minnesota (L, 2-1) | | | | | | | | |

y @NDHockey ■ NotreDameHockey ② @ND_Hockey



| INDIVIDUAL | | | | | | | | |
|--|--|--|--|--|--|--|--|--|
| Notre Dame player scored a hat trick | November 14, 2020 – Colin Theisen vs. Wisconsin | | | | | | | |
| Notre Dame defenseman scored a hat trick | January 18, 2015 - Robbie Russo at UConn | | | | | | | |
| Notre Dame player scored four goals | October 19, 1995 - Brian Urick at Alaska Fairbanks | | | | | | | |
| Notre Dame player scored five goals | December 29, 1971 – Ian Williams at Dartmouth | | | | | | | |
| Notre Dame player had three assists | November 14, 2020 – Alex Steeves vs. Wisconsin | | | | | | | |
| Notre Dame player had four assists | January 25, 2019 - Mike O'Leary vs. Michigan State | | | | | | | |
| Notre Dame player had five assists | October 21, 1994 - Jamie Ling vs. Waterloo (2-5-7) | | | | | | | |
| Notre Dame player had four points | January 25, 2020 - Alex Steeves vs. Wisconsin (1-3-4) | | | | | | | |
| Notre Dame player had five points | October 20, 2018 - Bobby Nardella and Cal Burke at Omaha | | | | | | | |
| Notre Dame player had six points | October 21, 1994 - Jamie Ling vs. Waterloo (2-5-7) | | | | | | | |
| Notre Dame player had seven points | October 21, 1994 - Jamie Ling vs. Waterloo (2-5-7) | | | | | | | |
| Notre Dame goalie made 35+ saves | January 31, 2020 - Cale Morris at Penn State, 45 saves (T, 3-3) | | | | | | | |
| Notre Dame goalie made 40+ saves | January 31, 2020 - Cale Morris at Penn State, 45 saves (T, 3-3) | | | | | | | |
| Notre Dame goalie made 50+ saves | February 3, 2018 – Cale Morris at Penn State, 55 saves (T, 2–2) | | | | | | | |
| Opposing player scored a hat trick | January 24, 2019 – Cole Caufield of Wisconsin | | | | | | | |
| Opposing player scored four goals | March 12, 1994 - Colin Ward of Western Michigan | | | | | | | |
| Opposing player scored five goals | November 10, 1973 - Tom Ross of Michigan State | | | | | | | |
| Opposing player had four assists | December 2, 2011 – Ludwig Karlsson of Northeastern (0–4–4) | | | | | | | |
| Opposing player had five assists | January 20, 1996 - Kevin Hilton of Michigan (0-5-5) | | | | | | | |
| Opposing player had four points | December 8, 2018 - Chase Berger (1-3-4) and Evan Barratt (1-3-4) of Penn State | | | | | | | |
| Opposing player had five points | January 27, 2001 - Jeff Hamilton of Yale (2-3-5) | | | | | | | |
| Opposing player had six points | January 11, 1994 - John Gruden of Ferris State (4-3-7) | | | | | | | |
| Opposing player had seven points | January 11, 1994 – John Gruden of Ferris State (4–3–7) | | | | | | | |
| Opposing goalie made 35+ saves | January22, 2021 – Strauss Mann of Michigan, 35 saves (UM, 3–1) | | | | | | | |
| Opposing goalie made 40+ saves | December 20, 2020 – Drew DeRidder of Michigan State, 42 saves (MSU, 4–3 0T) | | | | | | | |
| Opposing goalie made 50+ saves | March 6, 2015 – Steve Mastalerz of UMass, 75 saves (4–3 ND loss) | | | | | | | |
| Notre Dame had a penalty shot | March 29, 2019 Cal Burke (saved vs. Clarkson in NCAA Northeast Region Semifinal) January 21, 2017 - Joe Wegwerth (saved vs. New Hampshire) | | | | | | | |
| Notre Dame scored on a penalty shot | December 6, 2013 - Jeff Costello (vs. UMass) March 16, 2013 - Bryan Rust (vs. Bowling Green) | | | | | | | |
| Opponent had a penalty shot | January 5, 2020 Ethen Frank, Western Michigan (saved by Cale Morris, 4-1 win) January 3, 2020 Jason Polin, Western Michigan (saved by Cale Morris, 1-1 tie) February 3, 2018 - Andrew Strurtz, Penn State (saved by Cale Morris in OT in 2-2 tie) January 19, 2018 - Trent Frederic, Wisconsin (scored on Cale Morris, 4-2 ND win) March 10, 2017 - Shane Kavanagh, Providence (vs. Cal Petersen, missed wide, 5-0 ND win) January 29, 2016 - Colin White, Boston College (saved by Cal Petersen, 4-0 ND loss) January 22, 2016 - Ara Nazarian, New Hampshire (scored on Cal Petersen, 5-1 ND win) December 10, 2015 - Colin White, Boston College (saved by Cal Petersen, 4-3 ND win) | | | | | | | |

Y @NDHockey ■ NotreDameHockey ■ @ND_Hockey

UND.COM



2020-21 COMBINED STATS

| Date | Opponent | | Score | Att. |
|----------|---------------------|---------|-------|---------|
| * Nov 1 | 3 WISCONSIN | L | 0-2 | 0 |
| * Nov 1 | 4 WISCONSIN | L | 3-5 | 0 |
| * Nov 2 | 7 at #4 Michigan | W | 3-2 | 0 |
| * Nov 2 | 8 at #4 Michigan | W | 2-1 | 0 |
| Dec 0 | 3 #20 ARIZONA STATE | L | 3-6 | 0 |
| Dec 0 | 4 #20 ARIZONA STATE | W | 5-4 | 0 |
| * Dec 1: | 2 #14 OHIO STATE | W | 3-0 | 0 |
| * Dec 1 | 3 #14 OHIO STATE | L | 2-3 | 0 |
| * Dec 1 | 9 MICHIGAN STATE | Tot | 1-1 | 0 |
| * Dec 2 | 0 MICHIGAN STATE | Lot | 3-4 | 0 |
| Jan 09 | ARIZONA STATE | W | 5-4 | 74 |
| Jan 10 |) ARIZONA STATE | L | 3-5 | 0 |
| * Jan 15 | at #1 Minnesota | W | 3-2 | 116 |
| * Jan 16 | | W | 2-1 | 0 |
| * Jan 2 | | L | 1-5 | 136 |
| * Jan 22 | | L | 1-3 | 138 |
| TEAM S | TATISTICS | ND | | OPP |
| | TATISTICS | | | |
| Goals-S | Shot attempts | 40-514 | | 48-429 |
| Shot pc | | .078 | | .112 |
| Goals/G | | 2.5 | | 3.0 |
| Shots/G | Same | 32.1 | | 26.8 |
| POWER | PLAYS | | | |
| Goals-F | Power Plays | 4-38 | | 11-48 |
| Convers | sion Percent | .105 | | .229 |
| Shot At | tempts | 65 | | 71 |
| Shot Pe | • | .062 | | .155 |
| GOAL BI | REAKDOWN | | | |
| Power F | | 4 | | 11 |
| Short-h | , | 1 | | 0 |
| Empty r | | 1 | | 1 |
| Penalty | | 0 | | 0 |
| Unassis | | 3 | | Ö |
| Overtim | | 0 | | 1 |
| Shooto | · - | 0 | | 0 |
| | Penalty | Ő | | 0 |
| PENALT | | · · | | ŭ |
| Number | | 54 | | 47 |
| Minutes | | 141 | | 116 |
| | es/Game | 3.4 | | 2.9 |
| | nutes/Game | 8.8 | | 7.2 |
| | FS (W-L) | 466-409 | | 409-466 |
| | W-L Pct. | .533 | | .467 |
| | OUTS (Made-Att) | 2-2 | | 0-2 |
| 3110010 | JOTO (Made-All) | 2-2 | | 0-2 |

| OMIDINED 2 I VI | ס | | | | | | | | |
|---------------------|----------------|--------|-----------------|------|---------------------|-------|---------------|---------|----|
| Record: | Overal | | Hon | ne | | Away | N | leutral | l |
| ALL GAMES | 7-8-1 | | 3-8- | 1 | | 4-0-0 | | 0-0-0 | |
| CONFERENCE | 5-6-1 | | 1-6- | 1 | | 4-0-0 | | 0-0-0 | |
| NON-CONFERENCE | 2-2-0 | | 2-2- | | | 0-0-0 | | 0-0-0 | |
| | | | | | | | | | |
| ## Player | gp | | a | pts | sh | | pen-min | pp | sh |
| 16 Alex Steeves | 16 | | 6 | 13 | 60 | .117 | 3-6 | 0 | 0 |
| 18 Graham Slaggert | 14 | | 8 | 12 | 21 | .190 | 3-6 | 0 | 0 |
| 15 Michael Graham | 16 | | 8 | 10 | 21 | .095 | 4-8 | 0 | 0 |
| 21 Max Ellis | 16 | | 6 | 9 | 41 | .073 | 3-6 | 1 | 1 |
| 4 Nick Leivermann | 16 | | 7 | 9 | 55 | .036 | 1-2 | 0 | 0 |
| 19 Landon Slaggert | 12 | | 3 | 7 | 20 | .200 | 3-6 | 1 | 0 |
| 24 Spencer Stastney | 16 | | 5 | 7 | 32 | .062 | 1-2 | 0 | 0 |
| 9 Grant Silianoff | 15 | | 2 | 6 | 15 | .267 | 0-0 | 0 | 0 |
| 2 Nate Clurman | 14 | | 2 | 5 | 25 | .120 | 5-10 | 0 | 0 |
| 13 Colin Theisen | 15 | | 2 | 5 | 41 | .073 | 6-34 | 1 | 0 |
| 27 Trevor Janicke | 16 | | 4 | 5 | 23 | .043 | 1-2 | 1 | 0 |
| 25 Solag Bakich | 16 | | 2 | 4 | 23 | .087 | 3-6 | 0 | 0 |
| 20 Jake Pivonka | 16 | | 3 | 4 | 28 | .036 | 3-6 | 0 | 0 |
| 5 Matt Hellickson | 16 | | 2 | 3 | 28 | .036 | 3-6 | 0 | 0 |
| 14 Jesse Lansdell | 15 | | 2 | 3 | 9 | .111 | 1-2 | 0 | 0 |
| 12 Ryder Rolston | 16 | | 2 | 2 | 24 | .000 | 3-17 | 0 | 0 |
| 29 Charlie Raith | 13 | | 1 | 1 | 10 | .000 | 0-0 | 0 | 0 |
| 6 Jake Boltmann | 6 | | 0 | 0 | 4 | .000 | 3-6 | 0 | 0 |
| 10 Cam Burke | 8 | | 0 | 0 | 4 | .000 | 1-2 | 0 | 0 |
| 17 Pierce Crawford | 15 | - | 0 | 0 | 9 | .000 | 1-2 | 0 | 0 |
| 26 Zach Plucinski | 16 | | 0 | 0 | 21 | .000 | 4-8 | 0 | 0 |
| 33 Nick Sanford | 1 | 0 | 0 | 0 | 0 | .000 | 0-0 | 0 | 0 |
| 8 Matt Steeves | 1 | | 0 | 0 | 0 | .000 | 0-0 | 0 | 0 |
| TM TEAM | 9 | | 0 | 0 | 0 | .000 | 2-4 | 0 | 0 |
| Total | 16 | | 65 | 105 | 514 | .078 | 54-141 | 4 | 1 |
| Opponents | 16 | 48 | 85 | 133 | 429 | .112 | 47-116 | 11 | 0 |
| ## Goalie | an | min | ~~ | | 2014 | saves | save% | w-l-t | |
| 30 Ryan Bischel | gp 8 | 420:39 | ga 20 | | aavg 2.85 | 161 | .890 | 3-3-1 | |
| 1 Dylan St. Cyr | 11 | 537:43 | 27 | | 3.01 | 220 | .891 | 4-5-0 | |
| TM EMPTY NET | 9 | 8:04 | 1 | • | J.U I | 0 | .000 | 0-0-0 | |
| Total | 16 | 966:26 | 48 | | 2.98 | 381 | .888 | 7-8-1 | |
| Opponents | 16 | 966:26 | 40 | | 2.48 | 474 | .922 | 8-7-1 | |
| оррононю | .0 | 000.20 | | | | | .022 | 0 | |
| Attendance Summary | | | | N | D | (|) Opponent | | |
| Total | | | | 34 | | | 116 | | |
| Dates/Avg Per Date | | | | 12/2 | 9 | | 4/29 | | |
| Neutral Site #/Avg | | | | 0/ | 0 | | | | |
| | | | | | | | | | |

| Attendance Summary Total Dates/Avg Per Date Neutral Site #/Avg | | | Opponent 116 4/29 | | | |
|--|-----|-----|-------------------------|----|-------|--|
| Goals by Period | 1st | 2nd | 3rd | ОТ | Total | |
| Notre Dame | 11 | 13 | 16 | 0 | 40 | |
| Opponents | 13 | 17 | 17 | 1 | 48 | |
| Shots by Period | 1st | 2nd | 3rd | ОТ | Total | |
| Notre Dame | 168 | 157 | 182 | 7 | 514 | |
| Opponents | 131 | 168 | 128 | 2 | 429 | |
| Saves by Period | 1st | 2nd | 3rd | ОТ | Total | |
| Notre Dame | 118 | 151 | 111 | 1 | 381 | |
| Opponents | 157 | 144 | 166 | 7 | 474 | |



2020-21 LEADERS

| ## | Points | GP | G | Α | Pts | Sh | ## | # | Assists | GP | G | Α | Pts | Sh | |
|---------------|-----------------------------|----------|--------|------------|-----|----|----|-------------|------------------|----|---|----|-----|----|------|
| "" | Alex Steeves | 16 | 7 | 6 | 13 | 60 | 18 | | Graham Slaggert | 14 | 4 | 8 | 12 | 21 | |
| | Graham Slaggert | 14 | 4 | 8 | 12 | 21 | 15 | | Michael Graham | 16 | 2 | 8 | 10 | 21 | |
| 18 | | | | 8 | 10 | 21 | | | | 16 | 2 | 7 | | 55 | |
| 15 | Michael Graham Max Ellis | 16 16 | 2 3 | | | 41 | 4 | | Nick Leivermann | 16 | 7 | | 9 | 60 | |
| 21 | | | | 6 | 9 | | | | Alex Steeves | - | | 6 | 13 | | |
| 4 | Nick Leivermann | 16 | 2 | 7 | 9 | 55 | 21 | | Max Ellis | 16 | 3 | 6 | 9 | 41 | |
| | Landon Slaggert | 12 | 4 | 3 | 7 | 20 | | | Spencer Stastney | 16 | 2 | 5 | 7 | 32 | |
| 24 | Spencer Stastney | 16 | 2 | 5 | 7 | 32 | | | Trevor Janicke | 16 | 1 | 4 | 5 | 23 | |
| 9 | Grant Silianoff | 15 | 4 | 2 | 6 | 15 | 19 | | Landon Slaggert | 12 | 4 | 3 | 7 | 20 | |
| 2 | Nate Clurman | 14 | 3 | 2 | 5 | 25 | 20 | | Jake Pivonka | 16 | 1 | 3 | 4 | 28 | |
| 13 | Colin Theisen | 15 | 3 | 2 | 5 | 41 | 9 | (| Grant Silianoff | 15 | 4 | 2 | 6 | 15 | |
| ## | Goals | GP | G | Α | Pts | Sh | ## | # \$ | Shots | GP | G | Α | Pts | Sh | Sh% |
| 16 | Alex Steeves | 16 | 7 | 6 | 13 | 60 | 16 | 6 / | Alex Steeves | 16 | 7 | 6 | 13 | 60 | .117 |
| 18 | Graham Slaggert | 14 | 4 | 8 | 12 | 21 | 4 | - 1 | Nick Leivermann | 16 | 2 | 7 | 9 | 55 | .036 |
| 19 | Landon Slaggert | 12 | 4 | 3 | 7 | 20 | 21 | | Max Ellis | 16 | 3 | 6 | 9 | 41 | .073 |
| 9 | Grant Silianoff | 15 | 4 | 2 | 6 | 15 | 13 | 3 (| Colin Theisen | 15 | 3 | 2 | 5 | 41 | .073 |
| 21 | Max Ellis | 16 | 3 | 6 | 9 | 41 | _ | | Spencer Stastney | 16 | 2 | 5 | 7 | 32 | .062 |
| 2 | Nate Clurman | 14 | 3 | 2 | 5 | 25 | 20 | | Jake Pivonka | 16 | 1 | 3 | 4 | 28 | .036 |
| 13 | Colin Theisen | 15 | 3 | 2 | 5 | 41 | 5 | | Matt Hellickson | 16 | 1 | 2 | 3 | 28 | .036 |
| _ | Michael Graham | 16 | 2 | 8 | 10 | 21 | 2 | | Nate Clurman | 14 | 3 | 2 | 5 | 25 | .120 |
| 4 | Nick Leivermann | 16 | 2 | 7 | 9 | 55 | | | Ryder Rolston | 16 | 0 | 2 | 2 | 24 | .000 |
| | Spencer Stastney | 16 | 2 | 5 | 7 | 32 | 27 | | Trevor Janicke | 16 | 1 | 4 | 5 | 23 | .043 |
| 24 | Spericer Stastiley | 10 | 2 | 5 | , | 32 | 21 | , | TTEVOI Janiicke | 10 | ' | 4 | 5 | 23 | .043 |
| ## | Power-Play Goals | GP | PP | | | | ## | | Shot Pct. | GP | G | Α | Pts | Sh | Sh% |
| 13 | | 15 | | 1 | | | 9 | | Grant Silianoff | 15 | 4 | 2 | 6 | 15 | .267 |
| 19 | Landon Slaggert | 12 | | 1 | | | 19 | | Landon Slaggert | 12 | 4 | 3 | 7 | 20 | .200 |
| 27 | Trevor Janicke | 16 | | 1 | | | 18 | | Graham Slaggert | 14 | 4 | 8 | 12 | 21 | .190 |
| 21 | Max Ellis | 16 | | 1 | | | 2 | | Nate Clurman | 14 | 3 | 2 | 5 | 25 | .120 |
| | | | | | | | 16 | | Alex Steeves | 16 | 7 | 6 | 13 | 60 | .117 |
| ## | Short-Handed Goals | GP | SH | G | | | 14 | | Jesse Lansdell | 15 | 1 | 2 | 3 | 9 | .111 |
| 21 | Max Ellis | 16 | | 1 | | | 15 | 5 I | Michael Graham | 16 | 2 | 8 | 10 | 21 | .095 |
| | | | | | | | 25 | 5 \$ | Solag Bakich | 16 | 2 | 2 | 4 | 23 | .087 |
| ## | Game-Winning Goals | GP | GW | _ | | | 13 | | Colin Theisen | 15 | 3 | 2 | 5 | 41 | .073 |
| 18 | Graham Slaggert | 14 | | 2 | | | 21 | 1 I | Max Ellis | 16 | 3 | 6 | 9 | 41 | .073 |
| ## | Plus/Minus | GP | 4 | -/- | | | ## | # I | Penalties | GP | Р | en | Min | | |
| 18 | Graham Slaggert | 14 | | -8 | | | 13 | 3 (| Colin Theisen | 15 | | 6 | 34 | | |
| 19 | Landon Slaggert | 12 | | -4 | | | 2 | | Nate Clurman | 14 | | 5 | 10 | | |
| 16 | Alex Steeves | 16 | 4 | -3 | | | 15 | 5 I | Michael Graham | 16 | | 4 | 8 | | |
| 9 | Grant Silianoff | 15 | | -3 | | | _ | | Zach Plucinski | 16 | | 4 | 8 | | |
| 4 | Nick Leivermann | 16 | | -2 | | | | | Ryder Rolston | 16 | | 3 | 17 | | |
| | Spencer Stastney | 16 | | -2 | | | | | Solag Bakich | 16 | | 3 | 6 | | |
| | Max Ellis | 16 | | -2 | | | 21 | | Max Ellis | 16 | | 3 | 6 | | |
| | Charlie Raith | 13 | | -2 | | | 6 | | Jake Boltmann | 6 | | 3 | 6 | | |
| | Michael Graham | 16 | | -1 | | | | | Jake Pivonka | 16 | | 3 | 6 | | |
| 15 | Michael Granam | 10 | 7 | - 1 | | | | | Alex Steeves | 16 | | 3 | 6 | | |
| | | | | | | | 10 | 0 / | Alex Steeves | 10 | | 3 | 0 | | |
| | | | | | | | | | Penalty Minutes | GP | Р | en | Min | | |
| | | | | | | | | | Colin Theisen | 15 | | 6 | 34 | | |
| | | | | | | | | | Ryder Rolston | 16 | | 3 | 17 | | |
| | | | | | | | 2 | | Nate Clurman | 14 | | 5 | 10 | | |
| | | | | | | | | | Zach Plucinski | 16 | | 4 | 8 | | |
| | | | | | | | | | Michael Graham | 16 | | 4 | 8 | | |
| | | | | | | | | | Graham Slaggert | 14 | | 3 | 6 | | |
| | | | | | | | 19 | 9 I | Landon Slaggert | 12 | | 3 | 6 | | |
| | | | | | | | 5 | | Matt Hellickson | 16 | | 3 | 6 | | |
| | | | | | | | 16 | 6 / | Alex Steeves | 16 | | 3 | 6 | | |
| | | | | | | | 20 | 0 . | Jake Pivonka | 16 | | 3 | 6 | | |
| | | | | | | | | | | | | | | | |

y @NDHockey ■ NotreDameHockey @@ND_Hockey



| | 2020-21 RESULTS | | | | | | | | | | | | |
|---|-----------------|-------------------|-----|-------|-------|---------|-------|-------|------|------------------|--|--|--|
| | Date | Opponent | | Score | Shots | Overall | Conf | Time | Att. | Goalie of record | | | |
| * | Nov 13 | WISCONSIN | L | 0-2 | 25/22 | 0-1-0 | 0-1-0 | 2:05 | | Dylan St. Cyr | | | |
| * | Nov 14 | WISCONSIN | L | 3-5 | 32/25 | 0-2-0 | 0-2-0 | 2:10 | | Dylan St. Cyr | | | |
| * | Nov 27 | at #4 Michigan | W | 3-2 | 18/34 | 1-2-0 | 1-2-0 | 2:00 | | Ryan Bischel | | | |
| * | Nov 28 | at #4 Michigan | W | 2-1 | 31/24 | 2-2-0 | 2-2-0 | 2:06 | | Ryan Bischel | | | |
| | Dec 03 | #20 ARIZONA STATE | L | 3-6 | 34/28 | 2-3-0 | 2-2-0 | 1:54 | | Ryan Bischel | | | |
| | Dec 04 | #20 ARIZONA STATE | W | 5-4 | 47/37 | 3-3-0 | 2-2-0 | 2:10 | | Dylan St. Cyr | | | |
| * | Dec 12 | #14 OHIO STATE | W | 3-0 | 28/20 | 4-3-0 | 3-2-0 | 2:02 | | Dylan St. Cyr | | | |
| * | Dec 13 | #14 OHIO STATE | L | 2-3 | 19/21 | 4-4-0 | 3-3-0 | 2:16 | | Dylan St. Cyr | | | |
| * | Dec 19 | MICHIGAN STATE | Tot | 1-1 | 48/20 | 4-4-1 | 3-3-1 | 2:28 | | Ryan Bischel | | | |
| * | Dec 20 | MICHIGAN STATE | Lot | 3-4 | 45/28 | 4-5-1 | 3-4-1 | 2:19 | | Ryan Bischel | | | |
| | Jan 09 | ARIZONA STATE | W | 5-4 | 41/29 | 5-5-1 | 3-4-1 | 2:02 | 74 | Dylan St. Cyr | | | |
| | Jan 10 | ARIZONA STATE | L | 3-5 | 29/28 | 5-6-1 | 3-4-1 | 2:06 | | Ryan Bischel | | | |
| * | Jan 15 | at #1 Minnesota | W | 3-2 | 27/19 | 6-6-1 | 4-4-1 | 01:57 | 116 | Ryan Bischel | | | |
| * | Jan 16 | at #1 Minnesota | W | 2-1 | 24/26 | 7-6-1 | 5-4-1 | 02:06 | | Dylan St. Cyr | | | |
| * | Jan 21 | #8 MICHIGAN | L | 1-5 | 30/33 | 7-7-1 | 5-5-1 | 2:02 | 136 | Dylan St. Cyr | | | |
| * | Jan 22 | #8 MICHIGAN | L | 1-3 | 36/35 | 7-8-1 | 5-6-1 | 2:05 | 138 | Dylan St. Cyr | | | |
| | | | | | | | | | | | | | |

| Team Record | W-L-T | Attendance | Dates | Total | Avg. |
|-------------|-------|------------|-------|-------|------|
| Overall: | 7-8-1 | Total: | 16 | 464 | 29 |
| Conference: | 5-6-1 | Home: | 12 | 348 | 29 |
| Home: | 3-8-1 | Away: | 4 | 116 | 29 |
| Away: | 4-0-0 | Neutral: | 0 | 0 | 0 |
| Neutral: | 0-0-0 | | | | |
| Overtime: | 0-1-1 | | | | |

♥ @NDHockey ■ NotreDameHockey © @ND_Hockey



2020-21 INDIVIDUAL GAME-BY-GAME

| | | | | 1 | 2 | 4 | 5 | 6 | 8 | 9 | 10 | 12 | 13 | 14 |
|----------|--------|-------|---|--------------|------------|------------|-------------|------------|------------|-------------|-----------|------------|--------------|-------------|
| Opponent | Date | Score | | CYR, DYLAN S | CLURMAN,NA | LEIVERMANN | HELLICKSON, | BOLTMANN,J | STEEVES,MA | SILIANOFF,G | BURKE,CAM | ROLSTON,RY | THEISEN, COL | LANSDELL,JE |
| UW | Nov 13 | 0-2 | L | 0 - 0 - 0 | 0 - 0 - 0 | 0 - 0 - 0 | 0 - 0 - 0 | DNP | 0 - 0 - 0 | 0 - 0 - 0 | 0 - 0 - 0 | 0 - 0 - 0 | 0 - 0 - 0 | 0 - 0 - 0 |
| UW | Nov 14 | 3-5 | L | 0 - 0 - 0 | 0 - 0 - 0 | 0 - 0 - 0 | 0 - 1 - 1 | DNP | DNP | 0 - 0 - 0 | 0 - 0 - 0 | 0 - 0 - 0 | 3 - 0 - 3 | 0 - 0 - 0 |
| at MICH | Nov 27 | 3-2 | W | DNP | 1 - 0 - 1 | 1 - 0 - 1 | 0 - 0 - 0 | DNP | DNP | 1 - 0 - 1 | DNP | 0 - 0 - 0 | 0 - 0 - 0 | 0 - 0 - 0 |
| at MICH | Nov 28 | 2-1 | W | DNP | 0 - 1 - 1 | 0 - 0 - 0 | 0 - 0 - 0 | DNP | DNP | 0 - 0 - 0 | DNP | 0 - 0 - 0 | 0 - 1 - 1 | 0 - 0 - 0 |
| ASU | Dec 03 | 3-6 | L | 0 - 0 - 0 | 1 - 0 - 1 | 0 - 2 - 2 | 0 - 1 - 1 | DNP | DNP | 0 - 0 - 0 | DNP | 0 - 0 - 0 | 0 - 0 - 0 | 0 - 0 - 0 |
| ASU | Dec 04 | 5-4 | W | 0 - 0 - 0 | 0 - 1 - 1 | 1 - 0 - 1 | 0 - 0 - 0 | DNP | DNP | 0 - 0 - 0 | 0 - 0 - 0 | 0 - 0 - 0 | 0 - 0 - 0 | DNP |
| OSU | Dec 12 | 3-0 | W | 0 - 0 - 0 | 0 - 0 - 0 | 0 - 1 - 1 | 0 - 0 - 0 | DNP | DNP | 0 - 0 - 0 | 0 - 0 - 0 | 0 - 1 - 1 | 0 - 0 - 0 | 0 - 0 - 0 |
| OSU | Dec 13 | 2-3 | L | 0 - 0 - 0 | 1 - 0 - 1 | 0 - 1 - 1 | 0 - 0 - 0 | DNP | DNP | 0 - 1 - 1 | 0 - 0 - 0 | 0 - 0 - 0 | 0 - 0 - 0 | 0 - 1 - 1 |
| MSU | Dec 19 | 1-1 | t | DNP | 0 - 0 - 0 | 0 - 1 - 1 | 0 - 0 - 0 | DNP | DNP | 0 - 0 - 0 | 0 - 0 - 0 | 0 - 0 - 0 | 0 - 0 - 0 | 0 - 0 - 0 |
| MSU | Dec 20 | 3-4 | L | DNP | 0 - 0 - 0 | 0 - 0 - 0 | 0 - 0 - 0 | DNP | DNP | 1 - 0 - 1 | 0 - 0 - 0 | 0 - 0 - 0 | 0 - 0 - 0 | 0 - 1 - 1 |
| ASU | Jan 09 | 5-4 | W | 0 - 0 - 0 | DNP | 0 - 0 - 0 | 0 - 0 - 0 | 0 - 0 - 0 | DNP | 2 - 0 - 2 | DNP | 0 - 1 - 1 | 0 - 0 - 0 | 1 - 0 - 1 |
| ASU | Jan 10 | 3-5 | L | DNP | DNP | 0 - 1 - 1 | 0 - 0 - 0 | 0 - 0 - 0 | DNP | 0 - 1 - 1 | DNP | 0 - 0 - 0 | 0 - 0 - 0 | 0 - 0 - 0 |
| at MINN | Jan 15 | 3-2 | W | 0 - 0 - 0 | 0 - 0 - 0 | 0 - 1 - 1 | 0 - 0 - 0 | 0 - 0 - 0 | DNP | 0 - 0 - 0 | DNP | 0 - 0 - 0 | DNP | 0 - 0 - 0 |
| at MINN | Jan 16 | 2-1 | W | 0 - 0 - 0 | 0 - 0 - 0 | 0 - 0 - 0 | 0 - 0 - 0 | 0 - 0 - 0 | DNP | 0 - 0 - 0 | DNP | 0 - 0 - 0 | 0 - 0 - 0 | 0 - 0 - 0 |
| MICH | Jan 21 | 1-5 | L | 0 - 0 - 0 | 0 - 0 - 0 | 0 - 0 - 0 | 1 - 0 - 1 | 0 - 0 - 0 | DNP | 0 - 0 - 0 | DNP | 0 - 0 - 0 | 0 - 1 - 1 | 0 - 0 - 0 |
| MICH | Jan 22 | 1-3 | L | 0 - 0 - 0 | 0 - 0 - 0 | 0 - 0 - 0 | 0 - 0 - 0 | 0 - 0 - 0 | DNP | DNP | 0 - 0 - 0 | 0 - 0 - 0 | 0 - 0 - 0 | 0 - 0 - 0 |
| | | | | | | | | | | | | | | |

| | | | 15 | 16 | 17 | 18 | 19 | 20 | 21 | 24 | 25 | 26 | 27 |
|----------|--------|-------|------------|------------|-----------|------------|------------|--------------|-----------|------------|------------|-------------|-------------|
| Opponent | Date | Score | GRAHAM,MIC | STEEVES,AL | CRAWFORD, | SLAGGERT,G | SLAGGERT,L | PIVONKA, JAK | ELLIS,MAX | STASTNEY,S | BAKICH,SOL | PLUCINSKI,Z | JANICKE,TRE |
| UW | Nov 13 | 0-2 L | 0 - 0 - 0 | 0 - 0 - 0 | 0 - 0 - 0 | DNP | 0 - 0 - 0 | 0 - 0 - 0 | 0 - 0 - 0 | 0 - 0 - 0 | 0 - 0 - 0 | 0 - 0 - 0 | 0 - 0 - 0 |
| UW | Nov 14 | 3-5 L | 0 - 1 - 1 | 0 - 3 - 3 | 0 - 0 - 0 | DNP | 0 - 0 - 0 | 0 - 0 - 0 | 0 - 0 - 0 | 0 - 1 - 1 | 0 - 0 - 0 | 0 - 0 - 0 | 0 - 0 - 0 |
| at MICH | Nov 27 | 3-2 W | 0 - 1 - 1 | 0 - 1 - 1 | 0 - 0 - 0 | 0 - 1 - 1 | 0 - 1 - 1 | 0 - 0 - 0 | 0 - 1 - 1 | 0 - 0 - 0 | 0 - 0 - 0 | 0 - 0 - 0 | 0 - 0 - 0 |
| at MICH | Nov 28 | 2-1 W | 0 - 1 - 1 | 1 - 0 - 1 | 0 - 0 - 0 | 0 - 1 - 1 | 0 - 0 - 0 | 0 - 0 - 0 | 0 - 0 - 0 | 1 - 0 - 1 | 0 - 0 - 0 | 0 - 0 - 0 | 0 - 0 - 0 |
| ASU | Dec 03 | 3-6 L | 0 - 0 - 0 | 0 - 0 - 0 | 0 - 0 - 0 | 1 - 0 - 1 | 0 - 1 - 1 | 0 - 1 - 1 | 0 - 1 - 1 | 0 - 0 - 0 | 0 - 0 - 0 | 0 - 0 - 0 | 1 - 0 - 1 |
| ASU | Dec 04 | 5-4 W | 0 - 0 - 0 | 1 - 0 - 1 | 0 - 0 - 0 | 0 - 0 - 0 | 1 - 0 - 1 | 1 - 1 - 2 | 0 - 2 - 2 | 0 - 1 - 1 | 1 - 0 - 1 | 0 - 0 - 0 | 0 - 1 - 1 |
| OSU | Dec 12 | 3-0 W | 1 - 0 - 1 | 1 - 0 - 1 | 0 - 0 - 0 | 1 - 1 - 2 | DNP | 0 - 0 - 0 | 0 - 0 - 0 | 0 - 0 - 0 | 0 - 0 - 0 | 0 - 0 - 0 | 0 - 1 - 1 |
| OSU | Dec 13 | 2-3 L | 0 - 0 - 0 | 1 - 0 - 1 | 0 - 0 - 0 | 0 - 1 - 1 | DNP | 0 - 0 - 0 | 0 - 0 - 0 | 0 - 0 - 0 | 0 - 0 - 0 | 0 - 0 - 0 | 0 - 0 - 0 |
| MSU | Dec 19 | 1-1 t | 0 - 0 - 0 | 1 - 0 - 1 | 0 - 0 - 0 | 0 - 1 - 1 | DNP | 0 - 0 - 0 | 0 - 0 - 0 | 0 - 0 - 0 | 0 - 0 - 0 | 0 - 0 - 0 | 0 - 0 - 0 |
| MSU | Dec 20 | 3-4 L | 1 - 1 - 2 | 0 - 1 - 1 | 0 - 0 - 0 | 1 - 0 - 1 | DNP | 0 - 0 - 0 | 0 - 0 - 0 | 0 - 1 - 1 | 0 - 0 - 0 | 0 - 0 - 0 | 0 - 1 - 1 |
| ASU | Jan 09 | 5-4 W | 0 - 1 - 1 | 0 - 1 - 1 | 0 - 0 - 0 | 0 - 0 - 0 | 2 - 0 - 2 | 0 - 0 - 0 | 0 - 2 - 2 | 0 - 0 - 0 | 0 - 1 - 1 | 0 - 0 - 0 | 0 - 0 - 0 |
| ASU | Jan 10 | 3-5 L | 0 - 1 - 1 | 0 - 0 - 0 | 0 - 0 - 0 | 0 - 0 - 0 | 0 - 0 - 0 | 0 - 1 - 1 | 2 - 0 - 2 | 1 - 0 - 1 | 0 - 1 - 1 | 0 - 0 - 0 | 0 - 0 - 0 |
| at MINN | Jan 15 | 3-2 W | 0 - 0 - 0 | 1 - 0 - 1 | 0 - 0 - 0 | 1 - 2 - 3 | 1 - 1 - 2 | 0 - 0 - 0 | 0 - 0 - 0 | 0 - 0 - 0 | 0 - 0 - 0 | 0 - 0 - 0 | 0 - 0 - 0 |
| at MINN | Jan 16 | 2-1 W | 0 - 1 - 1 | 0 - 0 - 0 | DNP | 0 - 0 - 0 | 0 - 0 - 0 | 0 - 0 - 0 | 1 - 0 - 1 | 0 - 1 - 1 | 1 - 0 - 1 | 0 - 0 - 0 | 0 - 1 - 1 |
| MICH | Jan 21 | 1-5 L | 0 - 1 - 1 | 0 - 0 - 0 | 0 - 0 - 0 | 0 - 0 - 0 | 0 - 0 - 0 | 0 - 0 - 0 | 0 - 0 - 0 | 0 - 0 - 0 | 0 - 0 - 0 | 0 - 0 - 0 | 0 - 0 - 0 |
| MICH | Jan 22 | 1-3 L | 0 - 0 - 0 | 1 - 0 - 1 | 0 - 0 - 0 | 0 - 1 - 1 | 0 - 0 - 0 | 0 - 0 - 0 | 0 - 0 - 0 | 0 - 1 - 1 | 0 - 0 - 0 | 0 - 0 - 0 | 0 - 0 - 0 |

| | | | | 29 | 30 | 33 |
|----------|--------|-------|---|--------------|-------------|------------|
| Opponent | Date | Score | | RAITH, CHARL | BISCHEL,RYA | SANFORD,NI |
| UW | Nov 13 | 0-2 | L | DNP | DNP | DNP |
| UW | Nov 14 | 3-5 | L | 0 - 0 - 0 | 0 - 0 - 0 | DNP |
| at MICH | Nov 27 | 3-2 | W | 0 - 0 - 0 | 0 - 0 - 0 | DNP |
| at MICH | Nov 28 | 2-1 | W | 0 - 0 - 0 | 0 - 0 - 0 | DNP |
| ASU | Dec 03 | 3-6 | L | 0 - 0 - 0 | 0 - 0 - 0 | DNP |
| ASU | Dec 04 | 5-4 | W | 0 - 0 - 0 | DNP | DNP |
| OSU | Dec 12 | 3-0 | W | 0 - 0 - 0 | DNP | DNP |
| OSU | Dec 13 | 2-3 | L | 0 - 0 - 0 | DNP | DNP |
| MSU | Dec 19 | 1-1 | t | 0 - 0 - 0 | 0 - 0 - 0 | DNP |
| MSU | Dec 20 | 3-4 | L | 0 - 1 - 1 | 0 - 0 - 0 | DNP |
| ASU | Jan 09 | 5-4 | W | 0 - 0 - 0 | DNP | DNP |
| ASU | Jan 10 | 3-5 | L | 0 - 0 - 0 | 0 - 0 - 0 | DNP |
| at MINN | Jan 15 | 3-2 | W | 0 - 0 - 0 | 0 - 0 - 0 | 0 - 0 - 0 |
| at MINN | Jan 16 | 2-1 | W | 0 - 0 - 0 | DNP | DNP |
| MICH | Jan 21 | 1-5 | L | DNP | DNP | DNP |
| MICH | Jan 22 | 1-3 | L | DNP | DNP | DNP |

♥ @NDHockey □ @ND_Hockey □ @ND_Hockey UND.COM



2020-21 GAME-BY-GAME COMPARISON

| | | | | Shots | | Pena | alties | Po | Power Play | | | | |
|--------|----------------|-------|---------|---------|-----------|---------|--------|----------|------------|-------|--|--|--|
| Date | Opponent | Score | Goals | Assists | Shots | Pen-Min | Pen-l | Min G-Ch | | G-Ch | | | |
| Nov 13 | WISCONSIN | 0-2 | 0/2 | 0 / 4 | 25 / 22 | 2-4 | / 2-4 | 1 0-2 | 1 | 1-2 | | | |
| Nov 14 | WISCONSIN | 3-5 | 3/5 | 6/8 | 32 / 25 | 6-23 | / 4-8 | 3 1-2 | / | 1-4 | | | |
| Nov 27 | at Michigan | 3-2 | 3/2 | 5/2 | 18 / 34 | 1-2 | / 0-0 | 0-0 | 1 | 0-1 | | | |
| Nov 28 | at Michigan | 2-1 | 2/1 | 4/2 | 31 / 24 | 3-6 | / 2-4 | 1 0-2 | 1 | 0-3 | | | |
| Dec 03 | ARIZONA STATE | 3-6 | 3/6 | 6 / 10 | 34 / 28 | 1-2 | / 1-2 | 2 1-1 | 1 | 0-1 | | | |
| Dec 04 | ARIZONA STATE | 5-4 | 5/4 | 6/8 | 47 / 37 | 4-8 | / 1-2 | 2 0-1 | 1 | 1-4 | | | |
| Dec 12 | OHIO STATE | 3-0 | 3/0 | 4/0 | 28 / 20 | 3-6 | / 3-6 | 6 0-3 | 1 | 0-3 | | | |
| Dec 13 | OHIO STATE | 2-3 | 2/3 | 4/6 | 19 / 21 | 7-25 | / 5-1 | 0 0-5 | 1 | 3-8 | | | |
| Dec 19 | MICHIGAN STATE | 1-1 | 1/1 | 2/2 | 48 / 20 | 4-8 | / 6-2 | 3 0-4 | 1 | 0-2 | | | |
| Dec 20 | MICHIGAN STATE | 3-4 | 3/4 | 6/7 | 45 / 28 | 3-6 | / 6-2 | 3 0-4 | 1 | 0-2 | | | |
| Jan 09 | ARIZONA STATE | 5-4 | 5/4 | 6/8 | 41 / 29 | 3-6 | / 5-1 | 0 0-4 | 1 | 2-2 | | | |
| Jan 10 | ARIZONA STATE | 3-5 | 3/5 | 5/8 | 29 / 28 | 5-21 | / 1-2 | 2 0-1 | 1 | 2-6 | | | |
| Jan 15 | at Minnesota | 3-2 | 3/2 | 4/3 | 27 / 19 | 2-4 | / 1-2 | 2 1-1 | 1 | 0-2 | | | |
| Jan 16 | at Minnesota | 2-1 | 2/1 | 3/2 | 24 / 26 | 6-12 | / 5-1 | 0 1-4 | 1 | 0-5 | | | |
| Jan 21 | MICHIGAN | 1-5 | 1/5 | 2/9 | 30 / 33 | 2-4 | / 3-6 | 6 0-3 | 1 | 1-2 | | | |
| Jan 22 | MICHIGAN | 1-3 | 1/3 | 2/6 | 36 / 35 | 2-4 | / 2-4 | 4 0-1 | 1 | 0-1 | | | |
| Totals | | 40-48 | 40 / 48 | 65 / 85 | 514 / 429 | 54-141 | / 47-1 | 16 4-38 | 1 | 11-48 | | | |

Note: Game totals are displayed in the format TEAM/OPPONENT for each category



| | | | | Solag Bakich | | Solag Bakich | | | | | | | | | | Jes | sse Lansd | ell | | | | | |
|--|--|---|---|--|---|--|----------------------|-----------------------------------|---|--|--|--|--|--|---|---|--|---|--|---|---|---|-------------------------------------|
| Season | GP | G / | | | Shot% | Pen-Min | +/- | PPG | SHG | GWG BIk | Season | GP | G | A | Points | Shots | Shot% | Pen-Min | +/- | PPG | SHG | GWG | Blk |
| 2019 2020 | 10 16 | 2 : | | 1 3 4 23 | .333 | 1-2 3-6 | +2 -2 | 0 | 0 | 0 - 0 3 | 2019 2020 | 37 15 | 1 | 6 | 3 | 26 9 | .038 | 13-37 1-2 | -2 -4 | 0 | 0 | 0 | 23 |
| TOTAL | 26 | 3 : | 2 - | 5 26 | .115 | 4-8 | 0 | 0 | 0 | 0 3 | TOTAL | 52 | 2 | 8 | 10 | 35 | .057 | 14-39 | -6 ¬ | 0 | 0 | 1 | 31 |
| | 0.0 | | _ | | lyan Bisch | | J , | | 0110 | 0W0 BII | _ | | | | | | k Leiverma | | ا | | | | |
| Season 2019 | GP 7 | G / | 1 | 1 - | Shot% | Pen-Min 0-0 | +/- 0 | PPG 0 | SHG 0 | GWG BIk | Season 2018 | GP 23 | <u>G</u> | 1 | Points 2 | Shots 14 | .071 | Pen-Min 0-0 | +/- -1 | PPG 0 | SHG 0 | GWG 0 | 12 |
| 2020 TOTAL | 8 15 | 0 (| | 0 - 1 - | - : | 0-0 0-0 | 0 | 0 | 0 | 0 - 0 - | 2019 2020 | 32 16 | 5 2 | 7 7 | 12 9 | 74 55 | .068 .036 | 5-10 1-2 | -1 +2 | 2 0 | 0 | 0 1 | 32 27 |
| Goalie | GP-GS | Min | | | Saves S | Save% W | L | т | Sho | PPG SHG | TOTAL | 71 | 8 | 15 | 23 | 143 | .056 | 6-12 | 0 | 2 | 0 | 1 | 71 |
| 2019 2020 | 7-4 8-7 | | 5:02 12 0:39 20 | 0 2.85 | 130 161 | .915 3 .890 3 | 1 | 0 1 | 0.0 | 3 0 2 0 5 0 | | | | | | Ja | ike Pivonk | | | | | | |
| TOTAL | 15-11 | 70 | 5:41 3 | | 291 | .901 6 | 4 | 1 | 0.0 | 5 0 | Season 2018 | GP 40 | G 2 | A 8 | Points 10 | Shots 59 | .034 | Pen-Min 7-25 | +/- | PPG 0 | SHG 0 | GWG 2 | Blk 25 |
| | | | | | Brady Bjo | | _ | | | | 2019 2020 | 35 16 | 4 1 | 7 | 11 4 | 50 28 | .080 .036 | 7-14 3-6 | +7 -9 | 0 | 0 | 0 | 34 8 |
| _ | | | _ L | | ke Boltma | | ⊥ | | | | TOTAL | 91 | 7 | 18 | 25 | 137 | .051 | 17-45 | -1 | 0 | 0 | 2 | 67 |
| Season 2020 | GP 6 | | 0 | 0 4 | .000 | Pen-Min 3-6 | +/- -1 | PPG 0 | SHG 0 | GWG Blk 0 4 | | | | | | | ch Plucins | | | | | | |
| TOTAL | 6 | 0 (| 0 _ | 0 4 | .000 | 3-6 | -1 | 0 | 0 | 0 4 | Season 2020 | GP 16 | G 0 | A | Points 0 | Shots 21 | .000 | Pen-Min 4-8 | +/- -3 | PPG 0 | SHG 0 | GWG 0 | 8 8 8 |
| | | | L | | Cam Burk | | _ | | | | TOTAL | 16 | 0 | 0 | 0 | 21 | .000 | 4-8 | -3 | 0 | 0 | 0 | 8 |
| Season 2018 | GP 32 | G / | 1 | 5 31 | .129 | Pen-Min 6-23 | +/- -3 | PPG 0 | SHG 0 | GWG Blk 1 8 | | | | | _ | CI | narlie Raitl | | 7 | | | | |
| 2019 2020 | 36 8 | | 0 | 3 32 0 4 | .062 .000 | 6-23 1-2 | -3 -3 | 0 | 0 | 1 13 0 1 | Season | GP | G | Α | Points | Shots | Shot% | Pen-Min | - +/- | PPG | SHG | GWG | Blk |
| TOTAL | 76 | 6 | 2 | 8 67 | .090 | 13-48 | -9 | 0 | 0 | 2 22 | 2019 | 36 | 2 | 1 | 3 | 26 | .077 | 4-19 | +5 | 0 | 0 | 1 | 26 |
| | | | | N | ate Clurm | nan | | | | | 2020 TOTAL | 13 49 | 0 2 | 1 2 | 1 4 | 10 | .000 | 0-0 4-19 | +2 +7 | 0 | 0 | 0 1 | 9 35 |
| Season 2018 | GP 39 | | A Point | s Shots 3 29 | Shot% .000 | Pen-Min 4-8 | +/- | PPG 0 | SHG | GWG Blk 0 25 | | | | | | Ry | der Rolsto | n | | | | | |
| 2019 2020 | 37 14 | 0 ! | 9 | 9 65 5 25 | .000 | 5-10 5-10 | +8 | Ŏ O | 0 | 0 65 0 14 | Season | GP | G | Α | Points | Shots | Shot% | Pen-Min | +/- | PPG 0 | SHG | GWG | Blk |
| TOTAL | 90 | 3 1 | | | .025 | 14-28 | +11 | 0 | 0 | 0 104 | 2020 TOTAL | 16 16 | 0 | 2 | 2 2 | 24 24 | .000 | 3-17 3-17 | 0 | ő | 0 | 0 | 3 |
| | | | | Pie | erce Craw | ford | | | | | | | | | | Ni | ck Sanford | d | | | | | |
| Season 2017 | GP 8 | | A Point | Shots 0 2 | .000 | Pen-Min 2-4 | +/- -1 | PPG 0 | SHG 0 | GWG Blk 0 3 | Season | GP 1 | G | A | Points 0 | Shots | Shot% | Pen-Min 0-0 | +/- | PPG 0 | SHG 0 | | Blk |
| 2018 2019 | 34 37 | 2 | 3 | 5 19 3 36 | .105 | 1-2 8-16 | -3 -5 | 0 | 1 | 1 5 1 9 | 2020 TOTAL | 1 | 0 | 0 | 0 | - : | | 0-0 | 0 | 0 | 0 | 0 | - |
| 2020 TOTAL | 15 94 | 0 | 0 | 0 9 8 66 | .000 | 1-2 12-24 | -1 -10 | 0 | 0 | 0 5 2 22 | | | | | | Gra | ant Siliano | ff | | | | | |
| | | | | | ylan St. C | | 7 | | | | Season | GP | G | Α | Points | Shots | Shot% | Pen-Min | +/- | PPG 0 | SHG | GWG | |
| Season | GP | G / | A Point | | Shot% | Pen-Min | +/- | PPG | SHG | GWG BIk | 2020 TOTAL | 15 15 | 4 4 | 2 | 6 6 | 15 15 | .267 .267 | 0-0 0-0 | +3 +3 | 0 | 0 0 | 1 | 4 |
| 2017 2018 | 5 6 | | | 0 - 0 - | : | 0-0 0-0 | 0 | 0 | 0 | 0 - 0 - | | | | | | Gral | ham Slagg | ert | | | | | |
| 2020 TOTAL | 11 22 | 0 (| 0 | 0 - | - | 0-0 0-0 | 0 | 0 | 0 | 0 - | Season 2018 | GP | G | A | Points 9 | Shots | Shot% | Pen-Min 9-18 | +/- | PPG 0 | SHG 1 | | |
| Goalie | GP-GS | Min | utes G/ | A GAAvg | Saves S | Save% W | L | т | Sho | PPG SHG | 2019 | 40 37 | 3 5 | 6 5 | 10 | 46 43 | .065 .116 | 4-8 | -1 -5 | 0 | Ó | 0 1 | 20 24 |
| 2017 2018 | 5-4 6-5 | | 5:11 1: 6:57 1: | | 133 157 | .917 1 .935 4 | 2 | 1 | 1.0 1.0 | 1 0 5 0 | | | | | | | don Slagg | | | | | | |
| 2020 TOTAL | 11-9 22-18 | | 7:43 2° 9:51 5 | | 220 510 | .891 4 .911 9 | 5 8 | 0 1 | 1.0 3.0 | 9 0 15 0 | Season 2020 | GP 12 | <u>G</u> | <u>А</u> 3 | Points 7 | Shots 20 | .200 | Pen-Min 3-6 | +/- | PPG 1 | SHG 0 | 0 | 9 9 |
| | | | _ | | | | _ | | | | TOTAL | 12 | 4 | 3 | 7 | 20 | .200 | 3-6 | +4 | 1 | 0 | 0 | 9 |
| | | | | | Max Ellis | | | | | | | | | | | | ncer Stastı | | | | | | |
| Season 2019 | GP 8 | 1 | A Point 0 | 1 11 | .091 | Pen-Min 2-4 | +/- -1 | PPG 0 | SHG 0 | 1 3 | Season 2018 | GP 39 | <u>G</u> | <u>А</u> 3 | Points 4 | Shots 30 | .033 | Pen-Min 4-8 | +/- | PPG 0 | SHG 0 | GWG 0 | |
| 2020 TOTAL | 16 24 | | | 9 41 0 52 | .073 .077 | 3-6 5-10 | +2 +1 | 1 | 1 1 | 1 6 2 9 | 2019 2020 | 36 16 | 3 2 | 17 5 | 20 7 | 45 32 | .067 .062 | 3-17 1-2 | +4 +2 | 0 | 0 | 1 0 | 37 55 23 |
| | | | | Mi | chael Gra | ham | | | | | TOTAL | 91 | 6 | 25 | 31 | 107 | .056 | 8-27 | +7 | 0 | 0 | 1 | 115 |
| | | | | | Ob -40/ | Pen-Min | +/- | PPG | SHG | GWG BIk | _ | | | | | | ex Steeves | | ا | | | | |
| Season | GP | G | A Point | | Shot% | | +3 | 8 | 0 | 1 12 | <u>Season</u> 2018 | GP | <u>G</u> 7 | A | Points | Shots | Shot% | Pen-Min | +/- | PPG | SHG | | |
| 2018 2019 | 39 30 | 12 1 4 1 | 0 2 6 2 | 2 69 0 50 | .174 .080 | 6-12 3-6 | -2 | 1 | 0 | 0 12 | | 39 | | | 9 | 78 | .090 | 5-10 | -1 | 0 | 0 | 0 | 12 |
| 2018 | 39 30 16 | 12 1 4 1 | 0 2 6 2 8 1 | 2 69 | .174 | | -2 +1 +2 | 1 0 9 | 0 | 0 8 | 2019 2020 | 36 16 | 11 7 | 17 6 | 28 13 | 116 60 | .095 .117 | 5-10 3-6 | +6 +3 | 3 | 0 | 2 | 12 4 8 |
| 2018 2019 2020 | 39 30 16 | 12 1 4 1 2 | 0 2 6 2 8 1 | 22 69 0 50 0 21 62 140 | .174 .080 .095 | 3-6 4-8 13-26 | -2 +1 | Ö | 0 | 0 8 | 2019 | 36 | 11 | 17 | 28 | 116 60 254 | .095 .117 .098 | 5-10 3-6 13-26 | +6 | 3 | 0 | 2 | 4 8 24 |
| 2018 2019 2020 TOTAL | 39 30 16 85 | 12 1 4 1 2 18 3 | 0 2 6 2 8 1 4 5 | 22 69 20 50 0 21 32 140 Mats Shots | .174 .080 .095 .129 att Hellick | 3-6 4-8 13-26 son | -2 +1 +2 | 0 9 PPG | 0 0 SHG | 0 8 1 32 GWG Bik | 2019 2020 TOTAL | 36 16 91 | 11 7 25 | 17 6 25 | 28 13 50 | 116 60 254 | .095 .117 .098 att Steeve | 5-10 3-6 13-26 | +6 +3 +8 | 3 0 3 | 0 0 0 | 2 1 3 | 24 |
| 2018 2019 2020 TOTAL Season 2017 2018 | 39 30 16 85 GP 40 40 | 12 1 4 1 2 3 18 3 | 0 2 6 2 8 1 4 5 A Point 9 1 2 1 | 22 69 20 50 0 21 22 140 Ma ts Shots 2 49 6 59 | .174 .080 .095 .129 att Hellick Shot% .061 .068 | 3-6 4-8 13-26 (son Pen-Min 6-12 8-16 | -2 +1 +2 | 9 PPG 3 2 | 0 0 SHG 0 0 | 0 8 1 32 GWG BIK 1 28 1 55 | 2019 2020 TOTAL <u>Season</u> 2017 | 36 16 91 GP | 11 7 25 G | 17 6 25 A | 28 13 50 Points | 116 60 254 Ma Shots | .095 .117 .098 att Steeves Shot% | 5-10 3-6 13-26 S Pen-Min 5-10 | +6 +3 +8 -2 | 3 0 3 PPG | 0 0 0 8 HG | 2 1 3 GWG | 24 Blk 3 |
| 2018 2019 2020 TOTAL Season 2017 2018 2019 2020 | 39 30 16 85 GP 40 40 37 16 | 12 11 4 11 2 18 3 18 3 15 1 1 1 1 1 1 1 1 1 1 1 1 1 1 1 1 1 | 0 2 6 2 8 1 4 5 5 | 22 69 00 50 0 21 12 140 Ma ts Shots 2 49 6 59 6 43 3 28 | .174 .080 .095 .129 att Hellick Shot% .061 .068 .116 | 3-6 4-8 13-26 (SSON) Pen-Min 6-12 8-16 8-16 3-6 | -2 +1 +2 | 9 PPG 3 2 2 0 | SHG 0 0 0 0 | 0 8 1 32 GWG BIK 1 28 1 55 3 81 0 18 | 2019 2020 TOTAL Season 2017 2018 2019 | 36 16 91 GP 13 34 29 | 11 7 25 G 1 3 | 17 6 25 A 0 3 3 | 28 13 50 Points | 116 60 254 Ma | .095 .117 .098 att Steeve | 5-10 3-6 13-26 S Pen-Min 5-10 5-10 3-6 | +6 +3 +8 | 3 0 3 PPG 0 0 | 0 0 0 SHG 0 0 | 2 1 3 GWG 0 1 0 | 24 Blk 3 6 7 |
| 2018 2019 2020 TOTAL Season 2017 2018 2019 | 39 30 16 85 GP 40 40 37 16 | 12 11 4 11 2 18 3 18 3 19 4 11 5 1 | 0 2 6 2 8 1 4 5 5 | 22 69 10 50 10 21 12 140 Mi ts Shots 2 49 6 59 6 43 3 28 77 179 | .174 .080 .095 .129 att Hellick Shot% .061 .068 .116 .036 .073 | 3-6 4-8 13-26 (SOO) Pen-Min 6-12 8-16 8-16 3-6 25-50 | -2 +1 +2 | 9 PPG 3 2 2 | 0 0 SHG 0 0 | 0 8 1 32 GWG BIK 1 28 1 55 3 81 | 2019 2020 TOTAL <u>Season</u> 2017 2018 | 36 16 91 GP 13 34 | 11 7 25 G 1 3 | 17 6 25 A 0 3 | 28 13 50 Points | 116 60 254 Ma Shots 14 32 | .095 .117 .098 att Steeves Shot% .071 .094 | 5-10 3-6 13-26 S Pen-Min 5-10 5-10 | +6 +3 +8 | 9 9 9 9 9 9 0 0 | 0 0 0 SHG | 2 1 3 GWG 0 1 | 24 Blk 3 6 |
| 2018 2019 2020 TOTAL Season 2017 2018 2019 2020 TOTAL | 39 30 16 85 GP 40 40 37 16 133 | 12 1: 4 1: 2 1: 18 3: 3: 4 1: 5 1 1 1: 13 3: 3: 3: 4 1: 13 3: 3: 4 1: 13 3: 3: 4 1: 13 3: 3: 3: 3: 3: 3: 3: 3: 3: 3: 3: 3: 3: | 0 2 6 2 8 1 4 5 | 12 69 50 50 50 50 50 50 50 50 50 50 50 50 50 | .174 .080 .095 .129 att Hellick Shot% .061 .068 .116 .036 .073 | 3-6 4-8 13-26 (son Pen-Min 6-12 8-16 8-16 3-6 25-50 | -2 +1 +2 | 9 PPG 3 2 2 0 7 | \$HG 0 0 0 0 0 0 | GWG Blk 1 28 1 55 3 81 0 18 5 182 | 2019 2020 TOTAL Season 2017 2018 2019 2020 | 36 16 91 GP 13 34 29 1 | 11 7 25 G 1 3 1 | 17 6 25 A 0 3 3 0 | 28 13 50 Points 1 6 4 0 | 116 60 254 Ma Shots 14 32 13 - | .095 .117 .098 att Steeves Shot% .071 .094 | 5-10 3-6 13-26 S Pen-Min 5-10 5-10 3-6 0-0 13-26 | +6 +3 +8 | 9 9 9 9 9 0 0 0 0 | 0 0 0 SHG 0 0 0 | 2 1 3 GWG 0 1 0 0 | 24 Blk 3 6 7 |
| 2018 2019 2020 TOTAL Season 2017 2018 2019 2020 TOTAL Season 2019 | 39 30 16 85 GP 40 40 40 37 16 133 | 12 1: 4 1: 2 1: 18 3 3 4 1: 5 1 1: 3 3 4 6 8 | 0 2 6 2 8 1 1 4 5 1 1 1 1 1 1 1 1 1 1 1 1 1 1 1 1 | 22 69 00 50 0 21 12 140 Mits Shots 2 49 6 59 6 43 3 28 77 179 Tits Shots 3 79 | .174 .080 .095 .129 att Hellick Shot% .061 .068 .116 .036 .073 revor Jani Shot% | 3-6 4-8 13-26 (son Pen-Min 6-12 8-16 8-16 3-6 25-50 (cke | -2 +1 +2 | PPG 3 2 2 0 7 7 PPG 0 | SHG 0 0 0 0 0 0 0 0 | GWG Blk 1 28 1 55 3 81 0 18 5 182 GWG Blk 1 21 | 2019 2020 TOTAL Season 2017 2018 2019 2020 TOTAL | 36 16 91 GP 13 34 29 1 77 | 11 7 25 G G 1 0 5 5 G G | 17 6 25 A 0 3 3 0 6 | 28 13 50 Points 1 6 4 0 11 | 116 60 254 Mi Shots 14 32 13 - | .095 .117 .098 att Steeve: Shot% .071 .094 .077 - | 5-10 3-6 13-26 S Pen-Min 5-10 5-10 3-6 0-0 13-26 | +6 +3 +8 +/- -2 0 0 0 -2 +/- | 9 9 9 9 9 0 0 0 0 | 0 0 0 0 SHG 0 0 0 0 0 | 2 1 3 GWG 0 1 0 0 1 | 24 Bik 3 6 7 - 16 16 |
| 2018 2019 2020 TOTAL Season 2017 2018 2019 2020 TOTAL | 39 30 16 85 GP 40 40 37 16 133 | 12 1 1 4 1 1 2 1 1 1 8 3 3 1 4 1 1 1 3 3 3 1 1 1 3 3 3 1 1 1 1 | 0 2 6 2 8 1 1 4 5 5 6 6 7 1 1 1 1 1 2 4 4 4 4 5 6 6 7 1 1 1 1 2 1 1 1 1 1 1 1 1 1 1 1 1 1 1 | 12 | .174 .080 .095 .129 att Hellick Shot% .061 .068 .116 .036 .073 | 3-6 4-8 13-26 isson Pen-Min 6-12 8-16 3-6 25-50 icke Pen-Min 3-6 1-2 | -2 +1 +2 | 9 PPG 3 2 2 0 7 | SHG 0 0 0 0 0 0 0 0 0 0 0 0 0 0 0 0 0 0 0 | GWG BIK 1 28 1 55 3 81 0 18 5 182 | 2019 2020 TOTAL Season 2017 2018 2019 2020 TOTAL Season 2017 2017 | 36 16 91 GP 13 34 29 1 77 | 11 7 25 G 1 3 1 0 5 | 17 6 25 A 0 3 3 0 6 | 28 13 50 Points 1 6 4 0 0 11 Points | 116 60 254 Mi Shots 14 32 13 - - - Cc Shots 83 94 | .095 .117 .098 att Steeve: Shot% .071 .094 .077 Shot % | 5-10 3-6 13-26 Pen-Min 5-10 5-10 3-6 0-0 13-26 | +6 +3 +8 -2 0 0 0 -2 | 9 PPG 0 0 0 0 0 0 0 0 0 0 0 0 0 0 0 0 0 0 | 0 0 0 0 SHG 0 0 0 | 2 1 3 GWG 0 1 0 0 1 | 24 Bik 3 6 7 - 16 16 |
| 2018 2019 2020 TOTAL Season 2017 2018 2020 TOTAL Season 2019 2020 | 39 30 16 85 85 GP 40 37 16 133 | 12 1 1 4 1 1 2 1 1 1 8 3 3 1 4 1 1 1 3 3 3 1 1 1 3 3 3 1 1 1 1 | 0 2 6 2 8 1 1 4 5 5 6 6 7 1 1 1 1 1 2 4 4 4 4 5 6 6 7 1 1 1 1 2 1 1 1 1 1 1 1 1 1 1 1 1 1 1 | 22 69 50 50 21 140 Miles Shots 2 49 6 43 3 28 77 179 Tits Shots 3 79 5 23 23 | .174 .080 .095 .129 att Hellick Shot% .061 .068 .116 .036 .073 revor Jani Shot% .013 | 3-6 4-8 13-26 isson Pen-Min 6-12 8-16 3-6 25-50 icke Pen-Min 3-6 1-2 | -2 +1 +2 | PPG 3 2 2 0 7 7 PPG 0 1 | SHG 0 0 0 0 0 0 0 0 0 0 0 0 | GWG BIK 1 28 1 55 3 81 5 182 GWG BIK 1 21 0 3 | 2019 2020 TOTAL Season 2017 2018 2019 2020 TOTAL Season 2017 | 36 16 91 GP 13 34 29 1 77 | 11 7 25 G G 5 6 | 17 6 25 A 0 3 3 0 6 | 28 13 50 Points 1 6 4 0 11 Points | 116 60 254 Mi Shots 14 32 13 - - - Cc Shots 83 | .095 .117 .098 att Steever Shot% .071 .094 .077 - | 5-10 3-6 13-26 S Pen-Min 5-10 5-10 3-6 0-0 13-26 Pen-Min 11-22 | +6 +3 +8 -2 0 0 0 -2 -2 +/- +5 | 9 PPG 0 0 0 0 0 0 0 0 0 0 0 0 0 0 0 0 0 0 | 0 0 0 0 0 0 0 0 0 0 0 0 0 | 2 1 3 GWG 0 1 0 0 1 1 GWG | Blk 3 6 7 - |

y @NDHockey ☐ NotreDameHockey ☐ @ND_Hockey **UND.COM**



#1 Dylan St. Cyr

Saves

-- 46 (vs. Denver 10/13/17)

Goals Against

5 (4x - vs. Michigan 1/21/21)

Shutouts (3)

- -- vs. Ohio State 12/12/20 (W. 3-0; 20 saves)
- -- vs. Alabama Huntsville 10/7/17 (W, 4-0; 34 saves)
- -- vs. RPI 12/1/18 (W, 3-0; 33 saves)

#2 Nate Clurman

Goals: 1 (3x -- vs. Ohio State 12/13/20) Assists: 2 (at Wisconsin11/16/19) Points: 2 (at Wisconsin11/16/19)

Multi-Point Games: 1

Point Streak: 4 games (Nov. 27 - Dec. 4, 2020.; 2-2-4)

Most Recent Goal: vs. Ohio State 12/13/20

#4 Nick Leivermann

Goals: 2 (at Minnesota 11/1/19)

Assists: 2 (2x -- vs. Arizona State 12/3/20)

Points: 2 (2x -- vs. Arizona State 12/3/20)

Multi-Point Games: 3

Point Streak: 5 games (Dec. 3 -Dec. 19, 2020; 1-5-6)

Most Recent Goal: vs. Arizona State 12/4/20

#5 Matt Hellickson

Goals: 1 (12x - at Michigan 2/21/20)

Assists: 2 (5x - vs. Penn State 12/14/19)

Points: 3 (at Penn State 12/7/18)

Multi-Point Games: 5

Point Streak: 5 games (Oct. 13 -Nov. 2, 2019; 2-3-5)

Most Recent Goal: at Michigan 2/21/20

#6 Jake Boltmann

Goals: n/a

Assists: n/a

Points: n/a

Multi-Point Games: n/a

Point Streak: n/a

Most Recent Goal: n/a

#8 Matt Steeves

Goals: 1 (5x - at Ohio State 1/18/20)

Assists: 1 (6x - at Wisconsin11/16/19)

Points: 1 (11x - at Ohio State 1/18/20)

Multi-Point Games: N/A

Point Streak: 2 games (twice)

Most Recent Goal: at Ohio State 1/18/20

#9 Grant Silianoff

Goals: 2 (vs. Arizona State 1/9/21)

Assists: 1 (vs. Ohio State 12/13/20)

Points: 2 (vs. Arizona State 1/9/21)

Multi-Point Games: 1

Point Streak:

Most Recent Goal: 2 vs. Arizona State 1/9/21

#10 Cam Burke

Goals: 1 (6x - at Wisconsin11/16/19)

Assists: 1 (2x - vs. Minnesota 2/14/20)

Points: 1 (8x -vs. Minnesota 2/14/20)

Multi-Point Games: n/a

Point Streak: n/a

Most Recent Goal: at Wisconsin11/16/19

#12 Ryder Rolston

Goals: n/a

Assists: 1 (vs. Ohio State 12/12/20)

Points: 1 (vs. Ohio State 12/12/20)

Multi-Point Games: n/a

Point Streak: n/a

Most Recent Goal: n/a

#13 Colin Theisen

Goals: 3 (vs. Wisconsin 11/14/20)

Assists: 2 (5x - vs. Wisconsin 1/24/20)

Points: 3 (3x - vs. Wisconsin 11/14/20)

Multi-Point Games: 11

Point Streak: 5 games (Oct. 19– Nov. 3, 2017; 3–4–7)

Most Recent Goal: vs. Wisconsin 11/14/20 (three goals)

#14 Jesse Lansdell

Goals: 1 (vs. Arizona State 1/9/21)

Assists: 1 (8x - vs. Michigan State 12/20/20)

Points: 2 (at Wisconsin11/16/19)

Multi-Point Games: 1

Point Streak: n/a

Most Recent Goal: vs. Arizona State 1/9/21

#15 Michael Graham

Goals: 2 (4x - vs. Wisconsin 2/16/18)

Assists: 3 (at Western Michigan 1/5/20)

Points: 4 (vs. Michigan State 1/25/19)

Multi-Point Games: 10

Point Streak: 3 games (twice, Nov. 14 - Nov. 28, 2020; 0-3-3)

Most Recent Goal: vs. Michigan State (12/20/20)

#16 Alex Steeves

Goals: 2 (4x - at Ohio State 1/17/20)

Assists: 3 (2x - vs. Wisconsin 11/14/20)

Points: 4 (vs. Wisconsin 1/25/20)

Multi-Point Games: 8

Point Streak: 5 games (twice, Dec. 4 - pres.; 4-1-5)

Most Recent Goal: at Minnesota 1/15/21

#17 Pierce Crawford

Goals: 1 (3x - vs. Ohio State11/8/19)

Assists: 1 (5x - at Michigan 2/22/20)

Points:1 (8x - at Michigan 2/22/20)

Multi-Point Games: n/a

Point Streak: 2 games (March 1-2: 0-2-2)

Most Recent Goal: vs. Ohio State 11/8/19

#18 Graham Slaggert

Goals: 1 (10x - vs. Michigan State 12/20/20)

Assists: 2 (at Minnesota 1/15/21)

Points: 3 (at Minnesota 1/15/21)

Multi-Point Games: 3

Point Streak: 4 games (Dec. 12-20.; 2-3-5)

Most Recent Goal: at Minnesota 1/15/21

#19 Landon Slaggert

Goals: 2 (vs. Arizona State 1/9/21)

Assists: 1 (2x -- vs. Arizona State 12/3/20)

Points: 2 (2x - at Minnesota 1/15/21)

Multi-Point Games: 2

Point Streak: 3 games (Dec. 3-Jan. 9.; 3-1-4)

Most Recent Goal: at Minnesota 1/15/21

#20 Jake Pivonka

Goals: 1 (7x - vs. Arizona State 12/4/20)

Assists: 2 (at Michigan 11/10/18)

Points: 2 (3x - vs. Arizona State 12/4/20)

Multi-Point Games: 3

Point Streak: 3 games (Oct. 13 - Oct. 26, 2019; 2-2-4)

Most Recent Goal: vs. Arizona State 12/4/20

#21 Max Ellis

Goals: 2 (vs. Arizona State 1/10/21)

Assists: 2 (2x - vs. Arizona State 1/9/21)

Points: 2 (3 x - vs. Arizona State 1/10/20)

Multi-Point Games: 3

Point Streak: 2 games (twice: Jan. 9-10, 2021.; 2-2-4)

Most Recent Goal: at Minnesota 1/16/21

#23 Brady Bjork

Goals: n/a

Assists: n/a

Points: n/a

Multi-Point Games: n/a

Point Streak: n/a

Most Recent Goal: n/a

#24 Spencer Stastney

Goals: 1 (5x - at Michigan 11/28/20)

Assists: 2 (3x - vs. Wisconsin 1/25/20)

Points: 3 (vs. Lake Superior 10/26/19)

Multi-Point Games: 4

Point Streak: 4 games (Jan. 18-25, 2020; 0-6-6)

Most Recent Goal: at Michigan 11/28/20

#25 Solag Bakich

Goals: 1 (3x -- at Minnesota 1/15/21)



Assists: 1 (2x - vs. Arizona State 1/10/21) Points: 1 (5x -- at Minnesota 1/15/21)

Multi-Point Games: n/a

Point Streak: 2 games (Jan. 9-10, 2021.; 0-2-2) Most Recent Goal: at Minnesota 1/15/21

#26 Zach Plucinski

Goals: n/a Assists: n/a Points: n/a Multi-Point Games: n/a Point Streak: n/a

Most Recent Goal: n/a

#27 Trevor Janicke

Goals: 1 (8x - vs. Arizona State 12/3/20) Assists: 1 (9x - at Minnesota 1/15/21) Points: 2 (3x - vs. Ohio State11/8/19)

Multi-Point Games: 3

Point Streak: 4 games (Oct. 26 - Nov. 8, 2019.; 4-3-7) Most Recent Goal: vs. Arizona State 12/3/20

#28 Christian DiCesare

Goals: n/a Assists: n/a Points: n/a Multi-Point Games: n/a Point Streak: n/a Most Recent Goal: n/a

#29 Charlie Raith

Goals: 1 (2x - vs. Wisconsin 1/25/20) Assists: 1 (2x - vs. Michigan State 12/20/20) Points: 1 (4x - Michigan State 12/20/20) Multi-Point Games: n/a Point Streak: n/a

Most Recent Goal: vs. Wisconsin 1/25/20

#30 Ryan Bischel

Saves

-- 33 (vs. Air Force 10/11/19) -- 32 (at Michigan 11/27/20)

Goals Against

5 (at Bowling Green 11/30/19) 5 (vs. Arizona State 1/10/21)

Shutouts (0) Assists (1)

-- vs. Wisconsin 1/24/20 (L, 6-4)

#33 Nick Sanford

Saves: n/a Goals Against: n/a Shutouts: n/a Points: n/a





DYLAN ST. CYR Sr., Goaltender Northville, MI



NATE CLURMAN Jr., Defenseman Boulder, CO



NICK LEIVERMANN Jr., Defenseman Eden Prairie, MN



MATT HELLICKSON Sr., Defenseman Rogers, MN




JAKE BOLTMANN Fr., Defenseman Edina, MN



MATT STEEVES Sr., Forward Eden Prairie, MN



GRANT SILIANOFF Fr., Forward Edina, MN



CAM BURKE Jr., Forward Boxborough, MA



RYDER ROLSTON Fr., Forward Birmingham, MI



COLIN THEISEN Sr., Forward Monroe, MI



JESSE LANSDELL So., Forward Surrey, British Columbia



MICHAEL GRAHAM Jr., Forward Eden Prairie, MN




ALEX STEEVES Jr., Forward Eden Prairie, MN



PIERCE CRAWFORD Sr., Forward Park Ridge, IL



GRAHAM SLAGGERT Jr., Forward South Bend, IN




LANDON SLAGGERT Fr., Forward South Bend, IN



JAKE PIVONKA Jr., Forward Naperville, IL



MAX ELLIS So., Forward Canton, MI




BRADY BJORK Fr., Forward Mequon, WI




SPENCER STASTNEY Jr., Defenseman Mequon, WI





SOLAG BAKICH So., Forward Dallas, TX




Fr., Defenseman Eagle River, AK



TREVOR JANICKE So., Forward Maple Grove, MN




CHRISTIAN DICESARE
So., Defenseman
Morristown, NJ



CHARLIE RAITH

Jr., Defenseman

Winnetka, IL



RYAN BISCHEL So., Goaltender Medina, MN



Sr., Goaltender Morristown, NJ



JEFF JACKSON Head Coach



PAUL POOLEY
Associate Head Coach



ANDY SLAGGERT
Associate Head Coach



Volunteer
Assistant Coach



RON GROVEEquipment Specialist



NICK SIERGIEJ
Coordinator of
Hockey Operations



KEVIN RICKS Athletic Trainer



TONY ROLINSKI Strength and Conditioning Coach



TOM NEVALA

Team

Administrator



DAN COLLERAN
Athletics
Communications
Director



REV. JOHN CONLEY, C.S.C. Team Chaplain