#### 2020-21 SCHEDULE/RESULTS

Opponent	Time/Result
at Southeast Missouri (FSPN+)	W, 74-53
Eastern Kentucky (ACCNX)	W, 101-58
vs. No. 20/19 DePaul (ESPN)	W, 116-75
	W, 85-67
at Duke (RSN) *	W, 73-49
	W, 74-64
	W, 97-46
ot Virginia Took (DCN) *	<b>W, 96-61</b> W, 71-67
Clameon (ACCN) *	W. 70-45
	W, 89-70
	W, 84-56
	W. 67-54
at Wake Forest (ACCN) *	W, 65-63
Miami (ACCN) *	W, 79-76
North Carolina (ACCN) *	W, 79-68
	L, 74-60
	W, 97-68
	W, 71-65
	<b>W, 85-70</b> W, 82-58
at Florida State (ACCNY) *	VV, 62-56 L, 68-59
	3 p.m.
at 110110 Daillo (LOI 11)	0 p.iii.
14007	
at ACC Tournament	TBA
are in bold   All Times Eastern	
	at Southeast Missouri (ESPN+) Eastern Kentucky (ACCNX)  vs. No. 20/19 DePaul (ESPN) UT Martin (ACCNX) at Duke (RSN) *  Northern Kentucky (ACCNX) Bellarmine (ACCNX) UT Martin (ACCN) at Virginia Tech (RSN) * Clemson (ACCN) * Boston College (ACCN) * Florida State (ESPN2) * No. 23/21 Syracuse (ESPN2) * at Wake Forest (ACCN) * Miami (ACCN) * North Carolina (ACCN) * North Carolina (ACCN) * at Boston College (ACCN) * Notre Dame (ESPN) * at Pittsburgh (ACCN) * at Pittsburgh (ACCN) * at Florida State (ACCNX) * at Notre Dame (ESPN) *

#### **QUICK FACTS**

Louisville, Ky. 1798 / 22,298 Location Founded / Enrollment Nickname / Colors Cardinals / Red and Black Conference Atlantic Coast KFC Yum! Center (22,000) Home Court (Capacity) President
Vice President for Athletics Dr. Neeli Bendapudi Vince Tyra Senior Woman Administrator Amy Calabrese **Head Coach** Jeff Walz (Northern Kentucky, '95) Associate Head Coach Stephanie Norman Associate Coach Assistant Coach Sam Purcell Jonneshia Pineda Director of Operations
Assoc. Strength & Conditioning Coach
Exec. Director/Player Relations Kate Tucker Beth Burns Adrienne Johnson Video Coordinator/Graphic Design LaMont Russell 926-497 (46th yr.) All-Time Record All-Time NCAA Tournament Record 34-22 (22 Appearances) SID - Nick Evans email: NickE@GoCards.com c: (502) 807-9345 Athletics Department (502) 852-5732 Basketball Office (502) 852-8355 **Sports Information Office** (502) 852-6581



# Notre Dame Fighting Irish vs. No. 6/5 Louisville Cardinals

Game 23 • Sun., Feb. 28 • 3 p.m. ET • ESPN/790-AM WKRD • South Bend, Ind. • Purcell Pavilion

#### LOUISVILLE

Record: 20-2, 13-2 NET: 6 SOS: 28

NE 1: 6 SUS: 28

Last Game: L, 68-59 at Florida State

Current Streak: L1 Scoring Margin: +18.1 Head Coach: Jeff Walz

Record at UofL: 379-106 (14th year)

Career Record: Same
Leading Scorer: Evans (20.8)
Leading Rebounder: Cochran (6.8)
Assists Leader: Evans (4.3)
Blocks Leader: Balogun (1.8)
Steals Leader: Evans (1.4)
Next Game: ACC Tournament

#### NOTRE DAME

Record: 10-8, 8-6

NET: 51 SOS: 33

Last Game: W, 72-64 vs. Florida State


Current Streak: W2 Scoring Margin: +0.7 Head Coach: Niele Ivey Record at ND: 10-8 (1st year) Career Record: Same Leading Scorer: Westbeld (15.2) Leading Rebounder: Westbeld (7.9)

Assists Leader: Mabrey (3.3) Blocks Leader: Vaughn (1.6) Steals Leader: Peoples (1.6) Next Game: ACC Tournament

#### STARTING FIVE

- Senior Dana Evans leads the ACC with 20.8 points per game and ranks sixth with 4.3 assists per game. She leads the ACC and ranks second in the country with a 94.6 free throw percentage and ranks third in the league with 54 3-point makes. She scored 20-plus points in five straight games from 2/1-2/18, which equaled the longest stretch of her career, and had 133 points (26.6 points per game) in those games, her best five-game scoring stretch in her career. She twice tied her career-high with 29 points (vs. NCST, at Pitt) during the stretch. Asia Durr was the last player to score 20-plus in five straight, she did it twice during the 2016-17 season, scoring 135 points from 2/2-2/23. Evans has reached 20-plus points in 16 games this season, which is seven more than the next closest player in the ACC and is tied for third nationally with Caitlin Clark of lowa behind only lowa State's Ashley Joens' 18 and Middle Tennessee's Anastasia Hayes' 17. She has 28 career 20-point games and UofL is 27-1 in those games. The All-American has scored in double figures in every game this season and 39 straight games overall, which is the longest streak at UofL in the last 20 years. Angel McCoughtry had a 36-game streak from 2007-09. Evans is 70-74 from the line on the season and 50-51 in ACC play. She made 43 consecutive free throws from 12/6-2/7 prior to going 5-6 against Notre Dame.
- ■At 13-2 (.867) in ACC play, UofL leads NC State (11-2, .846) with one game remaining. With the unbalanced schedule, this year's regular season conference champion will be determined by winning percentage. With a win at Notre Dame, UofL will clinch its fourth straight ACC title and its second straight outright title. It will also mark the ninth conference title in program history. Last season, Louisville claimed a third straight ACC regular season title and its first ever outright ACC title with a 68-48 win over Boston College. Prior to this stretch, Louisville had never won consecutive regular season conference titles. Last season's title marked UofL's first outright regular season conference title since they won the Conference USA regular season championship in 2000-01.
- ■UofL is 20-2 and has reached 20 wins for the 11th straight season to extend the program record. The longest run previously was three, achieved twice. The Cards have won at least 20 games in 13 of Walz's 14 seasons. Prior to Walz's arrival, Louisville had just 10 20-win seasons in its history.
- UofL is 58-7 (.892) in ACC regular season games over the last four seasons. They are 30-4 (.882) in home games and 28-3 (.903) in road games. The Cardinals are 64-9 (.877) in ACC regular season and tournament games combined.
- ■UofL leads the ACC and ranks 11th in the country with a 78.7 free throw shooting percentage. In ACC play, they are shooting a league-leading 82.2 percent (157-191). The top six leading scorers are all shooting above 75.0 percent from the stripe and combined they are shooting 82.2 percent.


Sports Information Office // University of Louisville // Louisville, KY 40292 // GoCards.com Phone: (502) 852-3085 // Fax: (502) 852-7401 // email: NickE@GoCards.com // Twitter: @UofLWBB











## 2020-21 Louisville Cardinals (20-2 Overall, 13-2 Atlantic Coast Conference)

Projected Starters (Based off last game)

No.	Name	Pos.	Ht.	Yr.	Hometown	PPG	RPG	APG	Notes
1	Dana Evans	G	5-6	Sr.	Gary, Ind.	20.8	2.7	4.3	Named ACC Player of the Year in 2019-20
10	Hailey Van Lith	G	5-7	Fr.	Wenatchee, Wash.	11.0	5.5	2.1	2X ACC Freshman of the Week
5	Mykasa Robinson	G	5-7	Jr.	Ashland, Ky.	1.5	4.0	2.2	Made 10 starts this season
14	Kianna Smith	G	6-0	R-Jr.	Moreno Valley, Calif.	11.8	3.8	2.1	Named to ACC Newcomer Watch List
44	Olivia Cochran	F	6-3	Fr.	Columbus, Ga.	11.2	6.8	0.7	2020 McDonald's All-American
Rese	erves								
0	Ramani Parker	F	6-4	R-Fr.	Fresno, Calif.	3.1	2.2	0.0	Redshirted in 2019-20
2	Ahlana Smith	G	5-9	Jr.	Charlotte, N.C.	2.9	0.9	0.7	Named NJCAA Player of the Year in 2019-20
3	Malea Williams	F	6-4	Fr.	Georgetown, Ky.	1.2	8.0	0.0	KABC Region 11 Player of the Year
4	Elizabeth Balogun	G	6-1	Jr.	Chattanooga, Tenn.	7.3	4.1	2.0	Named to Cheryl Miller Award Watch List
11	Norika Konno	G	5-10	So.	Sendai, Japan	3.3	1.5	1.1	Missed last 14 games in 2019-20 with knee injury
13	Merissah Russell	G	5-11	Fr.	Ottawa, Canada	2.7	2.6	0.5	Member of Canada's Senior National team
22	Liz Dixon	F	6-5	Jr.	Memphis, Tenn.	8.5	6.0	0.4	1 of 4 players to play all 32 games last season

#### **Pronunciation Guide**

Ramani (Rah-mah-nee), Ahlana (a-LAWN-uh), Malea (mah-LAY-uh), Balogun (BAL-uh-GOON), Mykasa (Mah-casa), Van Lith (LITH), Norika Konno (NO-rika Koh-NO), Kianna (KEY-awna), Walz (Walls), Jonneshia Pineda (JO-nee-SHA PIN-ay-duh)

#### ABOUT THE FIGHTING IRISH

Notre Dame is 10-8 overall and 8-6 in ACC play under first-year head coach Niele Ivey. The Irish are 7-2 at home, compared to 3-6 on the road. Notre Dame fell 71-65 at Louisville on Feb. 7 and then went two weeks without playing a game. They are 2-0 since returning to action with a 59-48 win at Pitt and a 72-64 win against Florida State on Thursday. The Irish rank eighth in the conference with 70.9 points per game; however, allow the 13th most points per game at 70.2. Notre Dame ranks fourth-best in the ACC with a 45.4 shooting percentage and ranks fourth with a 35.6 3-point shooting percentage. They rank third in the ACC with 8.1 steals per game. Freshman Maddy Westbeld leads the Irish and all ACC freshmen, while ranking ninth in the league with 15.2 points per game. Her 7.9 rebounds per game lead the Irish, rank second among ACC freshmen and rank ninth overall in the ACC.

- Series History Louisville is 9-16 all-time against Notre Dame. The Cardinals are on a threegame winning streak and have won five out of the last seven in the series. Louisville is 3-6 in South Bend, winning 86-54 in the last matchup on Jan. 30, 2020. Prior to last season's win, UofL's previous road win at Notre Dame was a 71-66 victory on Feb. 11, 2009.
- The Last Meeting (Feb. 7, 2021) Dana Evans scored 27 points, including five in the final minute, to lead No. 1 UofL to a 71-65 victory over Notre Dame. The player of the year candidate scored 16 of her points in the first half to help the Cards take a 42-34 lead at the break. A 3-pointer by Dara Mabrey cut the UofL lead to 66-65 with 1:41 left. Evans, though, responded with a 3 of her own with 57 seconds remaining. She then iced the game with a pair of free throws with 13 seconds left. Kianna Smith added 16 and a career-high five steals. Elizabeth Balogun finished with 12 points. Mykasa Robinson played 32 minutes and finished with five points, eight rebounds and four assists.

#### **OUICK HITTERS**

- Last Four Years Louisville is 116-13 (.899) over the last four seasons.
- Second Best Start Ever UofL won its first 16 games, which marked the second best start in program history. The Cardinals started a program-record 20-0 in 2017-18.
- Hot Shooting Louisville is shooting 47.4 percent on the year, which leads the ACC, ranks 11th in the country, and is just below the best field goal percentage in program history. They shot a program-best 48.2 percent in 2017-18.
- Scoring Offense UofL is averaging 80.6 points per game, which leads the ACC, ranks 14th in country and is on pace to be best ever in program history. Previous high is 79.0 in 1990-91.
- We Will Block You UofL's 5.5 blocks per game rank second in the ACC and 17th in the
- NCAA. Elizabeth Balogun is averaging 1.8 blocks per game, which ranks fourth in the ACC.

  Protecting the Basketball UofL's 12.2 turnovers per game are the fewest in ACC and rank 16th in the NCAA. The Cardinals +3.23 turnover margin leads the ACC.

#### DANA CLUTCH

- ND Scored the final five points, a deep 3-pointer to put UofL up 69-65 with 56.7 seconds remaining and a pair of free throws with 13 seconds left to ice the game.
  - Miami Scored UofL's last 12 points, 12 of 14 points and shot 8-8 from the stripe in 4th.
  - WF Scored 10 of final 16, including game-winning and-one layup with 8 seconds left.
- VT Scored 4 of last 6 points, including bucket at 2:43 to put Cards up 65-64 and bucket at 0:23 to put Cards up 69-67 and then got steal with 10 seconds to go.

#### WALZ NAMED TO NAISMITH COACH OF THE YEAR LATE SEASON WATCH LIST

University of Louisville women's basketball head coach Jeff Walz has been named to the Werner Ladder Naismith Coach of the Year Late Season Watch List. Walz is one of 15 coaches named to the list and one of two from the Atlantic Coast Conference – joined by NC State's Wes Moore. Despite losing five seniors from last year's team and returning just two starters, Walz has led the Cardinals to a 20-2 overall record, 13-2 in ACC play. Louisville won its first 16 games and reached No. 1 in the Associated Press and USA Today polls for the first time in program history.

### **GAMEDAY INFO**

Date: Sunday, Feb. 28 Time: 3 p.m. ET

Site: South Bend, Ind. | Purcell Pavilion

TV: ESPN (Beth Mowins, play-by-play; Debbie Antonelli, analyst) Radio: 790-AM WKRD (Nick Curran, play-by-play; Adrienne

Johnson, analyst)

Last Meeting: W, 71-65 (Feb. 7, 2021 at KFC Yum! Center) Series History: 9-16 (4-5 Home, 3-6 Away, 2-5 Neutral) UofL National Ranking: 6th Associated Press, 5th USA Today

Team Statistics	Cards (20-2)	ND (10-8)
Points per game	80.6	70.9
Scoring margin	+18.1	+0.7
Field goal percentage	.474	.454
3-Point FG-Attempts	169-474	99-278
3-point FG percentage	.357	.356
3-pt FG made per game	7.7	5.5
Free Throws-Attempts	263-334	211-292
Free throw percentage	.787	.723
FTs made per game	12.0	11.7
Rebounds per game	40.5	36.5
Rebounding margin	+5.3	-0.9
Assists per game	15.6	15.6
Turnovers per game	12.2	16.3
Turnover margin	+3.2	-0.4
Assist/turnover ratio	1.3	1.0
Steals per game	7.6	8.1
Blocks per game	5.5	3.5

### **'20-21 ACC/NCAA RANKINGS**

ACC/NCAA Rank	Category	Stat
1/6	Won-Lost Percentage	90.9
1/10	Scoring Margin	+18.1
1/14	Scoring Offense	80.6
4/114	Scoring Defense	62.5
1/11	FG Percentage	47.4
4/61	FG Percentage Defense	37.3
3/41	3-Pt. FG Percentage	35.7
1/11	Free Throw Percentage	78.7
5/51	Rebound Margin	+5.3
5/42	Assists Per Game	15.6
1/16	Assist Turnover Ratio	1.28
1/49	Turnover Margin	+3.23
	Steals Per Game	
2/17	Blocks Per Game	5.5

#### **EVANS LOOKS TO SET NEW STANDARD**

Evans, the lone senior, enters Sunday's game with a career record of 116-13 (.899). With just one regular season game remaining, she is guaranteed to conclude her career at UofL with the fewest losses and best winning percentage in program history. With a win at Notre Dame, she will be the only player in program history to claim four regular season conference championships. She is nine wins away from tying last year's class (Bionca Dunham, Jazmine Jones, Jessica Laemmle, Kylee Shook) that finished 125-19 (.868) with the most wins in four years. Last year's class became the third straight senior class to conclude their career as the most accomplished class in program history.

# MORE MILESTONES FOR DANA

#### **■** Evans Moves Up Scoring List

Dana Evans has 1,571 career points and with 29 points vs. NC State, she passed Jackie Spencer (1981-85) for 11th all-time. She is six points away from tying Sharon Bellamy (1995-1999) for 10th all-time with 1,577 points.

■ Evans From The Stripe - Evans is shooting 87.4 percent for her career from the line, which ranks ahead of Kristin Mattox's 85.2 percent (1992-96) for the best in program history. She is shooting 94.6 percent from the free throw line this season, which would eclipse Kristin Mattox's 92.1 percent in 1995-96, which led nation and is program record.

Loui	Louisville's 1,000-Point Club			
No.	Player	Points	Years	
1.	Angel McCoughtry	2,779	2005-09	
2.	Asia Durr	2,485	2015-19	
3.	Shoni Schimmel	2,174	2010-14	
4.	Myisha Hines-Allen	2,028	2014-18	
5.	Nell Knox	1,899	1989-93	
6.	Jazz Covington	1,805	2003-07	
7.	Kristin Mattox	1,737	1992-96	
8.	Monique Reid	1,725	2008-13	
9.	Sara Nord	1,645	2000-04	
10.	Sharon Bellamy	1,577	1995-99	
11.	Dana Evans	1,571	2017-pres.	

- Evans From Deep Evans has 205 career made 3-pointers, which ranks seventh all-time at UofL. She is six away from tying Mariya Moore (2014-17) for sixth all-time with 211.
- Double Digit Scoring Games Evans has scored in double figures in every game this year and 39 straight overall, which is the longest streak by a UofL player in the last 20 years. Angel McCoughtry had a streak of 36 games in the 2007-08 and 2008-09 seasons.

#### ESPN LISTS MYKASA ROBINSON AS TOP 12 DEFENSIVE PLAYER

ESPN.com's Mechelle Voepel recognized Mykasa Robinson as one of the top 12 defenders in the country, "She makes this list as the quintessential "do the little things" player whose calling card is defense. Louisville star Dana Evans credits Robinson with bringing scrappiness to what is perennially one of the ACC's top defenses."

- Following the win over Notre Dame, Dana Evans said this of Robinson, "She does everything, she can guard 1-5, she hustles for every loose ball, she gets every rebound that's in her area, she does everything that we need her to do. What she does doesn't always show up on the stat sheet, but she gets it done and that's why she is so valuable to our team.'
- Robinson's combination of strength, speed and quickness, combined with an extremely high basketball IO makes her the most versatile defender in the ACC. Can guard positions 1-5 effectively.
- Robinson has 10 starts on the season, nine of which have come in the last 11 games. In the win at Pitt, she had a career-high nine rebounds and five steals, along with a season-high six points and five assists, while committing zero turnovers. She has scored just 34 points all year, but averages 4.0 rebounds and 2.2 assists. In the last five games, all starts, she is averaging 27.8 minutes, 3.2 points, 7.4 rebounds and 2.6 assists. Has drawn 14 charges in 15 ACC games.

#### LONG RANGE SHOOTING

UofL is shooting 6-36 from deep in their last two games. In seven of the previous 10 games, they had shot above 40 percent from 3-point range and went 94-227 (.414) in those 10 games. UofL is shooting 35.7 percent from beyond the arc on the season, which ranks third in the ACC and 41st in country. UofL shot 7-38 (.184) from 3-point range in the first two games in January and through their first seven games were shooting 29.5 percent from deep, which ranked 13th in ACC and 199th in country. The Cards have 169 3-point makes, which ranks second in ACC and 28th in the country. Their 474 attempts rank second in the league. In ACC play, they are shooting 37.7 percent from deep, which ranks third in the league, and their 120 makes are tied for second behind Virginia Tech's 148.

#### **DE-FENSE, DE-FENSE**

UofL is allowing 62.5 points per game, which ranks fourth in the ACC. They have held their opponent to 70 points or below 19 times, below 60 eight times and below 50 three times. In ACC play, they are allowing 63.4 points per game, which ranks second in the league to Georgia Tech's 62.9 ppg.

■ In 18 ACC games last season, UofL held opponents to 55.0 ppg, which led the league. On the season, UofL held opponents to 70 points or less in all but one game. UofL has led the ACC in scoring defense in league play the last three seasons (2019-20 - 55.0 ppg allowed; 2018-19 - 54.1 ppg allowed; 2017-18 - 55.1 ppg allowed).

UofL features four double-digit scorers - Dana Evans (20.8), Kianna Smith (11.8), Olivia Cochran (11.2) and Hailey Van Lith (11.0). In all but two games, at least three players have scored in double figures. In the loss to NC State, Dana Evans was the lone double digit scorer. Five times four players have scored 10-plus points, five times five players have scored 10+ and six players scored in double figures wins over Bellarmine and North Carolina.

#### THREE D

Opponents are shooting just 28.3 percent from deep against UofL, which ranks second in the ACC. Boston College shot a season-high 9-18 (.500) against the Cardinals and over the last eight games opponents are shooting 52-136 (.382) from deep. They limited Clemson to 0-19 shooting from 3-point range. In 15 ACC games, UofL is limiting opponents to 29.6 percent 3-point shooting, which ranks second in the league. Six total times the Cards have held their opponent below 20 percent shooting from deep

### **HEAD COACH JEFF WALZ**

Head coach Jeff Walz, in his 14th season as a head coach, has compiled a 379-106 (.781) record as the Cardinals' leader. He has led Louisville to nine NCAA Sweet 16 appearances, five Elite 8's, three trips to Final 4 (2009, 2013, 2018), two of which culminated with NCAA runner-up finishes (2009, 2013). Walz, who is averaging 27.1 wins per season, became the winningest coach in program history in 2013-14. He also has the most 20win seasons in school history (13) and the top-



seven entries for most victories in a season (36 in 2017-18, 34 in 2008-09; 33 in 2013-14; 32 in 2018-19; 29 in 2012-13 and 2016-17, 28 in 2019-20).

Hired on March 27, 2007, the Bluegrass State native took the program to its first NCAA Sweet 16 and it culminated with Louisville earning the No. 12 ranking in the final ESPN/USA Today Coaches Poll. For his efforts, Walz was named the WBCA Maggie Dixon Rookie Coach

Prior to taking the reins at Louisville, Walz spent time on four other coaching staffs: Western Kentucky (1996-97), Nebraska (1997-01), Minnesota (2001-02), and Maryland (2002-07). He helped Maryland win the program's first national title in 2006.

Walz's Milestone Collegiate Victories		
No.	Date	Score
1	11/10/07	Louisville 81, Ball State 62
50	2/17/09	Louisville 89, St. John's 60
100	11/22/11	Louisville 78, Austin Peay 60
150	11/11/13	Louisville 100, Quinnipiac 82
200	1/29/15	Louisville 78, Syracuse 58
250	1/15/17	Louisville 63, Miami 59
300	11/6/18	Louisville 102, WKU 80
350	1/23/20	Louisville 71, Virginia 56

#### Louisville Women's Basketball History

Before Walz	With Walz
1975-2007	2007-pres
(32 seasons)	(14th season)
Overall Record	Overall Record
547-391 (.583)	379-106 (.781)
NCAAT Record	NCAAT Record
4-11 (.267)	30-11 (.732)
Sweet 16 App.	Sweet 16 App.
0	9
Elite Eight App.	Elite Eight App.
0	5
Final Four App.	Final Four App.
0	3
NCAA Finalist	NCAA Finalist
0	2



USA Today (Week 14)

#### **NOT MERELY FRESHMEN**

True freshmen Olivia Cochran (11.2) and Hailey Van Lith (11.0) rank fourth and fifth in scoring among ACC freshmen. Cochran ranks third among ACC freshmen with 6.8 rebounds per game, while Van Lith ranks sixth with 5.5 rebounds per game.

- Van Lith Hailey Van Lith's 33 made 3's and her 1.1 steals per game rank fourth among ACC freshmen, while her 2.1 assists per game rank sixth. She had 18 points on 6-11 3-point shooting, while pulling down a team-high eight rebounds against Syracuse. Her six made 3-pointers are the most by a Uoft freshmen since Mariya Moore made six 3-pointers (6-9) in a 69-56 win over Ball State on Nov. 23, 2014. She has scored 10-plus in 14 of 22 games. Van Lith tied Dana Evans with a team-high 20 points versus EKU and became the first Uoft freshman to score 20 points in a game since Asia Durr scored 23 in an 80-75 loss to Syracuse in ACC Tournament semis on March 5, 2016. Durr had four 20-point games that season. With 21 points vs. DePaul she became first Uoft freshman with back-to-back 20-point games since Myisha Hines-Allen had 23 points in two straight games against Miami and Syracuse on 1/25-29/15.
- Cochran Cochran had 12 points and nine rebounds at Florida State. She had a team-high 17 points and seven rebounds, while making her first seven shots in the win over UNC. She had 10 points and 11 rebounds for her third double-double at WF. She has scored in double figures in 13 of 21 games and five times has double digit rebounds. She is shooting 59.6 percent from the floor, which would rank second in the ACC, but her 4.4 field goals per game are just short of the qualifying mark. She ranks second among ACC freshmen with free throw makes and attempts, shooting 48-64 (.750) from the stripe.
- Double Doubles Cochran and Van Lith have a combined four double doubles this year.

  Cochran had 19 points and 10 rebounds vs. DePaul, 11 points and 12 rebounds at Duke and 10 points and 11 rebounds at WF, Van Lith had 20 points and 11 rebounds against EKU. They are the first freshmen with a double-double since Dana Evans had 18 points and 10 assists in 87-63 win at UK on 12/17/17. Cochran is first freshman with 3 double-doubles in a season since Ashley Rainey in 2009-10. Angel McCoughtry had five double-doubles as a freshman in 2005-06.

#### **BALOGUN IS BALLIN'**

In her last eight games, Elizabeth Balogun is averaging 10.3 points, 4.3 rebounds and 1.9 assists, while shooting 52.7 percent from the floor and 11-27 (.407) from deep. She has scored in double figures in five of eight games and eight times this season. After shooting 3-19 (.158) from deep in the first nine games, she is 18-46 (.391) in her last 12. Prior to going 0-6 at Pitt and Florida State, she had made at least one 3-pointer in 10 straight games and was 18-40 (.450) in those 10 games. She is averaging 9.8 points in the last 12 games after averaging 3.9 in first nine games. She missed the Boston College game because she was participating with the Nigerian national team.

#### **POST PLAY**

Olivia Cochran and Liz Dixon are shooting a combined 170-289 (.588) from the floor on the season, while averaging a combined 19.7 points and 12.8 rebounds per game.

#### **UOFL LAUNCHES DANAEVANS1.COM**

The University of Louisville announced the launch of DanaEvans1.com, a new website to promote senior guard Dana Evans for National Player of the Year. The first three parts of a four-segment docuseries on Dana Evans' journey have been released.

#### **REACHING #1**

On Jan. 18, UofL reached No. 1 in the AP and USA Today polls for the first time in program history. UofL is one of seven teams to be ranked No. 1 in the AP poll the last decade, joined by Baylor, UConn, Notre Dame, Oregon, South Carolina and Stanford.

#### **COMEBACK CARDS**

UofL came back from nine down (55-46) with 7:15 to go in the win at WF, outscoring the Deacs 19-8 the rest of the way. It marked their largest comeback win since they came from 13 down in the first quarter against Duke on Jan. 5, 2020 (W, 60-55). It's their largest second half comeback since they rallied from 10 down (55-45) with 3:14 to go in the third in a 67-66 win at UK on Dec. 15, 2019.

#### SUCCESS AGAINST UNRANKED TEAMS

UofL is 18-1 against unranked teams this year and 138-3 in their last 141 games. They went 25-2 against unranked teams last year. Prior to the 67-60 loss at Ohio State last season, they had won 102 consecutive games against teams not ranked in the AP Top 25. Their previous loss to an unranked team was a 79-66 setback vs. Dayton on 11/29/15.

#### 70-PLUS POINTS

UofL is 18-0 when scoring 70 points or more. UofL is 268-23 when surpassing the 70-point plateau under Walz. They went 21-0 when reaching 70 points last year. Their 79-73 loss to Miami in 2018-19 ended a 49-game winning streak when scoring 70-plus.

#### 50/50

UofL has shot over 50 percent six times this season and is 6-0 in those games. Overall, they boast a 123-1 record when shooting 50 percent or better from the field under Walz. Louisville was 7-0 last year when shooting 50 percent or better. Their lone loss came on Nov. 29, 2008 at Nevada when they shot 50.8 percent (L, 85-82).

#### **ROAD WARRIORS**

UofL is 6-1 in true road games and 41-5 over the past four seasons. Last season, UofL went 11-2 in road games and 8-1 in ACC road games. Prior to the losses at Ohio State and Syracuse last season, their only losses came to No. 1 teams (1/10/19 at No. 1 ND, L, 82-68; 2/12/18 at No. 1 UConn, L, 69-58).

## **20-21 NATIONAL RANKINGS**

(Week 14)  1 UConn (28) 18-1 2 NC State 3 Texas AGM (1) 20-1 4 Stanford (1) 20-2 5 South Carolina 6 Louisville 20-2 7 Baylor 17-2 8 Maryland 16-2 9 Arizona 15-2 10 UCLA 13-4 11 Indiana 14-4 12 Michigan 13-2 13 South Florida 13-1 4 Oregon 13-6 15 Ohio State 15-7 16 Arkansas 17-7 17 Georgia 17-4 18 West Virginia 17-3 19 Kentucky 15-6 20 Tennessee 13-6 21 Gonzaga 22 South Dakota State 23 Missouri State 23 Missouri State 24 DePaul 13-5 25 Rutgers 10-3 Others receiving votes: Oklahoma State 16, Northwestern 11, Florida Gulf Coast 8, Stephen F. Austin 6, Virginia Tech 5, BYU 3, South Dakota 3, Georgia Tech 3, Marquette 1	Ass	ociated Press	
2 NC State 15-2 3 Texas A&M (1) 20-1 4 Stanford (1) 20-2 5 South Carolina 18-3 6 Louisville 20-2 7 Baylor 17-2 8 Maryland 16-2 9 Arizona 15-2 10 UCLA 13-4 11 Indiana 14-4 12 Michigan 13-2 13 South Florida 13-1 14 Oregon 13-6 15 Ohio State 13-4 16 Arkansas 17-7 17 Georgia 17-4 18 West Virginia 17-3 19 Kentucky 15-6 20 Tennessee 13-6 21 Gonzaga 19-3 22 South Dakota State 19-2 23 Missouri State 15-2 24 DePaul 13-5 25 Rutgers 10-3 Others receiving votes: Oklahoma State 16, Northwestern 11, Florida Gulf Coast 8, Stephen F, Austin 6, Virginia Tech 5, BYU 3, South Dakota 3, Georgia Tech 3,	(We	ek 14)	
8 Maryland 16-2 9 Arizona 15-2 10 UCLA 13-4 11 Indiana 14-4 12 Michigan 13-2 13 South Florida 13-1 14 Oregon 13-6 15 Ohio State 13-4 16 Arkansas 17-7 17 Georgia 17-7 18 West Virginia 17-3 19 Kentucky 15-6 20 Tennessee 13-6 21 Gonzaga 19-3 22 South Dakota State 19-2 23 Missouri State 15-2 24 DePaul 13-5 25 Rutgers 10-3 Others receiving votes: Oklahoma State 16, Northwestern 11, Florida Gulf Coast 8, Stephen F, Austin 6, Virginia Tech 5, BYU 3, South Dakota 3, Georgia Tech 3,	1	UConn (28)	
8 Maryland 16-2 9 Arizona 15-2 10 UCLA 13-4 11 Indiana 14-4 12 Michigan 13-2 13 South Florida 13-1 14 Oregon 13-6 15 Ohio State 13-4 16 Arkansas 17-7 17 Georgia 17-7 18 West Virginia 17-3 19 Kentucky 15-6 20 Tennessee 13-6 21 Gonzaga 19-3 22 South Dakota State 19-2 23 Missouri State 15-2 24 DePaul 13-5 25 Rutgers 10-3 Others receiving votes: Oklahoma State 16, Northwestern 11, Florida Gulf Coast 8, Stephen F, Austin 6, Virginia Tech 5, BYU 3, South Dakota 3, Georgia Tech 3,	2	NC State	
8 Maryland 16-2 9 Arizona 15-2 10 UCLA 13-4 11 Indiana 14-4 12 Michigan 13-2 13 South Florida 13-1 14 Oregon 13-6 15 Ohio State 13-4 16 Arkansas 17-7 17 Georgia 17-7 18 West Virginia 17-3 19 Kentucky 15-6 20 Tennessee 13-6 21 Gonzaga 19-3 22 South Dakota State 19-2 23 Missouri State 15-2 24 DePaul 13-5 25 Rutgers 10-3 Others receiving votes: Oklahoma State 16, Northwestern 11, Florida Gulf Coast 8, Stephen F, Austin 6, Virginia Tech 5, BYU 3, South Dakota 3, Georgia Tech 3,	3		
8 Maryland 16-2 9 Arizona 15-2 10 UCLA 13-4 11 Indiana 14-4 12 Michigan 13-2 13 South Florida 13-1 14 Oregon 13-6 15 Ohio State 13-4 16 Arkansas 17-7 17 Georgia 17-7 18 West Virginia 17-3 19 Kentucky 15-6 20 Tennessee 13-6 21 Gonzaga 19-3 22 South Dakota State 19-2 23 Missouri State 15-2 24 DePaul 13-5 25 Rutgers 10-3 Others receiving votes: Oklahoma State 16, Northwestern 11, Florida Gulf Coast 8, Stephen F, Austin 6, Virginia Tech 5, BYU 3, South Dakota 3, Georgia Tech 3,	4	Stanford (1)	
8 Maryland 16-2 9 Arizona 15-2 10 UCLA 13-4 11 Indiana 14-4 12 Michigan 13-2 13 South Florida 13-1 14 Oregon 13-6 15 Ohio State 13-4 16 Arkansas 17-7 17 Georgia 17-7 18 West Virginia 17-3 19 Kentucky 15-6 20 Tennessee 13-6 21 Gonzaga 19-3 22 South Dakota State 19-2 23 Missouri State 15-2 24 DePaul 13-5 25 Rutgers 10-3 Others receiving votes: Oklahoma State 16, Northwestern 11, Florida Gulf Coast 8, Stephen F, Austin 6, Virginia Tech 5, BYU 3, South Dakota 3, Georgia Tech 3,	5	South Carolina	
8 Maryland 16-2 9 Arizona 15-2 10 UCLA 13-4 11 Indiana 14-4 12 Michigan 13-2 13 South Florida 13-1 14 Oregon 13-6 15 Ohio State 13-4 16 Arkansas 17-7 17 Georgia 17-7 18 West Virginia 17-3 19 Kentucky 15-6 20 Tennessee 13-6 21 Gonzaga 19-3 22 South Dakota State 19-2 23 Missouri State 15-2 24 DePaul 13-5 25 Rutgers 10-3 Others receiving votes: Oklahoma State 16, Northwestern 11, Florida Gulf Coast 8, Stephen F, Austin 6, Virginia Tech 5, BYU 3, South Dakota 3, Georgia Tech 3,	6		20-2
9 Arizona 15-2 10 UCLA 13-4 11 Indiana 14-4 12 Michigan 13-2 13 South Florida 13-1 14 Oregon 13-6 15 Ohio State 13-4 16 Arkansas 17-7 17 Georgia 17-4 18 West Virginia 17-3 19 Kentucky 15-6 20 Tennessee 13-6 21 Gonzaga 19-3 22 South Dakota State 19-2 23 Missouri State 19-2 24 DePaul 13-5 25 Rutgers 10-3 Others receiving votes: Oklahoma State 16, Northwestern 11, Florida Gulf Coast 8, Stephen F, Austin 6, Virginia Tech 5, BYU 3, South Dakota 3, Georgia Tech 3,		Baylor	
10         UCLA         13-4           11         Indiana         14-4           12         Michigan         13-2           13         South Florida         13-1           14         Oregon         13-6           15         Ohio State         13-4           16         Arkansas         17-7           17         Georgia         17-4           18         West Virginia         17-3           19         Kentucky         15-6           20         Tennessee         13-6           21         Gonzaga         19-3           22         South Dakota State         19-2           23         Missouri State         15-2           24         DePaul         13-5           25         Rutgers         10-3           Others receiving votes:         Oklahoma State 16,           Northwestern 11, Florida Gulf         Coast 8, Stephen F, Austin 6,           Virginia Tech 5, BYU 3, South         Dakota 3, Georgia Tech 3,			
11       Indiana       14-4         12       Michigan       13-2         13       South Florida       13-1         14       Oregon       13-6         15       Ohio State       13-4         16       Arkansas       17-7         17       Georgia       17-4         18       West Virginia       17-3         19       Kentucky       15-6         20       Tennessee       13-6         21       Gonzaga       19-3         22       South Dakota State       19-2         23       Missouri State       15-2         24       DePaul       13-5         25       Rutgers       10-3         Others receiving votes:       Oklahoma State 16,         Northwestern 11, Florida Gulf       Coast 8, Stephen F. Austin 6,         Virginia Tech 5, BYU 3, South       Dakota 3, Georgia Tech 3,	9		
12         Michigan         13-2           13         South Florida         13-1           14         Oregon         13-6           15         Ohio State         13-4           16         Arkansas         17-7           17         Georgía         17-4           18         West Virginia         17-3           19         Kentucky         15-6           20         Tennessee         13-6           21         Gonzaga         19-3           22         South Dakota State         19-2           23         Missouri State         15-2           24         DePaul         13-5           25         Rutgers         10-3           Others receiving votes:         Oklahoma State 16,           Northwestern 11, Florida Gulf         Coast 8, Stephen F. Austin 6,           Virginia Tech 5, BYU 3, South         Dakota 3, Georgia Tech 3,	10		
13         South Florida         13-1           14         Oregon         13-6           15         Ohio State         13-4           16         Arkansas         17-7           17         Georgia         17-4           18         West Virginia         17-3           19         Kentucky         15-6           20         Tennessee         13-6           21         Gonzaga         19-3           22         South Dakota State         19-2           23         Missouri State         15-2           24         DePaul         13-5           25         Rutgers         10-3           Others receiving votes:         Oklahoma State 16,           Northwesterm 11, Florida Gulf         Coast 8, Stephen F. Austin 6,           Virginia Tech 5, BYU 3, South         Dakota 3, Georgia Tech 3,	1 17		
14         Oregon         13-6           15         Ohio State         13-4           16         Arkansas         17-7           17         Georgia         17-4           18         West Virginia         17-3           19         Kentucky         15-6           20         Tennessee         13-6           21         Gonzaga         19-3           22         South Dakota State         19-2           23         Missouri State         15-2           24         DePaul         13-5           25         Rutgers         10-3           Others receiving votes:         Oklahoma State 16,           Northwestern 11, Florida Gulf         Coast 8, Stephen F. Austin 6,           Virginia Tech 5, BYU 3, South         Dakota 3, Georgia Tech 3,	12	Michigan Couth Florido	
15         Ohiō State         13-4           16         Arkansas         17-7           17         Georgia         17-4           18         West Virginia         17-3           19         Kentucky         15-6           20         Tennessee         13-6           21         Gonzaga         19-3           22         South Dakota State         19-2           23         Missouri State         15-2           24         DePaul         13-5           25         Rutgers         10-3           Others receiving votes:         Oklahoma State 16,           Northwestern 11, Florida Gulf         Coast 8, Stephen F. Austin 6,           Virginia Tech 5, BYU 3, South         Dakota 3, Georgia Tech 3,			
16     Arkansas     17-7       17     Georgía     17-4       18     West Virginia     17-3       19     Kentucky     15-6       20     Tennessee     13-6       21     Gonzaga     19-3       22     South Dakota State     19-2       23     Missouri State     15-2       24     DePaul     13-5       25     Rutgers     10-3       Others receiving votes:     Oklahoma State 16,       Northwestern 11, Florida Gulf     Coast 8, Stephen F. Austin 6,       Virginia Tech 5, BYU 3, South       Dakota 3, Georgía Tech 3,			
17         Georgia         17-4           18         West Virginia         17-3           19         Kentucky         15-6           20         Tennessee         13-6           21         Gonzaga         19-3           22         South Dakota State         19-2           23         Missouri State         15-2           24         DePaul         13-5           25         Rutgers         10-3           Others receiving votes:         Oklahoma State 16,           Northwestern 11, Florida Gulf         Coast 8, Stephen F. Austin 6,           Virginia Tech 5, BYU 3, South         Dakota 3, Georgia Tech 3,			
18         West Virginia         17-3           19         Kentucky         15-6           20         Tennessee         13-6           21         Gonzaga         19-3           22         South Dakota State         19-2           23         Missouri State         15-2           24         DePaul         13-5           25         Rutgers         10-3           Others receiving votes:         Oklahoma State 16,           Northwestern 11, Florida Gulf         Coast 8, Stephen F. Austin 6,           Virginia Tech 5, BYU 3, South         Dakota 3, Georgia Tech 3,			
19         Kentucky         15-6           20         Tennessee         13-6           21         Gonzaga         19-3           22         South Dakota State         19-2           23         Missouri State         15-2           24         DePaul         13-5           25         Rutgers         10-3           Others receiving votes:         Oklahoma State 1.6,           Northwestern 11, Florida Gulf         Coast 8, Stephen F. Austin 6,           Virginia Tech 5, BYU 3, South         Dakota 3, Georgia Tech 3,	18	West Virginia	
20 Tennessee 13-6 21 Gonzaga 19-3 22 South Dakota State 19-2 23 Missouri State 15-2 24 DePaul 13-5 57 Rutgers 10-3 Others receiving votes: Oklahoma State 16, Northwestern 11, Florida Gulf Coast 8, Stephen F. Austin 6, Virginia Tech 5, BYU 3, South Dakota 3, Georgia Tech 3,	19	Kentucky	
21 Gonzaga 19-3 22 South Dakota State 19-2 23 Missouri State 15-2 24 DePaul 13-5 25 Rutgers 10-3 Others receiving votes: Oklahoma State 16, Northwestern 11, Florida Gulf Coast 8, Stephen F. Austin 6, Virginia Tech 5, BYU 3, South Dakota 3, Georgia Tech 3,			
22 South Ďakota State 19-2 23 Missouri State 15-2 24 DePaul 13-5 25 Rutgers 10-3 Others receiving votes: Oklahoma State 1.6, Northwestern 11, Florida Gulf Coast 8, Stephen F. Austin 6, Virginia Tech 5, BYU 3, South Dakota 3, Georgia Tech 3,	21	Gonzaga	19-3
23 Missouri State 15-2 24 DePaul 13-5 25 Rutgers 10-3 Others receiving votes: Oklahoma State 16, Northwestern 11, Florida Gulf Coast 8, Stephen F. Austin 6, Virginia Tech 5, BYU 3, South Dakota 3, Georgia Tech 3,	22	South Dakota State	19-2
25 Rutgers 10-3 Others receiving votes: Oklahoma State 16, Northwestern 11, Florida Gulf Coast 8, Stephen F. Austin 6, Virginia Tech 5, BYU 3, South Dakota 3, Georgia Tech 3,	l 23	Missouri State	
Others receiving votes: Oklahoma State 16, Northwestern 11, Florida Gulf Coast 8, Stephen F. Austin 6, Virginia Tech 5, BYU 3, South Dakota 3, Georgia Tech 3,			
Oklahoma State 16, Northwestern 11, Florida Gulf Coast 8, Stephen F. Austin 6, Virginia Tech 5, BYU 3, South Dakota 3, Georgia Tech 3,	25	Rutgers	10-3
Northwestern 11, Florida Gulf Coast 8, Stephen F. Austin 6, Virginia Tech 5, BYU 3, South Dakota 3, Georgia Tech 3,	Oth	ers receiving votes:	
Coast 8, Stephen F. Austin 6, Virginia Tech 5, BYU 3, South Dakota 3, Georgia Tech 3,			,
Virginia Tech 5, BYU 3, South Dakota 3, Georgia Tech 3,			
Dakota 3, Georgia Tech 3,	U08	ist 8, Stephen F. Austin	16,
	l virg	gillia 100fl 5, BYU 3, S0	นเท
Maiguelle 1			
·	الالالا	daerre T	

1	UConn (30)	18-1
1 2 3 4 5 6 7	Stanford	21-2
3	Texas A&M (2)	20-1
4	NC State	15-2
5	Louisville	20-2
6	South Carolina	18-3
7	Baylor	17-2
8	Maryland	16-2
9	Arizona	15-3
10	UCLA	13-4
11	Indiana	14-4
12	Michigan South Florida	13-2 13-1
13 14	Ohio State	13-1
15		13-4
16	Oregon Arkansas	17-7
17	Kentucky	15-6
18	Georgia	17-4
19	Missouri State	15-2
	Gonzaga	19-3
21	Tennessee	13-6
22	West Virginia	17-3
23	DePaul	13-5
24	South Dakota State	19-2
25	Northwestern	12-5
Othe	ers receiving votes: Flo	rida Gulf
	st 45, Rutgers 32, Iow	
IVIISS	issippi State 6, Orego	n State
Okla	′ashington State 5, Tex lhoma State 4, Dayton	2 Coordia
Tock	i 2, Alabama 1, Marqu	2, Georgia otto 1
Rice	i 2, miavailia 1, iviaiyu 1	оно <b>т</b> ,
1 1100	-	
Lοι	isville in the Po	lle
-00	21341110 111 1110 1 0	113

		- 1
Louisville	in the Po	olls
	AP	
Preseason		
Nov. 30	5	n/a
Dec. 7	2	2
Dec. 14	2	2
Dec. 21	2	2
Dec. 28	2	2
Jan. 4	2	2
Jan. 11	2	2
Jan. 18	1	1
Jan. 25	1	1
1		

	le in the Po	
Date	AP	USAT
Feb. 1	1	3
Feb. 8	3	2
Feb. 15	3	2
Feb. 22	6	5
00. 22		

#### STAYING IN THE AP TOP 10

UofL has remained in the AP Top 10 for 72 straight polls and the USA Today Top 10 for 72 straight polls, both program records. Louisville has remained in the AP Top 25 for 101 straight weeks, dating back to Jan. 11, 2016, and the USA Today Top 25 for 103 weeks, both program records.

#### VS. AP TOP 25

UofL is 2-1 against Top 25 teams this season. They went 3-2 against AP Top 25 teams last year and Walz has 66 wins over AP Top 25 teams.

#### **TOP FIVE WINS**

Louisville is 0-1 against Top 5 teams this season. They went 2-0 against Top 5 teams in 2019-20. Walz has 12 wins against top five teams in his tenure.

#### PRESEASON AP AND USA TODAY RANKINGS

UofL was ranked fifth in the AP 2020-21 preseason poll, which equals its highest ever ranking in the poll. The Cardinals received 597 points, 66 points shy of fourth place Baylor. They were also picked fifth in the USA Today poll with 663 points, 39 points shy of fourth place Baylor. UofL also was picked fifth in the preseason AP poll in 2013-14, 2016-17 and 2018-19.

#### WIN OVER NO. 1

UoflL's 72-62 win over No. 1 Oregon last season marked its second ever win over a No. 1 team, first since their 82-81 victory over No. 1 Baylor in the 2013 NCAA Tournament. The Cards are 2-11 all-time against AP No. 1 teams (1-0 vs. Baylor, 1-0 vs. Oregon, 0-10 vs. UConn, 0-1 vs. ND).

#### **BIG TIME SPURTS**

- vs. EKU Used a 16-2 run to start second quarter to take 35-14 lead and put the game away.
   vs. DePaul Leading 26-23 over DePaul with 1:27 to go in the first, UofL used a 33-7 run over the next 10 minutes to build a 59-30 lead with 1:51 to go in the half.
- vs. UT Martin Used an 18-3 run over the final 6:58 of the first half to take a 40-27 halftime lead and break away from a solid Skyhawks team.
- at Duke UofL led by just six midway through the third quarter before going on an 18-5 run to blow the game open and cruise to a 73-49 win.
- vs. NKU The Cardinals trailed the Norse 41-36 with 5:14 to go in the third quarter before ending the quarter on 17-2 and 14-0 runs to take a 53-43 lead.
  - vs. Clemson UofL used a 15-2 run to build a 49-30 lead with 3:16 left in the third quarter.
  - vs. BC UofL led 68-56 entering fourth, used 14-6 run over 5:12 to extend the lead to 20.
- vs. FSU UofL led 20-19 after a FSU 3-pointer with 8:00 left in the second quarter, but an 11-2 run by the Cardinals over the next 2:54 put the hosts in control for good.
- vs. Syracuse Leading 39-38 with 6:12 in the third, UofL used an 8-0 run to go up 47-38 and then a 7-0 run to go 59-44 with 7:27 to go.
- vs. Wake Forest UofL trailed by nine midway through the fourth quarter before going on a 14-2 run to push back in front and set up a 65-63 win.
- vs. UNC Made eight of first 10 shots to take 12-2 and 21-9 leads to open game against the Tar Heels, then went on 21-5 run at end of first half and midway through third quarter to go up 67-35.\
  - at BC Tied at 33, UofL scored the next 14 points and BC never got within single digits again.

#### **BEST FANS IN THE COUNTRY**

UofL welcomed in a season-high 2,989 socially distanced fans versus NC State on Feb. 1. They are averaging 2,557 socially distanced fans this season. They averaged 9,159 fans per game in 2019-20, which topped the ACC and ranked fifth in the country. UofL averaged 9,818 in ACC games, including a season-high 12,086 fans vs. Notre Dame. They welcomed 12,008 fans for the exhibition against the USA National Team.

#### VAN LITH TWICE NAMED ACC FRESHMAN OF THE WEEK

Hailey Van Lith has twice been named ACC Freshman of the Week this season. She earned the honor after averaging 11.3 points, 7.0 rebounds, 2.3 assists and 1.7 steals, while shooting a perfect 10-10 from the free throw line to help the No. 2 Cardinals get wins over UT Martin, Virginia Tech and Clemson. She was also named ACC FOW after averaging 16.5 points and 9.5 rebounds, and shooting 52 percent from the floor and 6-12 from deep, in her first two games at UofL. She is the first UofL women's basketball player to earn ACC Freshman of the Week honors since Asia Durr did so on Feb. 1, 2016.

#### MOST POINTS IN PROGRAM HISTORY

UofL's 116 points against DePaul marked most points in program history, surpassing 115 points in a 115-51 win over Murray State on Nov. 24, 2017. Per StatsPass.com, Louisville's 116 points is the most points scored by a Division I team in regulation against an AP Top 25 opponent since at least 1999-2000.

- The 61 points in the first half tied the most points ever in half, matching the 61 they had in the second half of an 88-69 win over Canisius on Dec. 20, 2000.
- The 40 points in the third quarter marked a program record, surpassing the 37 they had in the third quarter of a 107-52 win over Tennessee State on Dec. 2, 2018 and in the second quarter of a 86-69 win over Hartford on Nov. 24, 2018.

#### REACHING THE CENTURY MARK IN BACK-TO-BACK GAMES

UofL scored 100 points in back-to-back games against EKU and DePaul, which marked the first time since they won 107-52 vs. Tennessee State on 12/2/18 and 102-62 vs. UT Martin on 12/4/18.

■ UofL has scored 100-plus in consecutive games four times in program history - 2013 (2x), 2018, 2020, but they have never scored 100-plus in three straight games.

#### MOST FIELD GOALS IN A GAME

Louisville's 49 field goals against DePaul also set a program record, surpassing the 47 they had against Murray State in that 115-51 win. They shot 60.5 percent (49-81) from the field, which is the best field goal percentage since they shot 63.5 percent (40-63) in a 90-72 win over Marquette in the first round of the NCAA Tournament on March 18, 2018.

#### **BIGGEST WIN OVER AN AP TOP 25 TEAM**

Louisville's 41-point margin in the win over DePaul marked its biggest win ever against an AP Top 25 team. Its previous high was a 34-point win (86-52) over No. 22 Iowa on Dec. 4, 2014.

## THREE CARDINALS WITH 20 POINTS IN THE GAME

Kianna Smith and Hailey Van Lith had 21 points, while Dana Evans added 20 points, in the win over DePaul becoming the first trio to score 20 points in a single game since Jill Morton (24), Sharon Bellamy (24) and Roscelle Bullock (22) did so in an 84-74 win at Memphis on Jan. 22, 1999.

#### **NEWBIES IN THE OPENER**

In the win over SEMO, Hailey Van Lith and Olivia Cochran became the first freshmen to start the season opener since Cierra Johnson started in a 100-57 win at UT Martin to begin the 2016-17 season. They were the first duo to start a season opener since Myisha Hines-Allen and Mariya Moore both started in an 89-69 win at IUPUI in 2014-15. Cochran led all scorers with 17 points, while Van Lith chipped in 13 - both becoming the first freshmen to score in double digits in the season opener since Asia Durr scored 12 points in a 75-71 loss to California to open the 2015-16 season. They were the first freshmen duo to both score in double figures in their debut since Moore had 22 and Hines-Allen had 11 in 2014-15.

### **CAREER 20-POINT GAMES**

Elizabeth Palegun (0 at Hoff 6 earger)

Elizabeth Balogun (0 at U	ofL, 6 career)	
North Carolina*	1/31/19	35
	1/20/19	
	1/17/19	
	12/30/18	
	12/20/18	
Appalachian State*	11/11/18	21
Elizabeth Dixon (1 at UofL	4 career)	
Miami	1/26/21	21
	2/7/19	
	1/10/19	
Dana Evans (28)		
at Pitt	2/18/21	29
	2/11/21	
	2/7/21	
	2/4/21	
NO State	2/1/21	20
	1/26/21	
Syracuse		2
Boston College	1/14/21	24
at Virginia Tech	1/7/21	22
	1/5/21	
	1/1/21	
	12/9/20	
	12/6/20	
	12/4/20	
Eastern Kentucky	11/29/20	20
vs. Svracuse		23
Virginia	1/23/20	21
at North Carolina	1/19/20	22
	1/16/20	
	1/12/20	
	1/2/20	
	12/19/19	
	11/29/19	
	11/24/19	
	11/14/19	
	1/31/19	
Notthern Rentucky	12/15/10	23
Hailey Van Lith (2)		
vs. DePaul	12/4/20	21
Eastern Kentucky	11/29/20	20
Kianna Smith (2 at UofL,	4 career)	
Georgia Tech	2/21/21	21
vs DePaul	12/4/20	21
Oregon	2/8/19	20
ve Virginia	3/16/18	ວດ
vo. viigiiiia		20

#### **CAREER DOUBLE-DOUBLES**

Elizabeth Balogun ( Oklahoma State Louisville* Boston College*		12 pts., 10 rebs. 13 pts., 10 rebs. 18 pts., 17 rebs.
Olivia Cochran (3) at Wake Forest at Duke vs. DePaul	1/24/21 12/9/20 12/4/20	10 pts., 11 rebs. 11 pts., 12 rebs. 19 pts., 10 rebs.
Liz Dixon (2 at UofL Florida State Western Kentucky Duke* Boston College* Georgia* Western Carolina*	, 6 career) 1/17/21 11/5/19 1/10/19 1/3/19 11/18/18 11/14/18	10 pts., 10 rebs. 10 pts., 13 rebs. 22 pts., 17 rebs. 12 pts., 10 rebs. 10 pts., 11 rebs. 13 pts., 10 rebs.
Dana Evans (2) at Kentucky Kentucky Kianna Smith (1)	12/15/19 12/17/17	18 pts., 10 ast. 11 pts., 10 ast.
Northern Kentucky  Hailey Van Lith (1) vs. EKU	1/1/21 11/29/20	11 pts., 10 reb. 20 pts., 11 ast.

#### **MOST UOFL VICTORIES**

Last year, for the second straight season, Louisville entered postseason play with 27 wins. Despite the NCAA Tournament not taking place, their 28 wins rank seventh all-time in program history. The top seven and 10 of the 11 top win totals in program history have come under Walz.

# BEST THREE-YEAR STRETCH IN PROGRAM HISTORY

UofL is 80-10 (.889) over the last three seasons. From 2017-2020, they went 96-11 (.897), which marks the fewest losses and best winning percentage over a three-year span in program history. Despite not getting an expectability to play

history. Despite not getting an opportunity to play in the NCAA Tournament last season, the 96 wins over the previous three years rank second all-time to the 97 (97-15) they won during the 2016-17, 2017-18 and 2018-19 seasons.

,	Year	Record	NCAA Postseason
	2017-18	36-3	Final Four
	2008-09	34-5	NCAA Runner-Up
	2013-14	33-5	Elite Eight
	2018-19	32-4	Elite Eight
	2016-17	29-8	Sweet 16
	2012-13	29-9	NCAA Runner-Up
	2019-20	28-4	*No NCAA Tourney
	2006-07	27-8	NCAA 2nd Rd.
	2014-15	27-7	Sweet 16

**Most UofL Victories** 

#### MELTING PUT

Of the 12 student-athletes on its roster, seven are from different states (California, Georgia, Indiana, Kentucky, North Carolina, Tennessee, Washington). Norika Konno is from Sendai, Japan, Merissah Russell is from Ottawa, Ontario, while Elizabeth Balogun was born in Lagos, Nigeria.

# RETURNING POINT PRODUCTION

After losing five players to graduation (Diop, Dunham, Jones, Laemmle, Shook), UofL returns 33.2 points per game, 45.5 percent of their production from a year ago.

#### **RETURNING SHOOTERS**

Louisville returns its two top 3-point shooters from last season with Dana Evans and Elizabeth Balogun. The duo made 125 of the 202 made

Returning Production from 2019-20								
	Per Game	Pct.%						
Points	33.2	45.5						
3-Pointers	4.0	63.3						
Rebounds	13.9	35.0						
Assists	8.7	54.5						
Steals	2.9	38.8						
Blocks	1.9	34.3						
Career Starts at UofL: 70								

2020-21 ACC Preseason Blue Ribbon Poll

9. Georgia Tech

12. Wake Forest

13. Clemson

14. Virginia

15. Pitt

10. Duke

11. Miami

3-pointers last season, which accounted for 61.9 percent of their made threes. Evans led the ACC with 90 made 3-pointers and shot 43.1 percent, while Balogun made 35 and shot 32.1 percent.

#### **JUST TWO RETURNING STARTERS**

The Cardinals return two starters from a year ago (Dana Evans, Elizabeth Balogun). Evans started 29 of 30 games played. She has 35 career starts and is UofL's active leader. Balogun started 26 of 28 games played last season. Elizabeth Dixon made four starts last season, while Mykasa Robinson made three starts a season ago and has five career starts at Louisville. Kianna Smith made 64 starts in 65 games in her two years at Cal, while Balogun and Dixon started all 30 games during their freshman season at Georgia Tech.

#### **GIVE ME FIVE**

Louisville returns just five players that saw game action a year ago - Evans, juniors Elizabeth Balogun, Elizabeth Dixon and Mykasa Robinson, along with sophomore Norika Konno. Evans and Robinson are lone players with three or more years of experience with the Cardinals as Evans enters her fourth season and Robinson her third.

1. Louisville

2. NC State

3. Syracuse

4. Notre Dame

6. Florida State

7. Virginia Tech

8. Boston College

5. North Carolina

# LOUISVILLE PICKED FIRST IN ACC PRESEASON POLLS

UofL was picked first in the league after winning three straight regular season titles. The Cards received 45 of 57 first-place votes from Blue Ribbon Panel for 840 points and 13 of 15 first-place votes from the head coaches for 223 points. Louisville was chosen as the preseason favorite for the second consecutive season.

#### PRESEASON ACCOLADES

- Elizabeth Balogun Entering her second season at Louisville, Balogun was named to the Miller Award Watch List.
- Dana Evans After being named a WBCA All-American and ACC Player of the Year a season ago, Evans racked up the preseason honors leading into her senior season. She is one of five Associated Press Preseason All-Americans, ACC Preseason Player of the Year, Preseason First Team All-ACC, while being named to the Naismith Award, Wooden Award and Dyrsdale Award Watch Lists
- Kianna Smith After sitting out last season, Smith was named to the Preseason ACC Newcomer Watch List.
- Hailey Van Lith In addition to being named to the Preseason ACC Newcomer Watch List, Van Lith was named to the Naismith Award and Lieberman Watch List.

### THE LAST TIME LOUISVILLE ...

#### Defeated an AP Top 5 team:

Feb. 13, 2020 - No. 4 NC State, W, 66-59

#### Defeated an AP Top 25 team:

Jan. 21, 2021 - No. 23 Syracuse, W, 67-54

### Scored 100 or more points:

Dec. 4, 2020 - No. 20 DePaul, W, 116-75

### Scored less than 50 points:

Jan. 21, 2018 - No. 12 Florida State, L, 50-49

#### Allowed 100 or more points:

Dec. 20. 2009 - Kentucky, L. 101-67

### Held a team to less than 50 points:

Jan. 10, 2021 - vs. Clemson, W, 70-45

#### Won an overtime game:

Dec. 19, 2019 - at UT Martin, W, 71-63 (2OT)

#### Lost an overtime game:

March 30, 2018 - No. 4 Miss. State, L, 73-63 (OT)

#### Played a double-overtime game:

Dec. 19, 2019 - at UT Martin, W, 71-63 (2OT)

## THE LAST TIME UOFL HAD ...

#### A player score 30 points:

47, Asia Durr vs. NC State (2/28/19)

#### A player score 35 points:

47, Asia Durr vs. NC State (2/28/19)

#### A player score 40 points:

47, Asia Durr vs. NC State (2/28/19)

#### Two players score 20 points in a game:

25, Dana Evans; 21, Kianna Smith vs. GT (2/11/21)

### Three players score 20 points in a game:

21, Kianna Smith; 21, Hailey Van Lith; 20, Dana Evans vs. DePaul (12/4/20)

#### A player grab 15 boards:

15, Kylee Shook vs. Oregon (11/30/19)

#### A player grab 20 boards:

20, Angel McCoughtry vs. Syracuse (2/3/09)

## Two or more players grab 10 rebounds in a game:

15, Kylee Shook; 12, Bionca Dunham vs. Oregon (11/30/19)

## A player dish out 10 assists:

10, Dana Evans at Kentucky (12/15/19)

## A player record five or more steals:

5, Mykasa Robinson at Pitt (2/18/21)

### A player with five or more blocked shots:

5, Kylee Shook at Pitt (2/23/20)

### Two players record a double-double:

Dana Evans, Kylee Shook at Kentucky (12/15/19)

#### Three players record a double-double:

M. Hines-Allen, M. Moore, S. Fuehring vs. Va. Tech (2/9/17)

## Six players score in double figures:

Cochran (17), Dixon (13), Evans (13), K. Smith (13), Van Lith (11), Balogun (10) vs. UNC (1/28/21)

#### Seven players score in double figures:

Durr (12), Fuehring (12), Jones (12), Dunham (11), Hines-Allen (11), Shook (11), Evans (10) vs. TSU (12/12/17)

#### A player records a triple-double:

11 pts., 11 rbs., 10 assts. Mariya Moore vs. Syracuse (12/29/16)

#### A player with 7 or more 3-pointers:

7, Dana Evans at Boston College (1/16/20)

## A player with 10 or more made free throws:

10, Dana Evans at UT Martin (12/19/19)

### A player hit a last-second shot to win a game:

Sam Fuehring, :02.5 vs. Arizona State, 58-56 (11/23/18)

#### EVANS NAMED ACC PLAYER OF THE YEAR, WBCA ALL-AMERICAN

Dana Evans was named ACC Player of the Year, All-ACC First Team, All-ACC Academic Team and All-ACC Tournament Team. She is the first player in ACC history to go from Sixth Player of the Year to ACC Player of the Year. She was named one of 10 WBCA All-Americans, joining Angel McCoughtry and Asia Durr as one of three WBCA All-Americans in program history.

#### WALZ IN THE BIG DANCE

Walz boasts a 30-11 record in NCAA Tournament games. He is eighth all-time in winning percentage and 4th among active coaches. He has directed UofL to a pair of national runner-up finishes (2009, 2013), three Final Fours (2009, 2013, 2018), five Elite Eights (2009, 2013, 2014, 2018, 2019), nine trips to the Sweet 16 and 11 NCAA Tournaments.

NCA	NCAA Tournament All-Time Winning Percentage									
No.	Coach	Record	Years							
1.	Geno Auriemma, UConn	.858 (121-20)	1989-pres							
2.	Pat Summitt, Tennessee	.830 (112-23)	1982-2012							
3.	Kim Mulkey, Baylor	.769 (50-15)	2001-pres							
4.	Vic Schaefer, Mississippi St.	.760 (16-5)	1990-pres							
5.	Linda Sharp, USC/Texas St.	.760 (19-6)	1982-1997							
6.	Leon Barmore, Louisiana Tech	.747 (56-19)	1983-2002							
7.	Muffet McGraw, Notre Dame	.736 (67-24)	1987-2020							
8.	Jeff Walz, Louisville	.732 (30-11)	2008-pres							
9.	Tara VanDerveer, OSU, Stan	.731 (87-32)	1982-pres							
10.	Brenda Frese, Maryland	.700 (35-15)	2002-pres							

#### WALZ NAMED USA BASKETBALL NATIONAL COACH OF THE YEAR

Louisville head coach Jeff Walz was recognized prior to the game vs. the USA Women's National Team last season as the recipient of the 2019 USA Basketball National Coach of the Year. Walz led the USA Basketball team to a perfect 7-0 record and a gold medal at the 2019 FIBA U19 World Cup in Bangkok, Thailand, With Walz at the helm, the USA U19 women topped its competition by an average of 25.2 points per game, including beating Australia 74-70 in overtime in the gold medal contest.

#### CARDINALS SIGN SCHETNAN AND VERHULST TO 2021 CLASS

Sydni Schetnan, a 6-foot-5 post player from Sioux Falls, S.D., and Payton Verhulst, a 6-foot-1 guard from De Soto, Kan., signed National Letters of Intent with the Louisville women's basketball program. ESPN HoopGurlz ranks the recruiting class as No. 20 in the nation.

■ Schetnan is ranked as No. 69 prospect by Collegiate Girls Basketball Report and No. 101 by PASS. She is ranked as a three-star prospect and the 10th best post player by espnW Hoop Gurlz. She is listed as a four-star prospect by Prospects Nation and the 11th best post player. She earned First Team Class AA All-State honors in 2020 after averaging 12.8 points and 8.3 rebounds, while shooting 48 percent from the floor. She blocked an impressive 75 shots in just 20 games, good for 3.8 blocks per game. She helped lead Washington to a 12-8 record and a spot in the Class AA state basketball tournament. She had 24 points, eight rebounds, three steals, two blocks, and an assist in a 65-48 win over No. 11 Mitchell in the state playoffs before the cancellation of tournament. Schetnan comes from a super-athletic family as her father ran cross country at North Dakota and her mother played basketball at South Dakota State and then ended her career at the University of South Dakota-Sioux Falls. She has a cousin that plays football at Iowa, two cousins that played volleyball at SDSU and her grandfather had a legendary career as boys basketball coach at Dakota Wesleyan that earned him a spot in the South Dakota Sports Hall of Fame. She is an exceptional volleyball player and plans to play both basketball and volleyball at the University of Louisville.

■ Verhulst, a McDonald's All-American, is a five-star prospect and is ranked as high as No. 8 overall by PASS and No. 9 by Collegiate Girls Basketball Report. espnW Hoop Gurlz ranked her No. 12 overall and as the fourth best guard. Prospect Nation listed her as the 10th best player and fifth best guard. She was named the 2020 Kansas Gatorade Player of the Year and a Naismith Trophy All-American. She was named First Team All-state following her freshman, sophomore and junior campaigns. As a junior, she started every game and averaged 17.8 points, 7.0 rebounds, 3.7 assists and 2.5 steals per game while leading Bishop Miege to a 21-2 overall record. During her freshman and sophomore seasons, she helped lead Bishop Miege to a combined 48-1 record, winning the state title as a sophomore and reaching the state title game as a freshman. She averaged 17.0 points, 7.0 rebounds, 6.0 assists, 4.0 steals and 3.0 blocks as a sophomore, and 13.0 points, 6.0 rebounds, 3.0 rebounds, 2.0 steals and 1.0 blocks as a freshman. Verhulst has an impressive international resume, as well. She was named 2019 FIBA Americas U16 Championship MVP after leading the team to a 6-0 record and a gold medal in Puerto Aysen, Chile. She started all six games and averaged 14.5 points and 2.8 rebounds.

#### TOP TEAM EFFORTS UNDER JEFF WALZ

Most points scored in a game: 116 vs. DePaul, 12/4/20 (UofL 116, DePaul 75)

Most field goals made in a game: 49 vs. DePaul, 12/4/20 (UofL 116, DePaul 75)

Most 3-point field goals made in a game: 18 vs. Syracuse. 2/11/12 (UofL 89, SU 62)

Most free throws made in a game: 32 vs. Rutgers, 1/11/09 (UofL 64, RU 59)

Most free throws attempted in a game: 42 vs. Rutgers, 1/11/09 (UofL 64, RU 59)

Most total rebounds in a game: 68 vs. Loyola-Chicago, 11/9/13 (UofL 101, LC 54)

Most assists in a game: 28 vs. Ball State, 12/17/13 (UofL 105, BSU 67); vs. Chattanooga, 3/18/17 (UL 82, UTC 62)

Most steals in a game: 24 vs. BYU, 3/21/15 (UofL 86, BYU 53)

Most blocked shots in a game: 11 vs. DePaul, 12/4/20 (UofL 116, DePaul 75); vs. TSU, 12/2/18 (UofL 107, TSU 52) Fewest turnovers in a game: 3 vs. Oregon State, 3/26/18

(UofL 76, OSU 43) Fewest points allowed in a game: 25 vs. Tennessee State, 12/31/12 (UofL 88, TSU 25)

Largest margin of victory: 74 vs. Wagner, 12/21/12 (UofL 106. WC 32)

Highest field goal percentage in a game: .678 (40-59) vs. IPFW, 11/29/10 (UofL 100, IPFW 79)

Highest 3-point percentage in a game (min. 8 attempts): .714 (10-14) vs. Rutgers, 3/8/09 (UofL 87, RU 82, 2 OT)

Lowest field goal percentage allowed: .167 (9-54) Tennessee State, 12/31/12 (UofL 88, TS 25)

#### **HONORS**

Elizabeth Balogun 2020 Miller Award Watch List 2019-20 espnW rop 25 - rated #23 2019-20 Citizen Naismith Watch List 2019-20 Preseason All-ACC 2018-19 ACC Freshman of the Year

Elizabeth Dixon 2018-19 ACC All-Freshman Team

Dana Evans
2018-19 ACC All-Freshman Team

Dana Evans
2020-21 Senior CLASS Award Candidate
2020-21 Naismith Award Midseason Team
2020-21 Wade Trophy Midseason Watch List
2020-21 Dans Staley Award Late Watch List
espniw Player of the Week - Feb. 8, 2021
ACC Player of the Week - Feb. 8, 2021
ACC Player of the Week - Feb. 8, 2021
2020-21 Drysdale Award Top 10
2020-21 Wooden Award Midseason Top 20
USBWA National Player of the Week - Jan. 26, 2021
ACC Player of the Week - Jan. 25, 2021
ACC Player of the Week - Jan. 25, 2021
2020 AP Preseason Alk-American
2020 Preseason ACC Player of the Vear
2019-20 WBCA First Team All-American
2019-20 AUG Call-Academic Team
2020 All-ACC Tournament Team
Wooden Award National Ballot
Wade Trophy Midseason Watch List
Rated No. 7 on sepniw Top 25
Citizen Naismith Trophy Semifinalist
Dawn Staley Award Midseason Watch List
Dawn Staley Award Mids

2017-18 Preseason ACC Watch List

College Sports Madness ACC Player of the Week - Jan. 18, 2021 2020 Preseason ACC Newcomer Watch List

Hailey Van Lith 2020 Lieberman Award Top 10 ACC Freshman of the Week - Jan. 11, 2021 ACC Freshman of the Week - Nov. 30, 2020 2020 Preseason ACC Newcomer Watch List 2020 Naismith Award Watch List

Jeff Walz 2021 Naismith Coach of the Year Watch List

2020 Naismith Coach of the Year Semifinalist 2019 USA Basketball National Coach of the Year

2018-19 Naismith Coach of the Year Candidate

2017-18 ACC Coach of the Year

## 2020-21 Women's Basketball Results

RECORD: 20-2 Overall (Home: 13-1; Away: 6-1; Neutral: 1-0; ACC: 13-2)

Date	Opponent	Dec.	Result	Margin	Rec.	High Scorer	High Rebounder	High Assists A	tendance
N 25	at Southeast Missouri	W	74-53	+21	1-0	17 - Cochran	8 - Cochran, Van Lith	6 - Evans	475
N 29	EASTERN KENTUCKY	W	101-58	+43	2-0	20 - Evans, Van Lith	11 - Van Lith	7 - Evans	2,614
D 4	vs. DePaul	W	116-75	+41	3-0	21 - K.Smith, Van Lith	10 - Cochran	7 - Evans	0
D 6	UT MARTIN	W	85-67	+18	4-0	26 - Evans	10 - Cochran	3 - Robinson, Van Lith	2,709
D 9	at Duke	W	73-49	+24	5-0	24 - Evans	12 - Cochran	3 - Van Lith	0
J 1	NKU	W	74-64	+10	6-0	20 - Evans	10 - K. Smith	5 - Balogun, Evans	0
J 2	BELLARMINE	W	97-46	+51	7-0	15 - Cochran	8 - Van Lith	3 - Evans, Konno, Robinso	n 2,718
J 5	UT MARTIN	W	96-61	+35	8-0	29 - Evans	6 - Cochran	5 - Evans	2,754
J 7	at Virginia Tech	W	71-67	+4	9-0	22 - Evans	7 - Van Lith	3 - Evans, Van Lith	250
J 10	CLEMSON	W	70-45	+25	10-0	17 - K. Smith	9 - Cochran, Van Lith	6 - K. Smith	2,734
J 14	BOSTON COLLEGE	W	89-70	+19	11-0	24 - Evans	7 - Cochran, Dixon	4 - Van Lith	2,604
J 17	FLORIDA STATE	W	84-56	+28	12-0	16 - K. Smith	10 - Dixon	8 - Evans	2,804
J 21	SYRACUSE	W	67-54	+13	13-0	21 - Evans	8 - Dixon, Van Lith	7 - Evans	2,643
J 24	at Wake Forest	W	65-63	+2	14-0	25 - Evans	11 - Cochran	3 - Evans, Robinson	0
J 26	MIAMI	W	79-76	+3	15-0	21 - Dixon	9 - Dixon	5 - Evans	2,653
J 28	NORTH CAROLINA	W	79-68	+11	16-0	17 - Cochran	7 - Cochran, Balogun	5 - Balogun	2,748
F 1	NC STATE	L	60-74	-14	16-1	29 - Evans	9 - Cochran	2 - Robinson	2,989
F 4	at Boston College	W	97-68	+29	17-1	23 - Evans	8 - Robinson	5 - Evans	0
F 7	NOTRE DAME	W	71-65	+6	18-1	27 - Evans	11 - Cochran	5 - Evans	2,912
F 11	GEORGIA TECH	W	85-70	+15	19-1	25 - Evans	9 - Dixon	7 - Evans	2,914
F 18	at Pittsburgh	W	82-58	+24	20-1	29 - Evans	9 - Robinson	5 - Robinson	500
F 21	at Florida State	L	59-68	-9	20-2	13 - Evans	9 - Cochran	5 - Evans	1,258

North Carolina

North Carolina State

LOUISVILLE

LOUISVILLE

Louisville

Notre Dame

LOUISVILLE

Georgia Tech LOUISVILLE

Pittshurgh

Louisville Florida State

Louisville

Boston College

26-58 30-64

28-64 23-60

27-63

37-65

26-66

27-68

25-60

32-65

21-66

33-65

19-60

21-60

#### 2020-21 Louisville Women's Basketball Game-by-Game Team Statistics FG-FGA FT-FTA ŢΟ TOT **Teams** Pct .273 3FG-FGA Pct .357 Pct .818 **0** 16 **D** 20 Blk Stl **1Q** 16 **4Q** 12 OT PF-D 2Q 3Q Southeast Missouri 22-2 17-0 19 16 53 74 15-55 18-22 Louisville .406 2-17 .118 20-27 .741 24 26 50 **1**5 10 11 18 20 18 18 Eastern Kentucky 19-56 .339 6-23 .261 14-20 .700 29 13-0 20 12 19 55 14 LOUISVILLE 38-83 .458 .389 11-15 .733 25 33 58 18-0 23 13 13 17 26 25 33 101 DePaul 23-81 .284 21 19 40 10 20 13 21 75 4-27 .148 25-37 .676 15-0 0 8 24 17 Louisville 49-81 .605 6-16 .375 12-16 .750 13 42 55 31-0 26 22 11 8 30 31 40 15 116 **UT Martin** 21-51 .412 .350 .720 35 11 19 13 25 19 67 3 LOUISVILLE .420 7-23 .304 20-29 .690 12 31 43 26-0 12 9 15 24 21 85 Duke 22-61 361 .063 .571 .909 10 13 49 3 Louisville 28-63 .444 7-16 .438 10-11 12 26 38 10-0 9 12 4 21 14 14 24 73 Northern Kentucky 11 13 14 22 64 45 LOUISVILLE 30-72 .417 4-22 .182 10-13 .769 32 18-0 18 13 11 15 16 21 74 Bellarmine .167 9-11 21-0 46 31 26 25 LOUISVILLE 39-64 .609 3-16 .188 16-24 .667 17 48 8-0 18 8 8 6 26 20 97 .286 .708 28 18 61 UT Martin 20-50 16-0 18 LOUISVILLE 33-67 .493 13-26 .500 17-19 .895 12 27 39 20-0 17 9 4 10 21 28 29 18 96 22-56 .300 17-26 10 24 6 20 67 Virginia Tech .654 Louisville 30-62 .484 5-17 .294 6-7 .857 7 26 33 19-2 10 15 4 8 25 17 12 17 71 Clemson 19-70 .000 .778 21 43 8 45 LOUISVILLE 27-59 .458 8-22 .364 8-9 .889 10 31 41 17-0 18 16 9 9 16 18 19 17 70 **Boston College** 27-62 .435 8-22 364 8-10 .800 11 7 20 31 9 16 12 70 32 13 LOUISVILLE 34-60 .567 10-21 .476 11-13 .846 25 14-0 16 3 6 26 16 26 21 89 Florida State 21-52 404 4-13 .308 10-16 .625 6 19 25 13-0 6 14 11 56 LOUISVILLE 32-59 .542 11-23 .478 9-10 .9009 29 38 15-022 11 5 4 17 26 21 20 84 Syracuse .545 .750 13 12 23-59 .390 2-13 .154 6-11 14 21 35 10-0 15 4 14 15 15 10 54 20 LÕUISVILLE 9 6 67 26-56 .464 12-27 444 3-4 26 35 12-0 18 4 17 15 15 25-63 .500 1.000 63 Wake Forest .397 1-11 .091 12-24 24 19 43 32 18-0 11 6 10 18 21 14 13 19-0 9 8 19 Louisville 23-58 .397 6 - 18.333 13 - 1319 11 4 16 14 16 65 76 79 .444 23-0 22-0 14 13 23 22 20 21 20 Miami 28-59 475 8-18 12-18 .667 12 20 32 34 11 6 4 LOUISVILLE 22 21-27 11 0 24-52 .462 10-30 .778 23 15 14

.714 .875

1.000

.750

.625

.813

.875

.667

.667

.938

471

.867

.711

.636

8

8

13 31

13 14

17

11

12 29

10

21

14 30 44

19 26

14

9

6

26

23

26

30 41

24

28

19

13-1 15-0

13-0 13-0

21-0

15-0

16-0

10-0

16-0

18-1

15-0

16-0

21-0

26-0

35 34

44 29

27

43

41

34 37

40

45

41

10 6

14 2

<u>1</u>1

11

11

10

16

14 6 13 13 Λ

10 16

15

14

12 12 8

18 14

17 9

17 20

18

13

24

68

5

9

3 9

65

8

6

5

16 30 14 25

18 11 7 20 19 25

18

25

29

17

21 21 16 13

20

19

**1**7 16 28

14

13 21

17 16

8

17 24

18

14 11 29

.429 .462

.286

.421

.500 .435

.300

.346

462

.429

.421

.188

.231

.150

10-14

12-12

13-16

8-12

14-21

15-16

8-17

13-15

14-22

7-8

6-8

6-14 12-26

6-21 8-19

9-18

6-20

9-26

6-13

6-14

8-19

3-16

3-13 3-20

10-23

448

.469

.438 .383

.429 .569

394

.397

417

.492

.318

.508

317

.350

68 79

74

60

68 97

65

71 70

85

58

82

68

59

22

8

16

15

19

25

18

21

<u>16</u>

16

16

16 14

22 25

ZUZU-ZI EUUISVIII	2020-21 Louisville Wollien's Dasketball Specialty Statistics										
GAME	Points in Paint	Points Off TO	2nd Chance	Fast Break	Bench	Largest Lead	Largest Deficit	Times Tied	Lead Changes		rgins Final
Southeast Missouri	34/12	26/10	21/13	12/0	18/10	26 (4th, 3:20)	2 (1st, 1:18)	1	10	+14	+21
EKU	44/24	23/14	19/4	12/4	25/14	45 (4th, 1:05)	-	0	0	+17	+43
DePaul	74/36	36/17	14/21	32/17	51/31	51 (4th, 3:54)	-	0	0	+24	+41
UT Martin	40/24	13/8	12/2	13/0	36/5	21 (4th, 5:13)	3 (1st, 8:14)	2	10	+13	+18
Duke	38/36	23/4	11/15	9/10	6/4	27 (4th, 2:49)	2 (1st, 9:03)	1	3	+13	+24
Northern Kentucky	48/32	17/6	14/8	11/8	18/10	11 (4th, 6:11)	5 (3rd, 5:14)	9	6	+2	+10
Bellarmine	64/24	20/1	25/4	4/0	52/15	51 (4th, 1:01)	3 (1st, 9:44)	0	1	+31	+51
UT Martin	30/24	26/7	7/4	9/4	28/16	37 (3rd, 0:45)	2 (1st, 9:24)	1	3	+25	+35
Virginia Tech	42/28	14/16	7/10	15/7	21/13	16 (2nd, 3:51)	3 (1st, 9:20)	2	9	+9	+4
Clemson	26/24	18/14	10/11	5/4	24/12	26 (4th, 2:31)	2 (1st, 7:27)	4	4	+8	+25
Boston College	42/32	16/10	14/12	8/2	10/25	23 (4th, 2:27)	2 (1st, 9:57)	0	3	+14	+19
Florida State	30/20	6/13	4/8	7/4	35/3	28 (4th, 0:40)	2 (1st, 9:05)	5	7	+12	+28
Syracuse	22/36	13/11	6/15	4/4	10/18	15 (4th, 7:27)	4 (2nd, 5:23)	4	6	+3	+13
Wake Forest	32/38	14/11	13/19	8/3	11/14	9 (2nd, 9:20)	9 (4th, 7:15)	7	10	+2	+2
Miami	26/30	14/14	13/20	2/4	29/16	16 (3rd, 4:03)	-	1	0	+8	+3
North Carolina	28/36	18/5	11/7	2/7	15/33	32 (3rd, 2:52)	-	0	0	+25	+11
North Carolina State	18/36	9/10	3/11	7/4	7/18	4 (1st, 4:11)	18 (4th, 4:19)	4	5	-4	-14
Boston College	50/32	21/15	26/10	8/8	32/9	29 (4th, 0:11)	3 (1st, 9:34)	2	1	+12	+29
Notre Dame	30/36	11/12	4/2	10/8	16/29	11 (3rd, 8:44)	5 (1st, 2:10)	1	5	+8	+6
Georgia Tech	44/30	13/8	13/14	6/4	22/14	16 (3rd, 5:59)	7 (1st, 1:48)	5	4	+8	+15
Pittsburgh	46/22	21/6	14/8	16/4	18/19	27 (4th, 1:01)	-	1	0	+6	+24
Florida State	24/28	9/8	10/14	8/11	16/12	7 (3rd, 5:51)	9 (4th, 0:44)	6	8	-2	-9

## 2020-21 Team Extended Statistics

##	Player	gp-gs	min	avg	tg-tga	tg%	3tg-tga	3tg%	tt-tta	ft%	ott	det	tot	avg	pt	dq	а	a/g	to	to/g	a/to	blk	blk/g	sti sti/g	pts	avg
01	Dana Evans	22-22	715	32.5	167-375	.445	54-142	.380	70-74	.946	5	55	60	2.7	36	0	95	4.32	44	2.00	2.16	1	0.05	31 1.41	458	20.8
14	Kianna Smith	20-13	534	26.7	90-197	.457	43-110	.391	12-15	.800	17	58	75	3.8	41	2	42	2.10	20	1.00	2.10	9	0.45	22 1.10	235	11.8
44	Olivia Cochran	21-17	448	21.3	93-156	.596	1-5	.200	48-64	.750	43	100	143	6.8	45	0	14	0.67	36	1.71	0.39	20	0.95	11 0.52	235	11.2
10	Hailey Van Lith	22-22	644	29.3	87-206	.422	33-92	.359	36-45	.800	31	90	121	5.5	47	0	45	2.05	41	1.86	1.10	6	0.27	23 1.05	243	11.0
22	Elizabeth Dixon	22-7	431	19.6	77-133	.579	0-0	.000	33-43	.767	55	78	133	6.0	40	0	9	0.41	20	0.91	0.45	29	1.32	9 0.41	187	8.5
04	Elizabeth Balogun	21-15	472	22.5	55-120	.458	21-65	.323	22-28	.786	27	60	87	4.1	48	1	42	2.00	30	1.43	1.40	37	1.76	23 1.10	153	7.3
11	Norika Konno	22-0	268	12.2	27-58	.466	9-25	.360	10-13	.769	16	18	34	1.5	19	0	24	1.09	18	0.82	1.33	6	0.27	10 0.45	73	3.3
00	Ramani Parker	13-0	75	5.8	16-21	.762	0-0	.000	8-12	.667	9	20	29	2.2	15	0	0	0.00	9	0.69	0.00	4	0.31	0 0.00	40	3.1
02	Ahlana Smith	19-4	201	10.6	22-51	.431	5-20	.250	6-11	.545	6	11	17	0.9	16	0	14	0.74	13	0.68	1.08	4	0.21	11 0.58	55	2.9
13	Merissah Russell	16-0	126	7.9	16-35	.457	1-6	.167	10-15	.667	14	27	41	2.6	18	0	8	0.50	9	0.56	0.89	1	0.06	4 0.25	43	2.7
31	Nyah Green	5-0	52	10.4	5-19	.263	1-6	.167	0-0	.000	5	5	10	2.0	8	0	1	0.20	2	0.40	0.50	0	0.00	0 0.00	11	2.2
05	Mykasa Robinson	22-10	419	19.0	14-40	.350	0-1	.000	6-12	.500	33	54	87	4.0	45	0	49	2.23	21	0.95	2.33	2	0.09	23 1.05	34	1.5
03	Malea Williams	6-0	15	2.5	2-5	.400	1-2	.500	2-2	1.000	0	5	5	0.8	1	0	0	0.00	1	0.17	0.00	1	0.17	0 0.00	7	1.2
	Total	22	4400		671-1416	.474	169-474	.357	263-334	.787	274	616	890	40.5	379	3	343	15.59	269	12.23	1.28	120	5.45	167 7.59	1774	80.6
	Opponents	22	4400		497-1331	.373	108-381	.283	273-392	.696	275	499	774	35.2	360	5	242	11.00	340	15.45	0.71	44	2.00	117 5.32	1375	62.5

Score by Periods	1st	2nd	3rd	4th	Totals
Louisville	453	430	474	417	1774
Onnonents	330	305	373	367	1375

# 2020-21 Louisville Game-By-Game Individual Points, Rebounds & Assists

Opponent	Date	Score	PARKER	RAM EVANS,DANA	SMITH,AHLA	WILLIAMS,M	BALOGUN,EL	ROBINSON,M	LITH,HAILE
at Southeast Missouri	11-25-20	74-53	w 2-4-	0 15-2-6	7-1-2	DNP	4-5-0	0-4-4	13-8-1
EASTERN KY.	11/29/20	101-58	w 2-7-	0 20-0-7	9-6-2	DNP	12-7-4	2-5-4	20-11-1
vs DePaul	12/04/20	116-75	w 7-4-	0 20-3-7	5-1-1	DNP	0-3-1	2-5-2	21-4-1
UT MARTIN	12/06/20	85-67	w 4-2-	0 26-1-1	1-0-2	DNP	5-1-1	0-5-3	10-7-3
at Duke	12/09/20	73-49	w 0-0-	0 24-1-2	0-1-0	DNP	3-2-0	0-6-1	14-4-3
NORTHERN KY.	01/01/21	74-64	w 2-1-	0 20-6-5	2-2-1	DNP	2-8-5	0-0-1	10-3-0
BELLARMINE	01/02/21	97-46	w 10-1	0 11-3-3	7-3-2	0-1-0	4-4-2	2-5-3	4-8-0
UT MARTIN	01/05/21	96-61	w 0-1-	0 29-2-5	6-0-0	7-3-0	5-3-0	0-3-2	12-5-3
at Virginia Tech	01/07/21	71-67	w DNF	22-3-3	4-0-0	DNP	0-6-2	2-2-0	15-7-3
CLEMSON	01/10/21	70-45	w 0-0-	0 10-2-3	DNP	0-1-0	14-6-3	2-0-4	7-9-1
<b>BOSTON COLLEGE</b>	01/14/21	89-70	w 0-0-	0 24-2-3	0-0-2	DNP	11-2-3	2-2-1	13-5-4
FLORIDA ST.	01/17/21	84-56	w 4-2-	0 12-1-8	5-1-0	DNP	6-5-2	2-0-1	15-4-3
SYRACUSE	01/21/21	67-54	w DNF	21-4-7	0-0-0	DNP	5-1-4	2-6-2	18-8-1
at Wake Forest	01/24/21	65-63	w DNF	25-4-3	0-0-0	DNP	12-6-1	2-1-3	5-2-2
MIAMI (FL)	01/26/21	79-76	w DNF	20-6-5	0-0-0	DNP	14-5-4	0-2-2	9-5-4
NORTH CAROLINA	01/28/21	79-68	w DNF	13-5-2	0-0-1	DNP	10-7-5	0-3-1	11-2-4
NC STATE	02/01/21	60-74	L DNF	29-2-1	DNP	DNP	7-3-1	0-1-2	6-4-1
at Boston College	02/04/21	97-68	w 7-5-	0 23-4-5	9-0-0	0-0-0	DNP	2-8-2	15-3-3
NOTRE DAME	02/07/21	71-65	w DNF	27-3-5	DNP	DNP	12-2-0	5-8-4	3-3-1
GEORGIA TECH	02/11/21	85-70	w DNF	25-4-7	0-0-0	DNP	9-2-2	0-7-2	4-5-0
at Pittsburgh	02/18/21	82-58	w 2-2-	0 29-0-2	0-2-1	0-0-0	10-5-0	6-9-5	13-6-4
at Florida St.	02/21/21	59-68	L DNF	13-2-5	0-0-0	0-0-0	8-4-2	3-5-0	5-8-2

				11	13	14	22	44
Opponent	Date	Score		KONNO,NORI	RUSSELL,ME	SMITH,KIAN	DIXON,ELIZ	COCHRAN,OL
at Southeast Missouri	11-25-20	74-53	W	6-4-0	8-5-1	DNP	2-5-0	17-8-1
EASTERN KY.	11/29/20	101-58	W	6-0-3	4-4-1	DNP	6-8-0	15-5-1
vs DePaul	12/04/20	116-75	W	2-2-2	1-5-3	21-6-6	12-4-0	19-10-2
UT MARTIN	12/06/20	85-67	W	9-3-0	6-2-1	10-1-0	7-7-1	7-10-0
at Duke	12/09/20	73-49	W	2-0-1	0-0-0	15-3-0	4-5-0	11-12-2
NORTHERN KY.	01/01/21	74-64	W	1-2-4	1-2-0	11-10-1	12-3-1	13-5-0
BELLARMINE	01/02/21	97-46	W	11-1-3	8-7-1	11-5-2	14-6-0	15-3-2
UT MARTIN	01/05/21	96-61	W	5-4-3	4-2-0	14-5-1	6-5-1	8-6-2
at Virginia Tech	01/07/21	71-67	W	6-0-0	3-0-0	5-2-2	6-2-0	8-2-0
CLEMSON	01/10/21	70-45	W	4-1-1	0-2-0	17-2-6	10-8-0	6-9-0
BOSTON COLLEGE	01/14/21	89-70	W	0-2-1	2-3-0	13-2-2	6-7-0	18-7-0
FLORIDA ST.	01/17/21	84-56	W	0-2-2	0-3-0	16-5-6	10-10-0	14-3-0
SYRACUSE	01/21/21	67-54	W	0-0-0	DNP	8-4-2	2-8-1	11-3-1
at Wake Forest	01/24/21	65-63	W	5-1-0	DNP	0-1-0	6-4-0	10-11-0
MIAMI (FL)	01/26/21	79-76	W	0-0-0	DNP	8-5-0	21-9-0	7-2-0
NORTH CAROLINA	01/28/21	79-68	W	2-1-0	0-0-0	13-4-0	13-4-1	17-7-2
NC STATE	02/01/21	60-74	L	0-0-0	DNP	8-2-1	2-7-0	8-9-0
at Boston College	02/04/21	97-68	W	10-7-3	6-5-0	14-2-1	11-6-1	DNP
NOTRE DAME	02/07/21	71-65	W	2-2-1	DNP	16-4-1	4-6-0	2-11-0
GEORGIA TECH	02/11/21	85-70	W	0-0-0	0-1-0	21-3-5	13-9-1	13-6-0
at Pittsburgh	02/18/21	82-58	W	2-0-0	0-0-1	4-5-3	12-5-2	4-5-0
at Florida St.	02/21/21	59-68	L	0-2-0	DNP	10-4-3	8-5-0	12-9-1

# Louisville Women's Basketball Miscellaneous Statistics

Louisville's Record When the Cardinals	_
Lead at halftime	
Trail at halftime	0-2
Tied at halftime	0-0
Shoot better from the field than opponent	18-1
Shoot worse from the field than opponent	
Shoot the same from the field as opponent	1-0
Shoot 50 percent or better from the field	6-0
Opp. shoots 50 pct. or better from the field	
Opp. shoots below 50 pct. from the field	
Make more than 7 3-point goals	
Make 7 or fewer 3-point goals	10-1
Attempt 20 or more 3-point field goals	12-1
Attempt less than 20 3-point field goals	
Make more free throws than opponent	12-0
Opponent makes more free throws	7-2
Free throws made are even	1-0
Outrebound their opponent	13-0
Outrebounded by their opponent	4-2
Rebounds are even	3-0
Bench outscores the opposing bench	14-1
Bench points are even	0-0
Opponent bench outscores bench	
Commit fewer turnovers than opponent	16-0
Commit more turnovers than opponent	2-0
Turnovers are even	
Lead with 5:00 remaining Trail with 5:00 remaining	19-U
Tied with 5:00 remaining	n_n م-n
Play an overtime game	0-0 0-0
1-4 point margins	2 <u>-</u> 0
5-10 point margins	3-1
11-20 point margins	
21 or more point margins	10-0
vs. AP Top 25 teams	2-1
Play at home	
Play on the road	6-1
Play on a neutral court	1-0
Score 59 points or less	0-1
Score 60-69 points	2-1
Score 70-79 points	8-0
Score 80-89 points	5-0
Score 90 points or more	
Allow 59 points or less	
Allow 60-69 points	
Allow 70-79 points	
Allow 90 points or more	0-0 0-0
Play after a loss	
Score the first point	
November	
December	
January	
February	
March	

		(	SAME :	23
ous Statistics				
Double-Figure		lls Control		
Scoring Games Evans - 22		10 s12		
K. Smith - 14	Орропол		-	
Van Lith - 14	Starting I	ineups		
Cochran - 13 Dixon - 10	<b>W-L</b> 6-0	Evans	Van	L
Balogun - 8	5-0	Evans	Van	
Konno - 2	4-0	Evans	Van	
Parker - 1	4-0	Evans	Van	
Games Leading	1-0 0-1	Evans Evans	Van Van	
UofL in Scoring	0-1	Evans	Van	
Evans - 15				
Cochran - 3	Scoring 9			٠
K. Smith - 3 Van Lith - 2	Louisville	1st F	<b>53</b>	2r
Dixon - 1	Opponent		30	
Games Leading		d Deficits		_
UofL in Rebounding Cochran - 12		alftime Lea alftime Lea		
Van Lith - 6		alftime Def		
Dixon - 5		alftime Def		
Robinson - 2	Biggest 2	nd Half Lea	ıd	
Balogun - 1 K. Smith - 1	Diggoet 2	nd Half Lea	d Dlo	A/F
N. SIIIIIII - I		nd Half Def		
Games Leading		nd Half Def		
UofL in Assists	Biggest O	verall Lead	l	
Evans - 15 Robinson - 5	Diggoet L	ead Blown.		
Van Lith - 4		verall Defic		
Balogun - 2		eficit Over		
Konno - 1	Home, Ro	oad, Quart	er, an	d
K. Smith - 1		FC Yum! C he Road		
Scored Louisville's		6 in KFC Y		
First Points	3-Pt. FG%	6 on the Ro	ad	
Who		FC Yum! C		
Cochran - 8 K. Smith - 4		ne Road vg. in KFC		
Balogun - 3		verage on		
Evans - 2	Opp. Sco	ring Āvg. in	KFC	Y١
Dixon - 2		ring Avg. o		
Van Lith - 2 Robinson - 1		Quarter Poi Quarter Po		
Nobili30II - I		Quarter Po		
How	Most 4th (	Quarter Po	ints	
Layup - 8		st Quarter F		
3-pointer - 8 Jump Shot - 5		nd Quarter d Quarter I		
Free throws - 1		h Quarter I		
	Opponen	ts' Quarte	r Brea	ιk
Double-Doubles		st Quarter F		
Cochran - 3 Dixon - 1		nd Quarter d Quarter I		
K. Smith - 1		h Quarter I		
Van Lith - 1	Most 1st (	Quarter Poi	nts	
		Quarter Po		
		Quarter Po Quarter Po		
				•••
	2020-21 /	Attendance	)	

UofL						
Opponents	12					
Starting Line	eups					
6-0 Ev	ans Va	n Lith K.	Smith E	Balogun	Cochran	
5-0 Ev	ans Va	n Lith Ro	binson k	(. Smith	Dixon	
4-0 Ev	ans Va	n Lith A.	Smith E	Balogun	Cochran	
4-0 Ev	ans Va	n Lith Ro	binson E	Balogun	Cochran	
1-0 Ev	ans Va	n Lith Ba	logun (	Cochran	Dixon	
0-1 Ev	ans Va	n Lith K.	Smith C	Cochran	Dixon	
0-1 Ev	ans Va	n Lith Ro	binson k	(. Smith	Cochran	
Scoring Sum	mary 1st Pd.	2nd Pd.	3rd Pd.	4th Po	4 OT	Total
Louisville	453	430	310 Pa. 474			1,774
Opponents	330	305	373			1,375
Оррононо	000	000	070	00	•	1,010
Leads and De Biggest Halfti	eficits		01	/EQ Q1	o Dollarm	ino (1/0)
				. (52-21) \	/s. Bellanni	me (1/2)
Biggest Halftii Biggest Halftii	ille Leau Bi ma Dafiait	OWII		(OE OO) w	NO Ctot	. (0/1)
Biggest Halftii Biggest Halftii	me Delicit .		4	(25-29) V	s. NO State	3 (2/1)
Biggest 2nd F	ille Delicit (	Jverconie.		(116 65)	at DoDau	l (19// <sub>1</sub> )
Diggest Zilu F	iaii Leau			. Bellarm		I (12/4),
Biggest 2nd F	Jalf Load Ri	own	7.	. Deliai III	Elorida Sta	to (2/21)
Biggest 2nd F	iaii Leau Di Ialf Doficit	OWII	19	(33-32) at	ue NC Sta	to (2/21)
Biggest 2nd F	lalf Deficit (	Overcome	9 /	/ ( <del>-</del> 77-00 <i>)</i> /55 <u>-</u> 46) at	Wake Fore	et (1/24)
Biggest Overa						
Diggest Overt	Loau				Bellarmine	
Biggest Lead	Rlown					
Biggest Overa						
Biggest Defici						
Home, Road,				(00 10) at	Trans i oio	01 (4,2 1)
FG% in KFC	Yum! Cente	er		(424-89	8)	
FG% on the F						
3-Pt. FG% in	KFC Yum!	Center	384	(127-33	1)	
3-Pt. FG% on	the Road.		283	3 (36-127)	,	
FT% in KFC						
FT% on the R						
Scoring Avg.	in KFC Yun	n! Center	81.2	2 (1137 pt	ts.)	
Scoring Avera	age on the I	Road	74.4	(521 pts	.)	
Opp. Scoring						
Opp. Scoring	Avg. on the	Road	60.9	(426 pts	.)	
Most 1st Qua						IC (1/28)
Most 2nd Qua						
Most 3rd Qua						
Most 4th Qua	rter Points.		33 v	s. EKU (	11/29)	
Fewest 1st Q	uarter Point	S	<u>1</u> 5 v	s. UTM (	12/6)	
Fewest 2nd Q						
Fewest 3rd Q						)
Fewest 4th Q			8 vs	. UNC (1	(28)	
Opponents' (			0 64	Di# /0/10	))	
Fewest 1st Q						T (9/11)
Fewest 2nd Q Fewest 3rd Q	uditel Poli	113 to	ödl 11 -	o Elorida O EIVIU (I	1/20), VS. U	I (Z/11)
Fewest 3rd Q						L)
Most 1st Qua						//c)
Most 2nd Qua						I <del>"</del> )
Most 3rd Qua						1/1/1)
Most 4th Qua						
2020-21 Atte	ndance					
Home		6		(2,557 a	avø )	
Away				(355 a	<b>O</b> /	
Neutral					avg.)	
Total				(1,740 a	<b>O</b> /	
1 . 2		-		(=,, 10 (	0-/	

# 2020-21 Louisville Women's Basketball Team Superlatives

Louisville Low	Statistical Category	Opponent High	Opponent Low
59 at Florida State (2/21)	Points	76 vs. Miami (1/26)	45 vs. Clemson (1/10)
25 vs. NC State (2/1)	First-Half Points	38 at Boston College (2/4)	21 vs. Bellarmine (1/2)
24 vs. North Carolina (1/28)	Second-Half Points	45 vs. NC State (2/1)	19 vs. Clemson (1/10)
21 at Florida State (2/21)	Field Goals	28 vs. Miami (1/26), vs. NC State (2/1)	15 at SEMO (11/25)
52 vs. Miami (1/26)	Field Goal Attempts	81 at DePaul (12/4)	50 vs. UTM (1/5)
.350 at Florida State (2/21)	FG Percentage	.471 vs. Miami (1/26)	.271 vs. Clemson (1/10)
2 (2-17) at SEMO (11/25)	3-Point Field Goals	9 (9-18) at Boston College (2/4)	0 (0-19) vs. Clemson (1/10)
14 vs. Georgia Tech (2/11)	3-Point Field Goal Att.	27 at DePaul (12/4)	11 at Wake Forest (1/24)
.118 (2-17) at SEMO (11/25)	3-Point FG Percentage	.500 at Boston College (2/4)	.000 (0-19) vs. Clemson (1/9)
3 (3-4) vs. Syracuse (1/21)	Free Throws	27 (27-38) at Florida State (2/21)	4 (4-7) at Duke (12/9)
4 vs. Syracuse (1/21)	Free Throw Attempts	38 at Florida State (2/21)	7 at Duke (12/9)
.636 (14-22) at Florida State (2/21)	Free Throw Percentage	1.000 (12-12) vs. NC State (2/1)	.471 (8-17) at Pittsburgh (2/18)
6 vs. NC State (2/1)	Offensive Rebounds	24 at Wake Forest (1/24)	3 vs. UTM (12/6)
19 at Wake Forest (1/24)	Defensive Rebounds	32 vs. UTM (12/6)	13 vs. Bellarmine (1/2)
29 vs. NC State (2/1)	Total Rebounds	45 at Florida State (2/21)	18 vs. Bellarmine (1/2)
8 vs. Bellarmine (1/2)	Fouls	23 vs. Miami (1/26)	10 vs. Syracuse (1/21)
6 vs. NC State (2/1)	Assists	18 vs. Georgia Tech (2/11)	6 vs. Florida State (1/17)
6 vs. North Carolina (1/28)	Turnovers	20 by three teams	10 vs. North Carolina (1/28)
0 vs. Miami (1/26)	Blocked Shots	5 at Virginia Tech (1/7),	0 by four teams
		at Florida State (2/21)	
4 vs. Florida State (1/17), vs. Miami (1/26), vs. North Carolina (1/28)	Steals	9 vs. Boston College (1/14)	2 vs. North Carolina (1/28)
	59 at Florida State (2/21) 25 vs. NC State (2/1) 24 vs. North Carolina (1/28) 21 at Florida State (2/21) 52 vs. Miami (1/26) .350 at Florida State (2/21) 2 (2-17) at SEMO (11/25) 14 vs. Georgia Tech (2/11) .118 (2-17) at SEMO (11/25) 3 (3-4) vs. Syracuse (1/21) 4 vs. Syracuse (1/21) 6 vs. NC State (2/1) 19 at Wake Forest (1/24) 29 vs. NC State (2/1) 8 vs. Bellarmine (1/2) 6 vs. NC State (2/1) 6 vs. NC State (2/1) 8 vs. NC State (2/1) 6 vs. North Carolina (1/28) 0 vs. Miami (1/26)	59 at Florida State (2/21) First-Half Points 24 vs. North Carolina (1/28) Second-Half Points 21 at Florida State (2/21) Field Goals 52 vs. Miami (1/26) Field Goal Attempts .350 at Florida State (2/21) FG Percentage 2 (2-17) at SEMO (11/25) 3-Point Field Goals 14 vs. Georgia Tech (2/11) 3-Point Field Goal Att118 (2-17) at SEMO (11/25) 3-Point Field Goal Att118 (2-17) at SEMO (11/25) 3-Point FG Percentage 3 (3-4) vs. Syracuse (1/21) Free Throws 4 vs. Syracuse (1/21) Free Throw Attempts .636 (14-22) at Florida State (2/21) Free Throw Percentage 6 vs. NC State (2/1) Offensive Rebounds 19 at Wake Forest (1/24) Defensive Rebounds 29 vs. NC State (2/1) Total Rebounds 8 vs. Bellarmine (1/2) Fouls 6 vs. NC State (2/1) Assists 6 vs. North Carolina (1/28) Us. Miami (1/26) Blocked Shots	59 at Florida State (2/21) Points 76 vs. Miami (1/26) 25 vs. NC State (2/1) First-Half Points 38 at Boston College (2/4) 24 vs. North Carolina (1/28) Second-Half Points 45 vs. NC State (2/1) 21 at Florida State (2/21) Field Goals 28 vs. Miami (1/26), vs. NC State (2/1) 25 vs. Miami (1/26) Field Goal Attempts 81 at DePaul (12/4) 350 at Florida State (2/21) FG Percentage 471 vs. Miami (1/26) 2 (2-17) at SEMO (11/25) 3-Point Field Goals 9 (9-18) at Boston College (2/4) 14 vs. Georgia Tech (2/11) 3-Point Field Goal Att. 27 at DePaul (12/4) 118 (2-17) at SEMO (11/25) 3-Point FG Percentage 500 at Boston College (2/4) 3 (3-4) vs. Syracuse (1/21) Free Throws 27 (27-38) at Florida State (2/21) 4 vs. Syracuse (1/21) Free Throw Attempts 38 at Florida State (2/21) 6 vs. NC State (2/1) Free Throw Percentage 1.000 (12-12) vs. NC State (2/1) 9 at Wake Forest (1/24) Defensive Rebounds 24 at Wake Forest (1/24) 19 at Wake Forest (1/24) Defensive Rebounds 32 vs. UTM (12/6) 29 vs. NC State (2/1) Total Rebounds 45 at Florida State (2/21) 8 vs. Bellarmine (1/2) Fouls 23 vs. Miami (1/26) 6 vs. NC State (2/1) Assists 18 vs. Georgia Tech (2/11) 6 vs. North Carolina (1/28) Turnovers 0 vs. Miami (1/26) Blocked Shots 5 at Virginia Tech (1/7), at Florida State (2/21) 4 vs. Florida State (2/21) 9 vs. Boston College (1/14)

# 2020-21 Louisville Women's Basketball Individual Superlatives

	Louisville	Opponent
Points	29 by Dana Evans vs. UTM (1/5/20), vs. NC State (2/1/21),	26 by Chelsey Perry vs. UTM (12/6/20), vs. UTM (1/5/21);
	at Pittsburgh (2/18/21)	by Petra Holesínská vs. UNC (1/28/21); by Morgan Jones at Florida
		State (2/21/21)
Field Goals Made	11 by Dana Evans at Virginia Tech (1/7/21), at Pittsburgh (2/18/21)	10 by Petra Holesínská vs. UNC (1/28/21)
Field Goals Attempted	22 by Dana Evans at Virginia Tech (1/7/21), at Wake Forest (1/24/21),	19 by Chelsey Perry vs. UTM (12/6/20)
	vs. NC State (2/1/21)	
Highest FG Pct. (min. 5 made)	1.000 by Olivia Cochran (7-7) and Ramani Parker (5-5) vs. Bellarmine (1/2/2)	1).778 (7-9) by Elissa Cunane vs. NC State (2/1/21)
3-Point Field Goals Made	6 (6-7) by Dana Evans vs. UTM (1/5/21);	5 by Petra Holesínská vs. UNC (1/28/21); by Makalya Dickens at
	(6-11) by Hailey Van Lith vs. Syracuse (1/21/21)	Boston College (2/4/21); by Gabby Green at Pittsburgh (2/18/21)
3-Point Field Goals Attempted	11 by Hailey Van Lith vs. Syracuse (1/21/21);	10 by Petra Holesínská vs. UNC(1/28/21)
	by Dana Evans vs. Notre Dame (2/7/21)	
3-Point FG Pct. (min. 3 made)	.857 (6-7) by Dana Evans vs. UTM (1/5/21)	.833 (5-6) by Makayla Dickens at Boston College (2/4/21)
Free Throws Made	9 (9-10) by Olivia Cochran at SEMO (11/25/20);	12 (12-15) by Darrione Rogers at DePaul (12/4/20);
	(9-12) by Elizabeth Dixon vs. Miami (1/26/21)	(12-15) by Morgan Jones at Florida State (2/21/21)
Free Throws Attempted	12 (9-12) by Elizabeth Dixon vs. Miami (1/26/21)	15 (12-15) by Darrione Rogers at DePaul (12/4/20);
		(12-15) by Morgan Jones at Florida State (2/21/21)
Free Throw Pct. (min. 6 made)	1.000 (7-7) by Dana Evans at Wake Forest (1/24/20),	1.000 (6-6) by Alice Recanati vs. EKU (11/29/20);
	(8-8) vs. Miami (1/26/20), (8-8) vs. Georgia Tech (2/11/20)	(8-8) by Jada Boyd vs. NC State (2/1/21);
		(8-8) by Kierra Fletcher vs. Georgia Tech (2/11/21)
Offensive Rebounds	6 by Olivia Cochran at Duke (12/9/20)	7 by Olivia Summiel at Wake Forest (1/24/21)
Defensive Rebounds	9 by Kianna Smith vs. NKU (1/1/21);	9 by Alyssa Ustby vs. UNC (1/28/21); by Kayla Jones vs. NC State (2/1/21)
	by Olivia Cochran at Wake Forest (1/24/21), vs. Notre Dame (2/7/21)	
Total Rebounds	12 by Olivia Cochran at Duke (12/9/20)	13 by Ivana Raca at Wake Forest (1/24/21); by Kayla Jones vs. NC State (2/1/21)
Turnovers	5 by Hailey Van Lith at Wake Forest (1/24/21), at Boston College (2/4/21);	8 by Alice Recanati vs. EKU (11/29/20)
	by Olivia Cochran vs. NC State (2/1/21)	
Assists	8 by Dana Evans vs. Florida State (1/17/21)	11 by Tiana Mangakahia vs. Syracuse (1/21/21)
Blocked Shots	4 by Elizabeth Balogun at DePaul (12/4/20), vs. NKU (1/1/21);	3 by Jade Williams at Duke (12/9/20); by Asiah Jones at Virginia Tech (1/7/21)
	by Elizabeth Dixon vs. NC State (2/1/21), at Florida State (2/21/21)	
Steals	5 by Kianna Smith vs. Notre Dame (2/7/21);	3 by five players
	by Mykasa Robinson (2/18/21)	
Minutes Played (regulation game)	40 by Dana Evans vs. Syracuse (1/21/21), at Wake Forest (1/24/21),	40 by Tiana Mangakahia and Kiara Lewis vs. Syracuse (1/21/21);
	vs. NC State (2/1/21)	by Kierra Fletcher vs. Georgia Tech (2/11/21)
Minutes Played (overtime game)		



# RAMANI PARKER

## Forward | 6-4 | Redshirt-Freshman Fresno, Calif. | Montverde Academy

SEASON HIGHS
Points 10 vs. Bellarmine (1/2/21)
Reb 7 vs. EKU (11/29/20)
Asst
Blocks 1, (four times) latest at Pitt (2/18/21)
Steals
FGM 5 vs. Bellarmine (1/2/21)
FGA 5 vs. Bellarmine (1/2/21)
3FGM
3FGA
FT 3 at BC (2/4/21)
FTA 3 vs. UTM (12/6/20), at BC (2/4/21)
Minutes 15 vs. EKU (11/29/20)
minutes iiiii 20 vei 2110 (22/20/20)

WISCSTATS	Season	Galeel	
Double-Doubles			
10-Plus Points	1	1	
20-Plus Points			
30-Plus Points			
Team-High Points			
10-Plus Rebounds			
Team-High Rebounds			
10-Plus Assists			
Team-High Assists			

2020-21 GAME-E	BY-GA	ME										
Opponent	Min	FG-A	3PT-A	FT-A	O-D-T	PF	AST	TO	BLK	STL	PTS	AVG
at SEMO	8	1-2	0-0	0-0	1-3-4	2	0	3	1	0	2	2.0
EKU	15	1-2	0-0	0-0	1-6-7	4	0	1	0	0	2	2.0
vs. DePaul	10	3-3	0-0	1-2	1-3-4	3	0	1	0	0	7	3.7
UTM	5	1-2	0-0	2-3	2-0-2	1	0	0	0	0	4	3.8
at Duke	1	0-1	0-0	0-0	0-0-0	0	0	0	0	0	0	3.0
NKU	2	1-1	0-0	0-0	0-1-1	2	0	0	0	0	2	2.8
BELL	9	5-5	0-0	0-2	0-1-1	0	0	0	0	0	10	3.9
UTM	2	0-0	0-0	0-0	0-1-1	0	0	2	0	0	0	3.4
at VT					DNP							
CLEMSON	2	0-0	0-0	0-0	0-0-0	0	0	0	0	0	0	3.0
BC	2	0-0	0-0	0-0	0-0-0	0	0	0	1	0	0	2.7
FSU	2	2-2	0-0	0-0	0-2-2	0	0	0	1	0	4	2.8
SYR					DNP							
at Wake					DNP							
MIAMI					DNP							
UNC					DNP							
NC STATE					DNP							
BC	10	2-3	0-0	3-3	3-2-5	3	0	2	0	0	7	3.2
ND					DNP							
GT					DNP							
PITT	4	0-0	0-0	2-2	1-1-2	0	0	0	1	0	2	3.1
FSU					DNP							

#### Redshirt Freshman Year (2020-21)

- Recorded seven points and five rebounds in 10 minutes vs. Boston College on 2/4.
- Career-high ten points on 5-5 from the field in a home win vs. Bellarmine on 1/2.
- Recorded seven points on a 3-3 from the field in 10 minutes vs. DePaul on 12/4.
   Career-high seven rebounds in 15 minutes vs. EKU on 11/29.
- Posted two points and four rebounds in eight minutes in first collegiate game at SEMO on 11/25.

#### Freshman Year (2019-20)

Redshirted

#### **High School**

- Comes to Louisville as a four-star prospect, ranked 99th overall in the class of 2019, according to espnW HoopGurlz.
- Rated No. 13 at the forward position by espnW.
   Rated No. 23 at the forward position by espnW.
   Rated 29th overall and as the seventh-best forward by Prospects Nation.
- Played for Central High School in Fresno, Calif., before transferring to Montverde Academy in Montverde, Fla., for her senior
- Season.
  Named to Citizen Naismith High School Girls' Watch List.
  Chose Louisville over Stanford, UCLA, Notre Dame, Michigan, Duke, Ohio State and Oregon State, Baylor and South

RAMANI PARKER CAREER STATISTICS																				
			Total		3-Point		F-Throw:	S		Rebo	unds								Scori	ng
Season	gp-gs	min/avg	fg-fga	pct	fg-fga	pct	ft-fta	pct	off	def	tot	avg	pf	fo	ast	to	blk	stl	pts	avg
2020-21	13-0	75/5.8		.762	0-0	.000	8-12	.667	9	20	29	2.2	15	0	0	9	4	0	40	3.1
TOTAL	13-0	75/5.8	16-21	.762	0-0	.000	8-12	.667	9	20	29	2.2	15	U	U	9	4	Ψ	40	3.1



# DANA EVANS

# Guard | 5-6 | Senior Gary, Ind. | West Side

SEASON HIGHS
Points 29, (three times) latest at Pitt (2/18/21)
Reb 6 vs. NKU (1/1/21), vs. Miami (1/26/21)
Asst 8 vs. FSU (1/17/21)
Blocks 1 at SEMO (11/25/20)
Steals 3, (four times) latest at BC (2/4/21)
FGM 11 at Virginia Tech (1/7/21), at Pitt (2/18/21)
FGA 22, (three times) latest vs. NC State (2/1/21)
3FGM 6 vs. UTM (1/5/21)
3FGA 11 vs. Notre Dame (2/7/21)
FT 8 vs. Miami (1/26/21), vs. GT (2/11/21)
ETA 8 vs. Miami (1/26/21), vs. GT (2/11/21)

Minutes ..... 40, (three times) latest vs. NC State (2/1/21)

CAREER HIGHS
Points 29, (three times) latest at Pitt (2/18/21)
Reb
Asst 10 at UK (12/17/17), at UK (12/15/19)
Blocks 1, (four times) latest at SEMO (11/25/20)
Steals 5, (two times) latest vs. UConn (3/31/19)
FGM 11 at Virginia Tech (1/7/21), at Pitt (2/18/21)
FGA 22, (three times) latest vs. NC State (2/1/21)
3FGM 7 at Clemson (1/2/20), at BC (1/16/20)
3FGA 13 at Clemson (1/2/20)
FT 10 vs. CMU (11/14/19), at UTM (12/19/19)
FTA 11 vs. CMU (11/14/19)
Minutes 50 at UT Martin (12/19/19)

MISC STATS	Season	Career	
Double-Doubles	0	2	
10-Plus Points	22	77	
20-Plus Points	16	28	
30-Plus Points	0	0	
Team-High Points	15	36	
10-Plus Rebounds	0	0	
Team-High Rebounds	0	0	
10-Plus Assists	0	2	
Team-High Assists	15	64	

2020-21 GAME-B	Y-GA	ME										
Opponent	Min	FG-A	3PT-A	FT-A	O-D-T	PF	AST	TO	BLK	STL	PTS	AVG
at SEMO*	32	6-15	0-5	3-4	0-2-2	1	6	2	1	1	15	15.0
EKU*	20	7-16	4-9	2-3	0-0-0	1	7	0	0	2	20	17.5
vs. DePaul*	21	9-17	0-2	2-2	0-3-3	3	7	4	0	1	20	18.3
UTM*	27	9-18	4-9	4-5	0-1-1	2	1	1	0	2	26	20.3
at Duke*	39	9-20	2-6	4-4	0-1-1	1	2	4	0	3	24	21.0
NKU*	37	7-20	4-8	2-2	0-6-6	2	5	2	0	3	20	20.8
BELL*	17	4-8	0-3	3-3	1-2-3	0	3	3	0	0	11	19.4
UTM*	24	10-12	6-7	3-3	0-2-2	2	5	2	0	2	29	20.6
at VT*	38	11-22	0-5	0-0	0-3-3	1	3	3	0	3	22	20.8
CLEMSON*	23	4-8	2-4	0-0	0-2-2	3	3	4	0	0	10	19.7
BC*	34	9-16	3-5	3-3	0-2-2	1	3	1	0	2	24	20.1
FSU*	28	4-11	2-5	2-2	0-1-1	4	8	1	0	0	12	19.4
SYR*	40	9-20	3-8	0-0	0-4-4	2	7	3	0	1	21	19.5
at Wake*	40	8-22	2-6	7-7	2-2-4	1	3	1	0	2	25	19.9
MIAMI*	37	5-15	2-9	8-8	0-6-6	1	5	2	0	0	20	19.9
UNC*	36	5-13	3-6	0-0	0-5-5	3	2	3	0	0	13	19.5
NC STATE*	40	10-22	5-8	4-4	0-2-2	1	1	3	0	2	29	20.1
BC*	32	8-19	3-8	4-4	1-3-4	0	5	0	0	3	23	20.2
ND*	38	9-21	4-11	5-6	0-3-3	3	5	3	0	0	27	20.6
GT*	39	8-19	1-4	8-8	0-4-4	1	7	0	0	1	25	20.8
PITT*	33	11-20	3-5	4-4	0-0-0	1	2	0	0	2	29	21.2
FSU*	38	5-21	1-9	2-2	1-1-2	2	5	2	0	1	13	20.8

#### Senior Year (2020-21)

- Named 2020-21 Senior CLASS Award Finalist, 2020-21 Naismith Award Midseason Team, 2020-21 Wade Trophy Midseason Watch List, 2020-21 Drysdale Award Finalist, 2020-21 Wooden Award Midseason Top 20, 2020-21 Dawn Staley Award Late Season Watch List • Rated No. 2 on espnW Top 25 - "Evans has gone from complementary standout as a freshman to emerging star as a junior and now the reigning ACC player of the year with all of that responsibility and pressure. She's responsible for 22 percent of Louisville's attempts this season. That isn't quite Asia Durr territory (26 percent as a senior), but it gives the otherwise balanced depth chart a cornerstone."

  • Twice named ACC Player of the Week (Jan. 25, 2021, Feb. 8, 2021), named USBWA National Player of the Week on Jan. 26, 2021 and
- Twice Hainled ACC Prayer of the Week (Jal.: 25, 2021, 1916.)
   Agozi, Franks National Player of the Week of Jal.: 25, 2021, 1916.
   Leads the ACC in points per game (20.8 ppg), total points (458), field goal attempts (375), field goals made (167) and free throw percentage (94.6); ranks second in total assists (95); ranks third in free throws made (70), 3-point field goals made (54), assist to turnover ratio (2.16) and minutes played (715.07); ranks fourth in 3-point field goals percentage (142); ranks sixth in assists per game (2.45); ranks 10th in 3-point field goal percentage (38.0); ranks 13th in field goal percentage (44.5) and steals per game (1.4 spg) and ranks 14th in minutes played per game (32.5 mpg).

• In ACC games, leads league in points per game (21.1 ppg) and free throw percentage (.981), ranks third in assist-to-turnover ratio (2.03), ranks sixth in assists per game (4.1 apg) and 3-pointers made per game (2.40 pg), ranks ninth in minutes played per game (35.8 mpg) and

- 3-point field goal percentage (.364) and ranks 11th in field goal percentage (.428).

  Ranks second nationally in free throw percentage (94.6); ranks ninth in field goal attempts (375); ranks 10th in field goals made (167); ranks 12th in total points (458); ranks 19th in 3-point field goals made (54); ranks 22nd in points per game (20.8 ppg) and ranks 26th i 3-point field goal attempts (142).
- Has scored in double figures in all 22 games this season and 39 straight overall, which is the longest streak at UofL in the last 20 years.
   Angel McCoughtry had a 36-game streak from 2007-09.
- Anget interoughly had a 30-games streak nior 2017-09.

  Has reached 20-plus points in 16 games this season, which is seven more than the next closest in the ACC and is tied for third nationally with Caitlin Clark of lowa behind only lowa State's Ashley Joens' 18 and MTSU's Anastasia Hayes' 17.

  Has made at least one 3-pointer in 13 straight games and 18 of 22 games overall. Has made multiple 3-pointers in 16 of 22 games.

  Evans is the lone senior and enters Sunday's game with a career record of 116-13 (899). With just one regular season game remaining,
- she is guaranteed to conclude her career at Louisville with the fewest losses and the best winning percentage in program history. With a win at Notre Dame, she will be the only player in program history to claim four regular season conference championships
- Has 1,571 career points and with 29 points vs. NC State, she passed Jackie Spencer (1981-95) for 11th all-time at UofL. She is six points away from tying Sharon Bellamy (1995-1999) for 10th all-time with 1,577 points.
- Shooting 87.4 percent for her career from the line, which ranks ahead of Kristin Mattox's 85.2 percent (1992-96) for the best in program history. She is shooting 94.6 percent from the free throw line this season, which ranks first in the ACC and second in the nation, and would
- eclipse Kristin Mattox's 92.1 percent in 1995-96, which led nation and is program record.

  Has 205 career made 3-pointers, which ranks seventh all-time at UofL. She is six away from tying Mariya Moore (2014-17) for sixth all-time with 211.
- Continues to excel in late game situations in 71-65 win vs. ND, scored the final five points, including a deep 3-pointer to put UofL up 69-65 with 56.7 seconds remaining and a pair of free throws with 13 seconds left to ice the game, in 79-76 win vs. Miami, she scored Uoft's last 12 points, 12 of 14 points and shot 8-8 from the stripe in the fourth quarter, in 65-63 win at WF, she scored 10 of final 16 points, including game-winning and-one layup with 8 seconds left, in 71-67 win at VT, she scored four of last six points, including bucket at 2:43 to put Cards up 65-64 and bucket at 0:23 to put Cards up 69-67 and then got steal with 10 seconds to go to seal the game.
- Tied a career-high 29 points on 11-20 from the field at Pitt, marking her eighth time in the last nine games with 20 points or more.

   Tied a career-high 29 points on 11-20 from the field at Pitt, marking her eighth time in the last nine games with 20 points or more.

   In a five-game stretch from 2/1-2/18, scored 20-plus points in every game, which equaled the longest stretch of her career. Had 133 points (26.6 points per game) in those games, her best five-game scoring stretch in her career. She twice lied her career-high with 29 points (vs. NCST, at Pitt) during the stretch. Asia Durr was the last player to score 20-plus in five straight, she did it twice during the 2016-17 season,
- scoring 135 points from 2/2-2/23.
   Recorded 25 points, seven assists, and four rebounds, converting on 8-8 from the free throw line, on her senior night vs. Georgia Tech.
- Named ACC and ESPNW Player of the Week after averaging 26.3 points, 3.7 assists, and 3.0 rebounds in games against NC State, Boston College and Notre Dame. Connected on her fourth three of the game with 56.7 seconds remaining to complete a team-high 27 points and five assists performance vs. Notre Dame on 2/7.

- vs. Note Carlie of 27.

  Recorded 23 points, four rebounds, five assists, three steals, and no turnovers at Boston College on 2/4.

  Tied a career-high 29 points, playing all 40 minutes for the third time this season, tenth time in her career, vs. NC State on 2/1.

  Went 8-8 from the line and scored the last 12 points, recording 20 points and a team-high five assists vs. Miami on 1/26.

  Scored 25 points, including the game-winning and-one layup with 8.0 seconds remaining, in 40 minutes at Wake Forest on 1/24.

  Scored a team-high 21 points on 9-20 shooting, adding seven assists, while playing all 40 minutes in a win over No. 23 Syracuse on 1/21.

  Recorded a season-high eight assists and 12 points in a home win vs. Florida State on 1/17.

- Recorded a season-high eight assists and 12 points in a home win vs. Florida State on 1/17.
   Recorded 22 points on 9-16 shooting from the field, converting on her last seven shots, in a home win vs. Boston College on 1/14.
   Led the way with 22 points on 11-22 shooting, including four points and a game-clinching steal in the final minute-plus, in 71-67 win at VT.
   Recorded a career-high 29 points on 10-12 shooting in a win vs. UT Martin. Made 6-7 a-point attempts, including her first six attempts.
   Scored 24 points on 9-20 shooting in a season-high 39 minutes in a win at Duke on 12/9.
   Scored a team-high 26 points on 4-9 shooting from deep in 27 minutes in a win over UT Martin on 12/6.
   Finished with 20 points and a team-high seven assists vs. DePaul on 12/4.
   Recorded a team-high 20 points and seven assists, while shooting 4-9 from deep, in a win over EKU on 11/29.
   Named ACC Preseason Player of the Year and preseason First Team All-ACC.

- Named one of five Associated Press Preseason All-Americans

	DANA EVANS CAREER STATISTICS																			
	Total 3-Point F-Throws Rebounds												Scori	ng						
Season	gp-gs	min/avg	fg-fga	pct	fg-fga	pct	ft-fta	pct	off	def	tot	avg	pf	fo	ast	to	blk	stl	pts	avg
2017-18	39-1	820/21.0	71-195	.364	11-49	.224	47-59	.797	10	67	77	2.0	89	1	134	70	2	43	200	5.1
2018-19	36-5	933/25.9	130-311	.418	50-130	.385	64-76	.842	19	68	87	2.4	72	1	145	66	1	56	374	10.4
2019-20	30-29	1012/33.7	176-423	.416	90-209	.431	97-109	.890	10	73	83	2.8	41	0	125	75	0	24	539	18.0
2020-21	22-22	715/32.5	167-375	.445	54-142	.380	70-74	.946	5	55	60	2.7	36	0	95	44	1	31	458	20.8
TOTAL	127-57	3480/27.4	544-1304	.417	205-530	.387	278-318	.874	44	263	307	2.4	238	2	499	255	4	154	1571	12.4



# AHLANA SMITH

# Guard | 5-9 | Junior Charlotte, N.C. | Gulf Coast State / UCLA / Mallard Creek

SEASON HIGHS	
Points 9 vs. EKU (11/29/20), at BC (2/4/21)	
Reb 6 vs. EKU (11/29/20)	
Asst	
Blocks 2 vs. Bellarmine (1/2/21)	
Steals 3 at SEMO (11/25/20)	
FGM 4 at BC (2/4/21)	
FGA 7 at SEMO (11/25/20), vs. UTM (1/5/21)	
3FGM 2 vs. EKU (11/29/20)	
3FGA 4 vs. EKU (11/29/20)	
FT 1, (six times), latest vs. UTM (1/5/21)	
FTA 1, (five times), latest vs. UTM (1/5/21)	
Minutes 25 vs. Rellarmine (1/2/21)	

CAREER HIGHS
Points 13 at Loyola Maramount (11/6/18)*
Reb 7 vs. Colorado (3/3/19)*
Asst 4 at Illinois-Chicago (12/19/18)*
Blocks 2 vs. Bellarmine (1/2/21)
Steals 3 at SEMO (11/25/20)
FGM 6 at Loyola Maramount (11/6/18)*
FGA 10 at Loyola Maramount (11/6/18)*
3FGM 2 vs. EKU (11/29/20)
3FGA 5 at Loyola Maramount (11/6/18)*
FT 3 vs. Colorado (3/3/19)*
FTA 3 vs. Colorado (3/3/19)*
Minutes 25 at Utah (2/10/19)*, vs. Bellarmine (1/2/21)

J U IX			
MISC STATS	Season	Career	
Double-Doubles	0	0	_
10-Plus Points	0	0/1	
20-Plus Points	0	0	
30-Plus Points	0	0	
Team-High Points	0	0	
10-Plus Rebounds	0	0	
Team-High Rebounds	0	0	
10-Plus Assists	0	0	
Team-High Assists	0	0	
*at UCLA			

2020-21 GAME-B	Y-GA	ME										
Opponent	Min	FG-A	3PT-A	FT-A	O-D-T	PF	AST	TO	BLK	STL	PTS	AVG
at SEMO*	21	3-7	0-2	1-2	1-0-1	2	2	1	0	3	7	7.0
EKU*	21	3-6	2-4	1-2	2-4-6	1	2	3	1	2	9	8.0
vs. DePaul*	15	2-5	0-1	1-1	0-1-1	3	1	2	0	0	5	7.0
UTM*	13	0-2	0-2	1-2	0-0-0	1	2	0	0	1	1	5.5
at Duke	7	0-1	0-0	0-0	0-1-1	0	0	1	0	0	0	4.4
NKU	10	1-2	0-1	0-0	0-2-2	1	1	1	0	1	2	4.0
BELL	25	3-6	0-2	1-2	2-1-3	0	2	1	2	1	7	4.4
UTM	19	2-7	1-3	1-2	0-0-0	3	0	1	0	2	6	4.6
at VT	14	2-2	0-0	0-0	0-0-0	0	0	0	0	0	4	4.6
CLEMSON					DNP							
BC	5	0-1	0-0	0-0	0-0-0	1	2	1	0	0	0	4.1
FSU	12	2-4	1-2	0-0	0-1-1	0	0	1	0	0	5	4.2
SYR	2	0-1	0-0	0-0	0-0-0	0	0	0	0	0	0	3.8
at Wake	2	0-0	0-0	0-0	0-0-0	0	0	0	0	0	0	3.5
MIAMI	5	0-1	0-1	0-0	0-0-0	2	0	0	0	0	0	3.3
UNC	3	0-1	0-0	0-0	0-0-0	0	1	0	0	0	0	3.1
NC STATE					DNP							
BC	14	4-5	1-2	0-0	0-0-0	1	0	0	0	1	9	3.4
ND					DNP							
GT	1	0-0	0-0	0-0	0-0-0	0	0	1	0	0	0	3.2
PITT	8	0-0	0-0	0-0	1-1-2	1	1	0	1	0	0	3.1
FSU	2	0-0	0-0	0-0	0-0-0	0	0	0	0	0	0	2.9

#### Junior Year (2020-21)

- Tied a season-high nine points, on 4-5 from the field, in a win at Boston College on 2/4. Recorded seven points, three rebounds, and a career-high two blocks in a win vs. Bellarmine on 1/2. Recorded nine points, on 2-4 from three, in addition to two assists and six rebounds vs. EKU on 11/29.
- Finished with seven points, three steals, and two assists in her first Louisville start at SEMO on 11/25.

#### Gulf Coast State - Sophomore Year (2019-20)

- · Named the 2019-20 NJCAA Division I Women's Basketball Player of the Year.
- Named NJCAA First Team All-American, NJCAA Region VIII Player of the Year and NCJAA Player of the Week (11/4-11/10).
- Led Gulf Coast State with 20.3 points and 2.7 steals per game, while also recording 4.8 rebounds and 2.0 assists per game. She shot 43.9 percent from the floor.
- · Led Gulf Coast State to a 23-5 record, including an undefeated 11-win mark at home. The Commodores finished as runner-up in the NJCAA South Atlantics District tournament before earning an at-large selection to the national tournament as the No. 5 seeded team.
- · Posted three 30-point performances throughout the season and put up double-digit scoring marks in all but one contest that she participated in.
- Boasted a season-high 39-point performance in the second game of the season in a 97-89 win at Florida SouthWestern.

#### UCLA - Freshman Year (2018-19)

- Played in 32 games, the most of among freshmen on the team. She averaged 12.6 minutes, 3.0 points and 1.9 rebounds on
- · Opened her collegiate career by scoring a career-high 13 points in UCLA's season opener at Loyola Marymount. She shot 6-10 from the floor and added four rebounds.
- Pulled down a career-high seven rebounds against Colorado in UCLA's regular season finale.

- · Āt Mallard Creek High School, she was named First Team All-MeCKa 4A and State Tournament MVP as the Mavericks went
- 29-1 overall in her junior year.
   The Mavericks fell in the state semifinals after winning the MeCKa 4A title in 2016.
- She averaged 16.5 points, 4.0 rebounds and 4.0 assists per game in 2017.
- · Spent her first two seasons prepping at Zebulon B. Vance High School where averaged 21.7 points, 6.6 rebounds, 4.6 steals,
- 2.0 assists and 1.8 blocks per game as a sophomore, while being named All-League.She averaged 19.4 points per game as a freshman.
- · Coming out of high school, she was ranked No. 30 in espnW's HoopGurlz rankings and No. 34 by Prospects Nation.

	AHLANA SMITH CAREER STATISTICS																			
			Total		3-Point		F-Throw	s		Rebo	unds								Scori	ng
Season	gp-gs	min/avg	fg-fga	pct	fg-fga	pct	ft-fta	pct	off	def	tot	avg	pf	fo	ast	to	blk	stl	pts	avg
2018-19*	32-0	403/12.6	40-111	.360	8-36	.222	8-14	.571	20	42	62	1.9	34	0	20	29	8	19	96	3.0
2020-21	19-4	201/10.6	22-51	.431	5-20	.250	6-11	.545	6	11	17	0.9	16	0	14	13	4	11	55	2.9
TOTAL	19-4	201/10.6	22-51	.431	5-20	.250	6-11	.545	6	11	17	0.9	16	0	14	13	4	11	55	2.9
All*	51-4	604/11.8	62-162	.383	13-56	.232	14-25	.560	26	53	79	1.5	50	0	34	42	12	30	151	3.0

16



# MALEA WILLIAMS

# Forward | 6-4 | Freshman Georgetown, Ky. | Scott County

MISC STATS	Season	Career	
Double-Doubles	0	0	_
10-Plus Points	0	0	
20-Plus Points	0	0	
30-Plus Points	0	0	
Team-High Points	0	0	
10-Plus Rebounds	0	0	
Team-High Rebounds	0	0	
10-Plus Assists	0	0	
Team-High Assists	0	0	
_			

2020-21 GAME-B	Y-GA	ME										
Opponent	Min	FG-A	3PT-A	FT-A	O-D-T	PF	AST	TO	BLK	STL	PTS	AVG
at SEMO					DNP							
EKU					DNP							
vs. DePaul					DNP							
UTM					DNP							
at Duke					DNP							
NKU					DNP							
BELL	5	0-1	0-1	0-0	0-1-1	0	0	0	0	0	0	0.0
UTM	6	2-4	1-1	2-2	0-3-3	0	0	0	1	0	7	3.5
at VT					DNP							
CLEMSON	2	0-0	0-0	0-0	0-1-1	0	0	1	0	0	0	2.3
BC					DNP							
FSU					DNP							
SYR					DNP							
at Wake					DNP							
MIAMI					DNP							
UNC					DNP							
NC STATE					DNP							
BC	0+	0-0	0-0	0-0	0-0-0	0	0	0	0	0	0	1.8
ND					DNP							
GT					DNP							
PITT	1	0-0	0-0	0-0	0-0-0	0	0	0	0	0	0	1.4
FSU	1	0-0	0-0	0-0	0-0-0	1	0	0	0	0	0	1.2

- Freshman Year (2020-21)

  Recorded her first career points, contributing seven points and three rebounds vs. UT Martin on 1/5.

  First collegiate action on 1/2 vs. Bellarmine, totaling five minutes and one rebound.

- High School
  Narmed Kentucky Association of Basketball Coaches Region 11 Player of the Year and to the Kentucky All-State Girls Basket-
- A finalist for Kentucky Lions Eye Association Miss Basketball.
   During her senior season, she averaged 19.6 points, 13.6 rebounds, 2.1 assists and 1.8 steals per game.
   Scored a career-high 32 points in an 89-28 win over Bryan Station.
   Finished her career with 1,300 points and 1,200 rebounds.

- Led Scott County to a 28-7 record and a trip to the 11th region championship in 2019-20.
   In her sophomore and junior seasons, she helped lead the Cardinals to a combined 65-5 record and two trips to the Kentucky High School Athletic Association Sweet 16.

	MALEA WILLIAMS CAREER STATISTICS																			
			Total		3-Point		F-Throv	VS		Rebo	unds								Scori	ng
Season	gp-gs	min/avg	fg-fga	pct	fg-fga	pct	ft-fta	pct	off	def	tot	avg	pf	fo	ast	to	blk	stl	pts	avg
2020-21	6-0	15/2.5	2-5	.400	1-2	.500	2-2	1.000	0	5	5	0.8	1	0	0	1	1	0	7	1.2
TOTAL	6-0	15/2.5	2-5	.400	1-2	.500	2-2	1.000	0	5	5	0.8	1	0	0	1	1	0	7	1.2



# ELIZABETH BALOGUN

# Guard | 6-1 | Junior Chattanooga, Tenn. | Georgia Tech / Hamilton Heights Christian Academy

SEASON HIGHS   Points	
3FGM 4 vs. Miami (1/26/21) 3FGA 7 vs. Clemson (1/10/21)	
FT 4 at Florida State (2/21/21)	
FTA	

CAREER HIGHS	MISC STATS Season	Career
Points 35 vs. North Carolina (1/31/19)*	Double-Doubles0	3
Reb 17 vs. Boston College (1/3/19)*	10-Plus Points 8	21/45
Asst 5, (three times) latest vs. UNC (1/28/21)	20-Plus Points 0	6
Blocks 6 vs. Syracuse (1/20/19)*	30-Plus Points 0	2
Steals 5 vs. Houston (11/9/18)*	Team-High Points0	14
FGM 12 vs. Seton Hall (12/20/18)*	10-Plus Rebounds0	3/5
FGA 22 vs. Florida State (3/3/19)*	Team-High Rebounds1	1/7
3FGM 6, (two times) latest vs. UNC (1/31/19)*	10-Plus Assists 0	0
3FGA 12, (two times) latest vs. UNC (1/31/19)*	Team-High Assists1	1/3
FT7 vs. UNC (1/31/19)*	_	
FTA 9 vs. UNC (1/31/19)*	*at Georgia Tech	
Minutes 41 vs. Houston (11/9/18)*	_	

2020-21 GAME-B	Y-GA	ME										
Opponent	Min	FG-A	3PT-A	FT-A	O-D-T	PF	AST	TO	BLK	STL	PTS	AVG
at SEMO*	18	1-4	0-3	2-2	1-4-5	0	0	0	3	1	4	4.0
EKU*	20	5-8	2-4	0-0	1-6-7	3	4	2	3	3	12	8.0
vs. DePaul*	11	0-2	0-0	0-0	0-3-3	3	1	2	4	0	0	5.3
UTM*	19	2-5	0-2	1-2	0-1-1	4	1	1	0	3	5	5.3
at Duke*	21	1-2	0-1	1-1	1-1-2	2	0	3	1	0	3	4.8
NKU*	21	1-6	0-3	0-0	4-4-8	2	5	3	4	2	2	4.3
BELL*	15	2-7	0-2	0-1	2-2-4	1	2	1	2	0	4	4.3
UTM*	21	2-6	1-4	0-0	1-2-3	3	0	0	1	0	5	4.4
at VT*	17	0-0	0-0	0-0	0-6-6	5	2	0	1	0	0	3.9
CLEMSON	21	4-8	3-7	3-4	2-4-6	2	3	1	3	4	14	4.9
BC*	29	4-9	2-6	1-1	0-2-2	3	3	0	1	1	11	5.5
FSU*	22	2-3	1-2	1-2	2-3-5	0	2	4	1	0	6	5.5
SYR*	23	2-5	1-4	0-0	0-1-1	1	4	1	0	1	5	5.5
at Wake*	31	4-6	2-4	2-2	2-4-6	4	1	1	3	3	12	5.9
MIAMI*	28	5-7	4-5	0-0	2-3-5	4	4	0	0	0	14	6.5
UNC*	26	3-6	2-3	2-2	2-5-7	2	5	0	0	0	10	6.7
NC STATE	23	2-5	1-3	2-4	1-2-3	2	1	2	2	2	7	6.7
BC					DNP							
ND	26	5-10	1-4	1-1	1-1-2	0	0	4	3	0	12	7.0
GT	28	4-6	1-2	0-0	0-2-2	3	2	1	2	2	9	7.1
PITT	24	4-9	0-2	2-2	3-2-5	1	0	3	3	0	10	7.3
FSU	26	2-6	0-4	4-4	2-2-4	3	2	1	0	1	8	7.3

#### Junior Year (2020-21)

- Played in 21 of 22 games with 15 starts, averaging 7.3 points, 4.1 rebounds, 2.0 assists and 1.8 blocks.
   Ranks third in the ACC with 37 blocked shots and fourth with 1.8 blocked shots per game.
- In ACC games, ranks 10th in league with 1.4 blocks per game
- Has recorded at least one block in 16 of 21 games played with 11 multi-block games.
   Made at least one 3-pointer in 10 straight games from 1/10-2-11, shooting 18-40 (.450) during that stretch.
- Recorded 10 points, in addition to five rebounds, three blocks, and three steals against Pittsburgh on 2/18.
- Filled the stat sheet with nine points, two rebounds, two assists, two blocks, and two steals vs. Georgia Tech on 2/11.
   Scored 10 points on 5-10 from the field and blocked three shots in a win vs. Notre Dame on 2/7.
- Missed the game at BC on 2/4/21 while participating with Nigerian National Team in Atlanta.

- Posted 10 points, in addition to a team-high seven rebounds and five assists, vs. North Carolina on 1/28.
   Tied a season-high 14 points on 4-5 from three, adding five rebounds and four assists vs. Miami on 1/26.
   Filled the stat sheet with 12 points, six rebounds, three blocks, and three steals in a season-high 31 minutes at Wake Forest.
- Recorded 11 points, three assists, and two rebounds in 29 minutes vs. Boston College on 1/14.
- Season-high 14 points, adding six rebounds, four steals, three assists, and three blocks in a win vs. Clemson on 1/10.
- Recorded eight rebounds, five assists, four blocks, and two steals in 21 minutes vs. NKU on 1/1.
   Recorded 12 points, seven rebounds, four assists, three steals, and three blocks in 20 minutes vs. EKU on 11/29.
- · Named to Miller Award Watch List.

#### Sophomore Year (2019-20)

- · Played in 28 games with 26 starts, ranked fourth on the team with 8.1 points per game and tied for third with 4.6 rebounds per game. Averaged 24.1 minutes and shot 35-109 (.321) from 3-point range.
- Scored in double figures 13 times.
  Ranked eighth in the ACC with 1.2 blocks per game. · Missed games at Pitt and vs. Boston College with ankle injury.
- Missed games vs. FSU and Syracuse because played for Nigeria in the 2020 Women's Olympic Qualifying Tournament in Belgrade, Serbia. She had nine points, three steals, two rebounds and two assists in Nigeria's 85-51 win over Mozambique. Finished the tournament with a 1-2 record and qualified for 2020 Olympics in Tokyo.
- Season-high and team-high 12 rebounds against Virginia.
- Deadorning and teaming 12 leodoned against viginia. Eight points and a team-high nine rebounds in win at North Carolina.

  One of five players in double figures with 10 points on 2-4 shooting from deep at BC.
- Scored first seven points, finished with 15 points on 6-10 shooting, 3-6 from deep, while adding five blocks at Clemson on 1/2.
- 13 points on 5-12 shooting, got offensive putback after missing two free throws to put Louisville up 61-58 vs. Syracuse.
  Played 40 minutes and scored 11 points in 72-62 win over No. 1 Oregon.
  Nine points and 11 rebounds vs. Chattanooga on 11/21.

- 11 points on 3-6 shooting from deep, while adding seven rebounds vs. Murray State on 11/8.
- Scored 15 on 5-6 shooting from 3-point range in Louisville debut vs. WKU on 11/5. Named to Citizen Naismith Watch List.
- · Picked #23 in espW's Top 25 Player List.
- · Named preseason All-ACC by Coaches and Blue Ribbon Panel.

#### Georgia Tech - Freshman Year (2018-19)

- · Named the 2018-19 ACC Freshman of the Year and four times was named ACC Freshman of the Week in her lone season at Georgia Tech
- Started all 30 games for the Yellow Jackets, averaging 14.6 points per game, which led the team and ACC freshman, and ranked eighth in the country among freshmen
- · Led Georgia Tech in scoring 13 times, produced six 20-plus point games, two 30-plus point outings and 24 times scored in double figures
- Scored a career-high 35 points at North Carolina, which marked the third highest scoring output for a freshman in Georgia
- With 437 points last season, Balogun scored the seventh most points as a freshman in Georgia Tech history
- Finished with two double-doubles, recording 18 points and 17 rebounds at Boston College and 13 points and 10 rebounds at Louisville
- She shot 65-194 (.335) from 3-point range to lead the team and connected on at least one 3-pointer in 29 of 30 games · Recorded a career-high six 3-pointers twice, shooting 6-12 at Clemson and 6-12 three games later at North Carolina.

					1	IZABET	H BALOGUN (	AREER	STATI	STICS										
			Total		3-Point		F-Throw	s		Rebo	ounds								Scori	ng
Season	gp-gs	min/avg	fg-fga	pct	fg-fga	pct	ft-fta	pct	off	def	tot	avg	pf	fo	ast	to	blk	stl	pts	avg
2018-19* 2019-20 2020-21 TOTAL	30-30 28-26 21-15 49-41	914/30.5 674/24.1 472/22.5 1146/23.4	87-216 55-120 142-336	.403 .403 .458 .423	65-194 35-109 21-65 56-174	.335 .321 .323 .322	42-67 19-32 22-28 41-60	.627 .594 .786 .683	60 35 27 62	92 93 60 153	152 128 87 215	5.1 4.6 4.1 4.4	73 42 48 90	4 0 1 1	48 44 42 86	58 36 30 66	33 34 37 71	49 22 23 45	437 228 153 381	14.6 8.1 7.3 7.8
All*	79-71	2060/26.1	307-745	.412	121-368	.329	83-127	.654	122	245	367	4.6	163	5	134	124	104	94	818	10.4

\* at Georgia Tech



# MYKASA ROBINSON

# Guard | 5-7 | Junior Ashland, Kv. | Ashland Blazer

SEASON HIGHS
Points 6 at Pitt (2/18/21)
Reb 9 at Pitt (2/18/21)
Asst 5 at Pitt (2/18/21)
Blocks 1 at BC (2/4/21), vs. Notre Dame (2/7/21)
Steals 5 at Pitt (2/18/21)
FGM 2 vs. Notre Dame (2/7/21), at Pitt (2/18/21)
FGA 4, (three times) latest vs. Notre Dame (2/7/21)
3FGM
3FGA 1 vs. EKU (11/29/20)
FT 2 vs. DePaul (12/4/20), at Pitt (2/18/21)
FTA 3 at Pitt (2/18/21)
Minutes 35 at BC (2/4/21)

		_
CAREER HIGHS		
Points 7 vs BC (2/27/20)	Ш	
Reb 9 at Pitt (2/18/21)	Ш	
Asst 9 vs Notre Dame (2/16/20)	Ш	
Blocks 1, (eight times) latest vs Notre Dame (2/7/21)	Ш	
Steals 5 at Pitt (2/18/21)	Ш	
FGM 3, (three times) latest vs. Duke (1/5/20)	Ш	
FGA 7 vs. BC (2/27/20)	Ш	
3FGM 1 at UTC (11/9/18)	Ш	
3FGA 1, (four times) latest vs. EKU (11/29/20)	Ш	
FT 7 vs. TSU (12/2/18)	П	
FTA 8. (two times) latest vs. TSU (12/2/18)	Ш	ı

Double-Doubles         0           0.0-Plus Points         0           0.0-Plus Points         0           0.30-Plus Points         0           0.30-Plus Points         0           0.0-Plus Rebounds         0           0.0-Plus Rebounds         2           0.0-Plus Rebounds         2           0.0-Plus Assists         0           0.0-Plus Assists         0	Season	Career
20-Plus Points     0     0       30-Plus Points     0     0       Feam-High Points     0     0       10-Plus Rebounds     0     0       Feam-High Rebounds     2     4       10-Plus Assists     0     0	0	0
30-Plus Points	0	0
Team-High Points       0       0         10-Plus Rebounds       0       0         Team-High Rebounds       2       4         10-Plus Assists       0       0	0	0
10-Plus Rebounds       0       0         Team-High Rebounds       2       4         10-Plus Assists       0       0	0	0
Team-High Rebounds	0	0
10-Plus Assists 0 0	0	0
	2	4
Team-High Assists 4 10	0	0
	4	10
		0 0 0 0 0 0

2020-21 GAME-B	Y-GA	ME										
Opponent	Min	FG-A	3PT-A	FT-A	O-D-T	PF	AST	TO	BLK	STL	PTS	AVG
at SEMO	19	0-1	0-0	0-0	3-1-4	3	4	2	0	2	0	0.0
EKU	20	1-4	0-1	0-0	4-1-5	0	4	2	0	0	2	1.0
vs. DePaul	19	0-1	0-0	2-2	3-2-5	4	2	2	0	1	2	1.3
UTM	13	0-1	0-0	0-0	2-3-5	2	3	1	0	0	0	1.0
at Duke	18	0-3	0-0	0-0	4-2-6	2	1	0	0	0	0	0.8
NKU	12	0-0	0-0	0-0	0-0-0	2	1	0	0	1	0	0.7
BELL	16	1-1	0-0	0-0	0-5-5	1	3	0	0	1	2	0.9
UTM	8	0-1	0-0	0-0	0-3-3	1	2	0	0	0	0	0.8
at VT	11	1-3	0-0	0-1	1-1-2	1	0	0	0	1	2	0.9
CLEMSON*	22	1-3	0-0	0-0	0-0-0	3	4	1	0	3	2	1.0
BC	14	1-1	0-0	0-0	0-2-2	0	1	3	0	0	2	1.1
FSU*	20	1-2	0-0	0-0	0-0-0	0	1	1	0	1	2	1.2
SYR*	25	1-1	0-0	0-0	3-3-6	2	2	1	0	0	2	1.2
at Wake*	13	1-1	0-0	0-0	1-0-1	3	3	1	0	0	2	1.3
MIAMI*	24	0-0	0-0	0-2	2-0-2	3	2	2	0	0	0	1.2
UNC	13	0-1	0-0	0-0	0-3-3	1	1	0	0	1	0	1.1
NC STATE	10	0-1	0-0	0-0	0-1-1	2	2	0	0	4	0	1.1
BC*	35	1-4	0-0	0-0	2-6-8	2	2	1	1	0	2	1.1
ND*	32	2-4	0-0	1-2	2-6-8	2	4	0	1	2	5	1.3
GT*	19	0-2	0-0	0-0	1-6-7	4	2	1	0	0	0	1.3
PITT*	27	2-3	0-0	2-3	3-6-9	3	5	0	0	5	6	1.5
FSU*	26	1-2	0-0	1-2	2-3-5	4	0	3	0	1	3	1.5

#### Junior Year (2020-21)

 Played in all 22 games with 10 starts, averaging 1.5 points, 4.0 rebounds, 2.2 assists and 1.1 steals per game.
 Listed as Top 12 defensive player by ESPN.com's Mechelle Voepel, "She makes this list as the quintessential "do the little things" player whose calling card is defense. Louisville star Dana Evans credits Robinson with bringing scrappiness to what is perennially one of the ACC's top defenses."

Following the win over Notre Dame, Dana Evans said this of Robinson, "She does everything, she can guard 1-5, she hustles for every loose ball, she gets every rebound that's in her area, she does everything that we need her to do. What she does doesn't always show up on the stat sheet, but she gets it done and that's why she is so valuable to our team."

· Robinson's combination of strength, speed and quickness, combined with an extremely high basketball IQ makes her the most

- versatile defender in the ACC. Can guard positions 1-5 effectively.

  Nine starts have come in the last 11 games.
- Has drawn 14 charges in 15 ACC games.

Minutes ..... 36 at Pitt (2/23/20)

- In last five games is averaging 3.2 points, 7.4 rebounds, 2.6 assists and 1.6 steals.
   In the win at Pitt, she had a career-high nine rebounds and five steals, along with a season-high six points and five assists, while committing zero turnovers.
- Recorded five points, in addition to eight rebounds, four assists, two steals, and one block in a win vs. Notre Dame on 2/7.
- Tied a career-high with eight rebounds in a season-high 35 minutes at Boston College on 2/4.
   Led the team with two assists and recorded a career-high four steals in 10 minutes vs. NC State on 2/1.
- Recorded a team-high three assists in a win at Wake Forest on 1/24.
- Logged a season-high 25 minutes and finished with two points, two assists, and six rebounds vs. Syracuse on 1/21.
- Recorded two points, three steals, and four assists in her first start of the season vs. Clemson on 1/10. Scored two points and grabbed five rebounds in a win vs. crosstown Bellarmine on 1/2.
- Finished with six rebounds in a win at Duke on 12/9.
- · Recorded four assists, four rebounds, and two steals in season opener at SEMO on 11/25.

#### Sophomore Year (2019-20)

- Played in 30 games with three starts, averaging 2.7 points, 3.1 rebounds, 2.3 assists and 1.2 steals in 17.7 minutes.
   In the final 18 games, averaged 3.8 points, 3.9 rebounds, 2.9 assists and 1.2 steals, while shooting 27-49 from the floor, in
- 20.7 minutes per game. In the first 14 games, she averaged 0.9 points, 1.8 rebounds and 1.4 assists in 13.2 minutes per game.
- In ACC play, she averaged 3.7 points, 3.8 rebounds and 2.8 assists in 19.7 minutes.
- Scored career-high seven points, while adding five rebounds and five assists and committing just one turnover in 30 minutes vs. Boston College.
- · Played career-high 36 minutes at Pitt on 2/23, matching career-high eight rebounds and adding team-high eight assists.
- Matched season-high six points on 3-5 shooting against Notre Dame on 2/16, finishing with a career-high and team-high nine
  assists. Also tallied seven rebounds in a career-high 30 minutes.
- Made third career start at Syracuse on 2/9, finishing with four points and three steals.
- · Finished with five points and four rebounds against Florida State on 2/6.
- Played career-high 28 minutes and finished with six points, six rebounds and three assists at BC. Finished with seven assists to set career-high, while adding five rebounds and three steals, at Miami on 1/9/20.
- Had a season high six points on 3-5 shooting against Duke on 1/5.
- Five rebounds and three steals in 22 minutes in double-overtime win at UTM.
- Four points, four rebounds, three steals and two assists in 15 minutes vs. Chattanooga on 11/21. Was also featured on ESPN SportsCenter Top 10 after recording steal and making no-look pass to Norika Konno for layup.

#### Freshman Year (2018-19)

- Played in 35 of 36 games, averaging 1.7 points and 1.7 rebounds.
   Entered the game trailing 32-22 with 5:34 left to go in the first half vs. NC State, and went on a 22-2 run the rest of the half to enter the locker room with a 44-34 lead. She played five minutes with four fouls, two steals and two turnovers.
- · Made second career start with 27-minute effort in first round vs. Robert Morris on 3/22.
- Five rebounds and two assists in 16 minutes at Virginia on 2/21.
  Matched season highs with 7 points and three steals at Wake Forest on 1/20.
- Helped spur late Louisville rally with six fourth-quarter points on 3-3 shooting at Notre Dame on 1/10.
- Matched season-high with seven rebounds vs. UT Martin on 12/4.
   Season-high seven points (7-8 FT shooting) and seven rebounds vs. TSU on 12/2.
   Six rebounds and two steals vs. Miami (Ohio) on 11/26.
- · Made first career start at Boise State on 11/19.
- · Posted five points on 2-2 shooting in 14 minutes at UTC at 11/9. Two assists and zero turnovers in 14 minutes in Louisville debut vs. WKU on 11/6.

					M	YKASA	ROBINSON (	CAREER	STATI	STICS										
			Total		3-Point		F-Throw	'S		Rebo	ounds								Scori	ng
Season	gp-gs	min/avg	fg-fga	pct	fg-fga	pct	ft-fta	pct	off	def	tot	avg	pf	fo	ast	to	blk	stl	pts	avg
2018-19	35-2	373/10.7	19-43	.442	1-2	.500	19-38	.500	23	36	59	1.7	43	0	18	29	2	20	58	1.7
2019-20	30-3	530/17.7	31-66	.470	0-1	.000	18-31	.581	36	56	92	3.1	48	1	69	39	4	35	80	2.7
2020-21	22-10	419/19.0	14-40	.350	0-1	.000	6-12	.500	33	54	87	4.0	45	0	49	21	2	23	34	1.5
TOTAL	87-15	1322/15.2	64-149	.430	1-4	.250	43-81	.531	92	146	238	2.7	136	1	136	89	8	78	172	2.0



# HAILEY VAN LITH

## Guard | 5-7 | Freshman Wenatchee, Wash. | Cashmere

SEASON HIGHS	
Points 21 vs. DePaul (12/4/20)	_
Reb 11 vs. EKU (11/29/20)	
Asst 4, (four times) latest at Pitt (2/18/21)	
Blocks 2 vs. EKU (11/29/20)	
Steals 3 vs. UTM (12/6/20), at Virginia Tech (1/7/21)	)
FGM 8 vs. DePaul (12/4/20)	
FGA 14 vs. Syracuse (1/21/21)	
3FGM 6 vs. Syracuse (1/21/21)	
3FGA 11 vs. Syracuse (1/21/21)	
FT 6 vs. UTM (12/6/20)	
FTA 7 vs. UTM (12/6/20)	

Minutes ..... 37, (three times) latest vs. Syracuse (1/21/21)

Double-Doubles         1         1           10-Plus Points         14         14           20-Plus Points         2         2           30-Plus Points         0         0           Team-High Points         2         2           10-Plus Rebounds         1         1           Team-High Rebounds         6         6           10-Plus Assists         0         0           Team-High Assists         4         4	MISC STATS	Season	Career
20-Plus Points     2     2       30-Plus Points     0     0       Team-High Points     2     2       10-Plus Rebounds     1     1       Team-High Rebounds     6     6       10-Plus Assists     0     0	Double-Doubles	1	1
30-Plus Points     0     0       Team-High Points     2     2       10-Plus Rebounds     1     1       Team-High Rebounds     6     6       10-Plus Assists     0     0	10-Plus Points	14	14
Team-High Points       2       2         10-Plus Rebounds       1       1         Team-High Rebounds       6       6         10-Plus Assists       0       0	20-Plus Points	2	2
10-Plus Rebounds       1       1         Team-High Rebounds       6       6         10-Plus Assists       0       0	30-Plus Points	0	0
Team-High Rebounds	Team-High Points	2	2
10-Plus Assists 0 0	10-Plus Rebounds	1	1
	Team-High Rebounds	6	6
Team-High Assists 4 4	10-Plus Assists	0	0
	Team-High Assists	4	4

2020-21 GAME-B	Y-GA	ME										
Opponent	Min	FG-A	3PT-A	FT-A	O-D-T	PF	AST	TO	BLK	STL	PTS	AVG
at SEMO*	28	6-12	1-3	0-0	3-5-8	3	1	2	1	1	13	13.0
EKU*	27	7-13	5-9	1-2	4-7-11	1	1	1	2	2	20	16.5
vs. DePaul*	25	8-11	3-5	2-3	0-4-4	4	1	1	1	1	21	18.0
UTM*	29	2-9	0-2	6-7	1-6-7	2	3	1	0	3	10	16.0
at Duke*	37	5-11	2-4	2-2	1-3-4	0	3	2	0	1	14	15.6
NKU*	30	3-11	0-3	4-4	1-2-3	2	0	1	0	2	10	14.7
BELL*	22	2-5	0-2	0-0	3-5-8	1	0	0	0	0	4	13.1
UTM*	27	4-8	0-4	4-4	1-4-5	3	3	0	0	0	12	13.0
at VT*	37	5-11	1-3	4-4	2-5-7	1	3	3	0	3	15	13.2
CLEMSON*	35	2-8	1-5	2-2	2-7-9	3	1	3	0	2	7	12.6
BC*	28	5-9	2-3	1-1	1-4-5	3	4	1	0	1	13	12.6
FSU*	27	6-9	3-5	0-0	0-4-4	2	3	1	0	0	15	12.8
SYR*	37	6-14	6-11	0-0	2-6-8	2	1	1	1	1	18	13.2
at Wake*	33	2-7	1-3	0-0	0-2-2	3	2	5	0	0	5	12.6
MIAMI*	28	3-9	2-8	1-2	1-4-5	3	4	3	0	2	9	12.4
UNC*	31	4-11	3-8	0-0	0-2-2	2	4	0	0	0	11	12.3
NC STATE*	34	3-10	0-2	0-0	2-2-4	2	1	2	0	0	6	11.9
BC*	28	6-12	2-6	1-1	1-2-3	3	3	5	0	0	15	12.1
ND*	19	1-6	0-2	1-2	1-2-3	1	1	2	0	1	3	11.6
GT*	26	1-4	1-2	1-2	2-3-5	1	0	4	0	1	4	11.3
PITT*	33	5-9	0-1	3-3	0-6-6	1	4	2	1	0	13	11.3
FSU*	22	1-7	0-1	3-6	3-5-8	4	2	1	0	2	5	11.0

#### Freshman Year (2020-21)

- Named to Lieberman Award Top 10 List.
- Started all 22 games, averaging 11.0 points, 5.5 rebounds, 2.1 assists and 1.1 steals.
- Ranks third among ACC freshmen with 23 steals, fourth with 33 made 3-point field goals, fifth with 11.0 points per game and
- Ranks third among Acc resimen with 23 sears, routin with 30 made field goals, sixth with 45 assists, 5.5 rebounds per game and 36 made free throws.

  Twice named ACC Freshman of the Week this season. She earned the honor after averaging 11.3 points, 7.0 rebounds, 2.3 assists and 1.7 steals, while shooting a perfect 10-10 from the free throw line to help the No. 2 Cardinals get wins over UT Martin, Virginia Tech and Clemson. She was also named ACC FOW after averaging 16.5 points and 9.5 rebounds, and shooting 52 percent from the floor and 6-12 from deep, in her first two games at UofL. She is the first UofL women's basketball player to earn ACC Freshman of the Week honors since Asia Durr did so on Feb. 1, 2016.
- Has reached double figures in 14 of 22 games, including a season-high six game streak to begin her career.
- · Has made at least one 3-pointer in 14 of 22 games.
- Recorded eight rebounds, five points, and two assists at Florida State on 2/21.
   Scored 13 points, her 14th game in double figures this season, in addition to six rebounds and a season-high four assists at
- Recorded 15 points on 6-12 from the field, adding three assists and three rebounds at Boston College on 2/4.
- Scored 11 points on 4-11 from the field and tied a season-high four assists vs. North Carolina on 1/28.
   She had 18 points on 6-11 3-point shooting, while pulling down a team-high eight rebounds against Syracuse on 1/21. Her six made 3-pointers are the most by a UofL freshmen since Mariya Moore made six 3-pointers (6-9) in a 69-56 win over Ball State on Nov. 23, 2014.
- Had 15 points on 6-9 shooting, 3-5 from deep, with four rebounds and three assists in win over FSU on 1/17.
- Led the team with a season-high four assists, in addition to 13 points and five rebounds, in a win vs. Boston College on 1/14.
- · Recorded a team-high nine rebounds in a win vs. Clemson on 1/10.
- Led the team in rebounds and assists, in addition to 15 points, in a win at Virginia Tech on 1/7.
   With 21 points vs. DePaul she became first UofL freshman with back-to-back 20-point games since Myisha Hines-Allen had 23 points in two straight games against Miami and Syracuse on 1/25-29/15.
- Scored a team-high 21 points on 8-11 shooting, 3-5 from deep, vs. DePaul on 12/4.
- Recorded a team-high 20 points and 11 rebounds, while shooting 5-9 from deep, in win over EKU on 11/29. Became the first UofL freshman to score 20 points in a game since Asia Durr scored 23 in an 80-75 loss to Syracuse in ACC Tournament semis on March 5, 2016. Durr had four 20-point games that season.
- Scored 13 points and grabbed a team-high 8 rebounds in 28 minutes in collegiate debut at SEMO on 11/25.
- Named to Preseason ACC Newcomer Watch List.
- Named to Lieberman Watch List.
- · Named to Naismith Trophy Watch List.

#### High School

- Named a 2020 McDonald's All-American.
- One of five players named 2020 to the Jersey Mike's Naismith National High School All-American First Team.
- Named 2020 Naismith Trophy Player of the Year Finalist.
- Named 2020 Gatorade and MaxPreps Player of the Year in the state of Washington.
- · Also named USA Today All-USA first team, All-USA Washington first team (2019), Naismith High School All-America honorable mention (2019), Washington Interscholastic Activities Association Class 1A MVP (2018, 2019), Washington State Class 1A Player of the Year (2018, 2019) and WIAA All-State Class 1A first team (2017, 2018, 2019).
- Ranked as the No. 2 prospect in the nation by Prospect Nation and No. 7 overall by espnW HoopGurlz.
- · As a senior, helped lead Cashmere High School to a 24-1 record and a trip to the WIAA 2020 Girls Basketball Hardwood
- Classic 1A championship game. She averaged 33.8 points, 9.5 rebounds and 4.7 assists per game.

   A member of the U19 USA squad that won a gold medal in the 2019 FIBA World Cup. She has been a part of four USA gold medal teams (2019 FIBA U19 World Cup, 2019 FIBA 3x3 U18 World Cup, 2018 Youth Olympic Games, 2018 FIBA U17 World
- Named 2019 FIBA 3x3 U18 World Cup MVP and 2018 USA Basketball 3x3 U18 National Championship MVP. She competed alongside Olivia Cochran in leading the USA to gold at the 2019 FIBA 3x3 U18 World Cup in Ulaanbaatar, Mongolia and scored a tournament sixth-best 36 points over seven games.
- · As a junior, she helped lead Cashmere to a 23-3 record and the Washington Class 1-A state semifinals. She averaged 34.4 points, 8.3 rebounds, 5.2 steals and 4.9 assists a game. She scored more than 2,000 points after her junior season and set set every major statistics record at Cashmere with one year to play, including single-game records for points (52) and 3-point field
- · Picked Louisville over Baylor.

						HAILEY	VAN LITH CA	REER S	TATIST	TCS										
			Total		3-Point		F-Throw	s		Rebo	unds								Scori	ng
Season	gp-gs	min/avg	fg-fga	pct	fg-fga	pct	ft-fta	pct	off	def	tot	avg	pf	fo	ast	to	blk	stl	pts	avg
2020-21	22-22	644/29.3	87-206	.422	33-92	.359	36-45	.800	31	90	121	5.5	47	0	45	41	6	23	243	11.0
TOTAL	22-22	644/29.3	87-206	.422	33-92	.359	36-45	.800	31	90	121	5.5	47	0	45	41	6	23	243	11.0



# NORIKA KONNO

# Guard | 5-10 | Sophomore Sendai, Japan | Seiwa

SEASON HIGHS
Points 11 vs. Bellarmine (1/2/21)
Reb7 at BC (2/4/21)
Asst 4 vs. NKU (1/1/21)
Blocks 3 vs. DePaul (12/4/20)
Steals 3 vs. DePaul (12/4/20)
FGM 4 vs. Bellarmine (1/2/21)
FGA 6, (three times) latest vs. UTM (1/5/21)
3FGM 2 at Virginia Tech (1/7/21), at BC (2/4/21)
3FGA 3 at Virginia Tech (1/7/21), at BC (2/4/21)
FT 2, (four times) latest at BC (2/4/21)
FTA 3 at SEMO (11/25/20)
Minutes 25 vs. Bellarmine (1/2/21)

CAREER HIGHS
Points 11 vs. UTC (11/21), vs. Bellarmine (1/2/21)
Reb 7 at BC (2/4/21)
Asst 6 vs. BSU (11/24)
Blocks 3 vs. DePaul (12/4/20)
Steals 3 vs. DePaul (12/4/20)
FGM 4 (four times) latest vs. Bellarmine (1/2/21)
FGA 9 vs. UTC (11/21)
3FGM 2 at Virginia Tech (1/7/21), at BC (2/4/21)
3FGA 4 vs. Murray St (11/8), vs. UTC (11/21)
FT 3, (two times) latest vs. BSU (11/24)
FTA 4, (two times) latest vs. BSU (11/24)

MISC STATS	Season	Career	
Double-Doubles	0	0	
10-Plus Points	2	3	
20-Plus Points	0	0	
30-Plus Points	0	0	
Team-High Points	0	0	
10-Plus Rebounds	0	0	
Team-High Rebounds	0	0	
10-Plus Assists	0	0	
Team-High Assists	1	3	

2020-21 GAME-E	SY-GA	ME										
Opponent	Min	FG-A	3PT-A	FT-A	O-D-T	PF	AST	TO	BLK	STL	PTS	AVG
at SEMO	14	2-3	1-1	1-3	3-1-4	0	0	2	2	1	6	6.0
EKU	12	2-5	0-2	2-2	0-0-0	2	3	1	0	1	6	6.0
vs. DePaul	16	1-6	0-1	0-0	1-1-2	1	2	2	3	3	2	4.7
UTM	18	3-6	1-2	2-2	0-3-3	0	0	1	0	0	9	5.8
at Duke	6	1-1	0-0	0-0	0-0-0	0	1	0	0	0	2	5.0
NKU	13	0-1	0-1	1-2	2-0-2	1	4	1	1	0	1	4.3
BELL	25	4-5	1-2	2-2	0-1-1	2	3	1	0	1	11	5.3
UTM	20	2-6	1-2	0-0	3-1-4	1	3	0	0	2	5	5.3
at VT	9	2-3	2-3	0-0	0-0-0	0	0	0	0	0	6	5.3
CLEMSON	17	2-3	0-0	0-0	0-1-1	2	1	2	0	0	4	5.2
BC	12	0-0	0-0	0-0	1-1-2	1	1	3	0	0	0	4.7
FSU	13	0-3	0-1	0-0	0-2-2	1	2	1	0	0	0	4.3
SYR	3	0-0	0-0	0-0	0-0-0	0	0	0	0	0	0	4.0
at Wake	14	2-2	1-1	0-0	1-0-1	1	0	0	0	1	5	4.1
MIAMI	11	0-2	0-2	0-0	0-0-0	0	0	1	0	0	0	3.8
UNC	7	1-2	0-1	0-0	0-1-1	2	0	0	0	0	2	3.7
NC STATE	4	0-0	0-0	0-0	0-0-0	0	0	0	0	0	0	3.5
BC	21	3-4	2-3	2-2	4-3-7	2	3	1	0	0	10	3.8
ND	12	1-2	0-1	0-0	1-1-2	0	1	0	0	1	2	3.7
GT	1	0-1	0-0	0-0	0-0-0	0	0	0	0	0	0	3.6
PITT	12	1-3	0-2	0-0	0-0-0	1	0	1	0	0	2	3.5
FSU	7	0-0	0-0	0-0	0-2-2	2	0	1	0	0	0	3.3

- Sophomore Year (2020-21)
   Set a career-high with seven rebounds, in additon to ten points and three assists, in a win over Boston College on 2/4.
  - Scored five points and secured a crucial late-game offensive rebound in a win over Wake Forest on 1/24.

Minutes ..... 28 at OSU (12/5)

- Recorded a career-high two threes in a win over Virginia Tech on 1/7.
  Tied career-high with eleven points on 4-5 from the field in a win vs. Bellarmine on 1/2.
  Dished out a season-high four assists in a win vs. NKU on 1/1.
- Recorded nine points and three rebounds in 18 minutes vs. UTM on 12/6. • Recorded six points, four rebounds, and two blocks in season opener at SEMO on 11/25.

#### Freshman Year (2019-20)

- Played in 16 games, averaging 4.6 points, 1.9 assists 1.6 rebounds.
   Missed the last 14 games with a knee injury.
- · Scored nine points, all in the fourth quarter, on 4-7 shooting, while adding three assists at Miami. • Played pivotal minutes after Jazmine Jones got in foul trouble and finished with six points on 3-4 shooting in 72-62 win over Oregon.
- Career-high 11 points and team-high four assists vs. Chattanooga on 11/21.
- Led the team with five assists, while adding four points and four rebounds against Murray State on 11/8.
- · Scored nine points in her collegiate debut against WKU.

- The 5-foot-10 shooting guard from Seiwa High School in Sendai, Japan, has an impressive resume of international experience.
   Was a member of the U18 and U19 Japanese National Teams.
- · Helped the 2018 team win a silver medal at the U18 Women's Asian Championships. She recorded 10-plus points in four of five games, including 19 points on 8-of-12 shooting, vs. China. She finished the tournament averaging 13.0 points, 4.0 rebounds and 2.5 assists per game.

  Helped the 2019 team to a trip to the quarterfinals at the U19 World Cup. She recorded 10-plus points in three of six games,
- averaging 8.3 points, 3.7 rebounds and 1.9 assists.
- She was also a member of the 3-on-3 team from Japan that won a silver medal in the 2018 Asian Games. In her best game during the tournament, she had 28 points, nine rebounds, three assists and three steals.

	NORIKA KONNO CAREER STATISTICS																			
			Total		3-Point		F-Throw	rs		Rebo	unds								Scori	ng
Season	gp-gs	min/avg	fg-fga	pct	fg-fga	pct	ft-fta	pct	off	def	tot	avg	pf	fo	ast	to	blk	stl	pts	avg
2019-20	16-0	242/15.1	29-71	.408	3-24	.125	12-14	.857	13	13	26	1.6	18	0	30	21	1	3	73	4.6
2020-21	22-0	268/12.2	27-58	.466	9-25	.360	10-13	.769	16	18	34	1.5	19	0	24	18	6	10	73	3.3
TOTAL	38-0	510/13.4	56-129	.434	12-49	.245	22-27	.815	29	31	60	1.6	37	0	54	39	7	13	146	3.8



# MERISSAH RUSSELL

# Guard | 5-11 | Freshman Ottawa, Ontario | Cairine Wilson

SEASON HIGHS
Points 8 at SEMO (11/25/20), vs. Bellamine (1/2/21)
Reb 7 vs. Bellarmine (1/2/21)
Asst 3 vs. DePaul (12/4/20)
Blocks 1 vs. DePaul (12/4/20)
Steals 2 vs. EKU (11/29/20)
FGM 3 at SEMO (11/25), vs. UTM (12/6)
FGA 10 vs. EKU (11/29/20)
3FGM 1 at Virginia Tech (1/7/21)
3FGA 4 vs. EKU (11/29/20)
FT 4 vs. Bellarmine (1/2/21)
FTA 5 vs. Bellarmine (1/2/21)
Minutes 19 at SEMO (11/25/20)

MISC STATS	Season	Career	
Double-Doubles	0	0	
10-Plus Points	0	0	
20-Plus Points	0	0	
30-Plus Points	0	0	
Team-High Points	0	0	
10-Plus Rebounds	0	0	
Team-High Rebounds	0	0	
10-Plus Assists	0	0	
Team-High Assists	0	0	

2020-21 GAME-E	BY-GA	ME										
Opponent	Min	FG-A	3PT-A	FT-A	O-D-T	PF	AST	TO	BLK	STL	PTS	AVG
at SEMO	19	3-4	0-1	2-3	4-1-5	1	1	0	0	1	8	8.0
EKU	15	2-10	0-4	0-0	2-2-4	3	1	1	0	2	4	6.0
vs. DePaul	13	0-1	0-0	1-2	1-4-5	3	3	2	1	0	1	4.3
UTM	11	3-3	0-0	0-0	0-2-2	4	1	2	0	0	6	4.8
at Duke	4	0-0	0-0	0-0	0-0-0	0	0	0	0	1	0	3.8
NKU	6	0-2	0-0	1-2	1-1-2	1	0	1	0	0	1	3.3
BELL	16	2-6	0-0	4-5	3-4-7	0	1	1	0	0	8	4.0
UTM	6	2-3	0-0	0-0	1-1-2	1	0	0	0	0	4	4.0
at VT	3	1-2	1-1	0-0	0-0-0	1	0	0	0	0	3	3.9
CLEMSON	3	0-0	0-0	0-0	0-2-2	1	0	0	0	0	0	3.5
BC	9	1-1	0-0	0-0	0-3-3	2	0	2	0	0	2	3.4
FSU	3	0-0	0-0	0-0	1-2-3	0	0	0	0	0	0	3.1
SYR					DNP							
at Wake					DNP							
MIAMI					DNP							
UNC	1	0-0	0-0	0-0	0-0	0	0	0	0	0	0	2.8
NC STATE					DNP							
BC	12	2-3	0-0	2-3	1-4-5	1	0	0	0	0	6	3.1
ND					DNP							
GT	0+	0-0	0-0	0-0	0-1-1	0	0	0	0	0	0	2.9
PITT	3	0-0	0-0	0-0	0-0-0	0	1	0	0	0	0	2.7
FSU					DNP							

- Freshman Year (2020-21)
   Recorded six points and five rebounds in 12 minutes at Boston College on 2/4.
- Converted on her first collegiate three point field goal in a win at Virginia Tech on 1/7.
- Tied a season-high eight points, highlighted by 4-5 from the free throw line, in a win vs. Bellarmine on 1/2.
   Scored eight points on 3-4 from the field, adding five rebounds and one assist in 19 minutes in her collegiate debut at SEMO. on 11/25.

- High School
   Ranked as the 29th best guard by espnW. She is listed as a four-star prospect by Prospects Nation and is rated No. 54 overall
- by PASS Scouting Service.

  Played for Canada's U19 team at the 2019 FIBA Women's Basketball World Cup in Bangkok, Thailand. She helped lead Canada to the quarterfinals, where they fell to eventual champion USA and head coach Jeff Walz. She finished the tournament averaging 6.4 points, 4.0 rebounds and 1.3 assists.
- · Also a member of Canada's Senior National team and participated as the youngest player on the roster in a five-game European exhibition tour in Belgium and Great Britain.

  • Was named the MVP of the first ever BioSteele All Canadian Girls Game in April, the Canadian version of the McDonald's
- All-American game. She finished with 30 points, 10 rebounds and three steals in that game which featured the top 24 female high school players in Canada.

	MERISSAH RUSSELL CAREER STATISTICS																			
			Total		3-Point		F-Throw	S		Rebo	unds								Scori	ng
Season	gp-gs	min/avg	fg-fga	pct	fg-fga	pct	ft-fta	pct	off	def	tot	avg	pf	fo	ast	to	blk	stl	pts	avg
2020-21 TOTAL	16-0 16-0	126/7.9 126/7.9	16-35 16-35	.457 .457	1-6 1-6	.167 .167	10-15 10-15	.667 .667	14 14	27 27	41 41	2.6 2.6	18 18	0	8 8	9 9	1 1	4	43 43	2.7 2.7



# ANNA SMITH

## Guard | 6-0 | Redshirt-Junior Moreno Valley, Calif. | California / Troy

CAREER HIGHS
Points 21 vs. DePaul (12/4/20), vs. GT (2/11/21)
Reb 10 vs. NKU (1/1/21)
Asst 12 vs. Manhattan (11/24/17)*
Blocks 3 vs. Arizona State (2/22/19)*
Steals 5 vs. Notre Dame (2/7/21)
FGM 9, (four times) latest vs. GT (2/11/21)
FGA15 vs. Harvard (12/30/18)*
3FGM 5 vs. Oregon (2/8/19)*
3FGA 9 at Washington State (3/3/19)*
FT 4, (three times) latest vs. Tulane (11/23/18)*
FTA 4, (eight times) latest vs. Baylor (3/25/19)*
Minutes 40, (four times) latest vs. Baylor (3/25/19)
FGM

MISC STATS	Season	Career	
Double-Doubles	1	1/2	
10-Plus Points	14	14/38	
20-Plus Points	2	2/4	
30-Plus Points	0	0/0	
Team-High Points	2	2/4	
10-Plus Rebounds	1	1/1	
Team-High Rebounds	1	1/1	
10-Plus Assists	0	0/2	
Team-High Assists	1	1/25	
=			
*at Cal			

2020-21 GAME-B	Y-GA	ME										
Opponent	Min	FG-A	3PT-A	FT-A	O-D-T	PF	AST	TO	BLK	STL	PTS	AVG
at SEMO					DNP							
EKU					DNP							
vs. DePaul	22	9-14	3-7	0-0	1-5-6	2	6	1	1	2	21	21.0
UTM	18	4-9	2-4	0-0	0-1-1	4	0	0	0	0	10	15.5
at Duke*	30	6-11	3-5	0-0	0-3-3	1	0	1	0	2	15	15.3
NKU*	26	5-13	0-6	1-2	1-9-10	2	1	0	2	2	11	14.3
BELL*	16	4-7	2-4	1-1	3-2-5	2	2	0	0	0	11	13.6
UTM*	22	5-8	3-4	1-2	2-3-5	1	1	2	0	2	14	13.7
at VT*	25	2-9	1-5	0-0	0-2-2	5	2	2	1	0	5	12.4
CLEMSON*	34	6-14	2-6	3-3	0-2-2	1	6	1	2	0	17	13.0
BC*	29	5-10	3-7	0-0	1-1-2	2	2	0	0	1	13	13.0
FSU	29	6-11	4-8	0-0	0-5-5	4	6	1	0	2	16	13.3
SYR	25	2-5	2-4	2-2	1-3-4	1	2	0	0	0	8	12.8
at Wake	21	0-5	0-4	0-0	0-1-1	0	0	1	0	0	0	11.8
MIAMI	27	2-8	2-5	2-2	1-4-5	2	0	2	0	1	8	11.5
UNC	25	5-10	3-6	0-0	3-1-4	0	0	2	1	1	13	11.6
NC STATE*	30	3-11	2-6	0-0	0-2-2	2	1	1	0	0	8	11.3
BC*	23	6-9	2-4	0-1	0-2-2	0	1	2	0	1	14	11.5
ND*	31	6-13	4-8	0-0	1-3-4	2	1	1	2	5	16	11.8
GT*	38	9-13	3-6	0-0	1-2-3	5	5	0	0	3	21	12.3
PITT*	23	2-8	0-5	0-0	1-4-5	1	3	2	0	0	4	11.8
FSU*	35	3-9	2-6	2-2	1-3-4	4	3	1	0	0	10	11.8

#### Redshirt Junior Year (2020-21)

- Played in 20 of 22 games with 13 starts, averaging 11.8 points, 3.8 rebounds, 2.1 assists and 1.1 steals
- Ranks sixth in ACC with 39.1 3-point percentage, ninth with 110 3-pont field goals attempted, 10th with 43 3-point field goals made and 11th with 2.15 3-point field goals made per game.

  In ACC games, ranks sixth in league with 38.8 3-point percentage and 11th in 3-point field goals made per game (2.20 pg).
- · Has reached double figures in 14 of 20 games, including a season-best six-game streak to open the season
- · Has made at least one 3-pointer in 17 of 20 games, including 16 games with at least two 3-point makes and eight with at least three 3-pointers
- · Named College Sports Madness ACC Player of the Week on Jan. 18, 2021 after averaging 14.5 points per game, while shooting 52 percent from the floor and 7-15 from beyond the arc in the victories over the Eagles and Seminoles. She added 4.0
- assists, 3.5 rebounds and 1.5 steals per game, while committing just one turnover in 59 minutes of action.

   Finished in double figures for the 14th time this season with 10 points at Florida State on 2/18.

   Tied a career-high 21 points on 9-13 from the field, 3-6 from three, in addition to five assists, three rebounds, three steals, and
- no turnovers in a season-high 38 minutes against Georgia Tech on 2/11.
   Scored 16 points on 6-13 from the field, including 4-8 from three, and recorded a career-high five steals in a win vs. Notre Dame on 2/7.
- Recorded 14 points on 6-9 from the field at Boston College on 2/4.
- Posted 13 points, on 3-6 from deep, and four rebounds off the bench vs. North Carolina on 1/28.
- Converted on a career-high four threes, recording 16 points, six assists and five rebounds in a win vs. FSU on 1/17. Scored 17 points on 6-14 shooting and dished out a team-high six assists vs. Clemson on 1/10.
- · Recorded her first career double-double with 11 points and 10 rebounds in a home win vs. NKU on 1/1.
- Recorded 15 points on 6-11 shooting and 3-5 from three in her first Louisville start in a win at Duke on 12/9.
   Scored a team-high 21 points on 9-14 shooting and 3-7 from deep while adding six rebounds and six steals in her Cardinal
- debut vs. DePaul on 12/4
- · Named to Preseason ACC Newcomer Watch List.

#### Junior Year (2019-20)

· Sat out 2019-20 season due to NCAA transfer rules.

#### California - Sophomore Year (2018-19)

- In two seasons at Cal she scored 600 points, knocked down 91 3-pointers and dished out 244 assists, while helping the Bears to two 20-win seasons and two trips to the NCAA Tournament.
- · Was named Pac-12 All-Academic honorable mention for her strong performance on the court and in the classroom
- In addition to putting up a 3.29 cumulative GPA, she started all 33 games for the Bears, while averaging a career-high 9.8 points per game
- · Finished with 14 double-figure scoring games and matched a career-high with 20 points, while shooting 5-6 from 3-point range against Oregon. · Led the team with 18 points on 7-13 shooting, 2-4 from deep, in California's second round loss in the NCAA Tournament to
- eventual national champion Baylor. · Connected on at least one 3-pointer in 28 of 33 games, while shooting a career-best 35 percent from downtown and knocking
- down a career-best 55 threes.

#### California - Freshman Year (2017-18)

- · Named to the Pac-12 All-Freshman Team after playing in all 32 games, making 31 starts.
- Finished fourth on the team in scoring at 8.6 points per game while leading the team with 4.8 assists per game.
   Scored a career-high 20 points against Virginia in the First Round of the 2018 NCAA Tournament, going 9-14 from the floor while adding eight assists.
- · Ranked seventh in the Pac-12 in assists per game while leading all conference freshmen in the category
- Finished the year ranked third among all freshman in Division I with 4.8 assists per game and ranked fifth among all Division I freshmen with a 2.05 assist-to-turnover ratio
- · Scored double-figures in four of Cal's final six games of the season, also adding 36 assists and just 13 turnovers over that Named Pac-12 and USBWA National Freshman of the week after scoring 14 points and adding 8 assists in Cal's win over
- Kentucky while committing just 1 turnover. · Dished out a career-high 12 assists in Cal's win over Manhattan, while shooting 4-5 from beyond the arc and scoring a then
- career-best 17 points for her first collegiate double-double.

   Scored 16 points in Cal's upset over No. 14 Stanford, going 7-11 from the floor and adding a career-best three steals.

KIANNA SMITH CAREER STATISTICS																				
	Total 3-Point F-Throws Rebounds													Scori	ng					
Season	gp-gs	min/avg	fg-fga	pct	fg-fga	pct	ft-fta	pct	off	def	tot	avg	pf	fo	ast	to	blk	stl	pts	avg
2017-18*	32-31	1017/31.8	108-280	.386	36-113	.319	24-35	.686	14	73	87	2.7	66	0	152	74	6	24	276	8.6
2018-19*	33-33	1113/33.7	125-313	.399	55-157	.350	19-29	.655	20	59	79	2.4	72	1	92	55	15	20	324	9.8
2020-21	20-13	534/26.7	90-197	.457	43-110	.391	12-15	.800	17	58	75	3.8	41	2	42	20	9	22	235	11.8
TOTAL	20-13	534/26.7	90-197	.457	43-110	.391	12-15	.800	17	58	75	3.8	41	2	42	20	9	22	235	11.8
All*	85-77	2664/31.3	323-790	.409	134-380	.353	55-79	.696	51	190	241	2.8	179	3	286	149	30	66	835	9.8
																			* at	Cal



# 22 LIZ DIXON

# Forward | 6-5 | Junior Memphis, Tenn. | Georgia Tech / Ridgeway

SEASON HIGHS Points....... 21 vs. Miami (1/26/21) Reb........ 10 vs. FSU (1/17/21) . 2 at Pitt (2/18/21) . 4 vs. NC State (2/1/21), at FSU (2/21/21) .. 2 at Wake Forest (1/24/21) .. 6, (four times) latest at Pitt (2/18/21) Steals FGM ..... .. 10 vs. UNC (1/28/21) 3FGM

3FGA. . 9 vs. Miami (1/26/21) . 12 vs. Miami (1/26/21) Minutes ..... 28 vs. UNC (1/28/21)

CAREER HIGHS Points ...... 22 vs. Duke (1/10/19), vs. WF (2/10/19)\* Reb. ...... 17 vs. Duke (1/10/19)\* Reb. .... .... 4 vs. Duke (1/10/19)\* Blocks ...... 4, (three times) latest at FSU (2/21/21) Steals ... 4 vs. Alabama State (12/5/18)\* FGM ...... 9 vs. Duke (1/10/19)\* ... 14 vs. Clemson (2/21/19)\*

3FGM 3FGA.. .. 9 vs. Pitt (2/7/19)\*, vs. Miami (1/26/21) ...... 12 vs. Miami (1/26/21) Minutes ..... 43 vs. Wake Forest (2/10/19)\*

MISC STATS	Season	Career	
Double-Doubles	1	2/6	
10-Plus Points	10	13/32	
20-Plus Points	1	1/4	
30-Plus Points	0	0/0	
Team-High Points	1	1/8	
10-Plus Rebounds	1	2/6	
Team-High Rebounds	5	7/13	
10-Plus Assists	0	0/0	
Team-High Assists	0	0/0	
*at Georgia Tech			

2020-21 GAME-B	Y-GA	ME										
Opponent	Min	FG-A	3PT-A	FT-A	O-D-T	PF	AST	TO	BLK	STL	PTS	AVG
at SEMO	13	0-4	0-0	2-3	3-2-5	2	0	0	1	0	2	2.0
EKU	22	3-6	0-0	0-0	4-4-8	0	0	0	0	1	6	4.0
vs. DePaul	9	6-6	0-0	0-0	2-2-4	1	0	3	1	0	12	6.7
UTM	15	3-5	0-0	1-2	1-6-7	2	1	0	1	0	7	6.8
at Duke	17	2-4	0-0	0-0	0-5-5	0	0	0	3	0	4	6.2
NKU	16	6-8	0-0	0-0	1-2-3	0	1	1	0	0	12	7.2
BELL	15	5-6	0-0	4-4	2-4-6	1	0	1	2	1	14	8.1
UTM	17	1-4	0-0	4-4	3-2-5	3	1	0	1	1	6	7.9
at VT	22	3-5	0-0	0-0	0-2-2	2	0	4	0	0	6	7.7
CLEMSON*	19	5-8	0-0	0-0	4-4-8	1	0	1	1	0	10	7.9
BC	16	3-4	0-0	0-0	2-5-7	1	0	0	1	0	6	7.7
FSU	17	4-7	0-0	2-2	5-5-10	2	0	0	1	0	10	7.9
SYR	19	1-3	0-0	0-0	3-5-8	1	1	0	2	1	2	7.5
at Wake	18	3-7	0-0	0-0	4-0-4	4	0	1	0	2	6	7.4
MIAMI	26	6-7	0-0	9-12	5-4-9	4	0	0	0	1	21	8.3
UNC*	28	5-10	0-0	3-3	2-2-4	2	1	1	1	1	13	8.6
NC STATE*	26	1-4	0-0	0-0	1-6-7	1	0	0	4	0	2	8.2
BC*	25	5-6	0-0	1-2	4-2-6	3	1	3	1	0	11	8.3
ND*	21	2-7	0-0	0-1	3-3-6	1	0	0	1	0	4	8.1
GT*	26	4-9	0-0	5-5	3-6-9	2	1	1	3	0	13	8.4
PITT*	20	6-8	0-0	0-1	2-3-5	3	2	3	1	1	12	8.5
FSU	24	3-5	0-0	2-4	1-4-5	4	0	1	4	0	8	8.5

#### Junior Year (2020-2021)

- Played in all 22 games with seven starts, averaging 8.5 points, 6.0 rebounds and 1.3 blocks.
  Shooting 77-133 (.579) from the floor after shooting just 56-113 (.496) last season. Her scoring has increased from 4.4 to 8.5 points per game, her rebounds have increased from 3.6 to 6.0 rebounds per game and her blocks have increased from 0.6 to
- Ranks fifth in the ACC with 29 total blocks, 10th with 1.3 blocks per game and 12th with 2.5 offensive rebounds per game.
- In ACC games, ranks eighth in league with 1.5 blocks per game, ranks ninth with 2.6 offensive rebounds per game and ranks 16th with 6.3 rebounds per game.
- · Has recorded at least one block in 17 of 22 games, including six multi-block games.
- Recorded eight points, and five rebounds, and a team-high four blocks at Florida State on 2/21.
   Recorded 12 points, five rebounds, and a season-high two assists in only 20 minutes at Pittsburgh on 2/18.
- Scored 13 points on 4-9 from the field, 5-5 from the line, in addition to nine rebounds and three blocks against Georgia Tech on 2/11.
- 11 points on 5-6 from the field, in addition to six rebounds and a block, in her third straight start at Boston College on 2/4.
   Posted seven rebounds and career-high four blocks vs. NC State on 2/1.
- 13 points and four rebounds in a season-high 28 minutes and her second start of the season vs. North Carolina on 1/28.
- Set Louisville-high in points and posted a near double-double with 21 points and nine rebounds vs. Miami.
   Recorded a double-double with 10 points and 10 rebounds in 17 minutes in a win vs. Florida State on 1/17.
   Led the team with seven rebounds, in addition to six points vs. Boston College on 1/14.
- · Recorded 10 points and eight rebounds in her first start of the season vs. Clemson on 1/10.
- Posted 14 points on 5-6 from the field in a home win vs. Bellarmine on 1/2.
  Scored 12 points on 6-8 shooting in a home win vs. NKU on 1/1.
  Recorded three blocked shots in 17 minutes at Duke on 12/9.

- Scored seven points and grabbed seven rebounds in 15 minutes vs. UTM on 12/6.
   Scored 12 points on 6-6 shooting while adding four rebounds in just nine minutes vs. DePaul on 12/4.
- · Recorded six points and eight rebounds in 22 minutes vs. EKU on 11/29.

#### Sophomore Year (2019-2020)

- Played in all 32 games with four starts, averaging 4.4 points, 3.6 rebounds, while shooting 49.6 percent from the floor.
- Six points and nine rebounds in 25 minutes vs. Syracuse.
- Had a team-high seven rebounds, while adding six points against Notre Dame on 2/16. Seven points on 3-4 shooting and recorded a season-high three blocks at Notre Dame.
- Eight points on 4-4 shooting and two blocks at North Carolina.
  Nine points on 4-5 shooting, while adding five rebounds at Miami.
  15 points on 6-7 shooting against Boise State.
- In her debut as a Cardinal vs. WKU, had her fifth career double-double with team-high 13 rebounds, while adding 10 points.

- Georgia Tech Freshman Year (2018-19)

  Named to the All-ACC Freshman team and three times was named ACC Freshman of the Week.
  Started all 30 games for the Yellow Jackets and was second on the team and first among ACC freshmen in rebounding with
- She ranked third on the team in scoring with 11.0 points per game.
   Seven times she led the team in scoring and six times led the team in rebounds.
   She scored in double figures 19 times and had three 20-plus point scoring games.

- She finished the year with 192 rebounds, which ranks fourth all-time among freshmen in Georgia Tech history.
   Recorded her first career double-double in just her third game with 13 points and 10 rebounds vs. Western Carolina.
   She finished with four double-doubles on the season and against Duke on Jan. 10, she recorded her fourth double-double of the year with a career-high 22 points to go with a personal-best 17 rebounds.

	LIZ DIXON CAREER STATISTICS																			
												Scori	ng							
Season	gp-gs	min/avg	fg-fga	pct	fg-fga	pct	ft-fta	pct	off	def	tot	avg	pf	fo	ast	to	blk	stl	pts	avg
2018-19*	30-30	768/25.6	130-254	.512	0-0	.000	70-98	.714	103	89	192	6.4	78	4	25	77	33	18	330	11.0
2019-20	32-4	461/14.4	56-113	.496	0-1	.000	29-45	.644	61	54	115	3.6	53	0	9	32	21	8	141	4.4
2020-21	22-7	431/19.6	77-133	.579	0-0	.000	33-43	.767	55	78	133	6.0	40	0	9	20	29	9	187	8.5
TOTAL	54-11	892/16.5	133-246	.541	0-1	.000	62-88	.705	116	132	248	4.6	93	0	18	52	50	17	328	6.1
All*	84-41	1660/19.8	263-500	.526	0-1	.000	132-186	.710	219	221	440	5.2	171	4	43	129	83	35	658	7.8

at Georgia Tech



# LIVIA COCHRAN

## Forward | 6-3 | Freshman Columbus, Ga. | Carver

SEASON HIGHS
Points 19 vs. DePaul (12/4/20)
Reb 12 at Duke (12/9/20)
Asst
Blocks 3 vs. Clemson (1/10/21)
Steals 2 vs. Bellarmine (1/2/21), vs. Syracuse (1/21/21)
FGM 8 vs. DePaul (12/4/20)
FGA 11 vs. GT (2/11/21)
3FGM 1 vs. UNC (1/28/21)
3FGA 2 vs. UNC (1/28/21), at FSU (2/21/21)
FT 9 at SEMO (11/25/20)
FTA 10 at SEMO (11/25/20)
Minutes 33 vs. NC State (2/1/21)

			_
MISC STATS	Season	Career	
Double-Doubles	3	3	
10-Plus Points	13	13	
20-Plus Points	0	0	
30-Plus Points	0	0	
Team-High Points	3	3	
10-Plus Rebounds	5	5	
Team-High Rebounds	12	12	
10-Plus Assists	0	0	
Team-High Assists	0	0	

2020-21 GAME-B	Y-GA	ME										
Opponent	Min	FG-A	3PT-A	FT-A	O-D-T	PF	AST	TO	BLK	STL	PTS	AVG
at SEMO*	18	4-9	0-1	9-10	3-5-8	2	1	2	1	1	17	17.0
EKU*	16	5-7	0-0	5-6	3-2-5	1	1	1	1	0	15	16.0
vs. DePaul*	23	8-9	0-0	3-4	3-7-10	2	2	2	0	0	19	17.0
UTM*	19	2-5	0-0	3-6	4-6-10	2	0	2	0	0	7	14.5
at Duke*	19	4-9	0-0	3-4	6-6-12	3	2	1	0	0	11	13.8
NKU*	21	6-8	0-0	1-1	3-2-5	3	0	3	0	0	13	13.7
BELL*	15	7-7	0-0	1-4	1-2-3	0	2	0	2	2	15	13.9
UTM*	22	3-8	0-1	2-2	1-5-6	2	2	2	1	1	8	13.1
at VT*	24	3-5	0-0	2-2	1-1-2	3	0	3	2	1	8	12.6
CLEMSON	18	3-7	0-0	0-0	2-7-9	1	0	2	3	0	6	11.9
BC*	22	6-9	0-0	6-8	2-5-7	0	0	2	0	1	18	12.5
FSU*	22	5-7	0-0	4-4	0-3-3	2	0	1	2	1	14	12.6
SYR*	26	5-7	0-0	1-2	0-3-3	3	1	4	1	2	11	12.5
at Wake*	28	3-8	0-0	4-4	2-9-11	3	0	0	1	0	10	12.3
MIAMI*	14	3-3	0-0	1-1	0-2-2	3	0	2	0	0	7	11.9
UNC*	30	7-10	1-2	2-3	1-6-7	3	2	0	2	1	17	12.3
NC STATE*	33	4-7	0-0	0-0	2-7-9	3	0	5	2	0	8	12.0
BC					DNP							
ND	21	1-5	0-0	0-0	2-9-11	1	0	2	1	0	2	11.4
GT	22	6-11	0-0	1-1	2-4-6	2	0	1	1	0	13	11.5
PITT	12	2-5	0-1	0-0	2-3-5	4	0	0	0	1	4	11.2
FSU*	19	6-10	0-0	0-2	3-6-9	2	1	1	0	0	12	11.2

#### Freshman Year (2020-21)

- Played in 21 of 22 games with 17 starts, averaging 11.2 points, 6.8 rebounds and 1.0 blocks, while shooting 93-156 (.596) from the floor and 48-64 (.750) from the free throw line.
- Shooting 59.6 percent from the floor, which would rank second in the ACC, but her 4.4 field goals per game are just short of the qualifying mark.
- Ranks 13th in ACC with 6.8 rebounds per game and 14th with 4.8 defensive rebounds per game.
- Ranks second among ACC freshmen with 48 free throws made, 64 free throw attempts, 59.6 field goal percentage and 20
- blocks, third with 6.8 rebounds per game and fourth with 11.2 points per game.

   In ACC games, ranks 11th in league with 5.1 defensive rebounds per game, ranks 12th with 6.9 rebounds per game and ranks 14th with 1.1 blocks per game.
- Three double-doubles on the season with 19 points and 10 rebounds vs. DePaul, 11 points and 12 rebounds at Duke and 10 points and 11 rebounds at WF. She is first UofL freshman with 3 double-doubles in a season since Ashley Rainey in 2009-10. Angel McCoughtry had five double-doubles as a freshman in 2005-06.

- Has scorded in double figures in 13 of 21 games and recorded double figure rebounds five times.
   Has recorded at least one block in 13 of 21 games.
   Returned to the starting lineup, contributing 12 points and a team-high nine rebounds at Florida State on 2/21.
   One of four players in double-figures, recording 13 points, six rebounds, and one block vs. Georgia Tech on 2/11.
- Recorded a team-high 11 rebounds in a win vs. Notre Dame on 2/7.
- Posted eight points and nine rebounds in a career-high 33 minutes vs. NC State on 2/1.
   Converted on her first seven shots from the field, recording a team-high 17 points and seven rebounds in 30 minutes vs. North
- Posted her third career double-double with 10 points and 11 rebounds in 28 minutes at Wake Forest on 1/24.
- Recorded 18 points and a team-high seven rebounds vs. Boston College on 1/14.

  Recorded a season-high three blocks and a team-high nine rebounds vs. Clemson on 1/10.

- Recorded a season-ringh time blocks and a teanh-ligh filling filling
- · Recorded a team-high 17 points and eight rebounds, while shooting 9-10 from the free throw line, in just 18 minutes in collegiate debut at SEMO on 11/25.

#### **High School**

- Named a 2020 McDonald's All-American.
- · Named 2020 Jersey Mike's Naismith National High School All-American honorable mention.
- · Comes to Louisville as the No. 18-ranked player in the class of 2020, according to espnW HoopGurlz.
- The five-star prospect is tabbed as the fourth-best player at the forward position
- · Prospects Nation ranked her No. 10 overall and as the third-best forward, while she is ranked No. 26 by PASS Scouting Service.
- · Competed alongside Hailey Van Lith in leading the USA to gold at the 2019 FIBA 3x3 U18 World Cup in Ulaanbaatar, Mongolia and scored 41 points, which ranked fourth among all competitors in the 20-team field.
- · Named a first team Class 4-A All-State selection by the Atlanta Journal Constitution in 2018 and 2019, while being named honorable mention as a freshman in 2017.
- Was also named Georgia Class AA All-State in 2018 and 2019.
   Was named Ledger-Enquirer All-Bi-City Player of the Year in 2019, while also being named to the first team in 2018 and 2019. and the second team in 2017.
- · As a junior, she led Carver to their first ever Class 4-A state title. She averaged 26.0 points, 16.0 rebounds and eight blocked shots a game. She had 15 points and 11 rebounds in the state title game to cap a 32-0 season.
- · Named to the 2020 Naismith Trophy Girls High School Player of the Year Preseason Watch List.

	OLIVIA COCHRAN CAREER STATISTICS																			
	Total 3-Point F-Throws										unds								Scorin	ıg
Season	gp-gs	min/avg	fg-fga	pct	fg-fga	pct	ft-fta	pct	off	def	tot	avg	pf	fo	ast	to	blk	stl	pts	avg
2020-21	21-17	448/21.3	93-156	.596	1-5	.200	48-64	.750	43	100	143	6.8	45	0	14	36	20	11		11.2
TOTAL	21-17	448/21.3	93-156	.596	1-5	.200	48-64	.750	43	100	143	6.8	45	0	14	36	20	11	235	11.2



Official Basketball Box Score -- Game Totals #5 Louisville vs Southeast Missouri 11-25-20 2 p.m. at Show Me Center -- Cape Girardeau, Mo.



#### #5 Louisville 74 • 1-0

				Total	3-Ptr		Reb	oun	ds							
##	Player			FG-FGA	FG-FGA	FT-FTA	Off	Def	Tot	PF	TP	Α	то	Blk	Stl	Min
44	Olivia Cochran		f	4-9	0-1	9-10	3	5	8	2	17	1	2	1	1	18
01	Dana Evans		g	6-15	0-5	3-4	0	2	2	1	15	6	2	1	1	32
02	Ahlana Smith		g	3-7	0-2	1-2	1	0	1	2	7	2	1	0	3	21
04	Elizabeth Balogun		g	1-4	0-3	2-2	1	4	5	0	4	0	0	3	1	18
10	Hailey Van Lith		g	6-12	1-3	0-0	3	5	8	3	13	1	2	1	1	28
00	Ramani Parker			1-2	0-0	0-0	1	3	4	2	2	0	3	1	0	8
05	Mykasa Robinson			0-1	0-0	0-0	3	1	4	3	0	4	2	0	2	19
11	Norika Konno			2-3	1-1	1-3	3	1	4	0	6	0	2	2	1	14
13	Merissah Russell			3-4	0-1	2-3	4	1	5	1	8	1	0	0	1	19
22	Elizabeth Dixon			0-4	0-0	2-3	3	2	5	2	2	0	0	1	0	13
31	Nyah Green			0-3	0-1	0-0	1	0	1	1	0	0	2	0	0	10
	Team						1	2	3							
	Totals			26-64	2-17	20-27	24	26	50	17	74	15	16	10	11	200
1st	- FG %: 7-16 43.8%	2nd: 4		47.1%	3rd: 6-16		4th:			3.3%	Game	e: 26-		40.6%		Deadball
	3FG %: 0-4 0.0% FT %: 4-5 80.0%		0-7 4-7	0.0% 57.1%	1-3 5-6	33.3% 83.3%		1-3 7-9		3.3% 7.8%		2-1		11.8% 74.1%	F	ebounds.


#### Southeast Missouri 53 • 0-1

							ooun	ds .							
##	Player		FG-FGA	FG-FGA	FT-FTA	Off	Def	Tot	PF	TP	Α	TO	Blk	Stl	Min
40	SAINE, LaTrese	f	3-10	1-1	0-0	3	7	10	5	7	0	2	0	1	23
02	SCOTT, Roshala	g	2-9	0-2	2-2	1	0	1	1	6	2	2	0	2	33
10	PRUITT, Taelour	g	2-13	1-5	2-2	0	1	1	2	7	1	4	0	0	26
24	THOMPSON, Tesia	g	6-16	2-5	7-10	4	4	8	3	21	1	4	0	0	31
34	BUSSARD, Sophie	g	0-2	0-0	2-2	3	4	7	1	2	2	1	0	1	35
01	ALLEN, Kennedi		0-0	0-0	2-2	0	1	1	4	2	2	0	0	0	13
12	HANCOCK, Sophia		0-0	0-0	0-0	0	0	0	0	0	0	0	0	1	0
13	WATSON, Deanay		0-1	0-0	0-0	1	0	1	0	0	0	1	0	0	6
14	PILLERS, Nyrobi		1-2	0-0	3-4	3	1	4	5	5	0	1	0	2	13
30	SMITH, Terri		1-2	1-1	0-0	0	0	0	1	3	1	4	0	0	18
44	MAYFIELD, Michaela		0-0	0-0	0-0	0	0	0	0	0	0	0	1	0	2
	Team					1	2	3							
	Totals		15-55	5-14	18-22	16	20	36	22	53	9	19	1	7	200
15	3FG %: 2-2 100.0% 1	13 -6 -2	23.1% 16.7% 50.0%	3rd: 5-15 1-3 6-8	33.3% 33.3% 75.0%	4th:	1-1: 1-3 9-1	3	8.3% 3.3% 0.0%	Game:	15- 5-: 18-	14 3	27.3% 35.7% 81.8%	R	Deadball Rebounds 2

Officials: Troy Winders, Natosha Harris, Royce Blevins Technical fouls: #5 Louisville-None. Southeast Missouri-None. Attendance: 475

Sc	ore by periods	1st	2nd	3rd	4th	Total
#!	5 Louisville	18	20	18	18	74
Sc	outheast Missouri	16	8	17	12	53

Last FG - LOU 4th-00:35, SEMO 4th-02:20. Largest lead - LOU by 26 4th-03:20, SEMO by 2 1st-01:18. LOU led for 37:14. SEMO led for 01:23. Game was tied for 01:23.



Score tied - 1 time. Lead changed - 10 times.



Official Basketball Box Score -- Game Totals -- Final Statistics Eastern Ky. vs Louisville

11/29/20 1:00 pm at Louisville, KY



#### Eastern Ky. 58 • 0-2,0-0 OVC

			Total	1 1 1			oun	ds							
##	Player		FG-FGA	FG-FGA	FT-FTA	Off I	Def	Tot	PF	TP	Α	TO	Blk	Stl	Min
01	Corriana Evans	f	4-9	0-0	1-2	1	1	2	3	9	0	2	2	0	25
05	Amerah Steele	g	4-10	3-8	0-0	0	4	4	0	11	0	3	0	2	28
15	Bria Bass	g	2-4	1-2	2-2	0	1	1	1	7	0	1	0	0	14
30	Alice Recanati	g	1-6	0-0	6-6	1	4	5	1	8	5	8	0	1	30
55	Kendall Wingler	g	3-10	0-5	3-4	0	4	4	1	9	2	4	1	0	36
12	Kynnedy Azubike		0-6	0-1	1-2	1	3	4	4	1	0	0	0	0	20
20	Emma Hacker		4-7	2-5	0-0	1	1	2	0	10	0	0	0	0	15
23	Dafne Gianesini		0-0	0-0	0-2	0	0	0	0	0	0	0	0	0	2
25	Clara Rosini		1-4	0-2	1-2	1	3	4	3	3	2	2	0	0	30
	Team					2	1	3							
	Totals		19-56	6-23	14-20	7	22	29	13	58	9	20	3	3	200
15	t - FG %: 4-13 30.8% 3FG %: 1-3 33.3% FT %: 3-4 75.0%	2nd: 4-12 0-4 6-7	33.3% 0.0% 85.7%	3rd: 5-15 2-7 1-2	33.3% 28.6% 50.0%	4th:	6-1 3-9 4-7	3	7.5% 3.3% 7.1%	Game	: 19- 6-: 14-	23	33.9% 26.1% 70.0%		Deadball ebounds 3

#### Louisville 101 • 2-0,0-0 ACC

				Total	3-Ptr		Rel	ooun	ıds							
#	#	Player		FG-FGA	FG-FGA	FT-FTA	Off	Def	Tot	PF	TP	Α	TO	Blk	Stl	Min
4	4	Olivia Cochran	f	5-7	0-0	5-6	3	2	5	1	15	1	1	1	0	16
C	1	Dana Evans	g	7-16	4-9	2-3	0	0	0	1	20	7	0	0	2	20
0	12	Ahlana Smith	g	3-6	2-4	1-2	2	4	6	1	9	2	3	1	2	21
C	14	Elizabeth Balogun	g	5-8	2-4	0-0	1	6	7	3	12	4	2	3	3	20
1	0	Hailey Van Lith	g	7-13	5-9	1-2	4	7	11	1	20	1	1	2	2	27
C	10	Ramani Parker		1-2	0-0	0-0	1	6	7	4	2	0	1	0	0	15
0	15	Mykasa Robinson		1-4	0-1	0-0	4	1	5	0	2	4	2	0	0	20
1	1	Norika Konno		2-5	0-2	2-2	0	0	0	2	6	3	1	0	1	12
1	3	Merissah Russell		2-10	0-4	0-0	2	2	4	3	4	1	1	0	2	15
2	2	Elizabeth Dixon		3-6	0-0	0-0	4	4	8	0	6	0	0	0	1	22
3	1	Nyah Green		2-6	1-3	0-0	2	1	3	2	5	0	0	0	0	12
		Team					2	0	2				1			
		Totals		38-83	14-36	11-15	25	33	58	18	101	23	13	7	13	200
	1st	- FG %: 6-17 35.3% 3FG %: 3-9 33.3% FT %: 2-2 100.0%	2nd: 10-22 3-8 3-5	45.5% 37.5% 60.0%	3rd: 9-21 3-11 4-6		4th:	13-2 5-8 2-2	6	5.5% 2.5% 0.0%	Gam	e: 38- 14- 11-	36	45.8% 38.9% 73.3%		Deadball ebound: 2

Officials: Bobby Ray,Linda Miles,Robert Enterline

Technical fouls: Eastern Ky.-None. Louisville-None. Attendance: 2614 2020-21 Women's Basketball. Round: 0. Eastern Ky. vs Louisville. Played at KFC

Score by periods	1st	2nd	3rd	4th	Total		In	Off	2nd	Fast
Eastern Ky.	12	14	13	19	58	Points	Paint	T/O	Chance	Break
Louisville	17	26	25	33	101	EKU LOU	24 44	23	4 19	12

Last FG - EKU 4th-00:45, LOU 4th-00:01. Largest lead - EKU None, LOU by 45 4th-01:05. EKU led for 00:00. LOU led for 39:06. Game was tied for 00:54.

Score tied - 0 times. Lead changed - 0 times.



Official Basketball Box Score -- Game Totals -- Final Statistics Louisville vs DePaul

12/04/20 6:30 pm at Montville, CT



# Louisville 116 • 3-0,0-0 ACC Total 3-Ptr

		TOLAI	3-PU		. Rel	oun	us .							
Player		FG-FGA	FG-FGA	FT-FTA	Off	Def	Tot	PF	TP	Α	TO	Blk	Stl	Min
Olivia Cochran	f	8-9	0-0	3-4	3	7	10	2	19	2	2	0	0	23
Dana Evans	g	9-17	0-2	2-2	0	3	3	3	20	7	4	0	1	21
Ahlana Smith	g	2-5	0-1	1-1	0	1	1	3	5	1	2	0	0	15
Elizabeth Balogun	g	0-2	0-0	0-0	0	3	3	3	0	1	2	4	0	11
Hailey Van Lith	g	8-11	3-5	2-3	0	4	4	4	21	1	1	1	1	25
Ramani Parker		3-3	0-0	1-2	1	3	4	3	7	0	1	0	0	10
Mykasa Robinson		0-1	0-0	2-2	3	2	5	4	2	2	2	0	1	19
Norika Konno		1-6	0-1	0-0	1	1		1	2		_	3	3	16
		0-1			1			_	1	3	2	1	0	13
Kianna Smith		9-14		0-0	1		6	2		6	1	1	2	22
Elizabeth Dixon		6-6	0-0	0-0	2		4	1	12	0	3	1	0	9
Nyah Green		3-6	0-0	0-0	1	3	4	2	6	1	0	0	0	16
Team					0	4	4							
Totals		49-81	6-16	12-16	13	42	55	31	116	26	22	11	8	200
- FG %: 12-24 50.0% 3FG %: 1-6 16.7% FT %: 5-5 100.0%	2nd: 12-18 3-4 4-5	66.7% 75.0% 80.0%	3rd: 19-24 2-4 0-0	79.2% 50.0% 0.0%	4th:	0-2		0.0%	Game	6-	16	37.5%	R	Deadball ebounds 4
	Olivia Cochran Dana Evans Ahlana Smith Elizabeth Balogun Hailey Van Lith Ramani Parker Mykasa Robinson Morika Konno Merissah Russell Kianna Smith Elizabeth Dixon Nyah Green Team Totals	Olivia Cochran	Player	Player	Player	Player	Player	Player	Player	Player	Player	Player	Player	Player

#### DePaul 75 • 1-2,0-0 Big East

	,	-	Total	3-Ptr		Reb	oun	ds							
##	Player		FG-FGA	FG-FGA	FT-FTA	Off	Def	Tot	PF	TP	Α	TO	Blk	Stl	Min
02	Maya Stovall	g	1-2	0-0	0-0	1	0	1	0	2	2	1	0	1	13
03	Deja Church	g	2-14	0-3	1-4	4	1	5	2	5	1	4	0	0	25
10	Lexi Held	g	4-10	1-5	3-6	1	1	2	3	12	0	3	0	2	23
11	Sonya Morris	g	3-17	0-5	1-2	1	4	5	4	7	1	4	0	2	29
23	Dee Bekelja	g	6-16	2-5	4-6	4	2	6	0	18	2	3	0	2	31
14	Hannah Purcell		0-0	0-0	0-0	0	2	2	0	0	0	0	0	1	6
15	Jolene Daninger		0-1	0-0	0-0	0	1	1	0	0	2	1	0	0	11
21	Darrione Rogers		6-12	1-6	12-15	3	1	4	2	25	2	2	0	0	27
24	Kayla Caudle		0-1	0-1	0-0	0	2	2	1	0	0	2	0	0	7
32	Nadège Jean		1-4	0-0	2-2	1	0	1	2	4	0	0	0	0	7
35	Kendall Holmes		0-4	0-2	2-2	2	1	3	1	2	0	0	0	0	21
	Team					4	4	8							
	Totals		23-81	4-27	25-37	21	19	40	15	75	10	20	0	8	200
15	t - FG %: 9-24 37.5% 3FG %: 0-7 0.0% FT %: 6-11 54.5%	2nd: 5-25 1-8 2-2	20.0% 12.5% 100.0%	3rd: 3-13 1-5 10-16	23.1% 20.0% 62.5%	4th:	6-19 2-7 7-8	21	1.6% 8.6% 7.5%	Game	23- 4- 25-	27	28.4% 14.8% 57.6%	R	Deadball ebounds 7

Officials: Pualani Spurlock,Eric Brewton,Joe Vaszily Technical fouls: Louisville-Hailey Van Lith. DePaul-Sonya Morris. Attendance: 2020-21 Women's Basketball. Round: 0. DePaul vs Louisville. Played at Mohegan

Score by periods	1st	2nd	3rd	4th	Total
Louisville	30	31	40	15	116
DePaul	24	13	17	21	75

Last FG - LOU 4th-03:54, DePaul 4th-00:33. Largest lead - LOU by 51 4th-03:54, DePaul None. LOU led for 39:49. DePaul led for 00:00. Game was tied for 00:11.

Off 2nd Fast T/O Chance Break Bench 36 14 32 51 17 21 17 31 DePaul

Official Basketball Box Score -- Game Totals -- Final Statistics

UT Martin vs Louisville 12/06/20 12:00 pm at Louisville, KY



# UT Martin 67 ● 0-1,0-0 OVC Total 3-Ptr

			TOtal	3-F CI		I/C	ouii	lus							
##	Player		FG-FGA	FG-FGA	FT-FTA	Off	Def	Tot	PF	TP	Α	TO	Blk	Stl	Min
11	Dasia Young	f	4-7	2-3	2-4	0	5	5	4	12	2	0	0	0	36
20	Chelsey Perry	f	8-19	3-7	7-8	0	4	4	4	26	2	1	2	1	29
21	Maddie Waldrop	f	3-6	0-3	2-3	2	6	8	3	8	1	2	0	0	33
23	Hayley Harrison	f	2-4	2-2	4-6	1	1	2	2	10	0	2	0	1	18
05	Seygan Robins	g	2-6	0-2	2-2	0	1	1	4	6	4	5	0	0	25
02	Sade' Hudson		0-5	0-1	1-2	0	3	3	1	1	1	4	0	1	24
03	Macy Rippy		0-1	0-1	0-0	0	0	0	0	0	0	1	0	0	5
10	Raegan Johnson		2-2	0-0	0-0	0	3	3	3	4	0	1	0	0	6
13	Demi Burdick		0-1	0-1	0-0	0	2	2	1	0	0	1	0	0	12
22	Damiah Griffin		0-0	0-0	0-0	0	2	2	0	0	1	2	0	0	12
	Team					0	5	5							
	Totals		21-51	7-20	18-25	3	32	35	22	67	11	19	2	3	200
1st	- FG %: 5-11 45.5% 3FG %: 1-6 16.7%	2nd: 5-19 3-8	26.3% 37.5%	3rd: 4-10 1-3	40.0% 33.3%	4th:	7-1: 2-3		3.6% 5.7%	Gam	e: 21- 7-:		\$1.2% 35.0%		Deadball ebounds
	FT %: 3-5 60.0%	0-0	0.0%	12-13	3 92.3%		3-7	4	2.9%		18-	25	72.0%		3

#### Louisville 85 • 4-0,0-0 ACC

			Total	3-Ptr		Reb	oun	ds							
#	# Player		FG-FGA	FG-FGA	FT-FTA	Off	Def	Tot	PF	TP	Α	TO	Blk	Stl	Min
4	Olivia Cochran	f	2-5	0-0	3-6	4	6	10	2	7	0	2	0	0	19
0	Dana Evans	g	9-18	4-9	4-5	0	1	1	2	26	1	1	0	2	27
0	Ahlana Smith	g	0-2	0-2	1-2	0	0	0	1	1	2	0	0	1	13
0	Elizabeth Balogun	g	2-5	0-2	1-2	0	1	1	4	5	1	1	0	3	19
10	Hailey Van Lith	g	2-9	0-2	6-7	1	6	7	2	10	3	1	0	3	29
0	Ramani Parker		1-2	0-0	2-3	2	0	2	1	4	0	0	0	0	5
0	Mykasa Robinson		0-1	0-0	0-0	2	3	5	2	0	3	1	0	0	13
1	Norika Konno		3-6	1-2	2-2	0	3	3	0	9	0	1	0	0	18
1	Merissah Russell		3-3	0-0	0-0	0	2	2	4	6	1	2	0	0	11
1	Kianna Smith		4-9	2-4	0-0	0	1	1	4	10	0	0	0	0	18
2	Elizabeth Dixon		3-5	0-0	1-2	1	6	7	2	7	1	0	1	0	15
3	Nyah Green		0-4	0-2	0-0	1	1	2	2	0	0	0	0	0	13
_	Team					1	1	2							
	Totals		29-69	7-23	20-29	12	31	43	26	85	12	9	1	9	200
1	st - FG %: 4-19 21.1% 3FG %: 1-5 20.0% FT %: 6-8 75.0%	2nd: 9-18 2-7 5-7	50.0% 28.6% 71.4%	3rd: 10-18 2-6 2-3	55.6% 33.3% 66.7%	4th:	6-1- 2-5 7-1	4	2.9% 0.0% 3.6%	Gam	e: 29- 7-: 20-	23	42.0% 30.4% 69.0%		Deadbal ebound 5

Officials: Ryan Durham,Thomas Danaher,Carla Fountain Technical fouls: UT Martin-None. Louisville-None. Attendance: 2709 2020-21 Women's Basketball. Round: 0. Louisville vs UT Martin. Played at KFC Y

Score by periods	1st	2nd	3rd	4th	Total		In	Off	2nd	Fast	
JT Martin	14	13	21	19	67	Points	Paint 24	T/O	Chance	Break	Bench
Louisville	15	25	24	21	85	UTM LOU	40	13	12	13	36

Last FG - UTM 4th-00:38, LOU 4th-01:45. Largest lead - UTM by 3 1st-08:14, LOU by 21 4th-05:13. UTM led for 04:37. LOU led for 32:16. Game was tied for 02:44.

Score tied - 2 times. Lead changed - 10 times.



Official Basketball Box Score -- Game Totals -- Final Statistics

# Louisville vs Duke 12/09/20 7:00 pm at Durham, NC



Louisville 73 ● 5-0,1-0 ACC

			Total	3-Ptr		Reb	oun	ds							
##	Player		FG-FGA	FG-FGA	FT-FTA	Off	Def	Tot	PF	TP	Α	TO	Blk	Stl	Min
44	Olivia Cochran	f	4-9	0-0	3-4	6	6	12	3	11	2	1	0	0	19
01	Dana Evans	g	9-20	2-6	4-4	0	1	1	1	24	2	4	0	3	39
04	Elizabeth Balogun	g	1-2	0-1	1-1	1	1	2	2	3	0	3	1	0	21
10	Hailey Van Lith	g	5-11	2-4	2-2	1	3	4	0	14	3	2	0	1	37
14	Kianna Smith	g	6-11	3-5	0-0	0	3	3	1	15	0	1	0	2	30
00	Ramani Parker		0-1	0-0	0-0	0	0	0	0	0	0	0	0	0	1
02	Ahlana Smith		0-1	0-0	0-0	0	1	1	0	0	0	1	0	0	7
05	Mykasa Robinson		0-3	0-0	0-0	4	2	6	2	0	1	0	0	0	18
11	Norika Konno		1-1	0-0	0-0	0	0	0	0	2	1	0	0	0	6
13	Merissah Russell		0-0	0-0	0-0	0	0	0	0	0	0	0	0	1	4
22	Elizabeth Dixon		2-4	0-0	0-0	0	5	5	0	4	0	0	3	0	17
31	Nyah Green		0-0	0-0	0-0	0	0	0	1	0	0	0	0	0	1
	Team					0	4	4							
	Totals		28-63	7-16	10-11	12	26	38	10	73	9	12	4	7	200
1st	:- FG %: 7-13 53.8% 3FG %: 5-5 100.0% FT %: 2-2 100.0%	2nd: 6-16 0-2 2-3	37.5% 0.0% 66.7%	3rd: 6-16 0-4 2-2	37.5% 0.0% 100.0%	4th:	9-11 2-5 4-4	41	0.0% 0.0% 0.0%	Game	28- 7- 10-	16	44.4% 43.8% 90.9%	R	Deadball Rebounds 0

#### Duke 49 • 3-1,0-1 ACC

			Total	3-Ptr		Rel	bour	nds							
##	Player		FG-FGA	FG-FGA	FT-FTA	Off	Def	Tot	PF	TP	Α	TO	Blk	Stl	Min
24	O. Akinbode-James	S f	3-8	0-4	0-0	2	8	10	1	6	0	2	0	0	26
25	Jade Williams	f	6-10	0-0	1-4	6	3	9	2	13	1	2	3	0	36
00	Jaida Patrick	g	4-7	0-1	0-0	1	2	3	3	8	3	4	0	0	24
02	Vanessa de Jesus	g	4-12	1-4	2-2	1	2	3	1	11	2	2	0	0	35
03	Miela Goodchild	g	3-11	0-3	1-1	1	3	4	0	7	2	1	0	0	28
04	Jada Claude		0-0	0-0	0-0	0	1	1	1	0	0	1	0	0	4
11	Sara Anastasieska		2-5	0-1	0-0	1	0	1	1	4	0	2	0	1	22
12	Mikayla Boykin		0-8	0-3	0-0	0	1	1	3	0	1	4	0	2	25
	Team					2	4	6							
	Totals		22-61	1-16	4-7	14	24	38	12	49	9	18	3	3	200
15	t - FG %: 6-21 28.6% 3FG %: 0-5 0.0% FT %: 0-0 0.0%	2nd: 5-15 0-6 0-0	33.3% 0.0% 0.0%	3rd: 5-12 1-2 3-4	41.7% 50.0% 75.0%	4th	6-1 0-1 1-1	3 (	5.2% 0.0% 3.3%	Game	22- 1- 4-	16	36.1% 6.3% 57.1%	R	Deadball ebound: 2

Officials: Rod Creech, Talisa Green, Luis Gonzalez Technical fouls: Louisville-None. Duke-None.

2020-21 Women's Basketball. Round: 0. Duke vs Louisville. Played at Cameron In

Score by periods	1st	2nd	3rd	4th	Total		In	Off	2nd	F
Louisville	21	14	14	24	73	Points	Paint	T/O	Chance	В
Duke	12	10	14	13	49	LOU Duke	38 36	23 4	11	

Last FG - LOU 4th-00:21, Duke 4th-00:09. Largest lead - LOU by 27 4th-02:49, Duke by 2 1st-09:03. LOU led for 37:54. Duke led for 00:54. Game was tied for 01:12.



Official Basketball Box Score -- Game Totals -- Final Statistics
Northern Ky. vs Louisville
01/01/21 3:00 pm at Louisville, KY



Northern Ky. 64 • 4-5,4-0 Horizon

	-		Total	3-Ptr		Rel	boun	ds							
##	Player		FG-FGA	FG-FGA	FT-FTA	Off	Def	Tot	PF	TP	Α	то	Blk	Stl	Min
23	Kailey Coffey	f	2-5	0-0	4-4	2	6	8	3	8	0	1	0	3	29
10	Grayson Rose	с	5-12	0-4	1-2	3	3	6	1	11	0	3	1	1	33
02	Ivy Turner	g	3-15	0-1	2-2	2	7	9	1	8	7	1	0	0	33
05	Lindsey Duvall	g	7-14	3-5	3-3	2	5	7	3	20	2	2	0	0	34
25	Ally Niece	g	2-10	0-1	3-3	0	1	1	0	7	0	3	0	0	23
12	Carissa Garcia		0-1	0-0	0-0	0	1	1	1	0	0	2	0	0	13
14	Kennedy Igo		2-4	2-3	0-0	0	0	0	0	6	0	2	0	0	9
21	Tayah Irvin		1-2	0-0	0-0	1	5	6	0	2	0	0	0	1	8
30	Emmy Souder		1-4	0-1	0-0	0	2	2	3	2	1	3	0	1	18
	Team					1	0	1				1			
	Totals		23-67	5-15	13-14	11	30	41	12	64	10	18	1	6	200
1s	t - FG %: 5-18 27.8% 3FG %: 1-4 25.0%	2nd: 6-14 2-3	42.9% 66.7%	3rd: 6-16 2-4	50.0%	4th	6-1		1.6% 0.0%	Gam	e: 23- 5-	15	34.3% 33.3%		Deadball ebound:

Louisville 74 • 6-0,1-0 ACC

			Total	3-Ptr		Rel	ooun	ds							
##	Player		FG-FGA	FG-FGA	FT-FTA	Off	Def	Tot	PF	TP	Α	TO	Blk	Stl	Min
44	Olivia Cochran	f	6-8	0-0	1-1	3	2	5	3	13	0	3	0	0	21
01	Dana Evans	g	7-20	4-8	2-2	0	6	6	2	20	5	2	0	3	37
04	Elizabeth Balogun	g	1-6	0-3	0-0	4	4	8	2	2	5	3	4	2	21
10	Hailey Van Lith	g	3-11	0-3	4-4	1	2	3	2	10	0	1	0	2	31
14	Kianna Smith	g	5-13	0-6	1-2	1	9	10	2	11	1	0	2	2	27
00	Ramani Parker		1-1	0-0	0-0	0	1	1	2	2	0	0	0	0	3
02	Ahlana Smith		1-2	0-1	0-0	0	2	2	1	2	1	1	0	1	11
05	Mykasa Robinson		0-0	0-0	0-0	0	0	0	2	0	1	0	0	1	12
11	Norika Konno		0-1	0-1	1-2	2	0	2	1	1	4	1	1	0	13
13	Merissah Russell		0-2	0-0	1-2	1	1	2	1	1	0	1	0	0	7
22	Elizabeth Dixon		6-8	0-0	0-0	1	2	3	0	12	1	1	0	0	17
	Team					0	3	3							
	Totals		30-72	4-22	10-13	13	32	45	18	74	18	13	7	11	200
1s	t - FG %: 7-18 38.9% 3FG %: 0-4 0.0% FT %: 1-2 50.0%	2nd: 7-22 1-10 1-2	31.8% 10.0% 50.0%	3rd: 9-17 2-5 2-2	52.9% 40.0% 100.0%	4th:	7-1 1-3 6-7	3	5.7% 3.3% 5.7%	Gam	e: 30- 4-: 10-	22 :	41.7% 18.2% 76.9%		Deadball Rebounds 2,1

Officials: Linda Miles,Ryan Durham,Eric Brewton Technical fouls: Northern Ky.-None. Louisville-None.

Attendance: 2020-21 Women's Basketball. Round: 0. Louisville vs Northern Ky.. Played at KF

core by periods	1st	2nd	3rd	4th	Total		In	Off	2nd	Fast	
orthern Ky.	11	18	14	21	64	Points	Paint	T/O	Chance	Break	Bench
ouisville	15	16	22	21	74	NKU LOU	32 48	19	14	11	10 18

Last FG - NKU 4th-00:52, LOU 4th-03:05. Largest lead - NKU by 5 3rd-05:14, LOU by 11 4th-06:11. NKU led for 05:33. LOU led for 26:45. Game was tied for 07:42.

Score tied - 9 times. Lead changed - 6 times.



Official Basketball Box Score -- Game Totals -- Final Statistics

#### Bellarmine vs Louisville 01/02/21 12:00 pm at Louisville, KY



Bellarmine 46 ● 0-5,0-0 ASUN

			Total	3-Ptr		Reb	oun	ds							
##	Player		FG-FGA	FG-FGA	FT-FTA	Off	Def	Tot	PF	TP	Α	TO	Blk	Stl	Min
23	Lauren Deel	f	4-8	0-0	0-0	0	3	3	5	8	0	0	0	1	21
03	Breia Torrens	g	2-10	2-6	0-0	0	0	0	2	6	0	1	0	0	25
04	Tasia Jeffries	g	2-8	1-6	1-1	1	1	2	2	6	5	2	0	0	25
13	Presley Brown	g	0-3	0-2	5-6	1	2	3	0	5	0	1	0	0	18
22	Kathleen Scott	g	2-6	0-1	2-2	1	1	2	2	6	1	2	0	1	22
00	Bailee Harney		0-2	0-1	0-0	0	0	0	1	0	0	0	1	0	17
01	Hannah Farrell		0-2	0-2	0-0	0	2	2	1	0	0	1	0	0	8
05	Ashlee Harris		2-5	0-0	1-2	1	3	4	2	5	0	3	0	2	24
14	Lucy Robertson		1-2	0-0	0-0	0	0	0	0	2	0	0	0	0	10
15	Claire Knies		2-3	0-0	0-0	0	1	1	3	4	0	0	0	0	13
21	Lydia Reimbold		0-1	0-0	0-0	0	0	0	2	0	1	2	0	0	8
34	Danielle Feldkamp		2-2	0-0	0-0	0	0	0	1	4	0	1	0	0	9
	Team					1	0	1				1			
	Totals		17-52	3-18	9-11	5	13	18	21	46	7	14	1	4	200
1st	- FG %: 5-13 38.5% 2nd: 3FG %: 1-4 25.0% FT %: 1-1 100.0%	3-11 1-6 2-2	27.3% 16.7% 100.0%	3rd: 4-12 0-2 3-4	33.3% 0.0% 75.0%	4th:	5-16 1-6 3-4	1	1.3% 5.7% 5.0%	Game	: 17- 3- 9-	18	32.7% 16.7% 31.8%		Deadball tebounds 1

Louisville 97 • 7-0,1-0 ACC

		Total	3-Ptr		Rel	oour	ıds ˌ							
##	Player	FG-FGA	FG-FGA	FT-FTA	Off	Def	Tot	PF	TP	Α	TO	Blk	Stl	Min
44	Olivia Cochran f	7-7	0-0	1-4	1	2	3	0	15	2	0	2	2	15
01	Dana Evans g	4-8	0-3	3-3	1	2	3	0	11	3	3	0	0	17
04	Elizabeth Balogun g	2-7	0-2	0-1	2	2	4	1	4	2	1	2	0	16
10	Hailey Van Lith g	2-5	0-2	0-0	3	5	8	1	4	0	0	0	0	22
14	Kianna Smith g	4-7	2-4	1-1	3	2	5	2	11	2	0	0	0	17
00	Ramani Parker	5-5	0-0	0-2	0	1	1	0	10	0	0	0	0	10
02	Ahlana Smith	3-6	0-2	1-2	2	1	3	0	7	2	1	2	1	25
03	Malea Williams	0-1	0-1	0-0	0	1	1	0	0	0	0	0	0	5
05	Mykasa Robinson	1-1	0-0	0-0	0	5	5	1	2	3	0	0	1	17
11	Norika Konno	4-5	1-2	2-2	0	1	1	2	11	3	1	0	1	25
13	Merissah Russell	2-6	0-0	4-5	3	4	7	0	8	1	1	0	0	16
22	Elizabeth Dixon	5-6	0-0	4-4	2	4	6	1	14	0	1	2	1	15
	Team				0	1	1							
	Totals	39-64	3-16	16-24	17	31	48	8	97	18	8	8	6	200
1st	- FG %: 10-20 50.0% 2nd: 13-16	81.3%	3rd: 9-15	60.0%	4th:			3.8%	Game	e: 39-		60.9%		Deadball
	3FG %: 2-6 33.3% 0-1	0.0%	1-4	25.0%		0-9	5 (	0.0%		3-	16	18.8%	R	ebounds

Officials: Brandon Enterline,Ryan Durham,Eric Brewton Technical fouls: Bellarmine-None. Louisville-None. Attendance: 2718 2020-21 Women's Basketball. Round: 0. Bellarmine vs Louisville. Played at KFC

Score by periods	1st	2nd	3rd	4th	Total
Bellarmine	12	9	11	14	46
Louisville	26	26	25	20	97

Last FG - BU 4th-03:05, LOU 4th-01:01. Largest lead - BU by 3 1st-09:44, LOU by 51 4th-01:01. BU led for 02:28. LOU led for 37:16. Game was tied for 00:16.

Points BU LOU

Official Basketball Box Score - Game Totals - Final Statistics
UT Martin vs Louisville
01/05/21 2:30 pm at Louisville, KY



UT Martin 61 • 2-3,1-1 OVC

			Total	3-Ptr		Reb	oour	ds .							
##	Player		FG-FGA	FG-FGA	FT-FTA	Off	Def	Tot	PF	TP	Α	TO	Blk	Stl	Min
11	Dasia Young	f	2-3	1-1	0-0	0	2	2	2	5	1	0	0	0	13
20	Chelsey Perry	f	9-18	1-4	7-10	3	7	10	4	26	0	4	1	0	38
21	Maddie Waldrop	f	0-2	0-2	0-0	1	5	6	3	0	1	1	1	0	28
05	Seygan Robins	g	2-3	0-0	1-2	0	2	2	0	5	1	2	0	1	24
35	Paige Pipkin	g	2-6	1-3	4-6	0	2	2	2	9	2	5	0	1	28
02	Sade' Hudson		2-6	1-1	4-4	0	1	1	1	9	1	1	0	0	13
10	Raegan Johnson		0-1	0-0	0-0	0	0	0	0	0	0	0	0	0	2
13	Demi Burdick		0-1	0-1	0-0	0	1	1	1	0	1	1	0	0	10
14	Zaire Hicks		3-5	0-1	1-2	0	1	1	1	7	0	1	0	0	16
22	Damiah Griffin		0-1	0-0	0-0	0	1	1	0	0	1	0	0	0	9
23	Hayley Harrison		0-3	0-1	0-0	0	1	1	1	0	1	1	1	1	16
31	Kyannah Grant		0-1	0-0	0-0	0	0	0	0	0	0	1	0	0	3
	Team					1	0	1				1			
	Totals		20-50	4-14	17-24	5	23	28	15	61	9	18	3	3	200
1st	- FG %: 3-10 30.0% 3FG %: 1-5 20.0% FT %: 6-6 100.0%	2nd: 4-13 2-2 1-2	30.8% 100.0% 50.0%	3rd: 8-13 0-2 3-4	61.5% 0.0% 75.0%	4th:	5-1-5 1-5 7-1	20	5.7% 0.0% 3.3%	Game	: 20- 4-: 17-	14	10.0% 28.6% 70.8%		Deadball ebound: 5

Louisville 96 • 8-0,1-0 ACC

			Total	3-Ptr		Reb	oun	ds							
##	Player		FG-FGA	FG-FGA	FT-FTA	Off	Def	Tot	PF	TP	Α	TO	Blk	Stl	Min
44	Olivia Cochran	f	3-8	0-1	2-2	1	5	6	2	8	2	2	1	1	23
01	Dana Evans	g	10-12	6-7	3-3	0	2	2	2	29	5	2	0	2	25
04	Elizabeth Balogun	g	2-6	1-4	0-0	1	2	3	3	5	0	0	1	0	22
10	Hailey Van Lith	g	4-8	0-4	4-4	1	4	5	3	12	3	0	0	0	28
14	Kianna Smith	g	5-8	3-4	1-2	2	3	5	1	14	1	2	0	2	23
00	Ramani Parker		0-0	0-0	0-0	0	1	1	0	0	0	2	0	0	2
02	Ahlana Smith		2-7	1-3	1-2	0	0	0	3	6	0	1	0	2	19
03	Malea Williams		2-4	1-1	2-2	0	3	3	0	7	0	0	1	0	6
05	Mykasa Robinson		0-1	0-0	0-0	0	3	3	1	0	2	0	0	0	8
11	Norika Konno		2-6	1-2	0-0	3	1	4	1	5	3	0	0	2	20
13	Merissah Russell		2-3	0-0	0-0	1	1	2	1	4	0	0	0	0	7
22	Elizabeth Dixon		1-4	0-0	4-4	3	2	5	3	6	1	0	1	1	17
	Team					0	0	0							
	Totals		33-67	13-26	17-19	12	27	39	20	96	17	9	4	10	200
1st	- FG %: 8-20 40.0% 3FG %: 2-8 25.0% FT %: 3-3 100.0%	2nd: 10-20 4-6 4-4	50.0% 66.7% 100.0%	3rd: 8-13 5-7 8-10	71.4%	4th:	7-14 2-5 2-2	40	0.0% 0.0% 0.0%	Game	2: 33- 13- 17-	26 5	49.3% 50.0% 89.5%		Deadball Rebounds 1

Officials: John Capolino, Mark Resch, Karen Preato Technical fouls: UT Martin-TEAM. Louisville-None. Attendance: 2754 2020-21 Women's Basketball. Round: 0. Louisville vs UT Martin. Played at KFC Y

						_					
Score by periods	1st	2nd	3rd	4th	Total		In	Off	2nd	Fast	
UT Martin	13	11	19	18	61	Points	Paint	T/O	Chance	Break	Bench
Louisville	21	28	29	18	96	UTM LOU	30	26	7	9	28

Last FG - UTM 4th-03:33, LOU 4th-00:34. Largest lead - UTM by 2 1st-09:24, LOU by 37 3rd-00:45. UTM led for 01:53. LOU led for 37:18. Game was tied for 00:49.



Official Basketball Box Score --Game Totals -- Final Statistics



# Louisville vs Virginia Tech 01/07/21 8:00 pm at Blacksburg, VA

Louisville 71 • 9-0,2-0 ACC

			Total	3-Ptr		Reb	oun	ds							
##	Player		FG-FGA	FG-FGA	FT-FTA	Off I	Def	Tot	PF	TP	Α	TO	Blk	Stl	Min
44	Olivia Cochran	f	3-5	0-0	2-2	1	1	2	3	8	0	3	2	1	24
01	Dana Evans	g	11-22	0-5	0-0	0	3	3	1	22	3	3	0	3	38
04	Elizabeth Balogun	g	0-0	0-0	0-0	0	6	6	5	0	2	0	1	0	17
10	Hailey Van Lith	g	5-11	1-3	4-4	2	5	7	1	15	3	3	0	3	37
14	Kianna Smith	g	2-9	1-5	0-0	0	2	2	5	5	2	2	1	0	25
02	Ahlana Smith		2-2	0-0	0-0	0	0	0	0	4	0	0	0	0	14
05	Mykasa Robinson		1-3	0-0	0-1	1	1	2	1	2	0	0	0	1	11
11	Norika Konno		2-3	2-3	0-0	0	0	0	0	6	0	0	0	0	9
13	Merissah Russell		1-2	1-1	0-0	0	0	0	1	3	0	0	0	0	3
22	Elizabeth Dixon		3-5	0-0	0-0	0	2	2	2	6	0	4	0	0	22
	Team					3	6	9							
	Totals		30-62	5-17	6-7	7	26	33	19	71	10	15	4	8	200
15	st - FG %: 11-20 55.0% 3FG %: 1-3 33.3% FT %: 2-3 66.7%	2nd: 7-16 3-7 0-0	43.8% 42.9% 0.0%	3rd: 5-10 0-1 2-2	50.0% 0.0% 100.0%	4th:	7-16 1-6 2-2	10	3.8% 5.7% 0.0%	Gam	e: 30- 5-: 6-	17	48.4% 29.4% 85.7%		Deadball ebounds 1.1

Virginia Tech 67 ● 6-3,1-3 ACC

					Total	3-Ptr		Rel	ooun	ds							
#	##	Player			FG-FGA	FG-FGA	FT-FTA	Off	Def	Tot	PF	TP	Α	TO	Blk	Stl	Min
2	23	Asiah Jones		f	3-4	0-0	2-4	2	3	5	1	8	0	1	3	0	25
3	33	Elizabeth Kitley		С	6-14	0-0	5-8	2	5	7	2	17	1	0	1	1	36
C	)2	Aisha Sheppard		g	4-13	3-8	9-12	2	2	4	2	20	3	2	0	3	39
1	0	Da'Ja Green		g	0-2	0-0	1-2	0	1	1	0	1	2	1	0	0	11
1	5	Azana Baines		q	4-10	0-2	0-0	1	7	8	3	8	0	3	0	0	25
C	00	Makayla Ennis			0-0	0-0	0-0	0	0	0	0	0	1	1	0	0	2
0	3	Chloe Brooks			0-0	0-0	0-0	0	0	0	0	0	0	1	0	0	0+
C	)5	Georgia Amoore			2-6	1-5	0-0	0	2	2	3	5	4	3	0	1	32
2	22	Cayla King			3-7	2-5	0-0	1	2	3	4	8	2	1	1	1	30
		Team						2	2	4				1			
		Totals			22-56	6-20	17-26	10	24	34	15	67	13	14	5	6	200
	1st	- FG %: 5-14 35.7% 3FG %: 2-5 40.0% FT %: 1-2 50.0%	2nd:	8-15 1-5 3-6	53.3% 20.0% 50.0%	3rd: 4-14 1-4 11-14	25.0%	4th:	5-1: 2-6 2-4	3	8.5% 3.3% 0.0%	Gam	e: 22- 6- 17-	20	39.3% 30.0% 65.4%	R	Deadbal ebound 6,1

Officials: Jules Gallien,Thomas Danaher,Dee Kantner Technical fouls: Louisville-None. Virginia Tech-None. Attendance: 250 2020-21 Women's Basketball. Round: 0. Louisville vs Virginia Tech. Played at C

Score by periods	1st	2nd	3rd	4th	Total
Louisville	25	17	12	17	71
Virginia Tech	13	20	20	14	67

Last FG - LOU 4th-00:23, VT 4th-02:26. Largest lead - LOU by 16 2nd-03:51, VT by 3 1st-09:20. LOU led for 34:31. VT led for 04:06. Game was tied for 01:23.

Score tied - 2 times. Lead changed - 9 times.

### Official Basketball Box Score -- Game Totals -- Final Statistics Boston College vs Louisville 01/14/21 8:00 pm at Louisville, KY

#### Boston College 70 ● 5-6,1-6 ACC

			Total	3-Ptr		Ret	ooun	ıds							
##	Player		FG-FGA	FG-FGA	FT-FTA	Off	Def	Tot	PF	TP	Α	TO	Blk	StI	Min
13	Taylor Soule	f	3-9	0-0	3-3	2	1	3	4	9	1	2	0	2	28
32	Clara Ford	f	2-2	0-0	0-0	1	2	3	0	4	0	1	0	0	11
01	Cameron Swartz	g	7-13	2-4	1-1	3	6	9	1	17	0	1	0	2	35
10	Makayla Dickens	g	4-9	3-6	2-2	0	3	3	3	13	3	1	0	0	22
14	Marnelle Garraud	g	1-7	0-3	0-0	0	3	3	4	2	5	1	0	3	31
02	Kaylah Ivey		0-2	0-2	0-0	1	0	1	1	0	3	0	0	0	16
03	Jaelyn Batts		2-5	0-0	2-2	0	1	1	0	6	2	1	0	0	23
04	JoJo Lacey		1-2	0-1	0-0	0	0	0	0	2	0	0	0	1	5
12	Ally VanTimmeren		7-13	3-6	0-2	2	3	5	4	17	1	6	0	1	29
	Team					2	1	3							
	Totals		27-62	8-22	8-10	11	20	31	17	70	15	13	0	9	200
1st		15 -6 -0	33.3% 33.3% 0.0%	3rd: 11-19 4-8 2-2	57.9% 50.0% 100.0%	4th:	5-1 0-3 4-6		1.7% 0.0% 5.7%	Gam	e: 27- 8-2 8-3	22 :	43.5% 36.4% 30.0%		Deadball ebounds 1

#### Louisville 89 • 11-0.4-0 ACC

			Total	3-Ptr		Reb	oun	ds .							
##	Player		FG-FGA	FG-FGA	FT-FTA	Off I	Def	Tot	PF	TP	Α	TO	Blk	Stl	Min
44	Olivia Cochran	f	6-9	0-0	6-8	2	5	7	0	18	0	2	0	1	22
01	Dana Evans	g	9-16	3-5	3-3	0	2	2	1	24	3	1	0	2	34
04	Elizabeth Balogun	g	4-9	2-6	1-1	0	2	2	3	11	3	0	1	1	29
10	Hailey Van Lith	g	5-9	2-3	1-1	1	4	5	3	13	4	1	0	1	28
14	Kianna Smith	g	5-10	3-7	0-0	1	1	2	2	13	2	0	0	1	29
00	Ramani Parker		0-0	0-0	0-0	0	0	0	0	0	0	0	1	0	2
02	Ahlana Smith		0-1	0-0	0-0	0	0	0	1	0	2	1	0	0	5
05	Mykasa Robinson		1-1	0-0	0-0	0	2	2	0	2	1	3	0	0	14
11	Norika Konno		0-0	0-0	0-0	1	1	2	1	0	1	3	0	0	12
13	Merissah Russell		1-1	0-0	0-0	0	3	3	2	2	0	2	0	0	9
22	Elizabeth Dixon		3-4	0-0	0-0	2	5	7	1	6	0	0	1	0	16
	Team					0	0	0							
	Totals		34-60	10-21	11-13	7	25	32	14	89	16	13	3	6	200
1st	- FG %: 10-18 55.6% 3FG %: 5-9 55.6% FT %: 1-1 100.0%	2nd: 5-11 0-3 6-7	45.5% 0.0% 85.7%	3rd: 11-18 3-6 1-1	61.1% 50.0% 100.0%	4th:	8-12 2-3 3-4	66	1.5% 5.7% 5.0%	Game	2: 34- 10- 11-	21 4	56.7% 47.6% 34.6%		Deadball debounds 1

Officials: Mark Resch, Luis Gonzalez, Maj Forsberg

Officials, Mark Resultants Goldage-Rone, Journal of State of Technical fouls: Boston College-None, Louisville-None, Attendance: 2604
2020-21 Women's Basketball, Round: 0. Boston College vs Louisville, Played at

Score by periods	1st	2nd	3rd	4th	Total		In	Off
Boston College	16	12	28	14	70	Points	Paint	T/0
Louisville	26	16	26	21	89	BC	32 43	10

Last FG - BC 4th-00:34, LOU 4th-02:00. Largest lead - BC by 2 1st-09:57, LOU by 23 4th-02:27. BC led for 00:56. LOU led for 39:01. Game was tied for 00:03.

2nd Fast Chance Break 12 2 14 8 Score tied - 0 time Lead changed - 3 times.



Official Basketball Box Score -- Game Totals -- Final Statistics

# Clemson vs Louisville 01/10/21 2:00 pm at Louisville, KY



#### Clemson 45 • 8-4.3-4 ACC

	•		Total	3-Ptr		Reb	oun	ds							
##	Player		FG-FGA	FG-FGA	FT-FTA	Off	Def	Tot	PF	TP	Α	TO	Blk	Stl	Min
05	Amari Robinson	f	1-4	0-0	1-2	1	3	4	2	3	0	1	0	0	19
55	Tylar Bennett	С	3-4	0-0	1-2	0	3	3	1	7	1	0	0	1	24
00	Delicia Washington	g	5-12	0-1	0-0	1	2	3	4	10	0	4	0	1	19
03	Kendall Spray	g	1-8	0-7	0-0	0	2	2	1	2	2	2	0	0	27
10	Gabby Elliott	g	5-15	0-3	1-1	5	3	8	2	11	2	6	0	1	26
01	Destiny Thomas		0-2	0-0	0-0	0	0	0	4	0	0	1	0	2	12
04	Weronika Hipp		0-6	0-4	0-0	0	1	1	0	0	1	0	0	0	14
12	Hannah Hank		3-6	0-0	0-0	2	2	4	1	6	0	0	0	1	12
21	Skylar Blackstock		0-0	0-0	0-0	0	0	0	0	0	0	0	0	0	2
22	Danae McNeal		1-3	0-1	2-2	2	0	2	0	4	0	0	0	1	4
24	Mikayla Hayes		0-1	0-0	0-0	1	0	1	0	0	0	1	0	0	3
31	Shania Meertens		0-6	0-2	2-2	3	3	6	0	2	2	1	0	0	19
35	Nique Cherry		0-3	0-1	0-0	2	3	5	2	0	1	2	0	1	19
	Team					4	0	4				1			
	Totals		19-70	0-19	7-9	21	22	43	17	45	9	19	0	8	200
1st		-19 -3 -0	31.6% 0.0% 0.0%	3rd: 5-16 0-4 4-5	31.3% 0.0% 80.0%	4th:	1-20 0-9 3-4		5.0% 0.0% 5.0%	Game	19- 0-: 7-	19	27.1% 0.0% 77.8%		Deadball Lebounds 1

#### Louisville 70 • 10-0.3-0 ACC

			Total	3-Ptr		Reb	oun	ds							
##	Player		FG-FGA	FG-FGA	FT-FTA	Off	Def	Tot	PF	TP	Α	TO	Blk	Stl	Min
22	Elizabeth Dixon	f	5-8	0-0	0-0	4	4	8	1	10	0	1	1	0	19
01	Dana Evans	g	4-8	2-4	0-0	0	2	2	3	10	3	4	0	0	23
05	Mykasa Robinson	g	1-3	0-0	0-0	0	0	0	3	2	4	1	0	3	24
10	Hailey Van Lith	g	2-8	1-5	2-2	2	7	9	3	7	1	3	0	2	35
14	Kianna Smith	g	6-14	2-6	3-3	0	2	2	1	17	6	1	2	0	35
00	Ramani Parker		0-0	0-0	0-0	0	0	0	0	0	0	0	0	0	2
03	Malea Williams		0-0	0-0	0-0	0	1	1	0	0	0	1	0	0	2
04	Elizabeth Balogun		4-8	3-7	3-4	2	4	6	2	14	3	1	3	4	21
11	Norika Konno		2-3	0-0	0-0	0	1	1	2	4	1	2	0	0	17
13	Merissah Russell		0-0	0-0	0-0	0	2	2	1	0	0	0	0	0	3
44	Olivia Cochran		3-7	0-0	0-0	2	7	9	1	6	0	2	3	0	19
	Team					0	1	1							
	Totals		27-59	8-22	8-9	10	31	41	17	70	18	16	9	9	200
1st	- FG %: 7-14 50.0% 3FG %: 2-5 40.0% FT %: 0-0 0.0%	2nd: 7-17 2-7 2-2	41.2% 28.6% 100.0%	3rd: 7-14 2-3 3-4	50.0% 66.7% 75.0%	4th:	6-14 2-7 3-3	2	2.9% 8.6% 0.0%	Gam	e: 27- 8-2 8-	22 :	45.8% 36.4% 88.9%		Deadball debounds 1

Officials: Jeffrey Smith, Thomas Danaher, Karen Preato

Omclais. Jenney Anniut, monias valianier, karen Preatu Technical fouls: Clemson-Delicia Washington. Louisville-None. Attendance: 2734 2020-21 Women's Basketball. Round: 0. Clemson vs Louisville. Played at KFC Yum

Score by periods	1st	2nd	3rd	4th	Total	l	In	Off	2nd	Fast	
Clemson	14	12	14	5	45	Points	Paint	T/O	Chance	Break	Bench
Louisville	16	18	19	17	70	Clem LOU	24 26	20	9	5	24

Last FG - Clem 4th-04:04, LOU 4th-00:37. Largest lead - Clem by 2 1st-07:27, LOU by 26 4th-02:31. Clem led for 00:57. LOU led for 36:46. Game was tied for 02:17.

Score tied - 4 times. Lead changed - 4 times.

### Official Basketball Box Score -- Game Totals -- Final Statistics Florida St. vs Louisville 01/17/21 3:00 pm at Louisville, KY

#### Florida St. 56 • 4-2,3-2 ACC

			Total	3-Ptr		Reb	oun	ds							
Player			FG-FGA	FG-FGA	FT-FTA	Off	Def	Tot	PF	TP	Α	TO	Blk	Stl	Min
Valencia Myers		f	1-4	0-0	4-5	1	4	5	3	6	3	2	0	3	28
Bianca Jackson		g	9-16	1-2	2-5	0	4	4	2	21	1	2	0	1	32
Sammie Puisis		g	1-6	1-4	0-0	1	2	3	1	3	1	1	0	1	36
Kourtney Weber		g	4-8	1-3	0-0	2	1	3	0	9	1	4	0	1	34
Morgan Jones		g	5-8	0-0	4-6	0	3	3	3	14	0	2	2	0	26
River Baldwin			0-3	0-0	0-0	0	0	0	2	0	0	0	0	0	10
Sayawni Lassiter			1-2	1-1	0-0	0	2	2	1	3	0	1	0	0	18
Izabela Nicoletti			0-5	0-3	0-0	0	2	2	1	0	0	1	0	0	16
Team						2	1	3							
Totals			21-52	4-13	10-16	6	19	25	13	56	6	13	2	6	200
3FG %: 1-3 33.3%	2nd:	2-5	38.5% 40.0%	3rd: 4-9 1-3	44.4% 33.3%	4th:	0-2		0.0%	Game:	4-	13	30.8%		Deadball ebounds
	Bianca Jackson Sammie Puisis Kourtney Weber Morgan Jones River Baldwin Sayawni Lassiter Izabela Nicoletti Team Totals	Valencia Myers Bianca Jackson Sammie Puisis Kourtney Weber Morgan Jones River Baldwin Sayawni Lassiter Izabela Nicoletti Team Totals FG %: 7-15 46.7% 2nd: 376 %: 1-3 33.3% 2nd:	Valencia Myers	Player	Player	Player	Player   FG-FGA   FG-FGA   FT-FTA   Off	Player   FG-FGA   FG-FGA   FT-FTA   Off Def	Player	Player   FG-FGA   FG-FGA   FT-FTA   Off Def Tot   PF	Player	Player	Player	Player	Player   FG-FGA   FG-FGA   FT-FTA   Off Def Tot   PF   TP   A TO BIK   StI

#### Louisville 84 • 12-0,5-0 ACC

			Total	3-Ptr		Reb	ooun	ds							
##	Player		FG-FGA	FG-FGA	FT-FTA	Off	Def	Tot	PF	TP	Α	TO	Blk	Stl	Min
44	Olivia Cochran	f	5-7	0-0	4-4	0	3	3	2	14	0	1	2	1	24
01	Dana Evans	g	4-11	2-5	2-2	0	1	1	4	12	8	1	0	0	29
04	Elizabeth Balogun	g	2-3	1-2	1-2	2	3	5	0	6	2	4	1	0	22
05	Mykasa Robinson	g	1-2	0-0	0-0	0	0	0	0	2	1	1	0	1	20
10	Hailey Van Lith	g	6-9	3-5	0-0	0	4	4	2	15	3	1	0	0	26
00	Ramani Parker		2-2	0-0	0-0	0	2	2	0	4	0	0	1	0	3
02	Ahlana Smith		2-4	1-2	0-0	0	1	1	0	5	0	1	0	0	13
11	Norika Konno		0-3	0-1	0-0	0	2	2	1	0	2	1	0	0	14
13	Merissah Russell		0-0	0-0	0-0	1	2	3	0	0	0	0	0	0	3
14	Kianna Smith		6-11	4-8	0-0	0	5	5	4	16	6	1	0	2	30
22	Elizabeth Dixon		4-7	0-0	2-2	5	5	10	2	10	0	0	1	0	16
	Team					1	1	2							
	Totals		32-59	11-23	9-10	9	29	38	15	84	22	11	5	4	200
1st	- FG %: 7-12 58.3% 3FG %: 2-4 50.0% FT %: 1-2 50.0%	2nd: 10-14 4-5 2-2	71.4% 80.0% 100.0%	3rd: 7-14 3-7 4-4	50.0% 42.9% 100.0%	4th:	8-19 2-7 2-2	2	2.1% 8.6% 0.0%	Gam	e: 32- 11- 9-	23	54.2% \$7.8% 90.0%		Deadball tebounds 0

Officials: Carla Fountain, Joseph Vaszily, Dee Kantner Technical fouls: Florida St.-None. Louisville-None. Attendance: 2804 2020-21 Women's Basketball. Round: 0. Florida St. vs Louisville. Played at KFC

Score by periods	1st	2nd	3rd	4th	Total		In	Off	2nd	Fast	
Florida St.	17	14	14	11	56	Points	Paint	T/O	Chance	Break	Bench
Louisville	17	26	21	20	84	FSU LOU	20 30	6	4	7	35

Last FG - FSU 4th-02:52, LOU 4th-00:40. Largest lead - FSU by 2 1st-09:05, LOU by 28 4th-00:40. FSU led for 01:41. LOU led for 34:14. Game was tied for 04:05.

Score tied - 5 times. Lead changed - 7 times



Official Basketball Box Score -- Game Totals -- Final Statistics

# Syracuse vs Louisville 01/21/21 9:00 pm at Louisville, KY



#### Syracuse 54 • 7-2,4-2 ACC

			Total	3-Ptr		Reb	oun	ds .							
##	Player		FG-FGA	FG-FGA	FT-FTA	Off [	Def	Tot	PF	TP	Α	TO	Blk	Stl	Min
45	Digna Strautmane	f	2-9	0-4	0-0	1	2	3	2	4	2	2	0	0	27
14	Kamilla Cardoso	С	6-13	0-0	1-2	5	6	11	2	13	1	7	2	0	33
02	Priscilla Williams	g	1-5	1-3	0-0	0	2	2	0	3	0	0	0	0	23
04	Tiana Mangakahia	g	2-6	0-3	0-0	1	1	2	2	4	11	0	0	1	40
23	Kiara Lewis	g	4-11	1-2	3-4	2	3	5	1	12	0	2	0	2	40
03	Maeva Djaldi-Tabdi		1-1	0-0	0-0	0	0	0	3	2	1	0	0	0	7
21	Emily Engstler		7-14	0-1	2-5	4	7	11	0	16	0	1	0	1	30
	Team					1	0	1				1			
	Totals		23-59	2-13	6-11	14	21	35	10	54	15	13	2	4	200
1		-13 1-3 2-3	46.2% 33.3% 66.7%	3rd: 6-10 1-3 2-6	60.0% 33.3% 33.3%	4th:	4-15 0-2 2-2	- (	5.7% 0.0% 0.0%	Gam	23- 2- 6-	13	39.0% 15.4% 54.5%		Deadball ebounds

#### Louisville 67 • 13-0,6-0 ACC

			Total	3-Ptr		Reb	ooun	ds							
##	Player		FG-FGA	FG-FGA	FT-FTA	Off	Def	Tot	PF	TP	Α	TO	Blk	Stl	Min
44	Olivia Cochran	f	5-7	0-0	1-2	0	3	3	3	11	1	4	1	2	26
01	Dana Evans	g	9-20	3-8	0-0	0	4	4	2	21	7	3	0	1	40
04	Elizabeth Balogun	g	2-5	1-4	0-0	0	1	1	1	5	4	1	0	1	23
05	Mykasa Robinson	g	1-1	0-0	0-0	3	3	6	2	2	2	1	0	0	25
10	Hailey Van Lith	g	6-14	6-11	0-0	2	6	8	2	18	1	1	1	1	37
02	Ahlana Smith		0-1	0-0	0-0	0	0	0	0	0	0	0	0	0	2
11	Norika Konno		0-0	0-0	0-0	0	0	0	0	0	0	0	0	0	3
14	Kianna Smith		2-5	2-4	2-2	1	3	4	1	8	2	0	0	0	25
22	Elizabeth Dixon		1-3	0-0	0-0	3	5	8	1	2	1	0	2	1	19
	Team					0	1	1				2			
	Totals		26-56	12-27	3-4	9	26	35	12	67	18	12	4	6	200
1st	- FG %: 7-16 43.8% 3FG %: 3-8 37.5% FT %: 0-0 0.0%	2nd: 6-15 3-8 0-0	40.0% 37.5% 0.0%	3rd: 7-13 3-6 3-4	53.8% 50.0% 75.0%	4th:	6-13 3-5 0-0	60	0.0% 0.0% 0.0%	Gam	e: 26- 12- 3-	27 -	46.4% 44.4% 75.0%		Deadball ebound:

Officials: Edward Sidlasky,Billy Smith,Denise Brooks Technical fouls: Syracuse-None. Louisville-None. Attendance: 2643 2020-21 Women's Basketball. Round: 0. Louisville vs Syracuse. Played at KFC Yu

Score by periods	1st	2nd	3rd	4th	Total
Syracuse	14	15	15	10	54
Louisville	17	15	20	15	67

Last FG - SYR 4th-02:38, LOU 4th-02:50. Largest lead - SYR by 4 2nd-05:23, LOU by 15 4th-07:27. SYR led for 05:54. LOU led for 30:15. Game was tied for 03:23.

Points	In Paint	Off T/O	2nd Chance	Fast Break	Bench
SYR	36	11	15	4	18
LOU	22	13	6		10

Score tied - 4 times. Lead changed - 6 times.

#### Official Basketball Box Score -- Game Totals -- Final Statistics Louisville vs Wake Forest 01/24/21 2:00 pm at Winston-Salem, NC

#### Louisville 65 • 14-0,7-0 ACC

			Total	3-Ptr		Reb	ooun	ds							
##	Player		FG-FGA	FG-FGA	FT-FTA	Off	Def	Tot	PF	TP	Α	TO	Blk	Stl	Min
44	Olivia Cochran	f	3-8	0-0	4-4	2	9	11	3	10	0	0	1	0	28
01	Dana Evans	g	8-22	2-6	7-7	2	2	4	1	25	3	1	0	2	40
04	Elizabeth Balogun	g	4-6	2-4	2-2	2	4	6	4	12	1	1	3	3	31
05	Mykasa Robinson	g	1-1	0-0	0-0	1	0	1	3	2	3	1	0	0	13
10	Hailey Van Lith	g	2-7	1-3	0-0	0	2	2	3	5	2	5	0	0	33
02	Ahlana Smith		0-0	0-0	0-0	0	0	0	0	0	0	0	0	0	2
11	Norika Konno		2-2	1-1	0-0	1	0	1	1	5	0	0	0	1	14
14	Kianna Smith		0-5	0-4	0-0	0	1	1	0	0	0	1	0	0	21
22	Elizabeth Dixon		3-7	0-0	0-0	4	0	4	4	6	0	1	0	2	18
	Team					1	1	2				1			
	Totals		23-58	6-18	13-13	13	19	32	19	65	9	11	4	8	200
1st	- FG %: 6-15 40.0% 3FG %: 2-6 33.3% FT %: 2-2 100.0%	2nd: 4-14 2-6 4-4	28.6% 33.3% 100.0%	3rd: 5-14 0-3 6-6	35.7% 0.0% 100.0%	4th:	8-15 2-3 1-1	6	3.3% 6.7% 0.0%	Game	6-	18	39.7% 33.3% 00.0%	R	Deadbal ebound 3

#### Wake Forest 63 • 7-6,4-5 ACC

			Total	3-Ptr		Reb	oun	ds							
##	Player		FG-FGA	FG-FGA	FT-FTA	Off	Def	Tot	PF	TP	Α	TO	Blk	Stl	Min
11	Ivana Raca	f	4-15	0-4	4-7	5	8	13	2	12	1	2	0	2	34
23	Christina Morra	f	5-9	0-0	1-2	2	0	2	4	11	0	2	0	0	22
05	Gina Conti	g	5-12	0-4	3-5	0	2	2	1	13	2	2	1	2	37
24	Ivana Raca		31												
32	Vana Raca		28												
01	Ivana Raca		14												
02	Ivana Raca		10												
20	Olivia Summiel		3-5	0-0	1-4	7	2	9	4	7	2	0	0	1	24
	Team					4	0	4							
	Totals		25-63	1-11	12-24	24	19	43	18	63	7	11	1	6	200
1st	3FG %: 0-2 0.0%	1-2	50.0%	0-3	0.0%	4th:	0-4		0.0%	Game	1-	11	9.1%		

2020-21 Women's Basketball, Round: 0, Louisville vs Wake Forest, Played at LIV

Score by periods	1st	2nd	3rd	4th	Total	1	In	Off	2nd	Fast	
Louisville	16	14	16	19	65	Points	Paint	T/O	Chance	Break	Bench
Wake Forest	10	18	21	14	63	LOU WAKE	38	14 11	19	3	11 14

Last FG - LOU 4th-00:09, WAKE 4th-00:17. Largest lead - LOU by 9 2nd-09:20, WAKE by 9 4th-07:15. LOU led for 21:32. WAKE led for 14:03. Game was tied for 04:25.

Score tied - 7 times. Lead changed - 10 times.

## Official Basketball Box Score -- Game Totals -- Final Statistics Miami (FL) vs Louisville 01/26/21 4:00 pm at Louisville, KY

#### Miami (FL) 76 • 7-6,4-6 ACC

			Total	3-Ptr		Reb	oun	ds .							
##	Player		FG-FGA	FG-FGA	FT-FTA	Off	Def	Tot	PF	TP	Α	TO	Blk	Stl	Min
03	Destiny Harden	f	2-6	1-2	1-3	1	0	1	1	6	0	1	0	0	11
35	Naomi Mbandu	f	6-9	0-0	5-5	6	5	11	4	17	1	5	0	2	29
04	Endia Banks	g	6-13	1-2	0-3	2	5	7	1	13	4	1	0	1	34
13	Taylor Mason	Harden f 2-6 1-2 1-3 1 0 1 1 6 0 1 0 0 11 bandu f 6-9 0-0 5-5 6 5 11 4 17 1 5 0 2 29 nks g 6-13 1-2 0-3 2 5 7 1 13 4 1 0 1 28 ason g 2-4 0-1 1-1 2 0 2 2 5 2 2 5 2 2 0 1 28 arshall g 6-13 4-7 3-3 0 3 3 4 19 1 1 0 0 0 27 a 10 hanson Sid 1-3 0-0 0-0 0 4 4 4 2 0 2 0 1 28 ash Gony 1-4 1-4 1-2 0 1 1 1 1 4 0 1 0 0 13 Jackson 1-1 0-0 0-0 0 0 0 2 2 2 0 0 0 0 1 3 avec 1-3 1-2 0-0 0 1 1 1 2 3 3 0 0 0 18 Roby 2-3 0-0 1-1 1 1 2 3 5 0 1 1 0 9		28											
20	Kelsey Marshall	g	6-13	4-7	3-3	0	3	3	4	19	1	1	0	0	27
01	Moulayna Johnson Sid		1-3	0-0	0-0	0	4	4	4	2	0	2	0	1	28
14	Nyayongah Gony		1-4	1-4	1-2	0	1	1	1	4	0	1	0	0	13
21	Brianna Jackson		1-1	0-0	0-0	0	0	0	2	2	0	0	0	1	3
25	Karla Erjavec		1-3	1-2	0-0	0	1	1	1		3	0	0	0	18
44	Sydnee Roby		2-3	0-0	1-1	1	1	2	3	5	0	1	1	0	9
	Team					0	0	0							
	Totals		28-59	8-18	12-18	12	20	32	23	76	11	14	1	6	200
1st	3FG %: 1-1 100.0%	3-6	50.0%	2-6	33.3%	4th:	2-5	40	0.0%	Game	8-1	18 4	14.4%		ebounds

#### Louisville 79 • 15-0,8-0 ACC

			Total	3-Ptr		Rel	ooun	ds							
##	Player		FG-FGA	FG-FGA	FT-FTA	Off	Def	Tot	PF	TP	Α	TO	Blk	Stl	Min
44	Olivia Cochran	f	3-3	0-0	1-1	0	2	2	3	7	0	2	0	0	14
01	Dana Evans	g	5-15	2-9	8-8	0	6	6	1	20	5	2	0	0	37
04	Elizabeth Balogun	g	5-7	4-5	0-0	2	3	5	4	14	4	0	0	0	28
05	Mykasa Robinson	g	0-0	0-0	0-2	2	0	2	3	0	2	2	0	0	24
10	Hailey Van Lith	g	3-9	2-8	1-2	1	4	5	3	9	4	3	0	2	28
02	Ahlana Smith		0-1	0-1	0-0	0	0	0	2	0	0	0	0	0	5
11	Norika Konno		0-2	0-2	0-0	0	0	0	0	0	0	1	0	0	11
14	Kianna Smith		2-8	2-5	2-2	1	4	5	2	8	0	2	0	1	27
22	Elizabeth Dixon		6-7	0-0	9-12	5	4	9	4	21	0	0	0	1	26
	Team					0	0	0				1			
	Totals		24-52	10-30	21-27	11	23	34	22	79	15	13	0	4	200
1st	- FG %: 9-18 50.0%	2nd: 8-15	53.3%	3rd: 4-7	57.1%	4th:			5.0%	Gam	e: 24-		46.2%		Deadball
	3FG %: 3-9 33.3%	4-9	44.4%	3-6	50.0%		0-6		0.0%		10-		33.3%	R	lebounds

Officials: Karen Preato,Thomas Danaher,Carla Fountain Technical fouls: Miami (FL)-None. Louisville-None. Attendance: 2563 2020-21 Women's Basketball. Round: 0. Louisville vs Miami (FL). Played at KFC

Score by periods	1st	2nd	3rd	4th	Total	1	In	Off	2nd	Fast
Miami (FL)	13	23	20	20	76	Points	Paint	T/0 14	Chance	Brea
Louisville	22	22	21	14	79	Miami LOU	30 26	14	20 13	2

Last FG - Miami 4th-00:00, LOU 4th-03:26. Largest lead - Miami None, LOU by 16 3rd-04:03. Miami led for 00:00. LOU led for 39:29. Game was tied for 00:31.

Score tied - 1 time. Lead changed - 0 times.



Official Basketball Box Score -- Game Totals -- Final Statistics

# North Carolina vs Louisville 01/28/21 8:00 pm at Louisville, KY



No	rth Carolina 68 • 8-6,3	-6	ACC												
			Total	3-Ptr		Reb	our	nds .							
##	Player		FG-FGA	FG-FGA	FT-FTA	Off	Def	Tot	PF	TP	Α	TO	Blk	Stl	Min
21	Malu Tshitenge	f	1-2	0-0	0-0	1	1	2	0	2	0	1	0	0	19
44	Janelle Bailey	С	5-9	0-0	1-2	0	7	7	5	11	2	4	0	0	27
01	Alyssa Ustby	g	3-8	0-1	2-2	1	9	10	3	8	4	1	0	1	37
05	Stephanie Watts	g	4-8	1-3	1-1	2	3	5	1	10	1	1	1	0	24
25	Deja Kelly	g	1-6	0-0	2-3	0	3	3	1	4	2	2	0	0	35
02	Petra HolesÃ-nskÃi		10-17	5-10	1-2	0	1	1	2	26	0	0	0	0	28
03	Kennedy Todd-Willia		1-3	0-0	2-2	1	1	2	0	4	1	1	0	1	16
11	Ariel Young		0-0	0-0	0-0	0	0	0	0	0	0	0	0	0	2
31	Anya Poole		1-5	0-0	1-2	1	1	2	1	3	0	0	1	0	12
	Team					2	1	3							
	Totals		26-58	6-14	10-14	8	27	35	13	68	10	10	2	2	200

1st - FG %: 6-13 46.2% 2nd: 5-15 33.3% 3rd: 6-13 46.2% 4th: 9-17 52.9% Game: 26-58 44.8% Deadball 3FG %: 2-3 66.7% 1-6 16.7% 1-2 50.0% 2-3 66.7% 6-14 42.9% Rebounds FT %: 2-2 100.0% 3-4 75.0% 3-3 100.0% 2-5 40.0% 10-14 71.4% 7

#### Louisville 79 • 16-0,9-0 ACC

				Total	3-Ptr		Rel	oour	ıds							
##	Player			FG-FGA	FG-FGA	FT-FTA	Off	Def	Tot	PF	TP	Α	TO	Blk	Stl	Min
22	Elizabeth Dixon		f	5-10	0-0	3-3	2	2	4	2	13	1	1	1	1	28
44	Olivia Cochran		f	7-10	1-2	2-3	1	6	7	3	17	2	0	2	1	30
01	Dana Evans		g	5-13	3-6	0-0	0	5	5	3	13	2	3	0	0	36
04	Elizabeth Balogun		g	3-6	2-3	2-2	2	5	7	2	10	5	0	0	0	26
10	Hailey Van Lith		g	4-11	3-8	0-0	0	2	2	2	11	4	0	0	0	31
02	Ahlana Smith			0-1	0-0	0-0	0	0	0	0	0	1	0	0	0	3
05	Mykasa Robinson			0-1	0-0	0-0	0	3	3	1	0	1	0	0	1	13
11	Norika Konno			1-2	0-1	0-0	0	1	1	2	2	0	0	0	0	7
13	Merissah Russell			0-0	0-0	0-0	0	0	0	0	0	0	0	0	0	1
14	Kianna Smith			5-10	3-6	0-0	3	1	4	0	13	0	2	1	1	25
	Team						0	1	1							
	Totals			30-64	12-26	7-8	8	26	34	15	79	16	6	4	4	200
1st	- FG %: 12-18 66.7% 3FG %: 4-7 57.1%	2nd: 9-:	7	47.4% 57.1%	3rd: 6-14 3-9	42.9% 33.3%	4th:	3-1	3	3.1%	Gam	e: 30-	26	46.9% 46.2%		Deadball

Officials: Ashley Gloss,Rod Creech,Jules Gallien Technical fouls: North Carolina-None. Louisville-None. Attendance: 2748 2020-21 Women's Basketball. Round: 0. Louisville vs North Carolina. Played at

Score by periods	1st	2nd	3rd	4th	Total		In	Off	2nd	Fast	
North Carolina	16	14	16	22	68	Points	Paint 36	T/O	Chance	Break	Benc
Louisville	30	25	16	8	79	UNC LOU	28	18	11	2	15

Last FG - UNC 4th-01:56, LOU 4th-00:51. Largest lead - UNC None, LOU by 32 3rd-02:52. UNC led for 00:00. LOU led for 39:30. Game was tied for 00:30.

#### Official Basketball Box Score -- Game Totals -- Final Statistics NC State vs Louisville 02/01/21 7:00 pm at Louisville, KY

#### NC State 74 • 12-1,7-1 ACC

	•		Total	3-Ptr		Reb	our	ıds							
##	Player		FG-FGA	FG-FGA	FT-FTA	Off	Def	Tot	PF	TP	Α	TO	Blk	Stl	Min
25	Kayla Jones	f	2-10	0-3	1-1	4	9	13	2	5	4	3	0	3	35
33	Elissa Cunane	с	7-9	1-1	1-1	1	5	6	1	16	2	2	0	0	30
02	Raina Perez	g	6-12	3-7	0-0	1	2	3	0	15	3	2	0	1	35
03	Kai Crutchfield	g	1-4	0-2	2-2	0	3	3	2	4	1	0	0	0	29
11	Jakia Brown-Turner	g	7-17	2-7	0-0	0	1	1	3	16	3	2	0	0	38
05	Jada Boyd		4-9	0-0	8-8	1	8	9	3	16	0	4	0	2	23
41	Camille Hobby		1-3	0-1	0-0	3	1	4	2	2	1	0	0	0	10
	Team					3	2	5							
	Totals		28-64	6-21	12-12	13	31	44	13	74	14	13	0	6	200
1st	- FG %: 8-18 44.4% 2 3FG %: 2-8 25.0% FT %: 0-0 0.0%	nd: 4-17 1-5 2-2	23.5% 20.0% 100.0%	3rd: 8-16 1-4 3-3	50.0% 25.0% 100.0%	4th:	8-1 2-4 7-7	50	1.5% 0.0% 0.0%	Game	e: 28- 6-: 12-	21 2	43.8% 28.6% 00.0%	R	Deadball ebounds 0

#### Louisville 60 • 16-1,9-1 ACC

			Total	3-Ptr		Rel	bour	ıds							
##	Player		FG-FGA	FG-FGA	FT-FTA	Off	Def	Tot	PF	TP	Α	TO	Blk	Stl	Min
22	Elizabeth Dixon	f	1-4	0-0	0-0	1	6	7	1	2	0	0	4	0	26
44	Olivia Cochran	f	4-7	0-0	0-0	2	7	9	3	8	0	5	2	0	33
01	Dana Evans	g	10-22	5-8	4-4	0	2	2	1	29	1	3	0	2	40
10	Hailey Van Lith	g	3-10	0-2	0-0	2	2	4	2	6	1	2	0	0	34
14	Kianna Smith	g	3-11	2-6	0-0	0	2	2	2	8	1	1	0	0	30
04	Elizabeth Balogun		2-5	1-3	2-4	1	2	3	2	7	1	2	2	2	23
05	Mykasa Robinson		0-1	0-0	0-0	0	1	1	2	0	2	0	0	4	10
11	Norika Konno		0-0	0-0	0-0	0	0	0	0	0	0	0	0	0	4
	Team					0	1	1							
	Totals		23-60	8-19	6-8	6	23	29	13	60	6	13	8	8	200
1	st - FG %: 8-16 50.0% 3FG %: 2-5 40.0% FT %: 0-0 0.0%	2nd: 3-13 1-5 0-0	23.1% 20.0% 0.0%	3rd: 7-16 2-3 3-4	43.8% 66.7% 75.0%	4th	5-1 3-6 3-4	5	3.3% 0.0% 5.0%	Game	2: 23- 8- 6-	19	38.3% 42.1% 75.0%		Deadbal ebound 2

Officials: Karen Preato,Denise Brooks,Dee Kantner Technical fouls: NC State-None. Louisville-None. Attendance: 2999 2020-21 Women's Basketball. Round: 0. Louisville vs NC State. Played at KFC Yu

Score by periods	1st	2nd	3rd	4th	Total
NC State	18	11	20	25	74
Louisville	18	7	19	16	60

Last FG - NCST 4th-00:41, LOU 4th-01:23. Largest lead - NCST by 18 4th-04:19, LOU by 4 1st-04:11. NCST led for 32:23. LOU led for 03:38. Game was tied for 03:59.

Score tied - 4 times. Lead changed - 5 times.

Official Basketball Box Score -- Game Totals -- Final Statistics

			Total	3-Ptr		Rel	ooun	nds							
##	Player		FG-FGA	FG-FGA	FT-FTA	Off	Def	Tot	PF	TP	Α	TO	Blk	Stl	Min
22	Elizabeth Dixon	f	5-6	0-0	1-2	4	2	6	3	11	1	3	1	0	25
01	Dana Evans	g	8-19	3-8	4-4	1	3	4	0	23	5	0	0	3	32
05	Mykasa Robinson	g	1-4	0-0	0-0	2	6	8	2	2	2	1	1	0	35
10	Hailey Van Lith	g	6-12	2-6	1-1	1	2	3	3	15	3	5	0	0	28
14	Kianna Smith	g	6-9	2-4	0-1	0	2	2	0	14	1	2	0	1	23
00	Ramani Parker		2-3	0-0	3-3	3	2	5	3	7	0	2	0	0	10
02	Ahlana Smith		4-5	1-2	0-0	0	0	0	1	9	0	0	0	1	14
03	Malea Williams		0-0	0-0	0-0	0	0	0	0	0	0	0	0	0	0+
11	Norika Konno		3-4	2-3	2-2	4	3	7	2	10	3	1	0	0	21
13	Merissah Russell		2-3	0-0	2-3	1	4	5	1	6	0	0	0	0	12
	Team					1	2	3							
	Totals		37-65	10-23	13-16	17	26	43	15	97	15	14	2	5	200
1s	t - FG %: 10-16 62.5% 3FG %: 4-8 50.0% FT %: 5-6 83.3%	2nd: 9-19 2-3 1-2	47.4% 66.7% 50.0%	3rd: 8-13 2-6 4-5	61.5% 33.3% 80.0%	4th:	10-1 2-6 3-3	3	3.3% 0.0%	Gam	e: 37- 10- 13-	23	56.9% 43.5% 81.3%		Deadball ebound: 0

#### Boston College 68 • 5-8,1-8 ACC

Louisville vs Boston College 02/04/21 8:00 pm at Boston, MA

Louisville 97 • 17-1,10-1 ACC

				Total	3-Ptr		Reb	oun	ds							
##	Player			FG-FGA	FG-FGA	FT-FTA	Off	Def	Tot	PF	TP	Α	TO	Blk	Stl	Min
12	Ally VanTimmerer	า	f	3-6	1-2	0-0	1	4	5	4	7	0	4	1	1	21
13	Taylor Soule		f	9-16	0-0	2-5	4	0	4	3	20	1	1	0	1	28
01	Cameron Swartz		g	3-6	1-3	1-1	1	2	3	3	8	0	2	1	1	22
10	Makayla Dickens		g	6-11	5-6	0-0	1	1	2	3	17	0	2	0	0	28
14	Marnelle Garraud		g	2-8	1-5	2-2	0	2	2	2	7	6	3	1	1	38
03	Jaelyn Batts			3-8	0-0	0-0	3	1	4	4	6	0	0	0	1	22
24	Allie Palmieri			1-7	1-2	0-0	0	2	2	1	3	0	1	0	2	24
32	Clara Ford			0-1	0-0	0-0	2	1	3	1	0	3	2	0	0	17
	Team						1	1	2				1			
	Totals			27-63	9-18	5-8	13	14	27	21	68	10	16	3	7	200
1st	- FG %: 10-15 66.7% 3FG %: 5-8 62.5% FT %: 0-0 0.0%	2nd:	5-14 3-5 0-0	35.7% 60.0% 0.0%	3rd: 6-20 1-3 3-6	30.0% 33.3% 50.0%	4th:	6-14 0-2 2-2	. (	2.9%	Game	e: 27- 9-: 5-	18	42.9% 50.0% 52.5%		Deadball tebounds

Officials: Meadow Overstreet,Thomas Danaher,Edward Sidlasky Technical fouls: Louisville-None. Boston College-None. Attendance: 2020-21 Women's Basketball. Round: 0. Boston College vs Louisville. Played at

Score by periods	1st	2nd	3rd	4th	Total		In	Off	2nd	Fast
Louisville	29	21	22	25	97	Points	Paint 50	T/O	Chance	Brea
Boston College	25	13	16	14	68	LOU BC	32	15	10	8

Last FG - LOU 4th-00:11, BC 4th-03:47. Largest lead - LOU by 29 4th-00:11, BC by 3 1st-09:34. LOU led for 38:27, BC led for 00:14, Game was tied for 01:13.

Score tied - 2 times. Lead changed - 1 time

### Official Basketball Box Score -- Game Totals -- Final Statistics Notre Dame vs Louisville 02/07/21 2:00 pm at Louisville, KY

#### Notre Dame 65 • 8-8,6-6 ACC

			Total	3-Ptr		Reb	oun	ds .							
##	Player		FG-FGA	FG-FGA	FT-FTA	Off [	Def	Tot	PF	TP	Α	TO	Blk	Stl	Min
34	Maddy Westbeld	f	4-14	1-3	1-2	1	7	8	3	10	0	1	0	1	25
30	Mikayla Vaughn	С	4-8	0-0	2-2	3	5	8	2	10	1	0	2	2	22
01	Dara Mabrey	g	3-9	2-6	0-0	0	2	2	1	8	3	6	0	2	38
12	Abby Prohaska	g	0-1	0-1	0-0	0	0	0	1	0	1	2	0	0	8
21	Anaya Peoples	g	4-9	0-0	0-0	1	5	6	2	8	3	0	1	0	34
20	Olivia Miles		5-8	0-2	0-0	0	2	2	3	10	0	1	0	1	14
24	Destinee Walker		2-5	1-3	4-4	1	1	2	4	9	1	1	0	0	26
33	Sam Brunelle		4-12	2-5	0-0	2	7	9	0	10	5	2	1	1	33
	Team					3	1	4							
	Totals		26-66	6-20	7-8	11	30	41	16	65	14	13	4	7	200
1st	t - FG %: 7-16 43.8% 3FG %: 2-6 33.3% FT %: 1-2 50.0%	2nd: 7-17 1-5 2-2	41.2% 20.0% 100.0%	3rd: 7-17 2-5 0-0	41.2% 40.0% 0.0%	4th:	5-16 1-4 4-4	25	1.3% 5.0% 0.0%	Game	26- 6- 7-	20 3	39.4% 30.0% 37.5%	R	Deadball ebounds 1

#### Louisville 71 • 18-1,11-1 ACC

			Total	3-Ptr		Rel	ooun	ds							
##	Player		FG-FGA	FG-FGA	FT-FTA	Off	Def	Tot	PF	TP	Α	TO	Blk	Stl	Min
22	Elizabeth Dixon	f	2-7	0-0	0-1	3	3	6	1	4	0	0	1	0	21
01	Dana Evans	g	9-21	4-11	5-6	0	3	3	3	27	5	3	0	0	38
05	Mykasa Robinson	g	2-4	0-0	1-2	2	6	8	2	5	4	0	1	2	32
10	Hailey Van Lith	g	1-6	0-2	1-2	1	2	3	1	3	1	2	0	1	19
14	Kianna Smith	g	6-13	4-8	0-0	1	3	4	2	16	1	1	2	5	31
04	Elizabeth Balogun		5-10	1-4	1-1	1	1	2	0	12	0	4	3	0	26
11	Norika Konno		1-2	0-1	0-0	1	1	2	0	2	1	0	0	1	12
44	Olivia Cochran		1-5	0-0	0-0	2	9	11	1	2	0	2	1	0	21
	Team					1	1	2							
	Totals		27-68	9-26	8-12	12	29	41	10	71	12	12	8	9	200
1st	- FG %: 8-21 38.1% 3FG %: 3-9 33.3%	2nd: 9-18 1-3	50.0% 33.3%	3rd: 6-15 2-6	40.0% 33.3%	4th	4-1- 3-8		8.6% 7.5%	Gam	e: 27- 9-2		39.7% 34.6%		Deadbal ebound
	FT %: 2-3 66.7%	2-2	100.0%	2-4	50.0%		2-3	6	5.7%		8-:	12	66.7%		3

Officials: Katie Lukanich, Maj Forsberg, Eric Brewton

Technical fouls: Notre Dame-None. Louisville-None. Attendance: 2912

2020-21 Women's Basketball, Round: 0, Louisville vs Notre Dame, Played at KFC

Score by periods	1st	2nd	3rd	4th	Total		In	Off	2nd	Fast	
Notre Dame	17	17	16	15	65	Points	Paint	T/0	Chance	Break	Bench
Louisville	21	21	16	13	71	ND LOU	36 30	12 11	4	10	29 16

Last FG - ND 4th-01:41, LOU 4th-00:57. Largest lead - ND by 5 1st-02:10, LOU by 11 3rd-08:44. ND led for 02:51. LOU led for 36:35. Game was tied for 00:34.

Score tied - 1 time. Lead changed - 5 times.

#### Official Basketball Box Score -- Game Totals -- Final Statistics Georgia Tech vs Louisville 02/11/21 7:00 pm at Louisville, KY

#### Goorgia Toch 70 a 11-E 0-4 ACC

Ge	eorgia rech 70 • 11	5,9-4	ACC												
			Total	3-Ptr		Reb	oun	ds .							
##	Player		FG-FGA	FG-FGA	FT-FTA	Off	Def	Tot	PF	TP	Α	TO	Blk	Stl	Min
13	Lorela Cubaj	f	2-6	0-0	0-0	2	2	4	1	4	0	1	0	0	17
20	Nerea Hermosa	с	5-8	0-0	3-4	4	2	6	1	13	1	1	0	0	32
00	Loyal McQueen	g	4-6	4-5	2-6	0	0	0	3	14	6	4	0	0	32
31	Lotta-Maj Lahtinen	g	2-7	1-2	1-2	0	1	1	3	6	5	4	1	1	33
41	Kierra Fletcher	g	5-11	1-1	8-8	0	8	8	3	19	3	3	0	1	40
04	Anaya Boyd		4-10	0-4	0-0	1	4	5	3	8	2	0	0	2	23
15	Avyonce Carter		0-3	0-0	0-0	1	1	2	1	0	0	0	0	0	4
24	Eylia Love		3-9	0-1	0-1	1	2	3	1	6	1	1	0	0	19
	Team					1	4	5							
	Totals		25-60	6-13	14-21	10	24	34	16	70	18	14	1	4	200
1st	t - FG %: 7-16 43.8% 2 3FG %: 3-4 75.0% FT %: 3-4 75.0%	nd: 4-17 0-3 0-0	23.5% 0.0% 0.0%	3rd: 8-15 2-3 5-6	53.3% 66.7% 83.3%	4th:	6-12 1-3 6-11	3:	0.0% 3.3% 4.5%	Game	25- 6- 14-	13	41.7% 46.2% 56.7%		Deadball Sebounds 4

#### Louisville 85 • 19-1.12-1 ACC

			Total	3-Ptr		Reb	oun	ds							
##	Player		FG-FGA	FG-FGA	FT-FTA	Off	Def	Tot	PF	TP	Α	TO	Blk	Stl	Min
22	Elizabeth Dixon	f	4-9	0-0	5-5	3	6	9	2	13	1	1	3	0	26
01	Dana Evans	g	8-19	1-4	8-8	0	4	4	1	25	7	0	0	1	39
05	Mykasa Robinson	g	0-2	0-0	0-0	1	6	7	4	0	2	1	0	0	19
10	Hailey Van Lith	g	1-4	1-2	1-2	2	3	5	1	4	0	4	0	1	26
14	Kianna Smith	g	9-13	3-6	0-0	1	2	3	5	21	5	0	0	3	38
02	Ahlana Smith		0-0	0-0	0-0	0	0	0	0	0	0	1	0	0	1
04	Elizabeth Balogun		4-6	1-2	0-0	0	2	2	3	9	2	1	2	2	28
11	Norika Konno		0-1	0-0	0-0	0	0	0	0	0	0	0	0	0	1
13	Merissah Russell		0-0	0-0	0-0	0	1	1	0	0	0	0	0	0	0+
44	Olivia Cochran		6-11	0-0	1-1	2	4	6	2	13	0	1	1	0	22
	Team					0	0	0							
	Totals		32-65	6-14	15-16	9	28	37	18	85	17	9	6	7	200
1:	st - FG %: 7-16 43.8% 3FG %: 1-3 33.3% FT %: 4-4 100.0%	2nd: 7-15 2-6 1-2	46.7% 33.3% 50.0%	3rd: 10-18 3-5 1-1	55.6% 60.0% 100.0%	4th:	8-10 0-0 9-9		0.0% 0.0% 0.0%	Gam	e: 32- 6-: 15-	14	49.2% 42.9% 93.8%	R	Deadball Sebounds 1

Officials: Krystle Apellaniz,Mark Resch,Edward Sidlasky Technical fouls: Georgia Tech-Kierra Fletcher. Louisville-Mykasa Robinson. Attendance: 2914 2020-21 Women's Basketball. Round: 0. Georgia Tech vs Louisville. Played at KF

Score by periods	1st	2nd	3rd	4th	lotai	
Georgia Tech	20	8	23	19	70	Points GT
Louisville	19	17	24	25	85	LOU

Last FG - GT 4th-01:04, LOU 4th-00:11. Largest lead - GT by 7 1st-01:48, LOU by 16 3rd-05:59. GT led for 06:40. LOU led for 30:04. Game was tied for 03:16.

Score tied - 5 times. Lead changed - 4 times



Official Basketball Box Score -- Game Totals -- Final Statistics

# Louisville vs Pittsburgh 02/18/21 8:00 pm at Pittsburgh, PA



#### Louisville 82 • 20-1,13-1 ACC

			Total	3-Ptr		Reb	oun	ds							
##	Player		FG-FGA	FG-FGA	FT-FTA	Off	Def	Tot	PF	TP	Α	TO	Blk	Stl	Min
22	Elizabeth Dixon	f	6-8	0-0	0-1	2	3	5	3	12	2	3	1	1	20
01	Dana Evans	g	11-20	3-5	4-4	0	0	0	1	29	2	0	0	2	33
05	Mykasa Robinson	g	2-3	0-0	2-3	3	6	9	3	6	5	0	0	5	27
10	Hailey Van Lith	g	5-9	0-1	3-3	0	6	6	1	13	4	2	1	0	33
14	Kianna Smith	g	2-8	0-5	0-0	1	4	5	1	4	3	2	0	0	23
00	Ramani Parker		0-0	0-0	2-2	1	1	2	0	2	0	0	1	0	4
02	Ahlana Smith		0-0	0-0	0-0	1	1	2	1	0	1	0	1	0	8
03	Malea Williams		0-0	0-0	0-0	0	0	0	0	0	0	0	0	0	1
04	Elizabeth Balogun		4-9	0-2	2-2	3	2	5	1	10	0	3	3	0	24
11	Norika Konno		1-3	0-2	0-0	0	0	0	1	2	0	1	0	0	12
13	Merissah Russell		0-0	0-0	0-0	0	0	0	0	0	1	0	0	0	3
44	Olivia Cochran		2-5	0-1	0-0	2	3	5	4	4	0	0	0	1	12
	Team					1	4	5							
	Totals		33-65	3-16	13-15	14	30	44	16	82	18	11	7	9	200
1st	t - FG %: 8-17 47.1% 3FG %: 0-4 0.0% FT %: 1-3 33.3%	2nd: 5-13 0-3 6-6	38.5% 0.0% 100.0%	3rd: 11-18 1-3 5-5	3 61.1% 33.3% 100.0%	4th:	9-17 2-6 1-1	3	2.9% 3.3% 0.0%	Gam	e: 33- 3-: 13-	16	50.8% 18.8% 36.7%		Deadball ebounds 1

#### Pittsburgh 58 • 5-10,3-9 ACC

			Total	3-Ptr		Rel	oour	ıds							
##	Player		FG-FGA	FG-FGA	FT-FTA	Off	Def	Tot	PF	TP	Α	TO	Blk	Stl	Min
23	Rita Igbokwe	f	1-4	0-0	1-2	4	3	7	3	3	1	3	1	0	15
01	Dayshanette Harris	g	1-1	0-0	0-0	0	0	0	0	2	0	0	0	0	3
05	Amber Brown	g	0-7	0-0	0-2	3	2	5	0	0	1	0	0	1	18
12	Gabbie Green	g	7-12	5-8	1-2	0	0	0	1	20	1	2	0	1	30
20	Jayla Everett	g	5-11	2-4	2-4	0	1	1	2	14	5	4	1	0	35
00	Sandrine Clesca		0-0	0-0	0-0	0	1	1	0	0	2	1	0	0	7
02	Liatu King		3-9	0-0	0-0	2	4	6	3	6	1	2	0	0	22
03	Taisha Exanor		0-3	0-2	0-0	1	0	1	1	0	1	0	0	1	4
04	Emy Hayford		0-5	0-0	2-2	0	1	1	1	2	5	5	0	0	23
13	Tracey Hueston		1-3	0-0	1-2	1	0	1	0	3	0	0	0	0	6
14	Cynthia Ezeja		2-4	0-0	1-3	4	2	6	4	5	0	0	2	0	19
31	Destiny Strother		1-7	1-5	0-0	0	2	2	0	3	0	1	0	0	18
	Team					6	3	9				2			
	Totals		21-66	8-19	8-17	21	19	40	15	58	17	20	4	3	200
1st	3FG %: 1-5 20.0%	6-19 3-6	31.6% 50.0%	3rd: 4-12 2-4	33.3% 50.0%	4th	2-4	5	0.0%	Gam	e: 21- 8-	19	31.8% 42.1%	R	Deadbal ebound
	FT %: 0-2 0.0%	3-4	75.0%	3-6	50.0%		2-5	41	0.0%		8-:	17 4	47.1%		2

Home games-Avg/Game Neutral site-Avg/Game

Officials: Talisa Green,Carla Fountain,Mark Hardcastle Technical fouls: Louisville-None. Pittsburgh-None. Attendance: 500 2020-21 Women's Basketball. Round: 0. Louisville vs Pittsburgh. Played at Pete

OVERALL

Score by periods	1st	2nd	3rd	4th	Total
Louisville	17	16	28	21	82
Pittsburgh	9	18	13	18	58

In Off 2nd Fast Paint T/O Chance Break Bench 46 21 14 16 18 22 6 8 4 19 Points

NEUTRAL

Last FG - LOU 4th-01:01, PITT 4th-00:10.

RECORD:

Score tied - 1 time.

#### THE STAT CREW SYSTEM Louisville Combined Team Statistics (as of Feb 11, 2021) Home games

HOME

AWAY

ALL GAMES					ERA	LL		IOME			WAY			NEU		1L	_					
			_			13-1			13-1			0-0				-0						
	CONFE			-		8-1			8-1			0-0				-0						
	NON-C	ONFE	RENC	E		5-0			5-0			0-0			0	-0						
					Total		3-Poi	nt	F-Thro	M.		Rebou	inds									
##	Player	qp-qs	min	avq		fa%	3fg-fga	3fq%	ft-fta	ft%	off	def	tot	avq	pf	da	а	to	blk	stl	pts	avq
01	Dana Evans	14-14			100-219	.457	43-96	.448	44-47	.936	1	40	41	2.9	26	0	62	28			287	20.5
14	Kianna Smith	13-8			62-132	.470		.432		.833	14	38	52	4.0	28	1	27	10			166	12.8
44	Olivia Cochran	14-11			63-101	.624	1-3	.333	27-38	.711	23	63	86	6.1	26	0	8	27	16	8	154	11.0
10	Hailey Van Lith	14-14			49-126	.389	23-66	.348	21-26	.808	21	58	79	5.6	28	0	26	20			142	10.1
22	Elizabeth Dixon	14-14		20.0		.557	0-0	.000	28-33	.848	39	58	97	6.9	21	0	6	5	18	6	126	9.0
					43-91	.473	19-51	.373	11-17		18		56			0	36	20				8.3
04	Elizabeth Balogun	14-10								.647		38		4.0	30						116	
11	Norika Konno	14-0		12.1	15-36	.417	3-14	.214	7-8	.875	7	11	18	1.3	12	0	18	11	1	5	40	2.9
00	Ramani Parker	8-0	42		10-12	.833	0-0	.000	2-5	.400	3	11	14	1.8	7	0	0	3	2	0	22	2.8
02	Ahlana Smith	11-2	118	10.7	11-31	.355	4-15	.267	4-8	.500	4	8	12	1.1	9	0	10	9	3	7	30	2.7
31	Nyah Green	2-0	25	12.5	2-10	.200	1-5	.200	0-0	.000	3	2	5	2.5	4	0	0	0	0	0	5	2.5
13	Merissah Russell	10-0	72	7.2	10-25	.400	0-4	.000	5-7	.714	8	18	26	2.6	12	0	3	7	0	2	25	2.5
03	Malea Williams	3-0	13	4.3	2-5	.400	1-2	.500	2-2	1.000	0	5	5	1.7	0	0	0	- 1	1	0	7	2.3
05	Mykasa Robinson	14-6	251	17.9	8-22	.364	0-1	.000	1-4	.250	14	33	47	3.4	23	0	32	12	1	13	17	1.2
	Team										5	11	16					4				
Т	Total	14	2800		424-898	.472	127-331	.384	162-207	.783	160	394	554	39.6	226	1	228	157	74	106	1137	81.2
	Opponents	14	2800		323-826	.391	71-243	.292	157-213	.737	137	334	471	33.6	221	2	158	211	22	71	874	62.4
SC	AM STATISTICS CORING		1	.OU 137	OF 87	74		_	Date 11/29/20		ppone ASTE		ſ.				W		Scor 101-	58	2	Att. 614
	oints per game			31.2	62	.4			12/06/20	U	T MAF	RTIN					W		85-6		2	709
	coring margin			18.8		-			01/01/21		ORTH						W		74-6			0
	ELD GOALS-ATT		424-	898 472	323-82				01/02/21		ELLAF		1				W		97-4			718
	ield goal pct POINT FG-ATT		127-		71-24				01/05/21		TMAF						W		96-6			754
	-point FG pct			384	.29			:	01/10/21		LEMS			_			W		70-4 89-7			734 604
	pt FG made per game			9.1		.1		:	01/14/21 01/17/21		osto Loric			E			W		84-5			804
	EE THROWS-ATT		162-		157-21				01/21/21		YRAC						W		67-5			643
F	ree throw pct			783	.73	37			01/26/21		IIAMI (						W		79-7			653
F	-Throws made per game		1	11.6	11	.2			01/28/21		ORTH		OI INA	4			w		79-6			748
RE	BOUNDS			554	47				02/01/21		C STA						i.		60-7			989
	ebounds per game			39.6	33	.6			02/07/21	N	OTRE	DAM	E				W		71-6	i5	2	912
	ebounding margin			+5.9		-			02/11/21	G	EORG	SIA TE	CH				W		85-7	0	2	914
	SISTS			228	15																	
	ssists per game			16.3	11			* =	Conferen	ice gar	ne											
	IRNOVERS			157 11.2	21 15																	
	urnovers per game urnover margin			11.2 +3.9	15	.1																
	ssist/turnover ratio		1	1.5	0	.7																
	FALS			106		71																
	teals per game			7.6		.1																
	OCKS			74		22																
	locks per game			5.3		.6																
	TENDANCE		35	796		0																
	lome games-Avg/Game		14-2	557		-0																
N.	lauteal aita Aua/Cama				0	Λ.																

Official Basketball Box Score -- Game Totals -- Final Statistics 02/21/21 2:00 pm at Tallahassee, FL

#### Louisville 59 • 20-2,13-2 ACC

			Total	3-Ptr		Reb	oun	ds							
##	Player		FG-FGA	FG-FGA	FT-FTA	Off I	Def	Tot	PF	TP	Α	TO	Blk	StI	Min
44	Olivia Cochran	f	6-10	0-0	0-2	3	6	9	2	12	1	1	0	0	19
01	Dana Evans	g	5-21	1-9	2-2	1	1	2	2	13	5	2	0	1	38
05	Mykasa Robinson	g	1-2	0-0	1-2	2	3	5	4	3	0	3	0	1	26
10	Hailey Van Lith	g	1-7	0-1	3-6	3	5	8	4	5	2	1	0	2	22
14	Kianna Smith	g	3-9	2-6	2-2	1	3	4	4	10	3	1	0	0	35
02	Ahlana Smith		0-0	0-0	0-0	0	0	0	0	0	0	0	0	0	2
03	Malea Williams		0-0	0-0	0-0	0	0	0	1	0	0	0	0	0	1
04	Elizabeth Balogun		2-6	0-4	4-4	2	2	4	3	8	2	1	0	1	26
11	Norika Konno		0-0	0-0	0-0	0	2	2	2	0	0	1	0	0	7
22	Elizabeth Dixon		3-5	0-0	2-4	1	4	5	4	8	0	1	4	0	24
	Team					1	1	2							
	Totals		21-60	3-20	14-22	14	27	41	26	59	13	11	4	5	200
1st	- FG %: 8-17 47.1% 3FG %: 1-6 16.7% FT %: 0-2 0.0%	2nd: 2-10 1-3 4-8	20.0% 33.3% 50.0%	3rd: 7-14 1-2 2-2	50.0% 50.0% 100.0%	4th:	4-19 0-9 8-10		1.1% 0.0% 0.0%	Game	e: 21- 3- 14-	20	35.0% 15.0% 63.6%		Deadball ebounds 5

#### Florida St. 68 • 9-6,8-6 ACC

		Total					ds							
##	Player	FG-FGA	FG-FGA	FT-FTA	Off	Def	Tot	PF	TP	Α	TO	Blk	Stl	Min
32	Valencia Myers f	3-9	0-0	3-5	5	2	7	5	9	0	0	1	0	26
00	Bianca Jackson g	1-8	0-0	5-6	0	2	2	2	7	1	2	0	0	27
02	Sammie Puisis g	0-5	0-4	0-0	1	2	3	2	0	2	0	0	1	29
10	Kourtney Weber g	6-11	2-5	0-2	4	1	5	2	14	0	2	1	1	32
24	Morgan Jones g	7-13	0-0	12-15	3	7	10	3	26	2	3	2	1	29
01	River Baldwin	1-3	0-0	1-2	2	3	5	3	3	1	2	0	1	14
03	Sayawni Lassiter	0-4	0-3	1-2	3	2	5	1	1	1	0	0	1	11
12	Savannah Wilkinson	0-0	0-0	0-0	0	1	1	1	0	0	1	0	1	10
23	Tiana England	1-7	1-1	5-6	0	3	3	2	8	2	1	1	0	22
	Team				1	3	4							
	Totals	19-60	3-13	27-38	19	26	45	21	68	9	11	5	6	200

3rd: 4-20 20.0% 4th: 5-12 41.7% Game: 19-60 31.7% Deadball 0-5 0.0% 1-1 100.0% 3-13 23.1% Rebounds 3-4 75.0% 18-24 75.0% 27-38 71.1% 6.2

Officials: Jeffrey Smith, Tiara Cruse, Denise Brooks Technical fouls: Louisville-None. Florida St.-None.

Attendance: 1258 2020-21 Women's Basketball. Round: 0. Florida St. vs Louisville. Played at Don

Score by periods	1st	2nd	3rd	4th	Total		In	Off	2nd	Fast	
ouisville	17	9	17	16	59	Points	Paint	T/O	Chance	Break	Bench
Florida St.	14	14	11	29	68	LOU FSU	28	8	14	11	16 12

Last FG - LOU 4th-00:20, FSU 4th-01:39. Largest lead - LOU by 7 3rd-05:51, FSU by 9 4th-00:44. LOU led for 22:36. FSU led for 10:33. Game was tied for 06:40.

NEUTRAI

## THE STAT CREW SYSTEM Louisville Combined Team Statistics (as of Feb 21, 2021) Away games

RECORD:						ov	ERA	LL	н	IOME		Α	WAY	,		NEU.	TRA	\L					
ALL GAMES							6-1			0-0			6-1				-0						
		CONFE					5-1			0-0			5-1				-0						
		NON-C	ONF	ERENC	Έ		1-0			0-0			1-0			0	-0						
						Total		3-Poi		F-Thro			Rebou										
#1		Player	gp-gs	min	avg	fg-fga	fg%	3fg-fga	3fg%	ft-fta	ft%	off	def	tot	avg	pf	dq	a	_	blk	stl	pts	avg
0.		Dana Evans	7-7		36.0	58-139	.417	11-44	.250	24-25	.960	4	12	16	2.3	7	0	26	12	1	15	151	21.6
10		Hailey Van Lith	7-7		31.1	30-69	.435	7-21	.333	13-16	.813	10	28	38	5.4	15	0	18	20	2	7	80	11.4
44		Olivia Cochran	6-5		20.0	22-46	.478	0-2	.000	18-22	.818	17	30	47	7.8	17	0	4	7	4	3	62	10.3
14		Cianna Smith	6-5		26.2	19-51	.373	8-29	.276	2-3	.667	2	15	17	2.8	11	1	9	9	1	3	48	8.0
2		Elizabeth Dixon	7-2		19.9	22-39	.564	0-0	.000	5-10	.500	14	18	32	4.6	18	0	3	12	10	3	49	7.0
04		Elizabeth Balogun	6-4		22.8	12-27	.444	2-14	.143	11-11	1.000	9	19	28	4.7	15	1	5	8	11	5	37	6.2
1		Norika Konno	7-0		11.9	11-16	.688	6-10	.600	3-5	.600	8	6	14	2.0	6	0	4	5	2	2	31	4.4
13	3 [	Merissah Russell	5-0	41	8.2	6-9	.667	1-2	.500	4-6	.667	5	5	10	2.0	3	0	2	0	0	2	17	3.4
02	2 /	Ahlana Smith	7-1	68	9.7	9-15	.600	1-4	.250	1-2	.500	2	2	4	0.6	4	0	3	2	1	4	20	2.9
01	0 F	Ramani Parker	4-0	23	5.8	3-6	.500	0-0	.000	5-5	1.000	5	6	11	2.8	5	0	0	5	2	0	11	2.8
0	5 1	Mykasa Robinson	7-4	149	21.3	6-17	.353	0-0	.000	3-6	.500	16	19	35	5.0	18	0	15	7	1	9	15	2.1
0:	3 1	Malea Williams	3-0	2	0.7	0-0	.000	0-0	.000	0-0	.000	0	0	0	0.0	1	0	0	0	0	0	0	0.0
3	1 1	Nyah Green	2-0	11	5.5	0-3	.000	0-1	.000	0-0	.000	1	0	1	0.5	2	0	0	2	0	0	0	0.0
		Геат										8	20	28					1				
-		Гotal	7	1400		198-437	.453	36-127	.283	89-111	.802	101	180		40.1	122	2	89	90	35	53	521	74.4
		Opponents	7	1400		151-424	356	33-111	297	91-142	641	117	146	263	37.6	124	3	74	109	22	38	426	60.9
Т	FΔ	M STATISTICS		1	OU	OF	P			Date	0	nogg	ent							Scor	'ρ		Att.
		RING			521	42			_	11-25-20		South		Misso	uri			W		74-5			475
	Poi	nts per game		7	74.4	60	.9			12/09/20		Duke						w		73-4			0
	Sco	oring margin			13.6		-			01/07/21	at	Virgin	nia Te	ch				W		71-6	7		250
		D GOALS-ATT		198-		151-42				01/24/21	at	Wake	Fore	st				W		65-6	3		0
		ld goal pct			453	.35				02/04/21		Bosto		lege				W		97-6			0
		OINT FG-ATT			127	33-11				02/18/21		Pittsb						W		82-5			500
		oint FG pct			283 5.1	.29			•	02/21/21	at	Floric	la St.					L		59-6	8	1	258
		t FG made per game E THROWS-ATT		89-		91-14																	
		e throw pct			802	.64				Conferer	ice gar	ne											
		hrows made per game			12.7	13																	
		OUNDS			281	26	33																
	Rel	bounds per game			10.1	37	.6																
		bounding margin		+	-2.6		-																
		ISTS			89		74																
		sists per game		1	12.7 90	10 10																	
		NOVERS novers per game			12.9	15																	
		novers per game nover margin			12.9	15	.0																
		sist/turnover ratio		•	1.0	0																	
		ALS			53		.,																
		als per game			7.6		.4																
		CKS			35		22																
	Blo	cks per game			5.0	3	.1																
		ENDANCE			0	248																	
		me games-Avg/Game			0-0	7-35																	
	Ne	utral site-Avg/Game			-	0	-0																
S	cor	e by Periods 1:	st 2r	nd 3re	d 4t	h Totals	š																

## 2020-21 Louisville Cardinals - Photo Roster



Parker
F | 6-4 | R-Fr.
Fresno, Calif.
(Montverde Academy)



**Dana Evans**G | 5-6 | Sr.
Gary, Ind.
(West Side)



Ahlana Smith G | 5-9 | Jr. Charlotte, N.C. (Gulf Coast State)



Malea
Williams
F | 6-4 | Fr.
Georgetown, Ky.
(Scott County)



4 Elizabeth
Balogun
G | 6-1 | Jr.
Chattanooga, Tenn.
(Georgia Tech)



Mykasa Robinson G | 5-7 | Jr. Ashland, Ky. (Ashland Blazer)



Hailey Van Lith

G | 5-7 | Fr.

Wenatchee, Wash.

(Cashmere)



Norika Konno G | 5-10 | So. Sendai, Japan (Seiwa)



Merissah Russell G | 5-11 | Fr. Ottawa, Ontario (Cairine Wilson)



14 Kianna Smith G | 6-0 | R-Jr. Moreno Valley, Calif. (California)



Elizabeth
Dixon
F | 6-5 | Jr.
Memphis, Tenn.
(Georgia Tech)



Cochran
F | 6-3 | Fr.
Columbus, Ga.
(Carver)

# **Coaching Staff**



Jeff Walz Head Coach



**Stephanie Norman** Associate Head Coach



Sam Purcell
Associate Coach



**Jonneshia Pineda**Assistant Coach



**Kate Tucker**Director of Operations

# THE STAT CREW SYSTEM Louisville Combined Team Statistics (as of Feb 21, 2021) Conference games only

RECORD:	OVERALL	HOME	AWAY	NEUTRAL
ALL GAMES	13-2	8-1	5-1	0-0
CONFERENCE	13-2	8-1	5-1	0-0
NON-CONFERENCE	0-0	0-0	0-0	0-0

					Total		3-Poir	nt	F-Thro	W		Rebou	ınds									
##	Player	gp-gs	min	avg	fg-fga	fg%	3fg-fga	3fg%	ft-fta	ft%	off	def	tot	avg	pf	dq	а	to	blk	stl	pts	avg
01	Dana Evans	15-15	536	35.7	115-269	.428	36-99	.364	51-52	.981	4	39	43	2.9	25	0	61	30	0	20	317	21.1
14	Kianna Smith	15-10	427	28.5	63-146	.432	33-85	.388	9-10	.900	10	38	48	3.2	30	2	32	17	6	16	168	11.2
10	Hailey Van Lith	15-15	454	30.3	55-137	.401	24-64	.375	19-25	.760	18	57	75	5.0	31	0	36	35	2	14	153	10.2
44	Olivia Cochran	14-10	313	22.4	58-103	.563	1-3	.333	24-31	.774	25	71	96	6.9	33	0	6	24	15	7	141	10.1
04	Elizabeth Balogun	14-8	345	24.6	42-82	.512	18-47	.383	19-23	.826	18	38	56	4.0	32	1	29	21	20	14	121	8.6
22	Elizabeth Dixon	15-7	323	21.5	53-94	.564	0-0	.000	22-30	.733	39	56	95	6.3	31	0	6	15	23	6	128	8.5
11	Norika Konno	15-0	150	10.0	13-26	.500	5-14	.357	2-2	1.000	7	11	18	1.2	12	0	9	10	0	2	33	2.2
00	Ramani Parker	6-0	22	3.7	4-6	.667	0-0	.000	5-5	1.000	4	5	9	1.5	3	0	0	2	3	0	13	2.2
05	Mykasa Robinson	15-10	311	20.7	12-31	.387	0-0	.000	4-10	.400	21	39	60	4.0	32	0	30	14	2	18	28	1.9
02	Ahlana Smith	12-0	76	6.3	8-16	.500	2-5	.400	0-0	.000	1	3	4	0.3	5	0	4	4	1	1	18	1.5
13	Merissah Russell	9-0	38	4.2	4-6	.667	1-1	1.000	2-3	.667	2	12	14	1.6	5	0	1	2	0	1	11	1.2
03	Malea Williams	4-0	4	1.0	0-0	.000	0-0	.000	0-0	.000	0	1	1	0.3	1	0	0	1	0	0	0	0.0
31	Nyah Green	1-0	1	1.0	0-0	.000	0-0	.000	0-0	.000	0	0	0	0.0	1	0	0	0	0	0	0	0.0
	Team										9	24	33					4				
	Total	15	3000		427-916	.466	120-318	.377	157-191	.822	158	394	552	36.8	241	3	214	179	72	99	1131	75.4
	Opponents	15	3000		359-919	.391	74-250	.296	159-239	.665	207	340	547	36.5	240	2	177	212	33	83	951	63.4

TEAM STATISTICS	LOU	OPP
SCORING	1131	951
Points per game	75.4	63.4
Scoring margin	+12.0	-
FIELD GOALS-ATT	427-916	359-919
Field goal pct	.466	.391
3 POINT FG-ATT	120-318	74-250
3-point FG pct	.377	.296
3-pt FG made per game	8.0	4.9
FREE THROWS-ATT	157-191	159-239
Free throw pct	.822	.665
F-Throws made per game	10.5	10.6
REBOUNDS	552	547
Rebounds per game	36.8	36.5
Rebounding margin	+0.3	-
ASSISTS	214	177
Assists per game	14.3	11.8
TURNOVERS	179	212
Turnovers per game	11.9	14.1
Turnover margin	+2.2	-
Assist/turnover ratio	1.2	0.8
STEALS	99	83
Steals per game	6.6	5.5
BLOCKS	72	33
Blocks per game	4.8	2.2
ATTENDANCE	25001	2008
Home games-Avg/Game	9-2778	6-335
Neutral site-Avg/Game	-	0-0

Score by Periods	1st	2nd	3rd	4th	Totals
Louisville	311	258	291	271	1131
Opponents	228	219	261	243	951

	Date	Opponent		Score	Att.
*	12/09/20	at Duke	W	73-49	0
×	01/07/21	at Virginia Tech	W	71-67	250
×	01/10/21	CLEMSON	W	70-45	2734
*	01/14/21	BOSTON COLLEGE	W	89-70	2604
*	01/17/21	FLORIDA ST.	W	84-56	2804
*	01/21/21	SYRACUSE	W	67-54	2643
*	01/24/21	at Wake Forest	W	65-63	0
*	01/26/21	MIAMI (FL)	W	79-76	2653
*	01/28/21	NORTH CÁROLINA	W	79-68	2748
*	02/01/21	NC STATE	L	60-74	2989
*	02/04/21	at Boston College	W	97-68	0
*	02/07/21	NOTRE DAME	W	71-65	2912
*	02/11/21	GEORGIA TECH	W	85-70	2914
*	02/18/21	at Pittsburgh	W	82-58	500
*	02/21/21	at Florida Št.	L	59-68	1258

<sup>\* =</sup> Conference game



Score by Periods

Louisville

Opponents

4th Totals

1774

1375

453 430 474 417

330 305 373 367

# THE STAT CREW SYSTEM Louisville Combined Team Statistics (as of Feb 21, 2 All games



	RECORD:				ov	'ERA	LL	Н	IOME		Α	WAY	,		NEU <sup>.</sup>	TRA	۱L	_					
		ALL GAN	_				20-2			13-1			6-1				-0		_				
		CONFER			_		13-2			8-1			5-1				-0						
		NON-CC	NFE	RENC	E		7-0			5-0			1-0			1.	-0						
						Total		3-Poi	nt	F-Thro	W		Rebou	unds									
##	Player	C	p-qs	min	avq	fg-fga	fg%	3fg-fga	3fg%	ft-fta	ft%	off	def	tot	avg	pf	dq	а	to	blk	stl	pts	avg
01	Dana Evans	2	2-22	715	32.5	167-375	.445	54-142	.380	70-74	.946	5	55	60	2.7	36	0	95	44	1	31	458	20.8
14	Kianna Smith	2	20-13	534	26.7	90-197	.457	43-110	.391	12-15	.800	17	58	75	3.8	41	2	42	20	9	22	235	11.8
44	Olivia Cochran	2	21-17	448	21.3	93-156	.596	1-5	.200	48-64	.750	43	100	143	6.8	45	0	14	36	20	11	235	11.2
10	Hailey Van Lith	2	22-22	644	29.3	87-206	.422	33-92	.359	36-45	.800	31	90	121	5.5	47	0	45	41	6	23	243	11.0
22	Elizabeth Dixon	1 2	22-7	431	19.6	77-133	.579	0-0	.000	33-43	.767	55	78	133	6.0	40	0	9	20	29	9	187	8.5
04	Elizabeth Balog	jun 2	21-15	472	22.5	55-120	.458	21-65	.323	22-28	.786	27	60	87	4.1	48	1	42	30	37	23	153	7.3
11	Norika Konno		22-0	268	12.2	27-58	.466	9-25	.360	10-13	.769	16	18	34	1.5	19	0	24	18	6	10	73	3.3
00	Ramani Parker		13-0	75	5.8	16-21	.762	0-0	.000	8-12	.667	9	20	29	2.2	15	0	0	9	4	0	40	3.1
02	Ahlana Smith		19-4	201	10.6	22-51	.431	5-20	.250	6-11	.545	6	11	17	0.9	16	0	14	13	4	11	55	2.9
13	Merissah Russe		16-0	126	7.9	16-35	.457	1-6	.167	10-15	.667	14	27	41	2.6	18	0	8	9	1	4	43	2.7
31	Nyah Green		5-0		10.4	5-19	.263	1-6	.167	0-0	.000	5	5	10	2.0	8	0	1	2	0	0	11	2.2
05	Mykasa Robins		22-10		19.0	14-40	.350	0-1	.000	6-12	.500	33	54	87	4.0	45	0	49	21	2	23	34	1.5
03	Malea Williams		6-0	15	2.5	2-5	.400	1-2	.500	2-2	1.000	0	5	5	0.8	1	0	0	1	1	0	7	1.2
	Team											13	35	48					5				
	Total		22	4400		671-1416	.474	169-474	.357	263-334	.787	274	616		40.5	379	3	343		120	167	1774	80.6
	Opponents		22	4400		497-1331	.373	108-381		273-392			499		35.2		5	242					62.5
TE	AM STATISTICS	S		L	.OU	OF	P			Date	0	ppone	ent							Scor	e		Att.
	ORING			1	774	137				11-25-20		South		Misso	uri			W		74-5			475
Ρ	oints per game				30.6	62	.5			11/29/20		ASTE						W		101-	58		614
	coring margin	_			8.1		-			12/04/20		s DePa						W		116-			0
	ELD GOALS-ATT			671-1		497-133				12/06/20		T MAF						W		85-6		2	709
	ield goal pct POINT FG-ATT			-169	474 171	.37 108-38				12/09/20		Duke		1/1/				W		73-4			0
	-point FG pct				357	.28				01/01/21 01/02/21		ORTH ELLAF						W		74-6 97-4		2	0 :718
	-pt FG made per	game			7.7		.9			01/02/21		T MAF		=				W		96-6			754
	EE THROWS-A			263-		273-39				01/03/21		Virgir		ch				W		71-6			250
F	ree throw pct				787	.69	96			01/10/21		LEMS		• • •				W		70-4			734
	-Throws made pe	er game			2.0	12			*	01/14/21	В	OSTO	N CO	LLEG	E			W		89-7	0		604
	BOUNDS				890	77				01/17/21		LORID						W		84-5			804
	ebounds per gan				10.5 -5.3	35	.2			01/21/21		YRAC						W		67-5		2	643
	ebounding margi SISTS	Ш			-5.5 343	24				01/24/21		Wake		st				W		65-6		2	0
	ssists per game				5.6	11			*	01/26/21 01/28/21		IAMI ( ORTH			Δ			W		79-7 79-6			653 748
	RNOVERS				269		10			02/01/21		C STA		OLIIVA	`			L		60-7			989
	urnovers per gan	ne			2.2	15				02/04/21		Bosto		lege				W		97-6		_	0
	urnover margin				-3.2		-			02/07/21		OTRE						W		71-6		2	912
	ssist/turnover rat	io			1.3		.7			02/11/21		EORG		CH				W		85-7			914
	EALS				167		17			02/18/21		Pittsb						W		82-5			500
	teals per game OCKS				7.6 120		.3 1 <i>1</i>		*	02/21/21	at	Floric	la St.					L		59-6	8	1	258
	locks per game				5.5		14 .0		* _	Conforce	00 000	20											
	TENDANCE				796	248			=	Conferen	ce gan	IIC											
	Home games-Avg/Game			14-2		7-35																	
N	eutral site-Avg/G	ame			-	1	-0																