NOTRE DAME K E

FIGHTING IRISH MEDIA

Director **Athletics Communications**

dcollera@nd.edu Dan Colleran 574-339-9810 (cell)

GAMES 19-20

NOTRE DAME AT OHIO STATE

FEBRUARY 5-6

	SERIES INFORMATION								
Games 19 & 20	Fri., Feb. 5 (4:30 p.m. ET) Sat., Feb. 6 (1:30 p.m. ET)	Value City Ice Arena Columbus, Ohio							
Records	Notre Dame Fighting Irish 8-9-1, 6-7-1-1-2-1 B1G	Ohio State Buckeyes 5-12-1, 5-11-0-0-1-0 B1G							
TV and/or Streaming	TV: Big Ten Network (BTN) Streaming:	PxP: Dan Kelly							
j	https://www.foxsports.com/live	Analyst: Fred Pletsch							
Radio/Audio Coverage	94.3 FM (South Bend) & UND.com	Darin Pritchett							

	THE SERIES							
All-Time	OSU, 39-38-11	Last: OSU, 3-2 Dec. 13, 2020 Notre Dame, Indiana Compton Family Ice Arena						
At OSU	OSU, 20-16-7	Last: OSU, 2-1 Jan. 18, 2020 Columbus, Ohio Value City Arena						

	COUNTDOWN TO PUCK DROP
524	Head coach Jeff Jackson has 524 career wins, which ranks second among active NCAA Division I head coaches, spanning six seasons at Lake Superior State and 15+ seasons at Notre Dame. Jackson's win total also ranks12th all-time (George Gwozdecky ranks 11th with 526 career wins).
135	Senior Matt Hellickson has played 135 consecutive games, dating back to the first game of his freshman season. The 135 games played are the most by any active Big Ten player.
23	Freshman forward Landon Slaggert became the 23rd Irish player to take part in the World Junior Championship and he went on to earn a gold medal with the 2021 U.S. National Junior Team as Team USA posted a 2-0 victory in the gold-medal game (Jan. 5).
15	Fifteen sets of brothers have now suited up for the Irish, including current players Cam Burke (brother Cal graduated in 2020), Matt and Alex Steeves, Graham and Landon Slaggert and Brady Bjork (brother Anders played 2014-17).
12	Notre Dame's penalty kill is a perfect 12-for-12 on the road this season, helping the Irish to a 5-1-0 away record in 2020-21.
11	As of Feb. 1, eleven former Fighting Irish players have appeared in the NHL this season: Anders Bjork (Boston Bruins), Ian Cole (Colorado Avalanche/Minnesota), Jake Evans (Montreal Canadiens), Dennis Gilbert (Colorado Avalanche), Jordan Gross (Arizona), Vinnie Hinostroza (Florida Panthers), Anders Lee (New York Islanders), Kyle Palmieri (New Jersey Devils), Cal Petersen (Los Angeles Kings), Bryan Rust (Pittsburgh Penguins), Riley Sheahan (Buffalo Sabres).
9	Nine current Notre Dame players have been selected in the NHL draft, including four forwards and five defensemen (see page 6 for a detailed list).
8	With the most recent being the 2019 Big Ten tournament title, Notre Dame has won eight conference championships in program history – each under Jeff Jackson (three regular-season).
4	Notre Dame has an active four-year NCAA tournament appearance streak, including Frozen Four appearances in 2017 and 2018, which is the longest streak in program his- tory and is the fourth-longest active streak in the NCAA. The Irish have also appeared in seven of the last 10 NCAA Tournaments (due to the COVID-19 pandemic, the 2020 NCAA tournament did not take place and all appearance streaks remain intact).

	5050-	21 SC	HEDULE (7-	6-1, 5-4-1-0-1-	1 B1G)	
Date	ND Rk	Opp Rk	Opponent	Location	TV	Time/Score
Nov. 13	20/RV	RV/RV	Wisconsin	Notre Dame, Ind.	NBCSN	L, 2-0
Nov. 14	20/RV	RV/RV	Wisconsin	Notre Dame, Ind.	NHLN*	L, 5-3
Nov. 27	RV/	4/3	at Michigan	Ann Arbor, Mich.	BTN+	W, 3-2
Nov. 28	RV/	4/3	at Michigan	Ann Arbor, Mich.	BTN+	W, 2-1
Dec. 3	16/13	20/RV	Arizona State	Notre Dame, Ind.	NHLN*	L, 6-3
Dec. 4	16/13	20/RV	Arizona State	Notre Dame, Ind.	NBCSN^	W, 5-4
Dec. 12	15/15	14/RV	Ohio State	Notre Dame, Ind.	NBCSN^	W, 3-0
Dec. 13	15/15	14/RV	Ohio State	Notre Dame, Ind.	NBCSN^	L, 3-2
Dec. 19	16/RV	RV/	Michigan State	Notre Dame, Ind.	NBCSN^	T, 1-1
Dec. 20	16/RV	RV/	Michigan State	Notre Dame, Ind.	RSNs*	OTL, 4-3
Jan. 9	18/RV	RV/RV	Arizona State	Notre Dame, Ind.	NHLN*	W, 5-4
Jan. 10	18/RV	RV/RV	Arizona State	Notre Dame, Ind.	NHLN*	L, 5-3
Jan. 15	RV/RV	1/1	at Minnesota	Minneapolis, Minn.	FSN	W, 3-2
Jan. 16	RV/RV	1/1	at Minnesota	Minneapolis, Minn.	FSN	W, 2-1
Jan. 21	16/RV	8/9	Michigan	Notre Dame, Ind.	RSNs	L, 5-1
Jan. 22	16/RV	8/9	Michigan	Notre Dame, Ind.	NBCSN	L, 3-1
Jan. 28	RV/RV	RV/	at Penn State	University Park, Pa.	BTN+	OTL, 2-1
Jan. 29	RV/RV	RV/	at Penn State	University Park, Pa.	BTN+	OTW, 3-2
Feb. 5	RV/RV		at Ohio State	Columbus, Ohio	BTN	4:30 p.m.
Feb. 6	RV/RV		at Ohio State	Columbus, Ohio	BTN	1:30 p.m.
Feb. 12			Minnesota	Notre Dame, Ind.	NBCSN	7:30 p.m.
Feb. 13			Minnesota	Notre Dame, Ind.	RSNs	5:30 p.m.
Feb. 19			at Wisconsin	Madison, Wis.	TBA	TBA
Feb. 20			at Wisconsin	Madison, Wis.	TBA	TBA
Feb. 26			at Michigan State	East Lansing, Mich.	TBA	TBA
Feb. 27			at Michigan State	East Lansing, Mich.	TBA	TBA
March 5			Penn State	Notre Dame, Ind.	NBCSN	7:30 p.m.
March 6			Penn State	Notre Dame, Ind.	RSNs	5:30 p.m.
March 16			B1G Tournament	Notre Dame, Ind.	TBA	TBA
March 17			B1G Tournament	Notre Dame, Ind.	TBA	TBA
March 18			B1G Tournament	Notre Dame, Ind.	TBA	TBA
All times Easte Rankings: USC		IM (at time	of game)			

* - Also televised on NBC Sports Chicago and Philadelphia

^ - Also streamed in Canada via TSN.ca and the TSN App



QUICK FACTS & MEDIA INFORMATION | GAME NOTES

UNIVERSITY INFORMATION						
School	University of Notre Dame					
Location	Notre Dame, IN 46556					
Founded	1842					
Enrollment	8,624 (undergraduate), 12,614 (total)					
Nickname	Fighting Irish					
Colors	Gold and Blue					
Affiliation	NCAA Division I					
Conference	Big Ten (B1G)					
President	Rev. John I. Jenkins					
Provost	Mary Lynn Miranda (since July 1, 2020)					
NCAA Faculty Representative	Patricia Bellia (Harvard '91)					
Athletics Director	Jack Swarbrick (Notre Dame '76)					
Sr. Assoc. Athletic Director/Sport Admin.	Tom Nevala (Notre Dame '90)					
Ticket Office Phone	(574) 631-7356					
Home Ice (capacity)	Compton Family Ice Arena (4,850)					
	Charles "Lefty" Smith Rink					
Ice Surface	200 x 90					

HOCKEY STAFF INFORMATION						
Head Coach	Jeff Jackson (Michigan State '78)					
Record at Notre Dame	342-215-65 (16th season)					
Record Overall	524-267-90 (22nd season)					
Regular Season Big Ten Record	42-32-9 (fourth season)					
Associate Head Coach	Paul Pooley (Ohio State '84)					
Associate Head Coach	Andy Slaggert (Notre Dame '89)					
Volunteer Assistant Coach	Jack Ceglarski (SUNY-Geneseo '17)					
Coordinator of Hockey Operations	Nick Seirgiej (Wisconsin-River Falls '06)					
Athletic Trainer	Kevin Ricks					
Equipment Specialist	Ron Grove					
Strength and Conditioning Coach	Tony Rolinski					
Administrative Assistant	Sue Halasz					
Hockey Office Phone	(574) 631-3630					

TEAM INFORMATION						
2019-20 Overall Record	15-15-7					
2019-20 Big Ten Record/Finish	9-9-6-4 (5th)					
2019-20 Post Season	Big Ten Quarterfinals					
Letter Winners Returning	20 (12 forwards, 5 defensemen, 3 goaltenders)					
Letter Winners Lost	5 (3 forwards, 1 defenseman, 1 goaltender)					
Newcomers	6 (4 forwards, 2 defensemen)					
2020-21 Captain	Nate Clurman					
2020-21 Alternate Captains	Pierce Crawford, Matt Hellickson, Colin Theisen					
NCAA Appearances	10 (Last: 2019)					
NCAA Frozen Four Appearances	Four (2008, 2011, 2017, 2018)					
All-Americans	15 players/16 times (Last: Bobby Nardella 2019)					
Academic All-Americans	Nine (Last: Peter Schneider in 2015)					

NOTES

FOR STARTERS

- The Fighting Irish continue a stretch of eight of 10 games on the road this weekend with a two-game series at Ohio State on Friday, Feb. 5 and Saturday Feb. 6.
- Notre Dame is 5-1-0 on the road this season, including series sweeps at then third-ranked Michigan (Nov. 27-28) and at then first-ranked Minnesota (Jan. 15-16).
- The Irish penalty kill is 12-for-12 on the road this season as well.
- Notre Dame is coming off a series split at Penn State in which the Nittany Lions took game one 2-1 in overtime (Jan. 28), while the Irish rallied to take game two 3-2 in overtime (Jan. 29).
- Colin Theisen had the third period, game-tying goal while Spencer Stastney had the overtime game winner.
- Last weekend (Jan. 28-29), Ohio State was swept at home by Minnesota by scores of 5-1 and 5-2 with Tommy Nappier (game one) and Evan Moyse (game two) splitting the starts in the Buckeye goal.
- Notre Dame (21 points) and Ohio State (16 points) sit in fourth and sixth, respectively in the Big Ten standings heading into this weekend's series.
- Since joining the Big Ten, the series has been evenly played with Notre Dame holding the slight edge, 8–6–1 (the teams split a weekend series earlier this season/see series history note).
- Notre Dame's eight game-winning goals this season have been scored by seven players: Jesse Lansdell, Alex Steeves, Grant Silianoff, Graham Slaggert (2), Nick Leivermann, Max Ellis and Spencer Stastney.
- Fighting Irish leading scorer Alex Steeves (9-6-15) has at least one point in 13 of Notre Dame's 18 games and he has a three-game goal scoring streak (3-0-3).
- Graham Slaggert has a three-game point streak (0-3-3).
- Matt Hellickson has played 135-consecutive games dating back to the first game of his freshman season.
- Freshman defenseman and Edina, Minnesota native Jake Boltmann joined the Irish for the second semester.
- The Fighting Irish are in the midst of the 52nd season of NCAA Division I hockey for Notre Dame and the 16th under head coach Jeff Jackson.
- With last season being cut short due to the COVID-19 pandemic, Notre Dame remains the only team with multiple Big Ten Tournament Championships (2018 and 2019) and the Irish have an intact four-season NCAA tournament appearance.

MEDIA INFORMATION						
Director of Athletics Communications (Hockey Contact)	Dan Colleran					
Cell Phone	574-339-9810					
Email	dcollera@nd.edu					
Assistant Athletics Communications Director (Secondary Hockey Contact)	Pat Durant					
Cell Phone	574-485-4521					
Email	pdurant@nd.edu					
CFIA Press Box Phone	574-631-4899					
Mailing Address	University of Notre Dame 100 Compton Family Ice Arena Notre Dame, IN 44629					
Media Availability	Coach Jackson and requested players are generally available once per game week and after a post- game cooling off period. Please contact Dan Colleran with requests or to be added to the email distribu- tion list regarding availability. All availabilities will be via zoom.					
Additional Media Info	UND.com/pressbox					

NUMERICAL ROSTER | GAME NOTES

No.	Name	Pos.	Ht.	Wt.	CI.	Hometown/Last Team
1	Dylan St. Cyr	G	5-9	170	Sr.	Northville, MI/USNTDP
2	Nate Clurman	D	6-2	200	Jr.	Boulder, CO/Sioux City (USHL)
4	Nick Leivermann	D	5-11	180	Jr.	Eden Prairie, MN/Penticton (BCHL)
5	Matt Hellickson	D	6-1	192	Sr.	Rogers, MN/Sioux City (USHL)
6	Jake Boltmann	D	6-1	196	Fr.	Edina, MN/Lincoln (USHL)
8	Matt Steeves	F	6-0	193	Sr.	Eden Prairie, MN/Muskegon (USHL)
9	Grant Silianoff	F	5-11	167	Fr.	Edina, MN/Cedar Rapids (USHL)
10	Cam Burke	F	5-9	175	Jr.	Boxborough, MA/Sioux Falls (USHL)
12	Ryder Rolston	F	6-2	175	Fr.	Birmingham, MI/Waterloo (USHL)
13	Colin Theisen	F	6-0	181	Sr.	Monroe, MI/Dubuque (USHL)
14	Jesse Lansdell	F	5-11	181	So.	Surrey, B.C./Vernon (BCHL)
15	Michael Graham	F	6-2	195	Jr.	Eden Prairie, MN/Dubuque (USHL)
16	Alex Steeves	F	5-10	187	Jr.	Eden Prairie, MN/Dubuque (USHL)
17	Pierce Crawford	F	5-9	175	Sr.	Park Ridge, IL/Youngstown (USHL)
18	Graham Slaggert	F	6-0	185	Jr.	South Bend, IN/Cedar Rapids (USHL)
19	Landon Slaggert	F	6-0	185	Fr.	South Bend, IN/USNTDP
20	Jake Pivonka	F	6-0	198	Jr.	Naperville, IL/USNTDP
21	Max Ellis	F	5-9	160	So.	Canton, MI/Muskegon (USHL)
23	Brady Bjork	F	6-1	173	Fr.	Mequon, WI/St. Cloud (NAHL)
24	Spencer Stastney	D	5-11	187	Jr.	Mequon, WI/USNTDP
25	Solag Bakich	F	6-0	189	So.	Dallas, TX/Waterloo (USHL)
26	Zach Plucinski	D	6-1	206	Fr.	Eagle River, AK/Omaha (USHL)
27	Trevor Janicke	F	5-10	194	So.	Maple Grove, MN/Central Illinois (USHL)
28	Christian DiCesare	D	6-1	205	So.	Morristown, NJ/Omaha (USHL)
29	Charlie Raith	D	5-9	170	Jr.	Winnetka, IL/Central Illinois (USHL)
30	Ryan Bischel	G	6-1	180	So.	Medina, MN/Fargo (USHL)
33	Nick Sanford	G	6-1	189	Sr.	Morristown, NJ/Boston (USPHL)
		_				

1 Dylan Saint Sear	27 Trevor Jan-ick-ee
9 Grant Sill-annOFF	29 Charlie Rayth (rhymes with "faith")
13 Colin Ty-sin	
25 SO-lawg Bawk-itch	
26 Zach Pluz-syn-ski	
	COACHING STAFF
Head Coach	Jeff Jackson (Michigan State '78)
Associate Head Coach	Paul Pooley (Ohio State '84)
Associate Head Coach	Andy Slaggert (Notre Dame '89)
Volunteer Assistant Coach	Jack Ceglarski (SUNY-Geneseo '17)
Coordinator of Hockey Operation	ns Nick Seirgiej (Wisconsin-River Falls '06)
Athletic Trainer	Kevin Ricks
Equipment Specialist	Ron Grove
Strength and Conditioning Coac	h Tony Rolinski

THE NOTRE DAME - OHIO STATE SERIES

- Ohio State owns a 39–38–11 edge in the all-time series after splitting a weekend series at the Compton Family Ice Arena earlier this season (Dec. 12–13).
- The Fighting Irish took game one of that series 3-0 behind goals from Graham Slaggert, Michael Graham and Alex Steeves.
- Ohio State rallied to post a 3-2 game two victory, despite Irish goals from Nate Clurman and Steeves.
- Dylan St. Cyr played both games in the Notre Dame net, stopping 38 of the 41 shots he faced for a .927 save percentage and the game one victory marked his third career shutout.
- Notre Dame went 2-1-1 against the Buckeyes last season, including a home sweep of
 Ohio State on Nov. 8-9, 2019 inside Compton Family Ice Arena.
- In that home sweep over then #8 Ohio State, the Irish took game one in overtime, 3-2, before earning a 2-1 victory in game two.
- Pierce Crawford provided the OT game winner in game one while then-freshman Solag Bakich scored his first career goal in that contest.
- In their final weekend series, which took place at Ohio State on Jan. 17-28, 2020, the teams played to a 4-4 tie before the Buckeyes earned a 2-1 victory in game two.
- In their inaugural season in the Big Ten (2017-18), the Irish and Buckeyes met five times, with Notre Dame skating away with a 4-1-0 record including a 3-2 overtime victory in the 2018 Big Ten Championship game courtesy of a Cam Morrison game winner.
- Including that 2018 Big Ten Championship game, eight of the last 11 matchups between Notre Dame and Ohio State have been one-goal games (including a 4-4 tie on Jan. 17, 2020).
- Notre Dame's first Big Ten conference games included a weekend sweep of the Buckeyes in Columbus by scores of 4–1 and 3–2 on Nov. 3–4.
- Since joining the Big Ten, Notre Dame leads the series with the Buckeyes 7-5-1.
- Notre Dame Associate Head Coach Paul Pooley is a 1984 graduate of Ohio State where he earned All-American honors and graduated as the program's all-time leader in goals (114), assists (156) and points (270).
- Pooley, who wore No. 22, became the first Ohio State hockey player to have his number retired on November 4, 2006 during a game between Notre Dame and Ohio State.
- Pooley's nephew, Austin Pooley, is a senior forward with the Buckeyes and is serving as Ohio State's captain for the 2020-21 campaign.
- Notre Dame's career offensive leaders against Ohio State include Graham Slaggert (10 GP; 2-3-5), Alex Steeves (9 GP; 4-0-4), Colin Theisen (15 GP; 3-1-4), Michael Graham (8 GP; 2-1-3), Matt Hellickson (15 GP, 1-2-3), Trevor Janicke (6 GP; 1-2-3), Jesse Lansdell (6 GP; 0-3-3), Jake Pivonka (10 GP; 1-2-3) and Spencer Stastney (10 GP; 0-3-3).
- In net, St. Cyr has made three career appearances against the Buckeyes, posting a 1-1-0
 record to go along with a .936 save percentage and a 1.40 goals against average, while
 Ryan Bischel has not played against Ohio State.

STEEVES ON HOBEY WATCH

 Junior forward Alex Steeves has been selected to Phase One of the Hobey Baker Award's fan ballot (www.hobeybaker.com).

2020-2021 BIG TEN STANDINGS (AS OF JAN. 20)									
Team	W-L-T-SO-OW-OL	Pct	Pts	GF-GA	W-L-T	Pct	GF-GA	W-L-T	W-L-T
Minnesota	11-3-0-0-0-0	0.786	33	46-22	15-3-0	0.833	76-29	8-2-0	7-1-0
Wisconsin	9-5-0-0-1	0.667	28	52-34	11-7-0	0.611	67-47	7-5-0	4-2-0
Michigan	8-6-0-0-1-0	0.548	23	47-32	10-6-0	0.625	58-33	5-4-0	5-2-0
Notre Dame	6-7-1-1-1-2	0.500	21	28-33	8-9-1	0.472	44-52	3-8-1	5-1-0
Penn State	7-9-0-0-2-1	0.417	20	45-56	9-9-0	0.500	53-62	7-3-0	2-6-0
Ohio State	5-11-0-0-0-1	0.333	16	33-51	5-12-1	0.306	39-58	3-6-1	2-6-0
Michigan State	5-10-1-0-2-1	0.312	15	28-51	6-10-2	0.389	31-52	4-4-1	2-6-1

HOMETOWNS | HONORS & AWARDS | GAME NOTES

WHERE THEY'RE FROM	2020-21 HONORS & AWARDS					
Alaska (1)	Player	Year	Pos.	Awards		
Zach Plucinski	Max Ellis	So.	F	Big Ten Second Star of the Week (Jan. 13)		
Colorado (1)	Matt Hellickson	Sr.	D	Honorable Mention Preseason All-Big Ten (Nov. 11)		
Nate Clurman	Spencer Stastney	Jr.	D	Second Team Preseason All-Big Ten (Nov. 11)		
Illinois (3)	Alex Steeves	Jr.	F	Hobey Baker Fan Ballot Phase I (Feb. 1)		
Pierce Crawford Park Ridge, Illinois	Graham Slaggert	Jr.	F	Big Ten First Star of the Week (Jan. 19)		
Jake Pivonka	Landon Slaggert	Fr	F	2021 U.S. National Junior Team (Dec. 12)		
Charlie Raith	Ryan Bischel Notre Dame	So	G	Big Ten First Star of the Week (Dec. 1) College Hockey News Team of the Week (Jan. 19)		
Indiana (2)		d nino goals	and add	ed six assists for 15 points in 18 contests this		
Graham Slaggert		-		me point streak from Dec. 4 — Jan. 9. Steeves		
Landon Slaggert				rrently tied for the third most in the Big Ten.		
Massachusetts (1)			ative ha	s earned at least one point in 13 of 18 games		
Cam Burke	the 2020-21 cam	1 2	ha Hahi	ey Baker award calendar will continue until		
Michigan (4)				lists will be announced, at which time Phase		
Max Ellis Canton, Michigan	Fan Balloting wil	l begin and ru	n throu	gh March 28, 2021.		
Ryder Rolston				ment will be made on April 1.		
	· · · · · · · · · · · · · · · · · · ·			will be announced from a field of three Hobe 21 during the NCAA Frozen Four Champions!		
Dylan St. Cyr Northville, Michigan	in Pittsburgh.	un nuay, Ap	111 9, 20			
Colin Theisen	-					
Minnesota (9)	SLAGGERT	GOLDE	N W	ITH TEAM USA		
Ryan Bischel	Freshman forwar	rd Landon Sla	ggert ar	nd Team USA won the gold medal with a 2-0		
Jake BoltmannEdina, Minnesota	victory over Cana	ida at the 202	1 Intern	ational Ice Hockey Federation World Junior		
Michael Graham				5) in the gold-medal game at Rogers Place.		
Matt Hellickson Rogers, Minnesota				the U.S.and became the first Fighting Irish p n current Columbus Blue Jackets defenseman		
Trevor Janicke				the bronze in Buffalo in 2018.		
Nick Leivermann	Notre Dame's oth	ner World Jun	ior Chan	npionship medalists include Anders Bjork (br		
Grant Silianoff Edina, Minnesota				yle Palmieri (gold in 2010 and bronze in 2011		
Matt Steeves				n Simon (silver in 1997). yers have now taken part in the IIHF World		
Alex SteevesEden Prairie, Minnesota	Junior Champion					
New Jersey (2)		n six games f	or the Iri	sh during the first semester before joining u		
Christian DiCesareMorristown, New Jersey	with Team USA.					
Nick Sanford Morristown, New Jersey	FAMILY T	TC				
Texas (1)						
Solag BakichDallas, Texas			er featur	es quite a few family connections to the prog		
Wisconsin (2)	 and hockey worl Two sets of broth 		ntlv on t	he roster, including Matt and Alex Steeves ar		
Brady Bjork		Two sets of brothers are currently on the roster, including Matt and Alex Steeves and Graham and Landon Slaggert.				
Spencer Stastney	Cam Burke will p	lay his first se		thout his older brother, Cal Burke, who signe		
Canada (1)				ing his senior season of 2019–20. ounger brother of former Irish All-American a		
Jesse Lansdell	current Boston B					
Jesse Lansuen	 The Slaggerts and Bjorks are the 14th and 15th sets of brothers to play for Notre D The Slaggerts also are part of the offshar can combination to suit up for 					

- The Slaggerts also are part of the fifth set of father-son combinations to suit up for the lrish, joining their father and associate head coach Andy Slaggert.
- Sophomore forward Trevor Janicke is the son of Curtis Janicke, who played for the Irish from 1989–93, appearing in 125 games while scoring 46 goals and adding 98 assists 144 points.
- Trevor and Curtis were the sixth father-son duo to play for the Irish.

NATIONAL RANKINGS | GAME NOTES

USCHO.com Division | Men's Poll (Week #12 // February 1, 2021)

(Week # 12 // February 1, 2021)				
Rk. Team (1st-place votes)	Record	Points	Last Week	
1 Boston College (28)	9-2-1	787	1	
2 Minnesota (11)	15-3-0	763	4	
3 North Dakota (1)	13-4-1	725	2 5	
4 St. Cloud	11-6-0	627	5	
5 Minnesota Duluth	10-5-2	625	6 3	
6 Minnesota State	9-2-1	612	3	
7 Michigan	10-6-0	530	7	
8 Bowling Green	16-4-0	524	8	
9 Omaha	10- 5-1	470	9	
10 Massachusetts	11-5-3	467	10	
11 Wisconsin	11-7-0	369	13	
12 Quinnipiac	10- 5-3	366	11	
13 Clarkson	9-6-3	316	12	
14 Northeastern	6-3-2	277	14	
15 Boston University	5-1-0	264	15	
16 Providence	7-5-4	185	17	
17 AIC	13-3-0	134	19	
18 Bemidji State	6-4-2	75	NR	
19 Robert Morris	12-5-0	53	NR	
20 UMass Lowell	3-3-0	50	16	

Others Receiving Votes: Michigan Tech 49, **Notre Dame 48**, Denver 29, Connecticut 26, Penn State 23, Lake Superior 5,RIT 1.

USA Today/USA Hockey Magazine Poll (Week #13 // February 1, 2021)

		, ,	/ /	
Rk. Team	Points (1st-place votes)	Last Poll	Record	WR
1.Boston College	490 (22)	1	9-2-1	13
2.University of Minnesota	481 (11)	4	15-3-0	13
3.University of North Dakota	448 (1)	3	13-4-1	13
4.Minnesota State University	387	2	9-2-1	13
5.St. Cloud State University	349	5	11-6-0	9
6.University of Minnesota Dulu	th 347	6	10-5-2	13
7.University of Michigan	277	7	10-6-0	13
8.Bowling Green State Universi	ty 274	8	16-4-0	8
9.University of Massachusetts	250	10	11-5-3	13
10.University of Nebraska-Oma	iha 212	9	10-5-1	7
11.Quinnipiac University	152	11	10-5-3	12
12.University of Wisconsin	148	13	11-7-0	11
13.Clarkson University	97	14	9-6-3	12
14.Northeastern University	84	12	6-3-2	10
15.Boston University	35	15	5-1-0	2

Others Receiving Votes: AIC, 18; University of Denver, 10; UConn, 8; Robert Morris University, 6; **Notre Dame University, 4**; Bemidji State University, 1; Penn State University, 1; Providence College, 1.

Notre Dame in the Polls

Date	USCHO.com	USA Today	
October 26 (Preseason)	20	'	
November 2 (Preseason)		RV	
November 16	RV	RV	
November 23	RV		
November 30	16	13	
December 7	15	15	
December 14	16	RV	
December 21	18	RV	
December 28	18		
January 4	18	RV	
January 11	RV	RV	
January 18	16	RV	
January 25	RV	RV	
February 1	RV	RV	

- Senior goaltender Dylan St. Cyr's mother is Manon Rheaume, who played goaltender for Canada at the 1998 Olympic Winter Games and in several world championships and who was the first woman to appear in an NHL pre-season game when she skated for the Tampa Bay Lightning in 1992. St. Cyr's father, Gerry St. Cyr, played five seasons of professional hockey including with the AHL's New Haven Senators.
- Junior forward Jake Pivonka is the son of Czech Republic native and former NHL player Michael Pivonka, who played over 800 games with the Washington Capitals (1986-99).
- Sophomore forward Solag Bakich is the son of Huntley Bakich, who was a linebacker for the Fighting Irish football team during the Lou Holtz era.
- Freshman forward Ryder Rolston is the son of former NHLer and Stanley Cup Champion Brian Rolston.

IRISH TO HOST B1G TOURNAMENT

- The 2021 Big Ten Hockey Tournament will be held March 18-20 at Compton Family Ice Arena in Notre Dame, Indiana the Big Ten announced on Jan. 26.
- The tournament is returning to the one-weekend, single-elimination format used during the first four years of Big Ten hockey and will feature all seven conference teams.
- The tournament will consist of six games, with three games on Thursday, March 18, two games on Friday, March 19 and the championship game on Saturday, March 20.
- Game times and television designations, as well as further details regarding the 2021 Big Ten Hockey Tournament, will be announced at a later date.

OVERTIME/BIG STANDINGS IN 2020-21

- At the conclusion of the third period, if the game remains tied the teams will play a five minute, sudden victory 3-on-3 overtime period.
- If the game remains tied, there will be a three-round shootout.
- Big Ten Standings will be listed as: W-L-T-OTW-OTL-SOW
- Notre Dame's active players with overtime game-winning goals include Pierce Crawford (vs. Ohio State on Nov. 8, 2019) and Alex Steeves (at Wisconsin on Nov. 16, 2019)

100% GRADUATION SUCCESS RATE

- The University of Notre Dame claimed the 2020 national championship for graduating student-athletes in all sports—in the process posting the top NCAA Graduation Success Rate (GSR) figure (98) for the 14th-straight year (released on Nov. 17, 2020 by the NCAA).
- The Fighting Irish hockey program posted a perfect 100 GSR in the latest rankings, tying for first among NCAA DI men's hockey teams.
- Notre Dame hockey also posted a 95% Federal Graduation Rate (t-5th).
- Former players Cal Petersen, Andrew Oglevie and Dennis Gilbert, who all left following their respective junior seasons, were working towards completing their degrees this past semester.

CLURMAN WEARS THE "C"

- Junior defenseman Nate Clurman is serving as the team captain for the 2020-21 season.
- A 2016 Colorado Avalanche draft pick, Clurman is the second junior defenseman in the last three seasons to captain the Irish following current Columbus blue liner Andrew Peeke, who was the captain for the 2018-19 season.
- Seniors Pierce Crawford, Matt Hellickson and Colin Theisen will serve as alternate captains.
- Each of the four players are wearing a letter for the first time in their Irish careers.



#IRISHINTHENHL

NOTRE DAME ALUMS IN THE NHL (2019-20)

PLAYER	TEAM*	POS.	NOTES
Anders Bjork	Boston	F	• 2020-21 will be his fourth season with the Bruins
lan Cole	Colorado	D	 Won Stanley Cups with Pittsburgh in 2016 & 2017 One of Coach Jackson's first recruits at Notre Dame
Thomas DiPauli	Pittsburgh	F	Made his NHL debut in 2019-20
Jake Evans	Montreal	F	 Made his NHL debut in 2019-20 Re-signed with Montreal following the 2019-20 season
Steven Fogarty	New York Rangers	F	• Signed with Buffalo after the 2019- 20 season
Dennis Gilbert	Chicago	D	Traded to Colorado following the 2019-20 season
Vinnie Hinostroza	Arizona	F	Signed with Florida after the 2019- 20 season
Stephen Johns	Dallas	D	 Returned from a lengthy injury bat- tle in 2019-20 and was named a Bill Masterton Memorial Trophy finalist
Anders Lee	New York Islanders	F	 Has served as the Islanders' captain in each of the last two seasons Notched a career-high 40 goals for the Islanders in 20-17-18 and has scored at least 15 goals in each of the last six seasons
Jordan Gross	Arizona	D	 Made his NHL debut in 2019-20 Re-signed with Arizona following the 2019-20 season
Kyle Palmieri	New Jersey	F	 A 10-year NHL veteran, has totaled 175 goals and 163 assists for 338 points in 561 regular-season games
Andrew Peeke	Columbus	D	Made his NHL debut in 2019-20
Cal Petersen	Los Angeles	G	 Made his NHL debut during the 2018-19 season to become the first Irish goaltender to play in the NHL
Bryan Rust	Pittsburgh	F	Won Stanley Cups with Pittsburgh in 2016 & 2017
Riley Sheahan	Edmonton	F	 Has played over 500 career NHL games for the Red Wings, Penguins, Panthers and Oilers
T.J. Tynan	Colorado	F	 Palyed a career-high 16 NHL games for the Avalanche last season Was the NCAA's Rookie of the Year in 2010-11 when he had 54 points (23g-31a) in 44 games
* - NHL team during the 2	2019-20 season	I	(

NOTRE DAME IN THE 2020 NHL DRAFT

- A pair of Notre Dame freshman forwards were selected on the second day of the 2020 National Hockey League Draft, with Chicago taking Landon Slaggert in the third round (79th overall) and Colorado trading up to pick Ryder Rolston in the fifth round (139th overall).
- Freshman defenseman Jake Boltmann, who has joined the Irish in the midst of the 2020-21 season was also selected in the third round (80th overall) by the Calgary Flames in the 2020 NHL Draft.
- Including Boltmann, Slaggert and Rolston, 88 Notre Dame players have been selected in the NHL Draft with 41 of them being drafted during the Jeff Jackson era.
- Slaggert became Notre Dame's highest selection since Andrew Peeke and Cam Morrison were chosen with the 34th and 40th picks in 2016.
- Rolston, the son of former NHLer and Stanley Cup Champion Brian Rolston joins a pair of current Irish defensemen in Nate Clurman (161st in 2016) and Nick Leivermann (187th in 2017) as Colorado draftees.
- Brian Rolston played 50 games for the Avalanche during the 1999-00 season.
- Ryder Rolston joins an Avalanche organization that saw a pair of former Irish players suit up during the 2019-20 season, including former All-American Ian Cole and former NCAA Div. I Rookie of the Year T.J. Tynan. Recent graduate
- Last season's captain, Cal Burke, signed with the Colorado organization following Notre Dame's 2019-20 season as well.
- Slaggert joins a Blackhawks organization that features Notre Dame alum Stan Bowman as the president and general manager, while this past season recent Irish defenseman Dennis Gilbert played 21 games on the Chicago blue line (he was traded to Colorado in the offseason).
- Recent graduate Cam Morrison also signed a two-year entry-level contract with the Blackhawks in August.
- The Irish have seen at least one player selected in the National Hockey League Entry Draft every year since 2004, and in 21 of the last 22 years.

THREE GOALS THE KEY TO VICTORY

- Over the past four seasons, the Fighting Irish are 53–8–3 when scoring at least three goals.
- In 2019-20, the Irish were 10-1-2 when scoring at least three times, with the ties coming at Ohio State (Jan. 17) and versus Minnesota (Feb. 14) and the loss coming at home against Wisconsin (Jan. 24).
- In 2018-19, Notre Dame went 17-0-1 when scoring three or more goals.
- The lone tie in 2018-19 came when Notre Dame opened the season on Oct. 12 against Mercyhurst in the lce Breaker –a game that ended knotted at 6–6 before Notre Dame won the shootout to advance to the championship game.
- The Irish were 20-3-0 when scoring at least three goals in 2017-18.

OF NCAA NOTE

- With last season being cut short due to the COVID-19 pandemic, Notre Dame still has a program-best streak of four consecutive NCAA Tournament appearances in tact.
- It is also the fourth-longest active NCAA appearance streak.
- The Fighting Irish advanced to a regional final for the third consecutive season in 2019, having won regional final games in 2017 and 2018 to advance to back-to-back Frozen Fours.
- Notre Dame is one of three teams to make it to the NCAA Regional Finals in each of the last three NCAA Tournaments, joining Denver and Minnesota Duluth.
- The Fighting Irish have made seven of the last 10 NCAA tournaments, tied for the third most in the NCAA.



🐞 SERIES HISTORY GAME-BY-GAME

OHIO STATE

Series: OSU leads 39-38-11 (88 games) At Notre Dame: ND leads 21-17-4 At Notice Dame: ND leads 21 17 4 At Neutral Sites: OSU leads 20-16-7 At Neutral Sites: OSU leads 2-1-0 Overtime Wins: ND 6, OSU 2 One-Goal Wins: ND 15, OSU 12 Current Streak: OSU 1 win

ALL-TIME SERIES RECORD

Year	Host	Site	Arena	Win	Loss	Tie	Resul
1968-69	Ohio State	Columbus, Ohio	OSU Ice Arena	W			7-1
1969-70	Ohio State	Columbus, Ohio	OSU Ice Arena		L		3-4
	Notre Dame	Notre Dame, Ind.	Joyce Center	W			6-3
	Notre Dame	Notre Dame, Ind.	Joyce Center	W			7-1
1981-82	Ohio State	Columbus, Ohio	OSU Ice Arena	W			7-5
	Ohio State	Columbus, Ohio	OSU Ice Arena			T (OT)	4-4
	Notre Dame	Notre Dame, Ind.	Joyce Center	W			б-4
	Notre Dame	Notre Dame, Ind.	Joyce Center	W			6-3
1982-83	Notre Dame	Notre Dame, Ind.	Joyce Center		L		3-6
	Notre Dame	Notre Dame, Ind.	Joyce Center		L		5-6
	Ohio State	Columbus, Ohio	OSU Ice Arena	W			6-3
	Ohio State	Columbus, Ohio	OSU Ice Arena		L		1-8
1992-93	Ohio State	Columbus, Ohio	OSU Ice Arena	W			5-4
1772 75	Notre Dame	Notre Dame, Ind.	Joyce Center	W			3-1
	Notre Dame	Notre Dame, Ind.	Joyce Center	W			4-0
1002.04	Ohio State	Columbus, Ohio	OSU Ice Arena	W (OT)			3-2
1993-94							
	Notre Dame	Notre Dame, Ind.	Joyce Center	W		T (0T)	5-4
	Ohio State	Columbus, Ohio	OSU Ice Arena			T (OT)	3-3
1994-95	Ohio State	Columbus, Ohio	OSU Ice Arena	W (OT)			4-3
	Notre Dame	Notre Dame, Ind.	Joyce Center	W			5-1
	Notre Dame	Notre Dame, Ind.	Joyce Center	W			4-3
1995-96	Notre Dame	Notre Dame, Ind.	Joyce Center	W			4-0
	Ohio State	Columbus, Ohio	OSU Ice Arena			T (OT)	2-2
	Ohio State	Columbus, Ohio	OSU Ice Arena		L		2-5
1996-97	Ohio State	Columbus, Ohio	OSU Ice Arena	W			3-0
	Notre Dame	Notre Dame, Ind.	Joyce Center		L		3-5
	Notre Dame	Notre Dame, Ind.	Joyce Center		L		4-5
1997-98	Ohio State	Columbus, Ohio	OSU Ice Arena	W	-		3-2
1557 50	Ohio State	Columbus, Ohio	OSU Ice Arena		L		3-5
	Notre Dame	Notre Dame, Ind.	Joyce Center		L		3-5
1000.00			/	W	L		
1998-99	Notre Dame	Notre Dame, Ind.	Joyce Center	VV			3-0
	Ohio State	Columbus, Ohio	Value City Arena		L		3-4
	Ohio State	Columbus, Ohio	Value City Arena		L		1-4
1999-00	Ohio State	Columbus, Ohio	Value City Arena		L		1-3
	Ohio State	Columbus, Ohio	Value City Arena	W (OT)			2-1
2000-01	Notre Dame	Notre Dame, Ind.	Joyce Center		L		3-5
	Notre Dame	Notre Dame, Ind.	Joyce Center			T (OT)	2-2
	Ohio State	Columbus, Ohio	Value City Arena		L		2-5
	Ohio State	Columbus, Ohio	Value City Arena		L		3-5
2001-02	Ohio State	Columbus, Ohio	Value City Arena			T (OT)	4-4
	Ohio State	Columbus, Ohio	Value City Arena		L		2-3
2002-03	Notre Dame	Notre Dame, Ind.	Joyce Center			T (OT)	3-3
2002 05	Notre Dame	Notre Dame, Ind.	Joyce Center		L	1 (01)	0-2
	notic build	Detroit, Mich.	Joe Louis Arena		L		2-3
2003-04	Ohio State	Columbus, Ohio	Value City Arena	W	L		5-2
2003-04			,	VV.	L		
	Ohio State	Columbus, Ohio	Value City Arena				1-3
2004.05	N - 2	Detroit, Mich.	Joe Louis Arena		L (OT)		5-6
2004-05	Notre Dame	Notre Dame, Ind.	Joyce Center		L		1-4
	Notre Dame	Notre Dame, Ind.	Joyce Center		L		1-3
2005-06	Notre Dame	Notre Dame, Ind.	Joyce Center		L		1-4
	Notre Dame	Notre Dame, Ind.	Joyce Center		L		2-5
	Ohio State	Columbus, Ohio	Value City Arena		L		0-1
	Ohio State	Columbus, Ohio	Value City Arena	W			1-0
2006-07	Ohio State	Columbus, Ohio	Value City Arena	W			4-2
	Ohio State	Columbus, Ohio	Value City Arena			T (OT)	1-1
2007-08	Notre Dame	Notre Dame, Ind.	Joyce Center		L		1-3
	Notre Dame	Notre Dame, Ind.	Joyce Center		-	T (OT)	2-2
2008-09	Ohio State	Columbus, Ohio	Value City Arena	W (0T)			4-3
2000 07	Ohio State	Columbus, Ohio	Value City Arena	11 (01)	L		1-4
2000-10				W.	L		
2009-10	Notre Dame	Notre Dame, Ind.	Joyce Center	W		T (0T)	3-1
	Notre Dame	Notre Dame, Ind.	Joyce Center			T (OT)	2-2
	Ohio State	Columbus, Ohio	Value City Arena		L		1-3
	Ohio State	Columbus, Ohio	Value City Arena		L		2-8
2010-11	Ohio State	Columbus, Ohio	Value City Arena		L		1-6
	Ohio State	Columbus, Ohio	Value City Arena	W			4-1
2011-12	Notre Dame	Notre Dame, Ind.	Joyce Center	W			5-2
	Notre Dame	Notre Dame, Ind.	Joyce Center		L		3-4
	Notre Dame	Notre Dame, Ind.	Compton Family Ice Arena	W			2-0
	Notre Dame	Notre Dame, Ind.	Compton Family Ice Arena	W			4-2

2012-13	Ohio State	Columbus, Ohio	Value City Arena		L		3-6
	Ohio State	Columbus, Ohio	Value City Arena			T (OT)	2-2
		Detroit, Mich.	Joe Louis Arena	W			3-1
2014-15	Notre Dame	Notre Dame, Ind.	Compton Family Ice Arena		L		1-5
2017-18	Ohio State	Columbus, Ohio	Value City Arena	W			4-1
	Ohio State	Columbus, Ohio	Value City Arena	W			5-2
	Notre Dame	Notre Dame, Ind.	Compton Family Ice Arena	W			2-1
	Notre Dame	Notre Dame, Ind.	Compton Family Ice Arena		L		1-5
	Notre Dame	Notre Dame, Ind.	Compton Family Ice Arena	W (0T)			3-2
2018-19	Notre Dame	Notre Dame, Ind.	Compton Family Ice Arena		L		0-1
	Notre Dame	Notre Dame , Ind.	Compton Family Ice Arena	W			2-1
	Ohio State	Columbus, Ohio	Value City Arena		L		2-4
	Ohio State	Columbus, Ohio	Value City Arena		L		0-2
2019-20	Notre Dame	Notre Dame, Ind.	Compton Family Ice Arena	W (0T)			3-2
	Notre Dame	Notre Dame, Ind.	Compton Family Ice Arena	W			2-1
	Ohio State	Columbus, Ohio	Value City Arena			T	4-4
	Ohio State	Columbus, Ohio	Value City Arena		L		1-2
2020-21	Notre Dame	Notre Dame, Ind.	Compton Family Ice Arena	W			3-0
	Notre Dame	Notre Dame, Ind.	Compton Family Ice Arena		L		3-2

HEAD COACH JEFF JACKSON



- The 2020–21 season marks University of Notre Dame hockey coach Jeff Jackson's 16th season behind the Irish bench. During his first 15 seasons, the program has enjoyed a great deal of success, including four trips to the Frozen Four and eight conference championships.
- Jackson has over 30 years of coaching experience and led Notre Dame to back-to-back Big Ten tournament championship seasons in 2018 and 2019 while also guiding the Irish to the 2018 national title game en route to being named the Spencer Penrose Award winner as the National Coach of the Year.
- Jackson was also named the Spencer Penrose award winner in 2007 and he is one of just 14 coaches to have earned the honor multiple times (dating back to 1951).
- Additionally, Jackson is the only coach to have earned the honor multiple times in the last 16 seasons.
- Jackson's Notre Dame teams have made 10 trips to the NCAA Championship (2007–09, 2011, 2013–14, 2016–19), advancing to the Frozen Four four times and playing in the 2008 and 2018 national title games.
- During his 15-year run, Notre Dame has become one of the nation's top teams while playing in the Central Collegiate Hockey Association, Hockey East and now Big Ten.
- Under Jackson, the Irish won the CCHA regular-season title twice (2006-07 and 2008-09) while earning three Mason Cup championships (2007, 2009 and the final one in 2013).
- Then, in the team's first season in the Big Ten (2017-18), Notre Dame captured both the regular season and conference championships and followed up by once again winning the conference tournament in year two (2018-19).
- Jackson's success on the ice also has had a major impact off the ice for the Irish. With the wins came a commitment from the University that led to the new home of Irish hockey — The Compton Family lce Arena — one of the finest college hockey facilities in the nation. The venue opened for business on Oct. 21, 2011.
- Since Jackson's arrival, the Irish have had 35 players selected in the National Hockey League Entry Draft (leading into the 2020 NHL Draft), including three first round selections. In that same span, 26 players from USA Hockey's National Team Developmental Program

THE JEFF JACKSON FILE | COLLEGIATE HEAD COACHING

22nd-year as NCAA Div. I Head Coach					
Alma Mater: Michigan State ('78, '79)					
School	Seasons Record Pct.				
Lake Superior State	6	182	52	25	.751
Notre Dame	16	342	215	65	.602
TOTALS	22	524	267	90	.646

THE JEFF JACKSON FILE ADDITIONAL HEAD COACHING						
Team	Seasons	Record				
USNTDP (USHL)	3	N/A	N/A	N/A	N/A	
Guelph (OHL)	2	71	46	16	3	

	HONORS AND ACCOLADES				
Year	Award				
1990-91	CCHA Coach of the Year				
2006-07	CCHA Coach of the Year				
2006-07	Spencer Penrose Award				
2010-11	CCHA Coach of the Year				
2017-18	Spencer Penrose Award				

	JACKSON AND THE FROZEN FOUR				
Year	Team				
1992	Lake Superior State (NCAA Champion)				
1993	Lake Superior State (NCAA Runner-Up)				
1994	Lake Superior State (NCAA Champion)				
2008	University of Notre Dame (NCAA Runner–Up)				
2011	University of Notre Dame (NCAA Semifinalist)				
2017	University of Notre Dame (NCAA Semifinalist)				
2018	University of Notre Dame (NCAA Runner-Up)				

have matriculated to Notre Dame.

- During Jackson's tenure, the Irish have had eight players garner All-America honors — Bobby Nardella in 2019, Cale Morris in 2018, Anders Bjork in 2017, Robbie Russo in 2015, Anders Lee in 2013, Ian Cole and Erik Condra in 2009 and David Brown in 2007. In addition, 24 of Jackson's Notre Dame players have gone on to play in the NHL.
- Jackson entered the 2020-21 season with a 20-year collegiate record of 516-258-89 for a .649 winning percentage, the thirdhighest winning percentage among all active coaches with five years or more in Division I (entering 2020-21). His 516 career wins rank tied for 12th all-time in Division I and second among active coaches (entering 2020-21).



JEFF JAC	JEFF JACKSON RECORDS VS. DIVISION I TEAMS			
Team	W	L	т	
Air Force	3	0	0	
Alabama Huntsville	8	1	0	
Alaska	21	8	1	
Alaska Anchorage	1	0	0	
Arizona State	4	2	0	
Army	1	0	0	
Bemidji State	0	1	0	
Boston College	11	10	0	
Boston University	10	5	1	
Bowling Green	43	11	4	
Brown	0	1	0	
Canisius	1	0	0	
Clarkson	3	3	0	
Colgate	1	0	0	
Colorado College	0	1	0	
Connecticut	4	1	1	
Cornell	2	1	0	
Denver	1	5	3	
Ferris State	29	11	4	
Harvard	1	1	0	
Holy Cross	2	0	0	
Illinois-Chicago	24	2	0	
Kent State	7	0	1	
Lake Superior State	22	4	4	
Laurentian	2	0	0	
Maine	9	4	1	
Massachusetts	8	5	0	
Massachusetts Lowell	4	9	2	
Mercyhurst	1	0	2	
Merrimack	6	2	1	
Miami	20	16	10	
Michigan	35	34	8	
Michigan State	31	18	13	
Michigan Tech	7	2	1	
Minnesota	15	12	2	
Minnesota-Duluth	6	9	2	
Minnesota State	2	3	0	
Nebraska Omaha	16	3	2	
New Hampshire	6	3	1	
Niagara	2	0	0	
Northeastern	6	10	2	
North Dakota	1	2	2	
Northern Michigan	17	7	3	
Notre Dame	11	2	0	
Ohio State	36	19	8	
Penn State	12	5	3	
Princeton	4	1	0	

Providence College	10	3	2
Rensselear	7	1	0
Robert Morris	1	1	0
Sacred Heart	3	1	0
St. Cloud State	0	2	0
St. Lawrence	2	0	1
Toronto	1	0	0
Union College	1	1	0
Vermont	6	2	2
Western Michigan	31	14	11
Wisconsin	8	7	1
York University	1	0	0
POST-S	EASON RECORD VS	DIVISION I TEAMS	5
Team	w	L	%
Alabama Huntsville	1	0	1.00
Alaska	2	2	0.50
Alaska Anchorage	1	0	1.00
Bemidji State	0	1	0.00
Boston College	2	2	0.50
Boston University	3	1	0.750
Bowling Green	4	0	1.00
Clarkson	3	2	0.75
Cornell	1	0	1.00
Denver	0	1	0.00
Ferris State	2	1	0.667
Harvard	1	0	1.00
Illinois-Chicago	6	0	1.00
Lake Superior State	3	1	0.750
Maine	0	1	0.00
Massachusetts	2	2	0.500
Massachusetts Lowell	2	4	0.333
Merrimack	1	0	1.00
Miami	2	2	0.50
Michigan	12	6	0.667
Michigan State	7	1	0.875
Michigan Tech	1	0	1.00
Minnesota	4	2	.667
Minnesota-Duluth	1	2	0.333
Nebraska Omaha	2	0	1.00
New Hampshire	2	0	1.00
Northeastern	1	2	0.333
Northern Michigan	1	1	0.50
Ohio State	8	2	0.800
Penn State	2	0	1.00
Providence College	3	0	1.00
St. Cloud State	0	2	0.00



NOTRE DAME'S 2020-21 RE	CORD WHEN
Overall	8-9-1
In Big Ten regular season games	6-7-1-1-2-1
Non-conference games	2-2-0
Home	3-8-1
Road	5-1-0
Neutral	0-0-0
In overtime games	1-2-1
When Notre Dame scores first	5-3-0
When opponents score first	2-6-1
When Notre Dame leads after 1 period	3-1-0
When Notre Dame trails after 1 period	1-5-1
When score is tied after 1 period	4-3-0
When Notre Dame leads after 2 periods	3-2-0
When Notre Dame trails after 2 periods	1-6-0
When score is tied after 2 periods	4-1-1
When Notre Dame trails at any point in the third period	2-8-0
When Notre Dame outshoots opponent	5-6-1
When opponent outshoots Notre Dame	3-3-0
When shots are even	0-0-0
In Game 1 of series (reg. season)	4-4-1
In Game 2 of series (reg. season)	4-5-0
In Game 1 of Big Ten series	3-3-1
In Game 2 of Big Ten series	3-4-0
In one-goal games	7-3-1
In two-goal games	0-3-0
When scoring 0–1 goals	0-4-1
When scoring two or more goals	8-3-0
When scoring three or more goals	6-4-0

When scoring four or more goals	2-0-0
When scoring five or more goals	2-0-0
Against Ranked Opponents	
#1/1 Minnesota	2-0-0
#3/4 Michigan	2-0-0
#8/9 Michigan	0-2-0
#14/ Ohio State	1-1-0
#20/ Arizona State	1-1-0
#20/Wisconsin	0-2-0
Total	6-6-0
Month-By-Month	
Notre Dame in November	2-2-0
Notre Dame in December	2-3-1
Notre Dame in January	4-4-0
Notre Dame in February	0-0-0
Notre Dame in March	0-0-0
Vs. Conferences	
BigTen	5-6-1



	HE LAST TIME
	TEAM
Notre Dame won in overtime	January 29, 2021 at Penn State (3–2; Spencer Stastney GWG)
Notre Dame lost in overtime	January 28, 2021 at Penn State (2–1)
Notre Dame tied in overtime	December 19, 2020 vs. Michigan State (1-1)
Notre Dame scored 10 or more goals in a game	December 29, 2010 vs. Canisius (10-2)
Notre Dame allowed 10 or more goals in a game	March 12, 2005 at Michigan (10–1)
Notre Dame had a home shutout	December 12, 2020 vs. Ohio State (Dylan St. Cyr, 20 saves)
Notre Dame had a road shutout	March 6, 2020 at Minnesota (Cale Morris, 12 saves)
Notre Dame had a neutral site shutout	October 13, 2018 vs. Providence (Cale Morris, 22 saves)
Notre Dame was shutout at home	November 13, 2020 vs. Wisconsin (Robbie Beydoun 25 saves)
Notre Dame was shutout on the road or neutral	December 6, 2019 at Boston College (Spencer Knight, 26 saves; 4–0)
Notre Dame won 1–0	March 6, 2020 at Minnesota (Cale Morris, 12 saves)
Notre Dame had 40 or more shots in a game	January 9, 2021 vs. Arizona State in a 5–4 win (41 Shots)
Notre Dame had 50 or more shots in a game	October 7, 2016 vs. Arizona State (51 shots)
Notre Dame surrendered 40 or more shots in a game	January 31, 2020 at Penn State in a 3-3 OT tie/ND shootout win (48 Shots)
Notre Dame surrendered 50 or more shots in a game	January 25, 2019 vs. Michigan State (52 shots)
Notre Dame had three PP goals in a game	January 25, 2020 vs. Wisconsin (5–2 win)
Notre Dame had four PP goals in a game	October 7, 2016 vs. Arizona State (9–2 win; 6 PPG)
Notre Dame had six PP goals in a game	October 7, 2016 vs. Arizona State (9-2 win) February 13, 2009 vs. Northern Michigan (9-5 win)
Notre Dame had one short-handed goal	January 10, 2021 vs. Arizona State (Max Ellis, 5–3 loss)
Notre Dame had two short-handed goals	October 20, 2018 at Omaha (Cal Burke and Bobby Nardella, 8–2 win) January 7, 2011 at Northern Michigan (8–1 win)
Notre Dame surrendered five PP goals	December 4, 2004 vs. Michigan (8–0 loss)
Notre Dame surrendered four PP goals	February 1, 2013 at Ohio State (6-3 loss)
Notre Dame surrendered three PP goals	December 13, 2020 vs. Ohio State (3-2 loss)
Notre Dame surrendered two short-handed goals	February 8, 2013 vs. Michigan (7–4 win)
Notre Dame played a #1 ranked team	January 16, 2021 at Minnesota (W, 2–1)
Notre Dame tied a #1 ranked team	October 13 2017 vs. Denver (T, 2-2 in OT)
Notre Dame defeated a #1 ranked team	January 16, 2021 at Minnesota (W, 2–1)
Notre Dame defeated a #1 ranked team at home	November 8, 2013 vs. Minnesota (W, 4-1)
Notre Dame swept a series vs. a #1 ranked team	January 15–16, 2021 at Minnesota (W, 2–1 & 3–1)
Notre Dame swept a series versus a top-10 opponent	January 15–16, 2021 at #1 Minnesota (W, 2–1 & 3–1)
Notre Dame erased a two-goal deficit to win or tie	December 4, 2020 vs. Arizona State (W, 5-4)
Notre Dame erased a two-goal, third period deficit to win	December 4, 2020 vs. Arizona State (W, 5-4)
	March 1, 2019 vs. Penn State (W, 5-4)
Had at least eight penalty kills	October 20, 2018 at Omaha (ND 8-for-9 on the PK)
Notre Dame took zero penalties in a game	Jan. 29, 2021 at Penn State (W, 3-2)



	INDIVIDUAL
Notre Dame player scored a hat trick	November 14, 2020 - Colin Theisen vs. Wisconsin
Notre Dame defenseman scored a hat trick	January 18, 2015 – Robbie Russo at UConn
Notre Dame player scored four goals	October 19, 1995 – Brian Urick at Alaska Fairbanks
Notre Dame player scored five goals	December 29, 1971 – Ian Williams at Dartmouth
Notre Dame player had three assists	November 14, 2020 - Alex Steeves vs. Wisconsin
Notre Dame player had four assists	January 25, 2019 – Mike O'Leary vs. Michigan State
Notre Dame player had five assists	October 21, 1994 – Jamie Ling vs. Waterloo (2–5–7)
Notre Dame player had four points	January 25, 2020 – Alex Steeves vs. Wisconsin (1-3-4)
Notre Dame player had five points	October 20, 2018 – Bobby Nardella and Cal Burke at Omaha
Notre Dame player had six points	October 21, 1994 – Jamie Ling vs. Waterloo (2–5–7)
Notre Dame player had seven points	October 21, 1994 – Jamie Ling vs. Waterloo (2–5–7)
Notre Dame goalie made 35+ saves	January 31, 2020 – Cale Morris at Penn State, 45 saves (T, 3–3)
Notre Dame goalie made 40+ saves	January 31, 2020 – Cale Morris at Penn State, 45 saves (T, 3–3)
Notre Dame goalie made 50+ saves	February 3, 2018 – Cale Morris at Penn State, 55 saves (T, 2–2)
Opposing player scored a hat trick	January 24, 2019 – Cole Caufield of Wisconsin
Opposing player scored four goals	March 12, 1994 – Colin Ward of Western Michigan
Opposing player scored five goals	November 10, 1973 – Tom Ross of Michigan State
Opposing player had four assists	December 2, 2011 – Ludwig Karlsson of Northeastern (0–4–4)
Opposing player had five assists	January 20, 1996 – Kevin Hilton of Michigan (0–5–5)
Opposing player had four points	December 8, 2018 – Chase Berger (1–3–4) and Evan Barratt (1–3–4) of Penn State
Opposing player had five points	January 27, 2001 – Jeff Hamilton of Yale (2-3-5)
Opposing player had six points	January 11, 1994 – John Gruden of Ferris State (4–3–7)
Opposing player had seven points	January 11, 1994 – John Gruden of Ferris State (4–3–7)
Opposing goalie made 35+ saves	January22, 2021 – Strauss Mann of Michigan, 35 saves (UM, 3–1)
Opposing goalie made 40+ saves	December 20, 2020 – Drew DeRidder of Michigan State, 42 saves (MSU, 4–3 OT)
Opposing goalie made 50+ saves	March 6, 2015 – Steve Mastalerz of UMass, 75 saves (4–3 ND loss)
Notre Dame had a penalty shot	March 29, 2019 Cal Burke (saved vs. Clarkson in NCAA Northeast Region Semifinal) January 21, 2017 - Joe Wegwerth (saved vs. New Hampshire)
Notre Dame scored on a penalty shot	December 6, 2013 – Jeff Costello (vs. UMass) March 16, 2013 – Bryan Rust (vs. Bowling Green)
Opponent had a penalty shot	January 5, 2020 Ethen Frank, Western Michigan (saved by Cale Morris, 4-1 win) January 3, 2020 Jason Polin, Western Michigan (saved by Cale Morris, 1-1 tie) February 3, 2018 - Andrew Strurtz, Penn State (saved by Cale Morris in OT in 2-2 tie) January 19, 2018 - Trent Frederic, Wisconsin (scored on Cale Morris, 4-2 ND win) March 10, 2017 - Shane Kavanagh, Providence (vs. Cal Petersen, missed wide, 5-0 ND win) January 29, 2016 - Colin White, Boston College (saved by Cal Petersen, 4-0 ND loss) January 22, 2016 - Ara Nazarian, New Hampshire (scored on Cal Petersen, 5-1 ND win) December 10, 2015 - Colin White, Boston College (saved by Cal Petersen, 4-3 ND win)



2020-21 COMBINED STATS

Date	Opponent		Score	Att.
* Nov 13	WISCONSIN	L	0-2	0
* Nov 14	WISCONSIN	L	3-5	0
* Nov 27	at #4 Michigan	W	3-2	0
* Nov 28	at #4 Michigan	W	2-1	0
Dec 03	#20 ARIZONA STATE	L	3-6	0
Dec 04	#20 ARIZONA STATE	W	5-4	0
Dec 12	#14 OHIO STATE	W	3-0	0
Dec 13	#14 OHIO STATE	L	2-3	0
Dec 19	MICHIGAN STATE	Tot	1-1	0
Dec 20	MICHIGAN STATE	Lot	3-4	0
Jan 09	ARIZONA STATE	W	5-4	74
Jan 10	ARIZONA STATE	Ľ	3-5	0
* Jan 15	at #1 Minnesota	Ŵ	3-2	116
* Jan 16	at #1 Minnesota	w	2-1	0
* Jan 21	#8 MICHIGAN	Ľ	1-5	136
Jan 22	#8 MICHIGAN	L	1-3	138
[•] Jan 28	at Penn State	Lot	1-2	175
* Jan 29	at Penn State	Wot	3-2	194
Jan 25	al Fenn State	WOL	J-2	134
TEAM STA		ND		OPP
SHOT STA	t attempts	44-573		52-500
Shot pct.	allempis	.077		.104
	m o			
Goals/Gar		2.4		2.9
Shots/Gar		31.8		27.8
POWER PL		4.40		44.40
Goals-Pov		4-40		11-49
Conversio		.100		.224
Shot Atter		68		71
Shot Perc		.059		.155
GOAL BRE				
Power Pla	5	4		11
Short-han		1		0
Empty net		1		1
Penalty		0		0
Unassiste	d	5		1
Overtime		1		2
Shootout		0		0
Delayed F	enalty	0		0
PENALTIES				
Number		55		49
Minutes		143		120
Penalties/	Game	3.1		2.7
Pen minut		7.9		6.7
FACEOFFS		522-470		470-522
Faceoff W		.526		.474
	TS (Made-Att)	.520		0-2
0100100		2-2		0-2

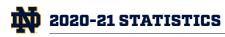
Red	cord:	Overa	II		Hom	ne		Away	Ν	leutra	I
ALL	GAMES	8-9-1			3-8-	1		5-1-0		0-0-0	
CO	NFERENCE	6-7-1			1-6-	1		5-1-0		0-0-0	
	N-CONFERENCE	2-2-0			2-2-			0-0-0		0-0-0	
						•					
##	Player	g	р	g	а	pts	sh	sh%	pen-min	рр	sh
16	Alex Steeves	1	8	9	6	15	72	.125	3-6	0	0
18	Graham Slaggert	1	6	4	10	14	22	.182	3-6	0	0
15	Michael Graham	1	8	2	8	10	23	.087	4-8	0	0
21	Max Ellis		7	3	6	9	43		3-6	1	1
4	Nick Leivermann		8	2	7	9	55	.036	1-2	0 0	Ó
19	Landon Slaggert		4	4	4	8	25	.160	3-6	1	Õ
24	Spencer Stastney		8	3	5	8	34	.088	1-2	0	0
24 9	Grant Silianoff		7	4	2	6	17	.235	0-0	0	0
9 13	Colin Theisen		7	4	2	6	48		6-34	1	0
				4	2						
2	Nate Clurman		6			6	28		5-10	0	0
27	Trevor Janicke		8	1	4	5	27		1-2	1	0
25	Solag Bakich		7	2	2	4	26		4-8	0	0
20	Jake Pivonka		8	1	3	4	30		3-6	0	0
5	Matt Hellickson		8	1	2	3	29	.034	3-6	0	0
14	Jesse Lansdell	1	7	1	2	3	11	.091	1-2	0	0
12	Ryder Rolston	1	7	0	2	2	26	.000	3-17	0	0
29	Charlie Raith	1	5	0	1	1	14	.000	0-0	0	0
6	Jake Boltmann		8	0	0	0	4	.000	3-6	0	0
10	Cam Burke		9	0	0	0	7	.000	1-2	0	0
17	Pierce Crawford	1	6	0	0	0	9	.000	1-2	0	0
26	Zach Plucinski		8	0	0	0	23	.000	4-8	0	0
33	Nick Sanford		1	Õ	Õ	Õ	0		0-0	Õ	Õ
8	Matt Steeves		2	Õ	Õ	Õ	Ō	.000	0-0	Õ	Õ
	TEAM		9	Õ	Õ	Õ	Õ	.000	2-4	Õ	Õ
<u></u>	Total	1	8	44	69	113	573	.077	55-143	4	1
	Opponents		8	52	91	143	500	.104	49-120	11	0
	opponente		Ű	02	01	110	000		10 120		Ũ
##	Goalie	gp		min	ga	ga	avg	saves	save%	w-l-t	
1	Dylan St. Cyr	13	1	664:57	31		2.80	287	.903	5-6-0)
30	Ryan Bischel	8		420:39	20		2.85	161	.890	3-3-1	
ТΜ	EMPTY NET	9		8:04	1		-	0	.000	0-0-0)
	Total	18	1	093:40	52	1	2.85	448	.896	8-9-1	
	Opponents	18	1	093:40	44	2	2.41	529	.923	9-8-1	
A ++.	endance Summary					N	n		Junanant		
Tota						34			Dpponent 485		
	es/Avg Per Date					12/2			6/81		
						0/			0/01		
net	ıtral Site #/Avg					0/	0				
Goa	als by Period	1s	st	2nd	3rd	OT	Т	otal			
Not	re Dame	1	1	15	17	1		44			
Орр	oonents	14	4	17	19	2		52			
She	ots by Period	1s	+	2nd	3rd	от	т	otal			
	re Dame	19		179	194	9		573			
	ponents	14		193	150	9		500			
	res by Period	15		2nd	3rd	<u>0</u> T		otal			
	re Dame	13		176	131	7		448			
Opp	oonents	18	J	164	177	8		529			



5050-51 **TEVDERS**

##	Points	GP	G	Α	Pts	
16	Alex Steeves	18	9	6	15	
18	Graham Slaggert	16	4	10	14	
	Michael Graham	18	2	8	10	
21		17	3	6	9	
4	Nick Leivermann	18	2	7	9	
19	Landon Slaggert	14	4	4	8	
	Spencer Stastney	18	3	5	8	
9	Grant Silianoff	17	4	2	6	
	Colin Theisen	17	4	2	6	
2	Nate Clurman	16	3	3	6	
2	Nate Oluman	10	0	0	0	
	Goals	GP	G	Α	Pts	
	Alex Steeves	18	9	6	15	
	Graham Slaggert	16	4	10	14	
	Landon Slaggert	14	4	4	8	
9	Grant Silianoff	17	4	2	6	
13	Colin Theisen	17	4	2	6	
	Max Ellis	17	3	6	9	
24	Spencer Stastney	18	3	5	8	
2	Nate Clurman	16	3	3	6	
15	Michael Graham	18	2	8	10	
4	Nick Leivermann	18	2	7	9	
##	Power-Play Goals	GP	PI	PG		
19	Landon Slaggert	14		1		
21	Max Ellis	17		1		
27	Trevor Janicke	18		1		
13	Colin Theisen	17		1		
##	Short-Handed Goals	GP	SI	IG		
21	Max Ellis	17		1		
##	Game Winning Goale	GP	G۷			
<u>**</u> 18	Game-Winning Goals Graham Slaggert	16	av	2		
10	Gianani Siayyen	10		2		
##	Plus/Minus	GP		+/-		
	Graham Slaggert	16		+8		
24	Spencer Stastney	18		+4		
16	Alex Steeves	18		+4		
19	Landon Slaggert	14		+4		
9	Grant Silianoff	17		+4		
15	Michael Graham	18		+2		
21	Max Ellis	17		+2		
4	Nick Leivermann	18		+1		
27		18		+1		
~~	Charlie Raith	15		+1		
29		10		• •		

##	Assists	GP	G	Α	Pts	Sh	
18	Graham Slaggert	16	4	10	14	22	
15		18	2	8	10	23	
4	Nick Leivermann	18	2	7	9	55	
	Alex Steeves	18	9	6	15	72	
21	Max Ellis	17	3	6	9	43	
24	1 5	18	3	5	8	34	
19		14	4	4	8	25	
27	Trevor Janicke	18	1	4	5	27	
2	Nate Clurman	16	3	3	6	28	
20	Jake Pivonka	18	1	3	4	30	
##	Shots	GP	G	Α	Pts	Sh	Sh%
16	Alex Steeves	18	9	6	15	72	.125
4	Nick Leivermann	18	2	7	9	55	.036
	Colin Theisen	17	4	2	6	48	.083
21	Max Ellis	17	3	6	9	43	.070
24		18	3	5	8	34	.088
20		18	1	3	4	30	.033
5	Matt Hellickson	18	1	2	3	29	.034
2	Nate Clurman	16	3	3	6	28	.107
27	Trevor Janicke	18	1	4	5	27	.037
25	Solag Bakich	17	2	2	4	26	.077
##	Shot Pct.	GP	G	A	Pts	Sh	Sh%
9	Grant Silianoff	17	4	2	6	17	.235
	Graham Slaggert	16 14	4 4	10 4	14 8	22 25	.182 .160
16	Landon Slaggert Alex Steeves	14	4 9	4 6	0 15	23 72	.125
2	Nate Clurman	16	3	3	6	28	.125
	Jesse Lansdell	17	1	2	3	11	.091
	Spencer Stastney	18	3	5	8	34	.088
	Michael Graham	18	2	8	10	23	.087
	Colin Theisen	17	4	2	6	48	.083
	Solag Bakich	17	2	2	4	26	.077
##	Penalties	GP	Р	en	Min		
13		17		6	34		
2	Nate Clurman	16		5	10		
25	Solag Bakich	17		4	8		
15	Michael Graham	18		4	8		
26	Zach Plucinski	18		4	8		
6	Jake Boltmann	8		3	6		
21	Max Ellis	17		3	6		
20	Jake Pivonka	18		3	6		
12	2	17		3	17		
16	Alex Steeves	18		3	6		
##	Penalty Minutes	GP	Р	en	Min		
13		17		6	34		
12	Ryder Rolston	17		3	17		
2	Nate Clurman	16		5	10		
25		17		4	8		
	Zach Plucinski	18		4	8		
	Michael Graham	18		4	8		
5	Matt Hellickson	18		3	6		
	Graham Slaggert	16		3	6		
	Landon Slaggert	14		3	6		
16	Alex Steeves	18		3	6		



2020-21 RESULTS

Date	Opponent		Score	Att.
Nov 13	WISCONSIN	L	0-2	0
Nov 14	WISCONSIN	L	3-5	0
Nov 27	at #4 Michigan	W	3-2	0
Nov 28	at #4 Michigan	W	2-1	0
Dec 03	#20 ARIZONA STATE	L	3-6	0
Dec 04	#20 ARIZONA STATE	W	5-4	0
Dec 12	#14 OHIO STATE	W	3-0	0
Dec 13	#14 OHIO STATE	L	2-3	0
Dec 19	MICHIGAN STATE	Tot	1-1	0
Dec 20	MICHIGAN STATE	Lot	3-4	0
Jan 09	ARIZONA STATE	W	5-4	74
Jan 10	ARIZONA STATE	L	3-5	0
Jan 15	at #1 Minnesota	W	3-2	116
Jan 16	at #1 Minnesota	W	2-1	0
Jan 21	#8 MICHIGAN	L	1-5	136
Jan 22	#8 MICHIGAN	L	1-3	138
Jan 28	at Penn State	Lot	1-2	175
Jan 29	at Penn State	Wot	3-2	194
EAM STAT	ISTICS	NE)	OPP
HOT STAT				
Goals-Shot		44-573	3	52-500
Shot pct.		.077		.104
Goals/Game	2	2.4		2.9
Shots/Game		31.8	3	27.8
OWER PLA				
Goals-Powe		4-40)	11-49
Conversion	,	.100)	.224
Shot Attemp	ots	68	3	71
Shot Percer		.059		.155
OAL BREA	KDOWN			
Power Play		4	Ļ	11
Short-hande	ed	1		0
Empty net		1		1
Penalty		()	0
Unassisted		5	5	1
Overtime		1		2
Shootout		()	0
Delayed Pe	naltv	Ċ)	0
ENALTIES				
Number		55	5	49
Minutes		143		120
Penalties/G	ame	3.1		2.7
Pen minutes		7.9		6.7
ACEOFFS (522-470		470-522
Faceoff W-L		.526		.474
	S (Made-Att)	2-2		0-2

16 Alex Steeves 18 9 6 15 72 .125 3-6 0 0 18 Graham Slaggert 16 4 10 14 22 .182 3-6 0 0 15 Michael Graham 18 2 8 10 23 .087 4-8 0 0 21 Max Ellis 17 3 6 9 43 .070 3-6 1 1 4 Nick Leivermann 18 2 7 9 55 .036 1-2 0 0 19 Landon Slaggert 14 4 4 8 25 .160 3-6 1 0 24 Spencer Stastney 18 3 5 8 34 .088 1-2 0 0 13 Colin Theisen 17 4 2 6 17 .235 0-0 0 0 27 Trevor Janicke 18 1 4 5 27 .037 1-2 1 0		ord:	Overal		Hon			Away		Veutra	I
NON-CONFERENCE 2-2-0 2-2-0 0-0-0 0-0-0 ## Player gp g a pts sh sh% per-min pp sf 16 Alex Steeves 18 9 6 15 72 125 3-6 0 0 15 Michael Graham 18 2 8 10 23 0.087 4-8 0 0 14 Nick Leivermann 18 2 7 9 55 0.36 1-2 0 0 24 Spencer Stastney 18 3 5 8 34 0.88 1-2 0											
## Player gp g a pts sh sh% pen-min pp sf 16 Alex Steeves 18 9 6 15 72 125 3-6 0 0 15 Michael Graham 18 2 8 10 23 0.87 4.8 0 0 21 Max Ellis 17 3 6 9 43 0.70 3-6 1 0 19 Landon Slaggert 14 4 4 8 25 160 3-6 1 0	CO	NFERENCE						5-1-0		0-0-0	
16 Alex Steeves 18 9 6 15 72 .125 3.6 0 0 18 Graham Slaggert 16 4 10 14 22 .182 3.6 0 0 15 Michael Graham 18 2 8 10 23 .087 4.8 0 0 14 Nick Leivermann 18 2 7 9 55 .036 1.2 0 0 19 Landon Slaggert 14 4 4 82 25 .160 3.6 1 0 0 24 Spencer Stastney 18 3 5 8 34 .088 1.2 0 0 13 Colin Theisen 17 4 2 6 48 .033 -36 0 0 14 Jase Evonta 18 1 3 4 .00 .33 36 0 0 0 0 0 0 0 0 0 0 0 0 0 0	NO	N-CONFERENCE	2-2-0		2-2-	0		0-0-0		0-0-0	
18 Graham Slaggert 16 4 10 14 22 .182 3.6 0 0 15 Michael Graham 18 2 8 10 23 .087 4.8 0 0 21 Max Ellis 17 3 6 9 43 .070 3.6 1 1 4 Nick Leivermann 18 2 7 9 55 .036 1-2 0 0 19 Landon Slaggert 14 4 4 8 25 .160 3.6 1 0 <t< td=""><td>##</td><td></td><td></td><td></td><td></td><td></td><td></td><td></td><td></td><td>рр</td><td>sh</td></t<>	##									рр	sh
15 Michael Graham 18 2 8 10 23 .087 4-8 0 C 21 Max Ellis 17 3 6 9 43 .070 3-6 1 1 4 Nick Leivermann 18 2 7 9 55 .036 1-2 0 C 24 Spencer Stastney 18 3 5 8 34 .088 1-2 0 C 24 Spencer Stastney 18 3 5 8 34 .088 1-2 0 C 20 Nate Clurman 16 3 6 28 .007 7-4 0 C 20 Jake Pivonka 18 1 4 5 27 .037 1-2 1 C 20 Jake Pivonka 18 1 2 3 29 .034 3-6 0 C 20 Charine Rath 15 0 1 14 .000 3-0 0 0 C 0 <td< td=""><td>16</td><td></td><td></td><td></td><td></td><td></td><td></td><td></td><td></td><td>0</td><td>0</td></td<>	16									0	0
21 Max Ellis 17 3 6 9 43 0.70 3-6 1 1 4 Nick Leivermann 18 2 7 9 55 0.36 1-2 0 0 19 Landon Slaggert 14 4 4 8 25 160 3-6 1 0 24 Spencer Stastney 18 3 5 8 34 0.083 1-2 0 0 2 Scaper Stastney 18 3 5 8 34 0.083 6-34 1 0 0 2 Nate Clurman 16 3 3 6 28 107 5-10 0 0 2 Nate Clurman 16 3 3 6 28 107 7-10 1 0 0 0 7 7 9 53 0.033 3-6 0 0 0 0 0 0 0 0 0 0 0 0 0 0 0 0 0 0<	18									0	0
4 Nick Leivermann 18 2 7 9 55 .036 1-2 0 0 19 Landon Slaggert 14 4 4 8 25 .160 3-6 1 0 24 Spencer Stastney 18 3 5 8 34 .088 1-2 0 0 13 Colin Theisen 17 4 2 6 48 .083 6-34 1 0 2 Nate Clurman 16 3 3 6 28 .107 5-10 0 0 25 Solag Bakich 17 2 2 4 26 .077 4-8 0 0 25 Solag Bakich 17 2 2 4 20 .033 .3-6 0 0 20 Jake Bolton 17 0 2 2 26 .000 3-17 0 0 0 0 0 0 0 0 0 0 0 0 0 0 0 0	15									-	0
19 Landon Slaggert 14 4 8 25 .160 3-6 1 0 24 Spencer Stastney 18 3 5 8 34 .088 1-2 0 0 9 Grant Silianoff 17 4 2 6 17 .235 0-0 0 0 13 Colin Theisen 17 4 2 6 17 .235 0-0 0 0 20 Nate Clurman 16 3 3 6 28 .007 1-2 1 0 0 20 Jake Pivonka 18 1 2 3 29 .034 3-6 0 0 14 Jesse Lansdell 17 1 2 3 11 .091 1-2 0 <td></td> <td>1</td>											1
24 Spencer Stastney 18 3 5 8 34 .088 1-2 0 0 9 Grant Silianoff 17 4 2 6 17 .235 0-0 0 0 13 Colin Theisen 17 4 2 6 48 .083 6-34 1 0 2 Nate Clurman 16 3 3 6 28 .107 5-10 0 0 27 Trevor Janicke 18 1 4 5 27 .037 1-2 1 0 0 20 Jake Pivonka 18 1 3 4 30 .033 3-6 0 0 14 Jesse Lansdell 17 1 2 3 11 .091 1-2 0 <td></td> <td></td> <td></td> <td></td> <td></td> <td></td> <td></td> <td></td> <td></td> <td>-</td> <td>0</td>										-	0
9 Grant Silianoff 17 4 2 6 17 .235 0-0 0 0 13 Colin Theisen 17 4 2 6 48 .083 6.34 1 0 2 Nate Clurman 16 3 3 6 28 .107 5.10 0 0 0 27 Trevor Janicke 18 1 4 5 27 .037 1-2 1 0 <td></td> <td></td> <td></td> <td>-</td> <td></td> <td></td> <td></td> <td></td> <td></td> <td></td> <td>0</td>				-							0
13 Colin Theisen 17 4 2 6 48 .083 6.34 1 0 2 Nate Clurman 16 3 3 6 28 .107 5.10 0 0 27 Trevor Janicke 18 1 4 5 27 .037 1.2 1 0 0 25 Solag Bakich 17 2 2 4 26 .077 4.8 0 0 20 Jake Pivonka 18 1 3 4 30 .033 3.6 0 0 14 Jesse Lansdell 17 1 2 3 11 .091 1.2 0 0 12 Ryder Rolston 17 0 2 2 6 .000 3.17 0 0 29 Charlie Raith 15 0 1 14 .000 3.6 0 0 0 0 0 0 0 0 0 0 0 0 0 0 0 0 <td></td> <td>0</td>											0
2 Nate Clurman 16 3 3 6 28 .107 5.10 0 0 27 Trevor Janicke 18 1 4 5 27 .037 1.2 1 0 25 Solag Bakich 17 2 2 4 26 .077 4.8 0 0 20 Jake Pivonka 18 1 3 4 30 .033 3-6 0 0 20 Jake Pivonka 18 1 2 3 11 .091 1-2 0 0 20 Ryder Rolston 17 0 2 2 26 .000 3.17 0 0 29 Charlie Raith 15 0 1 1 4 .000 3-6 0											0
27 Trevor Janicke 18 1 4 5 27 .037 1-2 1 0 25 Solag Bakich 17 2 2 4 26 .077 4-8 0 0 20 Jake Pivonka 18 1 3 4 30 .033 3-6 0 0 5 Matt Hellickson 18 1 2 3 29 .034 3-6 0 0 14 Jesse Lansdell 17 1 2 3 11 .091 1-2 0 0 10 Carn Burke 9 0 0 7 .000 1-2 0 0 17 Pierce Crawford 16 0 0 9 .000 1-2 0										-	0
25 Solag Bakich 17 2 2 4 26 .077 4.8 0 0 20 Jake Pivonka 18 1 3 4 30 .033 3.6 0 0 5 Matt Hellickson 18 1 2 3 29 .034 3.6 0 0 14 Jesse Lansdell 17 1 2 3 11 .091 1.2 0 0 0 12 Ryder Rolston 17 0 2 26 .000 3.11 .091 1.2 0 0 0 29 Charlie Raith 15 0 1 1 14 .000 0.0 0										-	0
20 Jake Pivonka 18 1 3 4 30 .033 3-6 0 0 5 Matt Hellickson 18 1 2 3 29 .034 3-6 0 0 14 Jesse Lansdell 17 1 2 3 11 .091 1-2 0 0 12 Ryder Rolston 17 0 2 2 26 .000 3-17 0 0 29 Charlie Raith 15 0 1 14 .000 0-0 0											0
5 Matt Hellickson 18 1 2 3 29 .034 3-6 0 0 14 Jesse Lansdell 17 1 2 3 11 .091 1-2 0 0 12 Ryder Rolston 17 0 2 2 26 .000 3-17 0 0 29 Charlie Raith 15 0 1 1 14 .000 0-0 0 0 6 Jake Boltmann 8 0 0 4 .000 1-2 0 0 10 Cam Burke 9 0 0 7 .000 1-2 0 0 10 Casch Plucinski 18 0<										-	0
14 Jesse Lansdell 17 1 2 3 11 .091 1-2 0 0 12 Ryder Rolston 17 0 2 2 26 .000 3-17 0 0 29 Charlie Raith 15 0 1 1 14 .000 0-0 0 0 6 Jake Boltmann 8 0 0 4 .000 3-6 0 0 10 Cam Burke 9 0 0 7 .000 1-2 0 0 17 Pierce Crawford 16 0 0 9 .000 1-2 0 0 2 Zach Plucinski 18 0 0 0 0 .000 0 0 0 0 0 0 33 Nick Sanford 1 0 <td></td> <td>0</td>											0
12 Ryder Rolston 17 0 2 2 26 .000 3-17 0 0 29 Charlie Raith 15 0 1 1 14 .000 0-0 0 0 6 Jake Boltmann 8 0 0 4 .000 3-6 0 0 10 Cam Burke 9 0 0 7 .000 1-2 0 0 17 Pierce Crawford 16 0 0 9 .000 1-2 0 0 26 Zach Plucinski 18 0 0 0 0.000 0-0 0 0 33 Nick Sanford 1 0 0 0 0.000 0-0 0											0
29 Charlie Raith 15 0 1 1 14 .000 0-0 0 0 6 Jake Boltmann 8 0 0 4 .000 3-6 0 0 10 Cam Burke 9 0 0 0 7 .000 1-2 0 0 17 Pierce Crawford 16 0 0 9 .000 1-2 0 0 26 Zach Plucinski 18 0 0 0 0.00 4-8 0 0 23 Nick Sanford 1 0 0 0 0.000 0-0 0 0 33 Nick Sanford 1 0 0 0 0.000 0-0 0 <td></td> <td>0</td>											0
6 Jake Boltmann 8 0 0 4 .000 3-6 0 0 10 Cam Burke 9 0 0 7 .000 1-2 0 0 17 Pierce Crawford 16 0 0 9 .000 1-2 0 0 26 Zach Plucinski 18 0 0 0 23 .000 4-8 0 0 33 Nick Sanford 1 0 0 0 0.000 0-0 0 0 8 Matt Steeves 2 0 0 0 0.000 2-4 0 0 Total 18 44 69 113 573 .077 55-143 4 1 Opponents 18 52 91 143 500 .104 49-120 11 0 ## Coalie gp min ga gaavg saves save% w-I-t 1 0 .000 .0-0 .000 .0-0 .0 .0 .0 <td></td> <td>0</td>											0
10 Cam Burke 9 0 0 7 .000 1-2 0 0 17 Pierce Crawford 16 0 0 9 .000 1-2 0 0 26 Zach Plucinski 18 0 0 23 .000 4-8 0 0 26 Zach Plucinski 18 0 0 0 0.000 0-0 0 0 33 Nick Sanford 1 0 0 0 0 0.000 0-0 0 0 33 Nick Sanford 1 0 0 0 0 0.000 0-0 0 <td></td> <td>0</td>											0
17 Pierce Crawford 16 0 0 9 .000 1-2 0 0 26 Zach Plucinski 18 0 0 23 .000 4-8 0 0 23 Nick Sanford 1 0 0 0 0.000 0-0 0 0 33 Nick Sanford 1 0 0 0 0 0.000 0-0 0 0 33 Nick Sanford 1 0 0 0 0 0.000 0-0 0											0
26 Zach Plucinski 18 0 0 23 .000 4-8 0 0 33 Nick Sanford 1 0 0 0 .000 0-0 0 0 34 Matt Steeves 2 0 0 0 0.000 0-0 0 0 7 TEAM 9 0 0 0 0.000 2-4 0 0 Total 18 44 69 113 573 .077 55-143 4 1 Opponents 18 52 91 143 500 .104 49-120 11 0 ## Goalie gp min ga gaavg saves save% w-t-t 1 Dylan St. Cyr 13 664:57 31 2.80 287 .903 5-6-0 30 Ryan Bischel 8 420:39 20 2.85 161 .890 3-3-1 TM EMPTY NET 9 8:04 1 - 0 .000 0-0										-	0
33 Nick Sanford 1 0 0 0 0.000 0-0 0 0 8 Matt Steeves 2 0 0 0 0.000 0-0 0 0 T TEAM 9 0 0 0 0 0.000 2-4 0 0 Total 18 44 69 113 573 .077 55-143 4 1 0pponents 18 52 91 143 500 .104 49-120 11 0 ## Goalie gp min ga gaavg saves save% w-I-t 1 Dylan St. Cyr 13 664:57 31 2.80 287 .903 5-6-0 30 Ryan Bischel 8 420:39 20 2.85 161 .890 3-3-1 TM EMPTY NET 9 8:04 1 - 0 .000 0-0-0 Total 18 1093:40 52 2.85 448 .896 8-9-1											0
8 Matt Steeves 2 0 0 0 0.000 0-0 0 0 TM TEAM 9 0 0 0 0 0.000 2-4 0 0 Total 18 44 69 113 573 0.07 55-143 4 1 Opponents 18 52 91 143 500 .104 49-120 11 0 ## Goalie gp min ga gaavg saves save% w-I-t 1 Dylan St. Cyr 13 664:57 31 2.80 287 .903 5-6-0 30 Ryan Bischel 8 420:39 20 2.85 161 .890 3-3-1 TM EMPTY NET 9 8:04 1 - 0 .000 .0-0 Total 18 1093:40 52 2.85 448 .896 8-9-1 Opponents 18											0
TM TEAM 9 0 0 0 0.000 2-4 0 0 Total 18 44 69 113 573 .077 55-143 4 1 Opponents 18 52 91 143 500 .104 49-120 11 0 ## Goalie gp min ga gaavg saves save% w-I-t 1 Dylan St. Cyr 13 664:57 31 2.80 287 .903 5-6-0 30 Ryan Bischel 8 420:39 20 2.85 161 .890 3-3-1 TM EMPTY NET 9 8:04 1 - 0 .000 0-00 Total 18 1093:40 52 2.85 448 .896 .8-9-1 Opponents 18 1093:40 44 2.41 529 .923 9-8-1 Total 348 485 0/0 <										-	0
Total Opponents 18 44 69 113 573 .077 55-143 4 1 W Goalie gp min ga gaavg saves save% w-I-t 1 Dylan St. Cyr 13 664:57 31 2.80 287 .903 5-6-0 30 Ryan Bischel 8 420:39 20 2.85 161 .890 3-3-1 TM EMPTY NET 9 8:04 1 - 0 .000 0-00 Total 18 1093:40 52 2.85 448 .896 8-9-1 Opponents 18 1093:40 44 2.41 529 .923 9-8-1 Attendance Summary ND Opponent 348 485 0481 Dates/Avg Per Date 12/29 6/81 0/0 6/81 0/0 Goals by Period 1st 2nd 3rd OT Total 0/0 Notre Dame										-	0
Opponents 18 52 91 143 500 .104 49-120 11 0 ## Goalie gp min ga gaavg saves save% w-I-t 1 Dylan St. Cyr 13 664:57 31 2.80 287 .903 5-6-0 30 Ryan Bischel 8 420:39 20 2.85 161 .890 3-3-1 TM EMPTY NET 9 8:04 1 - 0 .000 0-0-0 Total 18 1093:40 52 2.85 448 .896 8-9-1 Opponents 18 1093:40 44 2.41 529 .923 9-8-1 Attendance Summary ND Opponent Total 348 485 0481 0/0 14 2.152 150 14 17 19 2 52 Shots by Period 1st 2nd 3rd OT Total	ТМ										0
## Goalie gp min ga gaavg saves save% w-l-t 1 Dylan St. Cyr 13 664:57 31 2.80 287 .903 5-6-0 30 Ryan Bischel 8 420:39 20 2.85 161 .890 3-3-1 TM EMPTY NET 9 8:04 1 - 0 .000 0-0-0 Total 18 1093:40 52 2.85 448 .896 8-9-1 Opponents 18 1093:40 44 2.41 529 .923 9-8-1 Attendance Summary ND Opponent 348 485										-	
1 Dylan St. Cyr 13 664:57 31 2.80 287 .903 5-6-0 30 Ryan Bischel 8 420:39 20 2.85 161 .890 3-3-1 TM EMPTY NET 9 8:04 1 - 0 .000 0-0-0 Total 18 1093:40 52 2.85 448 .896 8-9-1 Opponents 18 1093:40 44 2.41 529 .923 9-8-1 Attendance Summary ND Opponent 348 485 Dates/Avg Per Date 12/29 6/81 Neutral Site #/Avg 0/0 0/0 Goals by Period 1st 2nd 3rd OT Total Notre Dame 11 15 17 1 44 Opponents 14 17 19 2 52 Shots by Period 1st 2nd 3rd OT Total Notre Dame 191 179 194 9 573 Opponents 148 <t< td=""><td></td><td>Opponents</td><td>18</td><td>52</td><td>91</td><td>143</td><td>500</td><td>.104</td><td>49-120</td><td>11</td><td>0</td></t<>		Opponents	18	52	91	143	500	.104	49-120	11	0
30 Ryan Bischel 8 420:39 20 2.85 161 .890 3-3-1 TM EMPTY NET 9 8:04 1 - 0 .000 0-0-0 Total 18 1093:40 52 2.85 448 .896 8-9-1 Opponents 18 1093:40 44 2.41 529 .923 9-8-1 Attendance Summary ND Opponent Opponent 12/29 .6/81 Total 348 485					<u> </u>						
TM EMPTY NET 9 8:04 1 - 0 .000 0-0-0 Total 18 1093:40 52 2.85 448 .896 8-9-1 Opponents 18 1093:40 44 2.41 529 .923 9-8-1 Attendance Summary ND Opponent Total 348 485 Dates/Avg Per Date 12/29 6/81 Neutral Site #/Avg 0/0 Goals by Period 1st 2nd 3rd OT Total Notre Dame 11 15 17 1 44 Opponents 14 17 19 2 52 Shots by Period 1st 2nd 3rd OT Total Notre Dame 191 179 194 9 573 Opponents 148 193 150 9 500 Saves by Period 1st 2nd 3rd OT Total											
Total Opponents 18 1093:40 52 2.85 448 .896 8-9-1 Attendance Summary 18 1093:40 44 2.41 529 .923 9-8-1 Attendance Summary ND Opponent Total 348 485 Dates/Avg Per Date 12/29 6/81 Neutral Site #/Avg 0/0 Goals by Period 1st 2nd 3rd OT Total Notre Dame 11 15 17 1 44 Opponents 14 17 19 2 52 Shots by Period 1st 2nd 3rd OT Total Notre Dame 191 179 194 9 573 Opponents 148 193 150 9 500 Saves by Period 1st 2nd 3rd OT Total Notre Dame 134 176 131 7 448						2	2.85				
Opponents 18 1093:40 44 2.41 529 .923 9-8-1 Attendance Summary Total ND Opponent Total 348 485 Dates/Avg Per Date 12/29 6/81 Neutral Site #/Avg 0/0 Goals by Period 1st 2nd 3rd OT Total Notre Dame 11 15 17 1 44 Opponents 14 17 19 2 52 Shots by Period 1st 2nd 3rd OT Total Notre Dame 191 179 194 9 573 Opponents 148 193 150 9 500 Saves by Period 1st 2nd 3rd OT Total Notre Dame 134 176 131 7 448	ТМ						-				
Total 348 485 Dates/Avg Per Date 12/29 6/81 Neutral Site #/Avg 0/0 0/0 Goals by Period 1st 2nd 3rd OT Total Notre Dame 11 15 17 1 44 Opponents 14 17 19 2 52 Shots by Period 1st 2nd 3rd OT Total Notre Dame 191 179 194 9 573 Opponents 148 193 150 9 500 Saves by Period 1st 2nd 3rd OT Total Notre Dame 134 176 131 7 448											
Total 348 485 Dates/Avg Per Date 12/29 6/81 Neutral Site #/Avg 0/0 0/0 Goals by Period 1st 2nd 3rd OT Total Notre Dame 11 15 17 1 44 Opponents 14 17 19 2 52 Shots by Period 1st 2nd 3rd OT Total Notre Dame 191 179 194 9 573 Opponents 148 193 150 9 500 Saves by Period 1st 2nd 3rd OT Total Notre Dame 134 176 131 7 448	• • •						_		_		
Dates/Avg Per Date 12/29 6/81 Neutral Site #/Avg 0/0 Goals by Period 1st 2nd 3rd OT Total Notre Dame 11 15 17 1 44 Opponents 14 17 19 2 52 Shots by Period 1st 2nd 3rd OT Total Notre Dame 191 179 194 9 573 Opponents 148 193 150 9 500 Saves by Period 1st 2nd 3rd OT Total Notre Dame 134 176 131 7 448								(-	
Neutral Site #/Avg 0/0 Goals by Period 1st 2nd 3rd OT Total Notre Dame 11 15 17 1 44 Opponents 14 17 19 2 52 Shots by Period 1st 2nd 3rd OT Total Notre Dame 191 179 194 9 573 Opponents 148 193 150 9 500 Saves by Period 1st 2nd 3rd OT Total Notre Dame 134 176 131 7 448											
Notre Dame 11 15 17 1 44 Opponents 14 17 19 2 52 Shots by Period 1st 2nd 3rd OT Total Notre Dame 191 179 194 9 573 Opponents 148 193 150 9 500 Saves by Period 1st 2nd 3rd OT Total Notre Dame 134 176 131 7 448									0,01		
Notre Dame 11 15 17 1 44 Opponents 14 17 19 2 52 Shots by Period 1st 2nd 3rd OT Total Notre Dame 191 179 194 9 573 Opponents 148 193 150 9 500 Saves by Period 1st 2nd 3rd OT Total Notre Dame 134 176 131 7 448	Goa	als by Period	1et	2nd	3rd	от	Тс	otal			
Opponents 14 17 19 2 52 Shots by Period 1st 2nd 3rd OT Total Notre Dame 191 179 194 9 573 Opponents 148 193 150 9 500 Saves by Period 1st 2nd 3rd OT Total Notre Dame 134 176 131 7 448											
Notre Dame 191 179 194 9 573 Opponents 148 193 150 9 500 Saves by Period 1st 2nd 3rd OT Total Notre Dame 134 176 131 7 448											
Notre Dame 191 179 194 9 573 Opponents 148 193 150 9 500 Saves by Period 1st 2nd 3rd OT Total Notre Dame 134 176 131 7 448	Sho	ots by Period	1st	2nd	3rd	от	Тс	otal			
Opponents 148 193 150 9 500 Saves by Period 1st 2nd 3rd OT Total Notre Dame 134 176 131 7 448											
Notre Dame 134 176 131 7 448											
Notre Dame 134 176 131 7 448	Sav	es by Period	1st	2nd	3rd	ОТ	Тс	otal			
Opponents 180 164 177 8 529			134	176	131		2	148			
	Орр	oonents	180	164	177	8	Ę	529			



5050-51	INDIVIDUAL	GAME-BY-GAME

				1	2	4	5	6	8	9	10	12	13	14
Opponent	Date	Score		CYR, DYLAN S	CLURMAN,NA	LEIVERMANN	HELLICKSON,	BOLTMANN,J	STEEVES,MA	SILIANOFF,G	BURKE,CAM	ROLSTON, RY	THEISEN,COL	LANSDELL, JE
UW	Nov 13	0-2 L	L	0 - 0 - 0	0 - 0 - 0	0 - 0 - 0	0 - 0 - 0	DNP	0 - 0 - 0	0 - 0 - 0	0 - 0 - 0	0 - 0 - 0	0 - 0 - 0	0 - 0 - 0
UW	Nov 14	3-5 L	L	0 - 0 - 0	0 - 0 - 0	0 - 0 - 0	0 - 1 - 1	DNP	DNP	0 - 0 - 0	0 - 0 - 0	0 - 0 - 0	3 - 0 - 3	0 - 0 - 0
at MICH	Nov 27	3-2 \	W	DNP	1 - 0 - 1	1 - 0 - 1	0 - 0 - 0	DNP	DNP	1 - 0 - 1	DNP	0 - 0 - 0	0 - 0 - 0	0 - 0 - 0
at MICH	Nov 28	2-1 \	W	DNP	0 - 1 - 1	0 - 0 - 0	0 - 0 - 0	DNP	DNP	0 - 0 - 0	DNP	0 - 0 - 0	0 - 1 - 1	0 - 0 - 0
ASU	Dec 03	3-6 L	L	0 - 0 - 0	1 - 0 - 1	0 - 2 - 2	0 - 1 - 1	DNP	DNP	0 - 0 - 0	DNP	0 - 0 - 0	0 - 0 - 0	0 - 0 - 0
ASU	Dec 04	5-4 \	W	0 - 0 - 0	0 - 1 - 1	1 - 0 - 1	0 - 0 - 0	DNP	DNP	0 - 0 - 0	0 - 0 - 0	0 - 0 - 0	0 - 0 - 0	DNP
OSU	Dec 12	3-0 \	W	0 - 0 - 0	0 - 0 - 0	0 - 1 - 1	0 - 0 - 0	DNP	DNP	0 - 0 - 0	0 - 0 - 0	0 - 1 - 1	0 - 0 - 0	0 - 0 - 0
OSU	Dec 13	2-3 L	L	0 - 0 - 0	1 - 0 - 1	0 - 1 - 1	0 - 0 - 0	DNP	DNP	0 - 1 - 1	0 - 0 - 0	0 - 0 - 0	0 - 0 - 0	0 - 1 - 1
MSU	Dec 19	1-1 t	t	DNP	0 - 0 - 0	0 - 1 - 1	0 - 0 - 0	DNP	DNP	0 - 0 - 0	0 - 0 - 0	0 - 0 - 0	0 - 0 - 0	0 - 0 - 0
MSU	Dec 20	3-4 L	L	DNP	0 - 0 - 0	0 - 0 - 0	0 - 0 - 0	DNP	DNP	1 - 0 - 1	0 - 0 - 0	0 - 0 - 0	0 - 0 - 0	0 - 1 - 1
ASU	Jan 09	5-4 \	W	0 - 0 - 0	DNP	0 - 0 - 0	0 - 0 - 0	0 - 0 - 0	DNP	2 - 0 - 2	DNP	0 - 1 - 1	0 - 0 - 0	1 - 0 - 1
ASU	Jan 10	3-5 L	L	DNP	DNP	0 - 1 - 1	0 - 0 - 0	0 - 0 - 0	DNP	0 - 1 - 1	DNP	0 - 0 - 0	0 - 0 - 0	0 - 0 - 0
at MINN	Jan 15	3-2 \	W	0 - 0 - 0	0 - 0 - 0	0 - 1 - 1	0 - 0 - 0	0 - 0 - 0	DNP	0 - 0 - 0	DNP	0 - 0 - 0	DNP	0 - 0 - 0
at MINN	Jan 16	2-1 \	W	0 - 0 - 0	0 - 0 - 0	0 - 0 - 0	0 - 0 - 0	0 - 0 - 0	DNP	0 - 0 - 0	DNP	0 - 0 - 0	0 - 0 - 0	0 - 0 - 0
MICH	Jan 21	1-5 L	L	0 - 0 - 0	0 - 0 - 0	0 - 0 - 0	1 - 0 - 1	0 - 0 - 0	DNP	0 - 0 - 0	DNP	0 - 0 - 0	0 - 1 - 1	0 - 0 - 0
MICH	Jan 22	1-3 L	L	0 - 0 - 0	0 - 0 - 0	0 - 0 - 0	0 - 0 - 0	0 - 0 - 0	DNP	DNP	0 - 0 - 0	0 - 0 - 0	0 - 0 - 0	0 - 0 - 0
at PSU	Jan 28	1-2 L	L	0 - 0 - 0	0 - 1 - 1	0 - 0 - 0	0 - 0 - 0	0 - 0 - 0	DNP	0 - 0 - 0	DNP	0 - 0 - 0	0 - 0 - 0	0 - 0 - 0
at PSU	Jan 29	3-2 \	W	0 - 0 - 0	0 - 0 - 0	0 - 0 - 0	0 - 0 - 0	0 - 0 - 0	0 - 0 - 0	0 - 0 - 0	0 - 0 - 0	DNP	1 - 0 - 1	0 - 0 - 0

			15	16	17	18	19	20	21	24	25	26	27
Opponent	Date	Score	GRAHAM,MIC	STEEVES,AL	CRAWFORD,	SLAGGERT,G	SLAGGERT,L	PIVONKA, JAK	ELLIS,MAX	STASTNEY,S	BAKICH,SOL	PLUCINSKI,Z	JANICKE, TRE
UW	Nov 13	0-2 L	0 - 0 - 0	0 - 0 - 0	0 - 0 - 0	DNP	0 - 0 - 0	0 - 0 - 0	0 - 0 - 0	0 - 0 - 0	0 - 0 - 0	0 - 0 - 0	0 - 0 - 0
UW	Nov 14	3-5 L	0 - 1 - 1	0 - 3 - 3	0 - 0 - 0	DNP	0 - 0 - 0	0 - 0 - 0	0 - 0 - 0	0 - 1 - 1	0 - 0 - 0	0 - 0 - 0	0 - 0 - 0
at MICH	Nov 27	3-2 W	0 - 1 - 1	0 - 1 - 1	0 - 0 - 0	0 - 1 - 1	0 - 1 - 1	0 - 0 - 0	0 - 1 - 1	0 - 0 - 0	0 - 0 - 0	0 - 0 - 0	0 - 0 - 0
at MICH	Nov 28	2-1 W	0 - 1 - 1	1 - 0 - 1	0 - 0 - 0	0 - 1 - 1	0 - 0 - 0	0 - 0 - 0	0 - 0 - 0	1 - 0 - 1	0 - 0 - 0	0 - 0 - 0	0 - 0 - 0
ASU	Dec 03	3-6 L	0 - 0 - 0	0 - 0 - 0	0 - 0 - 0	1 - 0 - 1	0 - 1 - 1	0 - 1 - 1	0 - 1 - 1	0 - 0 - 0	0 - 0 - 0	0 - 0 - 0	1 - 0 - 1
ASU	Dec 04	5-4 W	0 - 0 - 0	1 - 0 - 1	0 - 0 - 0	0 - 0 - 0	1 - 0 - 1	1 - 1 - 2	0 - 2 - 2	0 - 1 - 1	1 - 0 - 1	0 - 0 - 0	0 - 1 - 1
OSU	Dec 12	3-0 W	1 - 0 - 1	1 - 0 - 1	0 - 0 - 0	1 - 1 - 2	DNP	0 - 0 - 0	0 - 0 - 0	0 - 0 - 0	0 - 0 - 0	0 - 0 - 0	0 - 1 - 1
OSU	Dec 13	2-3 L	0 - 0 - 0	1 - 0 - 1	0 - 0 - 0	0 - 1 - 1	DNP	0 - 0 - 0	0 - 0 - 0	0 - 0 - 0	0 - 0 - 0	0 - 0 - 0	0 - 0 - 0
MSU	Dec 19	1-1 t	0 - 0 - 0	1 - 0 - 1	0 - 0 - 0	0 - 1 - 1	DNP	0 - 0 - 0	0 - 0 - 0	0 - 0 - 0	0 - 0 - 0	0 - 0 - 0	0 - 0 - 0
MSU	Dec 20	3-4 L	1 - 1 - 2	0 - 1 - 1	0 - 0 - 0	1 - 0 - 1	DNP	0 - 0 - 0	0 - 0 - 0	0 - 1 - 1	0 - 0 - 0	0 - 0 - 0	0 - 1 - 1
ASU	Jan 09	5-4 W	0 - 1 - 1	0 - 1 - 1	0 - 0 - 0	0 - 0 - 0	2 - 0 - 2	0 - 0 - 0	0 - 2 - 2	0 - 0 - 0	0 - 1 - 1	0 - 0 - 0	0 - 0 - 0
ASU	Jan 10	3-5 L	0 - 1 - 1	0 - 0 - 0	0 - 0 - 0	0 - 0 - 0	0 - 0 - 0	0 - 1 - 1	2 - 0 - 2	1 - 0 - 1	0 - 1 - 1	0 - 0 - 0	0 - 0 - 0
at MINN	Jan 15	3-2 W	0 - 0 - 0	1 - 0 - 1	0 - 0 - 0	1 - 2 - 3	1 - 1 - 2	0 - 0 - 0	0 - 0 - 0	0 - 0 - 0	0 - 0 - 0	0 - 0 - 0	0 - 0 - 0
at MINN	Jan 16	2-1 W	0 - 1 - 1	0 - 0 - 0	DNP	0 - 0 - 0	0 - 0 - 0	0 - 0 - 0	1 - 0 - 1	0 - 1 - 1	1 - 0 - 1	0 - 0 - 0	0 - 1 - 1
MICH	Jan 21	1-5 L	0 - 1 - 1	0 - 0 - 0	0 - 0 - 0	0 - 0 - 0	0 - 0 - 0	0 - 0 - 0	0 - 0 - 0	0 - 0 - 0	0 - 0 - 0	0 - 0 - 0	0 - 0 - 0
MICH	Jan 22	1-3 L	0 - 0 - 0	1 - 0 - 1	0 - 0 - 0	0 - 1 - 1	0 - 0 - 0	0 - 0 - 0	0 - 0 - 0	0 - 1 - 1	0 - 0 - 0	0 - 0 - 0	0 - 0 - 0
at PSU	Jan 28	1-2 L	0 - 0 - 0	1 - 0 - 1	DNP	0 - 1 - 1	0 - 0 - 0	0 - 0 - 0	0 - 0 - 0	0 - 0 - 0	0 - 0 - 0	0 - 0 - 0	0 - 0 - 0
at PSU	Jan 29	3-2 W	0 - 0 - 0	1 - 0 - 1	0 - 0 - 0	0 - 1 - 1	0 - 1 - 1	0 - 0 - 0	DNP	1 - 0 - 1	DNP	0 - 0 - 0	0 - 0 - 0

				29	30	33
Opponent	Date	Score		RAITH, CHARL	BISCHEL, RYA	SANFORD,NI
UW	Nov 13	0-2	L	DNP	DNP	DNP
UW	Nov 14	3-5	L	0 - 0 - 0	0 - 0 - 0	DNP
at MICH	Nov 27	3-2	W	0 - 0 - 0	0 - 0 - 0	DNP
at MICH	Nov 28	2-1	W	0 - 0 - 0	0 - 0 - 0	DNP
ASU	Dec 03	3-6	L	0 - 0 - 0	0 - 0 - 0	DNP
ASU	Dec 04	5-4	W	0 - 0 - 0	DNP	DNP
OSU	Dec 12	3-0	W	0 - 0 - 0	DNP	DNP
OSU	Dec 13	2-3	L	0 - 0 - 0	DNP	DNP
MSU	Dec 19	1-1	t	0 - 0 - 0	0 - 0 - 0	DNP
MSU	Dec 20	3-4	L	0 - 1 - 1	0 - 0 - 0	DNP
ASU	Jan 09	5-4	W	0 - 0 - 0	DNP	DNP
ASU	Jan 10	3-5	L	0 - 0 - 0	0 - 0 - 0	DNP
at MINN	Jan 15	3-2	W	0 - 0 - 0	0 - 0 - 0	0 - 0 - 0
at MINN	Jan 16	2-1	W	0 - 0 - 0	DNP	DNP
MICH	Jan 21	1-5	L	DNP	DNP	DNP
MICH	Jan 22	1-3	L	DNP	DNP	DNP
at PSU	Jan 28	1-2	L	0 - 0 - 0	DNP	DNP
at PSU	Jan 29	3-2	W	0 - 0 - 0	DNP	DNP




2020-21 GAME-BY-GAME COMPARISON

			Shots				Penalties				Power Plays			
Date	Opponent	Score	Goals	Assists	Shots	Pen-Min		Pen-Min	G-Ch		G-Ch			
Nov 13	WISCONSIN	0-2	0/2	0/4	25 / 22	2-4	1	2-4	0-2	/	1-2			
Nov 14	WISCONSIN	3-5	3/5	6/8	32 / 25	6-23	1	4-8	1-2	1	1-4			
Nov 27	at Michigan	3-2	3/2	5/2	18 / 34	1-2	1	0-0	0-0	1	0-1			
Nov 28	at Michigan	2-1	2/1	4/2	31 / 24	3-6	1	2-4	0-2	/	0-3			
Dec 03	ARIZONA STATE	3-6	3/6	6 / 10	34 / 28	1-2	1	1-2	1-1	1	0-1			
Dec 04	ARIZONA STATE	5-4	5/4	6/8	47 / 37	4-8	1	1-2	0-1	1	1-4			
Dec 12	OHIO STATE	3-0	3/0	4 / 0	28 / 20	3-6	1	3-6	0-3	1	0-3			
Dec 13	OHIO STATE	2-3	2/3	4 / 6	19 / 21	7-25	1	5-10	0-5	/	3-8			
Dec 19	MICHIGAN STATE	1-1	1/1	2/2	48 / 20	4-8	1	6-23	0-4	/	0-2			
Dec 20	MICHIGAN STATE	3-4	3/4	6/7	45 / 28	3-6	/	6-23	0-4	1	0-2			
Jan 09	ARIZONA STATE	5-4	5/4	6/8	41 / 29	3-6	/	5-10	0-4	1	2-2			
Jan 10	ARIZONA STATE	3-5	3/5	5/8	29 / 28	5-21	1	1-2	0-1	/	2-6			
Jan 15	at Minnesota	3-2	3/2	4/3	27 / 19	2-4	1	1-2	1-1	1	0-2			
Jan 16	at Minnesota	2-1	2/1	3/2	24 / 26	6-12	1	5-10	1-4	/	0-5			
Jan 21	MICHIGAN	1-5	1/5	2/9	30 / 33	2-4	1	3-6	0-3	/	1-2			
Jan 22	MICHIGAN	1-3	1/3	2/6	36 / 35	2-4	1	2-4	0-1	1	0-1			
Jan 28	at Penn State	1-2	1/2	2/4	32 / 36	1-2	1	1-2	0-1	1	0-1			
Jan 29	at Penn State	3-2	3/2	2/2	27 / 35	0-0	/	1-2	0-1	1	0-0			
Totals		44-52	44 / 52	69 / 91	573 / 500	55-143	/	49-120	4-40	/	11-49			

Note: Game totals are displayed in the format TEAM/OPPONENT for each category





13-37 1-2 14-39 .038 .091 .054 23 8 31 -2 -5 -7 0 0 0 0 0 Nick Leivermann Pen-Min SHG GWG Blk Shot% PPG 12 32 29 73 0-0 5-10 1-2 6-12 .071 .068 .036 .056 -1 -1 +1 -1 00000 0 202 Jake Pivonka en-Min Shot% SHG GWG Blk .034 .080 .033 .050 7-25 7-14 3-6 17-45 +1 +7 -9 -1 0 0 0 25 34 10 69 00000 2 0 0 2 Plucin Shot% en-Min BI .000 .000 4-8 4-8 -3 -3 0 0 0 0 11 11 Charlie Raith Shot% .077 .000 Bik 26 9 Pen-Min PPG GWG 4-19 0-0 4-19 +5 +1 +6 0 0 0 0 0 0 1 0 35 Ryder Rolston Shot% Pen-Mir PPG SHG GWG Blł .000 .000 3-17 3-17 -1 0 0 0 5 Nick Sanford Shot% Pen-Min PPG SHG GWG BI 0-0 0-0 0 0 2 Grant Silianoff Shot% Pen-Min PPG SHG GWG BI .235 .235 0-0 0-0 +4 +4 0 0 Graham Slaggert Shot% Pen-Min PPG SHG GWG .065 9-18 4-8 20 24 -1 -5 0 0 1 Landon Slaggert -Min Shot% 0 +4 +4 .160 .160 3-6 3-6 0 11 1 Spencer Stastney Blk 37 55 28 120 n-Min GWG .033 .067 .088 4-8 3-17 1-2 8-27 +1 +4 +4 +9 0 0 0 0000 0 1 064 Alex Steev Pen-Min Shot% PPG SHG GWG Blk .090 .095 .125 .102 5-10 5-10 3-6 13-26 12 4 9 25 -1 +6 +4 +9 021 0303 00000 Matt Steeves Pen-Min SHG GWG Blk 5-10 5-10 3-6 0-0 13-26 .071 .094 .077 3 6 7 1 -2 0 0 -2 000000 000000 1 0 0 Colin Thei

en-Min

SHG

000000 0

PPG

4

+7-+5 +4 +4 -2 +11

Blk

GWG

000

Pen-Min

PPG SHG GWG

+1	1	0	0	3 24	2017	40	6	13	19	83	.072	11-22
+2	1	0		24	2018	40	11	9	20	94	.117	4-8
					2019	37	8	12	20	97	.082	12-24
					2020	17	4	2	6	48	.083	6-34
					TOTAL	134	29	36	65	322	.090	33-88

UND.COM

Blk

CAREER GAME HIGHS

#1 Dylan St. Cyr Saves -- 46 (vs. Denver 10/13/17) **Goals Against** 5 (4x - vs. Michigan 1/21/21) **Shutouts (3)** -- vs. Ohio State 12/12/20 (W, 3-0; 20 saves) -- vs. Alabama Huntsville 10/7/17 (W, 4-0; 34 saves) -- vs. RPI 12/1/18 (W, 3-0; 33 saves)

#2 Nate Clurman

Goals: 1 (3x -- vs. Ohio State 12/13/20) Assists: 2 (at Wisconsin11/16/19) Points: 2 (at Wisconsin11/16/19) Multi-Point Games: 1 Point Streak: 4 games (Nov. 27 – Dec. 4, 2020.; 2–2–4) Most Recent Goal: vs. Ohio State 12/13/20

#4 Nick Leivermann

Goals: 2 (at Minnesota 11/1/19) Assists: 2 (2x -- vs. Arizona State 12/3/20) Points: 2 (2x -- vs. Arizona State 12/3/20) Multi-Point Games: 3 Point Streak: 5 games (Dec. 3 -Dec. 19, 2020; 1-5-6) Most Recent Goal: vs. Arizona State 12/4/20

#5 Matt Hellickson

Goals: 1 (12x - at Michigan 2/21/20) Assists: 2 (5x - vs. Penn State 12/14/19) Points: 3 (at Penn State 12/7/18) Multi-Point Games: 5 Point Streak: 5 games (Oct. 13 -Nov. 2, 2019; 2-3-5) Most Recent Goal: at Michigan 2/21/20

#6 Jake Boltmann

Goals: n/a Assists: n/a Points: n/a Multi-Point Games: n/a Point Streak: n/a Most Recent Goal: n/a

#8 Matt Steeves

Goals: 1 (5x - at Ohio State 1/18/20) Assists: 1 (6x - at Wisconsin11/16/19) Points: 1 (11x - at Ohio State 1/18/20) Multi-Point Games: N/A Point Streak: 2 games (twice) Most Recent Goal: at Ohio State 1/18/20

#9 Grant Silianoff

Goals: 2 (vs. Arizona State 1/9/21) Assists: 1 (vs. Ohio State 12/13/20) Points: 2 (vs. Arizona State 1/9/21) Multi-Point Games: 1 Point Streak: Most Recent Goal: 2 vs. Arizona State 1/9/21

#10 Cam Burke

Goals: 1 (6x - at Wisconsin11/16/19) Assists: 1 (2x - vs. Minnesota 2/14/20) Points: 1 (8x -vs. Minnesota 2/14/20) Multi-Point Games: n/a Point Streak: n/a Most Recent Goal: at Wisconsin11/16/19

#12 Ryder Rolston

Goals: n/a Assists: 1 (vs. Ohio State 12/12/20) Points: 1 (vs. Ohio State 12/12/20) Multi-Point Games: n/a Point Streak: n/a Most Recent Goal: n/a

#13 Colin Theisen

Goals: 3 (vs. Wisconsin 11/14/20) Assists: 2 (5x - vs. Wisconsin 1/24/20) Points: 3 (3x - vs. Wisconsin 11/14/20) Multi-Point Games: 11 Point Streak: 5 games (Oct. 19- Nov. 3, 2017; 3-4-7) Most Recent Goal: at Penn State 1/29/21

#14 Jesse Lansdell

Goals: 1 (vs. Arizona State 1/9/21) Assists: 1 (8x - vs. Michigan State 12/20/20) Points: 2 (at Wisconsin11/16/19) Multi-Point Games: 1 Point Streak: n/a Most Recent Goal: vs. Arizona State 1/9/21

#15 Michael Graham

Goals: 2 (4x - vs. Wisconsin 2/16/18) Assists: 3 (at Western Michigan 1/5/20) Points: 4 (vs. Michigan State 1/25/19) Multi-Point Games: 10 Point Streak: 3 games (twice, Nov. 14 - Nov. 28, 2020; 0-3-3) Most Recent Goal: vs. Michigan State (12/20/20)

#16 Alex Steeves

Goals: 2 (4x - at Ohio State1/17/20) Assists: 3 (2x - vs. Wisconsin 11/14/20) Points: 4 (vs. Wisconsin 1/25/20) Multi-Point Games: 8 Point Streak: 6 games (Dec. 4 - Jan. 9, 2021.; 3-3-6) Most Recent Goal: at Penn State 1/29/21

#17 Pierce Crawford

Goals: 1 (3x - vs. Ohio State11/8/19) Assists: 1 (5x - at Michigan 2/22/20) Points:1 (8x - at Michigan 2/22/20) Multi-Point Games: n/a Point Streak: 2 games (March 1-2; 0-2-2) Most Recent Goal: vs. Ohio State11/8/19

#18 Graham Slaggert

Goals: 1 (10x - vs. Michigan State 12/20/20) Assists: 2 (at Minnesota 1/15/21) Points: 3 (at Minnesota 1/15/21) Multi-Point Games: 3 Point Streak: 4 games (Dec. 12-20.; 2-3-5) Most Recent Goal: at Minnesota 1/15/21

#19 Landon Slaggert

Goals: 2 (vs. Arizona State 1/9/21) Assists: 1 (3x -- at Penn State 1/29/21) Points: 2 (2x - at Minnesota 1/15/21) Multi-Point Games: 2 Point Streak: 3 games (Dec. 3-Jan. 9.; 3-1-4) Most Recent Goal: at Minnesota 1/15/21

#20 Jake Pivonka

Goals: 1 (7x - vs. Arizona State 12/4/20) Assists: 2 (at Michigan 11/10/18) Points: 2 (3x - vs. Arizona State 12/4/20) Multi-Point Games: 3 Point Streak: 3 games (Oct. 13 - Oct. 26, 2019; 2-2-4) Most Recent Goal: vs. Arizona State 12/4/20

#21 Max Ellis

Goals: 2 (vs. Arizona State 1/10/21) Assists: 2 (2x - vs. Arizona State 1/9/21) Points: 2 (3 x - vs. Arizona State 1/10/20) Multi-Point Games: 3 Point Streak: 2 games (twice: Jan. 9-10, 2021.; 2-2-4) Most Recent Goal: at Minnesota 1/16/21

#23 Brady Bjork

Goals: n/a Assists: n/a Points: n/a Multi-Point Games: n/a Point Streak: n/a Most Recent Goal: n/a

#24 Spencer Stastney

Goals: 1 (6x -at Penn State 1/29/21) Assists: 2 (3x - vs. Wisconsin 1/25/20) Points: 3 (vs. Lake Superior 10/26/19) Multi-Point Games: 4 Point Streak: 4 games (Jan. 18-25, 2020; 0-6-6) Most Recent Goal: at Penn State 1/29/21

#25 Solag Bakich Goals: 1 (3x -- at Minnesota 1/15/21)



CAREER GAME HIGHS

Assists: 1 (2x - vs. Arizona State 1/10/21) Points: 1 (5x -- at Minnesota 1/15/21) Multi-Point Games: n/a Point Streak: 2 games (Jan. 9-10, 2021.; 0-2-2) Most Recent Goal: at Minnesota 1/15/21

#26 Zach Plucinski

Goals: n/a Assists: n/a Points: n/a Multi-Point Games: n/a Point Streak: n/a Most Recent Goal: n/a

#27 Trevor Janicke

Goals: 1 (8x - vs. Arizona State 12/3/20) Assists: 1 (9x - at Minnesota 1/15/21) Points: 2 (3x - vs. Ohio State11/8/19) Multi-Point Games: 3 Point Streak: 4 games (Oct. 26 - Nov. 8, 2019.; 4-3-7) Most Recent Goal: vs. Arizona State 12/3/20

#28 Christian DiCesare

Goals: n/a Assists: n/a Points: n/a Multi-Point Games: n/a Point Streak: n/a Most Recent Goal: n/a

#29 Charlie Raith

Goals: 1 (2x - vs. Wisconsin 1/25/20) Assists: 1 (2x - vs. Michigan State 12/20/20) Points: 1 (4x - Michigan State 12/20/20) Multi-Point Games: n/a Point Streak: n/a Most Recent Goal: vs. Wisconsin 1/25/20

#30 Ryan Bischel

Saves

--- 33 (vs. Air Force 10/11/19) --- 32 (at Michigan 11/27/20)

Goals Against

5 (at Bowling Green 11/30/19) 5 (vs. Arizona State 1/10/21)

Shutouts (0)

Assists (1) -- vs. Wisconsin 1/24/20 (L, 6-4)

#33 Nick Sanford

Saves: n/a Goals Against: n/a Shutouts: n/a Points: n/a





DYLAN ST. CYR Sr., Goaltender Northville, MI



NATE CLURMAN Jr., Defenseman Boulder, CO



NICK LEIVERMANN Jr., Defenseman Eden Prairie, MN




MATT HELLICKSON Sr., Defenseman Rogers, MN



| 21

JAKE BOLTMANN Fr., Defenseman Edina, MN



MATT STEEVES Sr., Forward Eden Prairie, MN



GRANT SILIANOFF Fr., Forward Edina, MN




CAM BURKE Jr., Forward Boxborough, MA



RYDER ROLSTON Fr., Forward Birmingham, MI



COLIN THEISEN Sr., Forward Monroe, MI



JESSE LANSDELL So., Forward Surrey, British Columbia





MICHAEL GRAHAM Jr., Forward Eden Prairie, MN



ALEX STEEVES Jr., Forward Eden Prairie, MN

(3)

MAX ELLIS

So., Forward

Canton, MI


16



PIERCE CRAWFORD Sr., Forward Park Ridge, IL




BRADY BJORK Fr., Forward Mequon, WI



GRAHAM SLAGGERT Jr., Forward South Bend, IN



SPENCER STASTNEY Jr., Defenseman Mequon, WI




LANDON SLAGGERT Fr., Forward South Bend, IN



JAKE PIVONKA Jr., Forward Naperville, IL





SOLAG BAKICH So., Forward Dallas, TX



ZACH PLUCINSKI Fr., Defenseman Eagle River, AK



TREVOR JANICKE So., Forward Maple Grove, MN



CHRISTIAN DICESARE So., Defenseman Morristown, NJ



CHARLIE RAITH Jr., Defenseman Winnetka, IL



RYAN BISCHEL So., Goaltender Medina, MN



NICK SANFORD Sr., Goaltender Morristown, NJ



JEFF JACKSON Head Coach



PAUL POOLEY Associate Head Coach



ANDY SLAGGERT Associate Head Coach



JACK CEGLARSKI Volunteer Assistant Coach



RON GROVE Equipment Specialist



NICK SIERGIEJ Coordinator of Hockey Operations



KEVIN RICKS Athletic Trainer



TONY ROLINSKI Strength and Conditioning Coach



Team Administrator



DAN COLLERAN Athletics Communications Director



REV. JOHN CONLEY, C.S.C. Team Chaplain