

NOTRE DAME

BASEBALI

Fighting Irish Media

Matt Paras • mparas1@nd.edu

401-215-5656 (cell)

GAMES NO. 10-12

DUKE (7-6, 3-3 ACC) VS. NO. 15 NOTRE DAME (7-2, 7-2 ACC)

			SERIES	S AT-A-GLANCE	
Date	Time	Opponent	Location	Probable Starters	TV
March 19	4 p.m. ET	vs. Duke	Frank Eck Stadium	RHP Cooper Stinson (2-0, 3.38 ERA) vs. LHP Will Mercer (0-0, 8.59 ERA)	ACC Network Extra
March 20	2 p.m. ET	vs. Duke	Frank Eck Stadium	RHP Henry Williams (2-0, 3.31 ERA) vs. LHP John Michael Bertrand (2-0, 4.08 ERA)	ACC Network Extra
March 21	2 p.m. ET	vs. Duke	Frank Eck Stadium	TBD vs. TBD	ACC Network

	DV THE NUMBERO
	BY THE NUMBERS
1	Just three weeks into the conference slate, Notre Dame is the only ACC team to not drop a conference series this season. They have series wins over Wake Forest, Clemson and Virginia with all three coming on the road.
2	Niko Kavadas did not waste any time getting off to a fast start in the 2021 season. Kavadas hit home runs in his first two at-bats in the season opener against Wake Forest. It is his second career multi-home run game and he tied a career high with 5 RBI.
4	Graduate student Alex Brait made a heck of a first impression during his first at-bat in an Irish uniform. He launched his first career grand slam in the first inning of Notre Dame's 5-4 win over Wake Forest. He also set a career high on the day with 4 RBI.
9.0	Graduate student Christian Scafidi and junior Alex Rao combined for 9.0 scoreless innings in the 10-0 series-clinching win over No. 16 Wake Forest. It was the first time Wake had been shutout since April 27, 2018.
43	The Irish racked up 43 hits over the course of their series sweep against Virginia. It was the most hits in a series for the Irish since April 20-21, 2012 when the Irish hit 46 in a series sweep over Georgetown.
2008	With the series wins over Wake Forest, Clemson and Virginia, Notre Dame has won its last four road conference series (dating back to last season) for the first time since joining the ACC. The last time the Irish won four straight conference series on the road was back in 2008 in the BIG EAST over Georgetown, Villanova, West Virginia and UConn.
2018	In the opening series of the season against No. 16 Wake Forest, Notre Dame did not commit an error in any of the games. It is the first time since Feb. 16-18, 2018 against No. 9 LSU that the Irish did not commit an error over the course of the series.

ACC

Home Sweet Home

- 677 days have passed since Notre Dame baseball has hosted a home game when the Irish take the field at Frank Eck Stadium Friday afternoon against the Duke Blue Devils.
- Notre Dame never got to its home schedule in 2020 before the COVID-19 pandemic cut the season short.
- The Irish last home game was on May 12, 2019, a 3-2 win over Canisius to clinch the series sweep.
- The final game at Eck actually ended on a play where a pitch was not thrown.
 The Irish won the game when a walk-off balk in the 11th inning scored Daniel Jung from third base.
- That capped off a wild series against the Griffons, as the first game of the series
 was won by the Irish with a walk-off walk with the bases loaded in the ninth
 inning.
- Head coach Link Jarret is in his second season as Irish head coach and has yet to coach at home.
- The Duke series will kick off a long stretch of Irish home games. Notre Dame's next seven games and 16 of their upcoming 19 games will be at Frank Eck Stadium.
- Duke enters the series with a 7-6 record and 3-3 mark in ACC play. They are coming off a 7-4 midweek win over NC Central.
- This will be the first series between the two schools since 2018.

Road Less Traveled

- With the 12-4 series-clinching win over Virginia on March 13, the Irish won their fourth-consecutive ACC series dating back to the 2020 season, all of them coming on the road.
- It is the longest road series winning streak for the Irish since they have joined the ACC back in 2014.
- The last time the Irish won four straight conference road series was back in 2008 when they defeated Georgetown, Villanova, West Virginia and UConn.
- The Irish have been dubbed the road warriors as they have won seven of their last nine ACC road series dating back to the 2019 season.
- In the shortened 2020 season the Irish finished 9-1 on the road, it was their most road wins since the 2015 season.
- During his two year tenure as head coach for the Irish, Link Jarrett's squad has a 16-3 record on the road.
- The 7-2 start to ACC play this season is the best start to a conference slate for







AT A GLANCE

ACC	STANDI	NGS
Atlantic	ACC	Overall
Notre Dame	7-2	7-2
Louisville	4-2	11-5
Florida State	4-5	7-6
Boston College	2-4	10-5
Wake Forest	1-4	4-6
Clemson	1-5	6-8
NC State	1-5	4-6
Coastal	ACC	0verall
Pitt	6-3	9-4
North Carolina	6-3	10-5
Georgia Tech	6-3	9-5
Miami	5-3	9-4
Virginia Tech	5-4	9-6
Duke	3-3	7-6
Virginia	2-7	8-8

INDI	VIDUA	L ST	ATS	
Individual Leaders	Category	#	ACC	NCAA
	,		Rank	Rank
Jared Miller	Avg.	.464	2	24
	Hits Per Game	2.00	1	6
	Runs Per Game	1.67	1	11
	SLG%	.795	4	41
	OBP%	.512	4	86
	Runs	15	5	100
	HR Per Game	0.33	9	72
Niko Kavadas	Home Runs	5	2	31
	HR Per Game	0.56	2	14
	RBI Per Game	1.67	1	15
	BB Per Game	1.00	2	40
	SLG%	.812	2	31
	RBI	15	6	103
Carter Putz	Avg.	.417	4	73
	Hits Per Game	1.67	5	51
	OBP%	.500	7	103
	Runs Per Game	1.22	7	72
Liam Simon	Victories	3	2	11
	ERA	1.00	2	57
	K/9	14.00	4	47

the Irish since 2008 when they opener BIG EAST play with an 11-2 mark.

Top-25, Here Come The Irish

- Following three-consecutive ACC road series wins, including a sweep to begin the 2021 season, people are starting to take note of the Irish.
- A week after cracking two of the polls after the series win against Clemson, the Irish appeared in all six polls after the road sweep of Virginia.
- The highest the Irish are ranked is No. 15 by Baseball America, followed by No. 17 by D1Baseball, No. 18 by Perfect Game & USA Today, No. 23 by Collegiate Baseball and No. 24 by NCBWA.
- The No. 15 ranking is the highest the Irish have been in any poll since March 22, 2013 when they were also ranked No. 15.
- In the final week of the 2020 regular season,
 Notre Dame cracked the Top-25 when they were selected No. 24 by Collegiate Baseball News.
- It was the first time the Irish were ranked in the Top-25 since the 2015 season, the last time Notre Dame made an NCAA Regional.

Irish Close Road Trip With Series Sweep of Virginia

- Heading into the final game of the series, the Irish had a 2-0 record on Sunday's and that perfect mark continued with a 8-3 win over the Cavaliers.
- Home runs were the tune of the day as Notre
 Dame hit three for the second time in the series.
- Niko Kavadas wasted no time blasting his fifth home run of the season, a three-run shot, in the first inning.
- In the later innings, the Irish opened the seventh and eighth innings with a solo shot to increase the margin.
- On the first pitch of the seventh, Jared Miller blasted his second home run of the series off the batter's eye in center.
- In the eighth, Zack Prajzner took the first pitch over the wall in left for his first homer of the season.
- Aidan Tyrell and Tanner Kohlhepp tossed seven innings of relief and allowed just one run.
- The Irish finished the series with a combined 46 hits, the most in a series since they tallied 46 hits on April 20-21, 2012 against Georgetown.

Hot Hitting Continued in 12-4 Series Win

- Following the explosive series opener at the plate, the Irish bats stayed hot to clinch the series over Virginia.
- Notre Dame scored the first three runs only to see the lead evaporate in the fourth.
- The very next inning, the Irish exploded for five runs to regain control of the game.

- Three straight hits to start the inning scored a run, followed by another run on a UVA error.
- Brooks Coetzee connected for another home run, his second of the series to cap the inning and give the Irish an 8-3 edge.
- Jack Brannigan finished the day with a career high four hits after a 4-for-5 performance at the plate.
- John Michael Bertrand tossed his second consecutive quality start to improve to 2-0 on the season.
- The Irish scored 10 or more runs for the second straight game and they were the first Virginia opponent to do that since April 26-27, 2016.

Home Runs Carry Irish To Friday Win at Virginia

- The Irish bats started the Virginia series off with a bang, smashing three home runs in the 10-5 win.
- Jared Miller started it off with his second home run, a two-run shot in the third, to take the initial lead
- The Irish lost the lead but battled back with a big fourth inning to regain the lead at 5-4.
- Niko Kavadas doubled the lead with his fourth home run, a solo shot, in the fifth inning.
- Brooks Coetzee put the exclamation point on the win with a three-run blast in the eighth.
- Joe Sheridan tossed five innings of scoreless relief and allowed just one hit to pick up the save.

Bullpen Provides Series Win Over Clemson

- The Irish needed a big game from their bullpen in the rubber match against the Clemson Tigers and got it to clinch their second straight series win to begin the season.
- Link Jarrett went to the pen with two outs in the second inning and the Tigers threatened for more runs with a 1-0 lead.
- Joe Sheridan stepped to the mound for the first time in an Irish uniform and got Notre Dame out of the inning.
- Sheridan tossed three shutout innings allowing just one hit before handing the ball to Liam Simon.
- Simon tossed a career-high four innings of relief, yielding just one run and two hits into the ninth inning with a career-high eight strikeouts.
- The Irish tied the game in the fifth with an RBI single from David LaManna and took the lead in the sixth with a two-run double from Carter Putz.
- In the ninth with two outs, the Tigers got the tying run 90 feet away when Jack Brannigan made the move from third base to the mound.
- Brannigan induced a pop up to short for the final out and the series win for the Irish.
- After giving up 13 runs in the first game of the series, the Irish limited the Tigers to just three runs over the last two games.

AT A GLANCE

The Record When...

Home	0-0
Away	7-2
Neutral	0-0
vs. teams ranked in top 25	5-1
vs. teams ranked in top 10	0-0
vs. teams ranked in top 5	0-0
vs. unranked opponents	0-0
Both teams are ranked	0-0
Neither team is ranked	1-1
ND is ranked higher	0-0
Opponent is ranked higher	5-1
In February	2-1
In March	5-1
In April	0-0
In May	0-0
In June	0-0
Day Games	6-2
Night Games	1-0
Decided by one run	1-0
Decided by two runs or more	5-2
Scoring first	6-1
Opponent scores first	1-1
Leading after six innings	6-1
Leading after seven innings	7-1
Leading after eight innings	7-0
In extra innings	0-0
Scoring 0-2 runs	0-0
Scoring 3-5 runs	3-0
Scoring 6-9 runs	1-2
Scoring 10+ runs	3-0
Allowing 0-2 runs	
Allowing 3-5 runs	3-0
Allowing 6-9 runs	0-0
Allowing 10+ runs	0-2
Coming off a loss	2-0
vs. Atlantic Coast Conference	7-2
vs. non-conference opponent	0-0
In game one of a three-game series	1-2
In game two of a three-game series	3-0
In game three of a three-game series	
In rubber matches	1-0

Bertrand Befuddles Clemson Bats

- Graduate student John Michael Bertrand grew up a little over 100 miles away from Clemson and after playing at Furman, he knew a thing or two about the Tigers.
- The Irish needed a big outing from him on Saturday to even the series and he did just that.
- Bertrand was dominant on the mound over seven innings, constantly having Clemson hitters guess while at the plate.
- The day after Clemson scored 13 runs in the opener, Bertrand limited them to just one run and three hits over his seven innings of work.
- Bertrand struck out eight batters which tied a career high.
- The Irish took the lead in the first inning when Niko Kavadas blasted his third home run of the season to dead center, putting the Irish up 2-0.
- Bertrand gave way to another lefty, Will Mercer, and he allowed just one hit over the final two innings to earn his first career save.

Scafidi, Rao Shut Down Demon Deacons

- The Irish rode a complete performance from the bats and the arms to clinch the series against No. 16 Wake Forest with a 10-0 win on Sunday.
- The Irish put up a number of crooked numbers to build an early lead as they scored two or more runs in four of the first six innings.
- They scored in the first inning (3) for the third straight game and also tallied multiple runs in the third (3), fifth (2) and sixth (2) innings.
- Brooks Coetzee set a career high with 5 RBI, Jared Miller set a career high with four runs and David LaManna tied career highs with three hits and three RBI.
- On the mound, Christian Scafidi and Alex Rao combined to shut the Demon Deacons out for the first time since April 27, 2018.
- Scafidi earned his first win in an Irish uniform while Rao recorded his first career save.
- The Irish pitching staff held the Demon Deacons scoreless over the final 14 innings of the series.

Power, Pen Lead Irish Over Wake

- The Irish bounced back with a 5-4 win in game two of the doubleheader against Wake Forest thanks to some timely power and quality innings out of the bullpen.
- In his first at-bat in an Irish uniform, Alex Brait blasted his first career grand slam to left field to put the Irish up 4-0 in the opening frame.
- After the Deacs tied the game in the fourth inning, the Irish pen kept them at bay.
- Liam Simon and Aidan Tyrell held the Deacs scoreless over the final 5.1 innings.

- The Irish regained the lead in the seventh as David LaManna scored on a wild pitch.
- Simon set a career high with 3.1 innings pitched to earn his second career win.
- Tyrell earned the save with 2.0 innings of work and allowed just one batter to reach base.

Kavadas Brings the Power

- Heading into his senior season, Niko Kavadas returns as one of best sluggers in the ACC.
- He has earned two preseason All-American honors from Perfect Game (Second Team) and Baseball America (Third Team).
- In 2020, he tied for the conference lead with seven home runs and led the league with 0.54 home runs per game. His 0.54 mark ranked fifth in the NCAA.
- Kavadas was named one of Collegiate Baseball's National Players of the Week last season after a four home run and nine RBI weekend in a series sweep over Presbyterian.
- Niko has 24 career home runs heading into 2021 which is nine shy of 10th place all-time at Notre Dame

Speedy Spencer

- Although the 2020 season was shortened, senior outfielder Spencer Myers made a name for himself on the base paths.
- Only playing in 12 games in 2020, Myers amassed 15 steals which was the top mark in the NCAA at the end of the season.
- Myers also led the country in steals per game with 1.25, the only player in Division I with a rate higher than 1.0.
- In the series finale against Presbyterian, Myers swiped six bags in the game and it was the most by an Irish player in the past 14 years.
- Myers was also a thorn in pitchers' sides at the plate in 2020. He finished the year with a .431 batting average which ranked tied for the third in the ACC.
- Myers heads into the 2021 season with 41 career stolen bases which is four shy of 10th all-time at Notre Dame.

Jack of All Trades

- Sophomore Jack Brannigan was the swiss army knife in his first season for the Irish.
- He started all 13 games at third base while making four appearances on the mound.
- At the plate, Brannigan finished with a .255/.356./.426 line with a team-high 14 runs, 12 hits, 11 RBI and one home run.
- On the mound, he finished with a 1-0 record and 1.93 ERA.
- He put the stamp on the weekend sweep of North

AT A GLANCE

- Carolina with a straight steal home in the 14-8 win
- Following the season, Brannigan was named a Freshman All-American by Collegiate Baseball. It was the first Irish to earn Freshman All-America since Matt Vierling back in 2016.

Irish Find Missing Link

- In his first season at the helm of the Irish, head coach Link Jarrett made an instant impact on the Irish offense.
- The Irish finished the season with a .302 team batting average that ranked fifth in the ACC.
- The Irish finished fourth in the league in on-base percentage (.414) and slugging percentage (.485).
- The Irish finished top-three or better in a number of offensive categories in the conference including steals per game (1st, 2.69), RBI per game (2nd, 7.85), runs per game (3rd, 8.92) and home runs per game (3rd, 1.23).
- The Irish scored eight or more runs in 10 of 13 games in 2020, including every game of the seven-game winning streak.
- Notre Dame was 10-0 in games in which they scored eight or more runs.

Plenty of New Faces

- Heading into the 2021 season, a number of new faces will be donning Irish uniforms.
- A total of 18 new players join the roster including five graduate transfers, two junior college transfers and 11 freshmen.
- Of the incoming transfer class, five of the seven are pitchers that include RHP Christian Scafidi, LHP John Michael Bertrand, LHP Joe Sheridan, LHP James Hulbert and RHP Tanner Kohlhepp. The group brings a total of 507.1 collegiate innings pitched to the Irish pitching staff.
- The incoming freshman class also includes a pool
 of talented players including Gatorade Pitcher of
 the Year from Indiana LHP Ryan Lynch, C Danny
 Neri who was a 2x Under Armour All-American
 and OF Brady Gumpf, the son of longtime Irish
 softball coach Deanna Gumpf.

2020 Season Summary

- Even in the shortened 2020 season, the Notre Dame Fighting Irish made some noise that got some attention across the baseball community.
- The Irish got off to an 11-2 start to the year, the best start to the season since 2015 which was the last time they had reached an NCAA Regional.
- They finished the season on a seven-game winning streak, which was the longest winning streak since 2016.
- The noise got the loudest for the Irish when they opened ACC play with a road sweep of North

- Carolina, its first ACC road sweep since 2016.
- Following the sweep the Irish were ranked 24th in the Collegiate Baseball weekly poll, the first Top-25 ranking since 2015.

2020 MLB Draft

- Even though the 2020 MLB Draft was shortened to just five rounds, the Irish had one of their names called to the show.
- RHP Joe Boyle was selected by the Cincinnati Reds in the fifth round of the draft with the 143rd overall pick.
- Boyle was the highest drafted pitcher for the Irish since Peter Solomon was selected in the fourth round by the Astros in 2017.
- Boyle finished the 2020 season with a 1-1 record, two saves and a 3.24 ERA while striking out 17 in just 8.1 innings.
- Boyle finished his Notre Dame career with 57 strikeouts in just 36 innings pitched.

			20	021 R	OST	ER		
No.	Name	Pronunciation	CI.	Pos.	Ht.	Wt.	B/T	Hometown/Previous School
1	Ryan Cole		Sr.	OF	6-0	175	R/R	San Ramon, CA/De La Salle
2	Spencer Myers		Sr.	OF	5-11	170	S/R	Tampa, FL/Berkeley Prep
3	David LaManna	la-MAHN-ah	Sr.	C	5-10	176	R/R	Saddle River, NJ/Bergen Catholic
4	Carter Putz	Like "Klutz"	Jr.	INF	6-0	190	R/R	Belton, MO/Bishop Miege
6	TJ Williams		Fr.	OF	5-11	175	R/L	Germantown, MD/Georgetown Prep
7	Jack Zyska	ZIS-ka	Jr.	OF	5-11	180	R/R	Berkeley Heights, NJ/Seton Hall Prep
8	Danny Neri	knee-RYE	Fr.	C	6-1	180	L/R	Macclenny, FL/ Bishop John J. Snyde
9	Jack Brannigan		So.	INF/RHP	6-1	190	R/R	Orland Park, IL/Maris
12	Niko Kavadas	nee-KO ka-VAH-das	Sr.	INF	6-1	235	L/R	Granger, IN/Peni
13	Drew Byers		Fr.	INF	6-1	190	R/R	Nashville, TN/Enswortl
14	Zack Prajzner	PRIZE-ner	Jr.	INF	6-0	200	R/R	Carlsbad, CA/San Marco
15	Brock Murtha		Fr.	INF	6-0	185	R/R	West Sayville, NY/Sayville
16	Jared Miller		Sr.	INF	6-0	188	S/R	Marietta, GA/Popo
17	Aidan Tyrell		Jr.	LHP	6-0	165	L/L	Joliet, IL/Joliet Catholic Academ
18	Nick Juaire	joo-AIR-ee	RS-Fr.	C/OF	5-8	180	S/R	Farmington, MN/Iowa Western JC (TCU
19	Casey Kmet	kuh-MET	So.	INF	5-10	210	R/R	Arlington Heights, IL/St. Viato
20	Tanner Kohlhepp	KOHL-hep	So.	RHP	6-4	210	L/R	Eau Claire, WI/Iowa Western JC (Tennessee
21	Brady Gumpf	Gump	Fr.	0F	6-1	195	R/R	South Bend, IN/St. Josepl
22	Christian Scafidi	skah-FEE-dee	Gr.	RHP	6-4	265	R/R	Blackwood, NJ/Pennsylvani
23	Jack Sheehan	Shee-an	Gr.	RHP	6-3	195	R/R	Brielle, NJ/ Manasquai
24	Alex Brait	BRATE	Gr.	C/OF	6-4	215	L/R	Viera, FL/FGCU
25	Ryan Lynch		Fr.	LHP	6-2	200	R/L	Granger, IN/Peni
26	Cameron Brown		Gr.	LHP	6-1	205	L/L	Lakewood, CO/D'Evelyi
27	Gerry Peacock		So.	RHP	6-3	200	R/R	Williamstown, NJ/St. Augustine Prep
28	John Michael Bertrand		Gr.	LHP	6-3	205	L/L	Alpharetta, GA/Furmaı
29	Liam Simon		So.	RHP	6-4	220	R/R	Freehold, NJ/Freehold Twj
30	Mitch Megias	Mah-HE-as	Jr.	RHP	6-3	200	R/R	Gahanna, OH/Gahanna Lincoli
31	Daniel Jung	JUNG	Gr.	0F/1B	5-11	210	L/L	La Mirada, CA/La Mirada
32	Matt Bedford		Fr.	RHP	6-1	200	R/R	Staten Island, NY/St. Peter's Boys H
36	James Hulbert		Gr.	LHP	6-2	220	L/L	Harrison, NY/Richmond
37	Joe Sheridan		Gr.	LHP	6-0	180	L/L	Oviedo, FL/UC
38	Kyle Hess		So.	INF	6-1	180	L/R	Mountainside, NJ/St Peter's Prep
40	Tommy Sheehan	Shee-an	Sr.	LHP	6-3	210	L/L	Brielle, NJ/Manasquar
41	Jackson Dennies	DEN-eez	Fr.	RHP	6-4	240	R/R	River Ridge, LA/Archbishop Rumme
42	Brooks Coetzee	COAT-zee	Jr.	OF	6-1	190	R/R	Mahomet, IL/Mahomet-Seymou
43	Will Mercer		Jr.	LHP	6-1	195	L/L	Houston, TX/Strake Jesuit Prej
45	Alex Rao	RAY-ow	Jr.	RHP	6-4	230	R/R	Hope Sound, FL/Oxbridge Academ
47	Tony Lindwedel	LIND-wed-uhl	Fr.	С	5-11	185	R/R	St. Louis, MO/St. Louis University H
50	Sammy Cooper		Fr.	OF/RHP	5-11	190	R/R	Lees Summit, MO/Lees Summit Wes
52	Tony Watson		Fr.	OF	5-10	175	S/R	Tampa, FL/Tampa Catholi
55	Dominic Cancellieri	CAN-cell-airy	So.	RHP/INF	5-11	200	R/R	Wayne, NJ/Bergen Catholic
and Ca	ada Elink larrest /Flavida Ctata (0.4)	Criti cell ully	50.	11111 / 1111	J 11	200	11/11	wayne, wy bergen cathon

Head Coach - 5 Link Jarret (Florida State '94)
Assistant Coach - 24 Rich Wallace (UCF '03)
Assistant Coach - 34 Chuck Ristano (Sacred Heart '04)
Volunteer Assistant - 10 Scott Wingo (South Carolina '11)



2021 SCHEDULE

7-2 Overall | 0-0 Home | 7-2 Away | 0-0 Neutral | 7-2 ACC

Date	Time	Opponent	Location	TV	Results	Decision	Attendance
Feb. 19	1 p.m.	Air Force	Baton Rouge, LA		Canceled		
Feb. 20	5 p.m.	Louisiana Tech	Baton Rouge, LA		Canceled		
eb. 21	1 p.m.	No. 7 LSU	Baton Rouge, LA		Canceled		
Feb. 26	4 p.m.	No. 16 Wake Forest*	Winston-Salem, NC		L, 8-10	L: Kohlhepp (0-1)	233
Feb. 27	4 p.m.	No. 16 Wake Forest*	Winston-Salem, NC		W, 5-4	W: Simon (1-0)	278
			,		, .	SV: Tyrell (1)	
Feb. 28	1 p.m.	No. 16 Wake Forest*	Winston-Salem, NC		W, 10-0	W: Scafidi (1-0)	401
1 00. 20	· p	No. To Tranc Polesc	viniston salem, ite		11, 10 0	SV: Rao (1)	101
March 5	4 p.m.	Clemson*	Clemson, SC		L, 7-13	L: Sheehan (0-1)	1,820
March 6	3 p.m.	Clemson*	Clemson, SC		W, 3-1	W: Bertrand (1-0)	
iviai Cii U	2 hiii.	CICIIISUII	Cicilisuii, SC		VV, J-1	SV: Mercer (1)	1,020
Maush 7	Ness	Clamaan*	Claman CC		waa		1 020
March 7	Noon	Clemson*	Clemson, SC		W, 3-2	W: Simon (2-0)	1,820
	2	N 2418 V	Cl. 1 111		W 40 5	SV: Brannigan (1)	
March 12	3 p.m.	No. 21 Virginia*	Charlottesville, VA		W, 10-5	W: Simon (3-0)	221
						SV: Sheridan (1)	
March 13	1 p.m.	No. 21 Virginia*	Charlottesville, VA		W, 12-4	W: Bertrand (2-0)	
March 14	1 p.m.	No. 21 Virginia*	Charlottesville, VA		W, 8-3	W: Tyrell (1-0)	350
						SV: Kohlhepp (1)	
March 19	4 p.m.	Duke*	Notre Dame, IN	ACC Network Extra			
March 20	2 p.m.	Duke*	Notre Dame, IN	ACC Network Extra			
March 21	2 p.m.	Duke*	Notre Dame, IN	ACC Network			
March 23	5 p.m.	Valparaiso	Notre Dame, IN	ACC Network Extra			
March 26	4 p.m.	Louisville*	Notre Dame, IN	ACC Network Extra			
March 27	2 p.m.	Louisville*	Notre Dame, IN	ACC Network Extra			
March 28	1 p.m.	Louisville*	Notre Dame, IN	ACC Network Extra			
April 1	3 p.m.	Pitt*	Pittsburgh, PA	ACC Network Extra			
April 2	•	Pitt*	Pittsburgh, PA	ACC Network Extra			
	3 p.m.	Pitt*					
April 3	1 p.m.		Pittsburgh, PA	ACC Network Extra			
April 6	5 p.m.	Western Michigan	Notre Dame, IN	ACC Network Extra			
April 9	5 p.m.	Georgia Tech*	Notre Dame, IN	ACC Network Extra			
April 10	2 p.m.	Georgia Tech*	Notre Dame, IN	ACC Network Extra			
April 11	1 p.m.	Georgia Tech*	Notre Dame, IN	ACC Network Extra			
April 13	5 p.m.	Central Michigan	Notre Dame, IN	ACC Network Extra			
April 16	5 p.m.	NC State*	Notre Dame, IN	ACC Network Extra			
April 17	2 p.m.	NC State*	Notre Dame, IN	ACC Network Extra			
April 18	1 p.m.	NC State*	Notre Dame, IN	ACC Network Extra			
April 20	5 p.m.	Butler	Notre Dame, IN	ACC Network Extra			
April 23	5:30 p.m.	Boston College*	Chestnut Hill, MA	ACC Network Extra			
April 24	3 p.m.	Boston College*	Chestnut Hill, MA	ACC Network Extra			
April 25	1 p.m.	Boston College *	Chestnut Hill, MA	ACC Network Extra			
April 27	5 p.m.	Valparaiso	Notre Dame, IN	ACC Network Extra			
April 30	5 p.m.	North Carolina*	Notre Dame, IN	ACC Network Extra			
May 1	2 p.m.	North Carolina*	Notre Dame, IN	ACC Network Extra			
May 2	1 p.m.	North Carolina*	Notre Dame, IN	ACC Network Extra			
May 4	3 p.m.	Central Michigan	Mt. Pleasant, MI	ACC NECWORK EXCIT			
May 7	6 p.m.	Florida State*	Notre Dame, IN	ACC Network			
		Florida State*	Notre Dame, IN	ACC Network			
May 8	7 p.m.			ACC Network			
May 9	Noon 4 n m	Florida State*	Notre Dame, IN	ACC NELWOIK			
May 11	4 p.m.	Valparaiso	Valparaiso, IN	ACC National E			
May 20	6 p.m.	Virginia Tech*	Blacksburg, VA	ACC Network Extra			
May 21	6 p.m.	Virginia Tech*	Blacksburg, VA	ACC Network Extra			
May 22	1 p.m.	Virginia Tech*	Blacksburg, VA	ACC Network Extra			
May 25-30		ACC Championship	Charlotte, NC	ACC Network			

*Conference Game

IRISH IN THE PROS

	•••		
Player	Team	League	Notes
Brandon Bielak	Houston Astros	MLB	Made his MLB debut with the Astros on July 27, 2020
Cavan Biggio	Toronto Blue Jays	MLB	Made his MLB debut in 2019
Trey Mancini	Baltimore Orioles	MLB	Set to return after missing the 2020 season due to cancer treatments
David Phelps	Toronto Blue Jays	MLB	
A.J. Pollock	Los Angeles Dodgers	MLB	Was the first Irish player to win a World Series since 2008 (Brad Lidge)
Jeff Samardzija	Free Agent	MLB	
Peter Solomon	Houston Astros	MLB	Astros invited Solomon to 2021 Spring Training
Sean Guenther	Wichita Wind Surge	AAA (MIA)	Drafted in the seventh round of the 2017 MLB Draft
Joe Hudson	Indianapolis Indians	AAA (PIT)	Made his MLB debut with the Angels on Sept. 8, 2018
Torii Hunter Jr.	Rocket City Trash Pandas	AA (LAA)	
Matt Vierling	Reading Fightin Phils	AA (PHL)	Drafted by Philadelphia in the fifth round of the 2018 MLB Draft
Nick Podkul	Dunedin Blue Jays	Adv. A (TOR)	Drafted by Toronto in the seventh round of the 2018 MLB Draft
Cole Daily	Hagerstown Suns	A (WSH)	Drafted by Washington in the 22nd round of the 2018 MLB Draft
Ryan Lidge	Charleston RiverDogs	A (NYY)	Drafted in the 16th round of the 2017 MLB Draft
Cameron Junker	West Virginia Black Bears	Short A (PIT)	Drafted in the 10th round of the 2019 MLB Draft
Joe Boyle	Greenville Reds	Rookie Adv. (CIN)	Drafted by Cincinnati in the fifth round of the 2020 MLB Draft
Shane Combs	AZL Cubs Blue	Rookie (CHC)	Drafted in the 31st round of the 2019 MLB Draft

#1 RYAN COLE



Senior/OF

Career Highs

Hits: 2 (5x, 2/21/20 vs. UIW) **Runs:** 2 (4x, 2/21/20 vs. UIW) **RBI:** 2 (2/25/18 vs. PUR)

News & Notes

CAREER SUMMARY

Year	avg	gp-gs	ab	r	h	2b	3b	hr	rbi	tb	slg%	bb	hbp	80	gdp	ob%	sf	sh	sb-att	ро	а	e fld%
2018	.179	27-7	28	8	5	1	1	0	4	8	.286	4	5	8	0	.378	0	1	2-4	18	1	0 1.000
2019	.194	41-14	72	10	14	2	1	0	4	18	.250	13	0	21	1	.318	0	1	8-10	23	1	2 .923
2020	.250	10-5	24	5	6	2	0	0	1	8	.333	1	0	7	0	.280	0	0	2-2	15	0	1 .938
2021	.222	9-1	9	2	2	0	0	0	0	2	.222	2	1	3	0	.417	0	0	0-1	2	0	0 1.000
TOTAL	.203	87-27	133	25	27	5	2	0	9	36	.271	20	6	39	1	.333	0	2	12-17	58	2	3 .952

2021 GAME-BY-GAME

Date	Opponent	Pos	AB	R	Н	RBI	2B	3B	HR	ВВ	SB	СЅН	BP SAC	SF G	BDP	K	РО	Α	Е	Avg
Feb 27	at Wake Forest-1	of	0	0	0	0	0	0	0	0	0	0	0 0	0	0	0	0	0	0	.00Ŏ
Feb 27	at Wake Forest-2	ph/of	1	0	0	0	0	0	0	0	0	0	0 0	0	0	0	0	0	0	.000
Feb 28	at Wake Forest	of	0	0	0	0	0	0	0	0	0	0	0 0	0	0	0	0	0	0	.000
Mar 05	at Clemson	of	1	0	1	0	0	0	0	0	0	0	0 0	0	0	0	0	0	0	.500
Mar 06	at Clemson	*of/of	3	0	0	0	0	0	0	0	0	1	1 0	0	0	1	1	0	0	.200
Mar 07	at Clemson	ph/of	1	0	0	0	0	0	0	1	0	0	0 0	0	0	0	0	0	0	.167
Mar 12	at Virginia	of	2	1	1	0	0	0	0	0	0	0	0 0	0	0	1	0	0	0	.250
Mar 13	at Virğinia	of	0	1	0	0	0	0	0	1	0	0	0 0	0	0	0	1	0	0	.250
Mar 14	at Virginia	of	1	0	0	0	0	0	0	0	0	0	0 0	0	0	1	0	0	0	.222
Totals	_	1gs	9	2	2	0	0	0	0	2	0	1	1 0	0	0	3	2	0	0	.222
		•																		

On base pct. .417 • Slugging pct. .222

#2 SPENCER MYERS



Senior/OF

Career Highs

Hits: 3 (10x, 3/11/20 at RU) Runs: 4 (2x, 3/23/19 vs. FSU-2) RBI: 3 (3x, 2/22/20 vs. UT) SB: 6 (3/1/20 at PC)

News & Notes

- No. 25 in D1Baseball's Preseason Outfielder Power Rankings for 2021
- Finished the 2020 season ranked first in the NCAA in steals with 15 and first in steals per game with 1.25
 Set a career high with six steals against Presbyterian (3/1/20), the most by an Irish player in the last 14 years

CAREER SUMMARY

Year	avg	gp-gs	ab	r	h	2b	3b	hr	rbi	tb	slg%	bb	hbp	so	gdp	ob%	sf	sh	sb-att	ро	а	e fld%
2018	.239	39-23	88	19	21	2	0	0	7	23	.261	11	1	19	1	.330	0	2	4-5	63	1	0 1.000
2019	.294	54-53	211	48	62	5	0	1	16	70	.332	30	1	36	3	.383	1	6	22-25	124	1	2 .984
2020	.431	12-12	58	14	25	2	0	0	8	27	.466	7	0	5	0	.492	0	0	15-18	31	0	0 1.000
2021	.171	9-9	41	4	7	1	0	0	2	8	.195	2	1	9	0	.222	1	1	0-1	15	1	0 1.000
TOTAL	.289	114-97	398	85	115	10	0	1	33	128	.322	50	3	69	4	.371	2	9	41-49	233	3	2 .992

2021 GAME-BY-GAME

Totals 9gs 41 4 7 2 1 0 0 2 0 1 1 1 0 9 15 1 0 .171	Date Feb 27 Feb 27 Feb 28 Mar 05 Mar 06 Mar 07 Mar 12 Mar 13 Mar 14	Opponent at Wake Forest-1 at Wake Forest-2 at Wake Forest at Clemson at Clemson at Virginia at Virginia at Virginia	Pos *of	AB 3546355555	R 1 0 1 1 0 1 0 0	H 0 2 0 1 0 2 1 1 0	RBI 1 0 0 1 1 0 0 0	2B 0 0 0 0 0 0	3B 0 0 0 0 0 0	HR 0 0 0 0 0 0	BB 1 0 1 0 0 0 0	\$B 0 0 0 0 0 0	CS H	0 0 0 0 0 0 0 0 0 0 0 0 0 0 0 0 0 0 0	s s	SF G 1 0 0 0 0 0	DP 0 0 0 0 0	K 3 1 0 1 2 1 0 1	PO 2 1 4 1 3 2 0 1 1	A 0 1 0 0 0 0 0	E 0 0 0 0 0 0	Avg .000 .250 .167 .167 .143 .192 .194
---	--	---	---	----------------------	---	---------------------	---	----------------------------------	----------------------------------	----------------------------------	---------------------------------------	-----------------------------------	------	---------------------------------------	-----	------------------------------------	-----------------------------	--------------------------	----------------------	--------------------------------------	---------------------------------	---

On base pct. .222 • Slugging pct. .195

#3 DAVID LAMANNA



Senior/C

Career Highs

Hits: 3 (2x, MR 2/28/21 at WF) **Runs:** 4 (3/8/20 at UNC) **RBI:** 3 (2x, MR 2/28/21 at WF)

News & Notes

- Tied a career high with three hits and three RBI against No. 16 Wake Forest (2/27/21-2)
- Set a career high with four runs against North Carolina (3/8/20)

CAREER SUMMARY

Year	avg	gp-gs	ab	r	h	2b	3b	hr	rbi	tb	slg%	bb	hbp	so	gdp	ob%	sf	sh	sb-att	ро	а	e fld%
2018	.234	52-46	167	16	39	5	0	1	16	47	.281	7	3	29	6	.274	2	3	1-4	280	47	10 .970
2019	.272	42-33	114	10	31	6	0	0	12	37	.325	20	2	21	2	.387	1	4	3-3	265	38	4 .987
2020	.303	11-10	33	11	10	4	0	0	7	14	.424	9	1	3	0	.465	0	1	2-2	90	12	0 1.000
2021	.333	9-8	30	7	10	1	1	0	7	13	.433	8	2	6	0	.500	0	0	1-1	67	10	0 1.000
TOTAL	.262	114-97	344	44	90	16	1	1	42	111	.323	44	8	59	8	.356	3	8	7-10	702	107	14 .983

2021 GAME-BY-GAME

Date Feb 27 Feb 27 Feb 28 Mar 05 Mar 06 Mar 07 Mar 12 Mar 13 Mar 14	Opponent at Wake Forest-1 at Wake Forest-2 at Wake Forest at Clemson at Clemson at Virginia at Virginia at Virginia	Pos *c ph/c *c	AB 4 0 5 2 4 2 4 5	R 0 1 1 0 0 0 1 3	H 1 0 3 0 0 1 2 1 2	RBI 2 0 3 0 0 1 0 1 0 0 1 0 0	2B 0 0 0 0 0 0 0	3B 0 0 0 0 0 0 0	HR 0 0 0 0 0 0 0	BB 1 1 0 2 0 2 1 1	\$B 0 0 0 0 0 1 0 0	CS H 0 0 0 0 0	18 P S A 0 1 0 0 0 1 0 0	c 0 0 0 0 0 0 0	SF G 0 0 0 0 0 0 0 0 0 0	D P 0 0 0 0 0	K 2 0 1 0 0 0 0 1 2	PO 12 2 7 7 7 7 8 12 4 8	A 0 0 1 4 1 2 1 1	E 0 0 0 0 0 0	Avg .250 .250 .444 .364 .267 .294 .333 .320 .333
Totals	<u> </u>	8gs	30	7	10	7	1	1	Ŏ	8	1	Ŏ	2	Ö	Ö	Ŏ	6	67	10	Ŏ	.333

On base pct. .500 • Slugging pct. .433

#4 CARTER PUTZ



Junior/INF

Career Highs

Hits: 3 (8x, MR 3/14/21 at UVA) **Runs:** 3 (3x, 2/16/20 at UAB) **RBI:** 4 (2x, 3/8/20 at UNC)

News & Notes

• Tied a career high with three hits against Clemson (3/6/21) and Virginia (3/14/21)

CAREER SUMMARY

Year	avg	gp-gs	ab	r	h	2b	3 b	hr	rbi	tb	slg%	bb	hbp	so	gdp	ob%	sf	sh	sb-att	ро	а	е	fld%
2019	.264	52-47	174	27	46	8	1	1	19	59	.339	19	1	41	4	.335	3	6	5-6	21	15	2	.947
2020	.316	11-10	38	11	12	2	1	1	10	19	.500	13	1	7	0	.481	2	0	3-4	0	0	0	.000
2021	.417	9-9	36	11	15	3	0	0	5	18	.500	6	1	9	0	.500	1	0	0-0	0	0	0	.000
TOTAL	.294	72-66	248	49	73	13	2	2	34	96	.387	38	3	57	4	.386	6	6	8-10	21	15	2	.947

2021 GAME-BY-GAME

Date Feb 27 Feb 27	Opponent at Wake Forest-1 at Wake Forest-2	Pos *dh *dh	AB 4	R 1	H 0 1	RBI 0	2B 0	3B 0	HR 0	BB 1	SB 0	сs нв	P SAC 0 0	SF 0	DP 0	K 2	P O 0	A 0	E 0	Avg .000 .125
Feb 28	at Wake Forest	*dh	4	ż	ż	ŏ	ŏ	ŏ	ŏ	1	ŏ	ŏ	ŏŏ	ŏ	ŏ	ž	ŏ	ŏ	ŏ	.250
Mar 05	at Clemson	*dh	2	2	2	0	0	0	0	3	0	0	0 0	0	0	0	0	0	0	.357
Mar 06	at Clemson	*dh	4	1	3	1	2	0	0	0	0	0	0 0	0	0	0	0	0	0	.444
Mar 07	at Clemson	*dh	4	0	1	2	1	0	0	0	0	0	1 0	0	0	1	0	0	0	.409
Mar 12	at Virginia	*dh	5	1	1	1	0	0	0	0	0	0	0 0	0	0	3	0	0	0	.370
Mar 13	at Virginia	*dh	4	1	2	1	0	0	0	0	0	0	0 0	1	0	1	0	0	0	.387
<u>Mar 14</u>	at Virginia	*dh	5	2	3	0	0	0	0	0	0	0	0 0	0	0	0	0	0	0	.417
Totals		9gs	36	11	15	5	3	0	0	6	0	0	1 0	1	0	9	0	0	0	.417

On base pct. .500 • Slugging pct. .500

UND.COM/NDBASEBALL

11

#6 TJ WILLIAMS Freshman/OF Career Highs Hits: -Runs: -RBI: - CAREER SUMMARY

2021 GAME-BY-GAME

#7 JACK ZYSKA



Junior/0F

Career Highs Hits: 3 (4/6/19 vs. UVA-1) Runs: 3 (5/14/19 at NU)

RBI: 4 (4/16/19 vs. NU)

News & Notes

CAREER SUMMARY

Year	avg	gp-gs	ab	r	h	2b	3b	hr	rbi	tb	slg%	bb	hbp	so	gdp	ob%	sf	sh	sb-att	ро	а	<u>е</u>	fld%
2019	.211	44-30	114	15	24	6	1	2	21	38	.333	12	1	26	2	.285	3	3	2-3	38	0	3	.927
2020	.238	7-5	21	3	5	1	0	2	5	12	.571	1	1	1	0	.304	0	0	0-0	4	0	0	1.000
2021	.250	7-4	12	1	3	1	0	0	0	4	.333	3	0	4	0	.400	0	0	2-2	7	1	1	.889
TOTAL	.218	58-39	147	19	32	8	1	4	26	54	.367	16	2	31	2	.298	3	3	4-5	49	1	4	.926

2021 GAME-BY-GAME

Date Feb 27	Opponent at Wake Forest-1	Pos *Of	AB	R ∩	H 1	RBI	2B ∩	3 B	HR ∩	BB 1	SB 1	CS H	BP SAC	SF 0	GDP ∩	K	PO	A 1	E	Avg .333
Mar 05	at Clemson	*of	2	Ŏ	Ó	Ö	ő	ő	ő	Ó	Ó	Ŏ	0 0	Ö	Ö	Ó	2	Ó	Ö	.200
Mar 06	at Clemson	ph	1	0	1	0	1	0	0	0	0	0	0 0	0	0	0	0	0	0	.333
Mar 07	at Clemson	*of	2	Q	Q	0	0	0	0	1	Q	0	0 0	0	0	1	2	Ō	0	.250
Mar 12	at Virginia	*of	3	1	1	0	0	0	0	0	1	0	0 0	0	0	1	1	0	1	.273
Mar 13	at Virginia	ph	1	Ō	0	0	0	0	0	Q	0	0	0 0	0	0	1	Q	Ō	0	.250
<u>Mar 14</u>	at Virginia	ph/of	0	0	0	0	0	0	0	1_	0	0	0 0	0	0	0	0	0	0	.250
Totals		4gs	12	1	3	0	1	0	0	3	2	0	0 0	0	0	4	7	1	1	.250

13

On base pct. .400 • Slugging pct. .333

#8 DANNY NERI



Freshman/C

Career Highs
Hits: -Runs: -RBI: --

News & Notes

• Made his collegiate debut against Wake Forest (2/27/21-2)

CAREER SUMMARY

Year	avg	gp-gs	ab	r	h	2b	3 b	hr	rbi	tb	slg%	bb	hbp	so	gdp	ob%	sf	sh	sb-att	ро	а	e fld%	6
2021	.000	1-1	2	0	0	0	0	0	0	0	.000	0	0	1	0	.000	0	0	0-0	7	0	0 1.000	0
TOTAL	.000	1-1	2	0	0	0	0	0	0	0	.000	0	0	1	0	.000	0	0	0-0	7	0	0 1.000	O

2021 GAME-BY-GAME

Date Opponent Feb 27 at Wake Forest-2	Pos *C	AB 2	R 0	H 0	RBI 0	2B 0	3B 0	HR 0	BB 0	SB 0	cs F	IBP SAC	SI (F G D P	K 1	РО 7	A 0	E 0	Avg .000
Totals	1gs	2	0	0	0	0	0	0	0	0	0	0 ((0 0	1	7	0	0	.000

On base pct. .000 • Slugging pct. .000

#9 JACK BRANNIGAN



Sophomore/INF,RHP

Career Highs Hits: 3 (3/8/20 at UNC) Runs: 3 (3/6/20 at UNC) RBI: 5 (3/8/20 at UNC)

IP: 2.2 (3/7/20 at UNC)

Strikeouts: 3 (2/27/21-1 at WF)

News & Notes

- Set a career high with four hits against Virginia (3/14/21)
- Earned his first career save in the series-clinching win over Clemson (3/7/21)
- Set a career high with three strikeouts against No. 16 Wake Forest (2/27/21-1)
- Collegiate Baseball Freshman All-American (2020)

CAREER SUMMARY

Year	avg	gp-gs	ab	r	h	2b	3b	hr	rbi	tb	slg%	bb	hbp	so	gdp	ob%	sf	sh	sb-a	tt	ро	а	е	fld%
2020	.255	13-13	47	14	12	3	1	1	11	20	.426	6	3	13	0	.356	3	0	3-3		14	20	3	.919
2021	.324	9-9	34	5	11	0	0	0	4	11	.324	4	0	12	0	.395	0	0	4-7		3	17	1	.952
TOTAL	.284	22-22	81	19	23	3	1	1	15	31	.383	10	3	25	0	.371	3	0	7-10)	17	37	4	.931
Year	era	w-l	арр	gs	cg	sho	sv		ip	h	r (er b	b s	o 2	b 3k	hr		bf	bavg	wp	hbp	bk	sfa	sha
2020	1.93	1-0	4	0	0	0/1	0	4.	2	1	1	1	3	2	1 (0	1	18	.077	0	1	0	1	0
2021	6.75	0-0	2	0	0	0/0	1	1.	1	2	1	1	0	3	0 0	0		6	.333	1	0	0	0	0
TOTAL	3.00	1-0	6	0	0	0/1	1	6	.0	3	2	2	3	5	1 (0	2	24	.158	1	1	0	1	0

2021 GAME-BY-GAME

Date Feb 27 Feb 27 Feb 28 Mar 05 Mar 06 Mar 07 Mar 12 Mar 13	Opponent at Wake Forest-1 at Wake Forest-2 at Wake Forest at Clemson at Clemson at Clemson at Virginia at Virginia	Pos *3b/p *3b *3b *3b *3b *3b/p *3b/s	AB 3 4 4 4 3 3 5	R 1 0 0 1 1 1	H 1 0 2 1 0 2 4	RBI 0 0 0 0 0 0	2B 0 0 0 0 0 0	3B 0 0 0 0 0	HR 0 0 0 0 0	BB 1 0 0 0 0 1 1	\$B 0 0 0 0 1 1	CS HE 0 0 0 0 0 1	BP SAC 0 0 0 0 0 0 0 0 0 0 0 0 0 0	SF 6	6 DP 0 0 0 0 0 0	K 1 3 0 1 2 1 0	PO 0 0 1 1 1 0 0 0 0 0 0	A 3 4 1 1 1 1 1 1 4	E 0 0 0 0 1 0 0	Avg .333 .143 .091 .200 .211 .182 .240
	at Virginia at Virginia at Virginia	*3b *3b *3b	5 4 34	1 0 5	4 1 11	3 0 4	0 0	0 0	0 0	1 4	1 1 4	1 3	0 0 0 0 0 0	0 0	0 0	12	0 1 3	4 1 17	0 0	.333 .324 .324

On base pct. .395 • Slugging pct. .324

#9 Jack Brannigan - 2 appearances (All games)

Date	Opponent	GS	IΡ	Н	R	ER	ВВ	SO	2B	3B	HR	WΡ	BK HBP	IBB	Score	W-L	Sv	ERA	NP
Feb 2	7 at Wake Forest-1		1.0	2	1	1	0	3	0	0	0	1	0 0	0	8-10	0-0	0	9.00	24
Mar 0	7 at Clemson		0.1	0	0	0	0	0	0	0	0	0	0 0	0	3-2	0-0	1	6.75	-
Totals		0	1.1	2	1	1	0	3	0	0	0	1	0 0	0	11-12	0-0	1	6.75	_

15

#12 NIKO KAVADAS



Senior/INF

Career Highs **Hits:** 4 (5/5/18 vs. Pitt) **Runs:** 2 (10x, MR 3/12/21 at UVA)

HR: 2 (2x, MR 2/27/21-1 at WF)

RBI: 5 (2x, MR 2/27/21-1 at WF)

News & Notes

- Tied a career high with two home runs, five RBI and two runs against No. 16 Wake Forest (2/27/21-1)
- 2x Team Captain (2020, 2021)
- Perfect Game Preseason Second Team All-American (2021)
- Baseball America Preseason Third Team All-American (2021)
- No. 4 on D1Baseball's Preseason First Basemen Power Rankings (2021)
- No. 87 on Baseball America's Top-150 Players (2021)

CAREER SUMMARY

Year	avg	gp-gs	ab	r	h	2b	3b	hr	rbi	tb	slg%	bb	hbp	so	gdp	ob%	sf	sh	sb-att	ро	а	е	fld%
2018	.299	47-38	137	25	41	5	0	5	20	61	.445	18	8	24	6	.409	1	1	2-3	60	19	3	.963
2019	.274	54-54	201	33	55	13	0	12	43	104	.517	33	8	55	4	.390	4	0	2-3	19	59	6	.929
2020	.255	13-13	55	12	14	2	0	7	17	37	.673	8	0	11	2	.333	3	0	0-0	89	5	0	1.000
2021	.313	9-9	32	9	10	1	0	5	15	26	.813	9	0	12	0	.432	3	0	0-0	71	3	0	1.000
TOTAL	.282	123-114	425	79	120	21	0	29	95	228	.536	68	16	102	12	.392	11	1	4-6	239	86	9	.973

2021 GAME-BY-GAME

Feb 28 Mar 05 Mar 06 Mar 07 Mar 12	Opponent at Wake Forest-1 at Wake Forest-2 at Wake Forest at Clemson at Clemson at Clemson at Virginia at Virginia	Pos *1b *1b *1b *1b *1b *1b *1b	AB 5 4 3 1 3 4 5 4	R 2 1 2 0 1 0 1	H 2 1 1 1 1 0 2	RBI 5 0 0 2 2 0 2	2B 0 0 0 0 0 0	3B 0 0 0 0 0	HR 2 0 0 1 1 0 1 0	BB 0 1 2 2 1 1 0	\$B 0 0 0 0 0	CS H 0 0 0 0 0 0	BP SAC 0 0 0 0 0 0 0 0 0 0 0 0 0 0	SF G 0 0 0 2 0 0	0 0 0 0 0 0	K 3 1 1 0 0 1 3 2	PO 6 8 8 6 11 9 7	A 0 1 0 0 1 1 0	E 0 0 0 0 0 0	Avg .400 .333 .333 .385 .375 .300 .320
Mar 12 Mar 13	at Virginia at Virginia	*1b *1b	5 4	1	2 1	2	1	0	1	0 1	0	0	0 0	0	0	3	7 10	0	0	.320 .310
Mar 14 Totals	at Virğinia	*1b 9gs	32	9	10	<u>4</u> 15	<u>0</u> 1	0	<u>1</u> 5	9	0	0	0 0	<u>1</u> 3	0	12	<u>6</u> 71	3	0	.312 .312

On base pct. .432 • Slugging pct. .812

2021 NOTRE DAME BASEBALL GAME NOTES **#13 DREW BYERS** News & Notes Freshman/INF **Career Highs** Hits: --Runs: --RBI: --**CAREER SUMMARY**

 2021 GAME-BY-GAME

#14 ZACK PRAJZNER



Junior/INF

Career Highs Hits: 3 (2/28/20 at PC) Runs: 3 (2/28/20 at PC) RBI: 3 (2/15/20 at UAB) News & Notes

CAREER SUMMARY

Year	avg	gp-gs	ab	r	h	2b	3b	hr	rbi	tb	slg%	bb	hbp	so	gdp	ob%	sf	sh	sb-att	ро	а	е	fld%
2019	.261	43-30	92	11	24	5	0	1	8	32	.348	8	10	23	5	.382	0	5	2-3	45	80	10	.926
2020	.306	13-13	49	13	15	3	0	2	8	24	.490	10	1	8	0	.433	0	2	0-1	21	28	5	.907
2021	.182	9-9	33	7	6	3	0	1	2	12	.364	6	2	15	0	.333	1	0	0-1	12	25	1	.974
TOTAL	.259	65-52	174	31	45	11	0	4	18	68	.391	24	13	46	5	.387	1	7	2-5	78	133	16	.930

2021 GAME-BY-GAME

	Opponent at Wake Forest-1 at Wake Forest-2 at Wake Forest at Clemson at Clemson at Clemson at Virginia at Virginia at Virginia	Pos *SS *SS *SS *SS *SS *SS *SS *SS *SS	AB 5 3 5 5 4 3 3 1 4	R 1 0 0 2 0 1 0 2 1	H 0 0 0 2 1 1 0 0 2	RBI 0 0 0 0 0 0 1	2B 0 0 0 2 0 1 0 0	3B 0 0 0 0 0 0 0	HR 0 0 0 0 0 0 0	BB 0 1 0 0 0 1 0 4 0	\$B 0 0 0 0 0 0 0	C S H	1BP SAC 0 0 0 0 0 0 0 0 1 0 0 0 1 0	SF 0 0 0 0 0 0 0	0 0 0 0 0 0	K 2 2 4 1 1 1 2 1	PO 0 1 3 0 2 3 0 1 2	A 2 0 5 2 3 4 3 5 1	E 0 0 0 0 0 0 1	Avg .000 .000 .000 .111 .136 .160 .143 .138 .182
Mar 14 Totals	at virginia	<u> </u>	33	7	6	2	3	0	1	6	0	1	2 0	1	0	15	12	25	1	.182

On base pct. .333 • Slugging pct. .364

#15 BROCK MURTHA



Freshman/INF

Career Highs Hits: --Runs: --RBI: -- News & Notes

• Made his collegiate debut against No. 16 Wake Forest (2/27/21-1)

CAREER SUMMARY

Year	avg	gp-gs	ab	r	h	2b	3b	hr	rbi	tb	slg%	bb	hbp	so	gdp	ob%	sf	sh	sb-att	ро	а	е	fld%
2021	.000	3-0	1	0	0	0	0	0	0	0	.000	0	0	1	0	.000	0	0	0-0	0	0	0	.000
TOTAL	.000	3-0	1	0	0	0	0	0	0	0	.000	0	0	1	0	.000	0	0	0-0	0	0	0	.000

2021 GAME-BY-GAME

Date	Opponent	Pos	ΑB	R	Н	RBI	2B	3B	HR	ВВ	SB	CS H	BP S	ΑC	SF G	DP	K	PΟ	Α	Ε	Avg
Feb 27	at Wake Forest-1	3b	0	0	0	0	0	0	0	0	0	0	0	0	0	0	0	0	0	0	.00Ŏ
Mar 05	at Clemson	ph	1	0	0	0	0	0	0	0	0	0	0	0	0	0	1	0	0	0	.000
<u>Mar 07</u>	at Clemson	Зb	0	0	0	0	0	0	0	0	0	0	0	0	0	0	0	0	0	0	.000
Totals		0gs	1	0	0	0	0	0	0	0	0	0	0	0	0	0	1	0	0	0	.000
		_																			

On base pct. .000 • Slugging pct. .000

#16 JARED MILLER



Senior/INF

Career Highs

Hits: 4 (2x, MR 3/14/21 at UVA) Runs: 4 (2/28/21 at WF) RBI: 4 (3/5/21 at CU)

RBI: 4 (3/5/21 at CU) **SB:** 3 (3/7/21 at CU)

News & Notes

- Tied a career high with four hits against Virginia (3/14/21)
- Set a career high with three steals against Clemson (3/7/21)
- Set a career high with four RBI against Clemson (3/5/21)
- Set a career high with four runs against No. 16 Wake Forest (2/28/21)
- Named a Team Captain for 2021

CAREER SUMMARY

avg	gp-gs	ab	r	h	2b	3b	hr	rbi	tb	slg%	bb	hbp	so	gdp	ob%	sf	sh	sb-att	ро	а	е	fld%
.169	33-18	59	10	10	0	0	0	6	10	.169	6	4	10	1	.286	1	2	2-2	13	36	3	.942
.223	54-54	184	21	41	7	0	1	22	51	.277	22	3	40	2	.313	2	7	13-14	88	132	19	.921
.255	12-12	51	5	13	6	0	0	10	19	.373	5	1	5	1	.328	1	2	4-5	17	21	3	.927
.462	9-9	39	15	18	4	0	3	10	31	.795	3	1	6	1	.512	0	1	4-5	21	19	0	1.000
.246	108-93	333	51	82	17	0	4	48	111	.333	36	9	61	5	.332	4	12	23-26	139	208	25	.933
	.169 .223 .255 .462	avg gp-gs .169 33-18 .223 54-54 .255 12-12 .462 9-9 .246 108-93	.169 33-18 59 .223 54-54 184 .255 12-12 51 .462 9-9 39	.169 33-18 59 10 .223 54-54 184 21 .255 12-12 51 5 .462 9-9 39 15	.169 33-18 59 10 10 .223 54-54 184 21 41 .255 12-12 51 5 13 .462 9-9 39 15 18	.169 33-18 59 10 10 0 .223 54-54 184 21 41 7 .255 12-12 51 5 13 6 .462 9-9 39 15 18 4	.169 33-18 59 10 10 0 0 .223 54-54 184 21 41 7 0 .255 12-12 51 5 13 6 0 .462 9-9 39 15 18 4 0	.169 33-18 59 10 10 0 0 0 .223 54-54 184 21 41 7 0 1 .255 12-12 51 5 13 6 0 0 .462 9-9 39 15 18 4 0 3	.169 33-18 59 10 10 0 0 0 6 .223 54-54 184 21 41 7 0 1 22 .255 12-12 51 5 13 6 0 0 10 .462 9-9 39 15 18 4 0 3 10	.169 33-18 59 10 10 0 0 0 6 10 .223 54-54 184 21 41 7 0 1 22 51 .255 12-12 51 5 13 6 0 0 10 19 .462 9-9 39 15 18 4 0 3 10 31	.169 33-18 59 10 10 0 0 0 6 10 .169 .223 54-54 184 21 41 7 0 1 22 51 .277 .255 12-12 51 5 13 6 0 0 10 19 .373 .462 9-9 39 15 18 4 0 3 10 31 .795	.169 33-18 59 10 10 0 0 0 6 10 .169 6 .223 54-54 184 21 41 7 0 1 22 51 .277 22 .255 12-12 51 5 13 6 0 0 10 19 .373 5 .462 9-9 39 15 18 4 0 3 10 31 .795 3	.169 33-18 59 10 10 0 0 0 6 10 .169 6 4 .223 54-54 184 21 41 7 0 1 22 51 .277 22 3 .255 12-12 51 5 13 6 0 0 10 19 .373 5 1 .462 9-9 39 15 18 4 0 3 10 31 .795 3 1	.169 33-18 59 10 10 0 0 0 6 10 .169 6 4 10 .223 54-54 184 21 41 7 0 1 22 51 .277 22 3 40 .255 12-12 51 5 13 6 0 0 10 19 .373 5 1 5 .462 9-9 39 15 18 4 0 3 10 31 .795 3 1 6	.169 33-18 59 10 10 0 0 0 6 10 .169 6 4 10 1 .223 54-54 184 21 41 7 0 1 22 51 .277 22 3 40 2 .255 12-12 51 5 13 6 0 0 10 19 .373 5 1 5 1 .462 9-9 39 15 18 4 0 3 10 31 .795 3 1 6 1	.169 33-18 59 10 10 0 0 0 6 10 .169 6 4 10 1 .286 .223 54-54 184 21 41 7 0 1 22 51 .277 22 3 40 2 .313 .255 12-12 51 5 13 6 0 0 10 19 .373 5 1 5 1 .328 .462 9-9 39 15 18 4 0 3 10 31 .795 3 1 6 1 .512	.169 33-18 59 10 10 0 0 0 6 10 .169 6 4 10 1 .286 1 .223 54-54 184 21 41 7 0 1 22 51 .277 22 3 40 2 .313 2 .255 12-12 51 5 13 6 0 0 10 19 .373 5 1 5 1 .328 1 .462 9-9 39 15 18 4 0 3 10 31 .795 3 1 6 1 .512 0	.169 33-18 59 10 10 0 0 0 6 10 .169 6 4 10 1 .286 1 2 .223 54-54 184 21 41 7 0 1 22 51 .277 22 3 40 2 .313 2 7 .255 12-12 51 5 13 6 0 0 10 19 .373 5 1 5 1 .328 1 2 .462 9-9 39 15 18 4 0 3 10 31 .795 3 1 6 1 .512 0 1	.169 33-18 59 10 10 0 0 0 6 10 .169 6 4 10 1 .286 1 2 2-2 .223 54-54 184 21 41 7 0 1 22 51 .277 22 3 40 2 .313 2 7 13-14 .255 12-12 51 5 13 6 0 0 10 19 .373 5 1 5 1 .328 1 2 4-5 .462 9-9 39 15 18 4 0 3 10 31 .795 3 1 6 1 .512 0 1 4-5	.169 33-18 59 10 10 0 0 0 6 10 .169 6 4 10 1 .286 1 2 2-2 13 .223 54-54 184 21 41 7 0 1 22 51 .277 22 3 40 2 .313 2 7 13-14 88 .255 12-12 51 5 13 6 0 0 10 19 .373 5 1 5 1 .328 1 2 4-5 17 .462 9-9 39 15 18 4 0 3 10 31 .795 3 1 6 1 .512 0 1 4-5 21	.169 33-18 59 10 10 0 0 0 6 10 .169 6 4 10 1 .286 1 2 2-2 13 36 .223 54-54 184 21 41 7 0 1 22 51 .277 22 3 40 2 .313 2 7 13-14 88 132 .255 12-12 51 5 13 6 0 0 10 19 .373 5 1 5 1 .328 1 2 4-5 17 21 .462 9-9 39 15 18 4 0 3 10 31 .795 3 1 6 1 .512 0 1 4-5 21 19	.169 33-18 59 10 10 0 0 0 6 10 .169 6 4 10 1 .286 1 2 2-2 13 36 3 .223 54-54 184 21 41 7 0 1 22 51 .277 22 3 40 2 .313 2 7 13-14 88 132 19 .255 12-12 51 5 13 6 0 0 10 19 .373 5 1 5 1 .328 1 2 4-5 17 21 3 .462 9-9 39 15 18 4 0 3 10 31 .795 3 1 6 1 .512 0 1 4-5 21 19 0

2021 GAME-BY-GAME

Date Opponent Pos AB R H RBI 2B 3B Feb 27 at Wake Forest-1 *2b 3 2 1 0 0 0 Feb 27 at Wake Forest-2 *2b 5 1 3 0 0 0 Feb 28 at Clemson *2b 5 4 3 1 0 0 Mar 05 at Clemson *2b 4 1 2 4 0 0 Mar 06 at Clemson *2b 3 0 0 0 0 0 Mar 17 at Virginia *2b 5 2 3 2 1 0 Mar 13 at Virginia *2b 5 1 1 2 0 Mar 14 at Virginia *2b 5 3 4 1 2 0	0 0 0 0 0 0 1 1 0 0 1 0 0 0 3 1 0 0 0 0 0	0 0 1 0	0 0 0 0 0 0 0 0 0 0 0 0 0 0 0 0 0 0 0	2 1 3 2 2 1 2 1 2 1 2 1 2 1 2 1 2	1 0 .333 2 0 .500 4 0 .538 0 0 .529 4 0 .417 2 0 .448 0 0 .412 2 0 .462
Mar 14 at Virginia	3 3 4	1 0 0	0 0 0	5 21	19 0 .462

On base pct. .512 • Slugging pct. .795

#17 AIDAN TYRELL



Junior/LHP

Career Highs
IP: 3.2 (3/8/20 at UNC)
Strikeouts: 3 (3/14/21 at UVA)

News & Notes

• Set a career high with three strikeouts in his first career win against Virginia (3/14/21)

CAREER SUMMARY

Year	era	w-l	арр	gs	cg	sho	sv	ip	h	r	er	bb	S O	2b	3b	hr	bf	bavg	wp	hbp	bk	sfa	sha
2019	15.00	0-1	9	1	0	0/0	0	6.0	6	12	10	12	5	2	0	1	38	.240	1	1	0	0	0
2020 2021	2.25	0-0	5	0	0	0/0	1	8.0	4	3	2	3	5	0	0	0	32	.148	1	0	0	1	1
2021	6.00	1-0	3	0	0	0/0	1	6.0	5	4	4	4	6	1	0	1	27	.238	1	2	0	0	0
TOTAL	7.20	1-1	17	1	0	0/0	2	20.0	15	19	16	19	16	3	0	2	97	.205	3	3	0	1	1

Date Opponent Feb 27 at Wake Forest-2 Mar 05 at Clemson	GS	IP 2.0	H 0	R 0	ER 0	BB 1	so 1	2B 0	3B 0	HR 0	W P	BK HB	P IBB	5-4	W-L 0-0 0-0	Sv 1	ERA 0.00 7.36	N P 33
Mar 14 at Virginia		2.1	3	ە 1	1	1	3	0	0	0	1	0		8-3	1-0		6.00	48
Totals	Ü	6.0	5	4	4	4	6	1	U	1	1	0 2	2 0	20-20	1-0	1	6.00	-

#18 NICK JUAIRE



Redshirt Freshman/C

Career Highs Hits: --Runs: --RBI: -- News & Notes

• Junior college transfer from Iowa Western JC. Originally began his career at TCU

NOTRE DAME CAREER SUMMARY


Year	avg	gp-gs	ab	r	h	2b	3b	hr	rbi	tb	slg%	bb	hbp	so	gdp	ob%	sf	sh	sb-att	ро	а	e fld%
2021	.000	3-0	3	0	0	0	0	0	0	0	.000	0	0	2	0	.000	0	0	0-0	3	0	0 1.000
TOTAL	.000	3-0	3	0	0	0	0	0	0	0	.000	0	0	2	0	.000	0	0	0-0	3	0	0 1.000

2021 GAME-BY-GAME

Mar 14 at Virginia ph 1 0	Feb 28 at Mar 05 at Mar 14 at	Clemson	^ -	AB 1 1 1	R 0 0 0	H 0 0	RBI 0 0 0	2B 0 0 0	3B 0 0 0	HR 0 0 0	0 0 0	\$B 0 0 0	0 0 0	BP S 0 0	A C 0 0 0	SF G 0 0	DP 0 0	K 0 1 1	PO 0 3 0	A 0 0 0	0 0 0	Avg .000 .000 .000
---	-------------------------------------	---------	-----	-------------------	-------------------------	-------------	---------------------------	-------------------	-------------------	-------------------	-------------	--------------------	-------------	----------------	--------------------	-----------------------	--------------	-------------------------	-------------------	-------------------------	-------------	-----------------------------

On base pct. .000 • Slugging pct. .000

#19 CASEY KMET



Sophomore/INF

Career Highs

Hits: -
Runs: --


News & Notes

• Missed the 2020 season due to injury

						R۱	

	2021 GAME-BY-GAME	

#20 TANNER KOHLHEPP



Sophomore/RHP

Career Highs IP: 4.2, (3/14/21 vs. UVA) Strikeouts: 4, (3/5/20 at CU)

News & Notes

- Set a career high with 4.2 innings pitched and earned his first career save against Virginia (3/14/21)
- Set a career high with 1.2 innings pitched and four strikeouts against Clemson (3/5/21)
- Junior college transfer from Iowa Western JC. Originally began his career at Tennessee

NOTRE DAME CAREER SUMMARY

Year	era	w-l	арр	gs	cg	sho	sv	ip	h	r	er	bb	so	2b	3b	hr	bf	bavg	wp	hbp	bk	sfa	sha
2021	7.11	0-1	3	0	0	0/0	1	6.1	7	5	5	3	7	2	0	0	28	.280	0	0	0	0	0
TOTAL	7.11	0-1	3	0	0	0/0	1	6.1	7	5	5	3	7	2	0	0	28	.280	0	0	0	0	0

Date Feb 27	Opponent at Wake Forest-1	GS	1 P 0.0	Н 2	R 4	ER 4	вв 2	so 0	2B 0	3 B 0	HR 0	W P 0	BK HB	P IBB	8-10	W-L 0-1	Sv 0	ERA 999.0	NP 18
Mar 05	at Clemson		1.2	3	1	1	1	4	1	0	0	0	0 (0 (7-13	0-1	0	27.00	-
Mar 14	at Virginia		4.2	2	0	0	0	3	1	0	0	0	0 (0 (8-3	0-1	1	7.11	56
Totals		0	6.1	7	5	5	3	7	2	0	0	0	0 (0 (23-26	0-1	1	7.11	-

#21 BRADY GUMPF



Freshman/OF

Career Highs
Hits: -Runs: -RBI: -

Ne	ws	& Notes				
	'n	of longtime	Matra Dama ca	fthall coach	Daanna	Cumnt

CAREER SUMMARY

2021 GAME-BY-GAME

#22 CHRISTIAN SCAFIDI



Graduate Student/RHP

Career Highs IP: 9.0 (3x), MR at FIU (3/6/20) Strikeouts: 11 (2x), MR at FIU

(3/6/20)

)) | | • ;

News & Notes

- Earned his first win in an Irish uniform against No. 16 Wake Forest (2/28/21)
- Graduate transfer from Penn
- 2019 Ivy League Pitcher of the Year

NOTRE DAME CAREER SUMMARY

Year	era	w-l	арр	gs	сg	sho	sv	ip	h	r	er	bb	s o	2b	3b	hr	bf	bavg	wp	hbp	bk	sfa	sha
2021	1.50	1-0	2	2	0	0/1	0	6.0	4	1	1	6	5	0	0	0	28	.190	0	1	0	0	0
TOTAL	1.50	1-0	2	2	0	0/1	0	6.0	4	1	1	6	5	0	0	0	28	.190	0	1	0	0	0

Date Feb 28 Mar 07	Opponent at Wake Forest at Clemson	GS *	IP 4.1 1.2	H 3	R 0	ER 0	BB 3 3	so 4	2B 0 0	3B 0 0	HR 0 0	W P 0 0	вк н 0 0	B P 0 1	IBB 0 0	Score 10-0 3-2	W-L 1-0 1-0	S v 0 0	ERA 0.00 1.50	N P 75
Totals		2	6.0	4	1	1	6	5	0	0	0	0	0	1	0	13-2	1-0	0	1.50	-

#23 JACK SHEEHAN



Career Highs
IP: 4.1 (2/22/18 vs. UIW)
Strikeouts: 4 (2/17/17 vs. Lafayette)

Graduate Student/RHP

News & Notes

• Missed the 2020 season due to injury

CAREER SUMMARY

Year	era	w-l	арр	gs	cg	sho	sv	ip	h	r	er	bb	so	2b	3b	hr	bf	bavg	wp	hbp	bk	sfa	sha
2017	6.75	0-0	6	0	0	0/0	0	9.1	15	8	7	4	5	5	0	0	46	.385	1	0	0	3	0
2018	6.85	0-0	16	1	0	0/0	0	23.2	34	20	18	11	10	11	0	2	117	.340	3	3	0	2	1
2019	11.05	0-0	7	0	0	0/0	0	7.1	19	15	9	1	4	2	1	2	45	.463	2	1	0	2	0
TOTAL	7.59	0-0	29	1	0	0/0	0	40.1	68	43	34	16	19	18	1	4	208	.378	6	4	0	7	1

#24 ALEX BRAIT



Graduate Student/C/OF

Career Highs

Hits: 4 (3x, MR 4/18/19 vs. JU) **Runs:** 4 (2/16/19 vs. Bethune-Cookman) **RBI:** 4 (2/27/21-2 at WF)

News & Notes

- Hit his first career grand slam in his first at-bat as an Irish against Wake Forest and set a career high with four RBI (2/27/21-2)
- Graduate transfer from Florida Gulf Coast

NOTRE DAME CAREER SUMMARY

Year	avg	gp-gs	ab	r	h	2b	3b	hr	rbi	tb	slg%	bb	hbp	so	gdp	ob%	sf	sh	sb-att	ро	а	e flo	d %_
2021	.071	5-4	14	1	1	0	0	1	6	4	.286	0	0	6	0	.071	0	0	0-0	6	0	0 1.0	00
TOTAL	.071	5-4	14	1	1	0	0	1	6	4	.286	0	0	6	0	.071	0	0	0-0	6	0	0 1.0	00

2021 GAME-BY-GAME

Feb 27 at Feb 28 at Mar 05 at Mar 06 at	ponent Wake Forest-2 Wake Forest Clemson Clemson Virginia	Pos *of *of of *of *of *of	AB 3 4 2 2 3	R 1 0 0 0	H RE 1 0 0 0	81 2B 4 0 1 0 0 0 0 0	3B 0 0 0 0	HR 1 0 0 0	BB 0 0 0 0	\$B 0 0 0 0	0 0 0 0 0	BP SAC 0 0 0 0 0 0 0 0 0 0	SF 0 0 0 0	0 0 0 0 0	K 1 2 1 0 2	PO 3 1 0 0	A 0 0 0 0 0 0	E 0 0 0 0	Avg .333 .143 .111 .091 .071
Totals		4gs	14	1	1	0 0	Ŏ	1	Ŏ	ŏ	Ŏ	0 0	Ŏ	Ŏ	6	6	ŏ	Ŏ	.071

On base pct. .071 • Slugging pct. .286

#25 RYAN LYNCH



Freshman/LHP

Career Highs
IP: -Strikeouts: --

News & Notes
- 2020 Indiana Gatorade Pitcher of the Year

CAREER SUMMARY	
2021 GAME-BY-GAME	

#26 CAMERON BROWN



Graduate Student/LHP

Career Highs IP: 9.0 (3/23/19 vs. FSU-2) **Strikeouts:** 12 (3/23/19 vs. FSU-2)

News & Notes

- 3x Team Captain (2019, 2020, 2021)
- Missed the 2020 season due to injury
- Logged his first career complete game with a career-high 12 strikeouts in game two against Florida State (3/23/19)

CAREER SUMMARY

Year	era	w-l	арр	gs	сg	sho	s٧	ip	h	r	er	bb	s o	2b	3 b	hr	bf	bavg	wp	hbp	bk	sfa	sha
2017	5.57	1-0	15	0	0	0/0	0	21.0	27	15	13	16	15	7	0	1	109	.303	2	1	0	1	2
2018	5.74	2-2	18	6	0	0/0	0	58.0	61	42	37	26	43	12	1	4	255	.275	3	4	0	1	2
2019	5.65	4-6	15	14	1	0/0	0	78.0	92	59	49	34	89	19	2	6	366	.288	3	5	0	4	3
2021	0.00	0-0	1	0	0	0/0	0	0.1	0	0	0	0	1	0	0	0	1	.000	0	0	0	0	0
TOTAL	5.66	7-8	49	20	1	0/0	0	157.1	180	116	99	76	148	38	3	11	731	.285	8	10	0	6	7

Date Opponent Mar 05 at Clemson	GS	1 P 0.1	Н 0	R 0	ER 0	вв 0	so 1	2B 0	3 B 0	HR 0	W P	вк н 0	в р 0	IBB 0	Score 7-13	W-L 0-0	S v 0	ERA 0.00	NP -
Totals	0	0.1	0	0	0	0	1	0	0	0	0	0	0	0	7-13	0-0	0	0.00	-

#27 GERRY PEACOCK



Sophomore/RHP

Career Highs
IP: -Strikeouts: --


News & Notes

• Missed the 2020 season due to injury

CARFFR	SUMMARY
CAILLI	JUMIMANI

2021 GAME-BY-GAME

#28 JOHN MICHAEL BERTRAND



Graduate Student/LHP

Career Highs
IP: 8.0, at Wofford (5/10/19)
Strikeouts: 8, (2x, MR 3/6/21 at CU)

News & Notes

- Earned his first win in an Irish uniform against Clemson while tying a career high with eight strikeouts (3/6/21)
- Graduate transfer from Furman

NOTRE DAME CAREER SUMMARY

Year	era	w-l	арр	gs	cg	sho	sv	ip	h	r	er	bb	so	2b	3b	hr	bf	bavg	wp	hbp	bk	sfa	sha
2021	4.08	2-0	3	3	0	0/0	0	17.2	14	8	8	5	16	5	0	0	75	.212	1	2	0	1	1
TOTAL	4.08	2-0	3	3	0	0/0	0	17.2	14	8	8	5	16	5	0	0	75	.212	1	2	0	1	1

Mar 13 at Virginia * 7.0 5 3 3 1 4 1 0 0 0 0 1 0 12-4 2-0 0 4.08 8	Date Opponent Feb 27 at Wake Forest-2 Mar 06 at Clemson	GŞ *	IP 3.2 7.0	Н 6 3	R 4 1	ER 4	BB 2	\$0 4 8	2B 3	3B 0	HR 0	W P 0	BK HE	3 P I 1	BB 0	Score 5-4 3-1	W-L 0-0 1-0	Sv 0	ERA 9.82 4.22	NP 90
Totals 3 17.2 14 8 8 5 16 5 0 0 1 0 2 0 20-9 2-0 0 4.08		*	7.0	5	3	3	1	4	<u>i</u>	ŏ	ŏ	Ó	Ŏ	ĭ	ŏ	40.4	ÓΛ	ŏ		89
1 1 1 1 1 1 1 1 1 1 1 1 1 1 1 1 1 1 1	Totals	3	17.2	14	8	8	5	16	5	0	0	1	0	2	0	20-9	2-0	0	4.08	-

#29 LIAM SIMON



Sophomore/RHP

Career Highs IP: 4.0 (3/6/21 at CU) Strikeouts: 8 (3/6/21 at CU)

News & Notes

- Set a career high with 4.0 innings pitched and eight strikeouts in the win over Clemson (3/7/21)
- Set a career high with 3.1 innings pitched and four strikeouts in the win over Wake Forest (2/27/21~2)

CAREER SUMMARY

Year	era	w-l	арр	gs	сg	sho	sv	ip	h	r	er	bb	so	2b	3b	hr	bf	bavg	wp	hbp	bk	sfa	sha
2020 2021 TOTAL	4.26	1-0	4	0	0	0/0	0	6.1	3	3	3	5	7	1	0	1	27	.158	2	2	0	1	0
2021	1.00	3-0	3	0	0	0/0	0	9.0	6	3	1	6	14	0	0	1	38	.188	0	0	0	0	0
TOTAL	2.35	4-0	7	0	0	0/0	0	15.1	9	6	4	11	21	1	0	2	65	.176	2	2	0	1	0

Date Feb 27 Mar 07 Mar 12	Opponent at Wake Forest-2 at Clemson at Virginia	GS	3.1 4.0 1.2	H 2 2 2	R 0 1 2	ER 0 1 0	BB 1 1	so 4 8 2	2B 0 0	3B 0 0	HR 0 1 0	W P 0 0	вк н 0 0	BP 0 0	1 B B 0 0 0	Score 5-4 3-2 10-5	W-L 1-0 2-0 3-0	Sv 0 0	ERA 0.00 1.23 1.00	NP 64 44
Totals		0	9.0	6	3	1	6	14	0	0	1	0	0	0	0	18-11	3-0	Ô	1.00	-

#30 MITCH MEGIAS



Junior/RHP

Career Highs
IP: 3.0 (2/16/20 at UAB)
Strikeouts: 3 (2x, 2/22/20 vs.
UTSA)

News	&	Note

CAREER SUMMARY

Year	era	w-l	арр	gs	сg	sho	sv	ip	h	r	er	bb	S O	2b	3b	hr	bf	bavg	wp	hbp	bk	sfa	sha
2019	5.87	1-0	7	1	0	0/0	1	7.2	10	5	5	2	3	0	0	0	37	.286	2	0	0	0	0
2020	0.00	1-0	3	0	0	0/0	0	6.0	1	1	0	2	6	0	0	0	20	.056	1	0	0	0	0
TOTAL	3.29	2-0	10	1	0	0/0	1	13.2	11	6	5	4	9	0	0	0	57	.208	3	0	0	0	0



#31 DANIEL JUNG



Graduate Student/INF,OF

Career Highs Hits: 4 (3/2/19 vs. CSU) Runs: 3 (3/29/19 at GT) RBI: 6 (2/21/19 vs. EMU)

News & Notes

• Missed a majority of the 2020 season due to injury

CAREER SUMMARY

Year	avg	gp-gs	ab	r	h	2b	3b	hr	rbi	tb	slg%	bb	hbp	so	gdp	ob%	sf	sh	sb-att	ро	а	е	fld%
2017	.223	56-48	166	13	37	7	0	4	19	56	.337	25	2	44	4	.325	4	6	1-3	390	25	9	.979
2018	.274	53-44	168	18	46	13	0	3	16	68	.405	17	3	34	5	.349	1	3	1-2	316	24	5	.986
2019	.272	53-53	217	31	59	9	1	5	40	85	.392	15	5	45	3	.325	6	1	1-2	435	32	6	.987
2020	.000	1-1	2	0	0	0	0	0	0	0	.000	0	0	0	0	.000	0	0	0-0	0	0	0	.000
2021	.250	3-1	4	0	1	0	0	0	0	1	.250	0	0	1	0	.250	0	0	0-0	2	0	0	1.000
TOTAL	.257	166-147	557	62	143	29	1	12	75	210	.377	57	10	124	12	.331	11	10	3-7	1143	81	20	.984

2021 GAME-BY-GAME

Feb 27 at	Clemson	Pos ph ph *of	AB 1 1 2	R 0 0	H 1 0	RBI 0 0 0	2B 0 0	3B 0 0	HR 0 0	BB 0 0 0	SB 0 0	CS F 0 0 0	1 BP S 0 0 0	A C 0 0 0	SF G 0 0	0 0 0	K 0 0	PO 0 0 2	A 0 0	0 0 0	Avg 1.000 .500 .250
Totals		1gs	4	0	1	0	0	0	0	0	0	0	0	0	0	0	1	2	0	0	.250

On base pct. .250 • Slugging pct. .250

#32 MATT BEDFORD



Freshman/RHP

Career Highs
IP: -Strikeouts: --

News & Notes		
licins a notes		

CAREER SUMMARY		
2021 GAME-BY-GAME		

2021 GAME-BY-GAME							

#36 JAMES HULBERT



Graduate Student/LHP

Career Highs
IP: 3.2, at Georgia (2/15/20)
Strikeouts: 5, vs. UMass (3/24/18)

News & Notes

• Graduate transfer from Richmond

MATDE	DAME		SIIMMARV	7
MUIKE	HAME	LAKEEK	SHIMIMAKY	

	2021 GAME-BY-GAME	

#37 JOE SHERIDAN



Graduate Student/LHP

Career Highs
IP: 8.0, vs. ECU (3/24/18)
Strikeouts: 9 (3x), MR at Miami (3/14/18)

News & Notes

- Earned his first save with the Irish against Virginia (3/12/21)
- Graduate transfer from UCF

NOTRE DAME CAREER SUMMARY

Year	era	w-l	арр	gs	cg	sho	sv	ip	h	r	er	bb	so	2b	3 b	hr	bf	bavg	wp	hbp	bk	sfa	sha
2021	0.00	0-0	2	0	0	0/0	1	8.0	3	0	0	3	8	1	0	0	30	.115	1	1	0	0	0
TOTAL	0.00	0-0	2	0	0	0/0	1	8.0	3	0	0	3	8	1	0	0	30	.115	1	1	0	0	0

Date Opponent Mar 07 at Clemson Mar 12 at Virginia	GS	IP 3.0 5.0	Н 2 1	R 0	ER 0	BB 1 2	so 1 7	2B 1 0	3B 0 0	HR 0 0	W P 0 1	вк н 0 0	BP 1 0	IBB 0 0	Score 3-2 10-5	W-L 0-0 0-0	Sv 0	ERA 0.00 0.00	NP - 63
Totals	0	8.0	3	Ö	0	3	8	1	0	0	1	0	1	0	13-7	0-0	1	0.00	-

#38 KYLE HESS



Sophomore/INF

Career Highs

Career High Hits: --Runs: --RBI: -- News & Notes

• Missed the 2020 season due to injury

•	A				~				A	RY	,
•	л	v	-	v	•	ΝЛ	n	n	п	\mathbf{v}	

2021 GAME-BY-GAME

#40 TOMMY SHEEHAN



Senior/LHP

Career Highs
IP: 9.0 (2x, 4/6/19 vs. UVA)

Strikeouts: 9 (2/14/20 at UAB)

News & Notes

- Named Team Captain for 2021
- No. 130 in *D1Baseball's* Preseason Pitcher Power Rankings (2021)
- Named ACC Pitcher of the Week following the opening day performance against UAB (2/17/20)
- Set a career high with nine strikeouts in the season opening win over UAB on (2/14/20)

CAREER SUMMARY

Year	era	w-l	арр	gs	сg	sho	sv	ip	h	r	er	bb	so	2b	3 b	hr	bf	bavg	wp	hbp	bk	sfa	sha
2018	5.74	2-4	14	14	0	0/0	0	62.2	62	43	40	41	27	11	0	7	288	.271	9	12	1	2	4
2019	4.58	5-6	15	15	2	0/0	0	92.1	100	62	47	23	62	19	4	13	404	.271	7	8	1	0	4
2020	2.70	3-0	4	4	0	0/0	0	23.1	18	7	7	5	22	6	1	0	96	.202	1	2	0	0	0
2021	6.75	0-1	2	2	0	0/0	0	8.0	10	6	6	5	10	0	0	1	40	.303	2	2	0	0	0
TOTAL	4.83	10-11	35	35	2	0/0	0	186.1	190	118	100	74	121	36	5	21	828	.264	19	24	2	2	8

Date Feb Ma		G S *	IP 4.0 4.0	Н 4 6	R 1 5	ER 1 5	BB 3 2	so 7 3	2B 0 0	3B 0 0	HR 0 1	W P 0 2	вк н 0	BP 1	0 8	core -10 -13	W-L 0-0 0-1	Sv 0 0	ERA 2.25 6.75	NP 88
	als	2	8.0	10	6	6	5	10	0	0	1	2	0	2	0 15	5-23	0-1	0	6.75	-

#41 JACKSON DENNIES



Freshman/RHP

Career Highs
IP:
Strikeouts:

N	News & Notes	
.		

CAREER SUMMARY
2021 GAME-BY-GAME

#42 BROOKS COETZEE



Junior/0F

Career Highs Hits: 3 (3/14/21 at UVA) Runs: 3 (2/28/20 at PC) RBI: 5 (2/28/21 at WF)

News & Notes

- Set a career high with three hist against Virginia (3/14/21)
- Set a career high with five RBI against No. 16 Wake Forest (2/28/21)

CAREER SUMMARY

Year	avg	gp-gs	ab	r	h	2b	3b	hr	rbi	tb	slg%	bb	hbp	so	gdp	ob%	sf	sh	sb-att	ро	а	е	fld%
2019	.217	20-13	46	5	10	2	0	0	4	12	.261	3	3	12	0	.308	0	1	0-0	20	0	2	.909
2020	.244	13-12	45	16	11	2	0	1	6	16	.356	11	5	11	0	.443	0	0	2-2	28	0	0 1	.000
2021	.273	9-8	33	4	9	3	0	2	12	18	.545	2	3	11	0	.368	0	0	3-3	20	0	0 1	.000
TOTAL	.242	42-33	124	25	30	7	0	3	22	46	.371	16	11	34	0	.377	0	1	5-5	68	0	2	.971

2021 GAME-BY-GAME

Date Feb 27 Feb 27 Feb 28 Mar 05 Mar 06 Mar 07 Mar 12 Mar 13	at Clemson at Clemson at Virginia at Virginia	Pos * of	AB 2 4 4 1 5 3 5 5	R 0 0 0 0 0 0 2 2	H 0 0 2 0 1 1 2 3	RBI 0 0 5 0 0 0 3 2	2B 0 0 2 0 0 1 0	3B 0 0 0 0 0 0	HR 0 0 0 0 0 0	BB 1 0 0 0 0 0	\$B 0 0 0 0 0 0	CS H	1 1 1 0 0 0 0 0 0 0 0 0 0 0 0 0 0 0 0 0	c 0 0 0 0 0 0	SF G 0 0 0 0 0 0 0 0	DP 0 0 0 0 0	K 1 2 1 1 0 1 2 2	PO 0 2 1 2 1 1 3 4 6	A 0 0 0 0 0 0	E 0 0 0 0 0 0 0 0 0 0 0 0 0 0 0 0 0 0 0	Avg .000 .000 .200 .143 .133 .150 .174 .214
Mar 13 Mar 14	at Virginia at Virginia	*of *of	5 5	2	2	2	0	0	1	0	0	0	0	0	0	0	2	4 6	0	0	.214 .273
Totals	or ruginio	8gs	33	4	9	12	3	Ŏ	2	2	3	Ŏ	3	Ŏ	Ŏ	Ŏ	11	20	Ö	Ŏ	.273

On base pct. .368 • Slugging pct. .545

#43 WILL MERCER



Junior/LHP

Career Highs IP: 5.0 (3/1/20 at PC) Strikeouts: 5 (3/1/20 at PC)

News & Notes

• Earned his first career save against Clemson (3/6/21)

CAREER SUMMARY

Year	era	w-l	арр	gs	сg	sho	s٧	ip	h	r	er	bb	s o	2b	3b	hr	bf	bavg	wp	hbp	bk	sfa	sha
2020	5.93	1-0	4	4	0	0/1	0	13.2	13	9	9	3	12	2	0	1	60	.255	2	5	0	1	0
2021	8.59	0-0	3	1	0	0/0	1	7.1	8	7	7	4	5	1	0	3	34	.276	0	0	1	0	1
TOTAL	6.86	1-0	7	5	0	0/1	1	21.0	21	16	16	7	17	3	0	4	94	.263	2	5	1	1	1

Date Feb 27	Opponent at Wake Forest-1	GS	1 P 3.0	н 5	R 4	ER 4	вв 1	so 2	2B 0	3B 0	HR 3	W P 0	вк нв 0	P IBE	Score 8-10	W-L 0-0	S v 0	ERA 12.00	NP 50
Mar 06 <u>Mar 12</u>	at Clemson at Virginia	*	2.0 2.1	1	0	0	1	0	0 1	0	0	0	0 1	0 0	3-1 10-5	0-0 0-0	1	7.20 8.59	- 45
Totals		1	7.1	8	7	7	4	5	1	0	3	0	1	0 C	21-16	0-0	1	8.59	-

#45 ALEX RAO



Junior/RHP

Career Highs IP: 4.2 (2/22/20 vs UTSA) Strikeouts: 6 (2/22/20 vs UTSA)

News & Notes


• Earned his first career save against No. 16 Wake Forest after tying a career high with 4.2 innings pitched (2/28/21)

CAREER SUMMARY

Year	era	w-l	арр	gs	cg	sho	sv	ip	h	r	er	bb	so	2b	3b	hr	bf	bavg	wp	hbp	bk	sfa	sha
2019	9.45	0-0	5	0	0	0/0	0	6.2	12	8	7	4	4	3	0	0	36	.400	1	1	0	1	0
2020	6.08	0-0	4	4	0	0/0	0	13.1	16	10	9	7	14	5	0	1	62	.296	2	1	0	0	0
2021	1.35	0-0	2	0	0	0/1	1	6.2	2	1	1	2	4	0	0	1	22	.105	0	1	0	0	0
TOTAL	5.74	0-0	11	4	0	0/1	1	26.2	30	19	17	13	22	8	0	2	120	.291	3	3	0	1	0

Date	Opponent	GS	ΙP	Н	R	ER	ВВ	SO	2B	3B	HR	WP	BK HBP	IBB	Score	W-L	Sv	ERA	NP
Date Feb 28	at Wake Forest		4.2	1	0	0	1	3	0	0	0	0	0 1	0	10-0	0-0	1	0.00	66
	at Virginia		2.0	1	1	1	1	1	0	0	1	0	0 0	0	12-4	0-0	1	1.35	25
Totals	•	0	6.2	2	1	1	2	4	0	0	1	0	0 1	0	22-4	0-0	1	1.35	

#47 TONY LINDWEDEL




Career Highs Hits: --Runs: --RBI: --

	News & Notes
ı	
ı	
ı	
ı	
ı	

CAREER SUMMARY

#50 SAMMY COOPER



Freshman/OF/RHP

Career Highs Hits: --Runs: --RBI: --IP: --

News & Notes		
nems a notes		

CAREER SUMMARY

2021 GAME-BY-GAME

#52 TONY WATSON



Freshman/OF

Career Highs
Hits: -Runs: -RBI: --

	News & Notes
ı	
ı	

CAREER SUMMARY

2021 GAME-BY-GAME

#55 DOMINIC CANCELLIERI



Sophomore/RHP

Career Highs
IP: 3.0 (2/21/20 vs UIW)

Strikeouts: 4 (2/21/20 vs. UIW)

News	&	Note
	~	

CAREER SUMMARY

Year	era	w-l	арр	gs	сg	sho	sv	ip	h	r	er	bb	so	2b	3b	hr	bf	bavg	wp	hbp	bk	sfa	sha
2020	4.32	0-1	6	1	0	0/1	1	8.1	9	7	4	5	12	1	0	2	39	.281	3	1	0	0	1
2021 TOTAL	19.29	0-0	2	1	0	0/0	0	2.1	7	6	5	4	2	0	0	3	18	.538	1	0	0	0	1
TOTAL	7.59	0-1	8	2	0	0/1	1	10.2	16	13	9	9	14	1	0	5	57	.356	4	1	0	0	2

Date Opponent Mar 05 at Clemson Mar 14 at Virginia	GS *	IP 0.1 2.0	H 3 4	R 4 2	ER 4 1	BB 2 2	so 0 2	2B 0 0	3B 0	HR 2 1	W P 1 0	вк н 0 0	BP 0	IBB Score 0 7-13 0 8-3	W-L 0-0 0-0	0 108.0	NP - 40
Totals	1	2.1	7	6	5	4	2	0	Ô	3	1	0	0	0 15-16	0-0	0 19.29	-

Т	HE LAST TIME
PLAYER HIT A GRAND SLAM	Alex Brait, February 27, 2021 at Wake Forest (5-4 win/game two of DH)
PLAYER LED OFF A GAME WITH A HR	Nick Podkul, April 21, 2017 at #19 Virginia (14-4 loss/game one of DH)
PLAYER HAD A FIRST INNING HR (NOT LEAD OFF)	Niko Kavadas, March 14, 2021 at Virginia (8-3 win)
PLAYER LED OFF AN INNING WITH A HOMER	Zack Prajzner, March 14, 2021 at Virginia (8-3 win)
PLAYER HIT FOR THE CYCLE	Zak Kutsulis, March 11, 2016 at #4 Louisville (4-5; 1B, HR, 3B, RBI 2B)
PLAYER HIT TWO HOME RUNS IN ONE GAME	Niko Kavadas, February 27, 2021 at Wake Forest (10-8 loss/game one of DH)
PLAYER HIT THREE HOME RUNS IN A GAME	Jake Shepski, March 24, 2016 at Virginia Tech (5-6, 3 HR, 2B, 3B, 9 RBI, 4 R, 17 TB)
PLAYER HIT AN INSIDE-THE-PARK HOME RUN	Cole Daily, March 17, 2018 at Florida State
PLAYER HAD 8 AT BATS IN A GAME	Frank DeSico & Charlie Markson, May 3, 2013 vs USF (8-2 loss in 19)
PLAYER SCORED FOUR RUNS IN A GAME	Jared Miller, February 28, 2021 at No. 16 Wake Forest (3-5, 4 R, 1 RBI)
PLAYER SCORED FIVE RUNS IN A GAME	A.J. Pollock, Mar. 26, 2008 vs UW-Milwaukee (4-5, 3B, BB, 5 R)
PLAYER HAD 4 HITS IN A GAME	Jared Miller, March 14, 2021 at Virginia (4-5, 3 R, 1 RBI)
PLAYER HAD 5 HITS IN A GAME	Jake Johnson, May 16, 2017 vs. Western Michigan (5-5, 2 RBI, R)
PLAYER HAD 6 HITS IN A GAME	Steve Sollmann, June 1, 2002 vs South Alabama NCAAs (6-7; 25-1 win)
PLAYER HAD 6 RBI IN A GAME	Daniel Jung, Feb. 21, 2019 vs. Eastern Michigan (11–3 win)
PLAYER HAD 7 RBI IN A GAME	Eric Gilgenbach, Feb. 18, 2018 at #9 LSU (11-3 win)
PLAYER HAD 8+ RBI IN A GAME	Jake Shepski, March 24, 2016 at Virginia Tech (5-6, 3 HR, 2B, 3B, 9 RBI, 4 R, 17 TB)
PLAYER HAD 2 GROUND-RULE DOUBLES IN A GAME	Kyle Fiala, April 28, 2015 vs. Michigan State (9-6 loss in 12)
PLAYER HAD 3 DOUBLES IN A GAME	Robert Youngdahl, March 14, 2015 at Clemson (11-6 win)
PLAYER HIT 2 TRIPLES IN A GAME	Jake Shepski, Apr. 22, 2015 vs Chicago State (3-4, 2 3B, 1 2B, 3 RBI, 2 R in 10-0 win)
PLAYER HIT 3 TRIPLES IN A GAME	Bob Roemer, Apr. 15, 1973 vs Xavier (11-3 win)
PLAYER RECORDED 10-14 TOTAL BASES	Daniel Jung, March 5, 2017 vs. Monmouth (Cary, NC) (3-3, 2 solo HR, 2B, sac bunt - 10 TB)
PLAYER RECORDED 15+ TOTAL BASES	Jake Shepski, March 24, 2016 at Virginia Tech (5-6, 3 HR, 2B, 3B, 9 RBI, 4 R, 17 TB)
PLAYER WALKED THREE TIMES IN A GAME	Carter Putz, March 5, 2021 at Clemson (7-13 loss)
PLAYER WALKED FOUR TIMES IN A GAME	Zack Prajzner, March 13, 2021 at Virginia (0-1, 4 BB in 12-4 win)
PLAYER WAS HIT BY A PITCH THREE OR MORE TIMES	Brett Lilley, Apr. 18, 2008 at West Virginia (0-3, 3 HBP, 2 R, RBI)
PLAYER STRUCK OUT FIVE OR MORE TIMES IN A GAME	Ross Brezovsky, June 2, 2006 vs Coll. of Charleston in NCAA Lexington, Ky. Regional (2-8, 6 K)
PLAYER HAD TWO SAC BUNTS IN A GAME	Daniel Jung, April 26, 2017 vs. Eastern Michigan (0-2, 2 SAC)
PLAYER HAD TWO SAC FLIES IN A GAME	Daniel Jung, April 2, 2017 vs. NC State (9-2 loss)
PLAYER STOLE 3 BASES IN A GAME	Jared Miller, March 7, 2021 at Clemson (3-2 win)
PLAYER STRANDED 6-9 RUNNERS ON BASE	Patrick McDonald, March 21, 2017 vs. Northern Illinois (1-5, 1 RBI, 2 R, 6 LOB)
PLAYER STRANDED 10 OR MORE RUNNERS ON BASE	Evan Sharpley, May 19, 2009 vs St. John's (1-6, RBI, 10 LOB)
NOTRE DAME STOLE FOUR OR MORE BASES IN A GAME	5, March 7, 2021 at Clemson (3-2 win)
NOTRE DAME STOLE EIGHT OR MORE BASES IN A GAME	14, March 26, 2019 vs. Chicago State (6-3 win)
NOTRE DAME WAS WALKED 10 OR MORE TIMES IN A GAME	12, March 26, 2019 vs. Chicago State (6-3 win)
NOTRE DAME WAS HIT BY FIVE OR MORE PITCHES IN A GAME	6, Feb. 19, 2015 vs Incarnate Word (14-1 win)
NOTRE DAME HIT THREE HOMERS IN AN INNING	5th inning vs. #22 Clemson (Phil Mosey, Robert Youngdahl, Cavan Biggio), May 11, 2014
NOTRE DAME HIT THREE HOMERS IN A GAME	at Virginia (Niko Kavadas, Jared Miller, Zack Prajzner), March 14, 2021
NOTRE DAME HIT FOUR HOMERS IN A GAME	vs. Western Michigan (Matt Vierling, Niko Kavadas, Nick Podkul & Eric Gilgenbach); May 1, 2018
NOTRE DAME HIT FIVE HOMERS IN A GAME	vs. #2 NC State (Eric Gilgenbach (2), Nick Podkul, Matt Vierling, Niko Kavadas), April 13, 2018
NOTRE DAME HIT BACK-TO-BACK HOME RUNS	Nick Podkul & Matt Vierling, May 15, 2018 (19-10 win over Northwestern)
NOTRE DAME WON ON A WALK-OFF HIT (NOT HR)	Zack Prajzner, April 14, 2019 (4-3 win over No. 21 North Carolina, walk-off single)
NOTRE DAME WON ON A WALK-OFF WILD PITCH	vs. Akron (Macon, Ga.), Feb. 28, 2015 (5-4 win)
NOTE DAME WON ON A WALK OFF HOME DIN	D :

NOTRE DAME WON ON A WALK-OFF HOME RUN

David LaManna (2/24/18 vs. Purdue; 2-run homer in the ninth; 4-2 win)

THE LAST TIME

NOTRE DAME WON ON A WALK-OFF ERROR	vs. Wake Forest, April 1, 2016 (E6 on Throw, 6-5 win)
NOTRE DAME WON ON A WALK-OFF WALK	Niko Kavadas, May 11, 2019 (5-4 win over Canisius)
NOTRE DAME WON ON A WALK-OFF BALK	Daniel Jung, May 12, 2019 (3-2 win (11) over Canisius)
AN OPPONENT HIT THREE HOME RUNS IN ONE GAME	Adam Duvall (at Louisville), Apr. 26, 2009 (4-4, 3 HR, 7 RBI in 13-12 ND win)
AN OPPONENT HIT A WALK-OFF HOME RUN	Dominic Cuoci (Saint Joseph's), March 14, 2018 in Port Charlotte, Fla. (2-run HR in 9th; SJU 6 - ND4)
Pitching Categories	
PITCHER THREW A NO-HITTER	Brian Piotrowicz, May 11, 1988 vs Ball State (2-0 win)
PITCHER THREW A PERFECT GAME	Never
PITCHER(S) THREW A ONE-HITTER	Sam Elam (9 IP, 1 H) & Tony Langford (W, 1 IP, 0 H), Apr. 18, 2007 vs Purdue (1-0 win/10 inn.)
PITCHER(S) THREW A TWO-HITTER	Nick McCarty (9.0 IP, 2 H, 1 R, 0 ER, 1 BB, 6 K) April 8, 2014 at Chicago St. (6-1 win)
PITCHER(S) THREW A THREE-HITTER	M. Hearne (7.0 IP, 3 H, 1 R, 1 ER, 2 BB, 4 SO) & S. Guenther (2.0 IP, 2 SO) May 14, 2016 at #16 UNC (3-1 win)
PITCHER THREW A COMPLETE GAME	Tommy Sheehan (9.0 IP, 9 H, 2 R, 1 ER, 1 BB, 2 K, 113 pitches) April 5, 2019 vs. UVA (5-2 win)
PITCHER THREW A COMPLETE GAME (9-innings)	Tommy Sheehan (9.0 IP, 9 H, 2 R, 1 ER, 1 BB, 2 K, 113 pitches) April 5, 2019 vs. UVA (5-2 win)
PITCHER THREW A COMPLETE GAME (10-innings)	Adam Norton (10 IP, 12 H, 2 ER, 6 K, 1 BB), May 4, 2013 vs USF (4-3 loss)
PITCHER THREW A HOME COMPLETE GAME	Tommy Sheehan (9.0 IP, 9 H, 2 R, 1 ER, 1 BB, 2 K, 113 pitches) April 5, 2019 vs. UVA (5-2 win)
PITCHER THREW A HOME COMPLETE GAME (10-innings)	Adam Norton (10 IP, 12 H, 2 ER, 6 K, 1 BB), May 4, 2013 vs USF (4-3 loss)
PITCHER THREW A ROAD COMPLETE GAME (9-innings)	Tommy Sheehan (9.0 IP, 7 H, 2 R, 2 ER, 3 BB, 4 K, 121 pitches) March 15, 2019 at #12 Clemson (9-2 win)
PITCHER THREW A MIDWEEK COMPLETE GAME	Michael Hearne (9.0 IP, 7 H, 0 R, 0 ER, 0 BB, 2 K, 91 pitches) April 19, 2016 at #21 Mich. St. (1-0 win)
PITCHER THREW A MIDWEEK COMPLETE GAME SHUTOUT	Michael Hearne (9.0 IP, 7 H, 0 R, 0 ER, 0 BB, 2 K, 91 pitches) April 19, 2016 at #21 Mich. St. (1-0 win)
PITCHER THREW 9.0+ INNINGS	Adam Norton (10 IP, 12 H, 2 ER, 6 K, 1 BB), May 4, 2013 vs USF (4-3 loss)
PITCHER THREW A COMPLETE GAME SHUTOUT	Michael Hearne (9.0 IP, 7 H, 0 R, 0 ER, 0 BB, 2 K, 91 pitches) April 19, 2016 at #21 Mich. St. (1-0 win)
PITCHER THREW A COMPLETE GAME ACC SHUTOUT	Michael Hearne (9.0 IP, 7 H, 0 R, 0 ER, 0 BB, 5 K) April 12, 2014 vs Boston Coll. (@ Chicago St.) (7-0 win)
PITCHER THREW A COMPLETE GAME HOME SHUTOUT	Ryan Smoyer (9.0 IP, 10 H, 0 R, 0 ER, 0 BB, 5 K) March 31, 2015 vs. Eastern Michigan (6-0 win)
PITCHER THREW A COMPLETE GAME ROAD SHUTOUT	Michael Hearne (9.0 IP, 7 H, 0 R, 0 ER, 0 BB, 2 K, 91 pitches) April 19, 2016 at #21 Michigan State (1-0 win)
PITCHER THREW BACK-TO-BACK COMPLETE GAMES (9-innings)	Michael Hearne, April 13, 2016 vs. Valparaiso (3-1 win) & April 19, 2016 at #21 Michigan State (1-0 win)
AN OPPOSING PITCHER NO-HIT NOTRE DAME	Mar. 26, 2010 at USF, Randy Fontanez (12K) (4-0 loss)
AN OPPOSING PITCHER THREW A COMPLETE GAME	Brian Brown, April 14, 2018, Game One (9.0 IP, 12-2 win for #2 NC State)
PITCHER ALLOWED 12-13 HITS IN A GAME	Sean Guenther, March 19, 2016 at #13 NC State, 7.0 IP, 12 H, 4 ER, 5 K
PITCHER ALLOWED 14+ HITS IN A GAME	Eric Maust, May 10, 2009 vs USF, 7.1 IP, 14 H, 4 ER, 4 K
PITCHER ALLOWED 10 ER IN A GAME	Ryan Richter, Apr. 10, 2010 vs Rutgers, 3.0 IP, 11 H, 10 ER, 2 K
PITCHER ALLOWED 11 ER IN A GAME	Cole Johnson, Apr. 17, 2009 vs West Virginia, 5.0 IP, 10 H, 11 ER, 3 K
PITCHER ALLOWED 12 ER IN A GAME	David Phelps, May 21, 2008 vs West Virginia, 5.2 IP, 10 H, 12 ER, 3 K
PITCHER WALKED 6 IN A GAME	Scott Tully, Feb. 22, 2018 vs. Saint Louis
PITCHER WALKED 7 IN A GAME	Pat Connaughton, Apr. 6, 2014 at #1 Florida State, 5.2 IP, 7 H, 4 ER, 7 BB, 5 K
PITCHER WALKED 8 OR MORE IN A GAME	Pat Connaughton, May 9, 2014 vs #22 Clemson, 8.0 IP, 3 H, 1 ER, 8 BB, 0 K
PITCHER STRUCK OUT 10-11 BATTERS IN A GAME	Cameron Junker, May 11, 2019 vs. Canisius (6.0 IP. 10K)
PITCHER STRUCK OUT 12-14 BATTERS IN A GAME	Cameron Brown, Mar. 23, 2019 vs Florida State (9 IP. 12K)
PITCHER STRUCK OUT 15+ BATTERS IN A GAME	Aaron Heilman, Apr. 15, 2000 at West Virginia, 10 IP, 2 BB, 18 K
AN OPPOSING STARTING PITCHER PITCHED LESS THAN 1.0 INNING	Michigan State's Alex Troop, April 28, 2015 (0.2 IP, 4 H, 4 R, 4 ER, 2 BB, 2 SO, 39 pitches, No Decision)
AN OPPOSING PITCHER STRUCK OUT 10 OR MORE BATTERS IN A GAME	Ryan Cusick - 12, February, 2021 at Wake Forest (4 H, 5 ER, 3 BB, 5.1 IP in 10-8 Wake win)
AN OPPOSING PITCHER STRUCK OUT 15 OR MORE BATTERS IN A GAME	Kyle Hansen - 15 (St. John's-1), Apr. 21, 2011 (6-0 St. John's win)
PITCHER ALLOWED 3 HOME RUNS IN A GAME	Will Mercer - 3 vs. Wake Forest, February 27, 2021 (10-8 Wake win)
PITCHER ALLOWED 4 HOME RUNS IN A GAME	David Phelps, Apr. 25, 2008 vs St. John's, 6.2 IP, 12 H, 6 ER, 1 K

Т	HE LAST TIME
PITCHER STARTED SEASON 5-0 OR BETTER	Charlie Vorsheck, 2017 (5-0)
PITCHER RECORDED 10 WINS IN A SEASON	Adam Norton, 2013 (10-5)
PITCHER RECORDED 15 WINS IN A SEASON	Aaron Heilman, 2001 (15-0)
PITCHER HIT THREE OR MORE BATTERS IN A GAME	Nick McCarty, March 29, 2015 vs. Virginia (3 HBP in 6.1 IP)
NOTRE DAME SHUT OUT AN OPPONENT (1 OR MORE PITCHERS)	February 28, 2021 (10-0 at Wake Forest) (Scafidi 4.1 IP, Rao 4.2 IP)
NOTRE DAME WAS SHUT OUT	April 28, 2018 vs. Boston College (6-0)
NOTRE DAME WAS SHUT OUT IN CONSECUTIVE GAMES	March 9-10, 2018 at Miami (3-0, 9-0)
NOTRE DAME WAS SHUT OUT IN THREE STRAIGHT GAMES	Mar. 2-4, 2012 at Texas State (6-0, 6-0, 5-0)
NOTRE DAME DID NOT WALK A BATTER	March 26, 2019 vs. Chicago State (Megias, Martin, Belcik & Boyle in 6-3 win)
Fielding Categories	
PLAYER HAD 20 OR MORE FIELDING CHANCES IN A GAME	Trey Mancini (22), May 3, 2013 vs USF (8-2 loss, 19)
PLAYER HAD 15 OR MORE PUTOUTS IN A GAME	Zak Kutsulis (15), May 10, 2015 vs. #20 North Carolina (8-7 win)
PLAYER HAD 18 OR MORE PUTOUTS IN A GAME	Zak Kutsulis (19), March 21, 2015 vs Louisville (6-4 loss in 18)
PLAYER HAD 10 OR MORE ASSISTS IN A GAME	Mick Doyle (10), Apr. 18, 2010 at Seton Hall (7-4 win)
PLAYER COMMITTED THREE ERRORS IN A GAME	Lane Richards, Feb. 14, 2015 at Oklahoma (3 errors in 10-9 win)
PLAYER COMMITTED FOUR OR MORE ERRORS IN A GAME	Tommy Chase, Feb. 19, 2012 vs Purdue (4 errors in 15-8 loss)
NOTRE DAME HAD NO ERRORS IN A SERIES	Feb. 27-28, 2021 at #16 Wake Forest; March 27-28, 2018 vs. Kent State (2 games)
NOTRE DAME COMMITTED FOUR ERRORS IN A GAME	Feb. 23, 2019 vs. Incarnate Word (15-7 loss)
NOTRE DAME COMMITTED FIVE ERRORS IN A GAME	Feb. 23, 2017 at UC Irvine (18-4 loss)
NOTRE DAME COMMITTED SIX ERRORS IN A GAME	Feb. 15, 2014 at Florida Atlantic (16-6 loss)
NOTRE DAME COMMITTED SEVEN OR EIGHT ERRORS IN A GAME(7)	Apr. 5, 2012 at Seton Hall-1 (5-4 loss)
NOTRE DAME COMMITTED NINE OR MORE ERRORS IN A GAME(9)	Feb. 19, 2012 vs Purdue (15-8 loss)
NOTRE DAME HAD TWO PLAYERS WITH 10 OR MORE PUTOUTS	Zak Kutsulis (11) & Ryan Lidge (10), April 26, 2015 at Wake Forest (5-4 loss, 11 innings)
Scoring & Miscellaneous Categories	
NOTRE DAME RECORDED 20 OR MORE HITS	21, March 24, 2016 at Virginia Tech (16-4 win)
NOTRE DAME SCORED 20 OR MORE RUNS	25, Mar. 20, 2008 at Georgetown (25-1 win)
NOTRE DAME SCORED 30 OR MORE RUNS	34, May 25, 1900 vs Indiana (34-7 win)
NOTRE DAME SCORED 10 OR MORE RUNS IN AN INNING	Feb. 19, 2011 vs Purdue (11 run 4th inning in 19-2 win)
NOTRE DAME LEFT 15 OR MORE RUNNERS ON BASE	March 19, 2016 at #13 NC State (17 LOB in 8-4 win in 12 innings)
NOTRE DAME SURRENDERED A NINTH INNING LEAD	March 30, 2018 at Duke (led 4-1 in the ninth and lost 5-4 in the ninth)
NOTRE DAME SURRENDERED AN EXTRA-INNING LEAD	March 11, 2016 at #4 Louisville (led 2-1 in 10th & 3-2 in 11th), gave up 1 in 10th & 2 in 11th, 4-3 loss in 11)
NOTRE DAME BEAT A RANKED TEAM	March 14, 2021 at No. 21 Virginia (8-3)
NOTRE DAME BEAT A RANKED TEAM ON THE ROAD	March 14, 2021 at No. 21 Virginia (8-3)
NOTRE DAME BEAT A TOP-5 TEAM AT HOME	#2 Miami, May 12, 1999 (1-0)
NOTRE DAME WON A SERIES AGAINST A RANKED TEAM	March 12-14, 2021 at #21 Virginia (10-5, 12-4, 8-3)
NOTRE DAME WON A SERIES AGAINST A RANKED TEAM ON THE ROAD	March 12-14, 2021 at #21 Virginia (10-5, 12-4, 8-3)
NOTRE DAME SWEPT A SERIES AGAINST A RANKED TEAM	March 12-14, 2021 at #21 Virginia (10-5, 12-4, 8-3)
NOTRE DAME SWEPT A SERIES AGAINST A TOP-10 TEAM	April 10-12, 2015 vs #7 Florida State (5-2, 4-1, 2-1)
NOTRE DAME SWEPT A 3-GAME CONFERENCE SERIES	March 12-14, 2021 at #21 Virginia (ACC) (10-5, 12-4, 8-3)
NOTRE DAME SWEPT A 3-GAME CONFERENCE SERIES (HOME)	April 7-9, 2017 vs. Georgia Tech (ACC) (4-3, 4-3, 9-6)
NOTRE DAME SWEPT A 3-GAME CONFERENCE SERIES (ROAD)	March 12-14, 2021 at #21 Virginia (ACC) (10-5, 12-4, 8-3)
NOTRE DAME SWEPT A 3-GAME NON-CONFERENCE SERIES	Feb. 28-March 1, 2020 at Presbyterian (13-5, 10-4, 9-0)
NOTRE DAME SWEPT A 3-GAME NON-CONFERENCE SERIES (HOME)	May 11-12, 2019 vs Canisius (3-0, 5-4, 3-2)
NOTRE DAME SWEPT A 3-GAME NON-CONFERENCE SERIES (ROAD)	Feb. 28-March 1, 2020 at Presbyterian (13-5, 10-4, 9-0)

Т	HE LAST TIME
NOTRE DAME SWEPT A 3-GAME NON-CONFERENCE WEEKEND	Feb. 27-28, 2015 (Mercer Baseball Classic) Belmont (W, 6-4), Mercer (8-2) & Akron (5-4)
NOTRE DAME SWEPT A 4-GAME NON-CONFERENCE WEEKEND	Feb. 19-22, 2015 (Alamo Irish Classic) Incarnate Word (W, 14-1 & 11-1), Villanova (8-1) & Northwestern (7-3)
NOTRE DAME WAS SWEPT IN A CONFERENCE SERIES	May 3-5, 2019, vs Louisville (0-2, 1-3, 2-8)
NOTRE DAME WAS SWEPT IN A 3-GAME CONFERENCE SERIES	May 3-5, 2019, vs Louisville (0-2, 1-3, 2-8)
NOTRE DAME WAS SWEPT IN A CONFERENCE SERIES (HOME)	May 3-5, 2019, vs Louisville (0-2, 1-3, 2-8)
NOTRE DAME WAS SWEPT IN A 3-GAME CONFERENCE SERIES (HOME)	May 3-5, 2019, vs Louisville (0-2, 1-3, 2-8)
NOTRE DAME WAS SWEPT IN A 3-GAME NON-CONFERENCE SERIES	Feb. 15-17, 2019 at Arizona State (1-10, 7-21, 5-16)
NOTRE DAME WAS SWEPT IN 3-GAME NON-CONF. SERIES (HOME)	Mar. 20-21, 2010 vs Michigan State (0-13, 4-7, 0-3)
NOTRE DAME WAS SWEPT IN A 3-GAME NON-CONF. SERIES (ROAD)	Feb. 15-17, 2019 at Arizona State (1-10, 7-21, 5-16)
THE IRISH PLAYED EXTRA INNINGS	March 7, 2020 at North Carolina (Won 11-8 in 10th)
THE IRISH PLAYED IN A 0-0 GAME THAT WENT TO EXTRA INNINGS	May 11, 2016 vs. #11 LSU (0-0 into the 11th, LSU won 1-0 in 11)
THE IRISH PLAYED 14 OR MORE INNINGS	April 18, 2015 vs. NC State (4-2 loss in 14)
THE IRISH PLAYED 18 OR MORE INNINGS	March 21, 2015 vs. #8 Louisville (6-4 loss in 18)
THE IRISH PLAYED 19 OR MORE INNINGS	May 3, 2012 vs USF (8-2 loss in 19)
THE IRISH PLAYED TWO CONSECUTIVE EXTRA-INNING GAMES	March 19, 2017 at Pitt (won 4-3 in 11 innings and lost 2-1 in 12 innings of doubleheader)
THE IRISH PLAYED THREE CONSECUTIVE EXTRA-INNING GAMES	Mar. 13-15, 2001 in Fresno, CA vs Navy (4-4/10) & vs Fresno State (5-4 win/10) & vs Miami (0H) (3-2 win/11)
NOTRE DAME PLAYED A GAME OVER 4 HOURS	March 7, 2020 at North Carolina (11-8 win in 10 innings; 4:31)
NOTRE DAME PLAYED A GAME UNDER 2 HOURS	April 19, 2016 at #21 Michigan State (1-0 win in 9 innings and 1:58)
NOTRE DAME PLAYED CONSECUTIVE GAMES UNDER 2 HOURS	April 3, 2009 vs Villanova (3-1 win in 9 innings; 1:41) & April 4, 2009 vs Villanova (9-3 win in 9 innings; 1:43)

2021 OVERALL STATISTICS



2021 Notre Dame Baseball Overall Statistics for Notre Dame (as of Mar 15, 2021) (All games Sorted by Batting avg)



Record: 7-2 Home: 0-0 Away: 7-2 ACC: 7-2

Player	avg	gp-gs	ab	r	h	2b	3b	hr	rbi	tb	slg%	bb	hp	so	gdp	ob%	sf	sh	sb-att	po	а	е	fld%
16 Jared Miller	.462	9-9	39	15	18	4	0	3	10	31	.795	3	1	6	1	.512	0	1	4-5	21	19	0	1.000
4 Carter Putz	.417	9-9	36	11	15	3	0	0	5	18	.500	6	1	9	0	.500	1	0	0-0	0	0	0	.000
3 David LaManna	.333	9-8	30	7	10	1	1	0	7	13	.433	8	2	6	0	.500	0	0	1-1	67	10	0	1.000
9 Jack Brannigan	.324	9-9	34	5	11	0	0	0	4	11	.324	4	0	12	0	.395	0	0	4-7	3	17	1	.952
12 Niko Kavadas	.313	9-9	32	9	10	1	0	5	15	26	.813	9	0	12	0	.432	3	0	0-0	71	3	0	1.000
42 Brooks Coetzee	.273	9-8	33	4	9	3	0	2	12	18	.545	2	3	11	0	.368	0	0	3-3	20	0	0	1.000
7 Jack Zyska	.250	7-4	12	1	3	1	0	0	0	4	.333	3	0	4	0	.400	0	0	2-2	7	1	1	.889
14 Zack Prajzner	.182	9-9	33	7	6	3	0	1	2	12	.364	6	2	15	0	.333	1	0	0-1	12	25	1	.974
2 Spencer Myers	.171	9-9	41	4	7	1	0	0	2	8	.195	2	1	9	0	.222	1	1	0-1	15	1	0	1.000
24 Alex Brait	.071	5-4	14	1	1	0	0	1	6	4	.286	0	0	6	0	.071	0	0	0-0	6	0	0	1.000
31 Daniel Jung	.250	3-1	4	0	1	0	0	0	0	1	.250	0	0	1	0	.250	0	0	0-0	2	0	0	1.000
1 Ryan Cole	.222	9-1	9	2	2	0	0	0	0	2	.222	2	1	3	0	.417	0	0	0-1	2	0	0	1.000
18 Nick Juaire	.000	3-0	3	0	0	0	0	0	0	0	.000	0	0	2	0	.000	0	0	0-0	3	0	0	1.000
8 Danny Neri	.000	1-1	2	0	0	0	0	0	0	0	.000	0	0	1	0	.000	0	0	0-0	7	0	0	1.000
15 Brock Murtha	.000	3-0	1	0	0	0	0	0	0	0	.000	0	0	1	0	.000	0	0	0-0	0	0	0	.000
Totals	.288	9	323	66	93	17	1	12	63	148	.458	45	11	98	1	.387	6	2	14-21	237	87	3	.991
Opponents	.233	9	292	42	68	10	0	10	39	108	.370	42	9	81	4	.346	1	3	2-5	243	78	9	.973

LOB - Team (78), Opp (68). DPs turned - Team (7), Opp (2). IBB - Team (3), N Kavadas 2, C Putz 1. Picked off - D LaManna 1, J Brannigan 1.

(All games Sorted by Earned run avg)

Player	era	w-l	app gs	C	ı sho) SV	ip	h	r	er	bb	so	2b	3b	hr	b/avg	wp	hp	bk	sfa	sha
29 Liam Simon	1.00	3-0	3 0	(0/0	0	9.0	6	3	1	6	14	0	0	1	.188	0	0	0	0	0
28 John M Bertrand	4.08	2-0	3 3	(0/0	0	17.2	14	8	8	5	16	5	0	0	.212	1	2	0	1	1
37 Joe Sheridan	0.00	0-0	2 0	(0/0) 1	8.0	3	0	0	3	8	1	0	0	.115	1	1	0	0	0
26 Cameron Brown	0.00	0-0	1 0	(0/0	0	0.1	0	0	0	0	1	0	0	0	.000	0	0	0	0	0
45 Alex Rao	1.35	0-0	2 0	(0/-	1	6.2	2	1	1	2	4	0	0	1	.105	0	1	0	0	0
22 Christian Scafidi	1.50	1-0	2 2	(0/-	0	6.0	4	1	1	6	5	0	0	0	.190	0	1	0	0	0
17 Aidan Tyrell	6.00	1-0	3 0	(0/0) 1	6.0	5	4	4	4	6	1	0	1	.238	1	2	0	0	0
40 Tommy Sheehan	6.75	0-1	2 2	(0/0	0	8.0	10	6	6	5	10	0	0	1	.303	2	2	0	0	0
9 Jack Brannigan	6.75	0-0	2 0	(0/0) 1	1.1	2	1	1	0	3	0	0	0	.333	1	0	0	0	0
20 Tanner Kohlhepp	7.11	0-1	3 0	(0/0) 1	6.1	7	5	5	3	7	2	0	0	.280	0	0	0	0	0
43 Will Mercer	8.59	0-0	3 1	(0/0) 1	7.1	8	7	7	4	5	1	0	3	.276	0	0	1	0	1
55 Dominic Cancellieri	19.29	0-0	2 1	(0/0	0	2.1	7	6	5	4	2	0	0	3	.538	1	0	0	0	1
Totals	4.44	7-2	9 9) 1/	6	79.0	68	42	39	42	81	10	0	10	.233	7	9	1	1	3
Opponents	6.33	2-7	9 9		0/) 1	81.0	93	66	57	45	98	17	1	12	.288	7	11	2	6	2

PB - Team (7), D LaManna 5, D Neri 2, Opp (3). Pickoffs - Team (0), Opp (2). SBA/ATT - D LaManna (2-5), C Scafidi (1-1), A Rao (0-1), L Simon (1-1), T Kohlhepp (0-1), A Tyrell (0-1).

