SCORE BY QUARTERS

Team	1st	2nd	3rd	4th	Total
North Carolina	0	13	14	7	34
Notre Dame	7	10	14	13	44

SCORING SUMMARY

Qtr	Timo	Scoring Play	V-H
		<i>、</i>	
1st	03:25	UND - #3 A.Davis 7 yd pass from #12 T.Buchner (#39 J.Doerer kick), 7-41, 03:19	0-7
2nd	14:55	UNC - #19 T.Chandler 3 yd rush (#17 G.Atkins kick), 8-81, 03:23	7-7
2nd	10:01	UND - #39 J.Doerer 31 yd FG, 13-62, 04:54	7-10
2nd	03:22	UNC - #17 G.Atkins 38 yd FG, 13-62, 06:34	10-10
2nd	01:23	UND - #4 K.Austin 21 yd pass from #17 J.Coan (#39 J.Doerer kick), 6-75, 01:59	10-17
2nd	00:02	UNC - #17 G.Atkins 26 yd FG, 7-51, 01:13	13-17
3rd	13:21	UNC - #19 T.Chandler 53 yd rush (#17 G.Atkins kick), 5-79, 01:33	20-17
3rd	12:23	UND - #17 J.Coan 21 yd rush (#39 J.Doerer kick), 3-75, 00:58	20-24
3rd	04:56	UND - #22 L.Diggs 1 yd rush (#39 J.Doerer kick), 11-81, 05:24	20-31
3rd	02:48	UNC - #3 A.Green 33 yd pass from #7 S.Howell (#17 G.Atkins kick), 6-75, 02:08	27-31
4th	14:27	UND - #23 K.Williams 91 yd rush (#39 J.Doerer kick), 1-91, 00:17	27-38
4th	11:52	UND - #39 J.Doerer 20 yd FG, 5-13, 02:28	27-41
4th	07:23	UNC - #7 S.Howell 31 yd rush (#17 G.Atkins kick), 10-75, 04:29	34-41
4th	01:37	UND - #39 J.Doerer 21 yd FG, 13-73, 05:46	34-44

TIME DETAILS

Kickoff time: 07:41 PM End of Game: 11:03 PM Total elapsed: 03:22

OFFICIALS

Referee: Duane Heydt Umpire: James Hyson Linesman: Brian Perry Line judge: Hugh Campbell Back judge: Michael Griffith Field judge: Conor Clougherty Side judge: Tony Tarantini Center judge: Larry Saunders Replay Official: Bob Welch

WEATHER

Weather: Sunny



FULL GAME	UNC	UND
FIRST DOWNS	28	28
Rushing	14	14
Passing	13	10
Penalty	1	4
IET YARDS RUSHING	223	293
Rushing Attempts	40	42
Average Per Rush	5.6	7.0
Rushing Touchdowns	3	3
Yards Gained Rushing	242	301
Yards Lost Rushing	19	8
IET YARDS PASSING	341	230
Completions-Attempts-Int	24-33-1	18-26-0
Average Per Attempt	10.3	8.8
Average Per Completion	14.2	12.8
Passing Touchdowns	1	2
OTAL OFFENSE YARDS	564	523
Total offense plays	73	68
Average Gain Per Play	7.7	7.7
rumbles: Number-Lost	0-0	0-0
enalties: Number-Yards	9-75	5-40
PUNTS-YARDS	3-129	2-83
Average Yards Per Punt	43.0	41.5
Net Yards Per Punt	27.3	31.5
Inside 20	27.3	0
50+ Yards		
	1	1
Touchbacks	0	1
Fair catch	0	0
CICKOFF-YARDS	7-430	9-577
Average Yards Per Kickoff	61.4	64.1
Net Yards Per Kickoff	40	41.2
Touchbacks	6	3
Fair Catch Yards	0	25
runt returns: Number-Yards-TD	0-0-0	1-47-0
Average Per Return	0.0	47.0
Cickoff returns: Number-Yds-TD	5-106-0	1-0-0
Average Per Return	21.2	0.0
nterceptions: Number-Yds-TD	0-0-0	1-17-0
umble Returns: Number-Yds-TD	0-0-0	0-0-0
fiscellaneous Yards	0	0
ossession Time	30:15	29:45
1st Quarter	07:48	07:12
2nd Quarter	08:05	06:55
3rd Quarter	07:53	07:07
4th Quarter	06:29	08:31
hird-Down Conversions	6-11	5-11
ourth-Down Conversions	0-0	0-0
ded-Zone Scores-Chances	3-4	5-5
Touchdowns	1-4	2-5
Field goals	2-4	3-5
Sacks By: Number-Yards	1-1	4-15
AT Kicks	4-4	5-5
ield Goals	2-2	3-3
Points off Turnover	0	3



FULL GAME

NORTH CAROLINA

RUSHING	No.	Gain	Loss	Net	TD	Lg	Avg
Sam Howell	18	117	16	101	1	31	5.6
Ty Chandler	15	85	2	83	2	53	5.5
D.J. Jones	7	40	1	39	0	14	5.6
Totals:	40	242	19	223	3	53	5.6

PASSING			C-A	-I	Yds	TD	L	ong	Sack
Sam Howell			24-3	1-1	341	1		41	4
TEAM			0-2	-0	0	0	0		0
	Tot	als:	24-3	3-1	341	1	-	41	4
RECEIVING			TAR	No.	Yard	s Y	AC	TD	Long
Josh Downs			13	10	142	: (67	0	41
Antoine Green			8	5	83	2	20	1	33
Bryson Nesbit			3	3	50	2	26	0	19
Justin Olson			2	2	25		3	0	19
Ty Chandler			1	1	18		8	0	18
D.J. Jones			1	1	9		3	0	9
Kamari Morales			2	1	8		3	0	8
J.J. Jones			1	1	6		2	0	6
	Tot	als:	31	24	341	1	32	1	41
PUNTING			No.	Yds	Avg	Lo	ng	In20) TB
Ben Kiernan			2	94	47.0	5	4	1	0
Sam Howell			1	35	35.0	3	5	1	0
	Tot	als:	3	129	43.0	5	4	2	0
RETURNS		Punt			Kicko	ff		Inter	cept
	No	Yds	Lg	No	Yds	Lg	No	y Yo	ls Lg
D.J. Jones	0	0	0	1	17	17	0	C	0
Ja'Qurious Conley	0	0	0	4	89	40	0	C	0
Totals:	0	0	0	5	106	40	0	0	0

FIELD GOALS	Qti	Tille	DISL	ne	Suit
Grayson Atkins	2nd	03:22	38	GC	DOD
Grayson Atkins	2nd	00:02	26	GC	OOD
KICKOFFS	No.	Yards	Ava	ТВ	OB

KICKOFFS		Yards		Avg	ТВ	ОВ
Jonathan Kim	7	430	(61.4	6	0
ALL-PURPOSE	Rush	Rcv	KR	PR	IR	Total
Josh Downs	0	142	0	0	0	142
Ty Chandler	83	18	0	0	0	101
Sam Howell	101	0	0	0	0	101
Ja'Qurious Conley	0	0	89	0	0	89

FUMBLES North Carolina - None Notre Dame - None

NOTRE DAME

RUSHING		No.	Gain	L	Loss	Net	TE) Lg	Avg
Kyren Williams		22	204		5	199	1	91	9.0
Logan Diggs		11	42		0	42	1	9	3.8
Jack Coan		3	29		1	28	1	21	9.3
Tyler Buchner		4	16		0	16	0	14	4.0
Avery Davis		1	10		0	10	0	10	10.0
TEAM		1	0		2	-2	0	0	-2.0
7	Totals:	42	301		8	293	3	91	7.0
PASSING	•	C	C-A-I		Yds	TD	L	ong	Sack
Jack Coan		16	6-24-0		213	1		40	1
Tyler Buchner		2	2-2-0		17	1		10	0
	Totals:	: 18	3-26-0		230	2		40	1
RECEIVING		TA	R No).	Yard	ls Y	AC	TD	Long
Avery Davis		6	5		51		37	1	20
Michael Mayer		7	4		51		26	0	30
Lorenzo Styles Jr.		4	. 3		74		64	0	40
Kevin Austin		4	. 3		36		2	1	21
Kyren Williams		3	2		15		15	0	9
Braden Lenzy		1	1		3		3	0	3
Deion Colzie		1	0	1	0		0	0	0
	Totals:	26	6 18	3	230) -	47	2	40
PUNTING		No	. Yd	s	Avg	. Lo	ong	In20) ТВ
L. Banklan		1 0	1 0		144 5		-^		

PUNTING	No.	Yds	Avg	Long	In20	ТВ
Jay Bramblett	2	83	41.5	50	0	1
Totals:	2	83	41.5	50	0	1

RETURNS		Punt		ı	Kickof	f	I	ntero	ept
	No	Yds	Lg	No	Yds	Lg	No	Υd	s Lg
Kyren Williams	1	47	47	0	0	0	0	0	0
George Takacs	0	0	0	1	0	0	0	0	0
DJ Brown	0	0	0	0	0	0	1	17	17
Totals:	1	47	47	1	0	0	1	17	' 17
FIELD GOALS		•	Qtr	Т	ime	Di	st	Re	sult
Jonathan Doerer			2nd	1	0:01	3	1	G	OOD
Jonathan Doerer			4th	1	1:52	20	0	G	DOD
Jonathan Doerer			4th	0	1:37	2	1	G	DOD
KICKOFFS			No.	Ya	rds	Avg		ТВ	ОВ
Jonathan Doerer			9	5	77	64.1		3	0
ALL-PURPOSE			Rush	Rc	v KF	P	R	IR	Total
Kyren Williams			199	15	0	4	7	0	261
Lorenzo Styles Jr.			0	74	0	C)	0	74
Avery Davis			10	51	0	C)	0	61
Michael Mayer			0	51	0	C)	0	51



FULL GAME

NORTH CAROLINA

#	Name		Solo	Ast	Total	Sacks-Yds	TFL-Yds	FF	FR-Yds	Int-Yds	BrUp	Blks	QBH
9	Cam'Ron Kelly		11	1	12	0.0-0	0.0-0	0	0-0	0-0	0	0	0
33	Cedric Gray		9	2	11	0.0-0	0.0-0	0	0-0	0-0	0	0	1
4	Trey Morrison		5	0	5	0.0-0	0.0-0	0	0-0	0-0	0	0	0
44	Jeremiah Gemmel		4	1	5	0.0-0	0.0-0	0	0-0	0-0	0	0	0
27	Giovanni Biggers		4	1	5	0.0-0	2.0-4	0	0-0	0-0	0	0	0
20	Tony Grimes		3	2	5	0.0-0	1.0-1	0	0-0	0-0	0	0	0
12	Tomon Fox		3	0	3	0.0-0	0.0-0	0	0-0	0-0	0	0	0
2	Don Chapman		2	1	3	0.0-0	0.0-0	0	0-0	0-0	1	0	0
25	Kaimon Rucker		2	0	2	1.0-1	1.0-1	0	0-0	0-0	0	0	0
51	Raymond Vohasek		1	0	1	0.0-0	0.0-0	0	0-0	0-0	0	0	0
88	Kamari Morales		1	0	1	0.0-0	0.0-0	0	0-0	0-0	0	0	0
8	Myles Murphy		1	0	1	0.0-0	0.0-0	0	0-0	0-0	0	0	0
0	Ja'Qurious Conley		1	0	1	0.0-0	0.0-0	0	0-0	0-0	0	0	0
5	Jahvaree Ritzie		1	0	1	0.0-0	0.0-0	0	0-0	0-0	0	0	0
83	Justin Olson		1	0	1	0.0-0	0.0-0	0	0-0	0-0	0	0	0
56	Tomari Fox		1	0	1	0.0-0	0.0-0	0	0-0	0-0	0	0	0
98	Kevin Hester Jr.		1	0	1	0.0-0	0.0-0	0	0-0	0-0	0	0	0
		Totals	51	8	59	1.0-1	4.0-6	0	0-0	0-0	1	0	1

NOTRE DAME

# Name	Solo	Ast	Total	Sacks-Yds	TFL-Yds	FF	FR-Yds	Int-Yds	BrUp	Blks	QBH
7 Isaiah Foskey	6	1	7	1.0-10	1.0-10	0	0-0	0-0	0	0	0
6 Clarence Lewis	4	2	6	0.0-0	0.0-0	0	0-0	0-0	0	0	0
3 Houston Griffith	3	3	6	0.0-0	0.0-0	0	0-0	0-0	0	0	0
40 Drew White	3	3	6	1.0-3	1.0-3	0	0-0	0-0	0	0	0
28 TaRiq Bracy	3	3	6	0.0-0	0.0-0	0	0-0	0-0	0	0	0
27 JD Bertrand	2	4	6	0.0-0	0.0-0	0	0-0	0-0	0	0	0
5 Cam Hart	3	2	5	0.0-0	0.0-0	0	0-0	0-0	0	0	0
2 DJ Brown	2	3	5	0.0-0	0.0-0	0	0-0	1-17	0	0	0
10 Isaiah Pryor	2	3	5	0.0-0	0.0-0	0	0-0	0-0	0	0	0
95 Myron Tagovailoa-Amosa	4	0	4	0.0-0	2.0-3	0	0-0	0-0	0	0	0
56 Howard Cross III	2	2	4	0.0-0	0.0-0	0	0-0	0-0	0	0	0
24 Jack Kiser	2	0	2	0.0-0	0.0-0	0	0-0	0-0	0	0	0
57 Jayson Ademilola	2	0	2	0.0-0	1.0-1	0	0-0	0-0	0	0	0
12 Jordan Botelho	2	0	2	1.0-1	1.0-1	0	0-0	0-0	0	0	0
31 Nana Osafo-Mensah	1	1	2	1.0-1	1.0-1	0	0-0	0-0	0	0	0
52 Bo Bauer	1	1	2	0.0-0	0.0-0	0	0-0	0-0	1	0	0
41 Kurt Hinish	0	2	2	0.0-0	0.0-0	0	0-0	0-0	0	0	0
44 Kahanu Kia	1	0	1	0.0-0	0.0-0	0	0-0	0-0	0	0	0
11 Ramon Henderson	1	0	1	0.0-0	0.0-0	0	0-0	0-0	0	0	0
9 Justin Ademilola	1	0	1	0.0-0	0.0-0	0	0-0	0-0	0	0	0
99 Rylie Mills	1	0	1	0.0-0	0.0-0	0	0-0	0-0	0	0	1
Totals	46	30	76	4.0-15	7.0-19	0	0-0	1-17	1	0	1



NORTH CAROLINA

			Drive Started			Drive l	Consu	med	
Team	Qtr	Spot	Time	Obtained	Spot	Time	How lost	PI - Yds	TOP
UNC	1st	UNC20	11:07	Punt	UNC48	06:44	Punt	8 - 28	04:23
UNC		UNC19	03:18	Kickoff	UND00	14:55	*TOUCHDOWN	8 - 81	03:23
UNC	2nd	UNC16	09:56	Kickoff	UND21	03:22	*FIELD GOAL	13 - 62	06:34
UNC		UNC40	01:15	Kickoff	UND09	00:02	*FIELD GOAL	7 - 51	01:13
UNC	3rd	UNC21	14:54	Kickoff	UND00	13:21	*TOUCHDOWN	5 - 79	01:33
UNC		UNC18	12:16	Kickoff	UNC27	10:20	Punt	3 - 9	01:56
UNC		UNC25	04:56	Kickoff	UND00	02:48	*TOUCHDOWN	6 - 75	02:08
UNC		UNC40	02:03	Punt	UND44	14:44	Punt	5 - 16	02:19
UNC	4th	UNC25	14:27	Kickoff	UNC25	14:20	Interception	1 - 0	00:07
UNC		UNC25	11:52	Kickoff	UND00	07:23	*TOUCHDOWN	10 - 75	04:29
UNC		UNC25	01:37	Kickoff	UND04	00:00	End of half	9 - 81	01:37

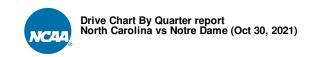
North Carolina	Q1	Q2	Q3	Q4	H1	H2	Total
Time of possession	07:48	08:05	07:53	06:29	15:53	14:22	30:15
3rd down conversions	2-3	1-2	1-3	2-3	3-5	3-6	6-11
Average field position	UNC20	UNC28	UNC26	UNC25	UNC24	UNC26	UNC25
4th down conversions	0-0	0-0	0-0	0-0	0-0	0-0	0-0

NOTRE DAME

			Drive Sta	rted	Drive Ended			Consumed		
Team	Qtr	Spot	Time	Obtained	Spot	Time	How lost	PI - Yds	TOP	
UND	1st	UND25	15:00	Kickoff	UNC50	11:07	Punt	8 - 25	03:53	
UND		UNC41	06:44	Punt	UNC00	03:25	*TOUCHDOWN	7 - 41	03:19	
UND	2nd	UND25	14:55	Kickoff	UNC13	10:01	*FIELD GOAL	13 - 62	04:54	
UND		UND25	03:22	Kickoff	UNC00	01:23	*TOUCHDOWN	6 - 75	01:59	
UND		UND25	00:01	Kickoff	UND23	00:00	End of half	12	00:01	
UND	3rd	UND25	13:21	Kickoff	UNC00	12:23	*TOUCHDOWN	3 - 75	00:58	
UND		UND19	10:20	Punt	UNC00	04:56	*TOUCHDOWN	11 - 81	05:24	
UND		UND25	02:48	Kickoff	UND27	02:03	Punt	3 - 2	00:45	
UND	4th	UND09	14:44	Punt	UNC00	14:27	*TOUCHDOWN	1 - 91	00:17	
UND		UNC15	14:20	Interception	UNC02	11:52	*FIELD GOAL	5 - 13	02:28	
UND		UND25	07:23	Kickoff	UNC02	01:37	*FIELD GOAL	13 - 73	05:46	

Notre Dame	Q1	Q2	Q3	Q4	H1	H2	Total
Time of possession	07:12	06:55	07:07	08:31	14:07	15:38	29:45
3rd down conversions	2-3	1-3	1-2	1-3	3-6	2-5	5-11
Average field position	UND42	UND25	UND23	UND40	UND32	UND31	UND32
4th down conversions	0-0	0-0	0-0	0-0	0-0	0-0	0-0





			Drive Sta	rted	Drive Ended			Consumed		
Team	Qtr	Spot	Time	Obtained	Spot	Time	How lost	PI - Yds	TOP	
UND	1st	UND25	15:00	Kickoff	UNC50	11:07	Punt	8 - 25	03:53	
UNC		UNC20	11:07	Punt	UNC48	06:44	Punt	8 - 28	04:23	
UND		UNC41	06:44	Punt	UNC00	03:25	*TOUCHDOWN	7 - 41	03:19	
UNC		UNC19	03:18	Kickoff	UND00	14:55	*TOUCHDOWN	8 - 81	03:23	
UND	2nd	UND25	14:55	Kickoff	UNC13	10:01	*FIELD GOAL	13 - 62	04:54	
UNC		UNC16	09:56	Kickoff	UND21	03:22	*FIELD GOAL	13 - 62	06:34	
UND		UND25	03:22	Kickoff	UNC00	01:23	*TOUCHDOWN	6 - 75	01:59	
UNC		UNC40	01:15	Kickoff	UND09	00:02	*FIELD GOAL	7 - 51	01:13	
UND		UND25	00:01	Kickoff	UND23	00:00	End of half	12	00:01	
UNC	3rd	UNC21	14:54	Kickoff	UND00	13:21	*TOUCHDOWN	5 - 79	01:33	
UND		UND25	13:21	Kickoff	UNC00	12:23	*TOUCHDOWN	3 - 75	00:58	
UNC		UNC18	12:16	Kickoff	UNC27	10:20	Punt	3 - 9	01:56	
UND		UND19	10:20	Punt	UNC00	04:56	*TOUCHDOWN	11 - 81	05:24	
UNC		UNC25	04:56	Kickoff	UND00	02:48	*TOUCHDOWN	6 - 75	02:08	
UND		UND25	02:48	Kickoff	UND27	02:03	Punt	3 - 2	00:45	
UNC		UNC40	02:03	Punt	UND44	14:44	Punt	5 - 16	02:19	
UND	4th	UND09	14:44	Punt	UNC00	14:27	*TOUCHDOWN	1 - 91	00:17	
UNC		UNC25	14:27	Kickoff	UNC25	14:20	Interception	1 - 0	00:07	
UND		UNC15	14:20	Interception	UNC02	11:52	*FIELD GOAL	5 - 13	02:28	
UNC		UNC25	11:52	Kickoff	UND00	07:23	*TOUCHDOWN	10 - 75	04:29	
UND		UND25	07:23	Kickoff	UNC02	01:37	*FIELD GOAL	13 - 73	05:46	
UNC		UNC25	01:37	Kickoff	UND04	00:00	End of half	9 - 81	01:37	



NORTH CAROLINA

NOTRE DAME

Pos	##	OFFENSE	Pos	##	OFFENSE
WR	3	Green, Antoine	WR	0	Lenzy, Braden
QB	7	Howell, Sam	WR	3	Davis, Avery
WR	11	Downs, Josh	WR	4	Austin, Kevin
RB	19	Chandler, Ty	QB	17	Coan, Jack
OL	69	Johnson, Quiron	RB	23	Williams, Kyren
OL	72	Richards, Asim	OL	55	Patterson, Jarrett
OL	73	McKethan, Marcus	OL	62	Madden, Cain
OL	74	Tucker, Jordan	OL	73	Kristofic, Andrew
OL	75	Ezeudu, Joshua	OL	75	Lugg, Josh
WR	83	Olson, Justin	OL	76	Alt, Joe
TE	84	Walston, Garrett	TE	87	Mayer, Michael
Pos	##	DEFENSE	Pos	##	DEFENSE
Pos DB	## 0	DEFENSE Conley, Ja'Qurious	Pos	## 2	DEFENSE Brown, DJ
DB	0	Conley, Ja'Qurious	S	2	Brown, DJ
DB DB	0 2	Conley, Ja'Qurious Chapman, Don	S CB	2	Brown, DJ Griffith, Houston
DB DB DB	0 2 4	Conley, Ja'Qurious Chapman, Don Morrison, Trey	S CB CB	2 3 5	Brown, DJ Griffith, Houston Hart, Cam
DB DB DB DL	0 2 4 8	Conley, Ja'Qurious Chapman, Don Morrison, Trey Murphy, Myles	S CB CB	2 3 5 6	Brown, DJ Griffith, Houston Hart, Cam Lewis, Clarence
DB DB DB DL DB	0 2 4 8 9	Conley, Ja'Qurious Chapman, Don Morrison, Trey Murphy, Myles Kelly, Cam'Ron	S CB CB CB	2 3 5 6 7	Brown, DJ Griffith, Houston Hart, Cam Lewis, Clarence Foskey, Isaiah
DB DB DB DL DB LB	0 2 4 8 9	Conley, Ja'Qurious Chapman, Don Morrison, Trey Murphy, Myles Kelly, Cam'Ron Fox, Tomon	S CB CB CB DL LB	2 3 5 6 7 27	Brown, DJ Griffith, Houston Hart, Cam Lewis, Clarence Foskey, Isaiah Bertrand, JD
DB DB DB DL DB LB DB	0 2 4 8 9 12 20	Conley, Ja'Qurious Chapman, Don Morrison, Trey Murphy, Myles Kelly, Cam'Ron Fox, Tomon Grimes, Tony	S CB CB CB DL LB	2 3 5 6 7 27 28	Brown, DJ Griffith, Houston Hart, Cam Lewis, Clarence Foskey, Isaiah Bertrand, JD Bracy, TaRiq
DB DB DL DB LB DB LB DB	0 2 4 8 9 12 20 25	Conley, Ja'Qurious Chapman, Don Morrison, Trey Murphy, Myles Kelly, Cam'Ron Fox, Tomon Grimes, Tony Rucker, Kaimon	S CB CB CB LB CB LB CB	2 3 5 6 7 27 28 40	Brown, DJ Griffith, Houston Hart, Cam Lewis, Clarence Foskey, Isaiah Bertrand, JD Bracy, TaRiq White, Drew

North Carolina

3-Roseman-Sinclair, Cameron, 5-Ritzie, Jahvaree, 5-Jones, J.J., 7-Asante, Eugene, 11-Dillworth, RaRa, 13-Egbuna, Obi, 17-Collins, Chris, 17-Atkins, Grayson, 18-Nesbit, Bryson, 23-Echols, Power, 26-Jones, D.J., 27-Biggers, Giovanni, 41-Bingley-Jones, Kedrick, 56-Fox, Tomari, 61-Little, Drew, 68-Anderson, Brian, 76-Barnes, William, 81-Copenhaver, John, 88-Morales, Kamari, 91-Kiernan, Ben, 93-Varner, Kristian, 95-Kim, Jonathan, 98-Hester Jr., Kevin

Notre Dame

9-Ademilola, Justin, 10-Pryor, Isaiah, 11-Henderson, Ramon, 12-Buchner, Tyler, 12-Botelho, Jordan, 16-Wallace, KJ, 16-Colzie, Deion, 19-Bramblett, Jay, 20-Flemister, C'Bo, 21-Styles Jr., Lorenzo, 22-Diggs, Logan, 24-Kiser, Jack, 24-Estime, Audric, 25-Tyree, Chris, 25-Riley, Philip, 26-Watts, Xavier, 29-Salerno, Matt, 31-Osafo-Mensah, Nana, 32-Kollie, Prince, 38-Sherwood, Davis, 39-Doerer, Jonathan, 44-Kia, Kahanu, 52-Bauer, Bo, 56-Dirksen, John, 56-Cross III, Howard, 65-Vinson, Michael, 77-Carroll, Quinn, 79-Baker, Tosh, 85-Takacs, George, 88-Evans, Mitchell, 99-Mills, Rylie



1st Quarter

North Carolina wins toss and defers; UND will receive; UNC will defend South end-zone. #95 J.Kim kickoff 65 yards to the UND00, Touchback.

otro	Dame	driva	etarte	at 15:00	
otre	Dame	arive	Starts	ลเ เจ:บบ	

1-10	UND25	#17 J.Coan pass complete to #3 A.Davis for 5 yards to the UND30 (#4 T.Morrison).	
2-5	UND30	#23 K.Williams rush for 6 yards gain to the UND36 (#9 C.Kelly), 1ST DOWN.	R1
1-10	UND36	#17 J.Coan pass complete to #87 M.Mayer for 3 yards to the UND39 (#9 C.Kelly).	
2-7	UND39	PENALTY UND False Start (#62 C.Madden) 5 yards from UND39 to UND34. NO PLAY.	
2-12	UND34	#17 J.Coan pass complete to #23 K.Williams for 6 yards to the UND40 (#33 C.Gray).	
3-6	UND40	#17 J.Coan pass complete to #4 K.Austin for 7 yards to the UND47 (#9 C.Kelly), 1ST DOWN.	P2
		(12:49) Timeout by UND.	
1-10	UND47	#23 K.Williams rush for 4 yards gain to the UNC49 (#33 C.Gray).	
2-6	UNC49	#23 K.Williams rush for 0 yards to the UNC49 (#51 R.Vohasek).	
3-6	UNC49	#17 J.Coan sacked for loss of 1 yard to the UNC50 (#25 K.Rucker).	
4-7	UNC50	#19 J.Bramblett punt 50 yards to the UNC00, Touchback.	

8 plays, 25 yards, 03:53

North Carolina drive starts at 11:07

1-10	UNC20	#19 T.Chandler rush for 7 yards gain to the UNC27 (#3 H.Griffith; #27 J.Bertrand).	
2-3	UNC27	#19 T.Chandler rush for 2 yards gain to the UNC29 (#27 J.Bertrand; #41 K.Hinish).	
		(09:54) Timeout by UNC.	
3-1	UNC29	#19 T.Chandler rush for 2 yards gain to the UNC31 (#95 M.Tagovailoa-Amosa), 1ST DOWN.	R1
1-10	UNC31	#7 S.Howell pass complete to #83 J.Olson for 6 yards to the UNC37 (#5 C.Hart; #40 D.White).	
2-4	UNC37	#7 S.Howell rush for 10 yards gain to the UNC47 (#6 C.Lewis; #2 D.Brown), 1ST DOWN.	R2
1-10	UNC47	#7 S.Howell sacked for loss of 1 yard to the UNC46 (#31 N.Osafo-Mensah).	
2-11	UNC46	#19 T.Chandler rush for 2 yards gain to the UNC48 (#56 H.Cross III).	
3-9	UNC48	#7 S.Howell pass incomplete to #3 A.Green broken up by #52 B.Bauer.	
4-9	UNC48	#91 B.Kiernan punt 40 yards to the UND12 #23 K.Williams return 47 yards to the UNC41 (#88 K.Morales).	

Notre Dame drive starts at 06:44

1-10	UNC41	#17 J.Coan pass complete to #0 B.Lenzy for 3 yards to the UNC38 (#33 C.Gray), out of bounds.	
2-7	UNC38	#23 K.Williams rush for 4 yards gain to the UNC34 (#8 M.Murphy).	
3-3	UNC34	#23 K.Williams rush for 6 yards gain to the UNC28 (#9 C.Kelly), out of bounds, 1ST DOWN.	R3
1-10	UNC28	#23 K.Williams rush for 4 yards gain to the UNC24 (#9 C.Kelly).	
2-6	UNC24	#12 T.Buchner rush for 14 yards gain to the UNC10 (#9 C.Kelly), out of bounds, 1ST DOWN.	R4
		(04:16) Timeout by UND.	

8 plays, 28 yards, 04:23

1-G

2-G

UNC10 #17 J.Coan rush for 8 yards gain to the UNC02 (#33 C.Gray).
UNC02 PENALTY UND Illegal Snap (#55 J.Patterson) 5 yards from UNC02 to UNC07. NO PLAY.
UNC07 #12 T.Buchner pass complete to #3 A.Davis for 7 yards to the UNC00 TOUCHDOWN, clock 03:25, 1ST DOWN. 2-G UNC03 #39 J.Doerer kick attempt good.

P5

North Carolina 0, Notre Dame 7.

7 plays, 41 yards, 03:19

#39 J.Doerer kickoff 63 yards to the UNC02 #26 D.Jones return 17 yards to the UNC19 (#44 K.Kia).

	North	n Carolina	drive starts at 03:18	
	1-10	UNC19	#7 S.Howell rush for 7 yards gain to the UNC26 (#28 T.Bracy; #2 D.Brown).	
			#26 D.Jones rush for 6 yards gain to the UNC32 (#3 H.Griffith), 1ST DOWN.	R3
	1-10	UNC32	#7 S.Howell pass complete to #83 J.Olson for 19 yards to the UND49 (#2 D.Brown), 1ST DOWN.	P4
	1-10	UND49	#7 S.Howell rush for 7 yards gain to the UND42 (#3 H.Griffith; #27 J.Bertrand).	
			(01:23) Timeout by UNC.	
- 2	2-3	UND42	#26 D.Jones rush for 1 yard gain to the UND41 (#7 I.Foskey).	
;	3-2	UND41	PENALTY UNC False Start (#74 J.Tucker) 6 yards from UND41 to UND47. NO PLAY.	
;	3-8	UND47	#7 S.Howell pass complete to #11 J.Downs for 41 yards to the UND06 (#28 T.Bracy), out of bounds, 1ST DOWN.	P5
	1-G	UND06	#7 S.Howell rush for 3 yards gain to the UND03 (#40 D.White).	

lime 1st Downs		Conversions									
Summary	Score	Poss	R	Р	X	Т	3rd	4td	Rushing	Passing	Penalties
North Carolina	0	07:48	3	2	0	5	2-3	0-0	11-46	3-4-0-66	1-6
Notre Dame	7	07:12	3	2	0	5	2-3	0-0	9-45	6-6-0-31	2-10



FIRST QUARTER							UNC				UND		
Score							0				7		
FIRST DOWNS							5				5		
RUSHES-YARDS (NET)							11-46				9-45		
PASSING YDS (NET)							66				31		
Passes Cmp-Att-Int							3-4-0				6-6-0		
TOTAL OFFENSE PLAYS-YARD	S						15-112				15-76		
Fumble Returns-Yards							0-0				0-0		
Punt Returns-Yards							0-0				1-47		
Kickoff Returns-Yards							1-17				0-0		
Interception Returns-Yards							0-0				0-0		
Punts (Number-Avg)							1-40.0				1-50.0)	
Fumbles-Lost							0-0				0-0		
Penalties-Yards							1-6				2-10		
Possession Time							07:48				07:12		
Third-Down Conversions							2 of 3				2 of 3		
Fourth-Down Conversions							0 of 0				0 of 0		
Red-Zone Scores-Chances							1-1				1-1		
NORTH	CAROLINA	A				NOTRE DAME							
Rushing No. Ga	ain Loss	Net	TD	Lg	Avg	Rushing	No.	Gain	Loss	Net	TD	Lg	Avg

NORTH CAROLINA												
Rushing	No.	Gain	Loss	Net	TD	Lg	Avg					
Sam Howell	5	27	1	26	0	10	5.2					
Ty Chandler	4	13	0	13	0	7	3.2					
D.J. Jones	2	7	0	7	0	6	3.5					
Passing	C-A-I	ļ .	Yds	TD	Long		Sack					
Sam Howell	3-4-0		66	0	41		1					

Receiving	TAR	No.	Yards	YAC	TD	Long
Justin Olson	2	2	25	3	0	19
Josh Downs	1	1	41	7	0	41
Antoine Green	1	0	0	0	0	0
Punting	No.	Yds	Avg	Long	In20	ТВ
Ben Kiernan	1	40	40.0	40	0	0

Yards

No.

Punt Returns

Kick Returns	No.	Yards	TD	Long
D.J. Jones	1	17	0	17
Tackles	UA-A	Total	Sacks	TFL
Cam'Ron Kelly	6-0	6	0.0	0.0
Cedric Gray	4-0	4	0.0	0.0
Kaimon Rucker	1-0	1	1.0	1.0
Kamari Morales	1-0	1	0.0	0.0
Qtr Time Scoring P	lay			

Rushing	No.	Gain	Loss	Net	TD	Lg	Avg
Kyren Williams	6	24	0	24	0	6	4.0
Tyler Buchner	1	14	0	14	0	14	14.0
Jack Coan	2	8	1	7	0	8	3.5
Passing	C-A-I		Yds	TD	Long	I	Sack
Jack Coan	5-5-0		24	0	7		1
Tyler Buchner	1-1-0		7	1	7		0
Receiving	TAR	No.	Yard	ls Y	AC	TD	Long
Avery Davis	2	2	12		7	1	7
Kevin Austin	1	1	7	-	1	0	7
Kyren Williams	1	1	6	;	3	0	6
Michael Mayer	1	1	3	()	0	3
Punting	No.	Yds	Avg	Loi	ng	In20	ТВ
Jay Bramblett	1	50	50.0	50)	0	1
Punt Returns	No.		Yards		TD	L	.ong
Kyren Williams	1		47		0		47
Kick Returns	No.		Yards		TD	L	.ong

Tackles	UA-A	Total	Sacks	TFL
DJ Brown	1-2	3	0.0	0.0
Houston Griffith	1-2	3	0.0	0.0
JD Bertrand	0-3	3	0.0	0.0
Drew White	1-1	2	0.0	0.0
				V-H

1st 03:25 UND - #3 A.Davis 7 yd pass from #12 T.Buchner (#39 J.Doerer kick), 7-41, 03:19

TD

Long



2nd Quarter

(01:23) Timeout by UNC.

2-G UND03 #19 T.Chandler rush for 3 yards gain to the UND00 TOUCHDOWN, clock 14:55. The previous play is under review. The ruling on the field stands.

UND03 #17 G.Atkins kick attempt good

North Carolina 7, Notre Dame 7. 8 plays, 81 yards, 03:23 #95 J.Kim kickoff 65 yards to the UND00, Touchback. Notre Dame drive starts at 14:55 1-10 UND25 #17 J.Coan pass complete to #21 L.Styles Jr. for 9 yards to the UND34 (#0 J.Conley), out of bounds. UND34 #22 L.Diggs rush for 4 yards gain to the UND38 (#5 J.Ritzie), 1ST DOWN. 2-1 R6 1-10 UND38 #17 J.Coan pass incomplete to #4 K.Austin. 2-10 UND38 #17 J.Coan pass complete to #3 A.Davis for 10 yards to the UND48 (#44 J.Gemmel), 1ST DOWN. P7 1-10 UND48 #22 L.Diggs rush for 2 yards gain to the UND50 (#4 T.Morrison). 2-8 UND50 #17 J.Coan pass complete to #3 A.Davis for 20 yards to the UNC30 (#2 D.Chapman), 1ST DOWN. 1-10 UNC30 #17 J.Coan pass complete to #87 M.Mayer for 8 yards to the UNC22 (#27 G.Biggers), out of bounds. **P8** UNC22 #17 J.Coan pass incomplete to #16 D.Colzie QB hurried by #33 C.Gray 2-2 UNC22 #22 L.Diggs rush for 5 yards gain to the UNC17 (#33 C.Gray), 1ST DÓWN. 3-2 R9 1-10 UNC17 #12 T.Buchner rush for 2 yards gain to the UNC15 (#44 J.Gemmel). 2-8 UNC15 #23 K.Williams rush for 2 yards gain to the UNC13 (#44 J.Gemmel), out of bounds. 3-6 UNC13 #17 J.Coan pass incomplete to #87 M.Mayer. UNC13 #39 J.Doerer field goal attempt from 31 yards GOOD, clock 10:01 4-6 North Carolina 7, Notre Dame 10. 13 plays, 62 yards, 04:54 #39 J.Doerer kickoff 65 yards to the UNC00 #0 J.Conley return 16 yards to the UNC16 (#7 I.Foskey). North Carolina drive starts at 09:56 P6 1-10 UNC16 #7 S.Howell pass complete to #18 B.Nesbit for 19 yards to the UNC35 (#3 H.Griffith; #41 K.Hinish), 1ST DOWN. 1-10 UNC35 #19 T.Chandler rush for 0 yards to the UNC35 (#7 I.Foskey). 2-10 UNC35 #7 S.Howell rush for 10 yards gain to the UNC45 (#3 H.Griffith), out of bounds, 1ST DOWN. R7 1-10 UNC45 #19 T.Chandler rush for 2 yards loss to the UNC43 (#95 M.Tagovailoa-Amosa). 2-12 UNC43 #7 S.Howell rush for 3 yards gain to the UNC46 (#6 C.Lewis), out of bounds. 3-9 UNC46 #7 S.Howell pass complete to #3 A.Green for 15 yards to the UND39, out of bounds, 1ST DOWN. P8 UND39 #19 T.Chandler rush for 0 yards to the UND39 (#56 H.Cross III; #31 N.Osafo-Mensah). 1-10 UND39 #7 S.Howell pass complete to #11 J.Downs for 31 yards to the UND08 (#27 J.Bertrand), out of bounds, 1ST DOWN. P9 2-10 UND08 #19 T.Chandler rush for 3 yards gain to the UND05, End Of Play. 1-G 2-G UND05 #7 S.Howell rush for 5 yards gain to the UND00 TOUCHDOWN nullified by penalty, clock 00:00 PENALTY UNC Holding (#73 M.McKethan) 11 yard from UND05 to UND16. 2-G UND16 #7 S.Howell pass complete to #3 A.Green for 5 yards to the UND11 (#40 D.White). 3-G UND11 #7 S.Howell sacked for loss of 10 yards to the UND21 (#7 I.Foskey). UND21 #17 G.Atkins field goal attempt from 38 yards GOOD, clock 03:22 4-G North Carolina 10, Notre Dame 10. 13 plays, 62 yards, 06:34 #95 J.Kim kickoff 65 yards to the UND00, Touchback. Notre Dame drive starts at 03:22 1-10 UND25 #23 K.Williams rush for 2 yards gain to the UND27 (#25 K.Rucker). 2-8 UND27 #17 J.Coan pass complete to #87 M.Mayer for 30 yards to the UNC43 (#4 T.Morrison), 1ST DOWN. P10 1-10 UNC43 #17 J.Coan pass incomplete to #87 M.Mayer. 2-10 UNC43 #17 J.Coan pass complete to #3 A.Davis for 9 yards to the UNC34 (#2 D.Chapman; #33 C.Gray). UNC34 #23 K.Williams rush for 1 yard loss to the UNC35 (#27 G.Biggers). (01:34) Timeout by UNC. UNC35 #17 J.Coan pass incomplete to #21 L.Styles Jr. PENALTY UNC Personal Foul (#4 T.Morrison) 14 yards from UNC35 to X11 UNC21. 1ST DOWN, NO PLAY. 1-10 UNC21 #17 J.Coan pass complete to #4 K.Austin for 21 yards to the UNC00 TOUCHDOWN, clock 01:23, 1ST DOWN. P12 UNC03 #39 J.Doerer kick attempt good. North Carolina 10, Notre Dame 17. 6 plays, 75 yards, 01:59 #39 J.Doerer kickoff 65 yards to the UNC00 #0 J.Conley return 40 yards to the UNC40 (#3 H.Griffith). North Carolina drive starts at 01:15 1-10 UNC40 #26 D.Jones rush for 14 yards gain to the UND46 (#2 D.Brown; #28 T.Bracy), 1ST DOWN. R₁₀ 1-10 UND46 #26 D.Jones rush for 8 yards gain to the UND38 (#2 D.Brown). (00:57) Timeout. UND38 #26 D.Jones rush for 9 yards gain to the UND29 (#52 B.Bauer; #28 T.Bracy), 1ST DOWN. R11 1-10 UND29 #7 S.Howell pass complete to #11 J.Downs for 13 yards to the UND16 (#28 T.Bracy), 1ST DOWN. P12 1-10 UND16 #7 S.Howell rush for 7 yards gain to the UND09 (#7 I.Foskey; #10 I.Pryor). 2-3 UND09 #7 S.Howell pass incomplete, Spike UND09 (00:07) #17 G.Atkins field goal attempt from 26 yards GOOD, clock 00:02 3-3 North Carolina 13, Notre Dame 17. 7 plays, 51 yards, 01:13

#95 J.Kim kickoff 40 yards to the UND25 #85 G.Takacs return 0 yards to the UND25, End Of Play.

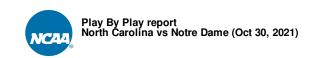
Notre Dame drive starts at 00:01

1-10 UND25 Kneel down by Notre Dame at UND23 for loss of 2 yards.

1 plays, -2 yards, 00:01

Time 1st Downs Conversions





Summary	Score	Poss	R	Р	X	Т	3rd	4td	Rushing	Passing	Penalties
North Carolina	13	08:05	3	4	0	7	1-2	0-0	13-44	5-6-0-83	2-25
Notre Dame	10	06:55	2	4	1	7	1-3	0-0	8-14	7-11-0-107	0-0



2nd 00:02 UNC - #17 G.Atkins 26 yd FG, 7-51, 01:13

Date: Oct 30, 2021 Site: Notre Dame, Indiana Stadium: Notre Dame Stadium Attendance: 71018

SECOND QUARTER								UNC				UND	1	
Score								13				10		
FIRST DOWNS								7				7		
RUSHES-YARDS (NE	ET)							13-44				8-14		
PASSING YDS (NET))							83				107		
Passes Cmp-Att-Int								5-6-0				7-11-0)	
TOTAL OFFENSE PL	_AYS-YA	RDS						19-127				19-12	1	
Fumble Returns-Yards	5							0-0				0-0		
Punt Returns-Yards								0-0				0-0		
Kickoff Returns-Yards	3							2-56				1-0		
Interception Returns-Y	/ards							0-0				0-0		
Punts (Number-Avg)								0-0.0				0-0.0)	
Fumbles-Lost								0-0				0-0		
Penalties-Yards								2-25				0-0		
Possession Time								08:05				06:55	5	
Third-Down Conversion	ns							1 of 2				1 of 3	3	
Fourth-Down Conversi	ions							0 of 0				0 of 0)	
Red-Zone Scores-Cha	ances							2-2				1-1		
	NOR	TH C	AROLIN	Α				N	OTRE	DAME				
Rushing	No.	Gain	Loss	Net	TD L	g Avg	Rushing	No.	Gain	Loss	Net	TD	Lg	Αv
D.J. Jones	3	31	0	31	0 1	4 10.3	Logan Diggs	3	11	0	11	0	5	3.
Sam Howell	5	20	11	9	0 1	0 1.8	Kyren Williams	3	4	1	3	0	2	1.
Ty Chandler	5	6	2	4	1 :	3 0.8	Tyler Buchner	1	2	0	2	0	2	2.
							TEAM	1	0	2	-2	0	0	-2
Passing	C-A-I	۱ ۱	′ds T	D D	Long	Sack	Passing	C-A	- -I	Yds	TD	Long	g	Sacl
Sam Howell	5-5-0)	83	0	31	1	Jack Coan	7-11	-0	107	1	30		0
TEAM	0-1-0)	0	0	0	0								
Receiving	TAR	No.	Yards	YA	C TD	Long	Receiving	TAR	No.	Yards	YA	C	TD	Lon
Josh Downs	2	2	44	32	2 0	31	Avery Davis	3	3	39	3	0	0	20
Antoine Green	2	2	20	2	. 0	15	Michael Mayer	4	2	38	18	8	0	30
Bryson Nesbit	1	1	19	2	1 0	19	Kevin Austin	2	1	21	C)	1	21
							Lorenzo Styles Jr.	1	1	9	1:	2	0	9
Punting	No.	Yds	Avg	Lon	ig In2	0 TB	Punting	No.	Yds	Avg	Lor	ng	In20	Т
Punt Returns	No.		Yards	7	ΓD	Long	Punt Returns	No.		Yards		TD	L	ong
Kick Returns	No.		Yards		ΓD	Long	Kick Returns	No.		Yards	-	TD	L	ong
Ja'Qurious Conley	2		56		0	40	George Takacs	1		0		0		0
Tackles	UA-	A	Total	5	Sacks	TFL	Tackles	UA-	-A	Total	,	Sacks		TFL
Jeremiah Gemmel	3-0)	3		0.0	0.0	Isaiah Foskey	3-	1	4		1.0		1.0
Cedric Gray	1-1		2		0.0	0.0	Houston Griffith	2-	1	3		0.0		0.0
Don Chapman	1-1		2		0.0	0.0	TaRiq Bracy	1-2		3		0.0		0.0
Giovanni Biggers	2-0		2		0.0	1.0	DJ Brown	1-1		2		0.0		0.0
Qtr Time Scoring														V-
2nd 14:55 UNC - #1		dler 3 v	d rush (#1	7 G.At	kins kick	. 8-81. 03:2	3							7-
2nd 10:01 UND - #3						, ,								7-:
2nd 03:22 UNC - #1														10-
2nd 01:23 UND - #4		-				J.Doerer I	ck) 6-75 01:59							10-
	7.0.4		150 754			3.2001011	5,, 5 75, 5 7.00							



R13

P14

R15

R13

P14

R15

R16

R17

R18 P19

R20

X16

P17

P18

R19

3rd Quarter

#39 J.Doerer kickoff 63 yards to the UNC02 #0 J.Conley return 19 yards to the UNC21 (#24 J.Kiser).

North	Carolina	drive	etarte	at 14:54

- 1-10 UNC21 #7 S.Howell pass complete to #11 J.Downs for 7 yards to the UNC28 (#5 C.Hart), out of bounds.
 2-3 UNC28 #19 T.Chandler rush for 6 yards gain to the UNC34 (#7 I.Foskey), 1ST DOWN.

1-10 UNC34 #7 S.Howell pass complete to #11 J.Downs for 13 yards to the UNC47 (#5 C.Hart), 1ST DOWN.

1-10 UNC47 #7 S.Howell pass incomplete to #11 J.Downs.

UNC47 #19 T.Chandler rush for 53 yards gain to the UND00 TOUCHDOWN, clock 13:21, 1ST DOWN.

UND03 #17 G.Atkins kick attempt good.

North Carolina 20, Notre Dame 17.

5 plays, 79 yards, 01:33

#95 J.Kim kickoff 65 yards to the UND00, Touchback.

Notre Dame drive starts at 13:21

1-10 UND25 #23 K.Williams rush for 14 yards gain to the UND39 (#4 T.Morrison), 1ST DOWN.

1-10 UND39 #17 J.Coan pass complete to #21 L.Styles Jr. for 40 yards to the UNC21 (#4 T.Morrison), out of bounds, 1ST DOWN.

UNC21 #17 J.Coan rush for 21 yards gain to the UNC00 TOUCHDOWN, clock 12:23, 1ST DOWN. 1-10

UNC03 #39 J.Doerer kick attempt good.

North Carolina 20, Notre Dame 24.

3 plays, 75 yards, 00:58

#39 J.Doerer kickoff 61 yards to the UNC04 #0 J.Conley return 14 yards to the UNC18 (#52 B.Bauer).

North Carolina drive starts at 12:16

- 1-10 UNC18 PENALTY UNC False Start (#74 J.Tucker) 5 yards from UNC18 to UNC13. NO PLAY.
- UNC13 #26 D.Jones rush for 1 yard loss to the UNC12 (#95 M.Tagovailoa-Amosa).
- 2-16 UNC12 #7 S.Howell pass complete to #11 J.Downs for 6 yards to the UNC18 (#11 R.Henderson).
- 3-10 UNC18 #7 S.Howell pass complete to #26 D.Jones for 9 yards to the UNC27 (#28 T.Bracy). The previous play is under review. The ruling on the field has been overturned. The ball was short of the line to gain (OVERTURNED PLAY: #7 S.Howell pass complete to #26 D.Jones for 11 yards to the UNC29 (#28 T.Bracy), 1ST DOWN).
- UNC27 #91 B.Kiernan punt 54 yards to the UND19, out of bounds.

3 plays, 9 yards, 01:56

Notre Dame drive starts at 10:20

- 1-10 UND19 #23 K.Williams rush for 11 yards gain to the UND30 (#33 C.Gray; #27 G.Biggers), 1ST DOWN.
- 1-10 UND30 #17 J.Coan pass incomplete to #21 L.Styles Jr. broken up by #2 D.Chapman.
- 2-10 UND30 #23 K.Williams rush for 14 yards gain to the UND44 (#27 G.Biggers), out of bounds, 1ST DOWN.
- #17 J.Coan pass complete to #23 K.Williams for 9 yards to the UNC47 (#33 C.Gray), out of bounds. 1-10 UND44 (08:54) Timeout.
- 2-1 UNC47 #22 L.Diggs rush for 5 yards gain to the UNC42 (#9 C.Kelly; #20 T.Grimes), 1ST DOWN.
 1-10 UNC42 #17 J.Coan pass complete to #21 L.Styles Jr. for 25 yards to the UNC17 (#9 C.Kelly), out of bounds, 1ST DOWN.
- #22 L.Diggs rush for 9 yards gain to the UNC08 (#44 J.Gemmel; #20 T.Grimes). 1-10 UNC17
- UNC08 #22 L.Diggs rush for 5 yards gain to the UNC03 (#9 C.Kelly), 1ST DOWN. 2-1
- UNC03 #22 L.Diggs rush for 1 yard gain to the UNC02 (#12 T.Fox) PENALTY UNC Illegal Substitution 1 yard from UNC03 to 1-G UNC02. NO PLAY.
- 1-G UNC02 #22 L.Diggs rush for 1 yard gain to the UNC01 (#33 C.Gray).
- UNC01 #12 T.Buchner rush for 0 yards to the UNC01 (#12 T.Fox). 2-G
- UNC01 #22 L.Diggs rush for 1 yard gain to the UNC00 TOUCHDOWN, clock 04:56. 3-G
 - UNC03 #39 J.Doerer kick attempt good.

North Carolina 20, Notre Dame 31.

11 plays, 81 yards, 05:24

#39 J.Doerer kickoff 65 yards to the UNC00 fair catch by #0 J.Conley at UNC00.

North Carolina drive starts at 04:56

- 1-10 UNC25 #7 S.Howell pass incomplete to #88 K.Morales. The previous play is under review. The ruling on the field has been overturned. The pass was incomplete (OVERTURNED PLAY: #7 S.Howell pass complete to #88 K.Morales for 23 yards to the UNC48, out of bounds, 1ST DOWN).
- 2-10 UNC25 #7 S.Howell pass incomplete to #83 J.Olson PENALTY UND Personal Foul (#27 J.Bertrand) 15 yards from UNC25 to UNC40, 1ST DOWN. NO PLAY.
- 1-10 UNC40 #19 T.Chandler rush for 1 yard gain to the UNC41 (#56 H.Cross III; #40 D.White).
- UNC41 #7 S.Howell pass complete to #19 T.Chandler for 18 yards to the UND41 (#5 C.Hart; #10 I.Pryor), 1ST DOWN.
- 1-10 UND41 #7 S.Howell pass complete to #88 K.Morales for 8 yards to the UND33 (#24 J.Kiser), out of bounds.
- 2-2 UND33 #7 S.Howell pass incomplete to #3 A.Green.
- 3-2 UND33 #7 S.Howell pass complete to #3 A.Green for 33 yards to the UND00 TOUCHDOWN, clock 02:48, 1ST DOWN.

UND03 #17 G.Atkins kick attempt good.

North Carolina 27, Notre Dame 31.

6 plays, 75 yards, 02:08 #95 J.Kim kickoff 65 yards to the UND00, Touchback.

Notre Dame drive starts at 02:48

- 1-10 UND25 PENALTY UND False Start (#73 A.Kristofic) 5 yards from UND25 to UND20. NO PLAY.
- UND20 #23 K.Williams rush for 7 yards gain to the UND27 (#9 C.Kelly). 1-15
- 2-8 UND27 #17 J.Coan pass incomplete to #87 M.Mayer.
- 3-8 UND27 #17 J.Coan pass incomplete to #23 K.Williams.
- UND27 #19 J.Bramblett punt 33 yards to the UNC40, out of bounds.

3 plays, 2 yards, 00:45

North Carolina drive starts at 02:03

- 1-10 UNC40 #7 S.Howell rush for 4 yards gain to the UNC44 (#9 J.Ademilola)
- UNC44 #7 S.Howell rush for 11 yards gain to the UND45, End Of Play, 1ST DOWN.
- 1-10 UND45 #26 D.Jones rush for 2 yards gain to the UND43 (#95 M.Tagovailoa-Amosa).





2-8 UND43 #7 S.Howell pass complete to #11 J.Downs for 1 yard loss to the UND44 (#57 J.Ademilola).

		Time		1st D	owns		Conve	ersions			
Summary	Score	Poss	R	Р	Χ	Т	3rd	4td	Rushing	Passing	Penalties
North Carolina	14	07:53	3	3	1	7	1-2	0-0	7-76	8-11-0-93	2-6
Notre Dame	14	07:07	6	2	0	8	1-2	0-0	11-88	3-6-0-74	2-20



3rd 13:21 UNC - #19 T.Chandler 53 yd rush (#17 G.Atkins kick), 5-79, 01:33

3rd 02:48 UNC - #3 A.Green 33 yd pass from #7 S.Howell (#17 G.Atkins kick), 6-75, 02:08

3rd 12:23 UND - #17 J.Coan 21 yd rush (#39 J.Doerer kick), 3-75, 00:58
 3rd 04:56 UND - #22 L.Diggs 1 yd rush (#39 J.Doerer kick), 11-81, 05:24

Date: Oct 30, 2021 Site: Notre Dame, Indiana Stadium: Notre Dame Stadium Attendance: 71018

7-0

7-7

7-14

THIRD QUARTER									UNC				UND)		
Score									14				14			
FIRST DOWNS									7				8			
RUSHES-YARDS (NE	ET)								7-76				11-88	3		
PASSING YDS (NET)								93			74				
Passes Cmp-Att-Int									8-11-0)		
TOTAL OFFENSE P	LAYS-YAF	RDS							18-169				17-16	2		
Fumble Returns-Yards								0-0								
Punt Returns-Yards									0-0				0-0			
Kickoff Returns-Yards							2-33				0-0					
Interception Returns-	Yards								0-0				0-0			
Punts (Number-Avg)									1-54.0				1-33.0	0		
Fumbles-Lost									0-0				0-0			
Penalties-Yards									2-6				2-20)		
Possession Time									07:53				07:07	7		
Third-Down Conversion	ons								1 of 2				1 of 2	2		
Fourth-Down Convers	ions								0 of 0				0 of (0		
Red-Zone Scores-Cha	ances								0-0				1-1			
	NOR	тн с	AROLIN	Α					NOTRE DAME							
Rushing	No.	Gain	Loss	Net	TD	Lg	Avg	Rushing	No.	Gain	Loss	Net	TD	Lg	Αvç	
Ty Chandler	3	60	0	60	1	53	20.0	Kyren Williams	4	46	0	46	0	14	11.	
Sam Howell	2	15	0	15	0	11	7.5	Logan Diggs	5	21	0	21	1	9	4.2	
D.J. Jones	2	2	1	1	0	2	0.5	Jack Coan	1	21	0	21	1	21	21.	
								Tyler Buchner	1	0	0	0	0	0	0.0	
Passing	C-A-	I	Yds	TD	Lon	g	Sack	Passing	C-A-	l Y	′ds ˈ	TD	Long	3	Sack	
Sam Howell	8-11-	0	93	1	33		0	Jack Coan	3-6-0)	74	0	40		0	
Receiving	TAR	No.	Yards	YA	AC	TD	Long	Receiving	TAR	No.	Yards	Y	AC '	TD	Long	
Josh Downs	5	4	25	2	1	0	13	Lorenzo Styles Jr.	3	2	65	5	52	0	40	
Antoine Green	2	1	33	Ę	5	1	33	Kyren Williams	2	1	9	1	2	0	9	
Ty Chandler	1	1	18	8	3	0	18	Michael Mayer	1	0	0	(0	0	0	
D.J. Jones	1	1	9	3	3	0	9									
Punting	No.	Yds	Avg	Lor	ng	In20	ТВ	Punting	No.	Yds	Avg	Lo	ng	In20	ТВ	
Ben Kiernan	1	54	54.0	54	4	1	0	Jay Bramblett	1	33	33.0	3	3	0	0	
Punt Returns	No.		Yards		TD	ı	_ong	Punt Returns	No.		Yards		TD	L	.ong	
Kick Returns	No.		Yards		TD	ı	ong	Kick Returns	No.		Yards		TD	L	.ong	
Ja'Qurious Conley	2		33		0		19									
Tackles	UA-A	4	Total	;	Sacks	;	TFL	Tackles	L	IA-A	Tota	l	Sacks	S	TFL	
Cam'Ron Kelly	3-1		4		0.0		0.0	Cam Hart		2-1	3		0.0		0.0	
Cedric Gray	2-1		3		0.0		0.0	Jack Kiser		2-0	2		0.0		0.0	
Giovanni Biggers	1-1		2		0.0		0.0	Myron Tagovailoa-A		2-0	2		0.0		1.0	
Tony Grimes	0-2		2		0.0		0.0	Bo Bauer		1-0	1		0.0		0.0	
,											-					



4th Quarter

UND44 #7 S.Howell pass incomplete to #11 J.Downs.

UND44 #7 S.Howell punt 35 yards to the UND09.

5 plays, 16 yards, 02:19

Notre Dame drive starts at 14:44

1-10 UND09 #23 K.Williams rush for 91 yards gain to the UNC00 TOUCHDOWN, clock 14:27, 1ST DOWN.

UNC03 #39 J.Doerer kick attempt good.

North Carolina 27, Notre Dame 38.

1 plays, 91 yards, 00:17

#39 J.Doerer kickoff 65 yards to the UNC00, Touchback. North Carolina drive starts at 14:27

1-10 UNC25 #7 S.Howell pass intercepted by #2 D.Brown at UNC47 QB hurried by #99 R.Mills #2 D.Brown return 17 yards to the UNC30 X20 (#83 J.Olson) PENALTY UNC UNS: Unsportsmanlike Conduct (#83 J.Olson) 15 yards from UNC30 to UNC15, 1ST DOWN.

1 plays, 0 yards, 00:07

Notre Dame drive starts at 14:20

1-10 UNC15 #3 A.Davis rush for 10 yards gain to the UNC05 (#44 J.Gemmel), out of bounds, 1ST DOWN.

R22

R21

UNC05 #22 L.Diggs rush for 2 yards gain to the UNC03 (#12 T.Fox).

UNC03 #22 L.Diggs rush for 2 yards gain to the UNC01 (#9 C.Kelly). 2-G

UNC01 #23 K.Williams rush for 1 yard loss to the UNC02 (#20 T.Grimes), out of bounds.

UNC02 #39 J.Doerer field goal attempt from 20 yards GOOD, clock 11:52 4-G

North Carolina 27, Notre Dame 41.

5 plays, 13 yards, 02:28

#39 J.Doerer kickoff 65 yards to the UNC00, Touchback.

North Carolina drive starts at 11:52

1-10 UNC25 #7 S.Howell pass complete to #11 J.Downs for 6 yards to the UNC31 (#7 I.Foskey).

#7 I.Foskey injured on the play.

(11:42) Timeout. UNC31 #7 S.Howell rush for 5 yards gain to the UNC36 (#56 H.Cross III), 1ST DOWN.

R21

1-10 UNC36 #7 S.Howell pass complete to #3 A.Green for 7 yards to the UNC43 (#6 C.Lewis), out of bounds.

2-3 UNC43 #19 T.Chandler rush for 3 yards gain to the UNC46 (#99 R.Mills), 1ST DOWN. R22 P23

1-10 UNC46 #7 S.Howell pass complete to #11 J.Downs for 14 yards to the UND40 (#6 C.Lewis), 1ST DOWN.

1-10 UND40 #19 T.Chandler rush for 1 yard gain to the UND39 (#12 J.Botelho).

UND39 #7 S.Howell pass complete to #5 J.Jones for 6 yards to the UND33 (#27 J.Bertrand), out of bounds. 2-9

UND33 #7 S.Howell rush for 5 yards gain to the UND28 (#27 J.Bertrand; #40 D.White), 1ST DOWN. 3-3 1-10 UND28 #7 S.Howell sacked for loss of 3 yards to the UND31 (#40 D.White).

R24

R25

P24

X26

X27

P29

UND31 #7 S.Howell rush for 31 yards gain to the UND00 TOUCHDOWN, clock 07:23, 1ST DOWN. 2-13

UND03 #17 G.Atkins kick attempt good.

North Carolina 34, Notre Dame 41.

10 plays, 75 yards, 04:29

#95 J.Kim kickoff 65 yards to the UND00, Touchback.

Notre Dame drive starts at 07:23

1-10 UND25 #23 K.Williams rush for 2 yards gain to the UND27 (#56 T.Fox).

UND27 #17 J.Coan pass incomplete to #3 A.Davis. 2-8

UND27 #17 J.Coan pass complete to #4 K.Austin for 8 yards to the UND35 (#20 T.Grimes), out of bounds, 1ST DOWN.

P23

1-10 UND35 #23 K.Williams rush for 5 yards gain to the UND40 (#12 T.Fox).

2-5 UND40 #12 T.Buchner pass complete to #87 M.Mayer for 10 yards to the UND50 (#33 C.Gray), out of bounds, 1ST DOWN.

1-10 UND50 (05:22) #23 K.Williams rush for 20 yards gain to the UNC30 (#33 C.Gray), 1ST DOWN. R25

1-10 UNC30 #23 K.Williams rush for 7 yards gain to the UNC23 (#98 K.Hester Jr.) PENALTY UNC Personal Foul (#98 K.Hester Jr.) 15 yards from UNC26 to UNC11, 1ST DOWN.

1-10 UNC11 #22 L.Diggs rush for 1 yard loss to the UNC12 (#2 D.Chapman) PENALTY UND Holding (#87 M.Mayer) 10 yards from

UNC11 to UNC21. NO PLAY.

1-20 UNC21 #22 L.Diggs rush for 6 yards gain to the UNC15 (#98 K.Hester Jr.).

(03:32) Timeout by UNC.

2-14 UNC15 #12 T.Buchner rush for 0 yards to the UNC15 (#9 C.Kelly). (03:27) Timeout by UNC.

3-14 UNC15 #12 T.Buchner pass incomplete to #4 K.Austin PENALTY UNC Pass Interference (#2 D.Chapman) 8 yards from UNC15 to UNC07, 1ST DOWN. NO PLAY. 1-G

UNC07 #23 K.Williams rush for 3 yards loss to the UNC10 (#27 G.Biggers).

UNC10 #23 K.Williams rush for 5 yards gain to the UNC05 (#2 D.Chapman). 2-G (02:27) Timeout by UNC.

UNC05 #23 K.Williams rush for 3 yards gain to the UNC02 (#20 T.Grimes).

(01:40) Timeout by UND.

4-G UNC02 #39 J.Doerer field goal attempt from 21 yards GOOD, clock 01:37

North Carolina 34, Notre Dame 44.

13 plays, 73 yards, 05:46

#39 J.Doerer kickoff 65 yards to the UNC00, Touchback.

North Carolina drive starts at 01:37

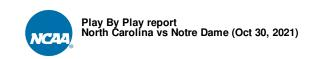
1-10 UNC25 #7 S.Howell pass complete to #18 B.Nesbit for 13 yards to the UNC38 (#10 I.Pryor), 1ST DOWN.	P26
1-10 UNC38 #7 S.Howell rush for 14 yards gain to the UND48 (#10 I.Pryor; #6 C.Lewis), 1ST DOWN.	R27
1-10 UND48 #7 S.Howell pass complete to #11 J.Downs for 12 yards to the UND36 (#10 I.Prvor), 1ST DOWN.	P28

1-10 UND36 #7 S.Howell pass incomplete to #3 A.Green.

2-10 UND36 #19 T.Chandler rush for 2 yards gain to the UND34 (#57 J.Ademilola). 3-8 UND34 #7 S.Howell pass complete to #3 A.Green for 23 yards to the UND11 (#5 C.Hart), 1ST DOWN.

1-10 UND11 #7 S.Howell pass incomplete, Spike.





2-10 UND11 #7 S.Howell sacked for loss of 1 yard to the UND12 (#12 J.Botelho) PENALTY UNC Intentional Grounding (#7 S.Howell).

2-10 UND11 #7 S.Howell sacked for 1033 61 7 3.3.3.3.3.4 (00:06) Timeout by UND.

3-21 UND22 (00:06) #7 S.Howell pass complete to #18 B.Nesbit for 18 yards to the UND04 (#6 C.Lewis).

9 plays, 81 yards, 01:37

		Time		1st Downs			Conve	ersions			
Summary	Score	Poss	R	Р	X	Т	3rd	4td	Rushing	Passing	Penalties
North Carolina	7	06:29	5	4	0	9	2-4	0-0	9-57	8-12-1-99	4-38
Notre Dame	13	08:31	3	2	3	8	1-3	0-0	14-146	2-3-0-18	1-10



4th 07:23 UNC - #7 S.Howell 31 yd rush (#17 G.Atkins kick), 10-75, 04:29

4th 01:37 UND - #39 J.Doerer 21 yd FG, 13-73, 05:46

Date: Oct 30, 2021 Site: Notre Dame, Indiana Stadium: Notre Dame Stadium Attendance: 71018

7-10

FOURTH QUARTER	1								UNC				UND)		
Score									7				13			
FIRST DOWNS									9				8			
RUSHES-YARDS (N	NET)								9-57				14-14	ŀ6		
PASSING YDS (NE	T)								99				18			
Passes Cmp-Att-Int									8-12-1				2-3-0)		
TOTAL OFFENSE F	PLAYS-YA	RDS							21-156				17-16	64		
Fumble Returns-Yar	ds								0-0				0-0			
Punt Returns-Yards									0-0				0-0			
Kickoff Returns-Yard	ds								0-0				0-0			
Interception Returns	-Yards								0-0				1-17	,		
Punts (Number-Avg))								1-35.0				0-0.0)		
Fumbles-Lost									0-0				0-0			
Penalties-Yards									4-38				1-10)		
Possession Time									06:29				08:3	1		
Third-Down Convers	ions								2 of 4				1 of 3	3		
Fourth-Down Conver	rsions								0 of 0				0 of (0		
Red-Zone Scores-Ch	hances								0-1				2-2			
	NORTH CAROLINA								NOTRE DAME							
Rushing	No.	Gain	Loss	Net	TD	Lg	Avg	Rushing	No.	Gain	Loss	Net	TD	Lg	A۱	
Sam Howell	6	55	4	51	1	31	8.5	Kyren Williams	9	130	4	126	1	91	14	
Ty Chandler	3	6	0	6	0	3	2.0	Logan Diggs	3	10	0	10	0	6	3	
								Avery Davis	1	10	0	10	0	10	10	
								Tyler Buchner	1	0	0	0	0	0	0.	
Passing	C-A-	-l	Yds	TD	Lon	g	Sack	Passing	C-A-	I Y	'ds	TD	Long	g	Sacl	
Sam Howell	8-11-	·1	99	0	23		2	Tyler Buchner	1-1-0)	10	0	10		0	
TEAM	0-1-0	0	0	0	0		0	Jack Coan	1-2-0)	8	0	8		0	
Receiving	TAR	No.	Yards	s Y	AC	TD	Long	Receiving	TAR	No.	Yards	s Y/	AC	TD	Lon	
Josh Downs	5	3	32	-	7	0	14	Michael Mayer	1	1	10	3	3	0	10	
Bryson Nesbit	2	2	31	į	5	0	18	Kevin Austin	1	1	8		1	0	8	
Antoine Green	3	2	30	1	3	0	23	Avery Davis	1	0	0	()	0	0	
J.J. Jones	1	1	6	2	2	0	6	·								
Punting	No.	Yds	Avg	Loi	ng	In20	ТВ	Punting	No.	Yds	Avg	Loi	ng	In20	Т	
Sam Howell	1	35	35.0	35		1	0									
Punt Returns	No.		Yards		TD		Long	Punt Returns	No.		Yards		TD	L	.ong	
Kick Returns	No.		Yards		TD		Long	Kick Returns	No.		Yards		TD		.ong	
Tackles	UA-A		Total		Sacks		TFL	Tackles	UA-	A	A Total		Sacks		s TFL	
Tony Grimes	3-0		3		0.0		1.0	Clarence Lewis	3-1		4		0.0		0.0	
Cam'Ron Kelly	2-0		2		0.0		0.0	Isaiah Pryor	2-1		3		0.0		0.0	
Cedric Gray	2-0		2		0.0		0.0	Drew White	1-1		2		1.0		1.0	
omon Fox 2-0		2	0.0			0.0	JD Bertrand	1-1		2		0.0		0.0		
Qtr Time Scoring			_								_				۷-	
4th 14:27 UND -#		ms Q1	vd rueh (#30 I F)nerer	kick)	1-91 00-	7							0-	
4th 11:52 UND - #			•			κιοκ <i>)</i> ,	1 51, 00.								0-	
-ui 11.52 UND -#		•	1 FG, 5-1	•			75 04 00								0-	

