

NOTRE DAME

Fighting Irish Media

Matt Paras • mparas1@nd.edu

401-215-5656 (cell)

GAMES NO. 7-9

#3 NOTRE DAME (5-1) VS. ILLINOIS (2-4), MICHIGAN ST. (3-4) & MINNESOTA (3-7)

	SERIES AT-A-GLANCE													
Date	te Time Opponent Location Probable Starters													
Mar. 4	4 p.m. ET	vs. Illinois	US Bank Stadium	LHP Aidan Tyrell (2-0, 0.00 ERA) vs. LHP Cole Kirschsieper (1-0, 2.08 ERA)	BTN+									
Mar. 5	Noon ET	vs. Michigan State	US Bank Stadium	LHP John Michael Bertrand (2-0, 0.69 ERA) vs. RHP Zach Iverson (0-1, 5.62 ERA)	BTN+									
Mar. 6	7 p.m. ET	at Minnesota	US Bank Stadium	RHP Austin Temple (1-0, 1.80 ERA) vs. RHP J.P. Massey (0-0, 4.82 ERA)	BTN+									

	BY THE NUMBERS
.758	The Irish are 50-16 (.758) since the start of the 2020 season. That winning percentage ranks fourth in the NCAA over the past two seasons.
1	The Irish lead the NCAA with 1.17 triples per game in 2022. They have hit seven triples in six games so far this season.
7	Notre Dame is seventh nationally and second in the ACC in strikeouts per nine innings with 13.0. The staff has struck out 10 or more batters in five of the six games this year.
8	The Irish are eighth in the country in scoring with 11.8 runs per game. They have scored over 15 runs in three of their six games this season.
9	The Irish rank ninth in the nation in team ERA with 1.69 through six games this season. They are one of two ACC teams to be in the Top-10 nationally in scoring and ERA.
11	Graduate student John Michael Bertrand set a career high with 11 strikeouts in the 16-2 win over Monmouth. It was the most strikeouts by an Irish pitcher in a game since Cameron Junker tallied 11 against Canisius in 2019.
15	In the 20-2 win over Marist, 15 different Irish players recorded a hit. It is the most players with a hit in a game for the Irish over the past 16 years. The previous record was 13 against Georgetown in 2008.
20	The Irish totaled 20 runs in their win Friday over Marist. It was the most runs in a regular season game since March 20, 2008, when they scored 25 against Georgetown.
41	The Irish outscored their opponents 45-4 over the weekend in Greenville for a +41 run differential. It was the highest run differential in a three game span since the South Bend Regional when the Irish outscored their opponents 50-5 (+45).
44	After reaching base safely in all three games in Greenville, graduate student outfielder Ryan Cole improved his reached base streak to 44 games dating back to last season.
56	Outfielder Spencer Myers has 56 steals in his Irish career and ranks eighth all-time in program history for most career steals. He trails AJ Pollock by four for seventh place in program history.

ACC

Irish Head North for Cambria College Classic

- Notre Dame travels north to kick off the spring break road trip as it heads to Minneapolis for the Cambria College Classic.
- The Irish will face off with three Big 10 teams in Illinois, Michigan State and Minnesota at US Bank Arena, home to the Minnesota Vikings.
- Notre Dame will face Illinois to start the weekend for the 64th time in program history and the first time since the 2015 Champaign Regional.
- Illinois leads the all-time series 38-25 and they defeated the Irish 3-0 in the most recent matchup in 2015.
- This season, the Illini are 2-4 on the year and are coming off a 1-2 in Conway, SC after splitting with Middle Tennessee State and dropping a game to Coastal Carolina.
- Next up will be the first of three matchups this season between the Irish and the Spartans.
- Michigan State leads the all-time series 80-57 as the teams will meet for the 138th time on Saturday.
- The Spartans are 3-4 this season and are coming off a weekend where they got swept on the road by Abilene Christian.
- The Irish will close the weekend with the host Minnesota and the two teams will meet for the 43rd time in program history.
- The Irish lead the series 23-19 between the two teams and they will meet for the first time since 2006.
- Minnesota is 3-7 on the season and went 2-3 over the past week. They defeated Northeastern but lost twice to Indiana State in Fort Myers, Fla. over the weekend while defeating St. Thomas but falling to South Dakota State in the midweek matchups.

Irish Shutout Monmouth to Sweep Doubleheader

- In their final game in Greenville, the Irish pitching staff put together their best performance of the season in the 9-0 win to sweep the double header.
- Graduate student Austin Temple got the Irish started with five scoreless innings and just two hits allowed. He struck out five after setting a career high last week against Delaware.
- Up next was fellow graduate student Ryan McLinskey, who pitched 1.2 innings with one hit allowed and four of his five outs came via the strikeout.
- Senior Alex Rao came in next for his first appearance of the season and he did
 not allow a walk or a hit in 1.1 innings pitched, striking out three of the four







AT A GLANCE

2022	ACC STAN	DINGS
Atlantic	Overall	ACC
Wake Forest	9-0	0-0
Clemson	8-0	0-0
NC State	8-1	0-0
Notre Dame	5-1	0-0
Florida State	5-3	0-0
Louisville	5-3	0-0
Boston College	2-4	0-0
Coastal	0verall	ACC
Virginia	8-0	0-0
Virginia Tech	7-0	0-0
Georgia Tech	8-1	0-0
North Carolina	8-1	0-0
Miami	7-1	0-0
Pitt	5-3	0-0
Duke	4-4	0-0

					_	
11671	9 8	1 174	- 1	FP		
IRI	JII.	IN		4	OLI	-

INTOIT IN THE TOLLS													
	BA	BW	СР	СВ	D1	PG							
Preseason	4	9	11	10	13	5							
Feb. 22	2	13		6	13	6							
Mar. 1	3	13	12	9	12	6							
Mar. 8													
Mar. 15													
Mar. 22													
Mar. 29													
Apr. 5													
Apr. 12													
Apr. 19													
Apr. 26													
May 3													
May 10													
May 17													
May 24													
May 31													
Final													

BA: Baseball America; BW: National Collegiate Baseball Writer's Association; CP: USA Today Coaches Poll; CB: Collegiate Baseball Newspaper; D1: D1Baseball.com; PG: Perfect Game

- batters he faced.
- Moving over from third base, junior Jack
 Brannigan closed the deal in the ninth. He struck
 out the side to end the game and give the staff 15
 total strikeouts, the highest in a game this season.
- At the plate, Zack Prajzner and Danny Neri led the way with 3 RBI each. Neri set a career high with the three runs batted in.
- The 4-5-6 spots in the lineup of Carter Putz,
 Brannigan and TJ Williams each had a team-high
 two runs scored.

Bats Stay Hot in 16-2 Victory over Monmouth

- The Irish continued the torrid stretch at the plate in the 16-2 win over Monmouth in the first game of the double header.
- Both teams were scoreless through the first three innings until the Irish scored in the fourth and then scored in each of the last four innings they were at bat.
- A day after going 3-for-3 against Marist, Cole one-upped himself and went 4-for-4 against the Hawks with four RBI and three runs.
- Cole broke the game open in the sixth with his first career grand slam to extend the Irish lead to 8-0 at the time.
- He was the first Notre Dame player to hit a grand slam since Alex Brait last season in the opening series of the season against Wake Forest.
- Carter Putz also went yard in the game, his first of the season, in the fifth inning.
- On the mound, John Michael Bertrand was superb for the second-straight start.
- He tossed seven innings and allowed just one earned run and one walk while striking out a career-high 11 batters.
- It was the most strikeouts in a single game by an Irish player since Cameron Junker tallied 11 against Canisius in 2019.
- Following Bertrand on the mound was freshman Radek Birkholz, who made his collegiate debut against the Hawks.
- He pitched the final two innings without allowing a hit and struck out three batters to close the game.

Offense Explodes in 20-2 Win over Marist

- The Irish offense did not slow down in the second week of the season as they defeated Marist 20-2 on February 25 in Greenville.
- The Irish put up eight runs in the opening frame and never looked back as they scored the most runs in a regular season game since 2008.
- A number of Irish hitters got opportunities at the plate as 15 different players recorded a hit in the win
- It was the most batters to get a hit in a game for

- the Irish over the last 16 seasons. The previous record was 13 against Georgetown in 2008.
- Ryan Cole led the Irish at the plate after going 3-for-3 with two runs and an RBI. DM Jefferson had a team-high 3 RBI in the win.
- On the mound, Aidan Tyrell improved to 2-0 after seven scoreless innings allowing just three hits, one walk and struck out five.
- Tyrell has not allowed a run in his 11.0 innings this season.
- Sammy Cooper made his collegiate debut out of the bullpen, tossing the final two innings, to close out the win.

Among the Nation's Best

- Since the start of the 2020 season, the Irish have been one of the most consistent teams over the past three seasons.
- Notre Dame is 50-16, good for a .758 winning percentage over that period.
- That ranks fourth overall in the NCAA, trailing only Tennessee, Texas and Arkansas.

School	Record Since	
	2020	Win Pct.
Tennessee	73-20	.785
Texas	73-20	.785
Arkansas	66-20	.767
NOTRE DAME	50-16	.758
Old Dominion	62-21	.747
Ole Miss	69-24	.742
Texas Tech	61-22	.735
Vanderbilt	68-25	.731
Arizona	63-24	.724
San Diego	49-19	.721

 Among ACC teams, the Irish have the best winning percentage over the past three seasons.

School	Record Since 2020	Win Pct.
NOTRE DAME	50-16	.758
NC State	59-23	.720
Miami	52-26	.667
Virginia	58-31	.652
Duke	49-30	.620

Bats Power Irish to Season-Opening Win over Manhattan

- Notre Dame opened the 2022 season with a bang in the 17-2 win over Manhattan.
- It was the most runs scored in a season opener for the Irish since 2005 when they scored 18 against Florida A&M.
- The Irish tallied three triples in the game, including two in the first inning. It was the first time since April 3, 2016 against Wake Forest that

AT A GLANCE

2022 The Record When	•
Home	
Away	1-0
Neutral	
vs. teams ranked in top 25	0-0
vs. teams ranked in top 10	0-0
vs. teams ranked in top 5	0-0
vs. unranked opponents	
Both teams are ranked	0-0
Neither team is ranked	0-0
ND is ranked higher	5-1
Opponent is ranked higher	0-0
In February	5-1
In March	0-0
In April	0-0
In May	0-0
In June	0-0
Day Games	3-1
Night Games	2-0
Decided by one run	0-1
Decided by two runs or more	5-0
Scoring first	4-1
Opponent scores first	1-0
Leading after six innings	5-0
Leading after seven innings	5-0
Leading after eight innings	5-0
In extra innings	
Scoring 0-2 runs	0-0
Scoring 3-5 runs	1-1
Scoring 6-9 runs	1-0
Scoring 10+ runs	3-0
Allowing 0-2 runs	4-0
Allowing 3-5 runs	
Allowing 6-9 runs	0-0
Allowing 10+ runs	0-0
Coming off a loss	1-0
vs. Atlantic Coast Conference	0-0
vs. non-conference opponent	5-1
In game one of a three-game series	
In game two of a three-game series	
In game three of a three-game series.	
In rubher matches	0-0

the Irish had three triples in the same game.

- Brooks Coetzee III recorded his first multi-home run game in the win and set a career high with four hits.
- Coetzee III and Jack Brannigan both recorded 4
 RBI in the win, the first time two players had 4
 or more RBI in the same game since June 5, 2021
 against UConn when Niko Kavadas tallied 8 and
 Ryan Cole had 6.
- The Irish totaled 19 hits in the win, the most since the UConn game when they had 21 during the South Bend Super Regional.
- LHP Aidan Tyrell got the win and tied a career high with six strikeouts. It was the second-straight start dating back to last season that Tyrell totaled six punchouts.
- Six different players made their Irish debuts in the win including DM Jefferson, Joey Spence, Jack Penney, Brady Gumpf, Nick DeMarco and Gerry Peacock.

Bertrand, McLinskey Too Much for Stetson

- In front of a sellout crowd in the second game of the Hatter Classic, the pitching duo of John Michael Bertrand and Ryan McLinskey shut down the hosts Stetson in the 5-3 Irish win.
- Bertrand picked up right where he left off in 2021 with a quality start to open the season.
- He pitched six innings without allowing an earned run and did not walk anybody.
- Bertrand struck out eight batters, one shy of his career high.
- David LaManna led the Irish at the plate with two hits and two RBI. His two-RBI single in the fourth inning extended the Irish lead.
- Following Bertrand on the mound, graduate transfer Ryan McLinskey made his Irish debut in the seventh inning.
- He pitched the final three innings without allowing an earned run or a walk and struckout six to earn the save.
- The Irish did not walk a batter in the win, the second-straight season the Irish had a game without allowing a walk.

Road Warriors

- The Irish have been known to be a tough out under head coach Link Jarrett.
- Notre Dame is a combined 26-7 on the road and have won every regular season road series since Jarrett came to South Bend in 2020.
- In Jarrett's tenure, the Irish have won all seven ACC road series, while also winning non-conference road series against UAB and Presbyterian in the 2020 season.
- The Irish have won seven-straight ACC road series over the past two seasons to set a program record

- since joining the ACC in 2014.
- It is just the second time in program history that Notre Dame has won seven-straight conference road series.
- The streak ties the mark set by the 1991-93 squads that won seven-consecutive conference series while in the Mid-Western Collegiate Conference.

2022 Team Captains

- Jared Miller, Carter Putz, David LaManna, Aidan Tyrell and John Michael Bertrand were voted captains by their teammates for the upcoming season.
- Miller is a graduate student and is a two-time team captain after being voted a captain ahead of the 2021 season. He played in 138 games heading into the season in his Irish career. Miller set career highs in 2021 in batting average (.257), home runs (4) and RBI (24).
- Putz is a senior that has played in 110 games in his career heading into the season. He played and started all 47 games last season and tied for the team lead with 57 hits and was second on the team in batting average (.305). He earned second team All-ACC accolades after the regular season and was one of six Irish named to the South Bend Regional All-Tournament Team.
- LaManna is a graduate student who has played in 149 games heading into the season. In 2021, he played in 44 games, made 39 starts and set careerbest marks with five home runs, 29 RBI and 21 runs scored. LaManna also finished with a career-best fielding percentage of .997 after committing just two errors in 329 chances.
- Tyrell is a senior who has played in 31 games and made nine starts heading into the season. He finished the 2021 season with career-best numbers across the board in ERA (2.70), wins (5), innings pitched (60.0) and strikeouts (43). His two best starts came in the postseason when he set a career high with 8.0 innings pitched in the regionalclinching win over Central Michigan. Then, he tied a career high with six strikeouts to extend the Irish season in the 9-1 win over Mississippi State.
- Bertrand is a graduate student who has played in 50 career games and made 38 starts heading into the season. He set career-highs in innings pitched (92.2), strikeouts (68) and wins (8) during the 2021 campaign. He led the Irish in all three categories and was named first team All-ACC. Heading into this season, Bertrand was named a third team All-American by Perfect Game and NCBWA.

Lethal Lineup is Back for 2022

 Coming off the most successful season in almost 20 years, a strong portion of the 2021 starting lineup returns for the Irish.

AT A GLANCE

- Notre Dame returned eight of the nine every day starters from the 2021 lineup.
- That group accounted for 358 games started (84.6%) out of 423 from 2021.
- Notre Dame also returned four players that started all 47 games last season (Spencer Myers, Zack Prajzner, Jack Brannigan and Carter Putz).
- The production returning from that group included 85.5% of runs scored (284/332), 86.9% of hits (392/451), 75.3% of runs batted in (232/308) and 65.2% of home runs hit (43/66) from the 2021 season.
- Each of the eight returning starters hit at least four home runs in 2021 and five of those eight had six or more.
- Ryan Cole led the returners with a career-high nine home runs from 2021. Heading into the 2021 season, Cole had not hit a home run in his career.
- Spencer Myers and Carter Putz both had a teamhigh 57 hits in 2021.
- Myers was the leading stolen base returner after swiping 15 bags last season.

Weekend Rotation Returns

- Much like the lineup, the Irish returned all three starting pitchers from the weekend rotation in 2021.
- LHP John Michael Bertrand, LHP Aidan Tyrell and LHP Will Mercer returned 209.1 innings pitched from last season, 17 combined wins and four saves.
- Bertrand led the way for the Irish in 2021 with a team-high 92.2 innings pitched, eight wins and 68 strikeouts to just 22 walks.
- He was named First Team All-ACC following the regular season after he threw the most innings by an Irish pitcher since 2013.
- Bertrand threw a complete-game shutout in the postseason opener against Central Michigan, the first Irish complete game shutout in the postseason since the 2000 season. Bertrand had three complete games during the 2021 season.
- Heading into 2022, Bertrand was named a Third Team Preseason All-American by Perfect Game and the NCBWA.
- Tyrell tossed the best game of his Irish career in his final start of 2021. He threw 7.1 innings and allowed just one run to keep Notre Dame's season alive in the 9-1 win over Mississippi State in the Starkville Super Regional. He tied a career high with six strikeouts in the win.
- The week prior in the South Bend Regional, he set a career high with 8.0 innings pitched in the 14-2 regional-clinching win over Central Michigan.
- Mercer also had one his best starts of his Irish career in the postseason. He set a career high 7.0 innings pitched in the 26-3 win over UConn in the

South Bend Regional.

Transfer Arms Add Wealth of Experience

- Similar to the 2021 season, the Irish bring in a strong stable of graduate transfer pitchers with a wealth of Division I experience.
- The trio of RHP Austin Temple, LHP Matt Lazzaro and RHP Ryan McLinskey combined threw 412.0 innings pitched in collegiate baseball before coming to the Irish.
- Temple began his career at Jacksonville. He threw 132.2 career innings with an 8-7 record with 124 strikeouts to 76 walks in four years with the Dolphins. He was named to the 2021 Preseason ASUN team before missing much of the season due to injury.
- Lazzaro played at Houston last season and beginning his collegiate career with John Michael Bertrand at Furman. He totaled 151.0 innings pitched prior to Notre Dame, four wins and a save to go with 114 strikeouts and 50 walks.
- McLinskey began his collegiate career at Seton Hall. He threw 128.1 career innings with a 7-5 record and one save with 142 strikeouts and 57 walks prior to Notre Dame. He was the Pirates Friday starter last season and ranked sixth in the BIG EAST with a 2.81 ERA.

Season to Remember in 2021

- In Link Jarrett's first full season at the helm of the Irish, they had their most successful season in almost 20 years.
- The Irish scored 19 runs in the series-sweeping win over North Carolina on May 2. It was the most runs they have scored in a conference game since joining the league in 2014.
- Notre Dame claimed its first ACC regular season title since joining the league and first regular season title since 2006.
- The Irish won 25 conference games in 2021 to tie the program record for most conference wins in a single season with the 1990 squad that won 25 games in the Mid-Western Collegiate Conference.
- They hosted a regional at Frank Eck Stadium for the first time since 2004 and won a regional for the first time since 2002.
- In the South Bend Regional, the Irish set a postseason record with 26 runs scored against UConn. It beat the previous postseason record of 25 runs against South Alabama in 2002.
- Niko Kavadas broke the program record for most home runs in a single season during the regional.
 He finished the season with 22 home runs, surpassing Frank Jacobs record of 20 from 1991.
- The Irish finished the season with a 34-13 (.723) record, their highest winning percentage in a single season since 2004 (.810).

2021 MLB Draft

- Two of the main cogs of the successful 2021 Irish baseball team heard their names called in the 2021 MLB Draft
- RHP Tanner Kohlhepp was selected by the Detroit Tigers in the fifth round of the draft with the 135th overall pick.
- Kohlhepp was the highest drafted pitcher for the Irish since Peter Solomon was selected in the fourth round by the Astros in 2017.
- Kohlhepp led the Irish in appearances with 23 while finishing second in wins (7), innings pitched (61.1) and strikeouts (65).
- He earned third team All-American honors from D1Baseball following the season, the second year in a row an Irish pitcher earned All-American honors
- Slugger Niko Kavadas was selected by the Boston Red Sox in the 11th round with the 316th overall pick.
- Kavadas set the program record for most home runs in a single season with 22 in 2021.
- Kavadas finished the year with a .767 slugging percentage, which ranks second all-time in program history for a single season. Niko is also tied for second all-time for home runs in a career with 46.
- After the season, Kavadas was named a First Team All-American by D1Baseball, Baseball America and Perfect Game.
- He was the first Irish player to earn multiple first team honors in the same season since Steve Stanley in 2002.

			20)22 R(JOL	ĽΠ		
No.	Name	Pronunciation	CI.	Pos.	Ht.	Wt.	B/T	Hometown/Previous School
1	Ryan Cole		Gr.	0F	6-0	175	R/R	San Ramon, CA/De La Salle
2	Spencer Myers		Gr.	OF	5-11	170	S/R	Tampa, FL/Berkeley Prep
3	David LaManna	la-MAHN-ah	Gr.	C	5-10	176	R/R	Saddle River, NJ/Bergen Catholic
4	Carter Putz	Like "Klutz"	Sr.	INF	6-0	210	R/R	Belton, MO/Bishop Miege
6	TJ Williams		So.	OF	5-11	185	R/L	Germantown, MD/Georgetown Prep
7	Jack Zyska	ZIS-ka	Sr.	OF	5-11	180	R/R	Berkeley Heights, NJ/Seton Hall Prep
8	Danny Neri	knee-RYE	So.	C	6-1	195	L/R	Macclenny, FL/ Bishop John J. Snyder
9	Jack Brannigan		Jr.	INF/RHP	6-1	190	R/R	Orland Park, IL/Marist
11	Jack Penney		Fr.	INF	6-0	185	L/R	Wakefield, MA/Phillips Academy
12	Connor Hincks	Hinks	So.	INF	6-2	180	L/R	Western Springs, IL/Benet Academy/Virginia
13	Joey Spence		Fr.	С	6-0	195	L/R	West Bend, WI/West Bend East
14	Zack Prajzner	PRIZE-ner	Sr.	INF	6-0	200	R/R	Carlsbad, CA/San Marcos
15	Brock Murtha		So.	INF	6-0	185	R/R	West Sayville, NY/Sayville
16	Jared Miller		Gr.	INF	6-0	188	S/R	Marietta, GA/Pope
17	Aidan Tyrell		Sr.	LHP	6-0	165	L/L	Joliet, IL/Joliet Catholic Academy
18	Nick Juaire	joo-AIR	RS-So.	C/OF	5-8	180	S/R	Farmington, MN/Iowa Western JC (TCU)
19	Casey Kmet	kuh-MET	Jr.	INF	5-10	210	R/R	Arlington Heights, IL/St. Viator
20	Nick DeMarco		Fr.	INF/RHP	5-11	185	R/R	St. Charles, IL/St. Charles North
21	Brady Gumpf	Gump	So.	0F	6-1	195	R/R	South Bend, IN/St. Joseph
23	Austin Temple		Gr.	RHP	6-4	180	R/R	Palm City, FL/Martin County/Jacksonville
24	Jack Findlay	Find-LAY	Fr.	LHP	6-3	200	L/L	Ledgewood, NJ/Roxbury
25	Ryan Lynch		So.	LHP	6-2	200	R/L	Granger, IN/Penn
26	Roman Kimball	kim-BALL	Fr.	RHP	5-11	170	R/R	New Hartford, NY/P27 Academy
27	Gerry Peacock		Jr.	RHP	6-3	200	R/R	Williamstown, NJ/St. Augustine Prep.
28	John Michael Bertrand		Gr.	LHP	6-3	205	L/L	Alpharetta, GA/Furman
29	Liam Simon		Jr.	RHP	6-4	220	R/R	Freehold, NJ/Freehold Twp
30	DM Jefferson		Fr.	0F	6-0	200	L/R	Bethesda, MD/St. Johns College
31	Caden Aoki	ay-OH-kee	Fr.	RHP	6-0	180	R/R	Huntington Beach, CA/Huntington Beach
32	Matt Bedford	<u> </u>	So.	RHP	6-1	200	R/R	Staten Island, NY/St. Peter's Boys HS
33	Radek Birkholz	RAH-dik	Fr.	RHP	6-0	200	R/R	Highlands Ranch, CO/Valor Christian
36	Zach Kempe	Kemp	Fr.	RHP	6-1	185	R/R	St. Charles, IL/St. Charles North
37	Matt Lazzaro	La-ZAR-row	Gr.	LHP	6-0	194	R/L	Marietta, GA/Lassiter/Furman/Houston
40	Aidan Krupp		Fr.	RHP	6-3	220	R/R	River Forest, IL/ Oak Park & River Forest
41	Jackson Dennies	DEN-eez	So.	RHP	6-4	240	R/R	River Ridge, LA/Archbishop Rummel
42	Brooks Coetzee III	COAT-zee	Sr.	OF	6-1	210	R/R	Mahomet, IL/Mahomet-Seymour
43	Will Mercer		Sr.	LHP	6-1	195	L/L	Houston, TX/Strake Jesuit Prep
45	Alex Rao	RAY-oh	Sr.	RHP	6-4	230	R/R	Hope Sound, FL/Oxbridge Academy
47	Tony Lindwedel	LIND-wed-uhl	So.	С	5-11	185	R/R	St. Louis, MO/St. Louis University HS
49	Ricky Reeth		Fr.	RHP	6-2	190	L/R	Windermere, FL/West Orange
50	Sammy Cooper		So.	RHP	5-11	190	R/R	Lees Summit, MO/Lees Summit West
50	Janniny Cooper		Ju.	IIII	2 11	170	R/R	Lees Julillilly MO/ Lees Julillill Mest

Head Coach - 5 Link Jarret (Florida State '94)
Assistant Coach - 24 Rich Wallace (UCF '03)
Assistant Coach - 34 Chuck Ristano (Sacred Heart '04)
Assistant Coach - 10 Brad Vanderglas (Northern Kentucky '13)

2022 SCHEDULE

			5-1 Overall 0-0 Ho	me 1-0 Away 4-1 Neutral	0-0 ACC	
Date	Time	Opponent	Location	TV	Results	Decision Attendance
Feb. 18	7 p.m.	Manhattan	DeLand, FL		W, 17-2	W: Tyrell (1-0) 671
Feb. 19	4 p.m.	Stetson	DeLand, FL		W, 5-3	W: Bertrand (1-0) 1,424
	•		,		,	SV: McLinskey (1)
Feb. 20	9 a.m.	Delaware	DeLand, FL		L, 4-5	L: Aoki (0-1) 650
Feb. 25	4 p.m.	Marist	Greenville, SC		W, 20-2	W: Tyrell (2-0) 944
Feb. 26	2 p.m.	Monmouth	Greenville, SC		W, 16-2	W: Bertrand (2-0) 950
Feb. 26	6 p.m.	Monmouth	Greenville, SC		W, 9-0	W: Temple (1-0) 1366
Mar. 4	4 p.m.	Illinois	Minneapolis, MN	BTN+	·	
Mar. 5	Noon	Michigan State	Minneapolis, MN	BTN+		
Mar. 6	7 p.m.	Minnesota	Minneapolis, MN	BTN+		
Mar. 8	4 p.m.	Elon	Elon, NĊ	FloBaseball		
Mar. 11	6 p.m.	NC State*	Raleigh, NC	ACC Network		
Mar. 12	2 p.m.	NC State*	Raleigh, NC	ACCNX		
Mar. 13	1 p.m.	NC State*	Raleigh, NC	ACCNX		
Mar. 15		Valpo	South Bend, IN	ACCNX		
Mar. 18	7 p.m.	Louisville*	Louisville, KY	ACC Network		
Mar. 19	1 p.m.	Louisville*	Louisville, KY	ACCNX		
Mar. 20	1 p.m.	Louisville*	Louisville, KY	ACCNX		
Mar. 22		Northwestern	South Bend, IN	ACC Network		
Mar. 25		Virginia Tech*	South Bend, IN	ACCNX		
Mar. 26		Virginia Tech*	South Bend, IN	ACCNX		
Mar. 27		Virginia Tech*	South Bend, IN	ESPN2		
Mar. 29	5 p.m.	Northern Illinois	South Bend, IN	ACCNX		
Apr. 1	7 p.m.	Florida State*	Tallahassee, FL	ACCNX		
Apr. 2	2 p.m.	Florida State*	Tallahassee, FL	ACCNX		
Apr. 3	1 p.m.	Florida State*	Tallahassee, FL	ACCNX		
Apr. 5	5 p.m.	Butler	South Bend, IN	ACCNX		
Apr. 8	5 p.m.	Clemson*	South Bend, IN	ACCNX		
Apr. 9	2 p.m.	Clemson*	South Bend, IN	ACCNX		
		Clemson*	South Bend, IN	ACCNX		
	6:30 p.m.	Michigan	South Bend, IN	ACCNX		
Apr. 14	6 p.m.	Duke*	Durham, NC	ACCNX		
Apr. 15	6 p.m.	Duke*	Durham, NC	ACCNX		
Apr. 16	1 p.m.	Duke*	Durham, NC	ACCNX		
Apr. 19	5 p.m.	Valpo	South Bend, IN	ACCNX		
Apr. 20	5 p.m.	Purdue Fort Wayne	South Bend, IN	ACCNX		
Apr. 22	5 p.m.	Wake Forest*	South Bend, IN	ACCNX		
Apr. 23		Wake Forest*	South Bend, IN	ACCNX		
Apr. 24	1 p.m.	Wake Forest*	South Bend, IN	ACCNX		
Apr. 26	6:35 p.m.	Michigan State	Detroit, MI			
Apr. 29	5 p.m.	Boston College*	South Bend, IN	ACCNX		
Apr. 30	1 p.m.	Boston College*	South Bend, IN	ACC Network		
May 1	1 p.m.	Boston College*	South Bend, IN	ACCNX		
May 6	5 p.m.	William & Mary	Williamsburg, VA			
May 7	1 p.m.	William & Mary	Williamsburg, VA			
May 7	5 p.m.	William & Mary	Williamsburg, VA			
May 10	6 p.m.	Michigan State	South Bend, IN	ACC Network		
May 13		Pitt*	South Bend, IN	ACCNX		
May 14		Pitt*	South Bend, IN	ACC Network		
May 15		Pitt*	South Bend, IN	ACC Network		
May 17	4 p.m.	Northwestern	Evanston, IL			
May 19	7 p.m.	Miami*	Coral Gables, FL	ACCNX		
May 20	7 p.m.	Miami*	Coral Gables, FL	ACCNX		
May 21	1 p.m.	Miami*	Coral Gables, FL	ACCNX		
May 23-28		ACC Championships	Charlotte, NC			
Jun. 3-5	TBA	NCAA Regionals	TBA			
Jun. 10-12		NCAA Super Regionals	TBA			
Jun. 16-27	IBA	College World Series	Omaha, NE			

*Conference Game

All games are listed in Eastern Time

Home Games in Bold (Frank Eck Stadium)

2022 OVERALL STATISTICS



2022 Notre Dame Baseball Overall Statistics for Notre Dame (as of Feb 27, 2022) (All games Sorted by Batting avg)



Record: 5-1 Home: 0-0 Away: 1-0 Neutral: 4-1 ACC: 0-0

Player	avg	gp-gs	ab	r	h	2b	3b	hr	rbi	tb	slg%	bb	hp	so	gdp	ob%	sf	sh	sb-att	ро	а	е	fld%
3 David LaManna	.538	4-4	13	4	7	0	0	0	2	7	.538	0	0	1	0	.538	0	0	1-1	31	8	0	1.000
1 Ryan Cole	.500	6-6	20	9	10	1	0	1	6	14	.700	2	2	3	0	.583	0	0	5-5	3	0	0	1.000
6 TJ Williams	.455	4-1	11	4	5	0	1	0	4	7	.636	0	0	3	0	.455	0	1	0-0	4	0	0	1.000
16 Jared Miller	.412	6-6	17	6	7	0	0	0	3	7	.412	6	1	3	0	.560	1	0	1-2	16	14	0	1.000
4 Carter Putz	.364	6-6	22	10	8	0	2	1	8	15	.682	2	0	5	0	.400	1	0	0-0	44	3	0	1.000
14 Zack Prajzner	.316	6-6	19	7	6	1	0	0	5	7	.368	2	1	2	0	.391	1	0	1-1	7	10	0	1.000
42 Brooks Coetzee	.304	6-6	23	4	7	1	0	2	4	14	.609	3	0	6	0	.385	0	0	0-1	3	1	0	1.000
9 Jack Brannigan	.300	6-6	20	7	6	3	1	0	6	11	.550	2	1	4	0	.391	0	0	3-3	0	10	1	.909
30 DM Jefferson	.227	5-5	22	3	5	0	0	0	7	5	.227	1	0	3	0	.261	0	0	0-0	0	0	0	.000
2 Spencer Myers	.143	6-6	21	4	3	0	1	0	1	5	.238	2	0	2	0	.217	0	1	0-0	4	0	0	1.000
8 Danny Neri	.143	4-2	7	1	1	0	1	0	4	3	.429	0	1	2	0	.222	1	0	0-0	32	6	0	1.000
18 Nick Juaire	1.000	2-0	3	1	3	0	0	0	2	3	1.000	1	0	0	0	1.000	0	0	0-0	0	0	0	.000
47 Tony Lindwedel	1.000	2-0	1	3	1	0	0	0	0	1	1.000	1	0	0	0	1.000	0	0	0-0	4	0	0	1.000
7 Jack Zyska	.500	3-0	6	3	3	1	0	2	3	10	1.667	0	0	2	0	.500	0	0	0-0	0	0	0	.000
11 Jack Penney	.500	4-0	4	2	2	1	1	0	3	5	1.250	2	0	1	0	.571	1	0	0-0	0	0	0	.000
13 Joey Spence	.500	3-0	4	1	2	2	0	0	2	4	1.000	1	0	1	0	.600	0	0	0-0	7	1	0	1.000
19 Casey Kmet	.250	3-0	4	0	1	1	0	0	1	2	.500	0	0	1	0	.250	0	0	0-0	0	2	1	.667
20 Nick DeMarco	.250	3-0	4	1	1	0	0	0	0	1	.250	0	0	0	0	.250	0	0	0-0	1	2	0	1.000
21 Brady Gumpf	.000	3-0	3	1	0	0	0	0	1	0	.000	0	0	1	0	.000	0	0	0-0	0	0	0	.000
Totals	.348	6	224	71	78	11	7	6	62	121	.540	25	6	40	0	.419	5	2	11-13	160	68	2	.991
Opponents	.176	6	182	14	32	3	0	2	11	41	.225	21	2	77	6	.268	0	0	2-4	150	68	15	.936

LOB - Team (41), Opp (31). DPs turned - Team (6), Opp (1). Picked off - S Myers 1, J Brannigan 1.

(All games Sorted by Earned run avg)

Player	era	w-l	app g	s (g	sho	sv	ip	h	r	er	bb	so	2b	3b	hr	b/avg	wp	hp	bk :	sfa	sha
17 Aidan Tyrell	0.00	2-0	2 2	2	0	0/0	0	11.0	6	0	0	3	11	0	0	0	.167	0	0	0	0	0
28 John M Bertrand	0.69	2-0	2 2	2	0	0/0	0	13.0	8	3	1	1	19	1	0	0	.182	1	0	0	0	0
23 Austin Temple	1.80	1-0	2 2	2	0	0/1	0	10.0	7	2	2	3	14	0	0	0	.206	0	0	0	0	0
52 Ryan McLinskey	0.00	0-0	2 ()	0	0/1	1	4.2	4	2	0	2	10	1	0	0	.211	0	0	0	0	0
29 Liam Simon	0.00	0-0	1 ()	0	0/0	0	3.0	0	0	0	2	5	0	0	0	.000	0	1	0	0	0
33 Radek Birkholz	0.00	0-0	1 ()	0	0/0	0	2.0	0	0	0	2	3	0	0	0	.000	0	0	0	0	0
45 Alex Rao	0.00	0-0	1 ()	0	0/1	0	1.1	0	0	0	0	3	0	0	0	.000	0	0	0	0	0
9 Jack Brannigan	0.00	0-0	1 ()	0	0/1	0	1.0	0	0	0	0	3	0	0	0	.000	0	0	0	0	0
41 Jackson Dennies	0.00	0-0	1 ()	0	0/0	0	1.0	0	0	0	0	1	0	0	0	.000	0	0	0	0	0
31 Caden Aoki	2.70	0-1	1 ()	0	0/0	0	3.1	2	1	1	1	3	0	0	1	.167	0	0	0	0	0
50 Sammy Cooper	9.00	0-0	1 ()	0	0/0	0	2.0	3	2	2	2	3	0	0	1	.300	0	0	0	0	0
27 Gerry Peacock	18.00	0-0	1 ()	0	0/0	0	1.0	2	2	2	4	2	1	0	0	.500	1	0	0	0	0
26 Roman Kimball	99.00	0-0	1 ()	0	0/0	0	0.0	0	2	2	1	0	0	0	0		0	1	0	0	0
Totals	1.69	5-1	6	ŝ	0	1/1	1	53.1	32	14	10	21	77	3	0	2	.176	2	2	0	0	0
Opponents	10.44	1-5	6	6	0	0/0	0	50.0	78	71	58	25	40	11	7	6	.348	11	6	1	5	2

PB - Team (3), D LaManna 3. Pickoffs - Team (1), J Bertrand 1, Opp (2). SBA/ATT - D LaManna (1-3), J Bertrand (1-2), A Tyrell (0-1), D Neri (1-1), A Temple (1-1).

2022 FIELDING STATISTICS

2022 Notre Dame Baseball Overall Statistics for Notre Dame (as of Feb 27, 2022) (All games Sorted by Fielding pct)

Player	С	ро	а	е	fld%	dp	sba	csb	sba%	pb	ci
4 Carter Putz	47	44	3	0	1.000	4	0	0		0	0
3 David LaManna	39	31	8	0	1.000	0	1	2	.333	3	0
8 Danny Neri	38	32	6	0	1.000	0	1	0	1.000	0	0
16 Jared Miller	30	16	14	0	1.000	5	0	0		0	0
14 Zack Prajzner	17	7	10	0	1.000	5	0	0		0	0
13 Joey Spence	8	7	1	0	1.000	2	0	0		0	0
28 John M Bertrand	6	1	5	0	1.000	0	1	1	.500	0	0
2 Spencer Myers	4	4	0	0	1.000	0	0	0		0	0
42 Brooks Coetzee	4	3	1	0	1.000	0	0	0		0	0
6 TJ Williams	4	4	0	0	1.000	0	0	0		0	0
47 Tony Lindwedel	4	4	0	0	1.000	0	0	0		0	0
17 Aidan Tyrell	4	1	3	0	1.000	0	0	1	.000	0	0
1 Ryan Cole	3	3	0	0	1.000	0	0	0		0	0
20 Nick DeMarco	3	1	2	0	1.000	1	0	0		0	0
31 Caden Aoki	2	0	2	0	1.000	0	0	0		0	0
29 Liam Simon	1	1	0	0	1.000	1	0	0		0	0
52 Ryan McLinskey	1	0	1	0	1.000	0	0	0		0	0
50 Sammy Cooper	1	1	0	0	1.000	0	0	0		0	0
9 Jack Brannigan	11	0	10	1	.909	0	0	0		0	0
19 Casey Kmet	3	0	2	1	.667	0	0	0		0	0
27 Gerry Peacock	0	0	0	0	.000	0	0	0		0	0
45 Alex Rao	0	0	0	0	.000	0	0	0		0	0
26 Roman Kimball	0	0	0	0	.000	0	0	0		0	0
18 Nick Juaire	0	0	0	0	.000	0	0	0		0	0
7 Jack Zyska	0	0	0	0	.000	0	0	0		0	0
30 DM Jefferson	0	0	0	0	.000	0	0	0		0	0
21 Brady Gumpf	0	0	0	0	.000	0	0	0		0	0
41 Jackson Dennies	0	0	0	0	.000	0	0	0		0	0
23 Austin Temple	0	0	0	0	.000	0	1	0	1.000	0	0
33 Radek Birkholz	0	0	0	0	.000	0	0	0		0	0
11 Jack Penney	0	0	0	0	.000	0	0	0		0	0
Totals	230	160	68	2	.991	6	2	2	.500	3	0
Opponents	233	150	68	15	.936	1	11	2	.846	0	0

2022 MISCELLANEOUS STATISTICS

Score by innings	1	2	3	4	5	6	7	8	9	Total
Notre Dame	10	3	6	14	4	10	12	12	0	71
Opponents	1	0	0	0	2	2	2	1	6	14

Multiple Hit Games	2	3	4	5+	Total
4 Carter Putz	3	-	-	-	3
3 David LaManna	2	1	-	-	3
1 Ryan Cole	1	1	1	-	3
16 Jared Miller	2	-	-	-	2
30 DM Jefferson	2	-	-	-	2
6 TJ Williams	2	-	-	-	2
7 Jack Zyska	1	-	-	-	1
18 Nick Juaire	1	-	-	-	1
42 Brooks Coetzee	-	-	1	-	1
9 Jack Brannigan	1	-	-	-	1
14 Zack Prajzner	1	-	-	-	1
TEAM	16	2	2	0	20

Multiple RBI Games	2	3	4	5+	Total
4 Carter Putz	2	1	-	-	3
30 DM Jefferson	2	1	-	-	3
8 Danny Neri	-	1	-	-	1
11 Jack Penney	1	-	-	-	1
1 Ryan Cole	-	-	1	-	1
14 Zack Prajzner	-	1	-	-	1
9 Jack Brannigan	-	-	1	-	1
42 Brooks Coetzee	-	-	1	-	1
18 Nick Juaire	1	-	-	-	1
7 Jack Zyska	1	-	-	-	1
6 TJ Williams	1	-	-	-	1
16 Jared Miller	1	-	-	-	1
3 David LaManna	1	-	-	-	1
TEAM	10	4	3	0	17

Hitting Streaks	Longest	Current
9 Jack Brannigan	4	4
14 Zack Prajzner	4	1
4 Carter Putz	4	4
1 Ryan Cole	4	-
16 Jared Miller	4	4
6 TJ Williams	3	3
18 Nick Juaire	2	2
42 Brooks Coetzee	2	2
7 Jack Zyska	2	-
3 David LaManna	2	1
30 DM Jefferson	2	2
13 Joey Spence	2	-
11 Jack Penney	2	2
2 Spencer Myers	2	-
8 Danny Neri	1	1
19 Casey Kmet	1	1
47 Tony Lindwedel	1	1
20 Nick DeMarco	1	1

Reached Base Streaks	Longest	Current
14 Zack Prajzner	6	6
42 Brooks Coetzee	6	6
1 Ryan Cole	6	6
16 Jared Miller	6	6
4 Carter Putz	4	4
9 Jack Brannigan	4	4
11 Jack Penney	3	3
6 TJ Williams	3	3
18 Nick Juaire	2	2
7 Jack Zyska	2	-
3 David LaManna	2	1
30 DM Jefferson	2	2
13 Joey Spence	2	-
2 Spencer Myers	2	-
20 Nick DeMarco	1	1
47 Tony Lindwedel	1	1
19 Casey Kmet	1	1
8 Danny Neri	1	1

IRISH IN THE PROS

Player	Team	League	Notes
Brandon Bielak	Houston Astros	MLB	Made his MLB debut with the Astros on July 27, 2020
Cavan Biggio	Toronto Blue Jays	MLB	Made his MLB debut in 2019
Sean Guenther	Miami Marlins	MLB	Made his MLB debut with the Marlins on Aug. 4, 2021
Trey Mancini	Baltimore Orioles	MLB	Returned this seaon after missing the 2020 season due to cancer treatments
David Phelps	Toronto Blue Jays	MLB	
A.J. Pollock	Los Angeles Dodgers	MLB	Was the first Irish player to win a World Series since 2008 (Brad Lidge)
Peter Solomon	Houston Astros	MLB	Made his major league debut on April 18, 2021
Matt Vierling	Philadelphia Phillies	MLB	Made his MLB debut with the Phillies on June 19, 2021
Joe Hudson	Free Agent		Made his MLB debut with the Angels on Sept. 8, 2018
Cole Daily	Harrisburg Senators	AA (WSH)	Drafted by Washington in the 22nd round of the 2018 MLB Draft
Torii Hunter Jr.	Rocket City Trash Pandas	AA (LAA)	
Nick Podkul	New Hampshire Fisher Cats	AA (TOR)	Drafted by Toronto in the seventh round of the 2018 MLB Draft
Shane Combs	South Bend Cubs	High A (CHC)	Drafted in the 31st round of the 2019 MLB Draft
Cameron Junker	Greensboro Grasshoppers	High A (PIT)	Drafted in the 10th round of the 2019 MLB Draft
Joe Boyle	Daytona Tortugas	Low A (CIN)	Drafted by Cincinnati in the fifth round of the 2020 MLB Draft
Niko Kavadas	Salem Red Sox	Low A (Bos)	Drafted by Boston in the 11th round of the 2021 MLB Draft
Tanner Kohlhepp	Detroit Organization	TBA	Drafted by Detroit in the fifth round of the 2021 MLB Draft

10

#1 RYAN COLE



Graduate Student/OF

Career Highs

Hits: 4 (2/26/22~1 vs. MU)

Runs: 3 (5x, MR (2/26/22~1 vs. MU)

HR: 1 (10x, MR (2/26/22~1 vs. MU)

RBI: 6 (6/5/21 vs. UC)

SB: 2 (4x, MR (2/26/22~1 vs. MU)

News & Notes

- Set a career high with 4 hits and tied a career high with 3 runs and 2 stolen bases against Monmouth $(2/26/22\sim1)$
- Hit his first career grand slam against Monmouth (2/26/22~1)
- 2022 Perfect Game Preseason All-ACC Team

CAREER SUMMARY


Year	avg	gp-gs	ab	r	h	2b	3b	hr	rbi	tb	slg%	bb	hbp	so	gdp	ob%	sf	sh	sb-att	ро	а	e fld%
2018	.179	27-7	28	8	5	1	1	0	4	8	.286	4	5	8	0	.378	0	1	2-4	18	1	0 1.000
2019	.194	41-14	72	10	14	2	1	0	4	18	.250	13	0	21	1	.318	0	1	8-10	23	1	2 .923
2020	.250	10-5	24	5	6	2	0	0	1	8	.333	1	0	7	0	.280	0	0	2-2	15	0	1 .938
2021	.336	47-38	152	44	51	9	1	9	34	89	.586	22	12	34	0	.455	1	2	7-9	69	3	0 1.000
2022	.500	6-6	20	9	10	1	0	1	6	14	.700	2	2	3	0	.583	0	0	5-5	3	0	0 1.000
TOTAL	.291	131-70	296	76	86	15	3	10	49	137	.463	42	19	73	1	.411	1	4	24-30	128	5	3 .978

2022 GAME-BY-GAME

On base pct. .583 • Slugging pct. .700

NDBASEBALL

#2 SPENCER MYERS



Graduate Student/OF

Career Highs

Hits: 3 (13x, MR 6/14/21 vs. CMU) Runs: 4 (2x, 3/23/19 vs. FSU-2 HR: 1 (2x, MR 4/5/22 at Pitt) RBI: 3 (3x, 2/22/20 vs. UT) SB: 6 (3/1/20 at PC) News & Notes

CAREER SUMMARY

Year	avg	gp-gs	ab	r	h	2b	3b	hr	rbi	tb	slg%	bb	hbp	s o	gdp	ob%	sf	sh	sb-att	ро	а	e fld%
2018	.239	39-23	88	19	21	2	0	0	7	23	.261	11	1	19	1	.330	0	2	4-5	63	1	0 1.000
2019	.294	54-53	211	48	62	5	0	1	16	70	.332	30	1	36	3	.383	1	6	22-25	124	1	2 .984
2020	.431	12-12	58	14	25	2	0	0	8	27	.466	7	0	5	0	.492	0	0	15-18	31	0	0 1.000
2021	.295	47-47	193	41	57	11	0	1	15	71	.368	21	3	36	4	.370	2	5	15-19	103	1	0 1.000
2022	.143	6-6	21	4	3	0	1	0	1	5	.238	2	0	2	0	.217	0	1	0-0	4	0	0 1.000
TOTAL	.294 1	158-141	571	126	168	20	1	2	47	196	.343	71	5	98	8	.375	3	14	56-67	325	3	2 .994

2022 GAME-BY-GAME

On base pct. .217 • Slugging pct. .238

#3 DAVID LAMANNA



Graduate Student/C

Career Highs Hits: 4 (5/2/21 vs. UNC) Runs: 4 (3/8/20 at UNC) HR: 1 (6x, MR at MSU 6/13/21)

RBI: 4 (5/2/21 vs. UNC) **SB:** 1 (9x, MR 2/19/22 at SU)

News & Notes

• 2022 Team Captain

CAREER SUMMARY

Year	avg	gp-gs	ab	r	h	2b	3b	hr	rbi	tb	slg%	bb	hbp	so	gdp	ob%	sf	sh	sb-att	ро	а	e fld%
2018	.234	52-46	167	16	39	5	0	1	16	47	.281	7	3	29	6	.274	2	3	1-4	280	47	10 .970
2019	.272	42-33	114	10	31	6	0	0	12	37	.325	20	2	21	2	.387	1	4	3-3	265	38	4 .987
2020	.303	11-10	33	11	10	4	0	0	7	14	.424	9	1	3	0	.465	0	1	2-2	90	12	0 1.000
2021	.234	44-39	145	24	34	7	1	5	29	58	.400	18	4	23	2	.333	1	1	2-3	296	31	2 .994
2022	.538	4-4	13	4	7	0	0	0	2	7	.538	0	0	1	0	.538	0	0	1-1	31	8	0 1.000
TOTAL	.256	153-132	472	65	121	22	1	6	66	163	.345	54	10	77	10	.343	4	9	9-13	962	136	16 .986


2022 GAME-BY-GAME

Date Opponent Feb 18 vs Manhattan Feb 19 at Stetson	Pos *C *C	AB 2 4	R 0	H 2 2	RBI 0 2	2B 0 0	3B 0	HR 0 0	BB 0	SB 0	CS F	1 BP S 0 0	A C 0	SF G 0	DP 0	K 0 1	P O 6 11	A 1	E 0	Avg 1.000 .667
Feb 25 vs Marist Feb 26 vs Monmouth-1 Totals	*c *c 4gs	2 5 13	1 2 4	0 3 7	0 0 2	0 0 0	0 0 0	0 0 0	0 0 0	0 0 1	0 0 0	0 0 0	0	0 0 0	0 0 0	0 0 1	10 31	0 3 8	0 0 0	.500 .538 .538

13

On base pct. .538 • Slugging pct. .538

#4 CARTER PUTZ



Senior/INF

Career Highs Hits: 4 (4/13/21 vs. CMU) Runs: 3 (8x, MR 2/26/22~1 vs.

MU)

HR: 2 (6/6/21 vs. CMU) **RBI:** 5 (6/6/21 vs. CMU)

News & Notes

- 2022 Team Captain
- Tied a career high with three runs against Manhattan (2/18/22) and Monmouth (2/26/22 \sim 1)

CAREER SUMMARY


Year	avg	gp-gs	ab	r	h	2b	3b	hr	rbi	tb	slg%	bb	hbp	S O	gdp	ob%	sf	sh	sb-att	ро	а	е	fld%
2019	.264	52-47	174	27	46	8	1	1	19	59	.339	19	1	41	4	.335	3	6	5-6	21	15	2	.947
2020	.316	11-10	38	11	12	2	1	1	10	19	.500	13	1	7	0	.481	2	0	3-4	0	0	0	.000
2021 2022 TOTAL	.305	47-47	187	40	57	11	3	6	45	92	.492	17	5	32	3	.369	5	1	3-3	0	0	0	.000
2022	.364	6-6	22	10	8	0	2	1	8	15	.682	2	0	5	0	.400	1	0	0-0	44	3	0 .	1.000
TOTAL	.292	116-110	421	88	123	21	7	9	82	185	.439	51	7	85	7	.369	11	7	11-13	65	18	2	.976

2022 GAME-BY-GAME

Date Opponer Feb 18 vs Man Feb 19 at Stets Feb 20 vs Dela Feb 25 vs Mari	nattan *1b on *1b ware *1b	AB 3 4 4 4	R 3 0 1	H 2 0 2	0 0 2 1	2B 0 0 0	3B 1 0 0	HR 0 0 0	8B 1 0 0	\$B 0 0 0	0 0 0 0	0 0 0 0 0 0 0 0	\$ SF 0 0 0 0 0 0	GDP 0 0 0	0 1 0	PO 4 11 8 4	A 0 1 1 1 1	0 0 0 0	Avg .667 .286 .364 .333
	nouth-1 *1b	4	3	2	3	ő	Ó	1	Ö	Ö	Ö	0 0	1	Ö	- 1	11	Ó	0	.368
Feb 26 vs Mon Totals		<u>3</u> 22	<u>2</u> 10	1 8	<u>Ž</u>	<u>0</u>	<u>0</u>	<u>0</u> 1	1 2	Ŏ	Ŏ	0 0	0	<u>0</u>	<u>2</u> 5	44	<u>0</u>	Ŏ	.364

On base pct. .400 • Slugging pct. .682

#6 TJ WILLIAMS



Sophomore/OF

Career Highs

Hits: 2 (2x, MR 2/26/22~2 vs. MU) **Runs:** 2 (3x, MR 2/26/22~2 vs. MU)

HR: --

RBI: 2 (2x, MR 2/25/22 vs. MC)

SB: --

News & Notes

- Tied a career high with 2 hits and 2 runs against Monmouth (2/26/22~2)
- Tied a career high with 2 hits, 2 runs and 2 RBI against Marist (2/25/22)

CAREER SUMMARY

Year	avg	gp-gs	ab	r	h	2b	3b	hr	rbi	tb	slg%	bb	hbp	s o	gdp	ob%	sf	sh	sb-att	ро	а	е	fld%
2021	.333	12-0	6	7	2	0	0	0	3	2	.333	3	0	3	0	.556	0	0	0-0	4	0	1	.800
2022	.455	4-1	11	4	5	0	1	0	4	7	.636	0	0	3	0	.455	0	1	0-0	4	0	0	1.000
TOTAL	.412	16-1	17	11	7	0	1	0	7	9	.529	3	0	6	0	.500	0	1	0-0	8	0	1	.889

2022 GAME-BY-GAME

Opponent 18 vs Manhattan 25 vs Marist 26 vs Monmouth-1	Pos ph/of ph/of of	AB 3 3	R 0 2	H 0 2	RBI 0 2 1	2B 0 0	3B 0 0	HR 0 0	8 B 0 0	SB 0 0	CS H	1 BP SA 0 0	c 0 0	SF G 0 0	DP 0 0	K 2 0	PO 0 4 0	A 0 0	0 0	Avg .000 .333
26 vs Monmouth-2	*of 1gs	3 11	2 4	<u>2</u> 5	4	0	1 1	0	0	0	0	0	1 1	0	0	1 3	0 4	0	0	.455 .455

On base pct. .455 • Slugging pct. .636

#7 JACK ZYSKA



Senior/OF

Career Highs Hits: 3 (4/6/19 vs. UVA-1)

Runs: 3 (5/14/19 at NU) **HR:** 1 (6x, MR 2/25/22 vs. MC) **RBI:** 4 (4/16/19 vs. NU) News & Notes

CAREER SUMMARY

Year	avg	gp-gs	ab	r	h	2b	3b	hr	rbi	tb	slg%	bb	hbp	s o	gdp	ob%	sf	sh	sb-att	ро	а	е	fld%
2019	.211	44-30	114	15	24	6	1	2	21	38	.333	12	1	26	2	.285	3	3	2-3	38	0	3	.927
2020	.238	7-5	21	3	5	1	0	2	5	12	.571	1	1	1	0	.304	0	0	0-0	4	0	0 1	1.000
2021	.189	20-11	37	4	7	1	0	0	0	8	.216	8	0	14	0	.333	0	1	5-5	17	1	1	.947
2022	.500	3-0	6	3	3	1	0	2	3	10	1.667	0	0	2	0	.500	0	0	0-0	0	0	0	.000
TOTAL	.219	74-46	178	25	39	9	1	6	29	68	.382	21	2	43	2	.304	3	4	7-8	59	1	4	.938

2022 GAME-BY-GAME

Feb 18 vs Manhattan Feb 25 vs Marist Feb 26 vs Monmouth-1	Pos ph/of of ph/of	AB 2 3 1 6	R 2 1 0	H 2 1 0	RBI 1 2 0	2B 1 0 0	3B 0 0 0	HR 1 1 0	8 B 0 0 0	\$B 0 0 0	CS H 0 0 0 0 0	0 0 0 0		SF G 0 0 0 0	DP 0 0 0	K 0 1 1	PO 0 0 0 0	A 0 0 0 0 0	0 0 0	Avg 1.000 .600 .500
---	-----------------------------	------------	------------------	------------------	--------------------	-------------------	-------------------	-------------------	--------------------	--------------------	-----------------------	------------------	--	---------------------	-------------------	-------------------------	-------------------	--------------------	-------------	------------------------------

On base pct. .500 • Slugging pct. 1.667

#8 DANNY NERI



Sophomore/C

Career Highs

Hits: 1 (7x, MR 2/26/22~2 vs. MU) Runs: 2 (4/5/21 at UP)

HR: -

RBI: 3 (2/26/22~2 vs. MU)

News & Notes

• Set a career high with 3 RBI against Monmouth (2/26/22~2)

CAREER SUMMARY

Year	avg	gp-gs	ab	r	h	2b	3 b	hr	rbi	tb	slg%	bb	hbp	so	gdp	ob%	sf	sh	sb-att	ро	а	e fld%
2021	.261	13-8	23	3	6	0	0	0	1	6	.261	1	2	4	0	.346	0	0	1-1	60	5	0 1.000
2022	.143	4-2	7	1	1	0	1	0	4	3	.429	0	1	2	0	.222	1	0	0-0	32	6	0 1.000
TOTAL	.233	17-10	30	4	7	0	1	0	5	9	.300	1	3	6	0	.314	1	0	1-1	92	11	0 1.000

2022 GAME-BY-GAME

Date	Opponent	Pos	AB	R	Н	RBI	2B	3B	HR	ВВ	SB	CS H	BP SA	١C	SF G	DP	K	PΟ	Α	Ε	Avg
Date Feb 18	vs Manhattan	С	1	1	0	0	0	0	0	0	0	0	1	0	0	0	1	6	2	0	.000
Feb 20	vs Delaware	*c	2	0	0	1	0	0	0	0	0	0	0	0	1	0	0	11	1	0	.000
Feb 25	vs Marist	С	0	0	0	0	0	0	0	0	0	0	0	0	0	0	0	1	0	0	.000
Feb 26	vs Monmouth-2	*c	4	0	1	3	0	1_	0	0	0	0	0	0	0	0	1	14	3	0	.143
Totals		2gs	7	1	1	4	0	1	0	0	0	0	1	0	1	0	2	32	6	0	.143

17

On base pct. .222 • Slugging pct. .429

#9 JACK BRANNIGAN



Junior/INF,RHP
Career Highs
Hits: 4 (3/13/21 vs. UVA)
Runs: 3 (3/6/20 at UNC)
RBI: 5 (3/8/20 at UNC)
IP: 2.2 (3/7/20 at UNC)
Strikeouts: 3 (3x, MR 2/26/22~2 vs. MU)

News & Notes

• Tied a career high with 3 strikeouts against Monmouth (2/26/22~2)

CAREER SUMMARY

Year	avg	gp-gs	ab	r	h	2b	3 b	hr	rbi	tb	slg%	bb	hbp	S 0	gdp	ob%	sf	sh	sb-att	ро	а	е	fld%
2020 2021 2022 TOTAL	.255	13-13	47	14	12	3	1	1	11	20	.426	6	3	13	0	.356	3	0	3-3	14	20	3	.919
2021	.295	47-47	173	31	51	12	2	6	29	85	.491	22	4	62	1	.385	1	2	8-13	27	106	8	.943
2022	.300	6-6	20	7	6	3	1	0	6	11	.550	2	1	4	0	.391	0	0	3-3	0	10	1	.909
TOTAL	.288	66-66	240	52	69	18	4	7	46	116	.483	30	8	79	1	.379	4	2	14-19	41	136	12	.937

Year	era	w-l	арр	gs	сg	sho	sv	ip	h	r	er	bb	s o	2b	3b	hr	bf	bavg	wp	hbp	bk	sfa	sha
2020	1.93	1-0	4	0	0	0/1	0	4.2	1	1	1	3	2	1	0	0	18	.077	0	1	0	1	0
2021	11.25	1-0	6	0	0	0/1	3	4.0	4	5	5	3	7	0	0	0	19	.250	3	0	0	0	0
2022	0.00	0-0	1	0	0	0/1	0	1.0	0	0	0	0	3	0	0	0	3	.000	0	0	0	0	0
TOTAL	5.59	2-0	11	0	0	0/3	3	9.2	5	6	6	6	12	1	0	0	40	.156	3	1	0	1	0

2022 GAME-BY-GAME

Date O	pponent	Pos	ΑB	R	н	RBI	2B	3 B	HR	ВВ	SB	CS H	BP SAC	SF	GDP	K	РΟ	Α	Ε	Avg
Feb 18 vs	Manhattan	*3b	4	2	2	4	0	1	0	0	0	0	0 0	0	0	0	0	0	0	.50Ō
	Stetson	*3b	4	1	0	0	0	0	0	0	1	0	0 0	0	0	1	0	3	1	.250
	s Delaware	*3b	3	0	1	1	1	0	0	1	1	0	0 (0	0	0	0	2	0	.273
	s Marist	*3b	3	1	1	1	1	0	0	0	0	0	0 0	0	0	2	0	0	0	.286
	s Monmouth-1	*3b	3	1	1	0	1	0	0	1	1	0	0 0	0	0	0	0	2	0	.294
Feb 26 vs	s Monmouth-2	*3b/p	3	2	1	0	0	0	0	0	0	0	1 (0	0	1	0	3	0	.300
Totals		6gs	20	7	6	6	3	1	0	2	3	0	1 (0	0	4	0	10	1	.300

On base pct. .391 • Slugging pct. .550

Date	Opponent vs Monmouth-2	GS	IP	Н									вк нвр				Sv	ERA	
Feb 26	vs Monmouth-2		1.0	0	0	0	0	3	0	0	0	0	0 0	0	9-0	0-0	0	0.00	14
Totals		0	1.0	0	0	0	0	3	0	0	0	0	0 0	0	9-0	0-0	0	0.00	-
1																			

#11 JACK PENNEY



Freshman/INF

Career Highs

Hits: 1 (2x, MR 2/26/22~1 vs. MU) **Runs:** 2 (2/25/22 vs. MC)

HR: -

RBI: 2 (2/26/22~1 vs. MU)

News & Notes

- Set a career high with 2 runs against Monmouth (2/26/22~2)
- Set a career high with 2 hits against Marist (2/25/22)
- Made his collegiate debut against Manhattan (2/18/22)

CAREER SUMMARY

Year	avg	gp-gs	ab	r	h	2b	3b	hr	rbi	tb slg%	bb	hbp	so	gdp	ob%	sf	sh	sb-att	ро	а	е	fld%
2022	.500	4-0	4	2	2	1	1	0	3	5 1.250	2	0	1	0	.571	1	0	0-0	0	0	0	.000
TOTAL	.500	4-0	4	2	2	1	1	0	3	5 1.250	2	0	1	0	.571	1	0	0-0	0	0	0	.000

2022 GAME-BY-GAME

Date	Opponent	Pos	AB	R	Н	RBI	2B	3B	HR	ВВ	SB	СЅН	BP S	AC	SFG	DP	K	РО	Α	Е	Avg
Feb 18	vs Manhattan	ph/2	1	0	0	1	0	0	0	1	0	0	0	0	1	0	0	0	0	0	.00Ō
Feb 25	vs Marist	SS	1	2	1	0	1	0	0	1	0	0	0	0	0	0	0	0	0	0	.500
Feb 26	vs Monmouth-1	ph/ss	2	0	1	2	0	1	0	0	0	0	0	0	0	0	1	0	0	0	.500
Feb 26	vs Monmouth-2	Зb	0	0	0	0	0	0	0	0	0	0	0	0	0	0	0	0	0	0	.500
Totals		0gs	4	2	2	3	1	1	0	2	0	0	0	0	1	0	1	0	0	0	.500
		-																			

19

On base pct. .571 • Slugging pct. 1.250

#12 CONNOR HINCKS



Sophomore/INF

Career Highs Hits: -Runs: -HR: -RBI: -

te
te

• Transfer from Virginia

CA	D			D	CI	П	A	A A	М	Λ	D١	V
LA	n	Е	CI	n	וכ	u	IV	м	V١	н	n	•

CAREER SUMMARY	
2022 GAME-BY-GAME	

#13 JOEY SPENCE



Freshman/C

Career Highs

Hits: 1 (2x, MR 2/25/22 vs. MC) **Runs:** 1 (2/25/22 vs. MC)

HR:-

RBI: 1 (2x, MR 2/25/22 vs. MC)

News & Notes

• Made his collegiate debut against Manhattan (2/18/22)

CAREER SUMMARY

Year	avg	gp-gs	ab	r	h	2b	3b	hr	rbi	tb slg%	bb	hbp	so	gdp	ob%	sf	sh	sb-att	ро	а	e fld%
2022	.500	3-0	4	1	2	2	0	0	2	4 1.000	1	0	1	0	.600	0	0	0-0	7	1	0 1.000
TOTAL	.500	3-0	4	1	2	2	0	0	2	4 1.000	1	0	1	0	.600	0	0	0-0	7	1	0 1.000

2022 GAME-BY-GAME

Date Feb 18 Feb 25	Opponent vs Manhattan vs Marist	Pos 1b 1b	AB 1 2	R 0	H 1	RBI 1	2B 1	3B 0	HR 0 0	BB 1 0	SB 0	CS F	1 BP S 0 0	A C 0 0	SF G 0	0 0	K 0	PO 4 2	A 1	E 0	Avg 1.000
Feb 26	vs Monmouth-1	ph/1	1	0	0	0	0	0	0	0	0	0	0	0	0	0	1	1	0	0	.500
Totals		0gs	4	1	2	2	2	0	0	1	0	0	0	0	0	0	1	7	1	0	.500

On base pct. .600 • Slugging pct. 1.000

#14 ZACK PRAJZNER



Career Highs
Hits: 4 (5/26/21 vs. VT))
Runs: 3 (2/28/20 at PC)
HR: 1 (9x, MR 6/12/21 at MSU)

RBI: 4 (6/12/21 at MSU)

News	&	No	te
------	---	----	----

CAREER SUMMARY

Year	avg	gp-gs	ab	r	h	2b	3b	hr	rbi	tb	slg%	bb	hbp	so	gdp	ob%	sf	sh	sb-att	ро	а	е	fld%
2019	.261	43-30	92	11	24	5	0	1	8	32	.348	8	10	23	5	.382	0	5	2-3	45	80	10	.926
2020	.306	13-13	49	13	15	3	0	2	8	24	.490	10	1	8	0	.433	0	2	0-1	21	28	5	.907
2021	.280	47-47	157	32	44	8	0	6	23	70	.446	21	6	42	1	.380	3	5	3-6	63	135	8	.961
2022	.316	6-6	19	7	6	1	0	0	5	7	.368	2	1	2	0	.391	1	0	1-1	7	10	0	1.000
TOTAL	.281	109-96	317	63	89	17	0	9	44	133	.420	41	18	75	6	.389	4	12	6-11	136	253	23	.944

2022 GAME-BY-GAME

Date	Opponent	Pos	AB	R	Н	RBI	2B	3B	HR	ВВ	SB	CS H	BP SA	C	SF GD	Р	K	РΟ	Α	Ε	Avg
Feb 18	vs Manhattan	*ss	4	1	2	1	0	0	0	0	0	0	0	0	0	0	1	2	4	0	.50Ŏ
Feb 19	at Stetson	*ss	4	2	1	0	0	0	0	0	1	0	0	0	0	0	0	0	1	0	.375
Feb 20	vs Delaware	*ss	3	1	1	0	1	0	0	1	0	0	0	0	0	0	0	1	1	0	.364
Feb 25	vs Marist	*ss	3	1	1	0	0	0	0	0	0	0	0	0	0	0	1	1	2	0	.357
Feb 26	vs Monmouth-1	*ss	2	1	0	1	0	0	0	1	0	0	0	0	1	0	0	2	2	0	.312
Feb 26	vs Monmouth-2	*ss	3	1	1	3	0	0	0	0	0	0	1	0	0	0	0	1	0	0	.316
Totals		6gs	19	7	6	5	1	0	0	2	1	0	1	0	1	0	2	7	10	0	.316

On base pct. .391 • Slugging pct. .368

#15 BROCK MURTHA



Sophomore/INF

Career Highs
Hits: -Runs: -RBI: --

News & Notes		
News & Notes		
•		

CAREER SUMMARY

Year	avg	gp-gs	ab	r	h	2b	3b	hr	rbi	tb	slg%	bb	hbp	so	gdp	ob%	sf	sh	sb-att	ро	а	е	fld%
2021	.000	5-0	1	0	0	0	0	0	0	0	.000	0	0	1	0	.000	0	0	0-0	0	0	0	.000
TOTAL	.000	5-0	1	0	0	0	0	0	0	0	.000	0	0	1	0	.000	0	0	0-0	0	0	0	.000



#16 JARED MILLER



Graduate Student/INF

Career Highs

Hits: 4 (2x, MR 3/14/21 at UVA) Runs: 4 (2/28/21 at WF) HR: 1 (5x, MR 5/26/21 vs. VT) RBI: 4 (3/5/21 at CU) SB: 3 (3/7/21 at CU)

News & Notes

• 2x Team Captain (2021, 2020)

CAREER SUMMARY

Year	avg	gp-gs	ab	r	h	2b	3b	hr	rbi	tb	slg%	bb	hbp	so	gdp	ob%	sf	sh	sb-att	ро	а	е	fld%
2018	.169	33-18	59	10	10	0	0	0	6	10	.169	6	4	10	1	.286	1	2	2-2	13	36	3	.942
2019	.223	54-54	184	21	41	7	0	1	22	51	.277	22	3	40	2	.313	2	7	13-14	88	132	19	.921
2020	.255	12-12	51	5	13	6	0	0	10	19	.373	5	1	5	1	.328	1	2	4-5	17	21	3	.927
2021	.257	39-37	144	32	37	11	3	4	24	66	.458	12	5	31	4	.335	0	3	7-11	83	106	1	.995
2022	.412	6-6	17	6	7	0	0	0	3	7	.412	6	1	3	0	.560	1	0	1-2	16	14	0	1.000
TOTAL	.237	144-127	455	74	108	24	3	5	65	153	.336	51	14	89	8	.330	5	14	27-34	217	309	26	.953

2022 GAME-BY-GAME

On base pct. .560 • Slugging pct. .412

#17 AIDAN TYRELL



Senior/LHP

Career Highs IP: 8.0 (6/6/21 vs. CMU) Strikeouts: 6 (3x, MR 2/18/22 vs. MU)

News & Notes

- Tied a career high with 6 strikeouts against Manhattan (2/18/22)
- Led the Irish starters in 2021 with a 2.70 ERA

CAREER SUMMARY

Year	era	w-l	арр	gs	cg	sho	sv	ip	h	r	er	bb	S0	2b	3 b	hr	bf	bavg	wp	hbp	bk	sfa	sha
2019	15.00	0-1	9	1	0	0/0	0	6.0	6	12	10	12	5	2	0	1	38	.240	1	1	0	0	0
2020	2.25	0-0	5	0	0	0/0	1	8.0	4	3	2	3	5	0	0	0	32	.148	1	0	0	1	1
2021	2.70	5-1	17	8	0	0/2	2	60.0	50	19	18	19	43	5	2	6	245	.230	3	5	0	2	2
2022	0.00	2-0	2	2	0	0/0	0	11.0	6	0	0	3	11	0	0	0	39	.167	0	0	0	0	0
TOTAL	3.18	7-2	33	11	0	0/2	3	85.0	66	34	30	37	64	7	2	7	354	.216	5	6	0	3	3

Date Feb 18 Feb 25	Opponent vs Manhattan vs Marist	GS *	IP 4.0 7.0	H 3	R 0	ER 0 0	вв 2 1	so 6 5	2B 0	3B 0 0	HR 0 0	W P 0 0	вк н 0 0	B P 0	IBB 0 0	Score 17-2 20-2	W-L 1-0 2-0	Sv 0 0	ERA 0.00 0.00	NP 61 88
Totals		2	11.0	6	0	0	3	11	0	0	0	0	0	0	0	37-4	2-0	0	0.00	-

#18 NICK JUAIRE



Redshirt Sophomore/C

Career Highs

Hits: 2 (2/25/22 vs. MC) **Runs:** 1 (2x, MR 2/25/22 vs. MC) **RBI:** 2 (2/25/22 vs. MC)

News & Notes

- Set a career high with 2 runs and 2 hits against Marist (2/25/22)
- Junior college transfer from Iowa Western JC. Originally began his career at TCU

NOTRE DAME CAREER SUMMARY

Year	avg	gp-gs	ab	r	h	2b	3b	hr	rbi	tb	slg%	bb	hbp	so	gdp	ob%	sf	sh	sb-att	ро	а	e fld%
2021 2022 TOTAL	.286	13-0	14	1	4	0	0	0	0	4	.286	1	0	6	0	.333	0	0	0-0	4	0	0 1.000
2022	1.000	2-0	3	1	3	0	0	0	2	3 1	.000	1	0	0	0 1	.000	0	0	0-0	0	0	0 .000
TOTAL	.412	15-0	17	2	7	0	0	0	2	7	.412	2	0	6	0	.474	0	0	0-0	4	0	0 1.000


2022 GAME-BY-GAME

Date Opponent Feb 25 vs Marist	Pos ph/d	AB 2	R 1	Н 2	RBI 2	2B ()	3B ()	HR ()	ВВ 1	SB 0	сs н	BP SAC	SF 0	GDP ()	K 0	РО ()	A 0	E Avg 0 1.000
Feb 26 vs Monmouth-1 Totals	ph Ogs	1 3	<u>0</u> 1	1 3	<u>0</u> 2	0	0	0	<u>0</u> 1	0	0	0 0	0	0	0	0	0	0 1.000 0 1.000

26

On base pct. 1.000 • Slugging pct. 1.000

#19 CASEY KMET



Junior/INF

Career Highs Hits: 1 (2/25/22 vs. MC)

Runs: --

RBI: 1 (2/25/22 vs. MC)

News & Notes

CAREER SUMMARY

Year	avg gp-g	s ab	r	h	2b	3b	hr	rbi	tb	slg%	bb	hbp	so	gdp	ob%	sf	sh	sb-att	ро	а	е	fld%
2021	.000 6-0	2	0	0	0	0	0	0	0	.000	0	0	1	0	.000	0	0	0-0	1	0	0	1.000
2022	.250 3-0	4	0	1	1	0	0	1	2	.500	0	0	1	0	.250	0	0	0-0	0	2	1	.667
TOTAL	.167 9-0	6	0	1	1	0	0	1	2	.333	0	0	2	0	.167	0	0	0-0	1	2	1	.750

Date	Opponent	Pos	AB	R	Н	RBI	2B	3 B	HR	ВВ	SB	CS H	IBP S	AC	SFG	DP	K	РΟ	Α	Е	Avg
Feb 18	vs Manhattan	3b	1	0	0	0	0	0	0	0	0	0	0	0	0	0	0	0	1	0	.00Ŏ
Feb 25	vs Marist	ph/3	3	0	1	1	1	0	0	0	0	0	0	0	0	0	1	0	0	1	.250
Feb 26	vs Monmouth-1	3b	0	0	0	0	0	0	0	0	0	0	0	0	0	0	0	0	1	0	.250
Totals		0gs	4	0	1	1	1	0	0	0	0	0	0	0	0	0	1	0	2	1	.250
		Ū																			
On hase	enct 250 • Slugging	nct 500)																		

#20 NICK DEMARCO



Freshman/INF/RHP

Career Highs

Hits: 1 (2/25/22 vs. MC) **Runs:** 1 (2/26/22~1 vs. MU)

RBI: -IP: --Strikeouts: --

News & Notes

- Made his collegiate debut against Manhattan (2/18/22)
- 2021 Gatorade Illinois Player of the Year

CAREER SUMMARY

Year	avg	gp-gs	ab	r	h	2b	3b	hr	rbi	tb	slg%	bb	hbp	so	gdp	ob%	sf	sh	sb-att	ро	а	e fld%
2022 TOTAL	.250	3-0	4	1	1	0	0	0	0	1	.250	0	0	0	0	.250	0	0	0-0	1	2	0 1.000
TOTAL	.250	3-0	4	1	1	0	0	0	0	1	.250	0	0	0	0	.250	0	0	0-0	1	2	0 1.000

2022 GAME-BY-GAME

Date Feb 18 Feb 25	Opponent vs Manhattan vs Marist	Pos ss ph/2 pr/3b	AB 2 2	R 0	H 0 1	RBI 0	2B 0 0	3B 0 0	HR 0 0	BB 0	SB 0	cs H	0 0	A C 0	SF G	0 0	K 0	PO 1 0	A 0	E 0 0	Avg .000 .250
Feb 26 Totals	vs Monmouth-1	<u>pr/3b</u> 0gs	4	<u>1</u> 1	1	0	0	0	0	0	0	0	0	0	0	0	0	1	2	0	.2 <u>50</u> .250
On has	and 250 • Slugging	-	١																		

On base pct. .250 • Slugging pct. .250

#21 BRADY GUMPF



Sophomore/OF

Career Highs Hits: --

Runs: 1 (2/26/22~1 vs. MU) **RBI:** 1 (2/26/22~1 vs. MU)

News & Notes

- Made his collegiate debut against Manhattan (2/18/22)
- Son of longtime Notre Dame softball coach Deanna Gumpf

CAREER SUMMARY

Year	avg	gp-gs	ab	r	h	2b	3b	hr	rbi	tb	slg%	bb	hbp	so	gdp	ob%	sf	sh	sb-att	ро	а	е	fld%
2022	.000	3-0	3	1	0	0	0	0	1	0	.000	0	0	1	0	.000	0	0	0-0	0	0	0	.000
TOTAL	.000	3-0	3	1	0	0	0	0	1	0	.000	0	0	1	0	.000	0	0	0-0	0	0	0	.000

2022 GAME-BY-GAME

Date Feb 18 Feb 25 Feb 26	Opponent vs Manhattan vs Marist vs Monmouth-1	Pos ph ph ph/of	AB 1 1	R 0 0	H 0 0	RBI 0 0 1	2B 0 0 0	3B 0 0 0	HR 0 0	BB 0 0 0	\$B 0 0 0	CS H	1 BP S 0 0 0	AC 0 0 0	SF G 0 0	0 0 0	K 1 0 0	PO 0 0 0	A 0 0 0 0	0 0 0	Avg .000 .000 .000
Totals		Ugs	3	1	U	1	U	U	U	U	U	U	U	U	U	U	1	U	U	U	.000

On base pct. .000 • Slugging pct. .000

#23 AUSTIN TEMPLE



Graduate Student/RHP

Career Highs IP: 10.0 (5/24/19 vs. Stetson) Strikeouts: 9 (2/20/22 vs. DU)

News & Notes

- Set a career high with 9 strikeouts against Delaware (2/20/22)
- Made his Notre Dame debut against Delaware (2/20/22)
- Graduate transfer from Jacksonville

NOTRE DAME CAREER SUMMARY

Year	era	w-l	арр	gs	cg	sho	sv	ip	h	r	er	bb	so	2b	3b	hr	bf	bavg	wp	hbp	bk	sfa	sha
2022	1.80	1-0	2	2	0	0/1	0	10.0	7	2	2	3	14	0	0	0	37	.206	0	0	0	0	0
TOTAL	1.80	1-0	2	2	0	0/1	0	10.0	7	2	2	3	14	0	0	0	37	.206	0	0	0	0	0

Date Opponent Feb 20 vs Delaware Feb 26 vs Monmouth-2	GS *	IP 5.0 5.0	Н 5 2	R 2	ER 2	BB 0 3	so 9 5	2B 0 0	3B 0 0	HR 0 0	W P 0 0	BK HE 0 0	3 P IE 0	0 4	ore -5 -0	W-L 0-0 1-0	Sv 0	ERA 3.60 1.80	NP 71 83
Totals	2	10.0	7	2	2	3	14	0	0	0	0	0	0	0 13	3-5	1-0	0	1.80	-

#24 JACK FINDLAY



Freshman/LHP

Career Highs
IP: -Strikeouts: --

N	ews &	Notes			
•	No. 61	on Perfect Game's	Top-75	Freshmen	List

CAREER SUMMARY

2022 GAME-BY-GAME

#25 RYAN LYNCH



Sophomore/LHP

Career Highs IP: 0.2 (4/9/21 vs. GT) Strikeouts: 1 (4/9/21 vs. GT) News & Notes

CAREER SUMMARY

Year	era	w-l	арр	gs	cg	sho	s۷	ip	h	r	er	bb	so	2b	3b	hr	bf	bavg	wp	hbp	bk	sfa	sha
2021	27.00	0-0	1	0	0	0/0	0	0.2	1	2	2	3	1	1	0	0	6	.333	3	0	0	0	0
TOTAL	27.00	0-0	1	0	0	0/0	0	0.2	1	2	2	3	1	1	0	0	6	.333	3	0	0	0	0

#26 ROMAN KIMBALL



Freshman/RHP

Career Highs IP: --Strikeouts: --

News & Notes

- Made his collegiate debut against Delaware (2/20/22)
- No. 25 on Perfect Game's Top-75 Freshmen List

CAREER SUMMARY

Year	era	w-l	арр	gs	сg	sho	sv	ip	h	r	er	bb	S0	2b	3b	hr	bf	bavg	wp	hbp	bk	sfa	sha
2022	99.00	0-0	1	0	0	0/0	0	0.0	0	2	2	1	0	0	0	0	2	.000	0	1	0	0	0
TOTAL	99.00	0-0	1	0	0	0/0	0	0.0	0	2	2	1	0	0	0	0	2	.000	0	1	0	0	0

Date Opponent Feb 20 vs Delaware	GS	1 P 0.0	Н 0	R 2	ER 2	ВВ 1	so 0	2B 0	3B 0	HR 0	W P	вк нв	3P II	вв 0	Score 4-5	W-L 0-0	Sv ERA 0 999.0	N P 11
Totals	0	0.0	0	2	2	1	0	0	0	0	0	0	1	0	4-5	0-0	0 999.0	-

#27 GERRY PEACOCK



Junior/RHP

Career Highs
IP: 1.0 (2/18/22 vs. MC)
Strikeouts: 2 (2/18/22 vs. MC)

News & Notes


- Made his first collegiate appearance against Manhattan (2/18/22)
- Missed the 2021 season due to injury

CAREER SUMMARY

Year	era	w-l	арр	gs	сg	sho	sv	ip	h	r	er	bb	so	2b	3b	hr	bf	bavg	wp	hbp	bk	sfa	sha
2022	18.00	0-0	1	0	0	0/0	0	1.0	2	2	2	4	2	1	0	0	8	.500	1	0	0	0	0
TOTAL	18.00	0-0	1	0	0	0/0	0	1.0	2	2	2	4	2	1	0	0	8	.500	1	0	0	0	0

Date Opponent Feb 18 vs Manhattan	GS	1 P 1.0	Н 2	R 2	ER 2	ВВ 4	so 2	2B 1	3B 0	HR 0	W P 1	BK HB 0	P IE O	3 B S	core 17-2	W-L 0-0	S v 0	ERA 18.00	NP 31
Totals	0	1.0	2	2	2	4	2	1	0	0	1	0	0	0 1	17-2	0-0	0	18.00	-

#28 JOHN MICHAEL BERTRAND



Graduate Student/LHP

Career Highs

IP: 9.0 (4x, MR 6/4/21 vs. CMU) **Strikeouts:** 11 (2/26/22~1 vs. MU)

News & Notes

- Set a career high with 11 strikeouts against Monmouth (2/26/22~1)
- 2022 Team Captain
- 2x Preseason Third Team All-American (Perfect Game, NCBWA)
- 2022 Perfect Game Preseason All-ACC

NOTRE DAME CAREER SUMMARY

Year	era	w-l	арр	gs	cg	sho	s۷	ip	h	r	er	bb	so	2b	3b	hr	bf	bavg	wp	hbp	bk	sfa	sha
2021	3.21	8-2	15	14	3	1/0	0	92.2	82	38	33	22	68	17	0	8	378	.234	1	3	0	2	1
2021 2022	0.69	2-0	2	2	0	0/0	0	13.0	8	3	1	1	19	1	0	0	45	.182	1	0	0	0	0
TOTAL	2.90	10-2	17	16	3	1/0	0	105.2	90	41	34	23	87	18	0	8	423	.228	2	3	0	2	1

P	eb 19	Opponent at Stetson vs Monmouth-1	G S *	IP 6.0	H 5	R 1	ER 0	BB 0	SO 8	2B 0	3B 0	HR 0	W P 0	BK HI	B P I	BB	Score 5-3 16-2	W-L 1-0 2-0	S v 0	ERA 0.00 0.69	NP 85 100
	otals	vs wommoun-1	2	13.0	8	3	1	1	19	1	0	0	1	0	0	0	21-5		0	0.69	-

#29 LIAM SIMON



Junior/RHP

Career Highs
IP: 4.0 (3/6/21 at CU)

Strikeouts: 8 (3/6/21 at CU)

News	&	Note
	~	

CAREER SUMMARY

Year	era	w-l	арр	gs	cg	sho	sv	ip	h	r	er	bb	so	2b	3b	hr	bf	bavg	wp	hbp	bk	sfa	sha
2020 2021 2022	4.26	1-0	4	0	0	0/0	0	6.1	3	3	3	5	7	1	0	1	27	.158	2	2	0	1	0
2021	3.20	5-1	18	1	0	0/1	1	25.1	19	11	9	24	33	4	0	3	120	.207	5	2	1	2	0
2022	0.00	0-0	1	0	0	0/0	0	3.0	0	0	0	2	5	0	0	0	11	.000	0	1	0	0	0
TOTAL	3.12	6-1	23	1	0	0/1	1	34.2	22	14	12	31	45	5	0	4	158	.185	7	5	1	3	0

Date Opponent Feb 18 vs Manhattan	GS	1 P 3.0	H 0	R 0	ER 0	ВВ 2	so 5	2B 0	3B 0	HR 0	W P 0	BK HE	3 P	IBB 0	Score 17-2	W-L 0-0	S v 0	ERA 0.00	NP 41
Totals	0	3.0	0	0	0	2	5	0	0	0	0	0	1	0	17-2	0-0	0	0.00	-

#30 DM JEFFERSON



Freshman/OF

Career Highs

Hits: 2 (2x, MR 2/25/22 vs. MC) **Runs:** 2 (2/18/22 vs. MC) **RBI:** 3 (2/25/22 vs. MC)

SB: --

News & Notes

- Set a career high with 3 RBI against Marist (2/25/22)
- Set career bests in hits (2), runs (2) and RBI (2) against Manhattan (2/18/22)
- Made his collegiate debut against Manhattan (2/18/22)

CAREER SUMMARY

Year	avg	gp-gs	ab	r	h	2b	3b	hr	rbi	tb	slg%	bb	hbp	so	gdp	ob%	sf	sh	sb-att	ро	а	е	fld%
2022	.227	5-5	22	3	5	0	0	0	7	5	.227	1	0	3	0	.261	0	0	0-0	0	0	0	.000
TOTAL	.227	5-5	22	3	5	0	0	0	7	5	.227	1	0	3	0	.261	0	0	0-0	0	0	0	.000

Date Opponent Pos AB R H RBI 2B 3B HR BB SB CS HBP SAC SFGDP K	PO A	E Avg
Feb 18 vs Manhattan *dh 5 2 2 2 0 0 0 1 0 0 0 0 0 1	0 0	0 .40Ŭ
Feb 19 at Stetson *dh 4 0 0 0 0 0 0 0 0 0 0 0 1	0 0	0 .222
Feb 20 vs Delaware *dh 4 0 0 0 0 0 0 0 0 0 0 0 0 0 0	0 0	0 .154
Feb 25 vs Marist *dh 3 1 2 3 0 0 0 0 0 0 0 0 0 0	0 0	0 .250
Feb 26 vs Monmouth-1 *dh 6 0 1 2 0 0 0 0 0 0 0 0 0 1	0 0	0 .227
Totals 5gs 22 3 5 7 0 0 0 1 0 0 0 0 0 3	0 0	0 .227

#31 CADEN AOKI



Freshman/RHP

Career Highs IP: 3.1 (2/2/0/22 vs. DU) Strikeouts: 3 (2/20/22 vs. DU)

News & Notes

• Made his collegiate debut against Delaware (2/20/22)

CAREER SUMMARY

Year	era	w-l	арр	gs	cg	sho	sv	ip	h	r	er	bb	S O	2b	3b	hr	bf	bavg	wp	hbp	bk	sfa	sha
2022	2.70	0-1	1	0	0	0/0	0	3.1	2	1	1	1	3	0	0	1	13	.167	0	0	0	0	0
TOTAL	2.70	0-1	1	0	0	0/0	0	3.1	2	1	1	1	3	0	0	1	13	.167	0	0	0	0	0

Date Opponent Feb 20 vs Delaware	GS	IP 3.1	Н 2	R 1	ER 1	ВВ 1	so 3	2B 0	3B 0	HR 1	W P	вк н	1 BP	IBB 0	Score 4-5	W-L 0-1	S v 0	ERA 2.70	NP 40
Totals	0	3.1	2	1	1	1	3	Ö	Ŏ	1	Ŏ	Ŏ	Ŏ	Ŏ	4-5	0-1	Ŏ	2.70	-

#32 MATT BEDFORD



Sophomore/RHP

Career Highs IP: --Strikeouts: -- News & Notes

• Missed the 2021 season due to injury

	DEED	CILLA	MADV	,
(//	KFFK	NII M	MARV	

2022 GAME-BY-GAME

#33 RADEK BIRKHOLZ



Freshman/RHP

Career Highs IP: 2.0 (2/26/22~1 vs. MU) Strikeouts: 3 (2/26/22~1 vs. MU)

News & Notes

- Made his collegiate debut against Monmouth (2/26/22~1)
- 2021 Gatorade Colorado Player of the Year

CAREER SUMMARY

Year	era	w-l	арр	gs	cg	sho	sv	ip	h	r	er	bb	80	2b	3b	hr	bf	bavg	wp	hbp	bk	sfa	sha
2022	0.00	0-0	1	0	0	0/0	0	2.0	0	0	0	2	3	0	0	0	7	.000	0	0	0	0	0
TOTAL	0.00	0-0	1	0	0	0/0	0	2.0	0	0	0	2	3	0	0	0	7	.000	0	0	0	0	0

Date Feb 26	Opponent vs Monmouth-1	GS	1 P 2.0	н 0	R 0	ER 0	вв 2	so 3	2B 0	3B 0	HR 0	W P	вк н 0	•	IBB 0	Score 16-2	W-L 0-0	S v 0	ERA 0.00	N P 32
Totals		0	2.0	0	0	0	2	3	0	0	0	0	0	0	0	16-2	0-0	0	0.00	-

#36 ZACH KEMPE Freshman/RHP Career Highs IP: -Strikeouts: - Notre Dame Career Summary

NOTRE DAME CAREER SUMMARY	
2022 GAME-BY-GAME	

#37 MATT LAZZARO



Graduate Student/LHP

Career Highs IP: 7.0, vs. USC (3/3/20) Strikeouts: 9, vs. WCU (4/20/19)

News & Notes

• Graduate transfer from Houston. Originally began his collegiate career at Furman

	CARFFR	

2022 GAME-BY-GAME	

#40 AIDAN KRUPP Freshman/RHP Career Highs IP: -Strikeouts: - CAREER SUMMARY 2022 GAME-BY-GAME

#41 JACKSON DENNIES



Sophomore/RHP

Career Highs

IP: 1.0 (4x, MR 2/18/22 vs. MC) **Strikeouts:** 1 (3x, MR 2/18/22

vs. MC)

News & Notes

• Tied a career high with 1.0 innings pitched and 1 strikeout against Manhattan (2/18/22)

CAREER SUMMARY

Year	era	w-l	арр	gs	сg	sho	sv	ip	h	r	er	bb	so	2b	3 b	hr	bf	bavg	wp	hbp	bk	sfa	sha
2021	15.00	0-0	3	0	0	0/0	0	3.0	7	5	5	2	2	1	1	0	16	.500	0	0	0	0	0
2022	0.00	0-0	1	0	0	0/0	0	1.0	0	0	0	0	1	0	0	0	3	.000	0	0	0	0	0
TOTAL	11.25	0-0	4	0	0	0/0	0	4.0	7	5	5	2	3	1	1	0	19	.412	0	0	0	0	0

Date Opponent Feb 18 vs Manhattan	GS	IP 1.0	H 0	R 0	ER 0	BB 0	so 1	2B 0	3B 0	HR 0	W P 0	вк нв 0	P II		Score 17-2	W-L 0-0	S v 0	ERA 0.00	NP 14
Totals	0	1.0	0	0	0	0	1	0	0	0	0	0	0	0	17-2	0-0	0	0.00	-

#42 BROOKS COETZEE III



Senior/OF

Career Highs Hits: 4 (2/18/22 vs. MC) Runs: 3 (2/28/20 at PC) HR: 2 (2/18/22 vs. MC)

RBI: 5 (2/28/21 at WF)

News & Notes

• Set a career high with 2 home runs and 4 hits against Manhattan (2/18/22)

CAREER SUMMARY

Year	avg	gp-gs	ab	r	h	2b	3 b	hr	rbi	tb	slg%	bb	hbp	so	gdp	ob%	sf	sh	sb-att	ро	а	e fld%
2019	.217	20-13	46	5	10	2	0	0	4	12	.261	3	3	12	0	.308	0	1	0-0	20	0	2 .909
2020	.244	13-12	45	16	11	2	0	1	6	16	.356	11	5	11	0	.443	0	0	2-2	28	0	0 1.000
2021 2022	.274	44-37	146	25	40	8	1	6	29	68	.466	9	6	38	3	.337	2	1	11-13	73	3	1 .987
2022	.304	6-6	23	4	7	1	0	2	4	14	.609	3	0	6	0	.385	0	0	0-1	3	1	0 1.000
TOTAL	.262	83-68	260	50	68	13	1	9	43	110	.423	26	14	67	3	.358	2	2	13-16	124	4	3 .977

2022 GAME-BY-GAME

Date Feb 18 Feb 19 Feb 20 Feb 25 Feb 26 Totals	Opponent vs Manhattan at Stetson vs Delaware vs Marist vs Monmouth-1 vs Monmouth-2	Pos * of	AB 5 4 3 4 3 4 23	R 2 1 0 1 0 0 4	H 4 1 0 0 1 1	RBI 4 0 0 0 0 0	2B 0 0 0 0 0 1	3B 0 0 0 0 0	HR 2 0 0 0 0	BB 0 0 1 1 1 0	\$B 0 0 0 0 0	CS F 0 0 0 0 1	0 0 0 0 0 0 0	c 0000000	SF G 0 0 0 0 0	0 0 0 0 0 0	K 1 1 2 1 0 1	PO 0 1 0 1 0 1	A 1 0 0 0 0	E 0 0 0 0	Avg .800 .556 .417 .312 .316 .304
Totals		6gs	23	4	7	4	1	0	2	3	0	1	0	0	0	0	6	3	1	0	.304

On base pct. .385 • Slugging pct. .609

#43 WILL MERCER



Senior/LHP

Career Highs
IP: 7.0 (6/5/21 vs. UC)
Strikeouts: 5 (2x, MR 3/23/21 at Valpo)

_	
	News & Notes
	•
l	
l	
l	

CAREER SUMMARY

Year	era	w-l	арр	gs	сg	sho	sv	ip	h	r	er	bb	s o	2b	3b	hr	bf	bavg	wp	hbp	bk	sfa	sha
2020	5.93	1-0	4	4	0	0/1	0	13.2	13	9	9	3	12	2	0	1	60	.255	2	5	0	1	0
2021	4.92	4-3	18	11	0	0/2	2	56.2	63	33	31	19	44	7	0	6	251	.278	0	3	1	1	1
TOTAL	5.12	5-3	22	15	0	0/3	2	70.1	76	42	40	22	56	9	0	7	311	.273	2	8	1	2	1



#45 ALEX RAO



Senior/RHP

Career Highs
IP: 5.1 (3/21/21 vs DU)
Strikeouts: 8 (4/10/21 vs GT)

News & Notes

CAREER SUMMARY

Year	era	w-l	арр	gs	сg	sho	sv	ip	h	r	er	b b	so	2b	3 b	hr	bf	bavg	wp	hbp	bk	sfa	sha
2019	9.45	0-0	5	0	0	0/0	0	6.2	12	8	7	4	4	3	0	0	36	.400	1	1	0	1	0
2020	6.08	0-0	4	4	0	0/0	0	13.1	16	10	9	7	14	5	0	1	62	.296	2	1	0	0	0
2021	3.16	2-1	15	1	0	0/3	2	37.0	20	14	13	23	36	4	0	3	149	.164	4	3	0	1	0
2022	0.00	0-0	1	0	0	0/1	0	1.1	0	0	0	0	3	0	0	0	4	.000	0	0	0	0	0
TOTAL	4.47	2-1	25	5	0	0/4	2	58.1	48	32	29	34	57	12	0	4	251	.229	7	5	0	2	0

Date Opponent Feb 26 vs Monmouth-2	G S	IP 1.1	Н 0	R 0	er 0	BB 0	so 3	2B 0	3 B 0	HR 0	W P 0	вк н	ВР 0	IBB 0	Score 9-0	W-L 0-0	S v 0	ERA 0.00	NP 15
Totals	0	1.1	0	0	0	0	3	0	0	0	0	0	0	0	9-0	0-0	0	0.00	-

#47 TONY LINDWEDEL



Sophomore/C

Career Highs Hits: 1 (2/25/22 vs. MC) Runs: 2 (2/25/22 vs. MC)

RBI: --

News & Notes

• Made his collegiate debut against Marist (2/25/22)

CAREER SUMMARY

Year	avg	gp-gs	ab	r	h	2b	3b	hr	rbi	tb slg%	bb	hbp	so	gdp ob%	sf	sh	sb-att	ро	а	e fld%
2022	1.000	2-0	1	3	1	0	0	0	0	1 1.000	1	0	0	0 1.000	0	0	0-0	4	0	0 1.000
TOTAL	1.000	2-0	1	3	1	0	0	0	0	1 1.000	1	0	0	0 1.000	0	0	0-0	4	0	0 1.000

2022 GAME-BY-GAME

Date	Opponent	Pos	AB	R	н	RBI	2B	3B	HR	ВВ	SB	CS H	BP SA	С	SF G	DP	K	РΟ	Α	E Avg
Date Feb 25	vs Marist	ph/c	1	2	1	0	0	0	0	1	0	0	0	0	0	0	0	3	0	0 1.00Ŏ
Feb 26 Totals	vs Monmouth-1	pr/c	0	1	0	0	0	0	0	0	0	0	0	0	0	0	0	1	0	0 1.000
Totals		0ġs	1	3	1	0	0	0	0	1	0	0	0	0	0	0	0	4	0	0 1.000

On base pct. 1.000 • Slugging pct. 1.000

#49 RICKY REETH Freshman/RHP Career Highs IP: -Strikeouts: - CAREER SUMMARY 2022 GAME-BY-GAME

#50 SAMMY COOPER



Sophomore/RHP

Career Highs
IP: 2.0 (2/25/22 vs MC)
Strikeouts: 3 (2/25/22 vs. MC)

News & Notes

- Made his collegiate debut against Marist (2/25/22)
- Missed the 2021 season due to injury

CAREER SUMMARY

Year	era	w-l	арр	gs	сg	sho	sv	ip	h	r	er	bb	so	2b	3b	hr	bf	bavg	wp	hbp	bk	sfa	sha
	9.00	0-0	1	0	0	0/0	0	2.0	3	2	2	2	3	0	0	1	12	.300	0	0	0	0	0
TOTAL	9.00	0-0	1	0	0	0/0	0	2.0	3	2	2	2	3	0	0	1	12	.300	0	0	0	0	0

Date Opponent Feb 25 vs Marist Totals	GS	2.0	3	2	2	2	3	0	0	1	0	BK HBP 0 0	0	20-2	0-0	S v 0	ERA 9.00	
Totals	0	2.0	3	2	2	2	3	0	0	1	0	0 0	0	20-2	0-0	0	9.00	-

#52 RYAN MCLINSKEY



Graduate Student/RHP

Career Highs
IP: 6.2 (3x, MR 5/7/21 at XU)
Strikeouts: 10 (4/30/21 vs. GU)

News & Notes

- Made his Notre Dame debut against Stetson (2/19/22)
- Graduate transfer from Seton Hall

NOTRE DAME CAREER SUMMARY

Year	era	w-l	арр	gs	cg	sho	sv	ip	h	r	er	bb	so	2b	3b	hr	bf	bavg	wp	hbp	bk	sfa	sha
2022	0.00	0-0	2	0	0	0/1	1	4.2	4	2	0	2	10	1	0	0	21	.211	0	0	0	0	0
TOTAL	0.00	0-0	2	0	0	0/1	1	4.2	4	2	0	2	10	1	0	0	21	.211	0	0	0	0	0

Da Fe	eb 19	Opponent at Stetson	GS	1 P 3.0	Н 3	R 2	ER 0	вв 0	so 6	2B 1	3B 0	н R 0	W P 0	вк не	P IB	3 B \$	Score 5-3	W-L 0-0	Sv 1	ERA 0.00	NP 38
Fe	eb 26	vs Monmouth-2		1.2	1	0	0	2	4	0	0	0	0	0	0	0	9-0	0-0	1	0.00	32
To	otals		0	4.2	4	2	0	2	10	1	0	0	0	0	0	0	14-3	0-0	1	0.00	-

TI	HE LAST TIME
	Ryan Cole, February 26, 2022 vs. M
	Nick Podkul April 21 2017 at #10 \

PLAYER HIT A GRAND SLAM Ryan Cole, February 26, 2022 vs. Monmouth (16-2 win/game one of DH) PLAYER LED OFF A GAME WITH A HR Nick Podkul, April 21, 2017 at #19 Virginia (14-4 loss/game one of DH) PLAYER HAD A FIRST INNING HR (NOT LEAD OFF) Niko Kavadas, June 5, 2021 vs. UConn (26-3 win) PLAYER LED OFF AN INNING WITH A HOMER Niko Kavadas, June 6, 2021 vs. Central Michigan (14-2 win) PLAYER HIT FOR THE CYCLE Zak Kutsulis, March 11, 2016 at #4 Louisville (4-5; 1B, HR, 3B, RBI 2B) PLAYER HIT TWO HOME RUNS IN ONE GAME Brooks Coetzee III, February 18, 2022 vs. Manhattan (17-2 win) PLAYER HIT THREE HOME RUNS IN A GAME Jake Shepski, March 24, 2016 at Virginia Tech (5-6, 3 HR, 2B, 3B, 9 RBI, 4 R, 17 TB) PLAYER HIT AN INSIDE-THE-PARK HOME RUN Ryan Cole, March 20, 2021, vs. Duke PLAYER HAD 8 AT BATS IN A GAME Frank DeSico & Charlie Markson, May 3, 2013 vs USF (8-2 loss in 19) PLAYER SCORED FOUR RUNS IN A GAME Niko Kavadas, June 5, 2021 vs UConn (3-4, 2 HR, 2 BB, 8 RBI, 5 R) PLAYER HAD 4 HITS IN A GAME Ryan Cole, February 26, 2022 vs. Monmouth~1 (4-4, 1 HR, 3 R, 4 RBI)
PLAYER HAD A FIRST INNING HR (NOT LEAD OFF) Niko Kavadas, June 5, 2021 vs. UConn (26-3 win) PLAYER LED OFF AN INNING WITH A HOMER Niko Kavadas, June 6, 2021 vs. Central Michigan (14-2 win) Zak Kutsulis, March 11, 2016 at #4 Louisville (4-5; 1B, HR, 3B, RBI 2B) PLAYER HIT FOR THE CYCLE Zak Kutsulis, March 11, 2016 at #4 Louisville (4-5; 1B, HR, 3B, RBI 2B) PLAYER HIT TWO HOME RUNS IN ONE GAME Brooks Coetzee III, February 18, 2022 vs. Manhattan (17-2 win) PLAYER HIT THREE HOME RUNS IN A GAME Jake Shepski, March 24, 2016 at Virginia Tech (5-6, 3 HR, 2B, 3B, 9 RBI, 4 R, 17 TB) PLAYER HIT AN INSIDE-THE-PARK HOME RUN Ryan Cole, March 20, 2021, vs. Duke PLAYER HAD 8 AT BATS IN A GAME Frank DeSico & Charlie Markson, May 3, 2013 vs USF (8-2 loss in 19) PLAYER SCORED FOUR RUNS IN A GAME Jared Miller, February 28, 2021 at No. 16 Wake Forest (3-5, 4 R, 1 RBI) PLAYER HAD 4 HITS IN A GAME Niko Kavadas, June 5, 2021 vs. Monmouth ~1 (4-4, 1 HR, 3 R, 4 RBI)
PLAYER LED OFF AN INNING WITH A HOMER Niko Kavadas, June 6, 2021 vs. Central Michigan (14-2 win) Zak Kutsulis, March 11, 2016 at #4 Louisville (4-5; 1B, HR, 3B, RBI 2B) PLAYER HIT TWO HOME RUNS IN ONE GAME Brooks Coetzee III, February 18, 2022 vs. Manhattan (17-2 win) PLAYER HIT THREE HOME RUNS IN A GAME Jake Shepski, March 24, 2016 at Virginia Tech (5-6, 3 HR, 2B, 3B, 9 RBI, 4 R, 17 TB) PLAYER HIT AN INSIDE-THE-PARK HOME RUN Ryan Cole, March 20, 2021, vs. Duke PLAYER HAD 8 AT BATS IN A GAME Frank DeSico & Charlie Markson, May 3, 2013 vs USF (8-2 loss in 19) PLAYER SCORED FOUR RUNS IN A GAME Jared Miller, February 28, 2021 at No. 16 Wake Forest (3-5, 4 R, 1 RBI) PLAYER SCORED FIVE RUNS IN A GAME Niko Kavadas, June 5, 2021 vs UConn (3-4, 2 HR, 2 BB, 8 RBI, 5 R) PLAYER HAD 4 HITS IN A GAME Ryan Cole, February 26, 2022 vs. Monmouth~1 (4-4, 1 HR, 3 R, 4 RBI)
PLAYER HIT FOR THE CYCLE Zak Kutsulis, March 11, 2016 at #4 Louisville (4-5; 1B, HR, 3B, RBI 2B) PLAYER HIT TWO HOME RUNS IN ONE GAME Brooks Coetzee III, February 18, 2022 vs. Manhattan (17-2 win) Jake Shepski, March 24, 2016 at Virginia Tech (5-6, 3 HR, 2B, 3B, 9 RBI, 4 R, 17 TB) PLAYER HIT AN INSIDE-THE-PARK HOME RUN Ryan Cole, March 20, 2021, vs. Duke PLAYER HAD 8 AT BATS IN A GAME Frank DeSico & Charlie Markson, May 3, 2013 vs USF (8-2 loss in 19) PLAYER SCORED FOUR RUNS IN A GAME Jared Miller, February 28, 2021 at No. 16 Wake Forest (3-5, 4 R, 1 RBI) PLAYER SCORED FIVE RUNS IN A GAME Niko Kavadas, June 5, 2021 vs UConn (3-4, 2 HR, 2 BB, 8 RBI, 5 R) PLAYER HAD 4 HITS IN A GAME Ryan Cole, February 26, 2022 vs. Monmouth~1 (4-4, 1 HR, 3 R, 4 RBI)
PLAYER HIT TWO HOME RUNS IN ONE GAME Brooks Coetzee III, February 18, 2022 vs. Manhattan (17-2 win) PLAYER HIT THREE HOME RUNS IN A GAME Jake Shepski, March 24, 2016 at Virginia Tech (5-6, 3 HR, 2B, 3B, 9 RBI, 4 R, 17 TB) Ryan Cole, March 20, 2021, vs. Duke PLAYER HAD 8 AT BATS IN A GAME Frank DeSico & Charlie Markson, May 3, 2013 vs USF (8-2 loss in 19) PLAYER SCORED FOUR RUNS IN A GAME Jared Miller, February 28, 2021 at No. 16 Wake Forest (3-5, 4 R, 1 RBI) PLAYER SCORED FIVE RUNS IN A GAME Niko Kavadas, June 5, 2021 vs UConn (3-4, 2 HR, 2 BB, 8 RBI, 5 R) PLAYER HAD 4 HITS IN A GAME Ryan Cole, February 26, 2022 vs. Monmouth~1 (4-4, 1 HR, 3 R, 4 RBI)
PLAYER HIT THREE HOME RUNS IN A GAME PLAYER HIT AN INSIDE-THE-PARK HOME RUN Ryan Cole, March 24, 2016 at Virginia Tech (5-6, 3 HR, 2B, 3B, 9 RBI, 4 R, 17 TB) Ryan Cole, March 20, 2021, vs. Duke PLAYER HAD 8 AT BATS IN A GAME Frank DeSico & Charlie Markson, May 3, 2013 vs USF (8-2 loss in 19) PLAYER SCORED FOUR RUNS IN A GAME Jared Miller, February 28, 2021 at No. 16 Wake Forest (3-5, 4 R, 1 RBI) PLAYER SCORED FIVE RUNS IN A GAME Niko Kavadas, June 5, 2021 vs UConn (3-4, 2 HR, 2 BB, 8 RBI, 5 R) PLAYER HAD 4 HITS IN A GAME Ryan Cole, February 26, 2022 vs. Monmouth~1 (4-4, 1 HR, 3 R, 4 RBI)
PLAYER HIT AN INSIDE-THE-PARK HOME RUN Ryan Cole, March 20, 2021, vs. Duke PLAYER HAD 8 AT BATS IN A GAME Frank DeSico & Charlie Markson, May 3, 2013 vs USF (8-2 loss in 19) PLAYER SCORED FOUR RUNS IN A GAME Jared Miller, February 28, 2021 at No. 16 Wake Forest (3-5, 4 R, 1 RBI) PLAYER SCORED FIVE RUNS IN A GAME Niko Kavadas, June 5, 2021 vs UConn (3-4, 2 HR, 2 BB, 8 RBI, 5 R) PLAYER HAD 4 HITS IN A GAME Ryan Cole, February 26, 2022 vs. Monmouth~1 (4-4, 1 HR, 3 R, 4 RBI)
PLAYER HAD 8 AT BATS IN A GAME Frank DeSico & Charlie Markson, May 3, 2013 vs USF (8-2 loss in 19) PLAYER SCORED FOUR RUNS IN A GAME Jared Miller, February 28, 2021 at No. 16 Wake Forest (3-5, 4 R, 1 RBI) PLAYER SCORED FIVE RUNS IN A GAME Niko Kavadas, June 5, 2021 vs UConn (3-4, 2 HR, 2 BB, 8 RBI, 5 R) PLAYER HAD 4 HITS IN A GAME Ryan Cole, February 26, 2022 vs. Monmouth~1 (4-4, 1 HR, 3 R, 4 RBI)
PLAYER SCORED FOUR RUNS IN A GAME Jared Miller, February 28, 2021 at No. 16 Wake Forest (3-5, 4 R, 1 RBI) PLAYER SCORED FIVE RUNS IN A GAME Niko Kavadas, June 5, 2021 vs UConn (3-4, 2 HR, 2 BB, 8 RBI, 5 R) PLAYER HAD 4 HITS IN A GAME Ryan Cole, February 26, 2022 vs. Monmouth~1 (4-4, 1 HR, 3 R, 4 RBI)
PLAYER SCORED FIVE RUNS IN A GAME Niko Kavadas, June 5, 2021 vs UConn (3-4, 2 HR, 2 BB, 8 RBI, 5 R) PLAYER HAD 4 HITS IN A GAME Ryan Cole, February 26, 2022 vs. Monmouth~1 (4-4, 1 HR, 3 R, 4 RBI)
PLAYER HAD 4 HITS IN A GAME Ryan Cole, February 26, 2022 vs. Monmouth~1 (4-4, 1 HR, 3 R, 4 RBI)
DIAVED HAD FILITE IN A CAME
PLAYER HAD 5 HITS IN A GAME Jake Johnson, May 16, 2017 vs. Western Michigan (5-5, 2 RBI, R)
PLAYER HAD 6 HITS IN A GAME Steve Sollmann, June 1, 2002 vs South Alabama NCAAs (6-7; 25-1 win)
PLAYER HAD 6 RBI IN A GAME Ryan Cole, June 5, 2021 vs. UConn (26-3 win)
PLAYER HAD 7 RBI IN A GAME Eric Gilgenbach, Feb. 18, 2018 at #9 LSU (11-3 win)
PLAYER HAD 8+ RBI IN A GAME Niko Kavadas, June 5, 2021 vs UConn (3-4, 2 HR, 2 BB, 5 R, 8 RBI)
PLAYER HAD 2 GROUND-RULE DOUBLES IN A GAME Kyle Fiala, April 28, 2015 vs. Michigan State (9-6 loss in 12)
PLAYER HAD 3 DOUBLES IN A GAME Robert Youngdahl, March 14, 2015 at Clemson (11-6 win)
PLAYER HIT 2 TRIPLES IN A GAME Jake Shepski, Apr. 22, 2015 vs Chicago State (3-4, 2 3B, 1 2B, 3 RBI, 2 R in 10-0 win)
PLAYER HIT 3 TRIPLES IN A GAME Bob Roemer, Apr. 15, 1973 vs Xavier (11-3 win)
PLAYER RECORDED 10-14 TOTAL BASES Brooks Coetzee III vs. Manhattan (4-5, 2 HR, 2 1B - 10 TB)
PLAYER RECORDED 15+ TOTAL BASES Jake Shepski, March 24, 2016 at Virginia Tech (5-6, 3 HR, 2B, 3B, 9 RBI, 4 R, 17 TB)
PLAYER WALKED THREE TIMES IN A GAME Jack Brannigan, April 27, 2021 vs. Valpo (8-7 win)
PLAYER WALKED FOUR TIMES IN A GAME Jared Miller, February 26, 2022 vs. Monmouth ~ 1 (2-2, 4 BB, 1 RBI in 16-2 win)
PLAYER WAS HIT BY A PITCH THREE OR MORE TIMES Brett Lilley, Apr. 18, 2008 at West Virginia (0-3, 3 HBP, 2 R, RBI)
PLAYER STRUCK OUT FIVE OR MORE TIMES IN A GAME Ross Brezovsky, June 2, 2006 vs Coll. of Charleston in NCAA Lexington, Ky. Regional (2-8, 6 K)
PLAYER HAD TWO SAC BUNTS IN A GAME Daniel Jung, April 26, 2017 vs. Eastern Michigan (0-2, 2 SAC)
PLAYER HAD TWO SAC FLIES IN A GAME Daniel Jung, April 2, 2017 vs. NC State (9-2 loss)
PLAYER STOLE 3 BASES IN A GAME Spencer Myers, April 24, 2021 at Boston College (5-2 win)
PLAYER STRANDED 6-9 RUNNERS ON BASE Patrick McDonald, March 21, 2017 vs. Northern Illinois (1-5, 1 RBI, 2 R, 6 LOB)
PLAYER STRANDED 10 OR MORE RUNNERS ON BASE Evan Sharpley, May 19, 2009 vs St. John's (1-6, RBI, 10 LOB)
NOTRE DAME STOLE FOUR OR MORE BASES IN A GAME 4, February 26, 2022~1 vs. Monmouth (16-2 win)
NOTRE DAME STOLE EIGHT OR MORE BASES IN A GAME 14, March 26, 2019 vs. Chicago State (6-3 win)
NOTRE DAME WAS WALKED 10 OR MORE TIMES IN A GAME 12, March 26, 2019 vs. Chicago State (6-3 win)
NOTRE DAME WAS HIT BY FIVE OR MORE PITCHES IN A GAME 6, Feb. 19, 2015 vs Incarnate Word (14-1 win)
NOTRE DAME HIT THREE HOMERS IN AN INNING 6th inning vs. Central Michigan (Niko Kavadas, David LaManna, Ryan Cole), June 4, 2021
NOTRE DAME HIT THREE HOMERS IN A GAME vs. Manhattan (Brooks Coetzee III (2), Jack Zyska), February 18, 2022
NOTRE DAME HIT FOUR HOMERS IN A GAME vs. Central Michigan (Niko Kavadas (2), Ryan Cole, David LaManna); June 4, 2021
NOTRE DAME HIT FIVE HOMERS IN A GAME vs. Central Michigan (Carter Putz (2), Ryan Cole, Brooks Coetzee, Niko Kavadas), June 6, 2021
NOTRE DAME HIT SIX HOMERS IN A GAME vs. UConn (Niko Kavadas (2), Ryan Cole, Carter Putz, Brooks Coetzee & David LaManna), June 5, 2021
NOTRE DAME HIT BACK-TO-BACK HOME RUNS Nick Podkul & Matt Vierling, May 15, 2018 (19-10 win over Northwestern)
NOTRE DAME WON ON A WALK-OFF HIT (NOT HR) Zack Prajzner, April 14, 2019 (4-3 win over No. 21 North Carolina, walk-off single)
NOTRE DAME WON ON A WALK-OFF WILD PITCH vs. Akron (Macon, Ga.), Feb. 28, 2015 (5-4 win)

THE LAST TIME

NOTRE DAME WON ON A WALK-OFF HOME RUN	Ryan Cole (3/27/21 vs. No. 6 Louisville; 2-run homer in the 9th; 5-3 win)
NOTRE DAME WON ON A WALK-OFF ERROR	vs. Wake Forest, April 1, 2016 (E6 on Throw, 6-5 win)
NOTRE DAME WON ON A WALK-OFF WALK	Niko Kavadas, May 11, 2019 (5-4 win over Canisius)
NOTRE DAME WON ON A WALK-OFF BALK	Daniel Jung, May 12, 2019 (3-2 win (11) over Canisius)
AN OPPONENT HIT THREE HOME RUNS IN ONE GAME	Adam Duvall (at Louisville), Apr. 26, 2009 (4-4, 3 HR, 7 RBI in 13-12 ND win)
AN OPPONENT HIT A WALK-OFF HOME RUN	Aidan Kane (Delaware), February 20, 2022 in DeLand, Fla. (Solo HR in 9th; DU 5 - ND 4)
Pitching Categories	
PITCHER THREW A NO-HITTER	Brian Piotrowicz, May 11, 1988 vs Ball State (2-0 win)
PITCHER THREW A PERFECT GAME	Never
PITCHER(S) THREW A ONE-HITTER	Sam Elam (9 IP, 1 H) & Tony Langford (W, 1 IP, 0 H), Apr. 18, 2007 vs Purdue (1-0 win/10 inn.)
PITCHER(S) THREW A TWO-HITTER	Nick McCarty (9.0 IP, 2 H, 1 R, 0 ER, 1 BB, 6 K) April 8, 2014 at Chicago St. (6-1 win)
PITCHER(S) THREW A THREE-HITTER	M. Hearne (7.0 IP, 3 H, 1 R, 1 ER, 2 BB, 4 SO) & S. Guenther (2.0 IP, 2 SO) May 14, 2016 at #16 UNC (3-1 win)
PITCHER THREW A COMPLETE GAME	John Michael Bertrand (9.0 IP, 5 H, 0 R, 0 ER, 1 BB, 6 K, 108 pitches) June 4, 2021 vs. Central Michigan (10-0 win)
PITCHER THREW A COMPLETE GAME (9-innings)	John Michael Bertrand (9.0 IP, 5 H, 0 R, 0 ER, 1 BB, 6 K, 108 pitches) June 4, 2021 vs. Central Michigan (10-0 win)
PITCHER THREW A COMPLETE GAME (10-innings)	Adam Norton (10 IP, 12 H, 2 ER, 6 K, 1 BB), May 4, 2013 vs USF (4-3 loss)
PITCHER THREW A HOME COMPLETE GAME	John Michael Bertrand (9.0 IP, 5 H, 0 R, 0 ER, 1 BB, 6 K, 108 pitches) June 4, 2021 vs. Central Michigan (10-0 win)
PITCHER THREW A HOME COMPLETE GAME (10-innings)	Adam Norton (10 IP, 12 H, 2 ER, 6 K, 1 BB), May 4, 2013 vs USF (4-3 loss)
PITCHER THREW A ROAD COMPLETE GAME (9-innings)	John Michael Bertrand (9.0 IP, 2 H, 2 R, 1 ER, 0 BB, 8 K, 95 pitches) May 20, 2021 vs. Virginia Tech (8-2 win)
PITCHER THREW A MIDWEEK COMPLETE GAME	Michael Hearne (9.0 IP, 7 H, 0 R, 0 ER, 0 BB, 2 K, 91 pitches) April 19, 2016 at #21 Mich. St. (1-0 win)
PITCHER THREW A MIDWEEK COMPLETE GAME SHUTOUT	Michael Hearne (9.0 IP, 7 H, 0 R, 0 ER, 0 BB, 2 K, 91 pitches) April 19, 2016 at #21 Mich. St. (1-0 win)
PITCHER THREW 9.0+ INNINGS	Adam Norton (10 IP, 12 H, 2 ER, 6 K, 1 BB), May 4, 2013 vs USF (4-3 loss)
PITCHER THREW A COMPLETE GAME SHUTOUT	John Michael Bertrand (9.0 IP, 5 H, 0 R, 0 ER, 1 BB, 6 K, 108 pitches) June 4, 2021 vs. Central Michigan (10-0 win)
PITCHER THREW A COMPLETE GAME ACC SHUTOUT	Michael Hearne (9.0 IP, 7 H, 0 R, 0 ER, 0 BB, 5 K) April 12, 2014 vs Boston Coll. (@ Chicago St.) (7-0 win)
PITCHER THREW A COMPLETE GAME HOME SHUTOUT	John Michael Bertrand (9.0 IP, 5 H, 0 R, 0 ER, 1 BB, 6 K, 108 pitches) June 4, 2021 vs. Central Michigan (10-0 win)
PITCHER THREW A COMPLETE GAME ROAD SHUTOUT	Michael Hearne (9.0 IP, 7 H, 0 R, 0 ER, 0 BB, 2 K, 91 pitches) April 19, 2016 at #21 Michigan State (1-0 win)
PITCHER THREW BACK-TO-BACK COMPLETE GAMES (9-innings)	Michael Hearne, April 13, 2016 vs. Valparaiso (3-1 win) & April 19, 2016 at #21 Michigan State (1-0 win)
AN OPPOSING PITCHER NO-HIT NOTRE DAME	Mar. 26, 2010 at USF, Randy Fontanez (12K) (4-0 loss)
AN OPPOSING PITCHER THREW A COMPLETE GAME	Brian Brown, April 14, 2018, Game One (9.0 IP, 12-2 win for #2 NC State)
PITCHER ALLOWED 12-13 HITS IN A GAME	Sean Guenther, March 19, 2016 at #13 NC State, 7.0 IP, 12 H, 4 ER, 5 K
PITCHER ALLOWED 14+ HITS IN A GAME	Eric Maust, May 10, 2009 vs USF, 7.1 IP, 14 H, 4 ER, 4 K
PITCHER ALLOWED 10 ER IN A GAME	Ryan Richter, Apr. 10, 2010 vs Rutgers, 3.0 IP, 11 H, 10 ER, 2 K
PITCHER ALLOWED 11 ER IN A GAME	Cole Johnson, Apr. 17, 2009 vs West Virginia, 5.0 IP, 10 H, 11 ER, 3 K
PITCHER ALLOWED 12 ER IN A GAME	David Phelps, May 21, 2008 vs West Virginia, 5.2 IP, 10 H, 12 ER, 3 K
PITCHER WALKED 6 IN A GAME	Scott Tully, Feb. 22, 2018 vs. Saint Louis
PITCHER WALKED 7 IN A GAME	Pat Connaughton, Apr. 6, 2014 at #1 Florida State, 5.2 IP, 7 H, 4 ER, 7 BB, 5 K
PITCHER WALKED 8 OR MORE IN A GAME	Pat Connaughton, May 9, 2014 vs #22 Clemson, 8.0 IP, 3 H, 1 ER, 8 BB, 0 K
PITCHER STRUCK OUT 10-11 BATTERS IN A GAME	John Michael Bertrand, Feb. 26, 2022 vs. Monmouth~1 (7.0 IP. 11K)
PITCHER STRUCK OUT 12-14 BATTERS IN A GAME	Cameron Brown, Mar. 23, 2019 vs Florida State (9 IP. 12K)
PITCHER STRUCK OUT 15+ BATTERS IN A GAME	Aaron Heilman, Apr. 15, 2000 at West Virginia, 10 IP, 2 BB, 18 K
AN OPPOSING STARTING PITCHER PITCHED LESS THAN 1.0 INNING	North Carolina's Caden O'Brien, May 2, 2021 (0.0 IP, 1 H, 4 R, 4 ER, 3 BB, 19 pitches, No Decision)
AN OPPOSING PITCHER STRUCK OUT 10 OR MORE BATTERS IN A GAME	Emmett Sheehan - 10, April 23, 2021 at Boston College (3 H, 0 ER, 5 BB, 6.1 IP in 10-0 BC win)
AN OPPOSING PITCHER STRUCK OUT 15 OR MORE BATTERS IN A GAME	Kyle Hansen - 15 (St. John's-1), Apr. 21, 2011 (6-0 St. John's win)
PITCHER ALLOWED 3 HOME RUNS IN A GAME	Will Mercer - 3 vs. Wake Forest, February 27, 2021 (10-8 Wake win)
PITCHER ALLOWED 4 HOME RUNS IN A GAME	David Phelps, Apr. 25, 2008 vs St. John's, 6.2 IP, 12 H, 6 ER, 1 K
THENER VICTORIE HOURS HAVE A CHARLE	σατία τ πείρο, τητί. 25, 2000 το 3ε. ουίπο, 0.2 π, 12 π, 0 επ, 1 π

Т	HE LAST TIME
PITCHER STARTED SEASON 5-0 OR BETTER	Charlie Vorsheck, 2017 (5-0)
PITCHER RECORDED 10 WINS IN A SEASON	Adam Norton, 2013 (10-5)
PITCHER RECORDED 15 WINS IN A SEASON	Aaron Heilman, 2001 (15-0)
PITCHER HIT THREE OR MORE BATTERS IN A GAME	Nick McCarty, March 29, 2015 vs. Virginia (3 HBP in 6.1 IP)
NOTRE DAME SHUT OUT AN OPPONENT (1 OR MORE PITCHERS)	June 4, 2021 (10-0 vs. Central Michigan) (Bertrand 9.0 IP)
NOTRE DAME WAS SHUT OUT	April 23, 2021 at Boston College (10-0)
NOTRE DAME WAS SHUT OUT IN CONSECUTIVE GAMES	March 9-10, 2018 at Miami (3-0, 9-0)
NOTRE DAME WAS SHUT OUT IN THREE STRAIGHT GAMES	Mar. 2-4, 2012 at Texas State (6-0, 6-0, 5-0)
NOTRE DAME DID NOT WALK A BATTER	February 19, 2022 (John Michael Bertrand and Ryan McLinskey in 5-3 win over Stetson)
Fielding Categories	
PLAYER HAD 20 OR MORE FIELDING CHANCES IN A GAME	Trey Mancini (22), May 3, 2013 vs USF (8-2 loss, 19)
PLAYER HAD 15 OR MORE PUTOUTS IN A GAME	Zak Kutsulis (15), May 10, 2015 vs. #20 North Carolina (8-7 win)
PLAYER HAD 18 OR MORE PUTOUTS IN A GAME	Zak Kutsulis (19), March 21, 2015 vs Louisville (6-4 loss in 18)
PLAYER HAD 10 OR MORE ASSISTS IN A GAME	Mick Doyle (10), Apr. 18, 2010 at Seton Hall (7-4 win)
PLAYER COMMITTED THREE ERRORS IN A GAME	Lane Richards, Feb. 14, 2015 at Oklahoma (3 errors in 10-9 win)
PLAYER COMMITTED FOUR OR MORE ERRORS IN A GAME	Tommy Chase, Feb. 19, 2012 vs Purdue (4 errors in 15-8 loss)
NOTRE DAME HAD NO ERRORS IN A SERIES	March 19-21, 2021 vs. Duke; March 27-28, 2018 vs. Kent State (2 games)
NOTRE DAME COMMITTED FOUR ERRORS IN A GAME	June 12, 2021 at Mississippi State (9-8 loss)
NOTRE DAME COMMITTED FIVE ERRORS IN A GAME	Feb. 23, 2017 at UC Irvine (18-4 loss)
NOTRE DAME COMMITTED SIX ERRORS IN A GAME	Feb. 15, 2014 at Florida Atlantic (16-6 loss)
NOTRE DAME COMMITTED SEVEN OR EIGHT ERRORS IN A GAME(7)	Apr. 5, 2012 at Seton Hall-1 (5-4 loss)
NOTRE DAME COMMITTED NINE OR MORE ERRORS IN A GAME(9)	Feb. 19, 2012 vs Purdue (15-8 loss)
NOTRE DAME HAD TWO PLAYERS WITH 10 OR MORE PUTOUTS	Zak Kutsulis (11) & Ryan Lidge (10), April 26, 2015 at Wake Forest (5-4 loss, 11 innings)
Scoring & Miscellaneous Categories	
NOTRE DAME RECORDED 20 OR MORE HITS	20, Feb. 25, 2022 vs. Marist (20-2 win)
NOTRE DAME SCORED 20 OR MORE RUNS	20, Feb. 25, 2022 vs. Marist (20-2 win)
NOTRE DAME SCORED 30 OR MORE RUNS	34, May 25, 1900 vs Indiana (34-7 win)
NOTRE DAME SCORED 10 OR MORE RUNS IN AN INNING	April 24, 2021 at Boston College (12 run 8th inning in 13-9 win)
NOTRE DAME LEFT 15 OR MORE RUNNERS ON BASE	March 19, 2016 at #13 NC State (17 LOB in 8-4 win in 12 innings)
NOTRE DAME SURRENDERED A NINTH INNING LEAD	March 27, 2021 vs Louisville (led 3-2 in the ninth and won 5-3 in the ninth)
NOTRE DAME SURRENDERED AN EXTRA-INNING LEAD	March 11, 2016 at #4 Louisville (led 2-1 in 10th & 3-2 in 11th), gave up 1 in 10th & 2 in 11th, 4-3 loss in 11)
NOTRE DAME BEAT A RANKED TEAM	June 13, 2021 at No. 7 Mississippi State (9-1)
NOTRE DAME BEAT A RANKED TEAM ON THE ROAD	June 13, 2021 at No. 7 Mississippi State (9-1)
NOTRE DAME BEAT A TOP-5 TEAM AT HOME	#2 Miami, May 12, 1999 (1-0)
NOTRE DAME WON A SERIES AGAINST A RANKED TEAM	April 9-11, 2021 vs. No. 14 Georgia Tech (10-9, 7-0, 2-4)
NOTRE DAME WON A SERIES AGAINST A RANKED TEAM ON THE ROAD	April 3-5, 2021 at No. 17 Pitt (4-1, 2-3, 11-5)
NOTRE DAME SWEPT A SERIES AGAINST A RANKED TEAM	March 12-14, 2021 at #21 Virginia (10-5, 12-4, 8-3)
NOTRE DAME SWEPT A SERIES AGAINST A TOP-10 TEAM	April 10-12, 2015 vs #7 Florida State (5-2, 4-1, 2-1)
NOTRE DAME SWEPT A 3-GAME CONFERENCE SERIES	May 20-22, 2021 at Virginia Tech (ACC) (8-2, 4-0, 7-1)
NOTRE DAME SWEPT A 3-GAME CONFERENCE SERIES (HOME)	April 30-May 2, 2021 vs. North Carolina (ACC) (4-0, 13-12, 19-5)
NOTRE DAME SWEPT A 3-GAME CONFERENCE SERIES (ROAD)	May 20-22, 2021 at Virginia Tech (ACC) (8-2, 4-0, 7-1)
NOTRE DAME SWEPT A 3-GAME NON-CONFERENCE SERIES	Feb. 28-March 1, 2020 at Presbyterian (13-5, 10-4, 9-0)
NOTRE DAME SWEPT A 3-GAME NON-CONFERENCE SERIES (HOME)	May 11-12, 2019 vs Canisius (3-0, 5-4, 3-2)
NOTRE DAME SWEPT A 3-GAME NON-CONFERENCE SERIES (ROAD)	Feb. 28-March 1, 2020 at Presbyterian (13-5, 10-4, 9-0)

THE LAST TIME						
NOTRE DAME SWEPT A 3-GAME NON-CONFERENCE WEEKEND	Feb. 25-26, 2022 (Greenville) Marist (W, 20-2), Monmouth (16-2) & Monmouth (9-0)					
NOTRE DAME SWEPT A 4-GAME NON-CONFERENCE WEEKEND	Feb. 19-22, 2015 (Alamo Irish Classic) Incarnate Word (W, 14-1 & 11-1), Villanova (8-1) & Northwestern (7-3)					
NOTRE DAME WAS SWEPT IN A CONFERENCE SERIES	May 3-5, 2019, vs Louisville (0-2, 1-3, 2-8)					
NOTRE DAME WAS SWEPT IN A 3-GAME CONFERENCE SERIES	May 3-5, 2019, vs Louisville (0-2, 1-3, 2-8)					
NOTRE DAME WAS SWEPT IN A CONFERENCE SERIES (HOME)	May 3-5, 2019, vs Louisville (0-2, 1-3, 2-8)					
NOTRE DAME WAS SWEPT IN A 3-GAME CONFERENCE SERIES (HOME)	May 3-5, 2019, vs Louisville (0-2, 1-3, 2-8)					
NOTRE DAME WAS SWEPT IN A 3-GAME NON-CONFERENCE SERIES	Feb. 15-17, 2019 at Arizona State (1-10, 7-21, 5-16)					
NOTRE DAME WAS SWEPT IN 3-GAME NON-CONF. SERIES (HOME)	Mar. 20-21, 2010 vs Michigan State (0-13, 4-7, 0-3)					
NOTRE DAME WAS SWEPT IN A 3-GAME NON-CONF. SERIES (ROAD)	Feb. 15-17, 2019 at Arizona State (1-10, 7-21, 5-16)					
THE IRISH PLAYED EXTRA INNINGS	March 19, 2021 vs. Duke (Won 6-4 in 13th)					
THE IRISH PLAYED IN A 0-0 GAME THAT WENT TO EXTRA INNINGS	May 11, 2016 vs. #11 LSU (0-0 into the 11th, LSU won 1-0 in 11)					
THE IRISH PLAYED 14 OR MORE INNINGS	April 18, 2015 vs. NC State (4-2 loss in 14)					
THE IRISH PLAYED 18 OR MORE INNINGS	March 21, 2015 vs. #8 Louisville (6-4 loss in 18)					
THE IRISH PLAYED 19 OR MORE INNINGS	May 3, 2012 vs USF (8-2 loss in 19)					
THE IRISH PLAYED TWO CONSECUTIVE EXTRA-INNING GAMES	March 19, 2017 at Pitt (won 4-3 in 11 innings and lost 2-1 in 12 innings of doubleheader)					
THE IRISH PLAYED THREE CONSECUTIVE EXTRA-INNING GAMES	Mar. 13-15, 2001 in Fresno, CA vs Navy (4-4/10) & vs Fresno State (5-4 win/10) & vs Miami (0H) (3-2 win/11)					
NOTRE DAME PLAYED A GAME OVER 4 HOURS	March 19, 2021 vs. Duke (6-4 win in 13 innings; 4:16)					
NOTRE DAME PLAYED A GAME UNDER 2 HOURS	April 19, 2016 at #21 Michigan State (1-0 win in 9 innings and 1:58)					
NOTRE DAME PLAYED CONSECUTIVE GAMES UNDER 2 HOURS	April 3, 2009 vs Villanova (3-1 win in 9 innings; 1:41) & April 4, 2009 vs Villanova (9-3 win in 9 innings; 1:43)					