

NOTRE DAME

Fighting Irish Media Matt Paras • mparas1@nd.edu

401-215-5656 (cell)

GAMES NO. 14-16

#1 NOTRE DAME (12-1, 2-0 ACC) VS. LOUISVILLE (13-4, 0-0 ACC)

			SERIES	S AT-A-GLANCE	
Date	Time	Opponent	Location	Probable Starters	TV
Mar. 18	7 p.m. ET	at Louisville	Jim Patterson Stadium	LHP Aidan Tyrell (3-0, 1.80 ERA) vs. LHP Tate Kuehner (3-0, 1.74 ERA)	ACC Network
Mar. 19	1 p.m. ET	at Louisville	Jim Patterson Stadium	LHP John Michael Bertrand (4-0, 1.80 ERA) vs. RHP Jared Poland (1-1, 1.38 ERA)	ACCNX
Mar. 20	1 p.m. ET	at Louisville	Jim Patterson Stadium	RHP Austin Temple (2-0, 1.70 ERA) vs. LHP Riley Phillips (2-0, 2.37 ERA)	ACCNX

	BY THE NUMBERS
.781	The Irish are 57-16 (.781) since the start of the 2020 season. That winning percentage ranks second in the NCAA over the past three seasons and trails only Tennessee (.794).
.923	The Irish are 12-1 (.923) to begin the 2022 season. It is the best start to a season for the Irish since 2004 when they also started 12-1 (.923).
0.94	Notre Dame is second in the NCAA with a 0.94 WHIP this season. They have surrendered 74 hits and 38 walks in 119.1 innings pitched.
.992	Notre Dame leads the NCAA in fielding percentage with a .992 mark this season. The Irish have committed only four errors in 358 putout opportunities this season.
1	The Irish allowed only one hit in the 3-1 win over Minnesota on March 6. It is the fewest hits allowed in a game since April 18, 2007, when the Irish surrendered one hit in a 1-0 win over Purdue in 10-innings.
1.66	The Irish rank second in the NCAA in team ERA with a 1.66 through 13 games. The Irish pitching staff has allowed four runs or less in 12 of the 13 games this season.
5.58	The Irish also lead the NCAA with 5.58 hits allowed per nine innings. They have given up 74 hits in 119.1 innings pitched this season.
7	With the 11-4 win over #17 NC State on Mar. 13, the Irish have won seven-consecutive ACC road games dating back to Apr. 23, 2021.
8	The Irish have won their last eight ACC road series dating back to the 2020 season. It sets the program record for most consecutive conference road series wins.
8	The Irish scored eight unanswered runs in the 8-4 comeback win over #17 NC State on March 11. It was the most unanswered runs in a game since Game 2 of the Super Regional when the Irish scored nine unanswered runs to beat #7 Mississippi State.
10	The Irish have won 10 games in a row dating back to Feb. 20. It is the longest win streak under head coach Link Jarrett and the longest win streak for the Irish since 2015 when they won 10 in a row from Feb. 14 to Mar. 6.
10	The Irish are 10-0 in road series under head coach Link Jarrett's tenure. The Irish have won all eight ACC series in Jarrett's three seasons and two non-conference road series against UAB and Presbyterian back in 2020.
15	In the 20-2 win over Marist, 15 different Irish players recorded a hit. It is the most players with a hit in a game for the Irish over the past 16 years. The previous record was 13 against Georgetown in 2008.
56	Outfielder Spencer Myers has 56 steals in his Irish career and ranks eighth all-time in program history for most career steals. He trails AJ Pollock by four for seventh place in program history.
73	Head coach Link Jarrett has coached 73 games with the Irish since the start of the 2020 season and has not lost back-to-back games during that span.

ACC

Irish Head South for Matchup with Louisville

- The Irish head back on the road for a three-game series with Louisville from Jim Patterson Stadium.
- Notre Dame has won eight-straight ACC road series dating back to the 2020 season, setting a program record.
- Head coach Link Jarrett is 10-0 all-time in regular season road series during his time at Notre Dame.
- The Irish have won seven-straight ACC road games dating back to April 23, 2021.
- Notre Dame is 12-1 (.923) on the season and 2-0 in ACC play. It is the best start
 to a season since 2004 when the Irish also started 12-1 to begin the campaign.
- The Irish are one of the best pitching and fielding teams in the nation as they ranked first nationally in fielding percentage (.992) and hits per nine innings (5.58) and they rank second nationally in ERA (1.66) and WHIP (0.94).
- Louisville enters the matchup with a 13-4 record and this will be their first conference weekend of the season.
- They are 4-1 in their last five games after winning two-of-three from Michigan last weekend and won both midweek matchups against Northern Kentucky and Bellarmine.
- The Cardinals are one of the most potent lineups in the conference as they lead the ACC in batting average (.336) and slugging percentage (.593).
- The Cardinals lead the all-time series 33-9 and 15-5 in games played in Louisville.
- This will be Notre Dame's first trip to Jim Patterson Stadium since 2018 after the series was cancelled due to COVID-19 in 2020.
- When the two teams met last season, they split two games at Frank Eck Stadium. The Cardinals won the first game 7-4 and the Irish won the second game, 5-3, after Ryan Cole hit a walk-off two-run homer for his second walk-off in as many weeks.

Top-Ranked Irish Defeat Valparaiso in Home Opener

- After over 5,000 plus miles and 72 hours of travel over the first four weeks of the season, the Irish opened the home slate with a 12-1 win over Valpo on March 15.
- The bats started early as the Irish scored two runs in each of the first three innings to jump out to a 6-0 lead.
- Brooks Coetzee III highlighted the scoring with his team-leading fifth home run of the season in the third inning.







2022	ACC STAI	NDINGS
Atlantic	ACC	Overall
Notre Dame	2-0	12-1
Florida State	2-1	10-5
Wake Forest	1-2	14-3
Boston College	1-2	7-8
Clemson	0-0	14-2
Louisville	0-0	13-4
NC State	0-2	10-6
Coastal	ACC	Overall
North Carolina	3-0	15-2
Georgia Tech	3-0	14-3
Virginia	2-1	16-1
Miami	2-1	11-5
Duke	1-2	10-7
Virginia Tech	0-3	10-5
Pitť	0-3	9-8

IRISH IN THE POLLS

	,,,,		***	. 0.		
	BA	BW	СР	СВ	D1	PG
Preseason	4	9	11	10	13	5
Feb. 21	2	13		6	13	6
Feb. 28	3	13	12	9	12	6
Mar. 7	3	7	8	8	9	3
Mar. 14	1	5	7	7	6	1
Mar. 21						
Mar. 28						
Apr. 4						
Apr. 11						
Apr. 18						
Apr. 25						
May 2						
May 9						
May 16						
May 23						
May 30						
Final						

BA: Baseball America; BW: National Collegiate Baseball Writer's Association; CP: USA Today Coaches Poll; CB: Collegiate Baseball Newspaper; D1: D1Baseball.com; PG: Perfect Game

- The Irish deployed a staff day on the mound as six pitchers saw action against the Beacons.
- Jack Findlay, Alex Rao, Caden Aoki, Roman Kimball, Liam Simon and Radek Birkholz all pitched at least an inning for the Irish and allowed just one run and five hits on the afternoon.
- The offense exploded for six runs in the eighth to put the game out of reach.
- Jack Zyska hit his third home run of the season in the eighth and Brady Gumpf added his first career hit, a two-run double, down the left field line.
- The Irish scored in double-figures for the secondstraight game and the sixth time this season.
- They also tallied 16 hits, the fifth time this season they have had 15 or more hits.
- On the mound, it was the fifth game this season the Irish have allowed one or fewer runs.

Among the Nation's Best

- Since the start of the 2020 season, the Irish have been one of the most consistent teams over the past three seasons.
- Notre Dame is 57-16, good for a .781 winning percentage over that period.
- That ranks second overall in the NCAA, trailing only Tennessee.

School	Record Since 2020	Win Pct.
Tennessee	81-21	.794
NOTRE DAME	57-16	.781
Arkansas	74-21	.779
Old Dominion	70-21	.769
Texas	78-25	.757
Texas Tech	71-23	.755
Vanderbilt	76-25	.752
Ole Miss	74-27	.733
UC Santa Barbara	64-25	.719
Mississippi State	73-29	.716

 Among ACC teams, the Irish have the best winning percentage over the past three seasons.

School	Record Since 2020	Win Pct.
NOTRE DAME	57-16	.781
NC State	61-28	.685
Virginia	65-32	.670
Miami	56-30	.651
Louisville	54-30	.643

Road Warriors

- The Irish have been known to be a tough out on the road under head coach Link Jarrett.
- Notre Dame is a combined 29-7 on the road and have won every regular season road series since Jarrett came to South Bend in 2020.

- In Jarrett's tenure, the Irish have won all eight ACC road series, while also winning non-conference road series against UAB and Presbyterian in the 2020 season.
- The Irish have won eight-straight ACC road series over the past three seasons to set a program record for most consecutive conference road series wins.
- It broke the previous record set by the 1991-93 squads that won seven-consecutive conference series while in the Mid-Western Collegiate Conference.

Irish Sweep #17 NC State with 11-4 Win

- The Irish brought the brooms out when they took down #17 NC State 11-4 on March 13 to sweep the weekend series (two games).
- Notre Dame took advantage of a number of Wolfpack miscues as six of the 11 runs for the Irish were scored on errors or wild pitches.
- The Irish plated 11 runs in the game, the fifth time this season they have scored 10 or more runs.
- Carter Putz led the Irish at the plate with a season-high three hits and Jared Miller added a season-high three runs.
- The Irish used big innings in the opening and closing sets of innings against the Wolfpack. They scored three runs in the first inning and scored seven runs over the final two innings.
- On the mound, the duo of John Michael Bertrand and Austin Temple never allowed the Wolfpack to take the lead on the afternoon.
- Bertrand tossed 5.0 innings as he earned his fourth win in as many starts this season.
- Temple pitched 4.0 of relief and tallied his first save with the Irish.
- The Irish allowed only four runs and they have allowed four runs or less in 11 of the 12 games this season.

Irish Score Eight-Unanswered in 8-4 Comeback Win Over #17 NC State

- The Irish faced their biggest deficit of the season when they opened ACC play against No. 17 NC State but battled back to win, 8-4, in 12 innings.
- The Irish trailed 4-0 heading into the seventh but scored three runs in the seventh and tied the game with a run in the eighth.
- Carter Putz got the scoring started with a solo home run, Jack Brannigan scored on a wild pitch and Zack Prajzner drove in Brooks Coetzee III to bring the Irish within one.
- In the eighth, Brannigan tied the game with a two-out RBI single that scored Jared Miller after his lead-off double.
- The bullpen kept the Irish in it as Alex Rao, Radek Birkholz, Ryan McLinskey and Brannigan tossed eight innings of scoreless relief as the Irish built

2022 The Record When	
Home	
Away	
Neutral	
vs. teams ranked in top 25	
vs. teams ranked in top 10	
vs. teams ranked in top 5	
vs. unranked opponents	
Both teams are ranked	
Neither team is ranked	
ND is ranked higher	
Opponent is ranked higher	
In February	
In March	
In April	
In May	
In June	
Day Games	
Night Games	
Decided by one run	
Decided by two runs or more	
Scoring first	
Opponent scores first	
Leading after six innings	
Leading after seven innings Leading after eight innings	
In extra innings	
Scoring 0-2 runs	
Scoring 3-5 runs	
Scoring 6-9 runs	
Scoring 10+ runs	
Allowing 0-2 runs	
Allowing 3-5 runs	
Allowing 6-9 runs	
Allowing 10+ runs	
Coming off a loss	
vs. Atlantic Coast Conference	
vs. non-conference opponent	
In game one of a three-game series	
In game two of a three-game series	
In game three of a three-game series	
In rubber matches	

the comeback.

- In the 12th, Zack Prajzner launched a solo home run to left to give the Irish their first lead of the game. They added three more runs in the inning to build out the lead.
- · Brannigan came on for the final two outs in the 11th and shut the door in the 12th as he picked up his first win of the season. Four of his five outs that he recorded came via the strikeout.

Coetzee III Powers Irish to Midweek Win

- · Brooks Coetzee III has been off to a torrid start and it continued in Notre Dame's 11-3 win over Elon.
- The senior from Mahomet, Illinois led the Irish from the dish after going 2-for-3 with a home run, double and tallied five RBI.
- · The home run was his team-leading fourth of the season and he tied a career-high with the five RBI.
- · Coetzee's home run was in the middle of an eight-run third inning that broke the game open for the Irish.
- The eight runs in the third tied a season high for most runs in an inning. The Irish also scored eight runs in the first inning against Marist on February
- It is the most runs in an inning since April 24, 2021 when the Irish scored 12 in the eighth against Boston College.
- On the mound, freshman left-hander Jack Findlay made his collegiate debut against the Phoenix.
- He earned the win after 3.0 innings of scoreless ball with three strikeouts.
- A number of Irish pitchers saw time in the win including Caden Aoki, Matt Lazzaro, Radek Birkholz, Jackson Dennies and Roman Kimball.
- The six pitchers held the Phoenix to three runs on the night. The Irish staff have limited opponents to three runs or fewer in each of the last seven games.

Irish Win Cambria College Classic With 3-1 Victory **Over Minnesota**

- The Irish clinched the Cambria College Classic with a 3-1 win over Minnesota after another complete team performance.
- The Irish scored in the top of the first after Carter Putz doubled to the gap in right center that scored Jared Miller.
- Danny Neri and Spencer Myers both added to the Irish lead with RBI in the sixth and seventh inning.
- On the mound, Austin Temple was masterful in his best start with the Irish.
- The graduate transfer from Jacksonville carried a no-hitter into the seventh inning until the Gophers got on the board with a solo home run.
- He finished the inning to give him a final line of 7.0 innings pitched, one hit allowed, one walk and

- tied a career high with nine strikeouts.
- Will Mercer came on in relief and shut the door as he got the final two outs of the game for his first save this season.
- The Irish allowed just one hit in the game for the first time since April 18, 2007, when they gave up one hit in a 1-0 win over Purdue in 10 innings.
- · After the game Temple, John Michael Bertrand, Ryan McLinskey and TJ Williams were named to the Cambria College Classic All-Tournament Team.
- Temple was named the tournament MVP and also was named ACC Pitcher of the Week.

Irish Outlast Michigan State

- Hits were hard to come by in Notre Dame's 2-1 win over Michigan State to improve to 2-1 in the Cambria College Classic.
- The Irish did not get their first hit until the 5th inning but made it count when TJ Williams doubled to left and advanced to third on an error.
- He scored on the next play after a sacrifice fly from Brooks Coetzee III.
- The Spartans tied it in the seventh but it lasted only one batter in the bottom of the seventh as the Irish regained the lead.
- Jack Brannigan launched a solo home run to lead off the inning to put the Irish back in front.
- On the mound, John Michael Bertrand pitched his third-straight quality start to begin the 2022 season.
- He went 7.0 innings and allowed just one run and one walk while striking out four.
- Ryan McLinskey came on for the final two innings and struck out four of the six batters he faced to close the game and earn his second save this year.
- The Irish only tallied two hits in the game but did not strike out at the plate the entire game.
- It is the first time since 2014 that the Irish did not strike out once in a game, a feat that they accomplished three times during the 2014 season.

Irish Cruise Past Illinois to Open Cambria College Classic

- The Irish began the Cambria College Classic with a win after the 6-1 result over the Illini.
- Brooks Coetzee III and TJ Williams both hit solo home runs and Jared Miller and Spencer Myers added 2-RBI singles to give the Irish their run support for the afternoon.
- · It was Coetzee's team-leading third home run of the season and Williams' first career home run.
- On the mound, Aidan Tyrell had another strong start to begin the season. He went 5.0 innings to pick up his third win of the year and he allowed just one run and did not walk a batter.
- On the season, Tyrell has only allowed 1 earned run in 16.0 innings pitched.

- Alex Rao relieved Tyrell and tossed 3.0 innings without allowing a run and only one walk.
- Jack Brannigan got the final three outs of the game without allowing a hit to seal the win.

Irish Shutout Monmouth to Sweep Doubleheader

- In their final game in Greenville, the Irish pitching staff put together their best performance of the season in the 9-0 win to sweep the double header.
- Graduate student Austin Temple got the Irish started with five scoreless innings and just two hits allowed. He struck out five after setting a career high last week against Delaware.
- Up next was fellow graduate student Ryan McLinskey, who pitched 1.2 innings with one hit allowed and four of his five outs came via the strikeout.
- Senior Alex Rao came in next for his first appearance of the season and he did not allow a walk or a hit in 1.1 innings pitched, striking out three of the four batters he faced.
- Moving over from third base, junior Jack
 Brannigan closed the deal in the ninth. He struck
 out the side to end the game and give the staff 15
 total strikeouts, the highest in a game this season.
- At the plate, Zack Prajzner and Danny Neri led the way with 3 RBI each. Neri set a career high with the three runs batted in.
- The 4-5-6 spots in the lineup of Carter Putz, Brannigan and TJ Williams each had a team-high two runs scored.

Bats Stay Hot in 16-2 Victory over Monmouth

- The Irish continued the torrid stretch at the plate in the 16-2 win over Monmouth in the first game of the double header.
- Both teams were scoreless through the first three innings until the Irish scored in the fourth and then scored in each of the last four innings they were at bat.
- A day after going 3-for-3 against Marist, Cole one-upped himself and went 4-for-4 against the Hawks with four RBI and three runs.
- Cole broke the game open in the sixth with his first career grand slam to extend the Irish lead to 8-0 at the time.
- He was the first Notre Dame player to hit a grand slam since Alex Brait last season in the opening series of the season against Wake Forest.
- Carter Putz also went yard in the game, his first of the season, in the fifth inning.
- On the mound, John Michael Bertrand was superb for the second-straight start.
- He tossed seven innings and allowed just one earned run and one walk while striking out a career-high 11 batters.
- · It was the most strikeouts in a single game by

- an Irish player since Cameron Junker tallied 11 against Canisius in 2019.
- Following Bertrand on the mound was freshman Radek Birkholz, who made his collegiate debut against the Hawks.
- He pitched the final two innings without allowing a hit and struck out three batters to close the game.

Offense Explodes in 20-2 Win over Marist

- The Irish offense did not slow down in the second week of the season as they defeated Marist 20-2 on February 25 in Greenville.
- The Irish put up eight runs in the opening frame and never looked back as they scored the most runs in a regular season game since 2008.
- A number of Irish hitters got opportunities at the plate as 15 different players recorded a hit in the win.
- It was the most batters to get a hit in a game for the Irish over the last 16 seasons. The previous record was 13 against Georgetown in 2008.
- Ryan Cole led the Irish at the plate after going 3-for-3 with two runs and an RBI. DM Jefferson had a team-high 3 RBI in the win.
- On the mound, Aidan Tyrell improved to 2-0 after seven scoreless innings allowing just three hits, one walk and struck out five.
- Tyrell has not allowed a run in his 11.0 innings this season.
- Sammy Cooper made his collegiate debut out of the bullpen, tossing the final two innings, to close out the win.

Bats Power Irish to Season-Opening Win over Manhattan

- Notre Dame opened the 2022 season with a bang in the 17-2 win over Manhattan.
- It was the most runs scored in a season opener for the Irish since 2005 when they scored 18 against Florida A&M.
- The Irish tallied three triples in the game, including two in the first inning. It was the first time since April 3, 2016 against Wake Forest that the Irish had three triples in the same game.
- Brooks Coetzee III recorded his first multi-home run game in the win and set a career high with four hits.
- Coetzee III and Jack Brannigan both recorded 4
 RBI in the win, the first time two players had 4
 or more RBI in the same game since June 5, 2021
 against UConn when Niko Kavadas tallied 8 and
 Ryan Cole had 6.
- The Irish totaled 19 hits in the win, the most since the UConn game when they had 21 during the South Bend Super Regional.
- · LHP Aidan Tyrell got the win and tied a career high

- with six strikeouts. It was the second-straight start dating back to last season that Tyrell totaled six punchouts.
- Six different players made their Irish debuts in the win including DM Jefferson, Joey Spence, Jack Penney, Brady Gumpf, Nick DeMarco and Gerry Peacock.

Bertrand, McLinskey Too Much for Stetson

- In front of a sellout crowd in the second game of the Hatter Classic, the pitching duo of John Michael Bertrand and Ryan McLinskey shut down the hosts Stetson in the 5-3 Irish win.
- Bertrand picked up right where he left off in 2021 with a quality start to open the season.
- He pitched six innings without allowing an earned run and did not walk anybody.
- Bertrand struck out eight batters, one shy of his career high.
- David LaManna led the Irish at the plate with two hits and two RBI. His two-RBI single in the fourth inning extended the Irish lead.
- Following Bertrand on the mound, graduate transfer Ryan McLinskey made his Irish debut in the seventh inning.
- He pitched the final three innings without allowing an earned run or a walk and struckout six to earn the save.
- The Irish did not walk a batter in the win, the second-straight season the Irish had a game without allowing a walk.

2022 Team Captains

- Jared Miller, Carter Putz, David LaManna, Aidan Tyrell and John Michael Bertrand were voted captains by their teammates for the upcoming season.
- Miller is a graduate student and is a two-time team captain after being voted a captain ahead of the 2021 season. He played in 138 games heading into the season in his Irish career. Miller set career highs in 2021 in batting average (.257), home runs (4) and RBI (24).
- Putz is a senior that has played in 110 games in his career heading into the season. He played and started all 47 games last season and tied for the team lead with 57 hits and was second on the team in batting average (.305). He earned second team All-ACC accolades after the regular season and was one of six Irish named to the South Bend Regional All-Tournament Team.
- LaManna is a graduate student who has played in 149 games heading into the season. In 2021, he played in 44 games, made 39 starts and set careerbest marks with five home runs, 29 RBI and 21 runs scored. LaManna also finished with a career-best fielding percentage of .997 after committing just

- two errors in 329 chances.
- Tyrell is a senior who has played in 31 games and made nine starts heading into the season. He finished the 2021 season with career-best numbers across the board in ERA (2.70), wins (5), innings pitched (60.0) and strikeouts (43). His two best starts came in the postseason when he set a career high with 8.0 innings pitched in the regional-clinching win over Central Michigan. Then, he tied a career high with six strikeouts to extend the Irish season in the 9-1 win over Mississippi State.
- Bertrand is a graduate student who has played in 50 career games and made 38 starts heading into the season. He set career-highs in innings pitched (92.2), strikeouts (68) and wins (8) during the 2021 campaign. He led the Irish in all three categories and was named first team All-ACC. Heading into this season, Bertrand was named a third team All-American by Perfect Game and NCBWA.

Lethal Lineup is Back for 2022

- Coming off the most successful season in almost 20 years, a strong portion of the 2021 starting lineup returns for the Irish.
- Notre Dame returned eight of the nine every day starters from the 2021 lineup.
- That group accounted for 358 games started (84.6%) out of 423 from 2021.
- Notre Dame also returned four players that started all 47 games last season (Spencer Myers, Zack Prajzner, Jack Brannigan and Carter Putz).
- The production returning from that group included 85.5% of runs scored (284/332), 86.9% of hits (392/451), 75.3% of runs batted in (232/308) and 65.2% of home runs hit (43/66) from the 2021 season.
- Each of the eight returning starters hit at least four home runs in 2021 and five of those eight had six or more.
- Ryan Cole led the returners with a career-high nine home runs from 2021. Heading into the 2021 season, Cole had not hit a home run in his career.
- Spencer Myers and Carter Putz both had a teamhigh 57 hits in 2021.
- Myers was the leading stolen base returner after swiping 15 bags last season.

Weekend Rotation Returns

- Much like the lineup, the Irish returned all three starting pitchers from the weekend rotation in 2021.
- LHP John Michael Bertrand, LHP Aidan Tyrell and LHP Will Mercer returned 209.1 innings pitched from last season, 17 combined wins and four saves.
- Bertrand led the way for the Irish in 2021 with a team-high 92.2 innings pitched, eight wins and

- 68 strikeouts to just 22 walks.
- He was named First Team All-ACC following the regular season after he threw the most innings by an Irish pitcher since 2013.
- Bertrand threw a complete-game shutout in the postseason opener against Central Michigan, the first Irish complete game shutout in the postseason since the 2000 season. Bertrand had three complete games during the 2021 season.
- Heading into 2022, Bertrand was named a Third Team Preseason All-American by Perfect Game and the NCBWA.
- Tyrell tossed the best game of his Irish career in his final start of 2021. He threw 7.1 innings and allowed just one run to keep Notre Dame's season alive in the 9-1 win over Mississippi State in the Starkville Super Regional. He tied a career high with six strikeouts in the win.
- The week prior in the South Bend Regional, he set a career high with 8.0 innings pitched in the 14-2 regional-clinching win over Central Michigan.
- Mercer also had one his best starts of his Irish career in the postseason. He set a career high 7.0 innings pitched in the 26-3 win over UConn in the South Bend Regional.

Transfer Arms Add Wealth of Experience

- Similar to the 2021 season, the Irish bring in a strong stable of graduate transfer pitchers with a wealth of Division I experience.
- The trio of RHP Austin Temple, LHP Matt Lazzaro and RHP Ryan McLinskey combined threw 412.0 innings pitched in collegiate baseball before coming to the Irish.
- Temple began his career at Jacksonville. He threw 132.2 career innings with an 8-7 record with 124 strikeouts to 76 walks in four years with the Dolphins. He was named to the 2021 Preseason ASUN team before missing much of the season due to injury.
- Lazzaro played at Houston last season and beginning his collegiate career with John Michael Bertrand at Furman. He totaled 151.0 innings pitched prior to Notre Dame, four wins and a save to go with 114 strikeouts and 50 walks.
- McLinskey began his collegiate career at Seton Hall. He threw 128.1 career innings with a 7-5 record and one save with 142 strikeouts and 57 walks prior to Notre Dame. He was the Pirates Friday starter last season and ranked sixth in the BIG EAST with a 2.81 ERA.

Season to Remember in 2021

- In Link Jarrett's first full season at the helm of the Irish, they had their most successful season in almost 20 years.
- · The Irish scored 19 runs in the series-sweeping

5

- win over North Carolina on May 2. It was the most runs they have scored in a conference game since joining the league in 2014.
- Notre Dame claimed its first ACC regular season title since joining the league and first regular season title since 2006.
- The Irish won 25 conference games in 2021 to tie the program record for most conference wins in a single season with the 1990 squad that won 25 games in the Mid-Western Collegiate Conference.
- They hosted a regional at Frank Eck Stadium for the first time since 2004 and won a regional for the first time since 2002.
- In the South Bend Regional, the Irish set a postseason record with 26 runs scored against UConn. It beat the previous postseason record of 25 runs against South Alabama in 2002.
- Niko Kavadas broke the program record for most home runs in a single season during the regional.
 He finished the season with 22 home runs, surpassing Frank Jacobs record of 20 from 1991.
- The Irish finished the season with a 34-13 (.723) record, their highest winning percentage in a single season since 2004 (.810).

2021 MLB Draft

- Two of the main cogs of the successful 2021 Irish baseball team heard their names called in the 2021 MLB Draft.
- RHP Tanner Kohlhepp was selected by the Detroit Tigers in the fifth round of the draft with the 135th overall pick.
- Kohlhepp was the highest drafted pitcher for the Irish since Peter Solomon was selected in the fourth round by the Astros in 2017.
- Kohlhepp led the Irish in appearances with 23 while finishing second in wins (7), innings pitched (61.1) and strikeouts (65).
- He earned third team All-American honors from D1Baseball following the season, the second year in a row an Irish pitcher earned All-American honors
- Slugger Niko Kavadas was selected by the Boston Red Sox in the 11th round with the 316th overall pick.
- Kavadas set the program record for most home runs in a single season with 22 in 2021.
- Kavadas finished the year with a .767 slugging percentage, which ranks second all-time in program history for a single season. Niko is also tied for second all-time for home runs in a career with 46.
- After the season, Kavadas was named a First Team All-American by D1Baseball, Baseball America and Perfect Game.
- He was the first Irish player to earn multiple first team honors in the same season since Steve Stanley in 2002



				OST			
Name	Pronunciation	Cl.	Pos.	Ht.	Wt.	B/T	Hometown/Previous School
Ryan Cole		Gr.	0F	6-0	175	R/R	San Ramon, CA/De La Salle
Spencer Myers		Gr.	0F	5-11	170	S/R	Tampa, FL/Berkeley Prep
David LaManna	la-MAHN-ah	Gr.	С	5-10	176	R/R	Saddle River, NJ/Bergen Catholic
Carter Putz	Like "Klutz"	Sr.	INF	6-0	210	R/R	Belton, MO/Bishop Miege
TJ Williams		So.	0F	5-11	185	R/L	Germantown, MD/Georgetown Prep
Jack Zyska	ZIS-ka	Sr.	0F	5-11	180	R/R	Berkeley Heights, NJ/Seton Hall Prep
Danny Neri	knee-RYE	So.	C	6-1	195	L/R	Macclenny, FL/ Bishop John J. Snyder
Jack Brannigan		Jr.	INF/RHP	6-1	190	R/R	Orland Park, IL/Marist
Jack Penney		Fr.	INF	6-0	185	L/R	Wakefield, MA/Phillips Academy
Connor Hincks	Hinks	So.	INF	6-2	180	L/R	Western Springs, IL/Benet Academy/Virginia
Joey Spence		Fr.	С	6-0	195	L/R	West Bend, WI/West Bend East
Zack Prajzner	PRIZE-ner	Sr.	INF	6-0	200	R/R	Carlsbad, CA/San Marcos
Brock Murtha		So.	INF	6-0	185	R/R	Sayville, NY/Sayville
Jared Miller		Gr.	INF	6-0	188	S/R	Marietta, GA/Pope
Aidan Tyrell		Sr.	LHP	6-0	165	L/L	Joliet, IL/Joliet Catholic Academy
Nick Juaire	joo-AIR	RS-So.	C/OF	5-8	180	S/R	Farmington, MN/Iowa Western JC (TCU)
Casey Kmet	kuh-MET	Jr.	INF	5-10	210	R/R	Arlington Heights, IL/St. Viator
Nick DeMarco		Fr.	INF/RHP	5-11	185	R/R	St. Charles, IL/St. Charles North
Brady Gumpf		So.	OF	6-1	195	R/R	South Bend, IN/St. Joseph
Austin Temple		Gr.	RHP	6-4	180	R/R	Palm City, FL/Martin County/Jacksonville
Jack Findlay		Fr.	LHP	6-3	200	L/L	Ledgewood, NJ/Roxbury
Ryan Lynch		So.	LHP	6-2	200	R/L	Granger, IN/Penn
Roman Kimball	kim-BALL	Fr.	RHP	5-11	170	R/R	New Hartford, NY/P27 Academy
Gerry Peacock		Jr.	RHP	6-3	200	R/R	Williamstown, NJ/St. Augustine Prep.
John Michael Bertrand		Gr.	LHP	6-3	205	L/L	Alpharetta, GA/Furman
Liam Simon		Jr.	RHP	6-4	220	R/R	Freehold, NJ/Freehold Twp
DM Jefferson		Fr.	OF	6-0	200	L/R	Bethesda, MD/St. Johns College
Caden Aoki	ay-OH-kee	Fr.	RHP	6-0	180	R/R	Huntington Beach, CA/Huntington Beach
Matt Bedford		So.	RHP	6-1	200	R/R	Staten Island, NY/St. Peter's Boys HS
Radek Birkholz	RAH-deck	Fr.	RHP	6-0	200	R/R	Highlands Ranch, CO/Valor Christian
Zach Kempe	Kemp	Fr.	RHP	6-1	185	R/R	St. Charles, IL/St. Charles North
Matt Lazzaro	La-ZAR-row	Gr.	LHP	6-0	194	R/L	Marietta, GA/Lassiter/Furman/Houston
Aidan Krupp		Fr.	RHP	6-3	220	R/R	River Forest, IL/ Oak Park & River Forest
Jackson Dennies	DEN-eez	So.	RHP	6-4	240	R/R	River Ridge, LA/Archbishop Rummel
Brooks Coetzee III	COAT-zee	Sr.	0F	6-1	210	R/R	Mahomet, IL/Mahomet-Seymour
Will Mercer		Sr.	LHP	6-1	195	L/L	Houston, TX/Strake Jesuit Prep
Alex Rao	RAY-oh	Sr.	RHP	6-4	230	R/R	Hope Sound, FL/Oxbridge Academy
Tony Lindwedel	LIND-wed-uhl	So.	С	5-11	185	R/R	St. Louis, MO/St. Louis University HS
Ricky Reeth		Fr.	RHP	6-2	190	L/R	Windermere, FL/West Orange
Sammy Cooper		So.	RHP	5-11	190	R/R	Lees Summit, MO/Lees Summit West
,pc.				- ''	.,,	R/R	2000 Danning may 2000 Danning West
	Ryan Cole Spencer Myers David LaManna Carter Putz TJ Williams Jack Zyska Danny Neri Jack Brannigan Jack Penney Connor Hincks Joey Spence Zack Prajzner Brock Murtha Jared Miller Aidan Tyrell Nick Juaire Casey Kmet Nick DeMarco Brady Gumpf Austin Temple Jack Findlay Ryan Lynch Roman Kimball Gerry Peacock John Michael Bertrand Liam Simon DM Jefferson Caden Aoki Matt Bedford Radek Birkholz Zach Kempe Matt Lazzaro Aidan Krupp Jackson Dennies Brooks Coetzee III Will Mercer Alex Rao Tony Lindwedel Ricky Reeth	Ryan Cole Spencer Myers David LaManna la-MAHN-ah Carter Putz Like "Klutz" TJ Williams Jack Zyska ZIS-ka Danny Neri knee-RYE Jack Brannigan Jack Penney Connor Hincks Hinks Joey Spence Zack Prajzner PRIZE-ner Brock Murtha Jared Miller Aidan Tyrell Nick Juaire joo-AIR Casey Kmet kuh-MET Nick DeMarco Brady Gumpf Austin Temple Jack Findlay Ryan Lynch Roman Kimball kim-BALL Gerry Peacock John Michael Bertrand Liam Simon DM Jefferson Caden Aoki ay-OH-kee Matt Bedford Radek Birkholz RAH-deck Zach Kempe Kemp Matt Lazzaro La-ZAR-row Aidan Krupp Jackson Dennies DEN-eez Brooks Coetzee III COAT-zee Will Mercer Alex Rao RAY-oh Tony Lindwedel LIND-wed-uhl Ricky Reeth	Ryan Cole Spencer Myers Gr. David LaManna la-MAHN-ah Gr. Carter Putz Like "Klutz" Sr. TJ Williams So. Jack Zyska ZlS-ka Sr. Danny Neri knee-RYE So. Jack Brannigan Jr. Jack Penney Fr. Connor Hincks Hinks So. Joey Spence Fr. Zack Prajzner Brock Murtha So. Jared Miller Gr. Aidan Tyrell Sr. Nick Juaire Joo-AIR RS-So. Casey Kmet kuh-MET Jr. Nick DeMarco Brady Gumpf So. Austin Temple Gr. Jack Findlay Fr. Ryan Lynch Gr. Roman Kimball kim-BALL Fr. Gerry Peacock Jr. John Michael Bertrand Liam Simon Jr. Caden Aoki ay-OH-kee Fr. Matt Bedford So. Radek Birkholz RAH-deck Fr. Matt Bedford So. Radek Birkholz RAH-deck Fr. Matt Bedford So. Radek Birkholz RAH-deck Fr. Matt Lazzaro La-ZAR-row Gr. Aidan Krupp Jackson Dennies DEN-eez So. Brooks Coetzee III COAT-zee Sr. Will Mercer Sr. Alex Rao RAY-oh Sr. Tony Lindwedel LIND-wed-uhl So. Ricky Reeth Fr.	Ryan Cole Spencer Myers David LaManna Ia-MAHN-ah Gr. Carter Putz Like "Klutz" Sr. INF TJ Williams So. OF Jack Zyska ZIS-ka Sr. OF Danny Neri knee-RYE So. C Jack Brannigan Jr. INF/RHP Jack Penney Fr. Connor Hincks Hinks So. INF Connor Hincks Hinks So. INF Brock Murtha Jared Miller Aidan Tyrell Nick Juaire Joo-AIR RS-So. C/OF Casey Kmet kuh-MET Jr. NiFRHP Brady Gumpf Austin Temple Gr. Austin Temple Gr. Brock Minchael Bertrand Liam Simon Jr. RHP Matt Bedford Radek Birkholz RAH-deck RAH-D Aidan Kupp Jack So. RHP Matt Lazzaro La-ZAR-row Gr. HIP Matt Lazzaro La-ZAR-row Gr. HIP Brooks Coetzee III COAT-zee Sr. CHP Will Mercer Alex Rao RAY-oh Sr. RHP Tony Lindwedel LIND-wed-uhl So. C CR RHP Alex Rao RAY-oh Sr. RHP Tony Lindwedel LIND-wed-uhl So. C RHP RHP Tr. RHP Tony Lindwedel LIND-wed-uhl So. C RHP Tr. RHP Tony Lindwedel LIND-wed-uhl So. C RHP Tr. RHP Tony Lindwedel LIND-wed-uhl So. C RHP The R	Ryan Cole Gr. OF 6-0 Spencer Myers Gr. OF 5-11 David LaManna Ia-MAHN-ah Gr. C 5-10 Carter Putz Like "Klutz" Sr. INF 6-0 TJ Williams So. OF 5-11 Jack Zyska ZIS-ka Sr. OF 5-11 Danny Neri knee-RYE So. C 6-1 Jack Brannigan Jr. INFRHP 6-1 Jack Penney Fr. INF 6-0 Connor Hincks Hinks So. INF 6-2 Joey Spence Fr. C 6-0 Zack Prajzner PRIZE-ner Sr. INF 6-0 Brock Murtha So. INF 6-0 Jack Prajzner PRIZE-ner Sr. INF 6-0 Brock Murtha So. INF 6-0 Jack Prajzner PRIZE-ner Sr. INF 6-0 Ridan Tyrell	Ryan Cole Gr. OF 6-0 175 Spencer Myers Gr. OF 5-11 170 David LaManna Ia-MAHN-ah Gr. C 5-10 176 Carter Putz Like "Klutz" Sr. INF 6-0 210 TJ Williams So. OF 5-11 185 Jack Zyska ZIS-ka Sr. OF 5-11 180 Danny Neri knee-RYE So. C 6-1 195 Jack Brannigan Jr. INF/RHP 6-1 190 Jack Penney Fr. INF 6-0 185 Connor Hincks Hinks So. INF 6-0 185 Joey Spence Fr. C 6-0 195 Zack Prajzner PRIZE-ner Sr. INF 6-0 185 Joey Spence Fr. C C 6-0 195 Zack Prajzner PRIZE-ner Sr. INF 6-0 185 <td>Ryan Cole Gr. OF. 6-0. 175 R/R Spencer Myers Gr. OF. 5-11 170 S/R David LaManna la-MAHN-ah Gr. C 5-10 176 R/R Carter Putz Like "Klutz" Sr. INF 6-0 210 R/R TJ Williams So. OF 5-11 185 R/L Jack Zyska ZIS-ka Sr. OF 5-11 180 R/R Danny Neri knee-RYE So. C 6-1 195 L/R Jack Brannigan Jr. INF/RHP 6-1 190 R/R Jack Penney Fr. INF 6-0 185 L/R Jack Penney Fr. Fr. IN</td>	Ryan Cole Gr. OF. 6-0. 175 R/R Spencer Myers Gr. OF. 5-11 170 S/R David LaManna la-MAHN-ah Gr. C 5-10 176 R/R Carter Putz Like "Klutz" Sr. INF 6-0 210 R/R TJ Williams So. OF 5-11 185 R/L Jack Zyska ZIS-ka Sr. OF 5-11 180 R/R Danny Neri knee-RYE So. C 6-1 195 L/R Jack Brannigan Jr. INF/RHP 6-1 190 R/R Jack Penney Fr. INF 6-0 185 L/R Jack Penney Fr. Fr. IN

Head Coach - 5 Link Jarret (Florida State '94)
Assistant Coach - 24 Rich Wallace (UCF '03)
Assistant Coach - 34 Chuck Ristano (Sacred Heart '04)
Assistant Coach - 10 Brad Vanderglas (Northern Kentucky '13)



2022 SCHEDULE

			12-1 Overall 1-0 Ho	me 5-0 Away 6-1 Neutral	1 2-0 ACC		
Date	Time	Opponent	Location	TV	Results	Decision Atte	endance
Feb. 18	7 p.m.	Manhattan	DeLand, FL		W, 17-2	W: Tyrell (1-0)	671
Feb. 19	4 p.m.	Stetson	DeLand, FL		W, 5-3	W: Bertrand (1-0)	1,424
	_					SV: McLinskey (1)	
Feb. 20	9 a.m.	Delaware	DeLand, FL		L, 4-5	L: Aoki (0-1)	650
Feb. 25	4 p.m.	Marist	Greenville, SC		W, 20-2	W: Tyrell (2-0)	944
Feb. 26	2 p.m.	Monmouth	Greenville, SC		W, 16-2	W: Bertrand (2-0)	950
Feb. 26 Mar. 4	6 p.m.	Monmouth Illinois	Greenville, SC Minneapolis, MN		W, 9-0 W, 6-1	W: Temple (1-0) W: Tyrell (3-0)	1366 200
Mar. 5	4 p.m. Noon	Michigan State	Minneapolis, MN		W, 0-1 W, 2-1	W: Bertrand (3-0)	200
Mai. 3	NOOH	Wildingan State	Willincapolis, Will		W, Z 1	SV: McLinskey (2)	200
Mar. 6	7 p.m.	Minnesota	Minneapolis, MN		W, 3-1	W: Temple (2-0)	950
	F				, ,	SV: Mercer (1)	
Mar. 8	4 p.m.	Elon	Elon, NC		W, 11-3	W: Findlay (1-0)	597
Mar. 11	4 p.m.	#17 NC State*	Raleigh, NC		W, 8-4 (12)	W: Brannigan (1-0)	2965
Mar. 13	1 p.m.	#17 NC State*	Raleigh, NC		W, 11-4	W: Bertrand (4-0)	2856
						SV: Temple (1)	
Mar. 15	4 p.m.	Valpo	South Bend, IN	ACCAL:	W, 12-1	W: Findlay (2-0)	704
Mar. 18	7 p.m.	Louisville*	Louisville, KY	ACC Network			
Mar. 19	1 p.m.	Louisville*	Louisville, KY	ACCNX			
Mar. 20	1 p.m.	Louisville*	Louisville, KY	ACCNX			
Mar. 22 Mar. 25		Northwestern Virginia Tech*	South Bend, IN South Bend, IN	ACC Network ACCNX			
Mar. 26		Virginia Tech*	South Bend, IN	ACCNX			
Mar. 27		Virginia Tech*	South Bend, IN	ESPN2			
Mar. 29		Northern Illinois	South Bend, IN	ACCNX			
Apr. 1	7 p.m.	Florida State*	Tallahassee, FL	ACCNX			
Apr. 2	2 p.m.	Florida State*	Tallahassee, FL	ACCNX			
Apr. 3	1 p.m.	Florida State*	Tallahassee, FL	ACCNX			
Apr. 5	5 p.m.	Butler	South Bend, IN	ACCNX			
Apr. 8	5 p.m.	Clemson*	South Bend, IN	ACCNX			
Apr. 9	2 p.m.	Clemson*	South Bend, IN	ACCNX			
Apr. 10		Clemson*	South Bend, IN	ACCNX			
	6:30 p.m.	Michigan	South Bend, IN	ACCNY			
Apr. 14 Apr. 15	6 p.m.	Duke* Duke*	Durham, NC Durham, NC	ACCNX ACCNX			
Apr. 15 Apr. 16	6 p.m. 1 p.m.	Duke*	Durham, NC	ACCNX			
Apr. 19		Valpo	South Bend, IN	ACCNX			
Apr. 20		Purdue Fort Wayne		ACCNX			
Apr. 22		Wake Forest*	South Bend, IN	ACCNX			
Apr. 23		Wake Forest*	South Bend, IN	ACCNX			
Apr. 24	1 p.m.	Wake Forest*	South Bend, IN	ACCNX			
Apr. 26	6:35 p.m.	Michigan State	Detroit, MI				
Apr. 29	5 p.m.	Boston College*	South Bend, IN	ACCNX			
Apr. 30	1 p.m.	Boston College*	South Bend, IN	ACC Network			
May 1	1 p.m.	Boston College*	South Bend, IN	ACCNX			
May 6	5 p.m.	William & Mary	Williamsburg, VA				
May 7 May 7	1 p.m. 5 p.m.	William & Mary William & Mary	Williamsburg, VA Williamsburg, VA				
May 10	6 p.m.	Michigan State	South Bend, IN	ACC Network			
May 13		Pitt*	South Bend, IN	ACCNX			
May 14		Pitt*	South Bend, IN	ACC Network			
May 15		Pitt*	South Bend, IN	ACC Network			
May 17	4 p.m.	Northwestern	Evanston, IL				
May 19	7 p.m.	Miami*	Coral Gables, FL	ACCNX			
May 20	7 p.m.	Miami*	Coral Gables, FL	ACCNX			
May 21	1 p.m.	Miami*	Coral Gables, FL	ACCNX			
May 23-28		ACC Championships	Charlotte, NC				
Jun. 3-5	TBA	NCAA Regionals	TBA				
Jun. 10-12		NCAA Super Regionals	TBA				
Jun. 16-27	IDA	College World Series	Omaha, NE				
*Conference	Game	۵					

All games are listed in Eastern Time

Home Games in Bold (Frank Eck Stadium)

2022 OVERALL STATISTICS



2022 Notre Dame Baseball Overall Statistics for Notre Dame (as of Mar 15, 2022) (All games Sorted by Batting avg)

Record: 12-1 Home: 1-0 Away: 5-0 Neutral: 6-1 ACC: 2-0

Player	avg	gp-gs	ab	r	h	2b	3b	hr	rbi	tb	slg%	bb	hp	so	gdp	ob%	sf	sh	sb-att	ро	а	е	fld%
42 Brooks Coetzee	.380	13-13	50	11	19	4	0	5	14	38	.760	3	0	8	0	.407	1	0	1-3	13	2	0	1.000
4 Carter Putz	.370	13-13	46	16	17	1	2	2	13	28	.609	7	0	9	0	.436	2	0	1-1	103	5	0	1.000
3 David LaManna	.360	9-8	25	7	9	0	0	0	3	9	.360	3	2	3	0	.467	0	0	1-2	58	15	0	1.000
6 TJ Williams	.342	11-8	38	12	13	1	2	1	7	21	.553	2	1	5	0	.390	0	2	2-2	23	1	1	.960
16 Jared Miller	.324	11-11	34	12	11	2	0	0	5	13	.382	9	1	5	0	.467	1	0	2-3	20	24	0	1.000
11 Jack Penney	.294	9-2	17	5	5	3	1	0	5	10	.588	2	0	4	0	.350	1	0	1-1	9	3	0	1.000
1 Ryan Cole	.277	13-13	47	12	13	2	0	1	8	18	.383	2	6	10	0	.382	0	0	6-6	16	1	0	1.000
8 Danny Neri	.273	8-5	22	2	6	2	1	0	7	10	.455	1	1	5	0	.320	1	0	0-0	71	15	0	1.000
9 Jack Brannigan	.271	13-13	48	12	13	5	1	1	11	23	.479	4	1	7	0	.327	2	0	3-3	6	21	1	.964
14 Zack Prajzner	.267	13-13	45	13	12	3	0	1	7	18	.400	4	2	10	0	.346	1	1	1-1	15	29	0	1.000
30 DM Jefferson	.267	7-7	30	4	8	0	0	0	8	8	.267	1	0	5	0	.290	0	0	1-1	0	0	0	.000
2 Spencer Myers	.162	12-10	37	6	6	0	1	0	4	8	.216	4	0	5	0	.244	0	2	0-0	6	0	1	.857
47 Tony Lindwedel	1.000	3-0	1	3	1	0	0	0	0	1	1.000	1	0	0	0	1.000	0	0	0-0	5	0	0	1.000
18 Nick Juaire	.667	5-0	6	2	4	1	0	0	3	5	.833	1	0	0	0	.714	0	0	0-0	0	0	0	.000
7 Jack Zyska	.556	5-0	9	4	5	1	0	3	5	15	1.667	0	0	2	0	.556	0	0	0-0	0	0	0	.000
13 Joey Spence	.250	6-1	8	1	2	2	0	0	2	4	.500	1	0	2	0	.333	0	0	0-0	7	1	0	1.000
20 Nick DeMarco	.250	5-0	4	1	1	0	0	0	0	1	.250	1	0	0	0	.400	0	0	0-0	1	2	0	1.000
19 Casey Kmet	.250	3-0	4	0	1	1	0	0	1	2	.500	0	0	1	0	.250	0	0	0-0	0	2	1	.667
21 Brady Gumpf	.200	5-0	5	1	1	1	0	0	3	2	.400	0	0	1	0	.200	0	0	0-0	0	0	0	.000
12 Connor Hincks	.000	1-0	1	0	0	0	0	0	0	0	.000	0	0	1	0	.000	0	0	0-0	0	0	0	.000
Totals	.308	13	477	124	147	29	8	14	106	234	.491	46	14	83	0	.379	9	5	19-23	358	141	4	.992
Opponents	.181	13	408	29	74	9	0	5	25	98	.240	38	7	153	8	.263	0	4	3-9	342	152	24	.954

LOB - Team (85), Opp (70). DPs turned - Team (10), Opp (1). Picked off - S Myers 1, J Miller 1, J Brannigan 1.

(All games Sorted by Earned run avg)

Player	era	w-l	app g	gs	cg	sho	sv	ip	h	r	er	bb	so	2b	3b	hr	b/avg	wp	hp	bk	sfa	sha
23 Austin Temple	1.71	2-0	4	3	0	0/1	1	21.0	9	4	4	5	27	0	0	2	.136	0	2	0	0	0
28 John M Bertrand	1.80	4-0	4	4	0	0/0	0	25.0	19	7	5	3	28	2	0	0	.218	1	0	0	0	2
17 Aidan Tyrell	1.80	3-0	4	4	0	0/0	0	20.0	19	5	4	3	19	3	0	0	.253	2	1	0	0	0
52 Ryan McLinskey	0.00	0-0	4	0	0	0/1	2	10.0	5	2	0	3	20	1	0	0	.143	0	0	0	0	1
45 Alex Rao	0.00	0-0	4	0	0	0/1	0	7.2	5	0	0	3	10	1	0	0	.185	0	0	0	0	0
24 Jack Findlay	0.00	2-0	2	2	0	0/0	0	5.1	3	0	0	0	5	0	0	0	.176	0	1	0	0	1
33 Radek Birkholz	0.00	0-0	4	0	0	0/0	0	4.2	3	1	0	4	5	1	0	0	.214	0	1	0	0	0
9 Jack Brannigan	0.00	1-0	3	0	0	0/1	0	3.2	0	0	0	2	8	0	0	0	.000	1	0	0	0	0
41 Jackson Dennies	0.00	0-0	2	0	0	0/0	0	2.0	1	0	0	0	3	0	0	0	.167	0	0	0	0	0
43 Will Mercer	0.00	0-0	1	0	0	0/0	1	2.0	0	0	0	1	3	0	0	0	.000	0	0	0	0	0
37 Matt Lazzaro	0.00	0-0	1	0	0	0/0	0	1.2	0	1	0	0	1	0	0	0	.000	0	0	0	0	0
29 Liam Simon	2.25	0-0	2	0	0	0/0	0	4.0	1	1	1	3	8	0	0	1	.083	0	1	0	0	0
31 Caden Aoki	2.45	0-1	3	0	0	0/0	0	7.1	4	2	2	2	8	0	0	1	.154	2	0	0	0	0
50 Sammy Cooper	9.00	0-0	1	0	0	0/0	0	2.0	3	2	2	2	3	0	0	1	.300	0	0	0	0	0
26 Roman Kimball	9.00	0-0	3	0	0	0/0	0	2.0	0	2	2	3	3	0	0	0	.000	0	1	0	0	0
27 Gerry Peacock	18.00	0-0	1	0	0	0/0	0	1.0	2	2	2	4	2	1	0	0	.500	1	0	0	0	0
Totals	1.66	12-1	13	13	0	1/1	4	119.1	74	29	22	38	153	9	0	5	.181	7	7	0	0	4
Opponents	7.74	1-12	13	13	0	0/0	0	114.0	147	124	98	46	83	29	8	14	.308	20	14	1	9	5

PB - Team (4), D LaManna 3, D Neri 1, Opp (1). Pickoffs - Team (2), D LaManna 1, J Bertrand 1, Opp (3). SBA/ATT - D LaManna (1-5), D Neri (2-4), A Temple (1-3), J Bertrand (1-2), J Dennies (0-1), A Tyrell (0-1), A Rao (1-1), J Findlay (0-1).



2022 FIELDING STATISTICS

2022 Notre Dame Baseball Overall Statistics for Notre Dame (as of Mar 15, 2022) (All games Sorted by Fielding pct)

Player	С	ро	а	е	fld%	dp	sba	csb	sba%	pb	ci
4 Carter Putz	108	103	5	0	1.000	7	0	0		0	0
8 Danny Neri	86	71	15	0	1.000	0	2	2	.500	1	0
3 David LaManna	73	58	15	0	1.000	0	1	4	.200	3	0
16 Jared Miller	44	20	24	0	1.000	6	0	0		0	0
14 Zack Prajzner	44	15	29	0	1.000	7	0	0		0	0
1 Ryan Cole	17	16	1	0	1.000	0	0	0		0	0
42 Brooks Coetzee	15	13	2	0	1.000	1	0	0		0	0
11 Jack Penney	12	9	3	0	1.000	1	0	0		0	0
28 John M Bertrand	10	1	9	0	1.000	1	1	1	.500	0	0
13 Joey Spence	8	7	1	0	1.000	2	0	0		0	0
17 Aidan Tyrell	8	2	6	0	1.000	0	0	1	.000	0	0
47 Tony Lindwedel	5	5	0	0	1.000	0	0	0		0	0
20 Nick DeMarco	3	1	2	0	1.000	1	0	0		0	0
31 Caden Aoki	2	0	2	0	1.000	0	0	0		0	0
52 Ryan McLinskey	2	0	2	0	1.000	0	0	0		0	0
45 Alex Rao	1	0	1	0	1.000	0	1	0	1.000	0	0
50 Sammy Cooper	1	1	0	0	1.000	0	0	0		0	0
29 Liam Simon	1	1	0	0	1.000	1	0	0		0	0
9 Jack Brannigan	28	6	21	1	.964	1	0	0		0	0
6 TJ Williams	25	23	1	1	.960	0	0	0		0	0
2 Spencer Myers	7	6	0	1	.857	0	0	0		0	0
19 Casey Kmet	3	0	2	1	.667	0	0	0		0	0
24 Jack Findlay	0	0	0	0	.000	0	0	1	.000	0	0
21 Brady Gumpf	0	0	0	0	.000	0	0	0		0	0
41 Jackson Dennies	0	0	0	0	.000	0	0	1	.000	0	0
23 Austin Temple	0	0	0	0	.000	0	1	2	.333	0	0
33 Radek Birkholz	0	0	0	0	.000	0	0	0		0	0
27 Gerry Peacock	0	0	0	0	.000	0	0	0		0	0
12 Connor Hincks	0	0	0	0	.000	0	0	0		0	0
7 Jack Zyska	0	0	0	0	.000	0	0	0		0	0
30 DM Jefferson	0	0	0	0	.000	0	0	0		0	0
18 Nick Juaire	0	0	0	0	.000	0	0	0		0	0
26 Roman Kimball	0	0	0	0	.000	0	0	0		0	0
37 Matt Lazzaro	0	0	0	0	.000	0	0	0		0	0
43 Will Mercer	0	0	0	0	.000	0	0	0		0	0
Totals	503	358	141	4	.992	10	3	6	.333	4	0
Opponents	518	342	152	24	.954	1	19	4	.826	1	0

2022 MISCELLANEOUS STATISTICS

Score by innings	1	2	3	4	5	6	7	8	9	EX	Total
Notre Dame	16	5	19	18	5	12	17	22	6	4	124
Opponents	3	0	2	2	5	2	6	2	7	0	29

Multiple Hit Games	2	3	4	5+	Total	Multiple RBI Games	2	3	4
42 Brooks Coetzee	4	1	1	-	6	4 Carter Putz	3	1	-
4 Carter Putz	4	1	-	-	5	42 Brooks Coetzee	1	-	1
6 TJ Williams	4	-	-	-	4	30 DM Jefferson	2	1	-
30 DM Jefferson	3	-	-	-	3	7 Jack Zyska	2	-	-
3 David LaManna	2	1	-	-	3	14 Zack Prajzner	1	1	-
1 Ryan Cole	1	1	1	-	3	16 Jared Miller	2	-	-
14 Zack Prajzner	2	1	-	-	3	8 Danny Neri	-	1	-
16 Jared Miller	2	-	-	-	2	18 Nick Juaire	1	-	-
9 Jack Brannigan	1	1	-	-	2	11 Jack Penney	1	-	-
7 Jack Zyska	1	-	-	-	1	6 TJ Williams	1	-	-
11 Jack Penney	1	-	-	-	1	1 Ryan Cole	-	-	1
18 Nick Juaire	1	-	-	-	1	2 Spencer Myers	1	-	-
8 Danny Neri	1	-	-	-	1	9 Jack Brannigan	-	-	1
TEAM	27	6	2	0	35	21 Brady Gumpf	1	-	-
						3 David LaManna	1	-	-

Hitting Streaks	Longest	Current	Reached Base Streaks	Longest	Current
16 Jared Miller	5	3	4 Carter Putz	11	11
6 TJ Williams	5	4	6 TJ Williams	10	10
4 Carter Putz	5	5	1 Ryan Cole	9	3
42 Brooks Coetzee	5	5	16 Jared Miller	7	3
8 Danny Neri	5	5	42 Brooks Coetzee	7	5
9 Jack Brannigan	4	3	14 Zack Prajzner	7	-
1 Ryan Cole	4	3	8 Danny Neri	5	5
14 Zack Prajzner	4	-	30 DM Jefferson	4	4
30 DM Jefferson	4	4	9 Jack Brannigan	4	3
7 Jack Zyska	2	2	2 Spencer Myers	3	3
18 Nick Juaire	2	1	11 Jack Penney	3	1
11 Jack Penney	2	1	7 Jack Zyska	2	2
2 Spencer Myers	2	2	20 Nick DeMarco	2	2
13 Joey Spence	2	-	13 Joey Spence	2	-
3 David LaManna	2	-	3 David LaManna	2	1
47 Tony Lindwedel	1	1	18 Nick Juaire	2	1
19 Casey Kmet	1	1	21 Brady Gumpf	1	1
21 Brady Gumnf	1	1	10 Casay Kmat	1	1

TEAM

5+ Total

1

4

IRISH IN THE PROS

Player	Team	League	Notes
Brandon Bielak	Houston Astros	MLB	Made his MLB debut with the Astros on July 27, 2020
Cavan Biggio	Toronto Blue Jays	MLB	Made his MLB debut in 2019
Sean Guenther	Miami Marlins	MLB	Made his MLB debut with the Marlins on Aug. 4, 2021
Trey Mancini	Baltimore Orioles	MLB	Returned this seaon after missing the 2020 season due to cancer treatments
David Phelps	Toronto Blue Jays	MLB	
A.J. Pollock	Los Angeles Dodgers	MLB	Was the first Irish player to win a World Series since 2008 (Brad Lidge)
Peter Solomon	Houston Astros	MLB	Made his major league debut on April 18, 2021
Matt Vierling	Philadelphia Phillies	MLB	Made his MLB debut with the Phillies on June 19, 2021
Joe Hudson	Free Agent		Made his MLB debut with the Angels on Sept. 8, 2018
Cole Daily	Harrisburg Senators	AA (WSH)	Drafted by Washington in the 22nd round of the 2018 MLB Draft
Torii Hunter Jr.	Rocket City Trash Pandas	AA (LAA)	
Nick Podkul	New Hampshire Fisher Cats	AA (TOR)	Drafted by Toronto in the seventh round of the 2018 MLB Draft
Shane Combs	South Bend Cubs	High A (CHC)	Drafted in the 31st round of the 2019 MLB Draft
Cameron Junker	Greensboro Grasshoppers	High A (PIT)	Drafted in the 10th round of the 2019 MLB Draft
Joe Boyle	Daytona Tortugas	Low A (CIN)	Drafted by Cincinnati in the fifth round of the 2020 MLB Draft
Niko Kavadas	Salem Red Sox	Low A (Bos)	Drafted by Boston in the 11th round of the 2021 MLB Draft
Tanner Kohlhepp	Detroit Organization	TBA	Drafted by Detroit in the fifth round of the 2021 MLB Draft

#1 RYAN COLE



Graduate Student/OF

Career Highs

Hits: 4 (2/26/22~1 vs. MU)

Runs: 3 (5x, MR (2/26/22~1 vs. MU)

HR: 1 (10x, MR (2/26/22~1 vs. MU)

RBI: 6 (6/5/21 vs. UC)

SB: 2 (4x, MR (2/26/22~1 vs. MU)

News & Notes

- Set a career high with 4 hits and tied a career high with 3 runs and 2 stolen bases against Monmouth $(2/26/22\sim1)$
- Hit his first career grand slam against Monmouth (2/26/22~1)
- 2022 Perfect Game Preseason All-ACC Team

CAREER SUMMARY

Year	avg	gp-gs	ab	r	h	2b	3b	hr	rbi	tb	slg%	bb	hbp	so	gdp	ob%	sf	sh	sb-att	ро	а	e fld%
2018	.179	27-7	28	8	5	1	1	0	4	8	.286	4	5	8	0	.378	0	1	2-4	18	1	0 1.000
2019	.194	41-14	72	10	14	2	1	0	4	18	.250	13	0	21	1	.318	0	1	8-10	23	1	2 .923
2020	.250	10-5	24	5	6	2	0	0	1	8	.333	1	0	7	0	.280	0	0	2-2	15	0	1 .938
2021	.336	47-38	152	44	51	9	1	9	34	89	.586	22	12	34	0	.455	1	2	7-9	69	3	0 1.000
2022	.277	13-13	47	12	13	2	0	1	8	18	.383	2	6	10	0	.382	0	0	6-6	16	1	0 1.000
TOTAL	.276	138-77	323	79	89	16	3	10	51	141	.437	42	23	80	1	.396	1	4	25-31	141	6	3 .980

2022 GAME-BY-GAME

Date Feb 18	Opponent vs Manhattan	Pos *Of	AB 2	R 2	Н	RBI 0	2B 0	3B 0	HR 0	ВВ 2	SB	сs н	BP SAC	SF 0	3DP 0	K	PO 0	A 0	E 0	Avg .000
Feb 19 Feb 20	at Stetson vs Delaware	*of *of	4	1	1	U I	0	0	0	0	1	0	0 0	0	0	0	0	0	0	.333
Feb 25	vs Marist	*of	3	2	3	1	Ŏ	Ö	Ŏ	Ö	Ó	Ŏ	ŏŏ	Ŏ	Ŏ	Ŏ	2	Ŏ	Ö	.462
Feb 26	vs Monmouth-1	*of	4	3	4	4	1	0	1	0	2	Ó	1 0	Ó	0	0	0	0	0	.588
Feb 26	vs Monmouth-2	*of	3	1	0	0	0	0	0	0	1	Õ	1 0	0	0	2	1	0	0	.500
Mar 04	vs Illinois	*of	4	0	0	Ũ	0	0	0	0	0	Ŭ.	1 0	Ŏ	0	1	4	0	0	.417
Mar 05 Mar 06	vs Michigan State at Minnesota Goph	*of *of	3	Ü	0	Ü	0	Ü	0	Ü	0	0	1 0	0	0	1	2	0	Ü	.370 .333
Mar 08	at Elon	*of	4	1	0	1	0	Õ	Õ	0	0	0	0 0	0	0	2	1	Õ	Ô	.294
Mar 11	at NC State	*of	6	Ò	ĭ	Ò	ĭ	Ŏ	Ŏ	Ŏ	Ŏ	Ŏ	ŏŏ	Ŏ	Ŏ	3	Ò	Ĭ	Ŏ	.275
Mar 13	at NC State	*of	4	1	1	Q	0	0	0	0	Q	0	1 0	0	0	0	3	0	0	.273
<u>Mar 15</u>	VALPARAISO	*of	3	1	1	1	0	0	0	0	1_	0	0 0	0	0	0	1	0	0	.277
Totals		13gs	47	12	13	8	2	0	1	2	6	Ü	6 0	0	0	10	16	1	U	.277

On base pct. .382 • Slugging pct. .383

#2 SPENCER MYERS



Graduate Student/OF

Career Highs

Hits: 3 (13x, MR 6/14/21 vs. CMU) Runs: 4 (2x, 3/23/19 vs. FSU-2 HR: 1 (2x, MR 4/5/22 at Pitt) RBI: 3 (3x, 2/22/20 vs. UT) SB: 6 (3/1/20 at PC) News & Notes

CAREER SUMMARY

Year	avg	gp-gs	ab	r	h	2b	3b	hr	rbi	tb	slg%	bb	hbp	so	gdp	ob%	sf	sh	sb-att	ро	а	e fld%
2018	.239	39-23	88	19	21	2	0	0	7	23	.261	11	1	19	1	.330	0	2	4-5	63	1	0 1.000
2019	.294	54-53	211	48	62	5	0	1	16	70	.332	30	1	36	3	.383	1	6	22-25	124	1	2 .984
2020	.431	12-12	58	14	25	2	0	0	8	27	.466	7	0	5	0	.492	0	0	15-18	31	0	0 1.000
2021	.295	47-47	193	41	57	11	0	1	15	71	.368	21	3	36	4	.370	2	5	15-19	103	1	0 1.000
2022	.162	12-10	37	6	6	0	1	0	4	8	.216	4	0	5	0	.244	0	2	0-0	6	0	1 .857
TOTAL	.291	164-145	587	128	171	20	1	2	50	199	.339	73	5	101	8	.373	3	15	56-67	327	3	3 .991

2022 GAME-BY-GAME

Date Opponent Feb 18 vs Manhatta Feb 19 at Stetson Feb 20 vs Delaware Feb 25 vs Marist Feb 26 vs Monmou Feb 26 vs Monmou Mar 04 vs Illinois Mar 05 vs Michigan Mar 06 at Minnesot Mar 08 at Elon Mar 13 at NC State	*of *of th-1 *of th-2 *dh State *dh	AB 23 44 34 55 32 14	R 1 0 0 2 1 0 0 0 0 0	H RE 1 0 0 1 1 0 0 0 1 0 0	BI 2B 0 0 0 1 0 0 0 0 0 0 0 0 0 0 0 0 0 0 0	3B 1 0 0 0 0 0 0 0	HR 0 0 0 0 0 0 0 0	BB 1 0 0 0 0 0 1 0	\$B 0 0 0 0 0 0 0 0	CS H 0 0 0 0 0 0	BP SA 0 0 0 0 0 0 0 0 0	C 0 1 0 0 0 0 0 1 0 0	SF G 0 0 0 0 0 0 0	DP 0 0 0 0 0 0 0	K 0 1 0 0 0 1 2 0 0 0	PO 0 0 0 2 2 0 0 0 0 0 0 2 0 0	A 0 0 0 0 0 0 0 0 0 0 0 0 0 0 0 0 0 0 0	E 0 0 0 0 0 0 0 0	Avg 500 200 .111 .167 .188 .143 .154 .138 .129 .125
Mar 08 at Elon	· ph/of *dh SO of	4 1	0 1 1	0 1 1	0 0 0 0 0 0	0	0 0 0	1 0 0	0 0 0	0 0 0	0	000	0 0 0	0 0	0 1 0	2 0 0	0	1 0 0	.125 .139 .162
Totals	10gs	37	6	6	4 0	1	0	4	0	0	0	2	0	0	5	6	0	1	.162

On base pct. .244 • Slugging pct. .216

#3 DAVID LAMANNA



Graduate Student/C

Career Highs Hits: 4 (5/2/21 vs. UNC) Runs: 4 (3/8/20 at UNC) HR: 1 (6x, MR at MSU 6/13/21)

RBI: 4 (5/2/21 vs. UNC) **SB:** 1 (9x, MR 2/19/22 at SU)

News & Notes

• 2022 Team Captain

CAREER SUMMARY

Year	avg	gp-gs	ab	r	h	2b	3b	hr	rbi	tb	slg%	bb	hbp	so	gdp	ob%	sf	sh	sb-att	ро	а	e fld%
2018	.234	52-46	167	16	39	5	0	1	16	47	.281	7	3	29	6	.274	2	3	1-4	280	47	10 .970
2019	.272	42-33	114	10	31	6	0	0	12	37	.325	20	2	21	2	.387	1	4	3-3	265	38	4 .987
2020	.303	11-10	33	11	10	4	0	0	7	14	.424	9	1	3	0	.465	0	1	2-2	90	12	0 1.000
2021	.234	44-39	145	24	34	7	1	5	29	58	.400	18	4	23	2	.333	1	1	2-3	296	31	2 .994
2022	.360	9-8	25	7	9	0	0	0	3	9	.360	3	2	3	0	.467	0	0	1-2	58	15	0 1.000
TOTAL	.254	158-136	484	68	123	22	1	6	67	165	.341	57	12	79	10	.345	4	9	9-14	989	143	16 .986


2022 GAME-BY-GAME

Date	Opponent	Pos	ΑB	R	Н	RBI	2B	3B	HR	ВВ	SB	CS H	BP S	AC	SF G	DP	K	PΟ	Α	Ε	Avg
Feb 18	vs Manhattan	*c	2	0	2	0	0	0	0	0	0	0	0	0	0	0	0	6	1	0	1.000
Feb 19	at Stetson	*c	4	1	2	2	0	0	0	0	1	0	0	0	0	0	1	11	4	0	.667
Feb 25	vs Marist	*c	2	1	0	0	0	0	0	0	0	0	0	0	0	0	0	4	0	0	.500
Feb 26	vs Monmouth-1	*C	5	2	3	Ó	Ó	Ó	Ó	Ó	Ó	Ó	Ó	Ó	Ó	Ó	Ó	10	3	Ó	.538
Mar 04	vs Illinois	*c	2	1	1	0	0	0	0	1	0	1	1	0	0	0	0	8	1	0	.533
Mar 05	vs Michigan State	*c	3	0	0	0	0	0	0	0	0	0	0	0	0	0	0	8	1	0	.444
Mar 08	at Elon	*c	2	1	1	1	Ó	0	Ó	Ó	Ó	Ó	1	Ó	Ó	Ó	0	4	2	0	.450
Mar 11	at NC State	ph/d	2	0	0	0	0	0	0	0	0	0	0	0	0	0	0	0	0	0	.409
Mar 13	at NC State	*'c	3	1	0	0	0	0	0	2	0	0	0	0	0	0	2	7	3	0	.360
Totals		8gs	25	7	9	3	0	0	0	3	1	1	2	0	0	0	3	58	15	0	.360

14

On base pct. .467 • Slugging pct. .360

#4 CARTER PUTZ



Senior/INF

Career Highs Hits: 4 (4/13/21 vs. CMU) Runs: 3 (8x, MR 2/26/22~1 vs. MU)

HR: 2 (6/6/21 vs. CMU) **RBI:** 5 (6/6/21 vs. CMU)

News & Notes

- 2022 Team Captain
- Tied a career high with three runs against Manhattan (2/18/22) and Monmouth (2/26/22 \sim 1)

CAREER SUMMARY

Year	avg	gp-gs	ab	r	h	2b	3b	hr	rbi	tb	slg%	bb	hbp	s o	gdp	ob%	sf	sh	sb-att	ро	а	е	fld%
2019	.264	52-47	174	27	46	8	1	1	19	59	.339	19	1	41	4	.335	3	6	5-6	21	15	2	.947
2020 2021	.316	11-10	38	11	12	2	1	1	10	19	.500	13	1	7	0	.481	2	0	3-4	0	0	0	.000
2021	.305	47-47	187	40	57	11	3	6	45	92	.492	17	5	32	3	.369	5	1	3-3	0	0	0	.000
2022	.370	13-13	46	16	17	1	2	2	13	28	.609	7	0	9	0	.436	2	0	1-1	103	5	0 .	1.000
TOTAL	.297	123-117	445	94	132	22	7	10	87	198	.445	56	7	89	7	.375	12	7	12-14	124	20	2	.986

2022 GAME-BY-GAME

۱	•		4.5	_			۵.	۵.			٥.				25.0		17			_	
Date	Opponent	Pos	ΑB	Ŗ	H	RBI	2B	3 B	ΗŖ	ВB	SB	CŞH	Rh 2	ΑÇ	SFG	אַטוּ	Ķ	ΡŌ	Ą	Ė	Avg
Feb 18	vs Manhattan	*1b	3	3	2	0	0	1	0	1	0	0	0	0	0	0	0	4	0	0	.667
Feb 19	at Stetson	*1b	4	0	0	0	0	0	0	0	0	0	0	0	0	0	1	11	1	0	.286
Feb 20	vs Delaware	*1b	4	1	2	2	0	0	0	0	0	0	0	0	0	0	0	8	1	0	.364
Feb 25	vs Marist	*1b	4	1	1	1	0	1	0	0	0	0	0	0	0	0	1	4	1	0	.333
Feb 26	vs Monmouth-1	*1b	4	3	2	3	0	0	1	0	0	0	0	0	1	0	1	11	0	0	.368
Feb 26	vs Monmouth-2	*1b	3	2	1	2	0	0	0	1	0	0	0	0	0	0	2	6	0	0	.364
Mar 04	vs Illinois	*1b	3	0	1	0	0	0	0	1	1	0	0	0	0	0	0	5	2	0	.360
Mar 05	vs Michigan State	*1b	2	0	0	0	0	0	0	1	0	0	0	0	0	0	0	9	0	0	.333
Mar 06	at Minnesota Goph	*1b	4	0	1	1	1	0	0	0	0	0	0	0	0	0	2	8	0	0	.323
Mar 08	at Elon ·	*1b	3	2	2	1	0	0	0	1	0	0	0	0	0	0	0	4	0	0	.353
Mar 11	at NC State	*1b	5	2	1	1	0	0	1	1	0	0	0	0	0	0	2	14	0	0	.333
Mar 13			4	2	3	2	0	0	0	0	0	0	0	0	1	0	0	13	0	0	.372
Mar 15	VALPARAISO	*1b	3	0	1	0	0	0	0	1	0	0	0	0	0	0	0	6	0	0	.370
Totals		13gs	46	16	17	13	1	2	2	7	1	0	0	0	2	0	9	103	5	0	.370
Mar 13	at NC State	*1b	4 3 46	2 0 16	3 1 17	2 0 13	0 0 1	0 0 2	0 0 2	0 1 7	0 0 1	0	0 0	0	1 0 2	0	0 0 9	6	0 0 5	0	.372 .370 .370

On base pct. .436 • Slugging pct. .609

#6 TJ WILLIAMS



Sophomore/OF

Career Highs

Hits: 2 (4x, MR 3/8/22 at EU) Runs: 2 (5x, MR 3/15/22 vs. Valpo) HR: 1 (3/4/22 vs. ILL) RBI: 2 (2x, MR 2/25/22 vs. MC) SB: 1 (3/1/22 at NCST)

News & Notes

- Named to the 2022 Cambria College Classic All-Tournament Team
- Tied a career high with 2 hits, 2 runs and hit his first career home run against Illinois (3/4/22)
- Tied a career high with 2 hits and 2 runs against Monmouth (2/26/22~2)
- Tied a career high with 2 hits, 2 runs and 2 RBI against Marist (2/25/22)

CAREER SUMMARY

Year	avg	gp-gs	ab	r	h	2b	3b	hr	rbi	tb	slg%	bb	hbp	so	gdp	ob%	sf	sh	sb-att	ро	а	е	fld%
2021	.333	12-0	6	7	2	0	0	0	3	2	.333	3	0	3	0	.556	0	0	0-0	4	0	1	.800
2021 2022 TOTAL	.342	11-8	38	12	13	1	2	1	7	21	.553	2	1	5	0	.390	0	2	2-2	23	1	1	.960
TOTAL	.341	23-8	44	19	15	1	2	1	10	23	.523	5	1	8	0	.420	0	2	2-2	27	1	2	.933

2022 GAME-BY-GAME

Date Feb 18 Feb 25 Feb 26 Feb 26 Mar 04 Mar 05 Mar 08 Mar 11 Mar 13	at NC State at NC State	Pos ph/of ph/of of *of *of *of *of *of *of *of *of	AB 3 3 2 3 4 2 3 3 6 5	R 0 2 0 2 1 0 1 1	H 0 2 1 2 2 1 0 2 1	RBI 0 2 1 1 1 0 0 0	2B 0 0 0 0 0 1 0 0 0	3B 0 0 0 1 0 0 0 0	HR 0 0 0 0 1 0 0 0	BB 0 0 0 0 0 0 1 0 0	\$B 0 0 0 0 0 0 0	CS HBP 0 0 0 0 0 0 0 0 0 0 0 0 0 0 0 0 0 0	PSAC 0 0 0 0 0 0 0 0 1 0 0 0 0 0 0 0 0 0	SF G 0 0 0 0 0 0	0 0 0 0 0 0 0	K 2 0 0 1 0 0 0 1 1	PO 0 4 0 0 5 4 1 5 4 0	A 0 0 0 0 0 1 0 0 0 0 0 0	E 0 0 0 0 0 0 0	Avg .000 .333 .375 .455 .467 .471 .400 .435 .379
Mar 11	at NC State	*of	6 5 4 38	1 1 2 12	1 1 1 1 1 1 1 1 1 1 1 1 1 1 1 1 1 1 1 1	0 1 1 7	0 0 0	0 1 0 2	0 0 0 0	0 0 1 2	1 0 1 2	0 0 0 0 0 0 0 1	0 0 0 0 0 2	0 0 0	0 0 0 0	1 1 0 5	4 0 0 23	0 0 0	1 0 0	.379

On base pct. .390 • Slugging pct. .553

#7 JACK ZYSKA



Senior/OF

Career Highs

Hits: 3 (4/6/19 vs. UVA-1) **Runs:** 3 (5/14/19 at NU) **HR:** 1 (7x, MR 3/15/22 vs. Valpo)

RBI: 4 (4/16/19 vs. NU)

News & Notes

CAREER SUMMARY

Year	avg	gp-gs	ab	r	h	2b	3b	hr	rbi	tb	slg%	bb	hbp	s o	gdp	ob%	sf	sh	sb-att	ро	а	е	fld%
2019	.211	44-30	114	15	24	6	1	2	21	38	.333	12	1	26	2	.285	3	3	2-3	38	0	3	.927
2020	.238	7-5	21	3	5	1	0	2	5	12	.571	1	1	1	0	.304	0	0	0-0	4	0	0	1.000
2021	.189	20-11	37	4	7	1	0	0	0	8	.216	8	0	14	0	.333	0	1	5-5	17	1	1	.947
2022	.556	5-0	9	4	5	1	0	3	5	15	1.667	0	0	2	0	.556	0	0	0-0	0	0	0	.000
TOTAL	.227	76-46	181	26	41	9	1	7	31	73	.403	21	2	43	2	.309	3	4	7-8	59	1	4	.938

2022 GAME-BY-GAME

17

On base pct. .556 • Slugging pct. 1.667

#8 DANNY NERI



Sophomore/C

Career Highs Hits: 2 (3/8/22 at EU) Runs: 2 (4/5/21 at UP)

HR:-

RBI: 3 (2/26/22~2 vs. MU)

News & Notes

- Set a career high with 2 hits at Elon (3/8/22)
- Set a career high with 3 RBI against Monmouth (2/26/22~2)

CAREER SUMMARY

Year	avg	gp-gs	ab	r	h	2b	3b	hr	rbi	tb	slg%	bb	hbp	so	gdp	ob%	sf	sh	sb-att	ро	а	e fld%
2021	.261	13-8	23	3	6	0	0	0	1	6	.261	1	2	4	0	.346	0	0	1-1	60	5	0 1.000
2022	.273	8-5	22	2	6	2	1	0	7	10	.455	1	1	5	0	.320	1	0	0-0	71	15	0 1.000
TOTAL	.267	21-13	45	5	12	2	1	0	8	16	.356	2	3	9	0	.333	1	0	1-1	131	20	0 1.000

2022 GAME-BY-GAME

Feb 18 v Feb 20 v Feb 25 v Feb 26 v Mar 06 a Mar 08 a Mar 11 a	pponent s Manhattan s Delaware s Marist s Monmouth-2 t Minnesota Goph t Elon t NC State	Pos C *C C *C *C	AB 1 2 0 4 4 2 6	R 1 0 0 0 0	H 0 0 0 1 1 2 1	RBI 0 1 0 3 1 1	2B 0 0 0 0 0	3B 0 0 0 1 0	HR 0 0 0 0 0	BB 0 0 0 0 0	\$B 0 0 0 0 0	0 0 0 0 0 0	BP SAC 1 0 0 0 0 0 0 0 0 0 0 0	\$F 0 1 0 0 0	G D P 0 0 0 0 0	K 1 0 0 1 1 0 2	PO 6 11 1 14 11 7 12	A 2 1 0 3 2 1 4	E 0 0 0 0 0	Avg .000 .000 .000 .143 .182 .308 .263
Mar 11 a			6	0	1	1	1	0	0	0	0	0	0 0	0	0	2	12	4	0	.263
Totals	TEL TITTIO	5gs	22	2	6	7	2	1	Ö	1	Ŏ	Ö	1 0	1	Ö	5	71	15	Ŏ	.273

On base pct. .320 • Slugging pct. .455

#9 JACK BRANNIGAN



Junior/INF,RHP
Career Highs
Hits: 4 (3/13/21 vs. UVA)
Runs: 3 (3/6/20 at UNC)
RBI: 5 (3/8/20 at UNC)
IP: 2.2 (3/7/20 at UNC)
Strikeouts: 4 (3/11/22 at NCST)

News & Notes

• Tied a career high with 3 strikeouts against Monmouth (2/26/22~2)

CAREER SUMMARY

Year	avg	gp-gs	ab	r	h	2b	3b	hr	rbi	tb	slg%	bb	hbp	S O	gdp	ob%	sf	sh	sb-att	ро	а	е	fld%
2020	.255	13-13	47	14	12	3	1	1	11	20	.426	6	3	13	0	.356	3	0	3-3	14	20	3	.919
2021	.295	47-47	173	31	51	12	2	6	29	85	.491	22	4	62	1	.385	1	2	8-13	27	106	8	.943
2022	.271	13-13	48	12	13	5	1	1	11	23	.479	4	1	7	0	.327	2	0	3-3	6	21	1	.964
TOTAL	.284	73-73	268	57	76	20	4	8	51	128	.478	32	8	82	1	.369	6	2	14-19	47	147	12	.942

Year	era	w-l	арр	gs	сg	sho	sv	ip	h	r	er	bb	so	2b	3b	hr	bf	bavg	wp	hbp	bk	sfa	sha
2020	1.93	1-0	4	0	0	0/1	0	4.2	1	1	1	3	2	1	0	0	18	.077	0	1	0	1	0
2021	11.25	1-0	6	0	0	0/1	3	4.0	4	5	5	3	7	0	0	0	19	.250	3	0	0	0	0
2022	0.00	1-0	3	0	0	0/1	0	3.2	0	0	0	2	8	0	0	0	13	.000	1	0	0	0	0
TOTAL	4.38	3-0	13	0	0	0/3	3	12.1	5	6	6	8	17	1	0	0	50	.125	4	1	0	1	0

2022 GAME-BY-GAME

Date	Opponent	Pos	ΑВ	R	н	RBI	2B	3 B	HR	вв	SB	CS H	IBP S	AC	SF G	DΡ	K	РΟ	Α	E	Avg
Feb 18	vs Manhattan	*3b	4	2	2	4	0	1	0	0	Õ	Õ	0	Õ	0	0	Ö	Ö	Ö	ō	.500
Feb 19	at Stetson	*3b	4	1	0	0	0	0	0	0	1	0	0	0	0	0	1	0	3	1	.250
Feb 20	vs Delaware	*3b	3	0	1	1	1	0	0	1	1	0	0	0	0	0	0	0	2	0	.273
Feb 25	vs Marist	*3b	3	1	1	1	1	0	0	0	0	0	0	0	0	0	2	0	0	0	.286
Feb 26	vs Monmouth-1	*3b	3	1	1	0	1	0	0	1	1	0	0	0	0	0	0	0	2	0	.294
Feb 26	vs Monmouth-2	*3b/p	3	2	1	0	0	0	0	0	0	0	1	0	0	0	1	0	3	0	.300
Mar 04	vs Illinois	*3b/b	4	0	0	0	0	0	0	0	0	0	0	0	0	0	1	1	1	0	.250
Mar 05	vs Michigan State	*3b [†]	3	1	1	1	0	0	1	0	0	0	0	0	0	0	0	0	1	0	.259
Mar 06	at Minnesota Goph	*3b	4	1	1	0	1	0	0	0	0	0	0	0	0	0	0	0	1	0	.258
Mar 08	at Elon .	*3b/1	4	0	0	1	0	0	0	0	0	0	0	0	1	0	0	1	1	0	.229
Mar 11	at NC State	*3b/p	5	1	3	1	0	0	0	1	0	0	0	0	0	0	0	2	2	0	.275
Mar 13	at NC State	*3b `	5	1	1	1	0	0	0	0	0	0	0	0	0	0	1	0	1	0	.267
Mar 15	VALPARAISO	*3b	3	1	1	1	1	0	0	1	0	0	0	0	1	0	1	2	4	0	.271
Totals		13gs	48	12	13	11	5	1	1	4	3	0	1	0	2	0	7	6	21	1	.271
		-																			

On base pct. .327 • Slugging pct. .479

Date	Opponent	GS	ΙP	Н	R	ER	BB	SO	2B	3B	HR	WΡ	BK HBP	IBB	Score	W-L	Sv	ERA	NP
Feb 2	26 vs Monmouth-2		1.0	0	0	0	0	3	0	0	0	0	0 0	0	9-0	0-0	0	0.00	14
Mar ()4 vs Illinois		1.0	0	0	0	1	1	0	0	0	0	0 0	0	6-1	0-0	0	0.00	13
Mar 1	11 at NC State		1.2	0	0	0	1	4	0	0	0	1	0 0	0	8-4	1-0	0	0.00	27
Total		0	3.2	0	0	0	2	8	0	0	0	1	0 0	0	23-5	1-0	0	0.00	-

#11 JACK PENNEY



Freshman/INF

Career Highs

Hits: 2 (3/15/22 vs. Valpo) **Runs:** 2 (2x, MR 3/15/22 vs. Valpo)

HR: -

RBI: 2 (2/26/22~1 vs. MU)

News & Notes

- Set a career high with 2 hits and tied a career high with 2 runs against Valpo (3/15/22)
- Set a career high with 2 runs against Monmouth (2/26/22~2)
- Set a career high with 2 hits against Marist (2/25/22)
- Made his collegiate debut against Manhattan (2/18/22)

CAREER SUMMARY


Year	avg	gp-gs	ab	r	h	2b	3 b	hr	rbi	tb	slg%	bb	hbp	so	gdp	ob%	sf	sh	sb-att	ро	а	e fld%
2022	.294	9-2	17	5	5	3	1	0	5	10	.588	2	0	4	0	.350	1	0	1-1	9	3	0 1.000
TOTAL	.294	9-2	17	5	5	3	1	0	5	10	.588	2	0	4	0	.350	1	0	1-1	9	3	0 1.000

2022 GAME-BY-GAME

Mar 04 vs Illinois 3b 0	Date Feb 18 Feb 25 Feb 26 Feb 26	Opponent vs Manhattan vs Marist vs Monmouth-1 vs Monmouth-2	Pos ph/2 ss ph/ss	AB 1 1 2	R 0 2 0	H 0 1	RBI 1 0 2	2B 0 1	3B 0 0	HR 0 0	BB 1 1 0	\$B 0 0	CS HE 0 0 0	BP SAC 0 0 0 0	\$F 1 0	GDP 0 0	K 0 0	PO 0 0	A 0 0 0 0	E 0 0	Avg .000 .500 .500
Mar 11 at NC State 3b 1 0 0 0 0 0 0 0 0 0 0 0 0 1 0 0 0.23 Mar 15 VALPARAISO *2b 4 2 2 1 2 0 0 0 1 0 0 0 0 1 4 0 0 .29	Mar 04 Mar 06	vs Illinois at Minnesota Goph	3 b 2 b	0 2	0	0	0	0	0	0	0	0	0	0 0	0	0	0	1 2	Ŏ 2	Ŏ	.500 .333
	Mar 11	at NC State	3b	1 4	0 2	0 2	0 1	0 2	0	0	0	0	0	0 0	0	0	1	0 4	0	0	.231 .294 .294

On base pct. .350 • Slugging pct. .588

#13 JOEY SPENCE



Freshman/C

Career Highs

Hits: 1 (2x, MR 2/25/22 vs. MC) **Runs:** 1 (2/25/22 vs. MC)

HR:-

RBI: 1 (2x, MR 2/25/22 vs. MC)

News & Notes

• Made his collegiate debut against Manhattan (2/18/22)

CAREER SUMMARY

Year	avg	gp-gs	ab	r	h	2b	3 b	hr	rbi	tb	slg%	bb	hbp	so	gdp	ob%	sf	sh	sb-att	ро	а	e fld%
2022	.250	6-1	8	1	2	2	0	0	2	4	.500	1	0	2	0	.333	0	0	0-0	7	1	0 1.000
TOTAL	.250	6-1	8	1	2	2	0	0	2	4	.500	1	0	2	0	.333	0	0	0-0	7	1	0 1.000

2022 GAME-BY-GAME

Feb 18 v Feb 25 v Feb 26 v	Opponent vs Manhattan vs Marist vs Monmouth-1 it Elon	Pos 1b 1b ph/1	AB 1 2	R 0 1	H 1 1 0 0	RBI 1 1	2B 1 1 0	3B 0 0	HR 0 0	BB 1 0	\$B 0 0	сs н 0 0	0 0 0 0	S F (F GDP 0 0 0 0	K 0 0	PO 4 2 1	A 1 0 0	E 0 0	Avg 1.000 .667 .500
	at NC State /ALPARAISO	*dh ph 1gs	2 1 8	0 0 1	0 0 2	0 0 2	0 0 2	0	0	0 0 1	0	0	0 0	(0 0	1 0 2	0 0 7	0 0 1	0	.286 .250 .250

On base pct. .333 • Slugging pct. .500

#14 ZACK PRAJZNER



Senior/INF

Career Highs Hits: 4 (5/26/21 vs. VT))

Runs: 3 (2x, MR 3/8/22 at EU) **HR:** 1 (9x, MR 6/12/21 at MSU) **RBI:** 4 (6/12/21 at MSU)

News & Notes

• Tied a career high with 3 runs against Elon (3/8/22)

CAREER SUMMARY

Year	avg	gp-gs	ab	r	h	2b	3 b	hr	rbi	tb	slg%	bb	hbp	so	gdp	ob%	sf	sh	sb-att	ро	а	е	fld%
2019	.261	43-30	92	11	24	5	0	1	8	32	.348	8	10	23	5	.382	0	5	2-3	45	80	10	.926
2020	.306	13-13	49	13	15	3	0	2	8	24	.490	10	1	8	0	.433	0	2	0-1	21	28	5	.907
2021	.280	47-47	157	32	44	8	0	6	23	70	.446	21	6	42	1	.380	3	5	3-6	63	135	8	.961
2022	.267	13-13	45	13	12	3	0	1	7	18	.400	4	2	10	0	.346	1	1	1-1	15	29	0	1.000
TOTAL	.277	116-103	343	69	95	19	0	10	46	144	.420	43	19	83	6	.384	4	13	6-11	144	272	23	.948

2022 GAME-BY-GAME

Date	Opponent	Pos	ΑŖ	Ŗ	Ĥ	RBJ	2B	3 B	НŖ	ВВ	SB	CŞ F	IBP S	ΑÇ	SF G	DΡ	Ķ	ΡQ	Ą	Ę	Avg
Feb 18	vs Manhattan	*ss	4	1	2	1	0	0	0	0	0	0	0	0	0	0	1	2	4	0	.500
Feb 19	at Stetson	*ss	4	2	1	0	0	0	0	0	1	0	0	0	0	0	0	0	1	0	.375
Feb 20	vs Delaware	*ss	3	1	1	0	1	0	0	1	0	0	0	0	0	0	0	1	1	0	.364
Feb 25	vs Marist	*ss	3	1	1	0	0	0	0	0	0	0	0	0	0	0	1	1	2	0	.357
Feb 26	vs Monmouth-1	*ss	2	1	0	1	0	0	0	1	0	0	0	0	1	0	0	2	2	0	.312
Feb 26	vs Monmouth-2	*ss	3	1	1	3	0	0	0	0	0	0	1	0	0	0	0	1	0	0	.316
Mar 04	vs Illinois	*ss	3	1	0	0	0	0	0	1	0	0	0	0	0	0	3	2	3	0	.273
Mar 05	vs Michigan State	*ss	3	0	0	0	0	0	0	0	0	0	0	0	0	0	0	2	4	0	.240
Mar 06	at Minnesota Goph	*ss	2	0	1	0	0	0	0	1	0	0	0	1	0	0	1	1	3	0	.259
Mar 08	at Elon ·	*ss	5	3	3	0	2	0	0	0	0	0	0	0	0	0	1	0	1	0	.312
Mar 11	at NC State	*ss	5	1	2	2	0	0	1	0	0	0	0	0	0	0	1	0	4	0	.324
Mar 13	at NC State	*ss	3	1	0	0	0	0	0	0	0	0	1	0	0	0	2	2	3	0	.300
Mar 15	VALPARAISO	*ss	5	0	Ó	Ó	Ó	Ó	Ó	Ó	Ó	Ó	0	Ó	Ó	Ó	0	1	1	Ó	.267
Totals		13gs	45	13	12	7	3	0	1	4	1	0	2	1	1	0	10	15	29	0	.267
		J																			

On base pct. .346 • Slugging pct. .400

#16 JARED MILLER



Graduate Student/INF

Career Highs

Hits: 4 (2x, MR 3/14/21 at UVA) Runs: 4 (2/28/21 at WF) HR: 1 (5x, MR 5/26/21 vs. VT) RBI: 4 (3/5/21 at CU) SB: 3 (3/7/21 at CU)

News & Notes

• 2x Team Captain (2021, 2020)

CAREER SUMMARY

Year	avg	gp-gs	ab	r	h	2b	3b	hr	rbi	tb	slg%	bb	hbp	so	gdp	ob%	sf	sh	sb-att	ро	а	е	fld%
2018	.169	33-18	59	10	10	0	0	0	6	10	.169	6	4	10	1	.286	1	2	2-2	13	36	3	.942
2019	.223	54-54	184	21	41	7	0	1	22	51	.277	22	3	40	2	.313	2	7	13-14	88	132	19	.921
2020	.255	12-12	51	5	13	6	0	0	10	19	.373	5	1	5	1	.328	1	2	4-5	17	21	3	.927
2021	.257	39-37	144	32	37	11	3	4	24	66	.458	12	5	31	4	.335	0	3	7-11	83	106	1	.995
2022	.324	11-11	34	12	11	2	0	0	5	13	.382	9	1	5	0	.467	1	0	2-3	20	24	0	1.000
TOTAL	.237	149-132	472	80	112	26	3	5	67	159	.337	54	14	91	8	.330	5	14	28-35	221	319	26	.954

2022 GAME-BY-GAME

Pate Feb 18 Feb 19 Feb 20 Feb 25 Feb 26 Mar 04 Mar 05 Mar 11	opponent vs Manhattan at Stetson vs Delaware vs Marist vs Monmouth-1 vs Monmouth-2 vs Illinois vs Michigan State at Minnesota Goph at NC State	*2b	AB 2 3 3 3 2 4 4 3 3 2 5 5 3	R 1 0 1 1 2 1 0 0 1 2 2	H 1 0 1 1 2 2 1 0 1	RBI 2 0 0 0 1 1 0 2 0 0 0 0 0 0 0 0 0 0 0 0	2B 0 0 0 0 0 0 0	3B 0 0 0 0 0 0 0	HR 0 0 0 0 0 0 0	BB 0 0 1 1 4 0 0 0	\$B 0 0 0 1 0 0 0 0	0 0 1 0 0 0 0	BP SA 0 1 0 0 0 0 0 0	C 0 0 0 0 0 0 0 0 0 0 0 0 0 0 0 0 0 0 0	SF G 1 0 0 0 0 0	DP 0 0 0 0 0 0 0 0	K 1 0 0 2 0 0 1 0 0	PO 3 3 3 1 2 4 0 0 0 2 2	A 1 1 3 2 5 2 0 1 0 3 6	E 0 0 0 0 0 0 0 0 0 0 0 0 0 0 0 0 0 0 0	Avg .500 .200 .250 .273 .385 .412 .381 .333 .346
Mar 11	at Minnesota Goph at NC State	*2b	2 5	1	1	0	1	0	0	0	0	0	0	0	0	0	0 1	0 2	0 3	0	.323
Mar 13 Totals	at NC State	*2b 11gs	34	<u>3</u> 12	11	<u>0</u> 5	2	0	0	9	2	<u>0</u> 1	1	0	1	0	<u>0</u> 5	20	6 24	0	.324 .324

On base pct. .467 • Slugging pct. .382

#17 AIDAN TYRELL



Senior/LHP

Career Highs IP: 8.0 (6/6/21 vs. CMU) Strikeouts: 6 (3x, MR 2/18/22 vs. MU)

News & Notes

- Tied a career high with 6 strikeouts against Manhattan (2/18/22)
- Led the Irish starters in 2021 with a 2.70 ERA

CAREER SUMMARY

Year	era	w-l	арр	gs	cg	sho	sv	ip	h	r	er	bb	s o	2b	3 b	hr	bf	bavg	wp	hbp	bk	sfa	sha
2019	15.00	0-1	9	1	0	0/0	0	6.0	6	12	10	12	5	2	0	1	38	.240	1	1	0	0	0
2020	2.25	0-0	5	0	0	0/0	1	8.0	4	3	2	3	5	0	0	0	32	.148	1	0	0	1	1
2021	2.70	5-1	17	8	0	0/2	2	60.0	50	19	18	19	43	5	2	6	245	.230	3	5	0	2	2
2022	1.80	3-0	4	4	0	0/0	0	20.0	19	5	4	3	19	3	0	0	79	.253	2	1	0	0	0
TOTAL	3.26	8-2	35	13	0	0/2	3	94.0	79	39	34	37	72	10	2	7	394	.230	7	7	0	3	3

Date Feb 18 Feb 25	Opponent vs Manhattan vs Marist	GS *	IP 4.0 7.0	H 3	R 0 0	ER 0	BB 2	so 6 5	2B 0 0	3B 0 0	HR 0 0	WP 0	вк н в 0 0	3P IB 0	0 17-2 0 20-2	W-L 1-0 2-0	\$v 0 0	ERA 0.00 0.00	NP 61 88
Mar 04 <u>Mar 11</u> Totals	vs Illinois at NC State	*	4.0	7 19	4 5	3	0 3	4 4 19	1 3	0	0	2 2	0	0	0 6-1 0 8-4 0 51-9	3-0 3-0 3-0	0	0.56 1.80 1.80	73 65 -

#18 NICK JUAIRE



Redshirt Sophomore/C

Career Highs

Hits: 2 (2/25/22 vs. MC) **Runs:** 1 (3x, MR 3/15/22 vs. Valpo) **RBI:** 2 (2/25/22 vs. MC)

News & Notes

- Set a career high with 2 runs and 2 hits against Marist (2/25/22)
- Junior college transfer from Iowa Western JC. Originally began his career at TCU

NOTRE DAME CAREER SUMMARY


Year	avg	gp-gs	ab	r	h	2b	3b	hr	rbi	tb	slg%	bb	hbp	so	gdp	ob%	sf	sh	sb-att	ро	а	e fld%
2021 2022 TOTAL	.286	13-0	14	1	4	0	0	0	0	4	.286	1	0	6	0	.333	0	0	0-0	4	0	0 1.000
2022	.667	5-0	6	2	4	1	0	0	3	5	.833	1	0	0	0	.714	0	0	0-0	0	0	0 .000
TOTAL	.400	18-0	20	3	8	1	0	0	3	9	.450	2	0	6	0	.455	0	0	0-0	4	0	0 1.000

2022 GAME-BY-GAME

Date	Opponent	Pos	ΑB	R	Н	RBI	2B	3B	HR	ВВ	SB	CS H	BP S	AC	SF G	DP	K	РΟ	Α	Е	Avg
Feb 25	vs Marist	ph/d	2	1	2	2	0	0	0	1	0	0	0	0	0	0	0	0	0	0	1.00Ŏ
Feb 26	vs Monmouth-1	рh	1	0	1	0	0	0	0	0	0	0	0	0	0	0	0	0	0	0	1.000
Mar 06	at Minnesota Goph	рh	1	0	0	0	0	0	0	0	0	0	0	0	0	0	0	0	0	0	.750
Mar 08	at Elon ·	рh	1	0	0	0	0	0	0	0	0	0	0	0	0	0	0	0	0	0	.600
Mar 15	VALPARAISO	рh	1	1	1	1	1	0	0	0	0	0	0	0	0	0	0	0	0	0	.667
Totals		0gs	6	2	4	3	1	0	0	1	0	0	0	0	0	0	0	0	0	0	.667

On base pct. .714 • Slugging pct. .833

#19 CASEY KMET



Junior/INF

Career Highs Hits: 1 (2/25/22 vs. MC)

Runs: --

RBI: 1 (2/25/22 vs. MC)

News & Notes

CAREER SUMMARY

Year	avg	gp-gs	ab	r	h	2b	3b	hr	rbi	tb	slg%	bb	hbp	so	gdp	ob%	sf	sh	sb-att	ро	а	е	fld%
2021	.000	6-0	2	0	0	0	0	0	0	0	.000	0	0	1	0	.000	0	0	0-0	1	0	0	1.000
2022	.250	3-0	4	0	1	1	0	0	1	2	.500	0	0	1	0	.250	0	0	0-0	0	2	1	.667
TOTAL	.167	9-0	6	0	1	1	0	0	1	2	.333	0	0	2	0	.167	0	0	0-0	1	2	1	.750

2022 GAME-BY-GAME

Date	Opponent	Pos	AB	R	Н	RBI	2B	3B	HR	ВВ	SB	CS H	BP S	AC	SF G	DP	K	РО	Α	Е	Avg
Feb 18	vs Manhattan	3b	1	0	0	0	0	0	0	0	0	0	0	0	0	0	0	0	1	0	.00Ŏ
Feb 25	vs Marist	ph/3	3	0	1	1	1	0	0	0	0	0	0	0	0	0	1	0	0	1	.250
Feb 26	vs Monmouth-1	3b	0	0	0	0	0	0	0	0	0	0	0	0	0	0	0	0	1_	0	.250
Totals		0gs	4	0	1	1	1	0	0	0	0	0	0	0	0	0	1	0	2	1	.250
On base	a not 250 • Slugging	nct 500	1																		

On base pct. .250 • Slugging pct. .500

#20 NICK DEMARCO



Freshman/INF/RHP

Career Highs

Hits: 1 (2/25/22 vs. MC) **Runs:** 1 (2/26/22~1 vs. MU)

IP: --Strikeouts: --

News & Notes

- Made his collegiate debut against Manhattan (2/18/22)
- 2021 Gatorade Illinois Player of the Year

CAREER SUMMARY

Year av	g	gp-gs	ab	r	h	2b	3b	hr	rbi	tb	slg%	bb	hbp	so	gdp	ob%	sf	sh	sb-att	ро	а	e fld%
2022 .25 TOTAL .25	0	5-0	4	1	1	0	0	0	0	1	.250	1	0	0	0	.400	0	0	0-0	1	2	0 1.000
TOTAL .25	0	5-0	4	1	1	0	0	0	0	1	.250	1	0	0	0	.400	0	0	0-0	1	2	0 1.000

2022 GAME-BY-GAME

On base pct. .400 • Slugging pct. .250

#21 BRADY GUMPF



Sophomore/OF

Career Highs

Hits: 1 (3/15/22 vs. Valpo **Runs:** 1 (2/26/22~1 vs. MU) **RBI:** 2 (3/15/22 vs. Valpo)

News & Notes

- Made his collegiate debut against Manhattan (2/18/22)
- Son of longtime Notre Dame softball coach Deanna Gumpf

CAREER SUMMARY

Year	avg	gp-gs	ab	r	h	2b	3b	hr	rbi	tb	slg%	bb	hbp	so	gdp	ob%	sf	sh	sb-att	ро	а	е	fld%
2022	.200	5-0	5	1	1	1	0	0	3	2	.400	0	0	1	0	.200	0	0	0-0	0	0	0	.000
TOTAL	.200	5-0	5	1	1	1	0	0	3	2	.400	0	0	1	0	.200	0	0	0-0	0	0	0	.000

2022 GAME-BY-GAME

Date Feb 18 Feb 25 Feb 26	Opponent vs Manhattan vs Marist vs Monmouth-1	Pos ph ph ph/of	AB 1 1	R 0 0	H 0 0	RBI 0 0 1	2B 0 0	3B 0 0	HR 0 0	8B 0 0	\$B 0 0	0 0 0	1 BP S 0 0	0 0 0	SF G 0 0	0 0 0	K 1 0	PO 0 0 0	A 0 0 0 0	0 0 0	Avg .000 .000
Mar 08	at Elon	of	1	0	0	0	0	0	0	0	0	0	0	0	0	0	0	0	0	0	.000
Mar 15	VALPARAISO	ph/of	1	0	1	2	1	0	0	0	0	0	0	0	0	0	0	0	0	0	.200
Totals		0gs	5	1	1	3	1	0	0	0	0	0	0	0	0	0	1	0	0	0	.200

On base pct. .200 • Slugging pct. .400

#23 AUSTIN TEMPLE



Graduate Student/RHP

Career Highs IP: 10.0 (5/24/19 vs. Stetson)

Strikeouts: 9 (2x, MR 3/6/22 at MINN)

News & Notes

- 2022 Cambria College Classic Tournament MVP
- Tied a career high with 9 strikeouts against Minnesota (3/6/22)
- Set a career high with 9 strikeouts against Delaware (2/20/22)
- Graduate transfer from Jacksonville

• ACC Pitcher of the Week (3/7/22)

NOTRE DAME CAREER SUMMARY

Year	era	w-l	арр	gs	cg	sho	sv	ip	h	r	er	bb	so	2b	3b	hr	bf	bavg	wp	hbp	bk	sfa	sha
2022	1.71	2-0	4	3	0	0/1	1	21.0	9	4	4	5	27	0	0	2	73	.136	0	2	0	0	0
TOTAL	1.71	2-0	4	3	0	0/1	1	21.0	9	4	4	5	27	0	0	2	73	.136	0	2	0	0	0

Date Feb 20 Feb 26 Mar 06 Mar 13	Opponent vs Delaware vs Monmouth-2 at Minnesota Goph at NC State	G \$ * *	IP 5.0 5.0 7.0 4.0	H 5 2 1	R 2 0 1	ER 2 0 1	BB 0 3 1	\$0 9 5 9	2B 0 0	3B 0 0	HR 0 0	W P 0 0	В К Н 0 0	BP 0 0 1	0 4 0 9 0 3	ore -5 -0 -1	W-L 0-0 1-0 2-0 2-0	\$v 0 0	ERA 3.60 1.80 1.59	NP 71 83 100 60
Totals	at we otate	3	21.0	9	4	4	5	27	Ö	Ö	2	Ö	Ŏ	2	<u> </u>	<u> </u>	2-0	1	1.71	-

#24 JACK FINDLAY



Freshman/LHP

Career Highs IP: 3.0 (3/8/22 at EU) Strikeouts: 3 (3/8/22 at EU)

News & Notes

- Made his collegiate debut against Elon (3/8/22)
- No. 61 on Perfect Game's Top-75 Freshmen List

CAREER SUMMARY

Year	era	w-l	арр	gs	сg	sho	sv	ip	h	r	er	bb	so	2b	3b	hr	bf	bavg	wp	hbp	bk	sfa	sha
2022	0.00	2-0	2	2	0	0/0	0	5.1	3	0	0	0	5	0	0	0	19	.176	0	1	0	0	1
TOTAL	0.00	2-0	2	2	0	0/0	0	5.1	3	0	0	0	5	0	0	0	19	.176	0	1	0	0	1

ſ	Date	Opponent	GS	IP	Н	R	ER	ВВ	so	2B	3B	HR	WP	вк нв	BB	Score	W-L	Sv	ERA	NP
	Date Mar 08	at Elon	*	3.0	1	0	0	0	3	0	0	0	0	0	1 0	11-3	1-0	0	0.00	46
	Mar 15	VALPARAISO	*	2.1	2	0	0	0	2	0	0	0	0	0	0 (12-1	2-0	0	0.00	27
ľ	Totals		2	5.1	3	0	0	0	5	0	0	0	0	0	10	23-4	2-0	0	0.00	-

#26 ROMAN KIMBALL



Freshman/RHP

Career Highs IP: 1.0 (2x, MR 3/15/22 vs. Valpo) Strikeouts: 3 (3/8/22 at EU)

News & Notes

- Made his collegiate debut against Delaware (2/20/22)
- No. 25 on Perfect Game's Top-75 Freshmen List

CAREER SUMMARY

Year	era	w-l	арр	gs	cg	sho	sv	ip	h	r	er	bb	S O	2b	3b	hr	bf	bavg	wp	hbp	bk	sfa	sha
2022	9.00	0-0	3	0	0	0/0	0	2.0	0	2	2	3	3	0	0	0	10	.000	0	1	0	0	0
TOTAL	9.00	0-0	3	0	0	0/0	0	2.0	0	2	2	3	3	0	0	0	10	.000	0	1	0	0	0

Date Feb 20	Opponent vs Delaware	GS	1 P 0.0	H 0	R 2	ER 2	вв 1	so 0	2B 0	3B 0	HR 0	W P 0	вк нв і	P IBB	Score 4-5	W-L 0-0	Sv ERA NP 0 999.0 11
Mar 08 Mar 15	at Elon VALPARAISO		1.0 1.0	0	0	0	0	3 0	0	0	0	0	0 (0 0	11-3 12-1	0-0 0-0	0 18.00 13 0 9.00 21
Totals		0	2.0	0	2	2	3	3	0	0	0	0	0	1 0	27-9	0-0	0 9.00 -

#27 GERRY PEACOCK



Junior/RHP

Career Highs
IP: 1.0 (2/18/22 vs. MC)
Strikeouts: 2 (2/18/22 vs. MC)

News & Notes

- Made his first collegiate appearance against Manhattan (2/18/22)
- Missed the 2021 season due to injury

CAREER SUMMARY

Year	era	w-l	арр	gs	сg	sho	sv	ip	h	r	er	bb	so	2b	3b	hr	bf	bavg	wp	hbp	bk	sfa	sha
2022	18.00	0-0	1	0	0	0/0	0	1.0	2	2	2	4	2	1	0	0	8	.500	1	0	0	0	0
TOTAL	18.00	0-0	1	0	0	0/0	0	1.0	2	2	2	4	2	1	0	0	8	.500	1	0	0	0	0

Date Opponent Feb 18 vs Manhattan	GS	1 P 1.0	Н 2	R 2	ER 2	ВВ 4	so 2	2B 1	3B 0	HR 0	W P	вк нв 0	P 16	в в 0	Score 17-2	W-L 0-0	S v 0	ERA 18.00	NP 31
Totals	0	1.0	2	2	2	4	2	1	0	0	1	0	0	0	17-2	0-0	0	18.00	-

#28 JOHN MICHAEL BERTRAND



Graduate Student/LHP

Career Highs

IP: 9.0 (4x, MR 6/4/21 vs. CMU) Strikeouts: 11 (2/26/22~1 vs. MU)

News & Notes

- 2022 Cambria College Classic All-Tournament Team
- Set a career high with 11 strikeouts against Monmouth (2/26/22~1)
- 2022 Team Captain
- 2x Preseason Third Team All-American (Perfect Game, NCBWA)
- 2022 Perfect Game Preseason All-ACC

NOTRE DAME CAREER SUMMARY

Year	era	w-l	арр	gs	сg	sho	s۷	ip	h	r	er	bb	S0	2b	3b	hr	bf	bavg	wp	hbp	bk	sfa	sha
2021	3.21	8-2	15	14	3	1/0	0	92.2	82	38	33	22	68	17	0	8	378	.234	1	3	0	2	1
2022 TOTAL	1.80	4-0	4	4	0	0/0	0	25.0	19	7	5	3	28	2	0	0	92	.218	1	0	0	0	2
TOTAL	2.91	12-2	19	18	3	1/0	0	117.2	101	45	38	25	96	19	0	8	470	.231	2	3	0	2	3

Date	Opponent	GS	IP	Н	R	ER	ВВ	so	2B	3B	HR	WP	ВКН	BP I	IBB	Score	W-L	Sv	ERA	NP
Feb 19	aṫ Stetson	*	6.0	5	1	0	0	8	0	0	0	0	0	0	0	5-3	1-0	0	0.00	85
Feb 26	vs Monmouth-1	*	7.0	3	2	1	1	11	1	0	0	1	0	0	0	16-2	2-0	0	0.69	100
Mar 05	vs Michigan State	*	7.0	6	1	1	1	4	0	0	0	0	0	0	0	2-1	3-0	0	0.90	97
Mar 13	at NC State	*	5.0	5	3	3	1	5	1	0	0	0	0	0	0	11-4	4-0	0	1.80	65
Totals		4	25.0	19	7	5	3	28	2	0	0	1	0	0	0	34-10	4-0	0	1.80	-

#29 LIAM SIMON



Junior/RHP

Career Highs
IP: 4.0 (3/6/21 at CU)

Strikeouts: 8 (3/6/21 at CU)

	News	&	N	0	te
--	------	---	---	---	----

CAREER SUMMARY

Year	era	w-l	арр	gs	cg	sho	sv	ip	h	r	er	bb	so	2b	3b	hr	bf	bavg	wp	hbp	bk	sfa	sha
2020	4.26	1-0	4	0	0	0/0	0	6.1	3	3	3	5	7	1	0	1	27	.158	2	2	0	1	0
2020 2021	3.20	5-1	18	1	0	0/1	1	25.1	19	11	9	24	33	4	0	3	120	.207	5	2	1	2	0
2022	2.25	0-0	2	0	0	0/0	0	4.0	1	1	1	3	8	0	0	1	16	.083	0	1	0	0	0
TOTAL	3.28	6-1	24	1	0	0/1	1	35.2	23	15	13	32	48	5	0	5	163	.187	7	5	1	3	0

Date Opponent Feb 18 vs Manhattan	GS	IP 3.0	Н 0	R 0	ER 0	вв 2	so 5	2B 0	3B 0	HR 0	W P 0	вк нв р	IBB 0	Score 17-2	W-L 0-0	S v 0	ERA 0.00	NP 41
Mar 15 VALPARAISO		1.0	Ĭ	Ĭ	Ť	1	3	Ŏ	Ŏ	Ĭ	Ŏ	Ŏ Ċ	Ŏ	12-1	0-0	Ŏ	2.25	26
Totals	0	4.0	1	1	1	3	8	0	0	1	0	0 1	0	29-3	0-0	0	2.25	-

#30 DM JEFFERSON



Freshman/OF

Career Highs

Hits: 2 (3x, MR 23/15/22 vs. Valpo)

Runs: 2 (2/18/22 vs. MC) **RBI:** 3 (2/25/22 vs. MC)

SB: --

News & Notes

- Set a career high with 3 RBI against Marist (2/25/22)
- Set career bests in hits (2), runs (2) and RBI (2) against Manhattan (2/18/22)
- Made his collegiate debut against Manhattan (2/18/22)

CAREER SUMMARY

Year	avg	gp-gs	ab	r	h	2b	3 b	hr	rbi	tb	slg%	bb	hbp	so	gdp	ob%	sf	sh	sb-att	ро	а	е	fld%
2022	.267	7-7	30	4	8	0	0	0	8	8	.267	1	0	5	0	.290	0	0	1-1	0	0	0	.000
TOTAL	.267	7-7	30	4	8	0	0	0	8	8	.267	1	0	5	0	.290	0	0	1-1	0	0	0	.000

2022 GAME-BY-GAME

Date Feb 18 Feb 19 Feb 20 Feb 25 Feb 26	Opponent vs Manhattan at Stetson vs Delaware vs Marist	Pos *dh *dh *dh *dh	AB 5 4 4 3	R 2 0 0	H 2 0 0 2	RBI 2 0 0 3	2B 0 0 0	3B 0 0 0	HR 0 0 0	BB 1 0 0	\$B 0 0 0	С S Н 0 0 0	BP SAC 0 0 0 0 0 0 0 0	SF 0 0 0 0	G D P 0 0 0	K 1 1 0	PO 0 0 0	A 0 0 0	E 0 0 0	Avg .400 .222 .154 .250
Feb 26 Mar 08 Mar 15 Totals	vs Monmouth-1 at Elon VALPARAISO	*dh *dh *dh 7gs	4 4 30	1 0 4	1 2 8	0 1 8	0 0	0 0	0 0	0 0	0 1 1	0 0 0	0 0 0 0 0 0	0 0	0 0	1 1 5	0 0 0	0 0	0 0	.227 .231 .267 .267

35

On base pct. .290 • Slugging pct. .267

#31 CADEN AOKI



Freshman/RHP

Career Highs IP: 3.1 (2/2/0/22 vs. DU) Strikeouts: 3 (2x, MR 3/15/22 vs. Valpo)

News & Notes

• Made his collegiate debut against Delaware (2/20/22)

CAREER SUMMARY

Year	era	w-l	арр	gs	cg	sho	sv	ip	h	r	er	bb	S O	2b	3b	hr	bf	bavg	wp	hbp	bk	sfa	sha
2022	2.45	0-1	3	0	0	0/0	0	7.1	4	2	2	2	8	0	0	1	28	.154	2	0	0	0	0
TOTAL	2.45	0-1	3	0	0	0/0	0	7.1	4	2	2	2	8	0	0	1	28	.154	2	0	0	0	0

Feb 20 vs	Delaware	GS	IP 3.1	н 2	R 1	ER 1	вв 1	so 3	2B 0	3B 0	HR 1	W P 0	вк нв	P IBE	Score 4-5	W-L 0-1	S v 0	ERA 2.70	NP 40
	Elon		2.0	0	1	1	1	2	0	0	0	2	0	0 0	11-3	0-1	0	3.38	28
Mar 15 VA	LPARAISO		2.0	2	0	0	0	3	0	0	0	0	0	0 0	12-1	0-1	0	2.45	29
Totals		0	7.1	4	2	2	2	8	0	0	1	2	0	0 C	27-9	0-1	0	2.45	-

#33 RADEK BIRKHOLZ



Freshman/RHP

Career Highs
IP: 2.0 (2/26/22~1 vs. MU)
Strikeouts: 3 (2/26/22~1 vs. MU)

News & Notes

- Made his collegiate debut against Monmouth (2/26/22~1)
- 2021 Gatorade Colorado Player of the Year

CAREER SUMMARY

Year	era	w-l	арр	gs	cg	sho	sv	ip	h	r	er	bb	so	2b	3b	hr	bf	bavg	wp	hbp	bk	sfa	sha
2022	0.00	0-0	4	0	0	0/0	0	4.2	3	1	0	4	5	1	0	0	19	.214	0	1	0	0	0
TOTAL	0.00	0-0	4	0	0	0/0	0	4.2	3	1	0	4	5	1	0	0	19	.214	0	1	0	0	0

Date Feb 26	Opponent vs Monmouth-1	GS	I P 2.0	н 0	R 0	ER 0	вв 2	so 3	2B 0	3B 0	HR 0	W P 0	вк ні	3 P IB	B Score 0 16-2	W-L 0-0	S v 0	ERA 0.00	N P 32
Mar 08	at Elon		0.1	2	1	0	1	1	1	0	0	0	0	0	0 11-3	0-0	0	0.00	17
Mar 11	at NC State		1.1	1	0	0	0	0	0	0	0	0	0	0	0 8-4	0-0	0	0.00	11
Mar 15	VALPARAISO		1.0	0	0	0	1	1	0	0	0	0	0	1	0 12-1	0-0	0	0.00	14
Totals		0	4.2	3	1	0	4	5	1	0	0	0	0	1	0 47-10	0-0	0	0.00	-

#37 MATT LAZZARO



Graduate Student/LHP

Career Highs IP: 7.0, vs. USC (3/3/20) Strikeouts: 9, vs. WCU (4/20/19)

News & Notes

- Made his Notre Dame debut against Elon (3/8/22)
- Graduate transfer from Houston. Originally began his collegiate career at Furman

NOTRE DAME CAREER SUMMARY

Year	era	w-l	арр	gs	сg	sho	sv	ip	h	r	er	bb	S O	2b	3b	hr	bf	bavg	wp	hbp	bk	sfa	sha
2022	0.00	0-0	1	0	0	0/0	0	1.2	0	1	0	0	1	0	0	0	6	.000	0	0	0	0	0
TOTAL	0.00	0-0	1	0	0	0/0	0	1.2	0	1	0	0	1	0	0	0	6	.000	0	0	0	0	0

Date Opponent Mar 08 at Elon	GS	IP 1.2	H 0	R 1	er 0	BB 0	so 1	2B 0	3B 0	HR 0	W P 0	BK HE	8 P II	вв 0	Score 11-3	w -L 0-0	S v 0	ERA 0.00	NP 30
Totals	0	1.2	0	1	0	0	1	0	0	0	0	0	0	0	11-3	0-0	0	0.00	-

#41 JACKSON DENNIES



Sophomore/RHP

Career Highs IP: 1.0 (5x, MR 3/8/22 vs. EU) Strikeouts: 2 (3/8/22 at EU)

News & Notes

• Tied a career high with 1.0 innings pitched and 1 strikeout against Manhattan (2/18/22)

CAREER SUMMARY

Year	era	w-l	арр	gs	сg	sho	sv	ip	h	r	er	bb	so	2b	3b	hr	bf	bavg	wp	hbp	bk	sfa	sha
2021	15.00	0-0	3	0	0	0/0	0	3.0	7	5	5	2	2	1	1	0	16	.500	0	0	0	0	0
2022	0.00	0-0	2	0	0	0/0	0	2.0	1	0	0	0	3	0	0	0	6	.167	0	0	0	0	0
TOTAL	9.00	0-0	5	0	0	0/0	0	5.0	8	5	5	2	5	1	1	0	22	.400	0	0	0	0	0

Date Feb 18	Opponent vs Manhattan	GS	IP 1 ∩	Н	R ∩	ER 0	ВВ	SO 1	2B	3B ∩	HR	W P	BK HBP		Score 17-2	W-L 0-0	S v	ERA 0.00	NP 14
Mar 08	at Elon		1.0	1	0	0	0	2	0	0	0	0	0 0	0	11-3	0-0	0	0.00	20
Totals		0	2.0	1	0	0	0	3	0	0	0	0	0 0	0	28-5	0-0	0	0.00	-

#42 BROOKS COETZEE III



Senior/OF

Career Highs Hits: 4 (2/18/22 vs. MC) Runs: 3 (2/28/20 at PC) HR: 2 (2/18/22 vs. MC) RBI: 5 (2x, MR 3/8/22 at EU)

News & Notes

- Tied a career high with 5 RBI against Elon (3/8/22)
- Set a career high with 2 home runs and 4 hits against Manhattan (2/18/22)

CAREER SUMMARY

Year	avg	gp-gs	ab	r	h	2b	3b	hr	rbi	tb	slg%	bb	hbp	so	gdp	ob%	sf	sh	sb-att	ро	а	e fld%
2019	.217	20-13	46	5	10	2	0	0	4	12	.261	3	3	12	0	.308	0	1	0-0	20	0	2 .909
2020	.244	13-12	45	16	11	2	0	1	6	16	.356	11	5	11	0	.443	0	0	2-2	28	0	0 1.000
2021 2022	.274	44-37	146	25	40	8	1	6	29	68	.466	9	6	38	3	.337	2	1	11-13	73	3	1 .987
2022	.380	13-13	50	11	19	4	0	5	14	38	.760	3	0	8	0	.407	1	0	1-3	13	2	0 1.000
TOTAL	.279	90-75	287	57	80	16	1	12	53	134	.467	26	14	69	3	.364	3	2	14-18	134	5	3 .979

2022 GAME-BY-GAME

1		_		_															_	_	.
Date	Opponent	Pos	ΑB	R	H	RBI	2B	3 B	HŖ	ВB	SB	CSF	IBP S	ΑÇ	SFG	DP	Ķ	ΡO	Ą	Ē	Avg
Feb 18	vs Manhattan	*of	5	2	4	4	0	0	2	0	0	0	0	0	0	0	1	Q	1	0	.800
Feb 19	at Stetson	*of	4	1	1	0	0	0	0	0	0	0	0	0	0	0	1	1	0	0	.556
Feb 20	vs Delaware	*of	3	0	0	0	0	0	0	1	0	0	0	0	0	0	2	0	0	0	.417
Feb 25	vs Marist	*of	4	1	0	0	0	0	0	1	0	0	0	0	0	0	1	1	0	0	.312
Feb 26	vs Monmouth-1	*of	3	0	1	0	0	0	0	1	0	1	0	0	0	0	0	0	0	0	.316
Feb 26	vs Monmouth-2	*of	4	0	1	0	1	0	0	0	0	0	0	0	0	0	1	1	0	0	.304
Mar 04	vs Illinois	*of	4	2	2	1	0	0	1	0	0	0	0	0	0	0	1	0	0	0	.333
Mar 05	vs Michigan State	*of	2	0	0	1	0	0	0	0	0	0	0	0	1	0	0	2	0	0	.310
Mar 06	at Minnesota Goph	*of	4	1	2	0	1	0	0	0	0	0	0	0	0	0	0	2	0	0	.333
Mar 08	at Elon .	*of	3	1	2	5	1	0	1	0	0	0	0	0	0	0	0	1	0	0	.361
Mar 11	at NC State	*of	5	1	2	0	0	0	0	0	0	0	0	0	0	0	0	2	1	0	.366
Mar 13	at NC State	*of	5	0	1	1	0	0	0	0	1	1	0	0	0	0	1	0	0	0	.348
<u>Mar 15</u>	VALPARAISO	*of	4	2	3	2	1_	0	1_	0	0	0	0	0	0	0	0	3	0	0	.380
Totals		13gs	50	11	19	14	4	0	5	3	1	2	0	0	1	0	8	13	2	0	.380
		_																			

On base pct. .407 • Slugging pct. .760

#43 WILL MERCER



Senior/LHP

Career Highs
IP: 7.0 (6/5/21 vs. UC)
Strikeouts: 5 (2x, MR 3/23/21 at Valpo)

]	News & Notes
	•
ı	

CAREER SUMMARY

Year	era	w-l	арр	gs	сg	sho	sv	ip	h	r	er	bb	so	2b	3b	hr	bf	bavg	wp	hbp	bk	sfa	sha
2020	5.93	1-0	4	4	0	0/1	0	13.2	13	9	9	3	12	2	0	1	60	.255	2	5	0	1	0
2021 2022	4.92	4-3	18	11	0	0/2	2	56.2	63	33	31	19	44	7	0	6	251	.278	0	3	1	1	1
2022	0.00	0-0	1	0	0	0/0	1	2.0	0	0	0	1	3	0	0	0	7	.000	0	0	0	0	0
TOTAL	4.98	5-3	23	15	0	0/3	3	72.1	76	42	40	23	59	9	0	7	318	.268	2	8	1	2	1

Date Opponent Mar 06 at Minnesota Goph	GS	1 P 2.0	Н 0	R 0	ER 0	вв 1	so 3	2B 0	3B 0	HR 0	W P 0	вк н	ВР 0	IBB 0	Score 3-1	W-L 0-0	Sv 1	ERA 0.00	N P 31
Totals	0	2.0	0	0	0	1	3	0	0	0	0	0	0	0	3-1	0-0	1	0.00	-

#45 ALEX RAO



Senior/RHP

Career Highs
IP: 5.1 (3/21/21 vs DU)
Strikeouts: 8 (4/10/21 vs GT)

News & Notes

CAREER SUMMARY

Year	era	w-l	арр	gs	сg	sho	sv	ip	h	r	er	bb	so	2b	3b	hr	bf	bavg	wp	hbp	bk	sfa	sha
2019	9.45	0-0	5	0	0	0/0	0	6.2	12	8	7	4	4	3	0	0	36	.400	1	1	0	1	0
2020	6.08	0-0	4	4	0	0/0	0	13.1	16	10	9	7	14	5	0	1	62	.296	2	1	0	0	0
2021	3.16	2-1	15	1	0	0/3	2	37.0	20	14	13	23	36	4	0	3	149	.164	4	3	0	1	0
2022	0.00	0-0	4	0	0	0/1	0	7.2	5	0	0	3	10	1	0	0	30	.185	0	0	0	0	0
TOTAL	4.04	2-1	28	5	0	0/4	2	64.2	53	32	29	37	64	13	0	4	277	.227	7	5	0	2	0

Date	Opponent	GS	IP	Н	R	ER	ВВ	so	2B	3B	HR	WP	ВКН	BP IB	B Score	W-L	Sv	ERA	NP
Feb 26			1.1	0	0	0	0	3	0	0	0	0	0	0	0 9-0	0-0	0	0.00	15
Mar 04			3.0	4	0	0	1	3	1	0	0	0	0	0	0 6-1	0-0	0	0.00	41
Mar 11	at NC State		1.2	1	0	0	1	1	0	0	0	0	0	0	0 8-4	0-0	0	0.00	32
Mar 15	VALPARAISO		1.2	0	0	0	1	3	0	0	0	0	0	0	0 12-1	0-0	0	0.00	21
Totals		0	7.2	5	0	0	3	10	1	0	0	0	0	0	0 35-6	0-0	0	0.00	-

#47 TONY LINDWEDEL



Sophomore/C

Career Highs Hits: 1 (2/25/22 vs. MC) Runs: 2 (2/25/22 vs. MC)

RBI: --

News & Notes


• Made his collegiate debut against Marist (2/25/22)

CAREER SUMMARY

Year	avg	gp-gs	ab	r	h	2b	3b	hr	rbi	tb slg%	bb	hbp	S O	gdp ob%	sf	sh	sb-att	ро	а	e fld%
2022	1.000	3-0	1	3	1	0	0	0	0	1 1.000	1	0	0	0 1.000	0	0	0-0	5	0	0 1.000
TOTAL	1.000	3-0	1	3	1	0	0	0	0	1 1.000	1	0	0	0 1.000	0	0	0-0	5	0	0 1.000

Date	Opponent	Pos	AB	R	Н	RBI	2B	3B	HR	ВВ	SB	CS H	BP SAC	SF	GDP	K	PO	Α	E Avg
Feb 25	vs Marist	ph/c	1	2	1	0	0	0	0	1	0	0	0 0	0	0	0	3	0	0 1.00Ŏ
Feb 26	vs Monmouth-1	pr/c	0	1	0	0	0	0	0	0	0	0	0 0	0	0	0	1	0	0 1.000
Mar 15	VALPARAISO	Ċ	0	0	0	0	0	0	0	0	0	0	0 0	0	0	0	1	0	0 1.000
Totals		0gs	1	3	1	0	0	0	0	1	0	0	0 0	0	0	0	5	0	0 1.000
On base	e pct. 1.000 • Sluggin	g pct. 1.0	000																

#50 SAMMY COOPER



Sophomore/RHP

Career Highs IP: 2.0 (2/25/22 vs MC)

Strikeouts: 3 (2/25/22 vs. MC)

News & Notes

- Made his collegiate debut against Marist (2/25/22)
- Missed the 2021 season due to injury

CAREER SUMMARY

Year	era	w-l	арр	gs	cg	sho	sv	ip	h	r	er	bb	so	2b	3b	hr	bf	bavg	wp	hbp	bk	sfa	sha
	9.00	0-0	1	0	0	0/0	0	2.0	3	2	2	2	3	0	0	1	12	.300	0	0	0	0	0
TOTAL	9.00	0-0	1	0	0	0/0	0	2.0	3	2	2	2	3	0	0	1	12	.300	0	0	0	0	0

Date Opponent Feb 25 vs Marist	GS											вк нв 0						
Totals	0	2.0	3	2	2	2	3	0	0	1	0	0	0 0	20-2	0-0	0	9.00	-

#52 RYAN MCLINSKEY



Graduate Student/RHP

Career Highs
IP: 6.2 (3x, MR 5/7/21 at XU)
Strikeouts: 10 (4/30/21 vs. GU)

News & Notes

- 2022 Cambria College Classic All-Tournament Team
- Made his Notre Dame debut against Stetson (2/19/22)
- Graduate transfer from Seton Hall

NOTRE DAME CAREER SUMMARY

Year	era	w-l	арр	gs	cg	sho	sv	ip	h	r	er	bb	so	2b	3b	hr	bf	bavg	wp	hbp	bk	sfa	sha
2022	0.00	0-0	4	0	0	0/1	2	10.0	5	2	0	3	20	1	0	0	39	.143	0	0	0	0	1
TOTAL	0.00	0-0	4	0	0	0/1	2	10.0	5	2	0	3	20	1	0	0	39	.143	0	0	0	0	1

Date Feb 19	Opponent at Stetson	GS	IP 3.0	н 3	R 2	ER 0	BB 0	so 6	2B 1	3B 0	HR 0	W P 0	вк нв 0	P IBE	Score) 5-3	W-L 0-0	S v 1	ERA 0.00	NP 38
Feb 26	vs Monmouth-2		1.2	1	0	0	2	4	0	0	0	0	0	0 (9-0	0-0	1	0.00	32
Mar 05	vs Michigan State		2.0	0	0	0	0	4	0	0	0	0	0	0 () 2-1	0-0	2	0.00	23
Mar 11	at NC State		3.1	1	0	0	1_	6	0	0	0	0	0	0 (8-4	0-0	2	0.00	44
Totals		0	10.0	5	2	0	3	20	1	0	0	0	0	0 (24-8	0-0	2	0.00	-

 1 / (ME
	\mathbf{N}

·	TIL LAST TIML
PLAYER HIT A GRAND SLAM	Ryan Cole, February 26, 2022 vs. Monmouth (16-2 win/game one of DH)
PLAYER LED OFF A GAME WITH A HR	Nick Podkul, April 21, 2017 at #19 Virginia (14-4 loss/game one of DH)
PLAYER HAD A FIRST INNING HR (NOT LEAD OFF)	Niko Kavadas, June 5, 2021 vs. UConn (26-3 win)
PLAYER LED OFF AN INNING WITH A HOMER	Carter Putz, Mar. 11, 2022 at #17 NC State (8-4 win)
PLAYER HIT FOR THE CYCLE	Zak Kutsulis, March 11, 2016 at #4 Louisville (4-5; 1B, HR, 3B, RBI 2B)
PLAYER HIT TWO HOME RUNS IN ONE GAME	Brooks Coetzee III, February 18, 2022 vs. Manhattan (17-2 win)
PLAYER HIT THREE HOME RUNS IN A GAME	Jake Shepski, March 24, 2016 at Virginia Tech (5-6, 3 HR, 2B, 3B, 9 RBI, 4 R, 17 TB)
PLAYER HIT AN INSIDE-THE-PARK HOME RUN	Ryan Cole, March 20, 2021, vs. Duke
PLAYER HAD 8 AT BATS IN A GAME	Frank DeSico & Charlie Markson, May 3, 2013 vs USF (8-2 loss in 19)
PLAYER SCORED FOUR RUNS IN A GAME	Jared Miller, February 28, 2021 at No. 16 Wake Forest (3-5, 4 R, 1 RBI)
PLAYER SCORED FIVE RUNS IN A GAME	Niko Kavadas, June 5, 2021 vs UConn (3-4, 2 HR, 2 BB, 8 RBI, 5 R)
PLAYER HAD 4 HITS IN A GAME	Ryan Cole, February 26, 2022 vs. Monmouth~1 (4-4, 1 HR, 3 R, 4 RBI)
PLAYER HAD 5 HITS IN A GAME	Jake Johnson, May 16, 2017 vs. Western Michigan (5-5, 2 RBI, R)
PLAYER HAD 6 HITS IN A GAME	Steve Sollmann, June 1, 2002 vs South Alabama NCAAs (6-7; 25-1 win)
PLAYER HAD 6 RBI IN A GAME	Ryan Cole, June 5, 2021 vs. UConn (26-3 win)
PLAYER HAD 7 RBI IN A GAME	Eric Gilgenbach, Feb. 18, 2018 at #9 LSU (11-3 win)
PLAYER HAD 8+ RBI IN A GAME	Niko Kavadas, June 5, 2021 vs UConn (3-4, 2 HR, 2 BB, 5 R, 8 RBI)
PLAYER HAD 2 GROUND-RULE DOUBLES IN A GAME	Kyle Fiala, April 28, 2015 vs. Michigan State (9-6 loss in 12)
PLAYER HAD 3 DOUBLES IN A GAME	Robert Youngdahl, March 14, 2015 at Clemson (11-6 win)
PLAYER HIT 2 TRIPLES IN A GAME	Jake Shepski, Apr. 22, 2015 vs Chicago State (3-4, 2 3B, 1 2B, 3 RBI, 2 R in 10-0 win)
PLAYER HIT 3 TRIPLES IN A GAME	Bob Roemer, Apr. 15, 1973 vs Xavier (11-3 win)
PLAYER RECORDED 10-14 TOTAL BASES	Brooks Coetzee III vs. Manhattan (4-5, 2 HR, 2 1B - 10 TB)
PLAYER RECORDED 15+ TOTAL BASES	Jake Shepski, March 24, 2016 at Virginia Tech (5-6, 3 HR, 2B, 3B, 9 RBI, 4 R, 17 TB)
PLAYER WALKED THREE TIMES IN A GAME	Jack Brannigan, April 27, 2021 vs. Valpo (8-7 win)
PLAYER WALKED FOUR TIMES IN A GAME	Jared Miller, February 26, 2022 vs. Monmouth~1 (2-2, 4 BB, 1 RBI in 16-2 win)
PLAYER WAS HIT BY A PITCH THREE OR MORE TIMES	Brett Lilley, Apr. 18, 2008 at West Virginia (0-3, 3 HBP, 2 R, RBI)
PLAYER STRUCK OUT FIVE OR MORE TIMES IN A GAME	Ross Brezovsky, June 2, 2006 vs Coll. of Charleston in NCAA Lexington, Ky. Regional (2-8, 6 K)
PLAYER HAD TWO SAC BUNTS IN A GAME	Daniel Jung, April 26, 2017 vs. Eastern Michigan (0-2, 2 SAC)
PLAYER HAD TWO SAC FLIES IN A GAME	Daniel Jung, April 2, 2017 vs. NC State (9-2 loss)
PLAYER STOLE 3 BASES IN A GAME	Spencer Myers, April 24, 2021 at Boston College (5-2 win)
PLAYER STRANDED 6-9 RUNNERS ON BASE	Patrick McDonald, March 21, 2017 vs. Northern Illinois (1-5, 1 RBI, 2 R, 6 LOB)
PLAYER STRANDED 10 OR MORE RUNNERS ON BASE	Evan Sharpley, May 19, 2009 vs St. John's (1-6, RBI, 10 LOB)
NOTRE DAME STOLE FOUR OR MORE BASES IN A GAME	4, February 26, 2022~1 vs. Monmouth (16-2 win)
NOTRE DAME STOLE EIGHT OR MORE BASES IN A GAME	14, March 26, 2019 vs. Chicago State (6-3 win)
NOTRE DAME WAS WALKED 10 OR MORE TIMES IN A GAME	12, March 26, 2019 vs. Chicago State (6-3 win)
NOTRE DAME WAS HIT BY FIVE OR MORE PITCHES IN A GAME	6, Feb. 19, 2015 vs Incarnate Word (14-1 win)
NOTRE DAME HIT THREE HOMERS IN AN INNING	6th inning vs. Central Michigan (Niko Kavadas, David LaManna, Ryan Cole), June 4, 2021
NOTRE DAME HIT THREE HOMERS IN A GAME	vs. Manhattan (Brooks Coetzee III (2), Jack Zyska), February 18, 2022
NOTRE DAME HIT FOUR HOMERS IN A GAME	vs. Central Michigan (Niko Kavadas (2), Ryan Cole, David LaManna); June 4, 2021
NOTRE DAME HIT FIVE HOMERS IN A GAME	vs. Central Michigan (Carter Putz (2), Ryan Cole, Brooks Coetzee, Niko Kavadas), June 6, 2021
NOTRE DAME HIT SIX HOMERS IN A GAME	vs. UConn (Niko Kavadas (2), Ryan Cole, Carter Putz, Brooks Coetzee & David LaManna), June 5, 2021
NOTRE DAME HIT BACK-TO-BACK HOME RUNS	Nick Podkul & Matt Vierling, May 15, 2018 (19-10 win over Northwestern)
NOTRE DAME WON ON A WALK-OFF HIT (NOT HR)	Zack Prajzner, April 14, 2019 (4-3 win over No. 21 North Carolina, walk-off single)
NOTRE DAME WON ON A WALK-OFF WILD PITCH	vs. Akron (Macon, Ga.), Feb. 28, 2015 (5-4 win)

THE LAST TIME

NOTRE DAME WON ON A WALK-OFF HOME RUN	Ryan Cole (3/27/21 vs. No. 6 Louisville; 2-run homer in the 9th; 5-3 win)
NOTRE DAME WON ON A WALK-OFF ERROR	vs. Wake Forest, April 1, 2016 (E6 on Throw, 6-5 win)
NOTRE DAME WON ON A WALK-OFF WALK	Niko Kavadas, May 11, 2019 (5-4 win over Canisius)
NOTRE DAME WON ON A WALK-OFF BALK	Daniel Jung, May 12, 2019 (3-2 win (11) over Canisius)
AN OPPONENT HIT THREE HOME RUNS IN ONE GAME	Adam Duvall (at Louisville), Apr. 26, 2009 (4-4, 3 HR, 7 RBI in 13-12 ND win)
AN OPPONENT HIT A WALK-OFF HOME RUN	Aidan Kane (Delaware), February 20, 2022 in DeLand, Fla. (Solo HR in 9th; DU 5 - ND 4)
Pitching Categories	
PITCHER THREW A NO-HITTER	Brian Piotrowicz, May 11, 1988 vs Ball State (2-0 win)
PITCHER THREW A PERFECT GAME	Never
PITCHER(S) THREW A ONE-HITTER	Austin Temple (W, 7 IP, 1 H) & Will Mercer (2 IP, 0 H), March 6, 2022 at Minnesota (3-1 win)
PITCHER(S) THREW A TWO-HITTER	Nick McCarty (9.0 IP, 2 H, 1 R, 0 ER, 1 BB, 6 K) April 8, 2014 at Chicago St. (6-1 win)
PITCHER(S) THREW A THREE-HITTER	M. Hearne (7.0 IP, 3 H, 1 R, 1 ER, 2 BB, 4 SO) & S. Guenther (2.0 IP, 2 SO) May 14, 2016 at #16 UNC (3-1 win)
PITCHER THREW A COMPLETE GAME	John Michael Bertrand (9.0 IP, 5 H, 0 R, 0 ER, 1 BB, 6 K, 108 pitches) June 4, 2021 vs. Central Michigan (10-0 win)
PITCHER THREW A COMPLETE GAME (9-innings)	John Michael Bertrand (9.0 IP, 5 H, 0 R, 0 ER, 1 BB, 6 K, 108 pitches) June 4, 2021 vs. Central Michigan (10-0 win)
PITCHER THREW A COMPLETE GAME (10-innings)	Adam Norton (10 IP, 12 H, 2 ER, 6 K, 1 BB), May 4, 2013 vs USF (4-3 loss)
PITCHER THREW A HOME COMPLETE GAME	John Michael Bertrand (9.0 IP, 5 H, 0 R, 0 ER, 1 BB, 6 K, 108 pitches) June 4, 2021 vs. Central Michigan (10-0 win)
PITCHER THREW A HOME COMPLETE GAME (10-innings)	Adam Norton (10 IP, 12 H, 2 ER, 6 K, 1 BB), May 4, 2013 vs USF (4-3 loss)
PITCHER THREW A ROAD COMPLETE GAME (9-innings)	John Michael Bertrand (9.0 IP, 2 H, 2 R, 1 ER, 0 BB, 8 K, 95 pitches) May 20, 2021 vs. Virginia Tech (8-2 win)
PITCHER THREW A MIDWEEK COMPLETE GAME	Michael Hearne (9.0 IP, 7 H, 0 R, 0 ER, 0 BB, 2 K, 91 pitches) April 19, 2016 at #21 Mich. St. (1-0 win)
PITCHER THREW A MIDWEEK COMPLETE GAME SHUTOUT	Michael Hearne (9.0 IP, 7 H, 0 R, 0 ER, 0 BB, 2 K, 91 pitches) April 19, 2016 at #21 Mich. St. (1-0 win)
PITCHER THREW 9.0+ INNINGS	Adam Norton (10 IP, 12 H, 2 ER, 6 K, 1 BB), May 4, 2013 vs USF (4-3 loss)
PITCHER THREW A COMPLETE GAME SHUTOUT	John Michael Bertrand (9.0 IP, 5 H, 0 R, 0 ER, 1 BB, 6 K, 108 pitches) June 4, 2021 vs. Central Michigan (10-0 win)
PITCHER THREW A COMPLETE GAME ACC SHUTOUT	Michael Hearne (9.0 IP, 7 H, 0 R, 0 ER, 0 BB, 5 K) April 12, 2014 vs Boston Coll. (@ Chicago St.) (7-0 win)
PITCHER THREW A COMPLETE GAME HOME SHUTOUT	John Michael Bertrand (9.0 IP, 5 H, 0 R, 0 ER, 1 BB, 6 K, 108 pitches) June 4, 2021 vs. Central Michigan (10-0 win)
PITCHER THREW A COMPLETE GAME ROAD SHUTOUT	Michael Hearne (9.0 IP, 7 H, 0 R, 0 ER, 0 BB, 2 K, 91 pitches) April 19, 2016 at #21 Michigan State (1-0 win)
PITCHER THREW BACK-TO-BACK COMPLETE GAMES (9-innings)	Michael Hearne, April 13, 2016 vs. Valparaiso (3-1 win) & April 19, 2016 at #21 Michigan State (1-0 win)
AN OPPOSING PITCHER NO-HIT NOTRE DAME	Mar. 26, 2010 at USF, Randy Fontanez (12K) (4-0 loss)
AN OPPOSING PITCHER THREW A COMPLETE GAME	Brian Brown, April 14, 2018, Game One (9.0 IP, 12-2 win for #2 NC State)
PITCHER ALLOWED 12-13 HITS IN A GAME	Sean Guenther, March 19, 2016 at #13 NC State, 7.0 IP, 12 H, 4 ER, 5 K
PITCHER ALLOWED 14+ HITS IN A GAME	Eric Maust, May 10, 2009 vs USF, 7.1 IP, 14 H, 4 ER, 4 K
PITCHER ALLOWED 10 ER IN A GAME	Ryan Richter, Apr. 10, 2010 vs Rutgers, 3.0 IP, 11 H, 10 ER, 2 K
PITCHER ALLOWED 11 ER IN A GAME	Cole Johnson, Apr. 17, 2009 vs West Virginia, 5.0 IP, 10 H, 11 ER, 3 K
PITCHER ALLOWED 12 ER IN A GAME	David Phelps, May 21, 2008 vs West Virginia, 5.2 IP, 10 H, 12 ER, 3 K
PITCHER WALKED 6 IN A GAME	Scott Tully, Feb. 22, 2018 vs. Saint Louis
PITCHER WALKED 7 IN A GAME	Pat Connaughton, Apr. 6, 2014 at #1 Florida State, 5.2 IP, 7 H, 4 ER, 7 BB, 5 K
PITCHER WALKED 8 OR MORE IN A GAME	Pat Connaughton, May 9, 2014 vs #22 Clemson, 8.0 IP, 3 H, 1 ER, 8 BB, 0 K
PITCHER STRUCK OUT 10-11 BATTERS IN A GAME	John Michael Bertrand, Feb. 26, 2022 vs. Monmouth~1 (7.0 IP. 11K)
PITCHER STRUCK OUT 12-14 BATTERS IN A GAME	Cameron Brown, Mar. 23, 2019 vs Florida State (9 IP. 12K)
PITCHER STRUCK OUT 15+ BATTERS IN A GAME	Aaron Heilman, Apr. 15, 2000 at West Virginia, 10 IP, 2 BB, 18 K
AN OPPOSING STARTING PITCHER PITCHED LESS THAN 1.0 INNING	North Carolina's Caden O'Brien, May 2, 2021 (0.0 IP, 1 H, 4 R, 4 ER, 3 BB, 19 pitches, No Decision)
AN OPPOSING PITCHER STRUCK OUT 10 OR MORE BATTERS IN A GAME	Emmett Sheehan - 10, April 23, 2021 at Boston College (3 H, 0 ER, 5 BB, 6.1 IP in 10-0 BC win)
AN OPPOSING PITCHER STRUCK OUT 15 OR MORE BATTERS IN A GAME	Kyle Hansen - 15 (St. John's-1), Apr. 21, 2011 (6-0 St. John's win)
PITCHER ALLOWED 3 HOME RUNS IN A GAME	Will Mercer - 3 vs. Wake Forest, February 27, 2021 (10-8 Wake win)
PITCHER ALLOWED 4 HOME RUNS IN A GAME	David Phelps, Apr. 25, 2008 vs St. John's, 6.2 IP, 12 H, 6 ER, 1 K

Т	HE LAST TIME
PITCHER STARTED SEASON 5-0 OR BETTER	Charlie Vorsheck, 2017 (5-0)
PITCHER RECORDED 10 WINS IN A SEASON	
	Adam Norton, 2013 (10-5)
PITCHER RECORDED 15 WINS IN A SEASON	Aaron Heilman, 2001 (15-0)
PITCHER HIT THREE OR MORE BATTERS IN A GAME	Nick McCarty, March 29, 2015 vs. Virginia (3 HBP in 6.1 IP)
NOTRE DAME SHUT OUT AN OPPONENT (1 OR MORE PITCHERS)	Feb. 26, 2022 (9-0 vs. Monmouth~2) (Temple 5.0 IP, McLinskey 1.2 IP, Rao 1.0 IP, Brannigan 1.0 IP)
NOTRE DAME WAS SHUT OUT	April 23, 2021 at Boston College (10-0)
NOTRE DAME WAS SHUT OUT IN CONSECUTIVE GAMES	March 9-10, 2018 at Miami (3-0, 9-0)
NOTRE DAME WAS SHUT OUT IN THREE STRAIGHT GAMES	Mar. 2-4, 2012 at Texas State (6-0, 6-0, 5-0)
NOTRE DAME DID NOT WALK A BATTER	Feb.19, 2022 (John Michael Bertrand and Ryan McLinskey in 5-3 win over Stetson)
Fielding Categories	
PLAYER HAD 20 OR MORE FIELDING CHANCES IN A GAME	Trey Mancini (22), May 3, 2013 vs USF (8-2 loss, 19)
PLAYER HAD 15 OR MORE PUTOUTS IN A GAME	Zak Kutsulis (15), May 10, 2015 vs. #20 North Carolina (8-7 win)
PLAYER HAD 18 OR MORE PUTOUTS IN A GAME	Zak Kutsulis (19), March 21, 2015 vs Louisville (6-4 loss in 18)
PLAYER HAD 10 OR MORE ASSISTS IN A GAME	Mick Doyle (10), Apr. 18, 2010 at Seton Hall (7-4 win)
PLAYER COMMITTED THREE ERRORS IN A GAME	Lane Richards, Feb. 14, 2015 at Oklahoma (3 errors in 10-9 win)
PLAYER COMMITTED FOUR OR MORE ERRORS IN A GAME	Tommy Chase, Feb. 19, 2012 vs Purdue (4 errors in 15-8 loss)
NOTRE DAME HAD NO ERRORS IN A SERIES	March 19-21, 2021 vs. Duke; March 27-28, 2018 vs. Kent State (2 games)
NOTRE DAME COMMITTED FOUR ERRORS IN A GAME	June 12, 2021 at Mississippi State (9-8 loss)
NOTRE DAME COMMITTED FIVE ERRORS IN A GAME	Feb. 23, 2017 at UC Irvine (18-4 loss)
NOTRE DAME COMMITTED SIX ERRORS IN A GAME	Feb. 15, 2014 at Florida Atlantic (16-6 loss)
NOTRE DAME COMMITTED SEVEN OR EIGHT ERRORS IN A GAME(7)	Apr. 5, 2012 at Seton Hall-1 (5-4 loss)
NOTRE DAME COMMITTED NINE OR MORE ERRORS IN A GAME(9)	Feb. 19, 2012 vs Purdue (15-8 loss)
NOTRE DAME HAD TWO PLAYERS WITH 10 OR MORE PUTOUTS	Zak Kutsulis (11) & Ryan Lidge (10), April 26, 2015 at Wake Forest (5-4 loss, 11 innings)
Scoring & Miscellaneous Categories	
NOTRE DAME RECORDED 20 OR MORE HITS	20, Feb. 25, 2022 vs. Marist (20-2 win)
NOTRE DAME SCORED 20 OR MORE RUNS	20, Feb. 25, 2022 vs. Marist (20-2 win)
NOTRE DAME SCORED 30 OR MORE RUNS	34, May 25, 1900 vs Indiana (34-7 win)
NOTRE DAME SCORED 10 OR MORE RUNS IN AN INNING	April 24, 2021 at Boston College (12 run 8th inning in 13-9 win)
NOTRE DAME LEFT 15 OR MORE RUNNERS ON BASE	March 19, 2016 at #13 NC State (17 LOB in 8-4 win in 12 innings)
NOTRE DAME SURRENDERED A NINTH INNING LEAD	March 27, 2021 vs Louisville (led 3-2 in the ninth and won 5-3 in the ninth)
NOTRE DAME SURRENDERED AN EXTRA-INNING LEAD	March 11, 2016 at #4 Louisville (led 2-1 in 10th & 3-2 in 11th), gave up 1 in 10th & 2 in 11th, 4-3 loss in 11)
NOTRE DAME BEAT A RANKED TEAM	Mar. 13, 2022 at No. 17 NC State (11-4)
NOTRE DAME BEAT A RANKED TEAM ON THE ROAD	Mar. 13, 2022 at No. 17 NC State (11-4)
NOTRE DAME BEAT A TOP-5 TEAM AT HOME	#2 Miami, May 12, 1999 (1-0)
NOTRE DAME WON A SERIES AGAINST A RANKED TEAM	Mar. 11-13, 2022 at No. 17 NC State (8-4 (12), 11-4)
NOTRE DAME WON A SERIES AGAINST A RANKED TEAM ON THE ROAD	Mar. 11-13, 2022 at No. 17 NC State (8-4 (12), 11-4)
NOTRE DAME SWEPT A SERIES AGAINST A RANKED TEAM	Mar. 11-13, 2022 at No. 17 NC State (8-4 (12), 11-4)
NOTRE DAME SWEPT A SERIES AGAINST A TOP-10 TEAM	April 10-12, 2015 vs #7 Florida State (5-2, 4-1, 2-1)
NOTRE DAME SWEPT A 3-GAME CONFERENCE SERIES	May 20-22, 2021 at Virginia Tech (ACC) (8-2, 4-0, 7-1)
NOTRE DAME SWEPT A 3-GAME CONFERENCE SERIES (HOME)	April 30-May 2, 2021 vs. North Carolina (ACC) (4-0, 13-12, 19-5)
NOTRE DAME SWEPT A 3-GAME CONFERENCE SERIES (ROAD)	May 20-22, 2021 at Virginia Tech (ACC) (8-2, 4-0, 7-1)
NOTRE DAME SWEPT A 3-GAME NON-CONFERENCE SERIES	Feb. 28-March 1, 2020 at Presbyterian (13-5, 10-4, 9-0)
NOTRE DAME SWEPT A 3-GAME NON-CONFERENCE SERIES (HOME)	May 11-12, 2019 vs Canisius (3-0, 5-4, 3-2)
NOTRE DAME SWEPT A 3-GAME NON-CONFERENCE SERIES (ROAD)	Feb. 28-March 1, 2020 at Presbyterian (13-5, 10-4, 9-0)
MOTUL DAINIE DANTE I W D-MAINE MOIN-COINLEVEINCE DEVIED (VOAD)	1 CD. 20-19101CH 1, 2020 at r (CSD) (CHAI) (13-3, 10-4, 3-0)

T	HE LAST TIME
NOTRE DAME SWEPT A 3-GAME NON-CONFERENCE WEEKEND	March 4-6 (Cambria College Classic) Illinois (W, 6-1), Michigan State (2-1) & Minnesota (3-1)
NOTRE DAME SWEPT A 4-GAME NON-CONFERENCE WEEKEND	Feb. 19-22, 2015 (Alamo Irish Classic) Incarnate Word (W, 14-1 & 11-1), Villanova (8-1) & Northwestern (7-3)
NOTRE DAME WAS SWEPT IN A CONFERENCE SERIES	May 3-5, 2019, vs Louisville (0-2, 1-3, 2-8)
NOTRE DAME WAS SWEPT IN A 3-GAME CONFERENCE SERIES	May 3-5, 2019, vs Louisville (0-2, 1-3, 2-8)
NOTRE DAME WAS SWEPT IN A CONFERENCE SERIES (HOME)	May 3-5, 2019, vs Louisville (0-2, 1-3, 2-8)
NOTRE DAME WAS SWEPT IN A 3-GAME CONFERENCE SERIES (HOME)	May 3-5, 2019, vs Louisville (0-2, 1-3, 2-8)
NOTRE DAME WAS SWEPT IN A 3-GAME NON-CONFERENCE SERIES	Feb. 15-17, 2019 at Arizona State (1-10, 7-21, 5-16)
NOTRE DAME WAS SWEPT IN 3-GAME NON-CONF. SERIES (HOME)	Mar. 20-21, 2010 vs Michigan State (0-13, 4-7, 0-3)
NOTRE DAME WAS SWEPT IN A 3-GAME NON-CONF. SERIES (ROAD)	Feb. 15-17, 2019 at Arizona State (1-10, 7-21, 5-16)
THE IRISH PLAYED EXTRA INNINGS	Mar. 11, 2022 at #17 NC State (Won 8-4 in 12 innings)
THE IRISH PLAYED IN A 0-0 GAME THAT WENT TO EXTRA INNINGS	May 11, 2016 vs. #11 LSU (0-0 into the 11th, LSU won 1-0 in 11)
THE IRISH PLAYED 14 OR MORE INNINGS	April 18, 2015 vs. NC State (4-2 loss in 14)
THE IRISH PLAYED 18 OR MORE INNINGS	March 21, 2015 vs. #8 Louisville (6-4 loss in 18)
THE IRISH PLAYED 19 OR MORE INNINGS	May 3, 2012 vs USF (8-2 loss in 19)
THE IRISH PLAYED TWO CONSECUTIVE EXTRA-INNING GAMES	March 19, 2017 at Pitt (won 4-3 in 11 innings and lost 2-1 in 12 innings of doubleheader)
THE IRISH PLAYED THREE CONSECUTIVE EXTRA-INNING GAMES	Mar. 13-15, 2001 in Fresno, CA vs Navy (4-4/10) & vs Fresno State (5-4 win/10) & vs Miami (0H) (3-2 win/11)
NOTRE DAME PLAYED A GAME OVER 4 HOURS	March 19, 2021 vs. Duke (6-4 win in 13 innings; 4:16)
NOTRE DAME PLAYED A GAME UNDER 2 HOURS	March 5, 2022 vs. Michigan State (2-1 win in 9 innings and 1:52)
NOTRE DAME PLAYED CONSECUTIVE GAMES UNDER 2 HOURS	April 3, 2009 vs Villanova (3-1 win in 9 innings; 1:41) & April 4, 2009 vs Villanova (9-3 win in 9 innings; 1:43)