

NOTRE DAME

FIGHTING IRISH MEDIA

Primary Men's Basketball Contact

Josh Bates
@Josh13Bates

jbates2@nd.edu 574-310-9954

GAME 19

FLORIDA STATE (5-13, 3-4)

Date	Opponent	TV	Time/Result
11/10	Radford	ACCN	W, 79-76
11/13	Youngstown State	RSN	W, 88-81
11/16	Southern Indiana+	ACCN	W, 82-70
11/18	Lipscomb	ACCNX	W, 66-65
11/22	Bowling Green+	ACCN	W, 82-66
11/25	vs St. Bonaventure+ (Elmon, NY)	ESPN+	L, 63-51
11/30	#20/20 Michigan State	ESPN2	W, 70-52
12/3	Syracuse*	ESPN2	L, 62-61
12/7	Boston	ACCNX	W, 81-75
12/11	Marquette	ESPN2	L, 79-64
12/18	vs Georgia (Atlanta)	ESPN2	L, 77-62
12/21	@ Florida State*	ACCN	L, 73-72
12/27	Jacksonville	ACCN	W, 59-43
12/30	#14/16 Miami*	ACCN	L, 76-65
1/3	@ Boston College*	ACCN	L, 70-63
1/7	@ North Carolina*	ESPN2	L, 81-64
1/10	Georgia Tech*	ACCN	W, 73-72 (OT)
1/14	@ Syracuse*	ACCN	L, 78-73
1/17	Florida State*	ESPNU	7 pm
1/21	Boston College*	RSN	2 pm
1/24	@ NC State*	ACCN	7 pm
1/28	Louisville*	ESPN/2	Noon
2/4	Wake Forest*	RSN	1 pm
2/8	@ Georgia Tech*	RSN	7 pm
2/11	Virginia Tech*	RSN	2 pm
2/14	@ Duke*	ESPN/2	7 pm
2/18	@ Virginia*	ESPN/2/U	Noon
2/22	North Carolina*	ESPN/2	9 pm
2/25	@ Wake Forest*	ACCN	7 pm
3/1	Pitt*	ESPN/2/U	7 pm
3/4	@ Clemson*	ACCN	8 pm
3/7-11	ACC Tournament (Greensboro, NC)	TBD	TBD

+	-	UU	u	ld	II	1	u	dS.	SIC	
×.		۱.L.		ė		r		4	-	

^{* -} Atlantic Coast Conference game

GAME INFO				
Tuesday, Jan. 17 7 pm ET	South Bend, IN Purcell Pavilion			
ESPNU	Mike Monaco, Randolph Childress			
Notre Dame Radio Network	Tony Simeone			
Statbroadcast				
@NDMBB #Golrish				

vs FSU	ND trails, 5-8	Last: L, 73-72, at FSU, on 12/21/22	Streak: L2
at Home	ND leads, 4-1	Last: W, 83-73, on 3/6/21	Streak: W1

THE COACHES				
	Head Coach	At School	Overall	
ND	Mike Brey	481-268 (23rd year)	580-320 (28th year)	
FSU	Leonard Hamilton	400-255 (21st year)	600-465 (35th year)	

	BY THE NUMBERS
5,849	combined career points on the 2022-23 squad entering the year - most ever in Brey Era to start a season
984	career points for Cormac Ryan
900	career games coached for Mike Brey
144	games played for Dane Goodwin – program record
118	three-pointers made over last 12 games -> leads all P5 schools since Nov. 30
75	the magic number for ND's offense to reach. The Irish would be 13-5 overall and 4-3 in ACC play if so
26-13	all-time overtime record for Coach Brey at Notre Dame
15	made three-pointers, a season high, at Syracuse on Jan. 14. Also dished out a season high 21 assists
15	NCAA Tournament victories for Coach Brey – Ties Digger Phelps for the most at ND
15.0	ppg in the year 2023 for Dane Goodwin
13.7	ppg – a career best for Nate Laszewski
13	double-digit scoring performances for Starling - leads the Irish. Also recorded 8 in the last 10 games.
12.2	ppg for Starling – ranks 3rd amongst ACC freshmen
10.7	ppg for Hammond in his last 6 games
6	straight games in double figures for Goodwin - longest active streak on the team - amassed 86 points
6	graduate students on the roster - most of any Power-5 team
4-1	against Florida State inside Purcell Pavilion - have won all 4 by double digits
T-3rd	for most 1,000-point scorers of and D-I program
3rd	in the country in least fouls per game - 12.9
2nd	in the country in least amount of turnovers per game - 9.3
1	ACC Player of the Week award for Nate Laszewski

^{# -} ACC Tournament (Greensboro, N.C.)

^{! -} NCAA Championship

	NOTRE DAME ROSTER						
<u>No.</u>	<u>Name</u>	<u>Position</u>	<u>Height</u>	<u>Year</u>	<u>Hometown</u>	Previous School	
1	JJ Starling	G	6-4	Fr.	Baldwinsville, NY	La Lumiere	
2	Ven-Allen Lubin	F	6-8	Fr.	Orlando, FL	Orlando Christian Prep	
3	Trey Wertz	G	6-5	Gr.	Charlotte, NC	Providence Day / Santa Clara	
4	Alex Wade	G	6-0	So.	San Diego, CA	Cathedral Catholic	
5	Cormac Ryan	G	6-5	Gr.	New York, NY	Milton Academy / Stanford	
10	Marcus Hammond	G	6-4	Gr.	Queens, NY	Cardozo / Niagara	
12	Tony Sanders Jr.	G	6-7	Jr.	Miami, FL	Gulliver Prep	
13	Dom Campbell	F	6-9	Fr.	Scarborough, ME	Phillips Exeter Academy	
14	Nate Laszewski	F	6-10	Gr.	Jupiter, FL	Northfield Mount Herman	
20	J.R. Konieczny	G	6-7	So.	South Bend, IN	St. Joseph	
23	Dane Goodwin	G	6-6	Gr.	Upper Arlington, OH	Upper Arlington	
24	Robby Carmody	G	6-4	Gr.	Mars, PA	Mars Area	
25	Matt Zona	F	6-9	Jr.	Blauvelt, NY	Bergen Catholic	

Glenn & Stacey Murphyl Head Coach	Mike Brey	George Washington '82	23rd year
Associate Head Coach	Anthony Solomon	Virginia '87	13th year
Assistant Coach	Antoni Wyche	Notre Dame '99	2nd year
Assistant Coach	Hamlet Tibbs	West Virginia '07	1st year
Director of Operations	Pat Rogers	Notre Dame '10	2nd year
Development of Basketball Operations	Ryan Greer	Northwestern'22	1st year
Sport Administrator	Jim Fraleigh		

<u>STATISTIC</u>	<u>GS</u>	<u>MP</u>	<u>FG</u>	3PT FG	<u>FT</u>	REB	<u>POINTS</u>
2022-23 Squad	338	16,029	1,951	828	910	2,340	5,849
2021-22 Squad	350	14,389	1,879	641	895	2,111	5,294
Prior High to 2021	257	11,083	1,355	456	843	1,784	3,933
Prior High to 2021 Year	2001-02	2019-20	2000-01	2019-20	2000-01	2008-09	2000-01

BREY'S MOST VETERAN TEAM

No other Power-Five program this year can say that they have six players earning their Master's Degree (Goodwin, Carmody, Ryan, Laszewski, Wertz, Hammond). Then you dive deeper and the stats show that this is Coach Brey's most experienced team to date to start a season, even topping last year's team. New highs in minutes, made field goals, three-pointers, free throws, rebounds and points. See the table above for the numbers.

Furthermore, the average age of Brey's seven-man rotation this year is 21.6. JJ and Ven bring the youth at 18, while on the flipside is Cormac at 24, Nate, Trey and Dane at 23 and Marcus at 22.

ND vs FLORIDA STATE

Notre Dame trails the overall series 8-5 but owns a strong 4-1 record at home against the Seminoles. In those five games at Purcell, the Irish have won by a combined margin of 55 - with all four victories being decided by 10 points or more.

The two sides have already met this season, back on Dec. 21. The Irish rallied late, ending the game on a 6-0 run with two big defensive stands in the final minute to have a chance at the win with six seconds left. The in-bounds play was drawn up perfectly, just wasn't executed so. Cormac Ryan was wide open running down the middle of the court, but the pass to him was overthrown (tad too high and long). It would have been a wide open breakaway layup for the win. However, FSU took it 73-72.

JJ Starling was soley responsible for the 6-0 run at the end of the game and finished with a team high 20 points on 7-of-11 shooting. Cormac Ryan also had a solid game, contributing 17 points.

GAMES GETTING AWAY

The Irish have now had three ACC games in which they've garnered double-digit leads, only to succumb to the opponent's rally and suffer defeat. Coach Brey has emphasized that this group has to learn, and quickly, how to close out games, especially on the road.

PRONUNCIATION

Robby Carmody – Car–muh–dee Nixon Dorvilien – Door–VILL–ee-an J.R. Konieczny – ko–NEZZ–knee Nate Laszewski – La–SHEH–skee Ven–Allen Lubin — Lew–bin Antoni Wyche – An–TONE–ee Why–shh

TEAM INFORMATION

Conference Atlantic Coast
Home Arena (Capacity) Purcell Pavilion (9,149)
Statter Patricipal of

 Starters Returning/Lost
 2/3

 Total Returning/Lost
 8/4

 Newcomers
 4

 First Season
 1897

 Full Seasons
 119

 All-Time Record
 1,948-1077-2 (.643)

 NCAA Appearances/Record
 37 / 41-42 (.494)

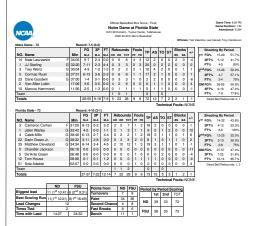
 First/Last NCAA Appearance
 1953 / 2022

 ACC Member
 2013-14 - present

 ACC Regular Season
 87-86 (.503)

 ACC Tournament
 11-7 (.611)

 ACC Tournament Championships
 1 - 2015



NOTRE DA	ME ACC S	TATS
Team Stats	ACC Games	All Games (Rk)
Scoring Offense		69.7 (11)
Scoring Defense		69.9 (11)
Scoring Margin		-0.2 (12)
FT Percentage		.762 (3)
FG Percentage		.454 (8)
FG Pct. Defense		.462 (14)
3-FG Percentage		.379 (3)
3-FG Pct. Defense		.328 (8)
Rebounding Offense		30.8 (15)
Rebounding Defense		34.5 (8)
Rebounding Margin		-3.7 (15)
Blocked Shots		3.2 (12)
Assists		12.4 (13)
Steals		4.4 (15)
Turnover Margin		-0.4 (13)
Assist/TO Ratio		1.34 (5)
Offensive Rebounds		6.6 (15)
Defensive Rebounds		24.3 (11)
3-FG Made		9.1 (4)

INDIV	IDUAL A	CC STAT	S
Individual Leaders	Stat	ACC (Rk)	All (Rk)
Laszewski	0.1		7.0 (7)
	Reb		7.8 (7)
	FT%		.867 (2)
	D-Reb		6.9 (3)
	Min		35.3 (5)
Goodwin			
doouwiii	Min		36.2 (1)
	IVIIII		30.2 (1)
Wertz			
	A/TO Ratio		2.10 (8)

Largest Lead Given Out in Loss

12 at Syracuse (12:54 in 2H), 1/14/23 11 at Florida State (10:41 in 1H), 12/21/22 10 at Boston College (17:53 in 2H), 1/3/23

And what's tought specifically about the Syracuse and Boston College losses was that Notre Dame led for almost the entire game in both. Take this stat - in those two games, Notre Dame led for a combined 63:38 out of the 80 minutes. More on that below

A DIFFERENCE OF A FEW POSSESSIONS

A difference in a few possessions - one in each of the following games - Syracuse x2, Florida State, Boston College - and the Irish could easily be sitting at 4-2 in ACC play.

1st game vs. Syracuse - Down five, with under 1:20 to play, Cormac Ryan and Marcus Hammond recorded back-to-back three-point plays to go up 61-60, but the Orange answered with 14 seconds on the clock. Notre Dame couldn't connect on the buzzer-beater, falling 62-61.

Florida State - With six seconds remaining on the clock down one, Notre Dame ran a great in-bounds play to Wertz but his next pass to an open and sprinting Cormac Ryan was thrown just a tad too high/long as the Seminoles tracked it down and escaped with a 73-72 win. The Irish were on a 6-0 run with two big defensive stands in the final minute before the final play of the game.

Boston College - The Irish led for the first 37:19 of the game but Boston College closed on a 17-4 run to take it 70-63. Notre Dame led 59-53 with 4 minutes remaining. When BC took its first lead at 1:43, 62-61, Notre Dame went 0-3 on its next three possessions.

2nd game at Syracuse - Irish led for a majority, 26:19 in fact, leading as much as 12 points with 12:54 to play. However, the Orange ultimately closed the game on a 24-10 scoring run, stealing the victory from the Irish in the closing minutes. The Irish, who made a season high 15 three-pointers in the contest, suddenly went cold, missing 8 of their last 9 three-pointer attempts.

THE POSITIVES OUT OF SYRACUSE

Offensively, that was one of ND's best games of the season. They converted a season best 15 three-pointers. In fact, they recorded a stretch in which they made 11 of 16 three attempts. But as much as three-ball giveth, the three-ball taketh, as one has to wonder if they could have gotten a few more - for the Irish missed on 8 of their last 9 three attempts of the game.

Next, the Irish dished out a season high 21 assists on 27 made baskets. Plus, they didn't turn the ball over, only committing five in the game.

ACC 2022-23						
Team	ACC Record	Overall Record				
Clemson	7-0	15-3				
Miami	5-2	14-3				
Virginia	5-2	13-3				
Wake Forest	5-2	13-5				
Pitt	5-2	12-6				
Syracuse	5-2	12-6				
NC State	4-3	14-4				
Duke	4-3	13-5				
North Carolina	4-3	12-6				
Florida St	3-4	5-13				
Boston College	2-5	8-10				
Virginia Tech	1-5	11-6				
Notre Dame	1-6	9-9				
Georgia Tech	1-6	8-9				
Louisville	0-7	2-16				

ACC F	PLAYERS OF THE WEEK
Nov. 15	Nate Laszewski, ND
Nov. 21	Reece Beekman, Virginia
Nov. 28	Jarkel Joiner, NC State
Dec. 5	Justyn Mutts, Virginia Tech
Dec. 12	Isaiah Wong, Miami
Dec. 19	Armando Bacot, UNC
Dec. 27	Isaiah Wong, Miami Blake Hinson, Pitt
Jan. 2	Hunter Tyson, Clemson Jamarius Burton, Pitt
Jan. 9	Armando Bacot, UNC

ROOKIES OF THE WEEK
Kyle Filipowski, Duke
Judah Mintz, Syracuse
Judah Mintz, Syracuse
Cam Corhen, FSU
Judah Mintz, Syracuse
Mike James, Louisville

Four different Irish had at least three treys - Laszewski, Wertz, Hammond and Goodwin.

Hammond shone bright with a season best 18 points on 6-of-10 shooting and 4-for-7 clip from three.

23 IN '23

Goodwin has found his offensive rhythm and is Notre Dame's best player right now with 6 straight games in double figures. He's amassed 86 points in the last 6 games, averaging 14.3 ppg. He is 35-of-69 from the field and 9-of-24 from three.

In 2023 (4 games), Goodwin is averaging 15.0 ppg. He's also been more active on the glass grabbing 27 boards over the last 4 games.

He had a season high 6 assists to go with his 15 points at Syracuse on Jan. 14. A game prior vs Georgia Tech, he produced a team high 19 points and a career best 12 rebounds. Goodwin connected on a big three in the overtime period to help seal the win.

"THAT WAS MARCUS HAMMOND"

Marcus Hammond is starting to get in a groove as of late and be that guy that Coach Brey thought he could be for the Irish.

He has 64 points over the last 6 games, averaging 10.7 points in that span. Specifically, he's been stellar from three, connecting on multiple treys in 5 of the last 6 games (14-of-30).

Hammond is coming off a season best 18 points behind a season high four three-pointers at Syracuse on Jan. 14. He led the team in scoring and even flashed his fast-break prowess with a couple great drives in the 2nd half.

Now the Hammond breakout game was Dec. 27 vs Jacksonville when he poured in a team best 15 points in the win. He shot 6-of-11 from the field and 3-of-7 from deep, taking control of the Irish offense and pushing the tempo.

"That was Marcus Hammond," said Coach Brey. "He's a scorer. He's really gifted. Coach Slo spent some time with him; I think he was thinking too much. He's really gifted. Man, he's played a lot of basketball and I'm thrilled for him. He deserved that."

A few days later, Hammond scored 10 of his 12 points in the 2nd half vs. Miami, which included a four-point play which made it a one-possession game with 12 min remaining.

VOCAL LEADER - RYAN

A three-time captain, Ryan used his voice and his leadership ability to rally the Irish in a huddle down seven

with 2:30 to go against Georgia Tech on Jan. 10.

"C-Mac's huddle," said Brey. "Coach didn't need to say anything. The guys react to him. He was unbelievable. Cormac wants it so bad. He's invested so much."

Notre Dame then closed regulation on a 9-2 run to tie the game at 65-all to force overtime, where they utlimately won it 73-72.

"Cormac kind of lit a fire under us and I think that certainly helped," Goodwin said. "He just kind of got into us. It happens. That's what a veteran leader should do. I think we responded well and I think we responded how we should have."

BREY IN OVERTIME

Coach Brey and the Irish have been a force in overtime games the past couple of years. With the 73-72 OT victory over Georgia Tech on Jan. 10, the Irish have now won four straight overtime games and five of their last six - which dates back to Toledo on Jan. 21, 2019.

Overall, Brey is 26-13 in overtime, with a .667 winning percentage. Or how about this stat - he's 23-6 in his last 29 OT games. A full list can be found in his bio on page 9.

MILESTONE APPROACHING

Cormac Ryan sits at 984 career points, which spans his four year career (including freshman year at Stanford). However, he still needs 225 points to reach 1,000 at Notre Dame.

THREAT FROM THREE

Over the last 12 games, Notre Dame has knocked down 118 three-pointers (9.8 per game) which leads all Power-Five schools since Nov. 30.

Overall on the season, they are averaging 9.1 threes per game, which would crack the program's all-time top-10. The program record is 9.7 set by the 19-20 squad.

Furthermore, let's dive in to the recent three-point shooting trends of the team:

- Wertz 12-of-23 from deep in the last 5 games aka 52.2 percent. Trey's last 6 made buckets have all been three-pointers. Going further back, 9 of Trey's last 10 made buckets have been threes. Trey tied his season high of four at Syracuse on Jan. 14 and the game prior he made two clutch late threes in the OT win versus Georgia Tech.
- Hammond connected on multiple threes in 5 of the last 6 games. He's 14-for-30 during that stretch. And here's a stat for you Hammond is shooting better from three (.450) than overall from the field (.437). Lastly, his .450 three-point percentage leads the team.

- Ryan - has made a three in 13 straight games and has made one in all but two games this season.

WINS VS LOSSES

The stats that stick out:

- Points ND is averaging 75.6 ppg in wins versus a dropoff of 63.9 in losses. Defensively, a lesser difference, allowing 66 in wins vs. 73.2 in losses. The magic number for this offense has been 75. Get to 75 and this team would be 13-5 on the season and 4-3 in ACC play.
- FG% shooting 48.8 percent in wins vs. 42.2 percent in losses
- 3PT Interesting to note that teams are shooting better against us from three in games Notre Dame wins vs. loses. In wins, opponents are averaging 6.9 threes per game at a 34.4 percent rate. In losses, 5.9 threes per game at 31.0 percent rate. Offensively, Notre Dame makes the same amount of threes with the same shooting percentage in wins and losses.
- FT Made ND is averaging 12.8 makes in wins vs. 6.3 in losses. In fact, in losses, opponents have made more free throws (102) than Notre Dame has even attempted (83).

NOTRE NOTABLES

The Irish currently rank in the top-25 in three different statistical categories. Their highest ranking - 2nd in turnovers per game, only surrendering 9.3 per game. Penn State leads there with 8.6.

Next, they rank 3rd in least amount of fouls per game with 12.9. That has been a Coach Brey staple for awhile. In the last 12 years, Notre Dame has only failed to finish among the top 10 in least amount of personal fouls committed just once. They have also led the country in least amount of personal fouls five times.

Furthermore, if the Irish can get to the free-throw line in late-game situations, look out. They rank 25th in free-throw percentage, converting 76.2 percent from the stripe - ranks 3rd in the ACC. Goodwin, Ryan and Laszewski are all shooting above .860 from the stripe.

NATE LA CHEF'S KISS SKI

Nate Laszewski is averaging a career best 13.7 ppg and a career high 7.8 rpg.

With four years under his belt, he entered the year with nine career double-doubles to his name and six 20-point performances. Already this season he has three double-doubles and four 20+ point efforts.

Laszewski has been an all-around player for the Irish - 7th in rebounds (7.8), 2nd in FT% (.867) and 3rd in

Day of the Week		S RECORD WH	
Sunday	1-2	-	
Monday	1-2	- Vs. top-25 Vs. top-10	
uesday	3-1	When ranked higher	
Wednesday	3-1	When ranked lower	
Thursday	1-0	Both unranked	
-riday	1-2	In overtime games	
Saturday	0-3	gunes	
,		Margin of Victory	
Time of Game		1-5 points	
Day games (before 6 pm local time)	1-6	6-10 points	
Night games (6 pm or later local time)	8-3	11-15 points	
		16-20 points	
Location		21+ points	
Home games	9-3	_	
Road games	0-4	Month	
Neutral site	0-2	November	
		December	
Halftime Score		January	
Leading at the half	9-4	_ February	
Tied at the half	0-1	March	
Trailing at the half	0-4	_ April	
		_	
Individual Scoring		-	
Two or fewer double-figure scorers	0-2	-	
Three double-figure scorers	5-5	-	
Four double-figure scorers	2-2	-	
Five or more double-figure scorers	2-0	-	
		_	
Rebounding margin			
		_	
More rebounds than opponent	4-1	Statistic	Nat'
More rebounds than opponent Same number of rebounds	1-0	Statistic	Nat'l
More rebounds than opponent Same number of rebounds		-	
More rebounds than opponent Same number of rebounds Fewer rebounds than opponent	1-0	A/TO Ratio	44
More rebounds than opponent Same number of rebounds Fewer rebounds than opponent Field goal shooting	1-0 4-8	A/TO Ratio Fouls/Game	3
More rebounds than opponent Same number of rebounds Fewer rebounds than opponent Field goal shooting Shot higher percentage than opponent	1-0	A/TO Ratio Fouls/Game FT%	44 3 25
More rebounds than opponent Same number of rebounds Fewer rebounds than opponent Field goal shooting Shot higher percentage than opponent Shot same percentage as opponent	1-0 4-8 8-1	A/TO Ratio Fouls/Game	44
More rebounds than opponent Same number of rebounds Fewer rebounds than opponent Field goal shooting Shot higher percentage than opponent Shot same percentage as opponent Shot lower percentage than opponent	1-0 4-8 8-1 1-8	A/TO Ratio Fouls/Game FT%	44 3 25
More rebounds than opponent Same number of rebounds Fewer rebounds than opponent Field goal shooting Shot higher percentage than opponent Shot same percentage as opponent Shot lower percentage than opponent Shot 45% or better	1-0 4-8 8-1 1-8 6-2	A/TO Ratio Fouls/Game FT% 3PT FG%	44 3 25 36
More rebounds than opponent Same number of rebounds Fewer rebounds than opponent Field goal shooting Shot higher percentage than opponent Shot same percentage as opponent Shot lower percentage than opponent Shot 45% or better Shoot less than 45%	1-0 4-8 8-1 1-8 6-2 3-7	A/TO Ratio Fouls/Game FT% 3PT FG% 3PT Made/Game	44 3 25 36 36
More rebounds than opponent Same number of rebounds Fewer rebounds than opponent Field goal shooting Shot higher percentage than opponent Shot same percentage as opponent Shot lower percentage than opponent Shot 45% or better Shoot less than 45%	1-0 4-8 8-1 1-8 6-2	A/TO Ratio Fouls/Game FT% 3PT FG% 3PT Made/Game	44 3 25 36 36
More rebounds than opponent Same number of rebounds Fewer rebounds than opponent Field goal shooting Shot higher percentage than opponent Shot same percentage as opponent Shot lower percentage than opponent Shot lower percentage than opponent Shot 45% or better Shoot less than 45% Hold opponent under 40%	1-0 4-8 8-1 1-8 6-2 3-7	A/TO Ratio Fouls/Game FT% 3PT FG% 3PT Made/Game Turnovers/Game	44 3 25 36 36 2
More rebounds than opponent Same number of rebounds Fewer rebounds than opponent Field goal shooting Shot higher percentage than opponent Shot same percentage as opponent Shot lower percentage than opponent Shot lower percentage than opponent Shot less than 45% or better Shoot less than 45% Hold opponent under 40%	1-0 4-8 8-1 1-8 6-2 3-7	A/TO Ratio Fouls/Game FT% 3PT FG% 3PT Made/Game	44 3 25 36 36 2
More rebounds than opponent Same number of rebounds Fewer rebounds than opponent Field goal shooting Shot higher percentage than opponent Shot same percentage as opponent Shot lower percentage than opponent Shot lower percentage than opponent Shot less than 45% or better Shoot less than 45% Hold opponent under 40% Free-throw margin Make more free-throws than opponent	1-0 4-8 8-1 1-8 6-2 3-7 2-0	A/TO Ratio Fouls/Game FT% 3PT FG% 3PT Made/Game Turnovers/Game Statistic	44 3 25 36 36 2
More rebounds than opponent Same number of rebounds Fewer rebounds than opponent Field goal shooting Shot higher percentage than opponent Shot same percentage as opponent Shot lower percentage than opponent Shot 45% or better Shoot less than 45% Hold opponent under 40% Free-throw margin Make more free-throws than opponent Make same number of free-throws	1-0 4-8 8-1 1-8 6-2 3-7 2-0	A/TO Ratio Fouls/Game FT% 3PT FG% 3PT Made/Game Turnovers/Game	44 3 25 36 36
More rebounds than opponent Same number of rebounds Fewer rebounds than opponent Field goal shooting Shot higher percentage than opponent Shot same percentage as opponent Shot lower percentage than opponent Shot 16% or better Shoot less than 45% Hold opponent under 40% Free-throw margin Make more free-throws than opponent Make same number of free-throws	1-0 4-8 8-1 1-8 6-2 3-7 2-0	A/TO Ratio Fouls/Game FT% 3PT FG% 3PT Made/Game Turnovers/Game Statistic	44 3 25 36 36 2
Rebounding margin More rebounds than opponent Same number of rebounds Fewer rebounds than opponent Field goal shooting Shot higher percentage than opponent Shot same percentage as opponent Shot lower percentage than opponent Shot less than 45% or better Shoot less than 45% Hold opponent under 40% Free-throw margin Make more free-throws than opponent Make same number of free-throws Make fewer free-throws than opponent Turnovers	1-0 4-8 8-1 1-8 6-2 3-7 2-0	A/TO Ratio Fouls/Game FT% 3PT FG% 3PT Made/Game Turnovers/Game Statistic	44 3 25 36 36 2 Play:
More rebounds than opponent Same number of rebounds Fewer rebounds than opponent Field goal shooting Shot higher percentage than opponent Shot same percentage as opponent Shot lower percentage than opponent Shot less than 45% Hold opponent under 40% Free-throw margin Make more free-throws than opponent Make same number of free-throws Make fewer free-throws than opponent	1-0 4-8 8-1 1-8 6-2 3-7 2-0	A/TO Ratio Fouls/Game FT% 3PT FG% 3PT Made/Game Turnovers/Game Statistic Def Reb/Game	44 3 25 36 36 2 Play:
More rebounds than opponent Same number of rebounds Fewer rebounds than opponent Field goal shooting Shot higher percentage than opponent Shot same percentage as opponent Shot lower percentage than opponent Shot lower percentage than opponent Shot less than 45% or better Shoot less than 45% Hold opponent under 40% Free-throw margin Make more free-throws than opponent Make same number of free-throws Make fewer free-throws than opponent Turnovers Commit fewer turnovers	1-0 4-8 8-1 1-8 6-2 3-7 2-0	A/TO Ratio Fouls/Game FT% 3PT FG% 3PT Made/Game Turnovers/Game Statistic Def Reb/Game	44 3 25 36 36 2 Play:
More rebounds than opponent Same number of rebounds Fewer rebounds than opponent Field goal shooting Shot higher percentage than opponent Shot same percentage as opponent Shot lower percentage than opponent Shot 45% or better Shoot less than 45% Hold opponent under 40% Free-throw margin Make more free-throws than opponent Make same number of free-throws Make fewer free-throws than opponent Turnovers Commit same number of turnovers	1-0 4-8 8-1 1-8 6-2 3-7 2-0 7-2	A/TO Ratio Fouls/Game FT% 3PT FG% 3PT Made/Game Turnovers/Game Statistic Def Reb/Game	44 3 25 36 36 2 Play:
More rebounds than opponent Same number of rebounds Fewer rebounds than opponent Field goal shooting Shot higher percentage than opponent Shot same percentage as opponent Shot lower percentage than opponent Shot 16 show the should be shown that the shoot less than 45% Hold opponent under 40% Free-throw margin Make more free-throws than opponent Make same number of free-throws Make fewer free-throws than opponent Turnovers Commit same number of turnovers Commit same number of turnovers Commit same number of turnovers Commit more turnovers	1-0 4-8 8-1 1-8 6-2 3-7 2-0 7-2 2-7	A/TO Ratio Fouls/Game FT% 3PT FG% 3PT Made/Game Turnovers/Game Statistic Def Reb/Game	44 3 25 36 36 2 Play:
More rebounds than opponent Same number of rebounds Fewer rebounds than opponent Field goal shooting Shot higher percentage than opponent Shot same percentage as opponent Shot lower percentage than opponent Shot 16 show the short lower percentage than opponent Shot 16 show the short lower percentage than opponent Shot 16 show the show the short less than 45% Hold opponent under 40% Free-throw margin Make more free-throws than opponent Make same number of free-throws Make fewer free-throws than opponent Turnovers Commit fewer turnovers Commit more turnovers Commit more turnovers Uniform Combinations	1-0 4-8 8-1 1-8 6-2 3-7 2-0 7-2 2-7	A/TO Ratio Fouls/Game FT% 3PT FG% 3PT Made/Game Turnovers/Game Statistic Def Reb/Game	44 3 25 36 36 2
More rebounds than opponent Same number of rebounds Fewer rebounds than opponent Field goal shooting Shot higher percentage than opponent Shot same percentage as opponent Shot lower percentage than opponent Shot 16 show the service of the servic	1-0 4-8 8-1 1-8 6-2 3-7 2-0 7-2 2-7	A/TO Ratio Fouls/Game FT% 3PT FG% 3PT Made/Game Turnovers/Game Statistic Def Reb/Game	44 3 25 36 36 2 Playe
More rebounds than opponent Same number of rebounds Fewer rebounds than opponent Field goal shooting Shot higher percentage than opponent Shot same percentage than opponent Shot lower percentage than opponent Shot lower percentage than opponent Shot lower percentage than opponent Shot less than 45% Hold opponent under 40% Free-throw margin Make more free-throws than opponent Make same number of free-throws Make fewer free-throws than opponent Turnovers Commit fewer turnovers Commit more turnovers Commit more turnovers Uniform Combinations White jerseys with gold Green Jerseys	1-0 4-8 8-1 1-8 6-2 3-7 2-0 7-2 2-7 5-3 1-1 3-5	A/TO Ratio Fouls/Game FT% 3PT FG% 3PT Made/Game Turnovers/Game Statistic Def Reb/Game	44 3 25 36 36 2 Playe
More rebounds than opponent Same number of rebounds Fewer rebounds than opponent Field goal shooting Shot higher percentage than opponent Shot same percentage as opponent Shot lower percentage than opponent Shot 16 show the service of the servic	1-0 4-8 8-1 1-8 6-2 3-7 2-0 7-2 2-7	A/TO Ratio Fouls/Game FT% 3PT FG% 3PT Made/Game Turnovers/Game Statistic Def Reb/Game	44 3 25 36 36 2 Playe

Miscellaneous	
Vs. top-25	1-1
Vs. top-10	
When ranked higher	
When ranked lower	1-1
Both unranked	8-8
In overtime games	1-0
Margin of Victory	
1-5 points	3-3
6-10 points	2-1
11-15 points	1-4
16-20 points	3-1
21+ points	
Month	
November	6-1
December	2-5
January	1-3
February	
March	
April	

NCAA NATIONAL RANKINGS					
Statistic	Nat'l Rank	Conf Rank	Value	National Leader	Value
A/TO Ratio	44	5	1.34	Penn St	1.74
Fouls/Game	3	1	12.9	Butler	12.7
FT%	25	3	.762	Villanova	.843
3PT FG%	36	2	.380	Utah St	.426
3PT Made/Game	36	2	9.1	Chattanooga	11.9
Turnovers/Game	2	1	9.3	Penn St	8.6
Statistic	Player	Nat'l Rank	Value	National Leader	Value
Def Reb/Game	Nate Laszewski	23	6.9		
Minutes/Game	Dane Goodwin	16	36:14		

GAME BY GAME STARTING LINEUPS							
DATE	<u>OPPONENT</u>	LINEUP					RECORD
11/10	Radford	Wertz	Starling	Ryan	Goodwin	Laszewski	1-0
11/13	Youngstown St	Wertz	Starling	Ryan	Goodwin	Laszweski	2-0
11/16	Southern Indiana	Wertz	Starling	Ryan	Goodwin	Laszewski	3-0
11/18	Lipscomb	Wertz	Starling	Ryan	Goodwin	Laszewski	4-0
11/22	Bowling Green	Wertz	Starling	Ryan	Goodwin	Laszewski	5-0
11/25	St Bonaventure	Wertz	Starling	Ryan	Goodwin	Laszewski	5-1
11/30	Michigan St	Wertz	Starling	Ryan	Goodwin	Laszewski	6-1
12/3	Syracuse	Wertz	Starling	Ryan	Goodwin	Laszewski	6-2
12/7	Boston U	Wertz	Starling	Ryan	Goodwin	Laszewski	7-2
12/11	Marquette	Wertz	Starling	Ryan	Goodwin	Laszewski	7-3
12/18	Georgia	Wertz	Starling	Ryan	Goodwin	Laszewski	7-4
12/21	Florida St	Wertz	Starling	Ryan	Goodwin	Laszewski	7-5
12/27	Jacksonville	Wertz	Starling	Ryan	Goodwin	Laszewski	8-5
12/30	Miami	Wertz	Starling	Ryan	Goodwin	Laszewski	8-6
1/3	Boston College	Wertz	Starling	Ryan	Goodwin	Laszewski	8-7
1/7	North Carolina	Hammond	Starling	Ryan	Goodwin	Laszewski	0-1
1/10	Georgia Tech	Wertz	Hammond	Ryan	Goodwin	Laszewski	1-0
1/14	Syracuse	Wertz	Starling	Ryan	Goodwin	Laszewski	8-8

Season/Career Start Totals

Player	2022-23	Career	Streak
Goodwin	18	82	
Laszewski	18	76	
Ryan	18	73	
Wertz	17	31	
Starling	17	17	
Hammond	2	87	2

Record When Starting

Player	2022-23	ND Career
Goodwin	9-9	
Laszewski	9-9	
Ryan	9-9	
Wertz	9-8	
Starling	8-9	8-9
Hammond	1-1	1-1

defensive rebounds (6.9). In fact, his D-Reb average ranks 23rd in the country. And if charges taken was a recorded statistic, he would lead the Irish in that.

STAR(LING) FRESHMAN

All the talk about the grad school vets but there's a freshmen named JJ Starling looking to make a name for himself in the collegiate landscape.

Starling, who was ranked 18th by ESPN and was the highest ranked ND recruit since at least 2007 (when ESPN recruiting database began), is off to a solid start - averaging 12.2 ppg. In fact, if the season ended today, JJ's 12.2 ppg would rank 8th all-time at ND for a freshmen.

He ranks 3rd in scoring amongst ACC freshmen. The top two spots belong to Duke's Kyle Filipowski and Syracuse's Judah Mintz. All-in-all, they're the only 3 ACC freshmen in double figures.

BREY ERA - STILL TOPS IN A/TO RATIO

Since 2000-01 (first year of the Mike Brey era), Notre Dame has led the NCAA in assist/turnover ratio (1.44).

In his now 23 years patrolling the sidelines, Coach Brey's teams have developed certain tenets they can be counted on to display — take care of the ball, defend without fouling, shot making and free throw percentage. Those traits are reflected in Notre Dame's statistical rankings, compared to all NCAA teams and the ACC, since the Brey era began. See the table below.

NCAA Statistical Ranking Since 2000-01	ACC Rank	Statistic	ND Number
1	1	Assist/Turnover Ratio	1.44
1	1	Least Amount Of Fouls Per Game	14.9
3	1	Least Amount Of Turnovers Per Game	10.9
6	2	Assists Per Game	15.7
9	1	Free Throw Percentage	.733
9	2	Assists Per Field Goals Made	.602
10	1	Three Point Field Goals Made Per Game	8.2

IRISH CLIMBING 1,000-POINT SCOREERS LIST

With the additions of Dane Goodwin and Nate Laszewski to Notre Dame's 1,000-point scorers club, the Irish program total bumped to 67. Notre Dame is now in a three-way tie alongside Duke and Villanova for producing the most 1000-point scorers of any program. Louisville sits in second with 69 and UNC the top spot with 79.

Of those 67, 26 of those players having been recruited by Mike Brey and exhausted their eligibility (or turned professional early).

School	All-Time 1,000 Point Scorers
North Carolina	79
Louisville	69
NOTRE DAME	67
Duke	67
Villanova	67
Syracuse	65
Kansas	65
Kentucky	60
Ohio St	60

CAREER RECORDS ABOUT TO BE SET

Dane Goodwin claimed the Notre Dame Ironman award. The graduate sits at 144 career games played, which surpassed Rex Pflueger for the program record. Also important to note that Nate Laszewski is one behind Goodwin at 143.

NOTRE DAME CAREER GAMES PLAYED

Rank	Player	Year	Number
1.	Dane Goodwin	2018-present	144
2.	Nate Laszewski	2018-present	143
3.	Rex Pflueger	2015-20	141
4.	Pat Connaughton	2011-15	139
5.	Steve Vasturia	2013-17	137

	NOTRE DAME CAREER 3FGM LEADERBOARD				
Rank	Player	Year	Number		
5.	Pat Connaughton	2011-15	268		
6.	David Graves	1998-02	259		
7.	Ryan Hoover	1992-96	248		
8.	T.J. Gibbs	2016-20	241		
9.	Chris Quinn	2002-05	239		
10.	Prentiss Hubb	2018-22	236		
11.	V.J. Beachem	2013-17	228		
12.	Dane Goodwin	2018-22	211		
13.	Nate Laszewski	2018-22	205		
14.	Matt Farrell	2014-18	191		

Leading Scorer - season		
Nate Laszewski	5	
Dane Goodwin	5	
JJ Starling	3	
Cormac Ryan	2	
Trey Wertz	2	
Marcus Hammond	2	

Leading Rebounder

Nate Laszewski	12	
Cormac Ryan	4	
Dane Goodwin	4	
Ven-Allen Lubin	2	
JJ Starling	7	

Leader in Assists

Trey Wertz	10	
Cormac Ryan	6	
Dane Goodwin	6	
Marcus Hammond	3	
JJ Starling	3	
Nate Laszewski	2	

20-Point Scoring Games

Opponents	8	
Notre Dame	11	
Nate Laszewski	4	
Cormac Ryan	2	
Dane Goodwin	2	
JJ Starling	2	
Trey Wertz	1	

30-Point Scoring Games

Opponents	0	
Notre Dame	0	

Tip-Offs Controlled

p ons controlled		
Opponents	11	
Notre Dame	7	
Nate I aszewski	7-18	

First Score

Opponents	13	
Notre Dame	5	
JJ Starling	2	
Nate Laszewski	2	
Cormac Rvan	1	

Runs of 10 or Better

Opponents	3	
Notre Dame	6	

Largest Halftime Lead

18, vs #20 Michigan St, 11/30/22

Largest Halftime Deficit

13 at North Carolina, 1/7/23

Largest Lead

23 vs #20 Michigan St (1:08 in 2H), 11/30/22

Largest Deficit

20 vs Marquette (2:57 in 2H), 12/11/22

Largest Deficit Overcome to Win

9 vs Radford (10:23 in 2H), 11/10/22

Largest Lead Given Out in Loss

12 at Syracuse (12:54 in 2H), 1/14/23 11 at Florida State (10:41 in 1H), 12/21/22 10 at Boston College (17:53 in 2H), 1/3/23

Most Consecutive Points

17 vs Bowling Green, 11/22/22

Most Consecutive Points (Opponent)

11 vs Marquette, 12/11/22 11 vs Georgia, 12/18/22

Double-Figure Points

Player	2022-23	Career	
JJ Starling	13	13	
Nate Laszewski	12	65	
Dane Goodwin	12	85	
Cormac Ryan	10	46	
Trey Wertz	7	53	
Ven-Allen Lubin	3	3	
Marcus Hammond	3	70	

Double-Figure Rebounds

2022-23	Career	
4	15	
1	1	
1	5	
	4 1 1	2022-23

5-5-5 Games

(aka "Stat Sheet Stuffers")

Player	2022-23	Career
Cormac Ryan	1	1

Double-Doubles

Player	2022-23	Career	
Nate Laszewski	4	13	
Ven-Allen Lubin	1	1	
Dane Goodwin	1	5	

Season Point Totals

Date	Opp.	OffT0	Paint	2ndCh	FBreak	Bench
11/10	Radford	6 / 18	32/36	5/8	2/2	6/35
11/13	Youngstown St	11 / 16	44 / 48	6 / 11	4/6	9 / 20
11/16	Southern Ind	10 / 14	26 / 30	10 / 12	0/7	7 / 22
11/18	Lipscomb	13 / 5	22 / 42	6/4	0/0	0 / 19
11/22	Bowling Green	13 / 4	44/34	5/9	11/9	13 / 17
11/25	St Bonaventure	8/8	30 / 18	9/9	0/6	10/8
11/30	Michigan St	10 / 6	26 / 26	0/6	5/4	4/6
12/3	Syracuse	6 / 13	18 / 34	17 / 8	0/4	16 / 7
12/7	Boston	14 / 12	22 / 24	14 / 6	11 / 5	11 / 32
12/11	Marquette	7 / 10	22 / 50	7 / 22	2/2	12 / 7
12/18	Georgia	17 / 17	22 / 40	5 / 11	10 / 14	4 / 27
12/21	Florida St	7/8	34/36	4/8	8/6	11 / 1
12/27	Jacksonville	17 / 5	34 / 20	6/4	7/2	19 / 15
12/30	Miami	7 / 25	30 / 42	10/9	0 / 10	17 / 6
1/3	Boston College	6/4	24 / 38	4/7	5/8	8 / 19
1/7	North Carolina	12 / 13	26 / 36	9 / 12	4/9	12 / 22
1/10	Georgia Tech	18 / 17	28 / 32	6 / 14	4/6	16 / 37
1/14	Syracuse	5/7	20 / 36	8 / 16	5/4	23 / 22

* Notre Dame is listed first in each column

Points Off Turnovers

	Total	Average	
Notre Dame	183	10.2	
Opponents	214	11.9	

Points in the Paint

	Total	Average	
Notre Dame	504	28.0	
Opponents	622	34.6	

Second Chance Points

	Total	Average	
Notre Dame	131	7.3	
Opponents	176	9.8	

Fast Break Points

	Total	Average	
Notre Dame	77	4.3	
Opponents	104	5.8	

Bench Scoring

	9							
	Total	Average						
Notre Dame	198	11.0						
Opponents	326	18.1						



MIKE BREY

GLENN & STACEY MURHPY HEAD COACH
23RD SEASON AT NOTRE DAME
28TH OVERALL AS HEAD COACH

BREY BIO

"He is so normal, he is abnormal," ESPN analyst Seth Greenberg often says about Glenn and Stacey Murphy Head Men's Basketball Coach Mike Brey. Perennially voted as one of the most likeable and easy-to-work-with coaches in college basketball, Brey's accomplishments — both on and off the court — are anything but normal.

Entering his 23rd year on the Notre Dame sidelines for the 2022-23 season, Brey is the all-time winningest men's basketball coach in school history while becoming the only Irish head coach to reach 400 victories under the Golden Dome.

Brey has accumulated 480 wins at Notre Dame and 580 in his career. His 481 ND victories ranks sixth among NCAA active coaches for wins at current Division I school. Overall, his 579 career wins ranks 17th among active Division I head coaches.

Brey has led the Irish through the program's most sustained period of excellence since his hiring in July 2000. Under his leadership, Notre Dame has competed in the postseason 18 of 21 seasons with 13 NCAA tournament berths, three Sweet 16 trips, two Elite Eight appearances and a 2015 ACC Championship.

The Irish have sustained a lot of success over the last decade. Notre Dame was the only school in the nation to make back-to-back appearances in the NCAA Championship Elite Eight at the end of the 2015 and 2016 seasons, claimed an Atlantic Coast Conference title in 2015 and has made two ACC title game appearances since joining the league at the start of the 2013-14 season.

Brey is coming off a big year in which the 2021-22 squad put Notre Dame back in the spotlight, finishing 2nd in the ACC with a 15-5 mark and earning an at-large bid to the NCAA Tournament. With two victories in the Big Dance, Brey now boasts 15 for his career at Notre Dame, which ties Digger Phelps for the most. Brey also recruited his first one-and-done in Blake Wesley, who was drafted in the first round of the 2022 NBA Draft. The recruiting momentum continued with landing the 15th best class in the country and the program's highest-ranked recruit ever in JJ Starling.

Brey was named head coach at Notre Dame on July 14, 2000. In his first season with the Irish, he led the team to the 2001 BIG EAST West Division championship and quickly established his program as one of the best in the BIG EAST.

Notre Dame finished in the top five of the final BIG EAST conference standings eight times in 13 seasons, advancing to the conference tournament semifinals six times. Brey finished his time in the BIG EAST Conference fourth on the all-time wins list (he is currently tied for fifth).

Notre Dame moved to the Atlantic Coast Conference for the 2013-14 season and after a single season of adjustment, Brey quickly established that the Irish were ready to compete in the best basketball conference in the nation.

The 2014-15 team compiled a program-best 32-6 overall record, eventually advancing to the NCAA Elite Eight. It was on 'Tobacco Road,' however, that the Irish announced their presence to the new league by defeating Miami (FL), Duke and North Carolina in the Greensboro Coliseum to claim the 2015 ACC Championship.

Since that first 2015 ACC crown, Notre Dame appeared in the conference tournament final (2017) and semifinal (2016) to further reinforce its position as a yearly contender.

In 2011, Brey was the recipient of both the Associated Press and the Henry Iba/USBWA National Coach of the Year award after leading the Irish to a 27-7 record, perfect 17-0 record at home and finishing second in the BIG EAST. Brey also was named the BIG EAST Coach of the Year in 2007 and 2008.

Before arriving at Notre Dame, Brey was the head basketball coach at the University of Delaware, where he compiled a 99-52 mark from 1995-2000 and won America East Co-Coach of the Year honors in 1998.

Leading into his time at Delaware, he was an assistant coach at Duke University. During his eight years at Duke, the Blue Devils advanced to the Final Four six times and won back-to-back national championships in 1991 and 1992.



Prior to entering the collegiate ranks, Brey played for and coached with legendary high school coach Morgan Wootten at DeMatha High School. He played two years at DeMatha, helping the Stags to a 55-9 record. After his graduation from George Washington, Brey spent five seasons as an assistant coach at his high school alma mater, helping DeMatha compile a 139-22 record, four league titles and a No. 1 ranking by USA Today in 1984.

Brey serves on the Coaches vs. Cancer National Council and has helped raise over three million dollars for the organization. He also has partnered with the American Heart Association to create the Men of Heart initiative, raising funds and awareness for men's heart health. Brey is on the National Advisory Board of the Positive Coaching Alliance. He has also been inducted into the University of Delaware and the George Washington University Athletics Halls of Fame.

In 2019-20, Brey assumed the presidency of the National Association of Basketball Coaches.

AN ATHLETIC FAMILY

Brey was a standout guard in his collegiate playing days, competing for three seasons at Northwestern Louisiana State (now Northwestern State) from 1977-80. He led the team in assists and steals all three years and still ranks among the top 10 in career assists at Northwestern State. He played his final collegiate season at George Washington in 1980-81 after sitting out the 1979-80 season as a transfer. He averaged 5.0 points and 4.8 rebounds per game for the Colonials, serving as team captain and eventually earning the team's Most Valuable Player Award.

Brey comes from an athletic family of educators. His late father, Paul, was a high school athletics director in Maryland while his mother, the late Betty Mullen, was the women's swimming coach at George Washington.

Betty was perhaps the family's most accomplished athlete, as she attended Purdue University and swam for the AAU team in West Lafayette, Indiana. For a time, she held a world record in the butterfly events and competed for the United States at the 1956 Olympics in Melbourne, Australia. Betty's brother, Jack Mullen, played guard at Duke University and was a member of the school's first ACC championship team in 1950.

Brey's mother passed away on March 21, 2015, hours before Notre Dame defeated Butler 67-64 in overtime of the NCAA Tournament in Pittsburgh. He coached the game that night as a tribute to his mother and the inspiration she provided to him throughout his career, with the Irish team only learning of his mother's passing after the conclusion of the game. Brey's father, Paul, passed away on Dec. 20, 2015.

Brey's younger sister, Brenda, swam competitively at LSU and is a physical education teacher in the Rockville, Maryland, area. His younger brother, Shane, was a high school standout at Walter Johnson High School in Bethesda, Maryland.

Born March 22, 1959, Brey is a 1982 graduate of George Washington with a degree in physical education. He has two children — Kyle and Callie — a granddaughter, Olivia Marie, and two grandsons, Jude and Wes. Kyle was a tight end and fullback for the University of Buffalo from 2006-09, then moved into the coaching ranks as a quality control coach at Kansas, Youngstown State and Ohio State. He is currently the head football coach of the Varsity Team at IMG Academy in Bradenton, Florida.

MIKE BREY, GLENN AND STACEY MURPHY HEAD MEN'S BASKETBALL COACH

22nd Season at ND | George Washington '82 | Career Record: 580-320 | ND Record: 481-268

HONORS AND AWARDS

- 2011 AP, Henry Iba, Basketball Times, CollegeInsider.com National Coach of the Year
- 2007, 2008 & 2011 BIG EAST Coach of the Year
- 2008 Inaugural Skip Prosser Award
- 2006 University of Notre Dame Honorary Monogram
- George Washington and Delaware Athletics Hall of Fame

TEAM ACCOMPLISHMENTS

- 2015 ACC Champions
- 2015 & 2016 NCAA Elite Eight
- 15 NCAA Championship Appearances (13 at Notre Dame)
- 21 Postseason Appearances Notre Dame: 13 NCAA, 5 NIT | Delaware: 2 NCAA, 1 NIT
- 3 Conference Players of the Year

NCAA STATISTICAL SINGLE-SEASON CHAMPION

SINGLE SENSON CHANNITON							
2008	Assists	18.4					
2009	Assist/Turnover	1.75					
2009	Fewest Turnovers	9.53					
2012	Fewest Personal Fouls	13.82					
2017	Free Throw %	80.0					
2018	Fewest Personal Fouls	13.06					
2019	Fewest Personal Fouls	13.80					
2020	Fewest Personal Fouls	12.4					
2020	Assist/Turnover	1.68					
2020	Fewest Total Fouls	394					

IN GAMES DECIDED BY ...

1 point	24-21 16-23
2 points	
3 points	28-26
4 points	23-16
5 points	21-18
6 points	22-15
7 points	28-21
8 points	22-16
9 points	18-8
10 points	23-12
11-15 points	83-80
16-20 points	49-23
21-30 points	66-14
31-40 points	42-1
41-50 points	14-1
50+points	1-0
Total	481-268

Team	Date	W/L	ND	Орр	OTs
at Georgetown	2/9/02	W	116	111	4
at Boston College	1/25/03	W	101	96	1
Georgetown	2/1/03	W	93	92	2
at Pittsburgh	1/4/06	L	97	100	2
Georgetown	1/24/06	L	82	85	2
at Louisville	2/4/06	L	86	89	1
at Connecticut	2/21/06	L	74	75	1
at Michigan	3/20/06	L	84	87	2
Providence	1/31/08	W	81	74	1
at Louisville	1/12/09	L	73	87	1
at Louisville	2/17/10	L	89	91	2
at Marquette	3/6/10	W	63	60	1
vs. Georgia	11/25/10	W	89	83	2
Louisville	2/9/11	W	89	79	1
vs. Louisville	3/11/11	L	77	83	1
at Louisville	1/7/12	W	67	65	2
at Villanova	2/18/12	W	74	70	1
vs. USF	3/8/12	W	57	53	1
vs. Saint Joseph's	11/16/12	L	70	79	1
at DePaul	2/2/13	W	79	71	1
Louisville	2/9/13	W	104	101	5
DePaul	2/13/13	W	82	78	1
Canisius	12/29/13	W	87	81	1
Boston College	2/1/14	W	76	73	1
Clemson	2/11/14	W	68	64	2
Pittsburgh	3/1/14	L	81	85	1
Michigan State	12/3/14	W	79	78	1
Georgia Tech	1/3/15	W	83	76	2
at NC State	1/25/15	W	81	78	1
vs. Butler	3/21/15	W	67	64	1
vs. Duke	3/10/16	W	84	79	1
at Pittsburgh	12/31/16	W	78	77	1
vs. Indiana	12/16/17	L	77	80	1
Louisville	1/16/18	L	78	82	2
Toledo	1/21/19	W	64	62	1
at Virginia	2/11/20	L	49	50	1
at Georgia Tech	1/8/22	W	72	68	1
Boston College	2/16/22	W	99	95	1
vs. Rutgers	3/16/22	W	89	87	2
Georgia Tech	1/10/23	W	73	72	1
Total		26-13	.667		

IN OVERTIME

MIKE BREY YEAR-BY-YEAR AT NOTRE DAME - QF - Quarterfinals | SF - Semifinals | F - Finalist | C - Champion

Year	Conference	Overall	Home	Away	Neutral	Conference	Ranked Teams	As Ranked Team	Conf. Finish	Conference Tournament	Post Season
2000-01	Big East	20-10	12-4	6-4	2-2	11-5	4-2	16-10	1st - West	0-1 - QF	NCAA: 1-1 - 2nd Round
2001-02	Big East	22-11	9-4	8-4	5-3	10-6	3-6	0-0	2nd - West	1-1 - SF	NCAA: 1-1 - 2nd Round
2002-03	Big East	24-10	14-2	4-5	6-3	10-6	5-6	16-9	t-3rd - West	0-1 - QF	NCAA: 2-1 - Sweet 16
2003-04	Big East	19-13	11-7	6-5	2-1	9-7	2-7	2-2	7th	1-1 - QF	NIT: 2-1 - QF
2004-05	Big East	17-12	13-5	4-6	0-1	9-7	2-5	3-1	6th	0-1	NIT: 0-1
2005-06	Big East	16-14	12-5	4-7	0-2	6-10	1-7	0-0	t-11th	0-1	NIT: 1-1 - 2nd Round
2006-07	Big East	24-8	18-0	3-5	3-3	11-5	3-2	15-7	4th	1-1 - SF	NCAA: 0-1
2007-08	Big East	25-8	17-0	5-4	3-4	14-4	2-6	10-4	t-2nd	0-1 - QF	NCAA: 1-1 - 2nd Round
2008-09	Big East	21-15	15-3	3-8	3-4	8-10	3-9	12-8	t-9th	1-1 - QF	NIT: 3-1 - SF
2009-10	Big East	23-12	17-3	3-6	3-3	10-8	4-4	2-1	t-7th	2-1 - SF	NCAA: 0-1
2010-11	Big East	27-7	17-0	5-4	5-3	14-4	8-3	19-6	2nd	1-1 - SF	NCAA: 1-1 - 2nd Round
2011-12	Big East	22-12	16-1	5-5	1-6	13-5	5-5	5-3	3rd	1-1 - SF	NCAA: 0-1
2012-13	Big East	25-10	17-2	4-5	4-3	11-7	5-4	19-10	t-5th	2-1 - SF	NCAA: 0-1
2013-14	ACC	15-17	13-6	1-9	1-2	6-12	1-5	2-1	t-11th	0-1	_
2014-15	ACC	32-6	17-2	7-2	8-2	14-4	8-3	24-5	3rd	3-0 - C	NCAA: 3-1 - Elite Eight
2015-16	ACC	24-12	14-2	5-5	5-5	11-7	4-6	6-5	4th	1-1 - SF	NCAA: 3-1 - Elite Eight
2016-17	ACC	26-10	16-2	5-4	5-4	12-6	4-11	18-10	t-2nd	2-1 - F	NCAA: 1-1 - 2nd Round
2017-18	ACC	21-15	11-6	5-7	5-2	8-10	1-6	8-5	10th	2-1 - QF	NIT: 1-1 - 2nd Round
2018-19	ACC	14-19	11-8	1-9	2-2	3-15	0-9	0-0	15th	1-1 - 2nd Round	-
2019-20	ACC	20-12	15-4	4-7	1-1	10-10	0-2	0-0	7th	1-0	N/A
2020-21	ACC	11-15	6-5	4-8	1-2	7-11	1-7	0-0	11th	1-1	-
2021-22	ACC	24-11	14-1	7-5	3-5	15-5	1-2	0-0	2nd	0-1 - QF	NCAA: 2-1 - Second Round
2022-23	ACC	9-9	9-3	0-4	0-2	1-6	1-1				
Totals		481-268 (.643)	314-75 (.805)	99-126 (.440)	68-66 (.508)	ACC: 87-86 (.503)	70-113 (.383)	177-87 (.661)		ACC: 11-7 (.611)	NCAA: 15-13 (.536)

NOTRE DAME MEN'S BASKETBALL COACHING HISTORY

Coach	Wins	Losses	Ties	%	Games	NCAA App	NCAA Ws	Seasons	Seasons Coached
MIKE BREY	481	268	0	.643	749	13	15	23	2000-01 — current
Digger Phelps	393	197	0	.666	590	14	15	20	1971-72 — 1990-91
George E. Keogan	332	100	1	.767	433	0	0	20	1923-24 — 1942-43
John Jordan	199	131	0	.603	330	6	8	13	1951-52 — 1963-64
John Dee	116	80	0	.592	196	4	2	7	1964-65 — 1970-71
John MacLeod	106	124	0	.461	230	0	0	8	1991-92 —1998-99
Moose Krause	87	48	0	.644	135	0	0	6	1943-44, 1946-47 — 1950-51
Bertram Maris	78	20	0	.780	98	0	0	5	1907-08 1911-12
Jesse Harper	46	30	0	.605	76	0	0	6	1913-14 — 1918-19

NCAA ACTIVE COACHING WINS AT CURRENT DIVISION I SCHOOL

as of Oct. 31, 2022

	Wins	Coach	School
1.	997	Jim Boeheim	Syracuse
2.	662	Greg Kampe	Oakland
3.	662	Tom Izzo	Michigan State
4.	654	Mark Few	Gonzaga
5.	545	Bill Self	Kansas
6.	472	MIKE BREY	Notre Dame

NCAA DIVISION I ACTIVE COACHING WINS

as of Oct. 31, 2022

	Wins	Coach	School
1.	997	Jim Boeheim	Syracuse
2.	914	Bob Huggins	Akron, Cincinnati, Kansas State, West Virginia
3.	814	Cliff Ellis	Coastal Carolina, Clemson, Auburn, South Alabama
4.	766	John Calipari	Kentucky, Massachusetts, Memphis
5.	752	Bill Self	Illinois (78), Kansas, Oral Roberts (55), Tulsa (74)
6.	749	Rick Barnes	Clemson, George Mason, Providence, Tennessee , Texas
7.	708	Dana Altman	Creighton, Kansas State, Marshall, Oregon
8.	693	Kelvin Sampson	Houston, Indiana, Oklahoma, Washington State, Montana Tech
9.	691	Jim Larranaga	American International, Bowling Green, George Mason, Miami (FL)
10.	683	Rick Pitino	Hawaii (2), Boston U (91), Providence (42), Kentucky (209), Louisville (293), Iona
11.	662	Tom Izzo	Michigan State
	662	Greg Kampe	Oakland
13.	654	Mark Few	Gonzaga
14.	634	Steve Alford	Manchester, Iowa, Missouri State, New Mexico, UCLA, Nevada
15.	626	Bruce Pearl	Southern Indiana, Milwaukee, Tennessee, Auburn
16.	595	Leonard Hamilton	Florida State, Miami (FL), Oklahoma State
17.	571	MIKE BREY	Delaware, Notre Dame

NCAA DIVISION I ACTIVE GAMES COACHED

as of Jan. 8, 2023

	Games	Coach	School
1.	1440	Jim Boeheim	Syracuse
2.	1372	Cliff Ellis	Coastal Carolina
3.	1330	Bob Huggins	West Virginia
4.	1186	Jim Larranaga	Miami (FL)
5.	1185	Greg Kampe	Oakland
6.	1164	Rick Barnes	Tennessee
7.	1094	Dana Altman	Oregon
8.	1063	Leonard Hamilton	Florida State
9.	1056	Kelvin Sampson	Houston
10.	1022	John Calipari	Kentucky
11.	1007	Bill Self	Kansas
12.	990	Steve Alford	Nevada
13.	982	Rick Pitino	lona
14.	993	Ron Cottrell	Houston Baptist
15.	954	Jeff Jones	Old Dominion
16.	948	Tom Izzo	Michigan State
17.	921	Bill Herrion	New Hampshire
18.	908	Herb Sendek	Santa Clara
19.	904	Greg McDermott	Creighton
20.	898	MIKE BREY	Notre Dame



JJ STARLING

6-4 // FRESHMAN // GUARD

BALDWINSVILLE, NY

LA LUMIERE

2022-23 UPDATE

- Played in all 18 games, with 17 starts, averaging 31.6 minutes for the Irish.
- He's the first McDonald's All-American at Notre Dame since Demetrius Jackson arrived in 2013. In addition, he was the first McDonald's All-American to start right away for Notre Dame since Torin Francis in 2002.
- Ranked 18th by ESPN and was the highest ranked ND recruit since at least 2007 (when ESPN recruiting database began). That spot wwas previously held by Demetrius Jackson, who was ranked No. 24 in 2013.
- T-2nd in the team in scoring with his 12.2 ppg. That number ranks 3rd amongst ACC freshmen, with the top two spots belonging to Duke's Kyle Filipowski and Syracuse's Judah Mintz. They are the only 3 ACC freshmen in double figures.
- · Amongst's all Power-Five freshmen, JJ's ppg ranks 12th.
- If season ended today, JJ's 12.2 ppg would rank 8th all-time at ND for a freshmen.
- He's been one of ND's most consistent and reliable scorers since Dec. 7, recording double figures in 8 of the last 10 games.
- With 5 minutes left vs Georgia Tech on Jan. 10, Starling scored 6 of the team's final 11 points to help force overtime and the eventual win. Starling finished with 16 points.
- Scored all 11 of his points in the 2nd half vs. Jacksonville on Jan. 27. Also grabbed a season high 8 rebounds.
- "JJ is getting better," Brey said. "And more comfortable, in a good rhythm. He's improved defensively. He's moving the ball and playing. I'm excited about where he's at. He has just been really good. When he can square his shoulders and we get some cutters and we move and he can turn a corner, we don't have anybody like that. He's the guy."
- Did what he could in Florida State matchup on Dec. 21 recording his 2nd 20-point performance of the season. Starling went on a 6-0 run to end the game to pull the Irish within one and give them an opportunity to win the game with 6 seconds left.
- $\bullet \ Helped \ bring \ home \ the \ Michigan \ State \ win \ on \ Nov. \ 30, scoring \ 9 \ of \ his \ 14 \ points \ in \ the \ 2nd \ half.$
- Took over the Bowling Green game on Nov. 22 pouring in 23 points on a near-perfect 10-for-11 shooting night. He joins Torin Francis (10-11 vs Arizona on 3/27/2003) as the only other freshman in ND history to make at least 10 field goals while only missing one from the floor.
- 17-point breakout performance vs Youngstown State on Nov. 13. Starling went clutch mode, making back-to-back treys under the two-minute mark to help clinch the win.

SEASON BESTS

Blk:

Stl:

Min:

23 (vs Bowling Green, 11/22/22) Rehs: 8 (vs Jacksonville, 12/27/22) 10 (vs Bowling Green, 11/22/22) FGM: FGA: 14, 3x (last at BC, 1/3/23) 3, 2x (last at BC, 1/3/23) 3FGM: 3FGA: 7 (vs Michigan St, 11/30/22) FTM: 6 (vs Boston, 12/7/22) FTA: 6 (vs Boston, 12/7/22) Ast:

6 (vs Boston, 12/7/22) 6 (vs Boston, 12/7/22) 3, 4x (last vs Georgia Tech, 1/10/23) 2, 2x (last vs Marquette, 12/11/22) 3 (vs Bowling Green, 11/22/22) 38 (vs Georgia Tech, 1/10/23)

CAREER BESTS

23 (vs Bowling Green, 11/22/22) Pts: Rehs: 8 (vs Jacksonville, 12/27/22) 10 (vs Bowling Green, 11/22/22) FGM: 14, 3x (last at BC, 1/3/23) 3, 2x (last at BC, 1/3/23) FGA. 3FGM: 3FGA: 7 (vs Michigan St, 11/30/22) 2, 4x (last vs Michigan St, 11/30/22) FTM: FTA: 4 (vs Bowling Green, 11/22/22) 3, 4x (last vs Georgia Tech, 1/10/23) Ast: Blk: 2, 2x (last vs Marquette, 12/11/22) Stl: 3 (vs Bowling Green, 11/22/22) 38 (vs Georgia Tech, 1/10/23)

SEASON		CAREER
13	Double-Figure Scoring	13
2	20+ Points	2

Date	Opponent	GS	MIN	FG-A	3P-A	FT-A	RB	PF	Α	TO	ST	BL	PT:
1/10	Radford	*	32	3-7	2-4	1-2	1-2-3	2	0	3	0	0	9
1/13	Youngstown St	*	37	6-13	3-4	2-3	1-3-4	2	1	2	0	0	17
11/16	Southern Indiana	*	34	4-12	0-4	2-2	0-5-5	2	1	1	1	0	10
11/18	Lipscomb	*	30	5-11	1-3	0-0	0-1-1	2	0	1	1	0	11
1/22	Bowling Green	*	33	10-11	1-1	2-4	0-6-6	2	3	2	3	1	23
11/25	vs St Bonaventure	*	33	3-13	0-3	1-3	0-1-1	2	0	1	1	1	7
1/30	Michigan St	*	32	6-14	0-7	2-3	1-3-4	1	2	0	1	2	14
12/3	Syracuse	*	28	3-9	1-6	0-0	0-1-1	1	1	0	1	0	7
2/7	Boston	*	35	4-11	1-3	6-6	0-0-0	2	2	0	0	0	15
2/11	Marquette	*	33	4-12	2-3	2-4	2-2-4	1	1	2	0	2	12
2/18	vs Georgia	*	36	6-14	2-5	0-0	0-3-3	2	1	4	2	0	14
2/21	@ Florida St	*	32	7-11	2-3	4-4	0-3-3	0	0	2	2	0	20
2/27	Jacksonville	*	30	5-12	1-3	0-1	3-5-8	2	3	3	0	0	11
2/30	Miami	*	20	1-6	0-0	0-0	0-0-0	2	1	1	0	1	2
/3	@ BC	*	29	6-14	3-6	1-4	0-3-3	2	2	0	1	0	16
/7	@ UNC	*	30	4-10	1-4	1-3	1-2-3	1	3	2	2	0	10
/10	Georgia Tech		38	6-12	2-4	2-3	1-2-3	4	3	4	1	0	16
/14	@ Syracuse	*	27	3-10	0-3	0-0	0-0-0	4	2	0	0	0	6
1/17	Florida St												
1/21	BC												
/24	@ NC St												
/28	Louisville												
2/4	Wake Forest												
2/8	@ GT												
2/11	VT												
2/14	@ Duke												
2/18	@ Virginia												
2/22	UNC												
2/25	@ Wake Forest												
3/1	Pitt @ Clemson												
3/4													

STARLING'S OVERALL CAREER STATISTICS

SEASON TEAM	GP-GS	MIN/AVG	FG-FGA	FG%	3FG-3FG	3FG%	FT-FTA	FT%	OFF	DEF	тот	AVG	PF-FO	Α	то	BLK S	STL	PTS	AVG
2022-23 ND	18-17	569/31.6	86-202	.426	22-66	.333	26-42	.619	10	42	52	2.9	34-0	26	28	7	16	220	12.2
TOTAL	18-17	569/31.6	86-202	.426	22-66	.333	26-42	.619	10	42	52	2.9	34-0	26	28	7	16	220	12.2



VEN-ALLEN LUBIN

6-8 // FRESHMAN // FORWARD

ORLANDO, FL

ORLANDO CHRISTIAN PREP

SEASON BESTS

JLKJU	N DEJIJ	CAULL	עוכוט א
Pts:	12 (vs Bowling Green, 11/22/22)	Pts:	12 (vs Bowling Green, 11/22/22)
Rebs:	13 (vs St Bonaventure, 11/25/22)	Rebs:	13 (vs St Bonaventure, 11/25/22)
FGM:	6 (vs Bowling Green, 11/22/22)	FGM:	6 (vs Bowling Green, 11/22/22)
FGA:	9 (vs Bowling Green, 11/22/22)	FGA:	9 (vs Bowling Green, 11/22/22)
3FGM:	1 (vs Youngstown St, 11/13/22)	3FGM:	1 (vs Youngstown St, 11/13/22)
3FGA:	2, 2x (last vs Lipscomb, 11/18/22)	3FGA:	2, 2x (last vs Lipscomb, 11/18/22)
FTM:	3 (vs Boston, 12/7/22)	FTM:	3 (vs Boston, 12/7/22)
FTA:	4 (vs Boston, 12/7/22)	FTA:	4 (vs Boston, 12/7/22)
Ast:	2 (vs Bowling Green, 11/22/22)	Ast:	2 (vs Bowling Green, 11/22/22)
Blk:	3 (vs Boston, 12/7/22)	Blk:	3 (vs Boston, 12/7/22)
Stl:	2 (vs St Bonaventure, 11/25/22)	Stl:	2 (vs St Bonaventure, 11/25/22)
Min:	24 2v (last vs St Ronaventure 11/25/22)	Min·	24 2x (last vs St Ronaventure 11/25/22)

CADEED RECTS

<u>SEASON</u>		CAREER
3	Double-Figure Scoring	3
1	Double-Double	1

<u>Date</u>	Opponent	GS	MIN	FG-A	3P-A	FT-A	RB	PF	A	TO	ST	BL	P
11/10	Radford		16	3-4	0-1	0-0	1-1-2	2	1	1	0	1	-
11/13	Youngstown St		24	4-4	1-1	0-0	2-2-4	1	1	3	0	2	
11/16	Southern Indiana		23	2-4	0-2	2-2	1-3-4	2	1	3	0	1	
11/18	Lipscomb		13	0-3	0-2	0-0	0-3-3	0	0	1	0	0	
11/22	Bowling Green		16	6-9	0-1	0-0	1-3-4	0	2	0	0	0	1
11/25	vs St Bonaventure		24	5-6	0-0	0-0	3-10-13	2	0	1	2	1	1
11/30	Michigan St		15	2-5	0-0	0-1	1-3-4	2	1	1	0	0	
12/3	Syracuse		18	4-6	0-0	2-3	4-4-8	0	1	0	0	0	1
12/7	Boston		18	3-4	0-0	3-4	1-4-5	3	0	0	1	3	
12/11	Marquette		16	2-3	0-0	0-0	2-2-4	4	0	0	1	1	
12/18	vs Georgia		18	1-5	0-1	0-0	2-2-4	2	0	0	0	2	ż
12/21	@ Florida St		17	3-6	0-0	0-0	4-2-6	0	1	1	0	0	-
12/27	Jacksonville		16	1-4	0-0	0-0	0-3-3	1	1	0	1	1	
12/30	Miami		19	2-4	0-0	1-2	2-0-2	2	0	2	1	2	
1/3	@ BC		1	0-0	0-0	1-2	1-0-1	1	0	0	0	0	
1/7	@ UNC		DNP										
1/10	Georgia Tech		DNP										
1/14	@ Syracuse		12	2-3	0-0	1-2	1-2-3	2	0	1	0	0	
1/17	Florida St												
1/21	BC												
1/24	@ NC St												
1/28	Louisville												
2/4	Wake Forest												
2/8	@ GT												
2/11	VT												
2/14	@ Duke												
2/18	@ Virginia												
2/22	UNC												
2/25	@ Wake Forest												
3/1	Pitt												
3/4	@ Clemson												

2022-23 UPDATE

- Played in 16 games, averaging 16.6 minutes off the bench.
- Suffered a left ankle sprain at Boston College on Jan. 3 and missed the next 2 games. Returned at Syracuse on Jan. 14.
- Averaging 5.7 points and 4.4 rebounds latter ranks 3rd on the team.
- ND's lone offensive rebound option team best 1.6 per game.
- Shooting 62.9 percent from two and knocking down 57.1 percent from the floor overall, which leads the team. That would rank 8th all-time for a ND freshman if the season ended today. Top spot is Harold Swanagan's .645 in 98-99.
- If you look at the stat Points+Rebounds+Assists per 40 minutes Lubin's numbers would be comparable to Laszewski's and rank 2nd on team -- 25.6 to Nate's 26.0.
- Was subbed in for his defense with under a minute left in the Boston U game and it paid off, earning a pivotal block and rebound, then converting a free throw on the other end. He finished with nine points, 5 rebounds and a career best 3 blocks.
- First career double-double on Nov. 25 vs St. Bonaventure, posting 10 points and 13 rebounds.
- First double-digit performance against Bowling Green on Nov. 22. Lubin had 10 points at the half and finished with a career high of 12 on 6-of-9 shooting. Also dished out a career high 2 assists.
- Flashed his athletic prowess in game two vs Youngstown St on Nov. 13. Whether it was running down a Penguin player to record a big block, draining his first career three, or simply going 4-for-4 from the field

Prep:

Rivals $4 \, \text{Star} - 63 \, \text{rd}$ overall, 8th power forward // $24/7 \, 4 \, \text{Star} - 114 \, \text{th}$ overall, 22nd power forward, 18th state // ESPN $4 \, \text{star} - 75 \, \text{th}$ overall, 12th power forward, 14th state

Invited to the Pangos All-American and National Basketball Players Association Top 100 Camp in the summer of 2021

Helped lead Orlando Christian Prep to the 2020 Class 2A State Championship and was a first-team all-state selection by SourceHoops.com/Florida Association of Basketball Coaches

Ranked by Florida Hoops Report as the 10th-rated prospect in the state $\,$

The Rise League Most Valuable Player as a member of the Southeast Elite Grassroots Academy AAU team, coached by Anthony Ricks

Coached by Treig Burke at Orlando Christian Academy

Father, Lubenique and Mother, Carmee Francois, emigrated from Haiti to the United States when they were 17 years old

LUBIN'S OVERALL CAREER STATISTICS

SEASON TEAM	GP-GS MIN/AVG	FG-FGA FG%	3FG-3FGA 3FG%	FT-FTA FT%	OFF DEF TOT AVG	PF-FO A TO BLK STL PTS A	VG
2022-23 ND	16-0 266/16.6	40-70 .571	1-8 .125	10-16 .625	26 44 70 4.4	24-0 9 14 14 6 91	5.7
TOTAL	16-0 266/16.6	40-70 .571	1-8 .125	10-16 .625	26 44 70 4.4	24-0 9 14 14 6 91 !	5.7



TREY WERTZ

6-5 // GRADUATE // GUARD

CHARLOTTE, NC

PROVIDENCE DAY / SANTA CLARA

2022-23 UPDATE

- Played all 18 games, with 17 starts, averaging 33.6 minutes.
- Averaging 9.8 ppg and a team best 3.4 apg.
- His 2.10 assist-to-turnover ratio ranks 8th in the ACC.
- 12-of-23 from three in the last 5 games aka 52.2 percent.
- Tied his season high in made threes with four and grabbed a season best 7 rebounds at Syracuse on Jan. 14, totaling 12 points.
- Only made 2 buckets against Georgia Tech on Jan. 10 but they were the 2 most clutch of the game. Wertz hit a three in the corner which tied the game at 65-all with 53 seconds left and sent the game to overtime. Then in OT, he hit a go-ahead three with 55 seconds left.
- With that said that means Trey's last 6 made buckets have all been three-pointers. Going further back, 9 of Trey's last 10 made buckets have been threes.
- Led the team in scoring vs Miami on Dec. 30 with 15 points went 3-of-5 from three.
- Tied his career high of 3 steals vs Georgia on Dec. 18.
- $\bullet \, \text{Got back in double figures against Boston U on Dec. 7. In fact, he recorded a stretch in the 2nd half in which} \\$ he made 12 of the team's next 16 points, recording three three-pointers in that stretch.
- Season high 7 assists, plus 8 points, in Michigan St win on Nov. 30.
- Recorded 3 straight games in double figures for the first time of his Irish career. It marked the 5th time over his collegiate career.
- Season high 20 points against Southern Indiana (11/16), including 12 in the 2nd half. It marked his 2nd highest scoring output in an Irish uniform, second to his 27 vs Purdeu back on Dec. 19, 2020.
- Wertz helped power the offense in the season-opening win over Radford. He had 10 points at the half and finished with 18. In fact, Wertz connected on three treys in a row from 8:22-6:51 in the second half.

SEASON BESTS

Stl:

20 (vs Southern Indiana, 11/16/22) Pts: Pts: 7 (at Syracuse, 1/14/23) 7 (vs Radford, 11/10/22) Rehs: Rehs: FGM: FGM: 12, 2x (last vs Boston, 12/7/22) FGA: FGA. 4, 2x (last at Syracuse, 1/14/23) 3FGM: 3FGM: 3FGA: 9, 2x (last vs Syracuse, 12/3/22) 3FGA: FTM: 5 (vs Southern Indiana, 11/16/22) FTM: FTA: 6 (vs Southern Indiana, 11/16/22) FTA: Ast: 7 (vs Michigan St, 11/30/22) 1, 3x (last vs Georgia Tech, 1/10/23) Blk:

3 (vs Georgia, 12/18/22)

39 (vs Lipscomb, 11/18/22)

Ast: 10, 2x Blk:

CAREER BESTS

1, 12x (last vs Georgia Tech, 1/10/23) Stl: 3, 6x (last vs Georgia, 12/18/22) 39 (vs Lipscomb, 11/18/22)

33 (vs Jackson State, 11/29/18)

11 (vs Miss. Valley, 12/20/19)

6 (vs Miss. Valley, 12/20/19)

11 (vs Jackson St, 11/29/18)

<u>SEASON</u>		CAREER
7	Double-Figure Scoring	53
1	20+ Point Games	8
0	30+ Point Games	1

<u>Date</u>	Opponent	GS	MIN	FG-A	3P-A	FT-A	RB	PF	Α	TO	ST	BL	PTS
1/10	Radford	*	36	7-9	4-5	0-0	0-3-3	2	4	2	2	0	18
1/13	Youngstown St	*	31	6-9	1-4	2-2	0-3-3	2	3	2	2	0	15
1/16	Southern Indiana	*	36	6-12	3-9	5-6	0-2-2	2	3	0	1	0	20
1/18	Lipscomb	*	39	3-9	2-7	0-1	1-1-2	2	4	2	1	0	8
1/22	Bowling Green	*	36	2-8	1-5	0-0	0-3-3	2	6	1	2	0	5
1/25	vs St Bonaventure	*	36	1-9	0-4	3-4	0-2-2	2	6	1	1	0	5
1/30	Michigan St	*	38	2-6	2-4	2-2	0-4-4	2	7	3	0	0	8
2/3	Syracuse	*	30	2-9	2-9	0-0	1-2-3	2	1	4	1	0	6
2/7	Boston	*	36	6-12	3-6	1-1	0-2-2	2	4	0	1	0	16
2/11	Marquette	*	30	2-6	2-5	1-2	0-3-3	2	3	2	0	0	7
2/18	vs Georgia	*	28	2-5	1-3	1-1	0-2-2	2	1	3	3	0	6
2/21	@ Florida St	*	30	4-9	1-2	1-2	0-2-2	2	4	2	0	0	10
2/27	Jacksonville	*	28	3-7	0-3	0-0	0-3-3	0	2	0	2	1	6
2/30	Miami	*	32	6-9	3-5	0-0	0-3-3	4	2	5	0	0	15
/3	@ BC	*	35	2-9	2-5	0-0	0-1-1	3	2	0	0	1	6
/7	@ UNC		29	2-6	1-3	2-2	1-2-3	1	2	1	0	0	7
/10	Georgia Tech	*	37	2-7	2-4	0-2	0-4-4	3	3	0	1	1	6
/14	@ Syracuse	*	38	4-9	4-8	0-0	1-6-7	1	4	1	0	0	12
/17	Florida St												
/21	BC												
/24	@ NC St												
/28	Louisville												
/4	Wake Forest												
/8	@ GT												
/11	VT												
/14	@ Duke												
/18	@ Virginia												
/22	UNC												
/25	@ Wake Forest												
/1	Pitt												
/4	@ Clemson												

WERTZ'S OVERALL CAREER STATISTICS

						**********			0 11 11 1											
SEASON	TEAM	GP-GS	MIN/AVG	FG-FGA	FG%	3FG-3FGA	3FG%	FT-FTA	FT%	OFF	DEF	TOT	AVG	PF-FO	Α	TO	BLK	STL	PTS	AVG
2018-19	SCU	31-29	1012/32.7	134-301	.445	39-123	.317	72-95	.758	12	79	91	2.9	93-6	146	118	3	28	379	12.2
2019-20	SCU	31-29	883/28.5	131-268	.489	50-125	.400	56-74	.757	12	95	107	3.5	85-0	122	78	4	28	368	11.9
2020-21	ND	21-14	553/26.3	59-146	.404	33-77	.429	23-28	.821	4	52	56	2.7	37-0	49	36	2	8	174	8.3
2021-22	ND	34-0	641/18.8	47-122	.385	26-66	.394	17-21	.810	2	58	60	1.8	47-1	69	33	0	13	137	4.0
2022-23	ND	18-17	605/33.6	62-150	.413	34-91	.374	18-25	.720	4	48	52	2.9	36-0	61	29	3	17	176	9.8
TOTAL FO	OR ND	73-31	1798/24.6	168-418	.402	93-234	.397	58-74	.784	10	158	168	2.3	120-1	179	98	5	38	487	6.7
TOTA	AL	135-89	3694/27.4	433-987	.439	182-482	.378	186-243	.765	34	332	366	2.7	298-7	447	294	12	94	1234	9.1



ALEX WADE

4

6-0 // SOPHOMORE // GUARD

SAN DIEGO, CA

CATHEDRAL CATHOLIC

2022-23	UPDA	TE
---------	-------------	----

• Played in the final minute of the Southern Indiana win (11/16). Registered his first collegiate point via the free-throw line.

HIGH SCHOOL:

- The 2021 Western League Player of the Year, competing in a truncated senior season due to the COVID-19 pandemic. Previous winners of the award include Norman Powell, Bookie Ellis and Chibuzo Agbo.
- Finished his career as the all-time leader in assists in Cathedral Catholic history and top-five all-time in San Diego County, eventually scoring over 1,000 points in his career.
- Helped lead Central Catholic to a 68-59 victory over St. Augustine to claim the team's third consecutive Western League Championship (2019, 2020, 2021).
- Scored 12 points with 15 assists in his final game for Cathedral Catholic.
- Also hit a game-winning free-throw line jumper to defeat Mission Hills 56-54 on April 20, 2021.
- Served as a four-year varsity captain and started all four seasons at Cathedral Catholic.
- Played for Dream Vision on the AAU circuit, helping the team claim an AAU Division 1 National Championship.
- Also helped Dream Vision finish in the top gold division at the 17-under Adidas Gauntlet.
- A member of the San Diego Select, which captured the 2016 AAU Division I National Championship.

SEASOI	N BESTS	CAREE	R BESTS
Pts:	1 (vs Southern Indiana, 11/16/22)	Pts:	1 (vs Southern Indiana, 11/16/22)
Rebs:		Rebs:	
FGM:		FGM:	
FGA:		FGA:	
3FGM:		3FGM:	
3FGA:		3FGA:	
FTM:	1 (vs Southern Indiana, 11/16/22)	FTM:	1 (vs Southern Indiana, 11/16/22)
FTA:	3 (vs Southern Indiana, 11/16/22)	FTA:	3 (vs Southern Indiana, 11/16/22)
Ast:		Ast:	
Blk:		Blk:	
Stl:		Stl:	
Min.		Min.	

<u>SEASON</u>		CAREER
0	Double-Figure Scoring	0

11/13 N 11/16 S 11/18 I 11/22 E 11/25 N 11/30 I 12/3 S 12/7 E 12/11 I 12/18 N 12/21 @	Radford Youngstown St Southern Indiana Lipscomb Bowling Green vs St Bonaventure Michigan St Syracuse Boston Marquette vs Georgia	DNP DNP 1 DNP DNP DNP DNP DNP DNP	0-0	0-0	1-3	0-0-0	0	0	1	0	0	1
11/16 S 11/18 I 11/22 E 11/25 V 11/30 I 12/3 S 12/7 E 12/11 I 12/18 V 12/21 @	Southern Indiana Lipscomb Bowling Green vs St Bonaventure Michigan St Syracuse Boston Marquette	DNP DNP DNP DNP DNP DNP	0-0	0-0	1-3	0-0-0	0	0	1	0	0	1
11/18 I 11/22 I 11/25 V 11/30 I 12/3 S 12/7 I 12/11 I 12/18 V 12/21 (Lipscomb Bowling Green vs St Bonaventure Michigan St Syracuse Boston Marquette	DNP DNP DNP DNP DNP	0-0	0-0	1-3	0-0-0	U	U	1	U	U	1
11/22 E 11/25 v 11/30 I 12/3 S 12/7 E 12/11 I 12/18 v 12/21 (Bowling Green vs St Bonaventure Michigan St Syracuse Boston Marquette	DNP DNP DNP DNP										
11/25 v 11/30 l 12/3 S 12/7 l 12/11 l 12/18 v 12/21 (vs St Bonaventure Michigan St Syracuse Boston Marquette	DNP DNP DNP										
11/30	Michigan St Syracuse Boston Marquette	DNP DNP										
12/3 S 12/7 E 12/11 / 12/18 v 12/21 (Syracuse Boston Marquette	DNP										
12/7 E 12/11 I 12/18 v 12/21 (, Boston Marquette											
12/11 / 12/18 v 12/21 (Marquette											
12/18 v 12/21 (DNP										
12/21 (DNP										
	@ Florida St	DNP										
	Jacksonville	2	0-1	0-0	0-0	0-0-0	0	0	0	0	0	0
12/30 I	Miami	DNP	٠.				•	•	٠	•	•	•
	@ BC	DNP										
	@ UNC	DNP										
	Georgia Tech	DNP										
	@ Syracuse	DNP										
	Florida St											
1/21 E	ВС											
1/24 (@ NC St											
1/28 l	Louisville											
2/4 \	Wake Forest											
2/8 (@ GT											
2/11 \	VT											
2/14 (@ Duke											
2/18 (@ Virginia											
2/22 l	UNC											
2/25 (@ Wake Forest											
3/1 F	Pitt											
3/4 (@ Clemson											

WADE'S OVERALL CAREER STATISTICS

				Field G	ioals	3-Poii	nt	F-Thr	ows	R	ebo	unds	5						Scoring
SEASON	TEAM	GP-GS	MIN/AVG	FG-FGA	FG%	3FG-3FGA	3FG%	FT-FTA	FT%	OFF [)EF	тот	AVG	PF-FO	Α	то	BLK	STL	PTS AVG
2022-23	ND	3-0	3/1.2	0-1	.000	0-0	.000	1-3	.333	0	0	0	0.0	0-0	0	1	0	0	1 0.3
TOT	AL	3-0	3/1.2	0-1	.000	0-0	.000	1-3	.333	0	0	0	0.0	0-0	0	1	0	0	1 0.3



CORMAC RYAN

6-5 // GRADUATE // GUARD

NEW YORK, NY

MILTON ACADEMY / STANFORD

SEASON BESTS CAREER BESTS

8 (vs Southern Indiana, 11/16/22)

40, 2x (last vs Georgia Tech, 1/10/23)

Ast:

VT 2/11

2/14

2/18

2/22 UNC

2/25

3/1 3/4 @ Duke

@ Virginia

@ Clemson

@ Wake Forest

23 (vs Michigan St, 11/30/22) Pts: 29 (vs Alabama, 3/18/22) 9 (vs Miami, 12/30/22) Rebs: 10 (vs Georgia Tech, 2/26/22) FGM:

8 (vs Michigan St, 11/30/22) FGM: 10, 2x 13 (at Florida St, 12/21/22)

3FGM: 6 (vs Michigan St, 11/30/22) 3FGM: 7 (vs Alabama, 3/18/22) 3FGA: 8, 2x (last vs Miami, 12/30/22) 3FGA: FTM: 7 (vs Southern Indiana, 11/16/22) FTM: 8 (vs Virginia Tech, 3/10/22)

5 (vs Miami, 12/30/22) Ast: 2, 2x (last at Syracuse, 1/14/23) 3 (vs Western Michigan, 12/20/21) 4 (vs Boston, 12/7/22) 4 (vs Boston, 12/7/22) Stl:

SEASON **CAREER**

..... Double-Figure Scoring....... .. 20+ Point Games ..

		20	22-23	GAM	E-BY-	GAME	STATI	STIC	S				
Date	Opponent	GS	MIN	FG-A	3P-A	FT-A	RB	PF	Α	ТО	ST	BL	PTS
11/10	Radford	*	38	4-9	0-5	2-2	3-3-6	3	2	3	1	0	10
11/13	Youngstown St	*	30	3-7	1-3	6-6	1-2-3	3	2	1	2	0	13
1/16	Southern Indiana	*	29	2-7	2-3	7-8	0-5-5	3	3	2	0	0	13
1/18	Lipscomb	*	38	3-9	1-5	0-0	2-1-3	1	4	1	3	1	7
1/22	Bowling Green	*	39	3-9	0-4	2-2	0-6-6	2	1	0	0	1	8
1/25	vs St Bonaventure	*	34	4-8	1-3	0-0	1-3-4	3	0	3	0	0	9
1/30	Michigan St	*	40	8-11	6-7	1-2	0-3-3	3	0	2	0	0	23
2/3	Syracuse	*	35	5-11	4-8	0-0	0-3-3	0	3	2	1	1	14
2/7	Boston	*	31	6-7	4-4	5-6	2-3-5	4	3	1	4	1	21
2/11	Marquette	*	26	2-5	1-4	2-2	0-3-3	3	2	1	0	0	7
2/18	vs Georgia	*	33	5-9	3-5	2-3	1-5-6	1	4	2	1	0	15
2/21	@ Florida St	*	38	6-13	3-6	2-3	0-6-6	1	2	1	0	0	17
2/27	Jacksonville	*	32	2-9	1-6	1-1	0-0-0	2	1	1	1	0	6
2/30	Miami	*	35	2-10	2-8	2-2	0-9-9	2	5	1	0	1	8
/3	@ BC	*	34	5-11	1-6	0-0	2-3-5	0	0	1	1	0	11
/7	@ UNC	*	28	3-12	2-5	0-0	1-5-6	2	2	2	1	1	8
/10	Georgia Tech	*	40	5-12	1-4	0-0	1-1-2	1	3	1	2	2	11
/14	@ Syracuse	*	26	1-6	1-5	0-0	0-2-2	4	3	0	1	2	3
/17	Florida St												
/21	BC												
/24	@ NC St												
/28	Louisville												
/4	Wake Forest												
2/8	@ GT												

2022-23 UPDATE

- 2022-23 Team Captain, 3x Team Captain
- Two-Time ACC Academic Honor Roll
- Started all 18 games, averaging 33.7 minutes.
- Averaging a career best 11.3 ppg.
- Ryan is 225 points away from 1,000 in his ND career. Overall in his career he's 16 points away from 1,000.
- Vocal leader of the team -- Down 7 with 2:30 to play against Georgia Tech on Jan. 10, Ryan led the huddle with the team that inspired the comeback. "C-Mac's huddle," said Brey. "Coach didn't need to say anything. The guys react to him. He was unbelievable. Cormac wants it so bad. He's invested so much."

"Cormac kind of lit a fire under us and I think that certainly helped," Goodwin said. "He just kind of got into us. It happens. That's what a veteran leader should do. I think we responded well and I think we responded how we should have."

- Has made a three in 13 straight games and has made one in all but two games this season.
- Shooting a career best 86.5 perecent from the free-throw line.
- Shots weren't falling against Miami on Dec. 30, but got it done in other areas with season highs in rebounds (9) and assists (5).
- Led the team in scoring with 21 points in the win over Boston U on Dec. 7 converted 5 critical free throws with under three min remaining.
- Scoremac unleased on Michigan St (Nov. 30) Had one of the best halves of basketball you could ask for - going 5-for-5 from deep, 7-for-8 overall, to score 20 of the team's 42 halftime points. Ryan finished 6-for-6 from deep to tally a season high 23 points.
- Scored 10 points in the 79-76 season-opening win over Radford and delivered on the game-winning basket. Down one with 9.5 seconds on the clock, Ryan drove the lane and converted.
- Since joining the starting lineup back on Feb. 9, 2022, Ryan has averaged 12.1 ppg (363 points over 30 games - extending into/counting this season's games)

RYAN'S OVERALL CAREER STATISTICS

																					9
SI	EASON	TEAM	GP-GS	MIN/AVG	FG-FGA	FG%	3FG-3FGA	3FG%	FT-FTA	FT%	OFF	DEF	TOT	AVG	PF-FO	A	TO	BLK	STL	PTS	AVG
2	018-19	Stan	24-17	685/28.5	66-198	.333	49-155	.316	28-38	.737	8	75	83	3.5	60-0	45	38	4	24	209	8.7
2	020-21	ND	25-16	737/29.5	84-217	.387	43-125	.344	37-45	.822	22	89	111	4.4	47-0	63	42	9	26	248	9.9
2	021-22	ND	35-22	1048/30.0	108-238	.454	57-140	.407	50-62	.806	24	143	167	4.8	68-0	65	38	7	31	323	9.2
2	022-23	ND	18-18	607/33.7	69-165	.418	34-91	.374	32-37	.865	14	63	77	4.3	38-0	40	25	10	18	204	11.3
T	OTAL F	OR ND	78-56	2392/30.7	261-620	.421	134-356	.376	119-144	.826	60	295	355	4.6	153-0	168	105	26	75	775	9.9
	TOT	AL	102-73	3076/30.2	327-818	.400	183-511	.358	147-182	.808	68	370	438	4.3	213-0	213	143	30	99	984	9.6



MARCUS HAMMOND

6-4 // GRADUATE // GUARD

QUEENS, NY

CARDOZO / NIAGARA

2022-23 UPDATE

- Was poised to be the starting PG but sprained his MCL during preseason. Made his Irish debut for the ACC opener on Dec. 3 vs Syracuse. Was able to remove the knee brace for Dec. 18 game vs Georgia.
- Played in 11 games, with 2 starts, averaging 20.5 minutes.
- 64 points over the last 6 games, averaging 10.7 ppg.
- He is shooting better from three (.450) than overall from the field (.437).
- Connected on multiple threes in 5 of the last 6 games. He's 14-for-30 during that stretch.
- Hammond knocked down a season best 4 threes to register a season high 18 points at Syracuse on Jan. 14.
 He led the team in scoring and even flashed his fast-break prowess with a couple great drives in the 2nd half.
- •The Hammond breakout game was Dec. 27 vs Jacksonville when he poured in a team best 15 points in the win. He shot 6-of-11 from the field and 3-of-7 from deep. "That was Marcus Hammond," said Coach Brey. "He's a scorer. He's really gifted. I think he was thinking too much. He's really gifted. Man, he's played a lot of basketball and I'm thrilled for him. He deserved that."
- Scored 10 of his 12 points in the 2nd half vs Miami, which included a four-point play which made it a one-possession game with 12 min remaining.
- Tallied 6 points and 3 assists in his debut vs Syracuse, which included what could have been the game-winning go-ahead and-one basket with less than 30 seconds left.
- Brey on Hammond "Marcus brings an elite and balanced skill set to our back court. He can handle it, shoot it and defend and knows how to play the game. Marcus will fit in perfectly with what we have coming back on the perimeter next season as we push for an ACC title and a deep run in the NCAA tournament."

Career Honors

Three-time All-Metro Atlantic Athletic Conference selection (two-time First Team selection)

At Niagara Last Season

2021-22 (Senior)

Eighth player in NU history to earn all-conference honors three or more times. Was a First-Team selection in 2021-22.

Led the Purple Eagles in scoring, averaging 18.1 ppg — also ranked second in the MAAC

Scored in double figures in his 29 games played and scored 20 or more points in 12 games

Scored a season high 28 points twice - versus Canisius on Jan. 13 and Siena on March 3 $\,$

SEASON BESTS

1, 4x (last at UNC, 1/7/23)

28 (vs Miami, 12/30/22)

Stl:

18 (at Syracuse, 1/14/23) 36 (at Quinnipiac, 1/10/20) Pts: Pts: 12 (vs Monmouth, 2/16/20) 14 (at Quinnipiac, 1/10/20) Rehs: 4 (vs Marquette, 12/11/22) Rehs: 6, 2x (last at Syracuse, 1/14/23) FGM: FGA: 11 (vs Jacksonville, 12/27/22) FGA: 22, 2x 3FGM: 4 (at Syracuse, 1/14/23) 3FGM: 5, 2x 7, 2x (last at Syracuse, 1/14/23) 3FGA: 3FGA: 11.2x FTM: 2, 2x (last at Syracuse, 1/14/23) FTM: 9, 2x FTA: 4 (at UNC, 1/7/23) FTA: Ast: 3, 5x (last at Syracuse, 1/14/23) Ast: 8, 2x Blk: 1, 4x (last vs Georgia Tech, 1/10/23) Blk: 1, 18x

CAREER BESTS

<u>SEASON</u>		CAREER
3	Double-Figure Scoring	70
	20-Point Games	
0		1
0	Double-Figure Rebounding	
0	Double-Doubles	4

Stl:

Min: 40

Date	Opponent	GS	MIN	FG-A	3P-A	FT-A	RB	PF	Α	TO	ST	BL	PT
11/10	Radford		DNP										
11/13	Youngstown St		DNP										
11/16	Southern Indiana		DNP										
11/18	Lipscomb		DNP										
11/22	Bowling Green		DNP										
11/25	vs St Bonaventure		DNP										
11/30	Michigan St		DNP										
12/3	Syracuse		19	2-6	1-4	1-1	0-2-2	1	3	0	0	1	6
12/7	Boston		16	1-4	0-0	0-0	0-1-1	0	1	2	1	0	2
12/11	Marquette		24	3-5	2-3	0-0	1-3-4	2	3	1	0	0	8
12/18	vs Georgia		14	1-3	0-0	0-0	0-2-2	2	0	3	0	1	2
12/21	@ Florida St		12	2-5	1-3	0-0	0-1-1	1	1	1	0	0	5
12/27	Jacksonville		24	6-11	3-7	0-1	0-3-3	1	3	0	1	1	1.5
12/30	Miami		28	4-8	2-5	2-2	1-1-2	1	0	2	0	0	1.
1/3	@ BC		22	2-5	1-2	0-0	1-2-3	3	1	1	1	0	5
1/7	@ UNC	*	25	2-8	2-4	1-4	0-0-0	1	3	1	1	0	7
1/10	Georgia Tech	*	20	2-6	2-5	1-1	0-0-0	1	0	2	0	1	7
1/14	@ Syracuse		23	6-10	4-7	2-2	0-1-1	2	3	0	0	0	18
1/17	Florida St												
1/21	BC												
1/24	@ NC St												
1/28	Louisville												
2/4	Wake Forest												
2/8	@ GT												
2/11	VT												
2/14	@ Duke												
2/18	@ Virginia												
2/22	UNC												
2/25	@ Wake Forest												
3/1	Pitt												
3/4	@ Clemson												

HAMMOND'S OVERALL CAREER STATISTICS

SEASON	TEAM	GP-GS	MIN/AVG	FG-FGA	FG%	3FG-3FGA	3FG%	FT-FTA	FT%	OFF	DEF	TOT	AVG	PF-FO	Α	то	BLK	STL	PTS	AVG
2018-19	Niag	32-4	623/19.5	59-123	.480	36-69	.522	32-38	.842	15	50	65	2.0	42-1	43	25	4	13	186	5.8
2019-20	Niag	32-32	992/31.0	166-377	.440	74-174	.425	53-66	.803	15	132	147	4.6	48-0	92	49	4	33	459	14.3
2020-21	Niag	20-20	692/34.6	83-247	.336	35-120	.292	52-68	.765	10	106	116	5.8	38-0	60	36	0	21	253	12.7
2021-22	Niag	29-29	988/34.1	174-405	.430	68-184	.370	108-130	.831	21	116	137	4.7	58-1	84	64	8	24	524	18.1
2022-23	ND	11-2	226/20.5	31-71	.437	18-40	.450	7-11	.636	3	16	19	1.7	15-0	18	13	4	4	87	7.9
TOTAL F	OR ND	11-2	226/20.5	31-71	.437	18-40	.450	7-11	.636	3	16	19	1.7	15-0	18	13	4	4	87	7.9
TOT	AL	124-87	3521/28.4	513-1223	.419	231-587	.394	252-313	.805	64	420	484	3.9	201-2	297	187	20	95	1509	12.2



2022-23 UPDATE

TONY 12

6-7 // JUNIOR // GUARD

MIAMI, FL

GULLIVER PREP

SEASOI	N BESTS	CAREER	RBESTS
Pts:		Pts:	6 (vs UNC, 3/10/21)
Rebs:		Rebs:	3 (vs UNC, 3/10/21)
FGM:		FGM:	
FGA:		FGA:	
3FGM:		3FGM:	2 (vs UNC, 3/10/21)
3FGA:		3FGA:	
FTM:		FTM:	3 (vs Pitt, 3/5/22)
FTA:		FTA:	
Ast:		Ast:	
Blk:		Blk:	1 (vs UNC, 3/10/21)
Stl:		Stl:	1 (vs Virginia Tech, 1/27/21)
Min:	2, 2x (last at UNC, 1/7/23)	Min:	15 (vs Oĥio St, 12/8/20)

SEASON		CAREER
0	Double-Figure Scoring	0

2022-23 GAME-BY-GAME STATISTICS Date Opponent GS MIN FG-A 3P-A FT-A RB PF A TO ST BL PTS 11/10 Radford 11/13 Youngstown St DNP Southern Indiana DNP 11/16 11/18 DNP Lipscomb Bowling Green DNP 11/22 11/25 vs St Bonaventure DNP DNP 11/30 Michigan St DNP 12/3 Svracuse DNP 12/7 Boston DNP 12/11 Marguette DNP 12/18 vs Georgia 12/21 @ Florida St DNP 12/27 Jacksonville 2 0-0 DNP 12/30 Miami 1/3 @ BC DNP

1/3 @ BC DNP
1/7 @ UNC 2 0-0 0-0 0-0 0-0 0 0 0 0
1/10 Georgia Tech DNP
1/14 @ Syracuse DNP

1/14 @ Syracuse DNP 1/17 Florida St 1/21 BC 1/24 @ NC St

2/8 @ GT 2/11 VT 2/14 @ Duke 2/18 @ Virginia

Louisville

Wake Forest

1/28

2/4

2/22 UNC
 2/25 @ Wake Forest
 3/1 Pitt
 3/4 @ Clemson

• Suffered an ankle injury and missed the first couple weeks of the season. Returned to full practices before the Marquette game.

• Saw his first action of the season in the final 2 minutes of the Jacksonville win on Dec. 27.

2021-22

Played six games averaging 2.7 minutes off the bench

Connected on a career high three free-throws against Pittsburgh on March 5

Also tallied three points via a trey in the Duke matchup on Jan. 31.

2020-21

Gave the Irish a spark off the bench against No. 20/19 Virginia Tech, getting a put-back score, grabbing two rebounds and getting his first career steal in 11 minutes of action.

After a focused effort in practice leading up to his first game back in his hometown of Miami, earned a start against the Hurricanes (1/24/21), playing the first 4:03 of the game and grabbing a rebound.

Played a key role off of Notre Dame's limited bench in the 2020 home opener with Detroit Mercy (12/6/20), connecting on his first two career field goals, a three pointer in the first half and a baseline jumper in the second half

HIGH SCHOOL

The No. 198 ranked prospect by 247Sports in the class of 2020.

Played for head coach Gary DeCesare at Gulliver Prep.

Averaged 20.6 points and 7.2 rebounds per game as a senior at Gulliver Prep and finished his career with 1,966 points and over 500 rebounds.

Helped lead Gulliver Prep to three Class 4A District 16 championships.

Competed for Game Elite on the AAU circuit.

Earned a nomination for the McDonald's All-America game during his senior season.

SANDERS JR OVERALL CAREER STATISTICS

CEACON		CD CC	B4181/83/6		E-00/	250 2504	3500/	FT FTA	E-TO/	0.55	DEE	TOT 41/0	DE E0		DI 12	CT.	DTC AVC
SEASON	IEAM	GP-GS	MIN/AVG	FG-FGA	FG%	3FG-3FGA	3FG%	FI-FIA	FI%	OFF	DEF	IOI AVG	PF-FO	AIC	BLK	SIL	PISAVG
2020-21	ND	15-1	80/5.3	6-16	.375	3-6	.500	0-0	.000	5	4	9 0.6	9-0	0 7	1	1	15 1.0
2021-22	ND	6-0	16/2.7	1-3	.333	1-3	.333	3-4	.750	0	1	1 0.2	0-0	0 0	0	0	6 1.0
2022-23	ND	2-0	2/1.1	0-0	.000	0-0	.000	0-0	.000	0	0	0.0	0-0	0 1	0	0	0.0
TOTA	\L	23-1	98/4.3	7-19	.368	4-9	.444	3-4	.750	5	5	10 0.4	9-0	0 8	1	1	21 0.9



DOM CAMPBELL 13

6-9 // FRESHMAN // FORWARD

SCARBOROUGH, ME

PHILLIPS EXETER ACADEMY

SEASOI	N BESTS	CAREE	R BESTS
Pts:	3 (at UNC, 1/7/23)	Pts:	3 (at UNC, 1/7/23)
Rebs:	3 (vs Georgia Tech, 1/10/23)	Rebs:	3 (vs Georgia Tech, 1/10/23)
FGM:	1 (at UNC, 1/7/23)	FGM:	1 (at UNC, 1/7/23)
FGA:	3, 2x (last vs Georgia Tech, 1/10/23)	FGA:	3, 2x (last vs Georgia Tech, 1/10/23)
3FGM:		3FGM:	
3FGA:		3FGA:	
FTM:	1, 2x (last at UNC, 1/7/23)	FTM:	1, 2x (last at UNC, 1/7/23)
FTA:	2, 2x (last at UNC, 1/7/23)	FTA:	2, 2x (last at UNC, 1/7/23)
Ast:	1 (vs Southern Indiana, 11/16/22)	Ast:	1 (vs Southern Indiana, 11/16/22)
Blk:	1 (vs Marquette, 12/11/22)	Blk:	1 (vs Marquette, 12/11/22)
Stl:		Stl:	
Min:	7 (at UNC, 1/7/23)	Min:	7 (at UNC, 1/7/23)

SEASON		CAREER
0	Double-Figure Scoring	0
0	Double-Figure Rebounding	0

Date	Opponent	GS	MIN	FG-A	3P-A	FT-A	RB	PF	Α	TO	ST	BL	PT
11/10	Radford		DNP										
11/13	Youngstown St		DNP										
11/16	Southern Indiana		3	0-0	0-0	0-0	0-0-0	0	1	0	0	0	0
11/18	Lipscomb		DNP										
11/22	Bowling Green		1	0-0	0-0	1-2	0-0-0	0	0	0	0	0	1
11/25	vs St Bonaventure		DNP										
11/30	Michigan St		DNP										
12/3	Syracuse		DNP										
12/7	Boston		DNP										
12/11	Marquette		1	0-0	0-0	0-0	0-1-1	0	0	0	0	1	0
12/18	vs Georgia		3	0-1	0-0	0-0	0-0-0	1	0	0	0	0	0
12/21	@ Florida St		DNP										
12/27	Jacksonville		2	0-0	0-0	0-0	0-2-2	0	0	0	0	0	0
12/30	Miami		4	0-0	0-0	0-0	1-0-1	2	0	0	0	0	0
1/3	@ BC		DNP										
1/7	@ UNC		7	1-3	0-0	1-2	1-1-2	5	0	0	0	0	3
1/10	Georgia Tech		4	0-3	0-0	0-0	2-1-3	0	0	0	0	0	0
1/14	@ Syracuse		DNP										
1/17	Florida St												
1/21	BC												
1/24	@ NC St												
1/28	Louisville												
2/4	Wake Forest												
2/8	@ GT												
2/11	VT												
2/14	@ Duke												
2/18	@ Virginia												
2/22	UNC												
2/25	@ Wake Forest												
3/1	Pitt												
3/4	@ Clemson												

2022-23 UPDATE:

- Played in 8 games, averaging 3.1 minutes off the bench.
- Saw his first minutes against Southern Indiana on Nov. 16, dishing out his first collegiate assist.
- Scored his first collegiate point against Bowling Green on Nov. 22.
- Was able to grab 2 boards in just 2 minutes of play vs Jacksonville on Dec. 27.
- Inserted in the 2nd half at North Carolina (Jan. 7) and gave the Irish a physical presence they had been lacking. Recorded 3 points and 2 rebounds before fouling out.
- A game later vs Georgia Tech on Jan. 10, Campbell grabbed a season high 3 boards.

Prep

Rivals 4 Star – 96th overall, 11th power forward

24/7 4 star - 120th overall, 17th power forward, 2nd state

Played three years at The Wynflete School in Portland, Maine, before enrolling at Phillips Exeter Academy in New Hampshire to repeat his junior year. Phillips Exeter did not compete in 2020-21 due to the coronavirus pandemic

Garnered accolades on the AAU circuit in the summer of 2021 as a member of the Middlesex Magic, earning second team honors on The Circuit awards by averaging 17.3 points and 9.0 rebounds during the event

Middlesex Magic, coached by Michael Crotty, also featured former Irish captain and NBA Champion Pat Connaughton and current senior guard Cormac Ryan

The third player from Maine to sign with the Irish under Mike Brey (Chris Markwood, Tom Knight)

CAMPBELL'S OVERALL CAREER STATISTICS

SEASON TEAM	GP-GS	MIN/AVG	FG-FGA	FG%	3FG-3FGA	3FG%	FT-FTA	FT%	OFF I	DEF	TOT /	AVG	PF-FO	Α	то	BLK	STL	PTS AVG
2022-23 ND	8-0	24/3.1	1-7	.143	0-0	.000	2-4	.500	4	5	9	1.1	8-1	1	0	1	0	4 0.5
TOTAL	8-0	24/3.1	1-7	.143	0-0	.000	2-4	.500	4	5	9	1.1	8-1	1	0	1	0	4 0.5



NATE LASZEWSKI

6-10 // GRADUATE // FORWARD

JUPITER, FL

NORTHFIELD MOUNT HERMAN

SEASON BESTS

28 (vs Radford, 11/10/22) 12 (vs Radford, 11/10/22) 7, 4x (last at UNC, 1/7/23) Pts: Rehs: FGM: 15 (vs Marquette, 12/11/22) FGA: 3FGM: 4, 2x (last vs Georgia, 12/18/22)

3FGA: 7, 2x (last vs Georgia, 12/18/22) FTM: 12 (vs Radford, 11/10/22) FTA: 15 (vs Radford, 11/10/22) Ast: 3, 5x (last at Syracuse, 1/14/23)

2, 3x (last at Florida St, 12/21/22) Stl: 2 (vs Georgia Tech, 1/10/23) 42 (vs Georgia Tech, 1/10/23)

CAREER BESTS

28, 2x (last vs Radford, 11/10/22) Pts: 16 (vs High Point, 11/16/21) 9 (at UNC, 1/2/21) Rehs: FGM:

FGA: 3FGM: 7 (at UNC, 1/2/21)

12 (vs Radford, 11/10/22) FTM: FTA: 15 (vs Radford, 11/10/22) Ast: 3, 8x (last at Syracuse, 1/14/23)

Blk: Stl: 3, 3x Min:

3FGA:

	CAREER
Double-Figure Scoring	65
Double-Figure Rebounding	15
Double-Doubles	13
20-Point Games	10

111/10 Radford * 39 7-11 2-5 12-15 0-12-12 3 3 0 0 11/13 Youngstown St * 38 5-8 1-1 3-3 1-9-10 2 0 2 0 11/16 Southern Indiana * 34 6-10 2-4 4-5 0-10-10 3 1 1 0 11/12 Bowling Green * 38 6-10 2-4 4-5 0-10-10 3 1 1 0 11/25 vs St Bonaventure * 36 6-10 4-6 6-6 0-3-3 0 3 1 0 11/25 vs St Bonaventure * 37 3-7 0-3 5-6 2-6-8 3 0 3 1 0 11/30 Michigan St * 39 4-9 1-4 0-0 1-7-8 2 2 0 1-12/3 12/7 Boston * 26 4-5 0-1 1-1 0-9-9 2 2 2 0 12/18 ws Georgia * 34 7-10 4-7 2-2 0-4-4 3 2 1 12/21	ogo	nent	GS	MIN	FG-A	3P-A	FT-A	RB	PF	Α	ТО	ST	BL	PTS
11/16			*	39	7-11	2-5	12-15	0-12-12	3	3	0	0	0	28
11/18 Lipscomb * 40 5-11 2-5 4-4 2-7-9 0 2 1 1 1 1 1 1 1 1 1 1 1 1 1 1 1 1 1 1	ıngs	stown St	*	38	5-8	1-1	3-3	1-9-10	2	0	2	0	1	14
11/22 Bowling Green * 38 6-10 4-6 6-6 0-3-3 0 3 1 1 1 1 1 1 1 1 1 1 1 1 1 1 1 1 1	ıthe	rn Indiana	*	34	6-10	2-4	4-5	0-10-10	3	1	1	0	2	18
11/12 Sowning deet 36 36 4-6 36 37	scon	nb	*	40	5-11	2-5	4-4	2-7-9	0	2	1	0	2	16
11/20 Michigan St * 39 4-9 1-4 0-0 1-7-8 2 2 0 12/3 Syracuse * 34 1-6 0-2 0-0 1-6-7 1 3 2 12/7 Boston * 26 4-5 0-1 1-1 0-9-9 2 2 2 2 0 12/11 Marquette * 33 7-15 3-7 3-4 3-4-7 1 0 0 0 12/18 vs Georgia * 34 7-10 4-7 2-2 0-4-4 3 2 1 12/21 Georgia * 34 7-10 4-7 2-2 0-4-4 3 2 1 12/21 Georgia * 32 2-5 0-3 1-1 0-7-7 1 0 2 0 12/27 Jacksonville * 32 2-5 0-3 1-1 0-7-7 1 0 2 0 12/23 Miami * 32 3-8 2-5 1-1 2-7-9 2 1 1 0 11/3 Georgia Tech * 34 7-10 1-1 2-3 2-6-8 2 0 1 0 11/4 Georgia Tech * 42 4-8 1-4 5-6 0-7-7 3 1 2 2 11/4 Georgia Tech * 42 4-8 1-4 5-6 0-7-7 3 1 2 2 11/4 Georgia Tech * 42 4-8 1-4 5-6 0-7-7 3 1 2 2 11/4 Georgia Tech * 36 5-8 3-5 1-1 2-8-10 4 3 0 0 11/24 Georgia Tech * 42 4-8 1-4 5-6 0-7-7 3 1 2 2 11/24 Georgia Tech * 42 4-8 1-4 5-6 0-7-7 3 1 2 2 11/24 Georgia Tech * 42 4-8 1-4 5-6 0-7-7 3 1 2 2 11/24 Georgia Tech * 42 4-8 1-4 5-6 0-7-7 3 1 2 2 11/24 Georgia Tech * 42 4-8 1-4 5-6 0-7-7 3 1 2 2 11/24 Georgia Tech * 36 5-8 3-5 1-1 2-8-10 4 3 0 0 0 11/24 Georgia Tech * 36 5-8 3-5 1-1 2-8-10 4 3 0 0 0 11/24 Georgia Tech * 36 5-8 3-5 1-1 2-8-10 4 3 0 0 0 11/24 Georgia Tech * 36 5-8 3-5 1-1 2-8-10 4 3 0 0 0 11/24 Georgia Tech * 36 3-5 3	vlin	g Green	*	38	6-10	4-6	6-6	0-3-3	0	3	1	0	0	22
12/13 Syracuse * 34 1-6 0-2 0-0 1-6-7 1 3 2 2 1 12/17 Boston * 26 4-5 0-1 1-1 0-9-9 2 2 2 2 0 12/18 Ws Georgia * 34 7-10 4-7 2-2 0-4-4 3 2 1 12/18 Ws Georgia * 34 7-10 4-7 2-2 0-4-4 3 2 1 12/21 @ Florida St * 34 5-7 2-4 0-0 0-6-6 4 2 0 0 12/27 Jacksonville * 32 2-5 0-3 1-1 0-7-7 1 0 2 0 12/30 Miami * 32 3-8 2-5 1-1 2-7-9 2 1 1 0 12/30 Miami * 32 3-8 2-5 1-1 2-7-9 2 1 1 0 12/30 Miami * 32 3-8 2-5 1-1 2-7-9 2 1 1 0 12/30 Miami * 32 3-8 2-5 1-1 2-7-9 2 1 1 0 12/30 Miami * 32 3-8 2-5 1-1 2-7-9 2 1 1 0 12/30 Miami * 32 3-8 2-5 1-1 2-7-9 2 1 1 0 12/30 Miami * 32 3-8 2-5 1-1 2-7-9 2 1 1 0 12/30 Miami * 32 3-8 2-5 1-1 2-7-9 2 1 1 0 12/30 Miami * 32 3-8 2-5 1-1 2-7-9 2 1 1 0 12/30 Miami * 32 3-8 2-5 1-1 2-7-9 2 1 1 0 12/30 Miami * 32 3-8 2-5 1-1 2-7-9 2 1 1 0 12/30 Miami * 32 3-8 2-5 1-1 2-7-9 2 1 1 0 12/30 Miami * 32 3-8 2-5 1-1 2-7-9 2 1 1 0 12/30 Miami * 32 3-8 2-5 1-1 2-7-9 2 1 1 0 12/30 Miami * 32 3-8 2-5 1-1 2-7-9 2 1 1 0 12/30 Miami * 32 3-8 2-5 1-1 2-7-9 2 1 1 0 12/30 Miami * 32 3-8 2-5 1-1 2-7-9 2 1 1 0 12/30 Miami * 32 3-8 2-5 1-1 2-7-9 2 1 1 0 12/30 Miami * 32 3-8 2-5 1-1 2-7-9 2 1 1 0 12/30 Miami * 32 3-8 2-5 1-1 2-7-9 2 1 1 0 12/30 Miami * 32 3-8 2-5 1-1 2-7-9 2 1 1 0 12/30 Miami * 32 3-8 2-5 1-1 2-7-9 2 1 1 0 12/30 Miami * 32 3-8 2-5 1-1 2-7-9 2 1 1 0 12/30 Miami * 32 3-8 2-5 1-1 2-7-9 2 1 1 0 12/30 Miami * 32 3-8 3-5 3-1 2-7-9 2 3	it Bo	onaventure	*	37	3-7	0-3	5-6	2-6-8	3	0	3	0	0	11
12/7 Systatus	higa	an St	*	39	4-9	1-4	0-0	1-7-8	2	2	0	1	0	9
12/11 Marquette	acus	se	*	34	1-6	0-2	0-0	1-6-7	1	3	2	1	1	2
12/11 Marquette 33 7-13 3-7 3-4 3-4 3-4 1 1 1 1 1 1 1 1 1	ton		*	26	4-5	0-1	1-1	0-9-9	2	2	2	0	0	9
12/10 43 45 47 47 47 47 47 47 47	rque	ette	*	33	7-15	3-7	3-4	3-4-7	1	0	0	0	0	20
12/27	ieor	rgia	*	34	7-10	4-7	2-2	0-4-4	3	2	1	1	1	20
12/2/10 Miami	lori	da St	*	34	5-7	2-4	0-0	0-6-6	4	2	0	0	2	12
1/3	kson	rville	*	32	2-5	0-3	1-1	0-7-7	1	0	2	0	1	5
1/7 @ UNC	ımi		*	32	3-8	2-5	1-1	2-7-9	2	1	1	0	0	9
1/10 Georgia Tech	3C		*	35	2-7	0-5	2-2	0-6-6	4	3	3	1	0	6
1714	JNC		*	34	7-10	1-1	2-3	2-6-8	2	0	1	0	0	17
1714	orgia	a Tech	*	42	4-8	1-4	5-6	0-7-7	3	1	2	2	1	14
1/21 BC 1/24 @ NC St 1/28 Louisville 2/4 Wake Forest 2/8 @ GT	yrac	cuse	*	36	5-8	3-5	1-1	2-8-10	4	3	0	0	1	14
1/24 @ NC St 1/28 Louisville 2/4 Wake Forest 2/8 @ GT	rida	St												
1/28														
2/4 Wake Forest 2/8 @ GT	IC St	t												
2/8 @ GT	iisvil	lle												
	ke F	orest												
2/11 VT	iΤ													
2/14 @ Duke)uke	2												
2/18 @ Virginia	/irgi	nia												
2/22 UNC														

2022-23 UPDATE

Career Honors

- 2022-23 Team Captain, 2x Team Captain
- ACC Player of the Week (Nov. 15, 2022)
- 2021-22 All-ACC Academic Team
- 2021 NABC District II All-District Team
- 2020-21 All-ACC Honorable Mention
- · Started all 18 games, averaging 35.3 minutes.
- Averaging a career best 13.7 ppg and a career high 7.8 rpg.
- Entered the year with six 20-point scoring games has 4 on the season.
- ACC individual rankings Laszewski ranks 7th in rebounds (7.8), 2nd in FT% (.867) and 3rd in defensive rebounds (6.9).
- In fact his 6.9 defensive rebounds per game rank 23rd in the country.
- Leads the team in effective FG% -- 62.6 percent.
- Got his 4th double-double and first since Nov. 16 with 14 points and 10 rebounds at Syracuse on Jan. 14.
- Laszewski was clutch in the 73-72 overtime win over Georgia Tech on Jan. 10. With 23 seconds left down one, he stepped up to the free-throw line and hit both to give the Irish the lead and eventual victory.
- Scored a team high 17 points on 7-of-10 shooting at UNC on Jan. 7. He now has 86 points (17.2 ppg) against the Tar Heels in his five last games against them.
- Recorded 3 straight double-doubles to start the year and was one rebound shy against Lipscomb for making it 4-for-4.
- ACC Player of the Week (Nov. 15) after averaging 21 points and 11 rebounds in back-to-back wins over Radford and Youngstown St. Lazewski recorded back-to-back double-doubles.
- Tied his career high of 28 points, powering the Irish to a season-opening victory over Radford. He scored the first nine points of the game. Also scored 10 of the team's last 15 points. Nate also achieved a double-double with 12 rebounds.

LASZEWSKI'S OVERALL CAREER STATISTICS

3/1

3/4

Pitt

@ Clemson

SEASON	TEAM	GP-GS	MIN/AVG	FG-FGA	FG%	3FG-3FGA	3FG%	FT-FTA	FT%	OFF	DEF	TOT	AVG	PF-FO	Α	то	BLK	STL	PTS	AVG
2018-19	ND	33-7	626/19.0	74-189	.392	44-130	.338	36-50	.720	45	83	128	3.9	55-0	7	18	12	7	228	6.9
2019-20	ND	32-1	670/21.0	80-195	.410	40-129	.310	38-52	.731	24	124	148	4.6	44-0	16	19	10	7	238	7.4
2020-21	ND	26-25	811/31.2	119-202	.589	36-83	.434	71-100	.710	33	157	190	7.3	54-1	21	29	15	14	345	13.3
2021-22	ND	34-25	985/29.0	109-212	.514	57-125	.456	40-47	.851	24	198	222	6.5	72-0	26	37	18	17	315	9.3
2022-23	ND	18-18	635/35.3	83-155	.535	28-72	.389	52-60	.867	16	124	140	7.8	40-0	28	22	12	6	246	13.7
TOT	AL	143-76	3726/26.1	465-953	.488	205-539	.380	237-309	.767	142	686	828	5.8	265-1	98	125	67	51	1372	9.6



J.R. 20

6-7 // SOPHOMORE // GUARD

SOUTH BEND, IN

ST. JOSEPH

SEASON BESTS	CAREER BESTS
Pts:	Pts: 4 (vs Georgia Tech, 2/26/22)
Rebs:	Rebs: 1 (vs Pitt, 3/5/22)
FGM:	FGM: 2 (vs Georgia Tech, 2/26/22)
FGA:	FGA:
3FGM:	3FGM: 1 (vs Pitt, 3/5/22)
3FGA:	3FGA:
FTM:	FTM:
FTA:	FTA:
Ast:	Ast:
Blk:	Blk: 1 (vs Duke, 1/31/22)
Stl:	Stl: 1, 3x
Min:	Min: 5, 2x

SEASON		CAREER
0	Double-Figure Scoring	0

2022-23 UPDATE

• Redshirting the 2022-23 season

2021-22

Played in seven games for the Irish, averaging 3.3 minutes off the bench.

Scored in four games, including a season high four points against Georgia Tech on Feb. 26.

Tallied his first collegiate three-pointer against Pittsburgh on March 5.

HIGH SCHOOL

2021 McDonald's All-America Game Nominee // 2021 Northern Indiana Conference Most Valuable Player // 2021 Associated Press Second Team All-State // 2021 Indiana All-Star Selection // 2020 IndyStar Third Team All-State // 2020 IndyStar Indiana Junior All-Star Team // 2020 Indiana Basketball Coaches Association/ Subway "Supreme 15" Underclass Team // 2020 Northern Indiana Conference First-Team

Finished his career as the all-time leading scorer in St. Joseph High School and St. Joseph County history with 1,996 points, surpassing former St. Joseph stand out Chris Quinn (1993) who went on to play at Evansville.

Ended up fifth in Indiana Mr. Basketball voting in 2021.

Averaged 28.3 points, 7.7 rebonds, 3.5 assists and 2.4 steals as a senior (2020-21), leading St. Joseph High School to its first Indiana 3A Regional Title since 1993.

Broke St. Joseph's single-season scoring record of 648 points that stood for 49 years.

An ESPN.com four-star prospect, ranked 81st nationally, 25th small forward, 22nd in the region and fifth in the state.

Played for Mike Adams and the Indiana Elite on the AAU circuit.

Played for Mark Johnson at St. Joseph High School.

Joins classmate Blake Wesley as the first Northern Indiana Conference players to sign to play at Notre Dame since Demetrius Jackson (Marian) and Austin Torres (Penn) in 2012.

First St. Joseph basketball player on the Notre Dame roster since Pete Miller, who joined the Irish in 1993 as a walk on and eventually earned a scholarship and served as team captain his senior season.

KONIECZNY'S OVERALL CAREER STATISTICS

SEASON TEAM	GP-GS	MIN/AVG	FG-FGA	FG%	3FG-3FGA	3FG%	FT-FTA	FT%	OFF	DEF	тот	AVG	PF-FO	A	ТΟ	BLK	STL	PTS	AVG
2021-22 ND	7-0	23/3.3	5-6	.833	1-1	1.000	0-0	.000	0	1	1	0.1	4-0	1	2	1	3	11	1.6
TOTAL	7-0	23/3.3	5-6	.833	1-1	1.000	0-0	.000	0	1	1	0.1	4-0	1	2	1	3	11	1.6



DANE GOODWIN

23

6-6 // GRADUATE // GUARD

UPPER ARLINGTON, OH

UPPER ARLINGTON

2022-23 UPDATE

Honors

- 2022-23 Team Captain, 2x Team Captain
- 2022 All-ACC Third Team
- 2022 NABC All-District 2 Second Team
- 2021-22 ACC Co-Player of the Week (12/27/21)
- Started all 18 games, averaging 36.2 minutes ranks 2nd in the ACC.
- Played in his 142nd game against North Carolina on Jan. 7 breaking the all-time program record previously held by Rex Pfleuger.
- Entered the year with 8 20+ point scoring performances. Has 2 on the season.
- Connecting on 42.9 percent from deep, averaging 1.5 makes per game.
- Goodwin has found his offensive rhythm with 6 straight games in double figures. He's amassed 86 points in the last 6 games, averaging 14.3 ppg. He is 35-of-69 (.507) from the field in that stretch and 9-of-24 from three.
- In 2023 (4 games), Goodwin is averaging 15.0 ppg,
- He's also been more active on the glass in 2023 grabbing 27 boards over the last 4 games.
- Season high 6 assists to go with his 15 points at Syracuse on Jan. 14.
- Team high 19 points and career best 12 rebounds in ACC win over Georgia Tech on Jan. 10. Goodwin connected on a big three in the overtime period.
- Despite battlling a sinus infection, Goodwin still managed to score a team best 16 points at Boston College on Jan. 3.
- Carried the Irish to a 66-65 victory over Lipscomb, hitting the go-ahead three and game-winner with 14 seconds left. Goodwin tied his career high in made three-pointers, converting 6-of-8 from deep. He finished with 24 points on 9-of-13 shooting.
- Led the Irish in scoring with a 20-point performance in the 88-81 win over Youngstown St on Nov. 13. It was the 9th 20-point scoring effort of his career.
- One of ND's best from the free-throw line if he can get there, converting 25-of-29 this season. A career best 86.2 percent from the line.

SEASON BESTS

Pts: 24 (vs Lipscomb, 11/18/22)
Rebs: 12 (vs Georgia Tech, 1/10/23)

FGM: 9, 2x (last vs Lipscomb, 11/18/22) FGA: 14 (vs Youngstown St, 11/13/22) 3FGM: 6 (vs Lipscomb, 11/18/22)

3FGA: 9 (at Syracuse, 1/14/23) FTM: 6, 2x (last vs Georgia Tech, 1/10/23) FTA: 7 (vs Georgia Tech, 1/10/23) Ast: 6 (at Syracuse, 1/14/23)

Blk: 2, 2x (last vs Boston, 12/7/22)
Stl: 2, 3x (last at Syracuse, 1/14/23)
Min: 42 (vs Georgia Tech, 1/10/23)

CAREER BESTS

Pts: 27, 2x Rebs: 12 (vs Georgia Tech, 1/10/23)

FGM: 10, 2x

FGM: 10,1 FGA:

3FGM: 6, 2x (last vs Lipscomb, 11/18/22)

3FGA: FTM: 11 (vs Bellarmine, 12/23/20) FTA:

6 (at Syracuse, 1/14/23) 2, 2x (last vs Boston, 12/7/22) 4 (at Georgia Tech, 1/22/19) 42, 2x (last vs Georgia Tech, 1/10/23)

12 Double-Figure Scoring	0.5
	85
1 Double-Figure Rebounding	5
1Double-Doubles	
2	10

Ast:

Stl:

Date	Opponent	GS	MIN	FG-A	3P-A	FT-A	RB	PF	Α	TO	ST	BL	PTS
11/10	Radford	*	39	1-8	0-2	6-6	1-4-5	3	1	1	0	0	8
11/13	Youngstown St	*	38	9-14	1-2	1-1	1-6-7	1	3	3	0	0	20
11/16	Southern Indiana	*	34	5-7	2-4	2-2	1-2-3	2	2	1	1	0	14
11/18	Lipscomb	*	40	9-13	6-8	0-0	0-5-5	1	1	1	0	0	24
11/22	Bowling Green	*	38	4-9	1-3	2-2	0-6-6	2	1	0	2	2	11
11/25	vs St Bonaventure	*	34	3-12	1-4	2-2	1-1-2	0	0	0	1	0	9
11/30	Michigan St	*	36	5-9	2-4	0-0	0-5-5	2	1	0	0	1	12
12/3	Syracuse	*	36	6-13	3-4	1-1	4-5-9	1	3	0	0	0	16
12/7	Boston	*	37	2-10	1-3	4-6	0-5-5	3	1	1	1	2	9
12/11	Marquette	*	37	3-8	0-2	0-0	0-2-2	3	4	2	0	0	6
12/18	vs Georgia	*	34	1-7	1-2	0-0	1-2-3	5	4	2	0	0	3
12/21	@ Florida St	*	37	1-4	0-1	0-0	0-3-3	1	2	0	0	0	2
12/27	Jacksonville	*	30	5-12	2-5	0-0	1-1-2	1	3	0	2	0	12
12/30	Miami	*	30	7-11	0-1	0-0	1-1-2	0	2	4	1	0	14
1/3	@ BC	*	35	6-12	3-5	1-2	2-4-6	2	2	0	1	0	16
1/7	@ UNC	*	37	5-10	0-1	0-0	0-7-7	3	1	0	0	0	10
1/10	Georgia Tech	*	42	6-11	1-3	6-7	2-10-12	2	2	3	1	1	19
1/14	@ Syracuse	*	39	6-13	3-9	0-0	1-1-2	2	6	1	2	0	15
1/17	Florida St												
1/21	BC												
1/24	@ NC St												
1/28	Louisville												
2/4	Wake Forest												
2/8	@ GT												
2/11	VT												
2/14	@ Duke												
2/18	@ Virginia												
2/22	UNC												
2/25	@ Wake Forest												
3/1	Pitt												
3/4	@ Clemson												

GOODWIN'S OVERALL CAREER STATISTICS

SEASON	TEAM	GP-GS	MIN/AVG	FG-FGA	FG%	3FG-3FGA	3FG%	FT-FTA	FT%	OFF	DEF	TOT	AVG	PF-FO	Α	TO	BLK	STL	PTS	AVG
2018-19	ND	33-9	813/24.6	70-186	.376	24-70	.343	47-61	.770	39	68	107	3.2	38-0	36	27	5	14	211	6.4
2019-20	ND	32-2	837/26.2	125-289	.433	52-138	.377	45-54	.833	27	96	123	3.8	37-0	42	26	5	13	347	10.8
2020-21	ND	26-19	867/33.4	110-255	.431	38-108	.352	50-58	.862	21	113	134	5.2	32-0	43	26	5	13	308	11.8
2021-22	ND	35-34	1170/33.4	177-351	.504	70-153	.458	51-62	.823	32	133	165	4.7	58-0	44	35	3	22	475	13.6
2022-23	ND	18-18	652/36.2	84-183	.459	27-63	.429	25-29	.862	16	70	86	4.8	34-1	39	19	6	12	220	12.2
TOTA	AL	144-82	4340/30.1	566-1264	.448	211-532	.397	218-264	.826	135	480	615	4.3	199-1	204	133	24	74	1561	10.8



2022-23 UPDATE

ROBBY CARMODY

SEASON BESTS

6-3 // GRADUATE // GUARD

MARS, PA

MARS AREA

Pts:		Pts:	13 (vs Robert Morris, 11/9/19)
Rebs:		Rebs:	4 (vs UIC, 11/6/18)
FGM:		FGM:	4 (vs Robert Morris, 11/9/19)
FGA:	1 (vs Southern Indiana, 11/16/22)	FGA:	
3FGM:		3FGM:	1 (vs Radford, 11/14/18)
3FGA:		3FGA:	
FTM:		FTM:	5, 2x
FTA:		FTA:	
Ast:		Ast:	2 (vs Howard, 11/12/19)
Blk:		Blk:	1 (vs Robert Morris, 11/9/19)
Stl:	1 (at UNC, 1/7/23)	Stl:	4 (at UNC, 11/6/19)
Min:	2 2x (last at IINC 1/7/23)	Min·	22 (vs Howard 11/12/19)

CAREER BESTS

<u>SEASON</u>		<u>CAREER</u>
0	Double-Figure Scoring	0

<u>SEASON</u>		CAREER
0	Double-Figure Scoring	0

Honors • 2020 ACC Academic Honor Roll • Played the final minute of the Southern Indiana win on Nov. 16. Then saw action in the final 2 minutes of both the Jacksonville win on Dec. 27 and the UNC game on Jan. 7.

Carmody has battled back from numerous injuries over his Irish career. Below is a timeline:

2018-19

An MRI conducted on December 14, 2018, revealed a partial labrum tear in his left shoulder that required

2019-20

Underwent successful surgery on Monday, December 9, 2019, on his left ACL

2020-21

Had a set back in his recovery from ACL surgery, suffering a broken knee cap in his surgically repaired knee in September. Underwent surgery to repair the fracture on September 23, 2020. Did not compete during the 2020-21 season.

2021-22

Made his first appearance in a game in over two years, checking in for the final six seconds of the victory over Pittsburgh (3/5/22). Continuing to rehab from his knee injuries, he still wasn't cleared for full basketball participation.

		202	22-23	GAM	E-BY-	GAME	STATI	STIC	S				
Date	Opponent	GS	MIN	FG-A	3P-A	FT-A	RB	PF	Α	TO	ST	BL	PTS
11/10	Radford		DNP										
11/13	Youngstown St		DNP										
11/16	Southern Indiana		1	0-1	0-0	0-0	0-0-0	0	0	0	0	0	0
11/18	Lipscomb		DNP										
11/22	Bowling Green		DNP										
11/25	vs St Bonaventure		DNP										
11/30	Michigan St		DNP										
12/3	Syracuse		DNP										
12/7	Boston		DNP										
12/11	Marquette		DNP										
12/18	vs Georgia		DNP										
12/21	@ Florida St		DNP										
12/27	Jacksonville		2	0-0	0-0	0-0	0-0-0	0	0	0	0	0	0
12/30	Miami		DNP										
1/3	@ BC		DNP						_	_		_	
1/7	@ UNC		2	0-0	0-0	0-0	0-0-0	0	0	0	1	0	0
1/10	Georgia Tech		DNP										
1/14	@ Syracuse		DNP										
1/17	Florida St												
1/21	BC												
1/24	@ NC St												
1/28	Louisville Wake Forest												
2/4 2/8	@ GT												
2/0	@ GT												
2/11	@ Duke												
2/14	@ Virginia												
2/10	UNC												
2/25	@ Wake Forest												
3/1	Pitt												
3/4	@ Clemson												
3/7	@ Cicinson												

CARMODY'S OVERALL CAREER STATISTICS

SEASON	TEAM	GP-GS	MIN/AVG	FG-FGA	FG%	3FG-3FGA	3FG%	FT-FTA	FT%	OFF	DEF	тот	AVG	PF-FO	Α	то	BLK	STL	PTS	AVG
2018-19	ND	9-2	89/9.9	11-34	.324	1-11	.091	10-13	.769	9	6	15	1.7	11-0	2	11	1	4	33	3.7
2019-20	ND	7-0	96/13.8	13-26	.500	0-6	.000	12-17	.706	2	9	11	1.6	14-0	4	6	1	6	38	5.4
2021-22	ND	1-0	0/0.1	0-0	.000	0-0	.000	0-0	.000	0	0	0	0.0	0-0	0	0	0	0	0	0.0
2022-23	ND	2-0	3/1.5	0-1	.000	0-0	.000	0-0	.000	0	0	0	0.0	0-0	0	0	0	0	0	0.0
TOTA	AL	19-2	189/9.9	24-61	.393	1-17	.059	22-30	.733	11	15	26	1.4	25-0	6	17	2	10	71	3.7



MATT ZONA

6-9 // JUNIOR // FORWARD

BLAUVELT, NY

BERGEN CATHOLIC

2022-23 UPDATE

- Played 9 games, averaging 3.2 minutes off the bench.
- Saw his first minutes of the 2022-23 season against Youngstown St on Nov. 13. Recorded an assist in two minutes of action.
- Recorded his first block and rebound of the season in three minutes of action vs Southern Indiana (11/16).
- In the final 2 minutes of the Jacksonville win on Dec. 27, Zona got an O-board and putback for 2 points.
- Scored in 3 straight games from Dec. 27-Jan. 7, going 3-for-4.

2021-22

Played in eight games, averaging 2.3 minutes off the bench.

Scored a season-high three points against Western Michigan on Dec. 20.

Also tallied points against Duke on Jan. 31 and Pittsburgh on March 5.

Reeled in a season-high four rebounds vs Georgia Tech on Feb. 26.

2020-21

Focused effort in practice leading up to the game at Miami (1/24/21) earned him his first career start, pulling down two rebounds in the game's first four minutes.

Scored his first career field goal in the second half against No. 22/20 Ohio State (12/8/20), putting back an offensive rebound.

Made his Notre Dame debut at No. 13/12 Michigan State (11/28/20), hitting a free throw, blocking a shot and recording a steal in six minutes of action.

HIGH SCHOOL

The 64th-ranked center and 15th-ranked player in New Jersey by 247Sports // The 2019-20 North Jersey Basketball Player of the Year after leading Bergen Catholic to a 22-7 record, scoring 14.8 points per game with 11.4 rebounds and 2.5 blocks // Finished his career at Bergen Catholic by logging 1,237 points, second-most all-time in the boys basketball program // Named the New Jersey Scholar-Athlete of the Year in 2020 // Earned first-team all-Bergen County honors in 2018, 2019 and 2020 // Competed for NJ Shoreshots on the AAU circuit.

CAREER BESTS SEASON BESTS 2, 3x (last at UNC, 1/7/23) Pts:

Pts: 3, 3x 5 (at UNC, 1/2/21) Rebs: 1, 3x (last at BC, 1/3/23) Rebs: 1, 5x (last at UNC, 1/7/23) FGM: 1, 3x (last at UNC, 1/7/23) FGM: FGA:

2 (at BC, 1/3/23) FGA: 3FGM: 1 (vs Marquette, 12/11/22) 3FGA:

3FGM:

3FGA:

FTM:

FTA:

FTM:

2 (vs Duke, 1/31/22) 1 (vs Youngstown St, 11/13/22) 1, 3x (last vs Youngstown St, 11/13/22) Ast:

Ast: Blk: 1 (vs Southern Indiana, 11/16/22) 1, 6x (last vs Southern Indiana, 11/16/22) Stl: Stl:

10 (at BC, 1/3/23) 18 (at UNC, 1/2/21)

0	Double-Figure Scoring	(
	Double-Figure Rebounds	

Date	Opponent	GS		FG-A	3P-A	FT-A	RB	PF	Α	TO	ST	BL	PTS
11/10	Radford		DNP										
11/13	Youngstown St		2	0-0	0-0	0-0	0-0-0	0	1	0	0	0	0
11/16	Southern Indiana		3	0-0	0-0	0-0	0-1-1	0	0	1	0	1	0
11/18	Lipscomb		DNP										
11/22	Bowling Green		DNP										
11/25	vs St Bonaventure		DNP										
11/30	Michigan St		DNP										
12/3	Syracuse		DNP										
12/7	Boston		DNP										
12/11	Marquette		2	0-1	0-1	0-0	0-0-0	0	0	0	0	0	0
12/18	vs Georgia		2	0-0	0-0	0-0	0-0-0	0	0	0	0	0	0
12/21	@ Florida St		DNP										
12/27	Jacksonville		2	1-1	0-0	0-0	1-0-1	0	0	0	0	0	2
12/30	Miami		DNP										
1/3	@ BC		10	1-2	0-0	0-0	0-1-1	2	0	0	0	0	2
1/7	@ UNC		6	1-1	0-0	0-0	0-0-0	1	0	1	0	0	2
1/10	Georgia Tech		3	0-0	0-0	0-0	0-0-0	1	0	1	0	0	0
1/14	@ Syracuse		DNP										
1/17	Florida St												
1/21	BC												
1/24	@ NC St												
1/28	Louisville												
2/4	Wake Forest												
2/8	@ GT												
2/11	VT												
2/14	@ Duke												
2/18	@ Virginia												
2/22	UNC												
2/25	@ Wake Forest												
3/1	Pitt												
3/4	@ Clemson												
٥, ١	e cicinson												

ZONA'S OVERALL CAREER STATISTICS

SEASON	TEAM	GP-GS	MIN/AVG	FG-FGA	FG%	3FG-3FGA	3FG%	FT-FTA	FT%	OFF	DEF	TOT	AVG	PF-FO	Α	TO	BLK	STL	PTS	AVG
2020-21	ND	15-1	75/5.0	5-20	.250	0-3	.000	3-6	.500	11	11	22	1.5	11-0	4	0	3	2	13	0.9
2021-22	ND	8-0	19/2.3	1-2	.500	0-0	.000	4-5	.800	1	6	7	0.9	2-0	0	1	3	1	6	8.0
2022-23	ND	9-0	29/3.2	3-5	.600	0-1	.000	0-0	.000	1	2	3	0.3	4-0	1	3	1	0	6	0.7
TOTA	\L	32-1	123/3.9	9-27	.333	0-4	.000	7-11	.636	13	19	32	1.0	17-0	5	4	7	3	25	8.0

				LAST	TIME I	NOTRE DA	ME					
NOTRE DAME RECORED A						NOTRE DAME HA						
1 Detector	Scor		pponent	Date	Note			Oppone		Date	Player	Stat
1-Point win 20-Point win	73-7 78-		s Georgia Tech (OT) ittsburgh	1/10/23 3/5/22		5 double-figure so	orers	Southerr	n Indiana	11/16/22	Nate Laszewski	18
Consecutive 20-Point wins	70 79-:		Vake Forest	2/2/21							Cormac Ryan JJ Starling	13 10
Consecutive 20 Tollie Wills	84-		t Pittsburgh	1/30/21							Dane Goodwin	14
30-Point win	90-		eorgia Tech	2/26/22							Trey Wertz	20
30-Point ACC win	90-		eorgia Tech	2/26/22		6 double-figure sco	orers	Boston C	ollege (OT)	2/16/22	Dane Goodwin	23
40-Point win	92-4		eattle	11/16/16	0						Blake Wesley	18
50-Point win 30-Point loss	107 59-		lorth Carolina A&T s. North Carolina	12/4/16 3/10/21	& #						Nate Laszewski	16
15-Point rally	93-8		t Duke	2/9/21	#						Paul Atkinson Jr. Prentiss Hubb	13 13
20-Point rally	71-6		s. Virginia Tech (2nd half)	3/17/18	#						Cormac Ryan	12
last-second shot win	89-8		s. Rutgers (Atkinson Jr. lay up, 1.4	3/16/22	\$	7 double-figure sco	rers &	North Ca	rolina A&T	12/4/16	V.J. Beachem	19
last-10-second win	79-		s Radford (Ryan layup 9.5 sec)	11/10/22							Matt Ryan	17
overtime game	73-		s Georgia Tech (OT)	1/10/23	<u> </u>						Matt Farrell	15
multi-overtime game overtime victory	89-8 73-3		s. Rutgers (20T) s Georgia Tech (0T)	3/16/22 1/10/23	\$						Steve Vasturia	13
5-game win streak			1/10/22 to present	1/10/23							T.J. Gibbs Rex Pflueger	12 10
10-game win streak			1/26/14 through 1/5/15								Bonzie Colson	10
15-game win streak	18 g		2/31/53 through 3/9/54			4 players score 15	points	Ohio Sta	ite	12/8/20	Prentiss Hubb	26
5-game loss streak	7		/16/19 through 3/12/19								Nate Laszewski	17
win over a ranked team	70-	52 #	20/20 Michigan St	11/30/22							Dane Goodwin	16
NOTES DAME CHOT						2 daubla 6		Det=- !+ !	Marcu	12/6/20	Cormac Ryan	15
NOTRE DAME SHOT	0/	ECM F	A Oppoport	Data .	Mata	2 double-figure rel	ounders	Detroit I	viercy	12/6/20	Nate Laszewski Dane Goodwin	11 10
55% on FGs	% 551	31-56	GA Opponent Bowling Green	Date 11/22/22	Note	2 players with 10	or more assists	Chicago	State	11/26/12	Eric Atkins	11
55% on FGs, consecutive games		32-58	at Duke	2/9/21		2 players mai 10	or more assists	cincago	State	11,20,12	Jerian Grant	10
	.593	32-64	at Georgia Tech	2/6/21		3 players with 5 or	more assists	Fairleigh	Dickinson	11/26/29	T.J. Gibbs	5
60% on FGs	.600	33-55	Youngstown State	11/13/22							Rex Pflueger	5
65% on FGs	.660	35-53	at Boston College	2/21/15		2 -1	della discolution	-+ NC C+	- 4 -	2/5/22	Prentiss Hubb	5
65% on FGs, first half		18-27	Georgia Tech	2/26/22		2 players with dou	ible-doubles	at NC St	ate	2/5/22	Paul Atkinson Jr. Dane Goodwin	15 pts, 10 reb 12 pts, 10 reb
55% on 3FGs (10+ att) 60% on 3FGs (10+ att)	.583	14-24 10-16	Pittsburgh vs. Alabama	3/5/22 3/18/22	\$	3 players with dou	ible-doubles	High Poi	nt	11/16/21		19 pts, 11 reb
70% on 3FGs (10+ att)		15-21	at Florida State	1/18/17	4	5 players man doc	ibic dodbies	9 0.		, ,	Nate Laszewski	10 pts, 16 reb
90% on FTs (10+ att)		10-11	vs. Alabama	3/18/22	\$						Dane Goodwin	12 pts, 11 reb
100% on FTs (10+ att)		14-14	North Carolina A&T	12/4/16		2 players with 5 or	more 3FGM	at Syrac	use	1/30/21	Prentiss Hubb	5-7
100% on FTs	1.000	7-7	at Boston College	12/3/21		2 players with 2 or	more 2FCM	at Louci	illa	1/22/22	Cormac Ryan Blake Wesley	5-6 3-4
NOTRE DAME		ND 0				3 players with 3 or	more argivi	at Lousi	ville	1/22/22	Prentiss Hubb	3-4 3-5
Scored 100 points	Pts 110	ND-0p 110-71		Date 12/10/19	Note						Dane Goodwin	3-5
Scored 110 points	110	110-71	,	12/10/19							Trey Wertz	3-3
Scored 100 points on the road	103	103-84	,	2/21/09		2 30-point scorers		Villanov	a	2/28/11	Ben Hansbrough	30
Scored 100 points at a neutral site	100	100-77	vs. Houston	3/12/78	\$	2.20		D	C	11/22/22	Tim Abromaitis	30
Scored 100 points and lost	106		9 vs. Houston	3/20/71	\$	2 20-point scorers		Bowling	Green	11/22/22	Nate Laszewski JJ Starling	22 23
Allowed 100 points	101	59-101		3/10/21	#	3 20-point scorers		at Syrac	use	1/4/20	John Mooney	28
Scored less than 50 points Allowed less than 40 points	40 39	40-50 82-39	at Virginia (OT) Binghamton	2/11/20 11/14/14				,			Prentiss Hubb	22
Allowed less than 50 points	43	59-43	Jacksonville	12/27/22							T.J. Gibbs	21
	Stat	Md-At		Date	Note	A player ejected			cis Brooklyn	12/3/17	Bonzie Colson	Flagrant 2 elbow
Made 40 FGs	41	41-59	Detroit Mercy	12/10/19		A coach ejected		St. Franc	cis Brooklyn	12/3/17	Mike Brey	
Made 10 or more 3FGs		15-37	at Syarcuse	1/14/23								
Made 15 or more 3FGs Made 15 or more 3FGs in consecutive		15-37	at Syracuse	1/14/23		AN OPPOSING P	LAYER HAD					
games		20-39	Detroit Mercy	12/10/19			Stat		Player	Oppone	ent	Date
Made 10 2FCs in a half	FF?	15-39	UCLA	12/14/19		25+ points	27		Adrian Nelson		town St	11/13/22
Made 10 3FGs in a half Made 20 3FGs	.556 .513	10-18 20-39	Miami (FL) First Half Detroit Mercy	2/23/20 12/10/19	&	30+ points	30		Olivier Sarr	at Wake	Forest	2/29/20
Made 30 free throws		6 36-38	UIC	11/6/18	α	35+ points	46		Jerome Robinson	Boston	,	2/6/18
Had 15 or more assists in 1st half	15	0 30 30	at Syracuse	2/20/21		40+ points	46		Jerome Robinson	Boston	-	2/6/18
Had 15 or more assists in 2nd half	16		Detroit Mercy	12/10/19		45+ points 50+ points	46 52		Jerome Robinsoin Marshon Brooks	Provide	College	2/6/18 2/23/11
Had 20 or more assists	21		at Syracuse	1/14/23		15 rebounds	15		Jesse Edwardes	Syracus		1/14/23
Had 25 or more assists	26		at Syracuse	1/4/20	0	20 rebounds	22		DeJuan Blair	Pittsbu		1/31/09
Had 30 or more assists Had 15 offensive rebounds	33 19		Detroit Mercy High Point	12/10/19 11/16/21	&	2 players w/	11 points, 14	4 reb	Yann Faarell		aventure	11/25/22
Had 20 offensive rebounds	22		Marshall	11/15/19		double-double	14 points, 1		Chad Venning			
Had 25 offensive rebounds	26		Louisville (2 OT)	1/16/18	&	a triple-double	18 pts, 10 re		Marcus Williams	Connec		2/21/06
Had 45 total rebounds	54		High Point	11/16/21		20 pts, 10 reb 20 pts, 20 reb	21 pts, 13 re 23 pts, 22 re		Armando Bacot DeJuan Blair	North C Pittsbu		1/7/23 1/31/09
Had E0 total robounds	54	_	High Point	11/16/21		10 assists	23 pts, 22 fe 10	.u	Markell Johnson	at NC St	-	2/3/18
Had 50 total rebounds			Bellarmine	12/23/20	&	10 blocks	10		Hasheem Thabeet	Connec		1/5/08
Doubled opponent rebound total	34/15)		17/77/70								
Doubled opponent rebound total Allowed zero offensive rebounds	0)	Bellarmine	12/23/20 1/14/23	α	10 steals	11		Mark Macon	Temple		1/29/89
Doubled opponent rebound total Allowed zero offensive rebounds Committed 5 turnovers or less	0 5)	Bellarmine at Syracuse	1/14/23	α	10 steals	11		Mark Macon	lemple		1/29/89
Doubled opponent rebound total Allowed zero offensive rebounds	0)	Bellarmine		α	10 steals	11		Mark Macon	lemple		1/29/89
Doubled opponent rebound total Allowed zero offensive rebounds Committed 5 turnovers or less Committed 25 turnovers Forced 15 turnovers Forced 20 turnovers	0 5 26 17 21)	Bellarmine at Syracuse at Villanova Jacksonville Toledo (OT)	1/14/23 2/8/00 12/27/22 11/21/2019		10 steals	11		Mark Macon	lemple		1/29/89
Doubled opponent rebound total Allowed zero offensive rebounds Committed 5 turnovers or less Committed 25 turnovers Forced 15 turnovers	0 5 26 17 21 30		Bellarmine at Syracuse at Villanova Jacksonville Toledo (OT) New Hampshire	1/14/23 2/8/00 12/27/22 11/21/2019 11/16/01		10 steals	11		Mark Macon	lemple		1/29/89

LAST TIME A PLAYER ...

AN IRISH PLAYER HA	AD			
	Stat	Player	Opponent	Date
20 or more pts in a half	20 (1st)	Cormac Ryan	#20 Michigan St	11/30/22
20 or more pts in 1st half	20	Cormac Ryan	#20 Michigan St	11/30/22
20 or more pts in 2nd half	23	Prentiss Hubb	at Boston College	2/27/21
25-29 points	28	Nate Laszewski	Radford	11/10/22
30-39 points	37	Matt Farrell	at Boston College	2/17/18
40-49 points	40	Luke Harangody	at Louisville	2/28/08
50+ points	52	Austin Carr	vs. TCU	3/13/71
15-19 rebounds	17	Paul Atkinson Jr.	Syracuse	2/23/22
20+ rebounds	20	John Mooney	Clemson	3/6/19
a double-double off the bench	16 pts, 10 reb	Nate Laszewski	at Miami	1/24/21
consecutive double-doubles	28 pts, 12 reb	Nate Laszewski	Radford	11/10/22
	14 pts, 10 reb		Youngstown St	11/13/22
	18 pts, 10 reb		Southern Indiana	11/16/22
guard double-double	e 19 pts, 12 reb	Dane Goodwin	Georgia Tech	1/10/23
12 consecutive double-doubles	12	John Mooney	FDU, MD, BC, Det Mercy, UCLA, Indiana, AA&M, Syracuse, NC State, Lville, at GT, Syracuse	11/26/19 - 1/22/20
a triple-double	24 pts, 11 ast, 11 stls	Chris Thomas &	New Hampshire	11/16/01
20 pts, 10 reb	28 pts, 12 reb	Nate Laszewski	Radford	11/10/22
25 pts, 15 reb	28 pts, 16 reb	John Mooney	Marshall	11/15/19
20 pts, 20 reb	25 pts, 20 reb	Troy Murphy	at Seton Hall	1/8/01
20 pts, 10 ast	22 pts, 10 ast	Matt Farrell	vs. Purdue	12/17/16
10+ assists	10	Prentiss Hubb	Syracuse	2/23/22
5-9 blocks	5	Juwan Durham	Alabama A&M	12/29/19
10+ blocks	11	Jordan Cornette	Belmont	11/17/02
5-9 steals	6	Rex Pflueger	Toledo (OT)	11/21/19
10+ steals	11	Chris Thomas	New Hampshire	11/16/01
10+ offensive rebounds	11	Martinas Geben #	Louisville (20T)	1/13/16
6 3FGs	6-7	Cormac Ryan	#20 Michigan St	11/30/22
7 3FGs	7-9	Cormac Ryan	vs. Alabama	3/18/22
8 3FGs	8-15	Colin Falls	vs. Syracuse	3/8/07
9 3FGs	9-13	Tim Abromaitis	Villanova	2/28/11
10 3FGs	10-12	Matt Farrell	at Boston College	2/17/18
5 consecutive 3FGs without a miss 9 consecutive 3FGs	6 (went 6-6)	Cormac Ryan	#20 Michigan St	11/30/22
without a miss	9-9	Matt Farrell	at Boston College	2/17/18
2 consecutive 20-pt games	20	Nate Laszewski	vs Georgia	12/18/22
2 consequitive 20 mt	20		Marquette	12/11/22
3 consecutive 20-pt games	27	Bonzie Colson	Wake Forest	2/7/17
	33		Florida State	2/11/17
4	20		at Boston College	2/14/17
4 consecutive 20-pt games	32	Ben Hansbrough (5)		2/23/11
	21		Seton Hall	2/26/11
	30		Villanova	2/28/11
	21		Connecticut	3/5/11
faulad aut	23	Dama Camarili -III	Cincinnati	3/10/11
fouled out # school record; @ Pu	5 urcell Pavilion record; &	Dom Campbell only triple-double in	at North Carolina school history	1/7/23

NOTRE DAM	E HIG	HS	
Notre Dame - Game Highs			
POINTS	88		Youngstown St. (11/13/20
	82		Bowling Green (11/22/202
	82		Southern Ind. (11/16/2022
	81		Boston U. (12/07/2022)
	79		Radford (11/10/2022)
FIELD GOALS MADE	33		Youngstown St. (11/13/20
	31		Bowling Green (11/22/202
FIELD GOAL ATTEMPTS	62		Jacksonville (12/27/2022)
	60		at North Carolina (01/07/2
	60		at Boston College (01/03/2
	60		Syracuse (12/03/2022)
FIELD GOAL PERCENTAGE	.600	(33-55)	Youngstown St. (11/13/20
	.554	(31-56)	Bowling Green (11/22/202
3 PT FG MADE	15		at Syracuse (01/14/2023)
	12		Lipscomb (11/18/2022)
3 PT FG ATTEMPTS	37		at Syracuse (01/14/2023)
	33		Syracuse (12/03/2022)
3 PT FG PERCENTAGE	.533	(8-15)	Youngstown St. (11/13/20
	.529	(9-17)	Boston U. (12/07/2022)
FREE THROWS MADE	23		Southern Ind. (11/16/2022
	21		Radford (11/10/2022)
FREE THROW ATTEMPTS	28		Southern Ind. (11/16/2022
	25		Radford (11/10/2022)
FREE THROW PERCENTAGE	.933	(14-15)	Youngstown St. (11/13/20
	.857	(6-7)	Miami (FL) (12/30/2022)
REBOUNDS	37		Syracuse (12/03/2022)
	35		Southern Ind. (11/16/2022
ASSISTS	21		at Syracuse (01/14/2023)
	16		Bowling Green (11/22/202
STEALS	8		Boston U. (12/07/2022)
	7		Georgia Tech (01/10/2023
	7		Jacksonville (12/27/2022)
	7		vs Georgia (N) (12/18/202
	7		Bowling Green (11/22/202
BLOCKED SHOTS	6		Georgia Tech (01/10/2023
	6		Boston U. (12/07/2022)
TURNOVERS	17		Miami (FL) (12/30/2022)
	15		vs Georgia (N) (12/18/202
FOULS	19		at Syracuse (01/14/2023)

 h - I i	11/14	-40	GHS
	7.0	-11	

POINTS	81		at North Carolina (01/07/2023)
	81		Youngstown St. (11/13/2022)
	79		Marquette (12/11/2022)
	78		at Syracuse (01/14/2023)
	77		vs Georgia (N) (12/18/2022)
FIELD GOALS MADE	33		Youngstown St. (11/13/2022)
	32		Marquette (12/11/2022)
FIELD GOAL ATTEMPTS	67		Marquette (12/11/2022)
	66		Georgia Tech (01/10/2023)
FIELD GOAL PERCENTAGE	.547	(29-53)	Lipscomb (11/18/2022)
	.519	(28-54)	at Syracuse (01/14/2023)
	.519	(28-54)	at Boston College (01/03/2023
3 PT FG MADE	12		Boston U. (12/07/2022)
	10		vs St. Bonaventure (N) (11/25/
3 PT FG ATTEMPTS	29		Boston U. (12/07/2022)
	27		Georgia Tech (01/10/2023)
3 PT FG PERCENTAGE	.462	(6-13)	Lipscomb (11/18/2022)
	.421	(8-19)	at Syracuse (01/14/2023)
	.421	(8-19)	at North Carolina (01/07/2023)
FREE THROWS MADE	19		vs Georgia (N) (12/18/2022)
	14		at Syracuse (01/14/2023)
FREE THROW ATTEMPTS	22		vs Georgia (N) (12/18/2022)
	20		Miami (FL) (12/30/2022)
FREE THROW PERCENTAGE	1.000	(6-6)	Michigan St. (11/30/2022)
	1.000	(1-1)	Lipscomb (11/18/2022)
REBOUNDS	45		at North Carolina (01/07/2023)
	42		Georgia Tech (01/10/2023)
ASSISTS	21		at Syracuse (01/14/2023)
	19		at North Carolina (01/07/2023)
STEALS	11		Miami (FL) (12/30/2022)
	8		vs Georgia (N) (12/18/2022)
BLOCKED SHOTS	6		at Syracuse (01/14/2023)
	6		at North Carolina (01/07/2023)
TURNOVERS	17		Jacksonville (12/27/2022)
	14		Georgia Tech (01/10/2023)
	14		vs Georgia (N) (12/18/2022)
FOULS	21		Southern Ind. (11/16/2022)
	21		Radford (11/10/2022)

NOT	RE DA	ΜE	LOWS
Notre Dame - Game Lows			
POINTS	51		vs St. Bonaventure (N) (11/25/2022)
	59		Jacksonville (12/27/2022)
	61		Syracuse (12/03/2022)
	62		vs Georgia (N) (12/18/2022)
	63		at Boston College (01/03/2023)
FIELD GOALS MADE	19		vs St. Bonaventure (N) (11/25/2022)
	23		vs Georgia (N) (12/18/2022)
	23		Marquette (12/11/2022)
	23		Syracuse (12/03/2022)
FIELD GOAL ATTEMPTS	48		Radford (11/10/2022)
	53		Boston U. (12/07/2022)
	53		Southern Ind. (11/16/2022)
FIELD GOAL PERCENTAGE	.345	(19-55)	vs St. Bonaventure (N) (11/25/2022)
	.383	(23-60)	Syracuse (12/03/2022)
3 PT FG MADE	2		vs St. Bonaventure (N) (11/25/2022)
	7		at North Carolina (01/07/2023)
	7		Jacksonville (12/27/2022)
	7		Bowling Green (11/22/2022)
3 PT FG ATTEMPTS	15		Youngstown St. (11/13/2022)
	17		Boston U. (12/07/2022)
	17		vs St. Bonaventure (N) (11/25/2022)
3 PT FG PERCENTAGE	.118	(2-17)	vs St. Bonaventure (N) (11/25/2022)
	.259	(7-27)	Jacksonville (12/27/2022)
FREE THROWS MADE	2		Jacksonville (12/27/2022)
	4		at Syracuse (01/14/2023)
	4		Syracuse (12/03/2022)
	4		Lipscomb (11/18/2022)
FREE THROW ATTEMPTS	4		Jacksonville (12/27/2022)
	5		at Syracuse (01/14/2023)
	5		Syracuse (12/03/2022)
	5		Lipscomb (11/18/2022)
FREE THROW PERCENTAGE	.500	(7-14)	at North Carolina (01/07/2023)
	.500	(5-10)	at Boston College (01/03/2023)
	.500	(2-4)	Jacksonville (12/27/2022)
REBOUNDS	24		Lipscomb (11/18/2022)
	25		vs Georgia (N) (12/18/2022)
ASSISTS	6		vs St. Bonaventure (N) (11/25/2022)
	10		at Boston College (01/03/2023)
STEALS	1		Marquette (12/11/2022)
	2		Miami (FL) (12/30/2022)
	2		at Florida St. (12/21/2022)
	2		Michigan St. (11/30/2022)
BLOCKED SHOTS	1		at North Carolina (01/07/2023)
	1		at Boston College (01/03/2023)
	1		Radford (11/10/2022)
TURNOVERS	5		at Syracuse (01/14/2023)
	5		at Boston College (01/03/2023)
	5		Bowling Green (11/22/2022)
FOULS	6		Syracuse (12/03/2022)
	6		Lipscomb (11/18/2022)

0	PPONEN	IT I	Lows
Opponent - Game Lows			
POINTS	43		Jacksonville (12/27/2022)
	52		Michigan St. (11/30/2022)
	62		Syracuse (12/03/2022)
	63		vs St. Bonaventure (N) (11/25/2022)
	65		Lipscomb (11/18/2022)
FIELD GOALS MADE	17		Jacksonville (12/27/2022)
	21		Michigan St. (11/30/2022)
FIELD GOAL ATTEMPTS	49		Jacksonville (12/27/2022)
	53		Lipscomb (11/18/2022)
FIELD GOAL PERCENTAGE	.347	(17-49)	Jacksonville (12/27/2022)
	.389	(21-54)	Michigan St. (11/30/2022)
3 PT FG MADE	2		at Boston College (01/03/2023)
	3		Syracuse (12/03/2022)
3 PT FG ATTEMPTS	12		at Boston College (01/03/2023)
	12		Michigan St. (11/30/2022)
3 PT FG PERCENTAGE	.167	(3-18)	Syracuse (12/03/2022)
	.167		at Boston College (01/03/2023)
FREE THROWS MADE	1		Lipscomb (11/18/2022)
	3		Syracuse (12/03/2022)
FREE THROW ATTEMPTS	1		Lipscomb (11/18/2022)
	4		Syracuse (12/03/2022)
FREE THROW PERCENTAGE	.579	(11-19)	at North Carolina (01/07/2023)
	.632	(12-19)	at Boston College (01/03/2023)
REBOUNDS	24		Youngstown St. (11/13/2022)
	29		at Florida St. (12/21/2022)
	29		Michigan St. (11/30/2022)
	29		Radford (11/10/2022)
ASSISTS	6		Jacksonville (12/27/2022)
	8		Michigan St. (11/30/2022)
	8		Bowling Green (11/22/2022)
STEALS	1		at Syracuse (01/14/2023)
	1		at Boston College (01/03/2023)
BLOCKED SHOTS	0		Syracuse (12/03/2022)
	0		Southern Ind. (11/16/2022)
TURNOVERS	3		Marguette (12/11/2022)
	4		Syracuse (12/03/2022)
FOULS	9		at Florida St. (12/21/2022)
	9		Syracuse (12/03/2022)

NOTRE DAME INDIVIDUAL HIGHS

POINTS	28		Nate Laszewski vs Radford (11/10/2022)
	24		Dane Goodwin vs Lipscomb (11/18/2022)
	23		Cormac Ryan vs Michigan St. (11/30/2022)
	23		Starling vs Bowling Green (11/22/2022)
	22		Nate Laszewski vs Bowling Green (11/22/2022)
FIELD GOALS MADE	10		Starling vs Bowling Green (11/22/2022)
	9		Dane Goodwin vs Lipscomb (11/18/2022)
	9		Dane Goodwin vs Youngstown St. (11/13/2022)
FIELD GOAL ATTEMPTS	15		Nate Laszewski vs Marquette (12/11/2022)
	14		Il Starling at Boston College (01/03/2023)
	14		JJ Starling vs Georgia (N) (12/18/2022)
	14		JJ Starling vs Michigan St. (11/30/2022)
	14		Dane Goodwin vs Youngstown St. (11/13/2022)
FIELD GOAL PERCENTAGE (min 5 made)	.909	(10-11)	JJ Starling vs Bowling Green (11/22/2022)
_ ,	.857	(6-7)	Cormac Ryan vs Boston U. (12/07/2022)
3 PT FG MADE	6		Cormac Ryan vs Michigan St. (11/30/2022)
	6		Dane Goodwin vs Lipscomb (11/18/2022)
3 PT FG ATTEMPTS	9		Dane Goodwin at Syracuse (01/14/2023)
	9		Trey Wertz vs Syracuse (12/03/2022)
	9		Trey Wertz vs Southern Ind. (11/16/2022)
3 PT FG PERCENTAGE (min 2 made)	1.000	(4-4)	Cormac Ryan vs Boston U. (12/07/2022)
	.857	(6-7)	Cormac Ryan vs Michigan St. (11/30/2022)
FREE THROWS MADE	12		Nate Laszewski vs Radford (11/10/2022)
	7		Cormac Ryan vs Southern Ind. (11/16/2022)
FREE THROW ATTEMPTS	15		Nate Laszewski vs Radford (11/10/2022)
	8		Cormac Ryan vs Southern Ind. (11/16/2022)
FREE THROW PERCENTAGE (min 3 made)	1.000	(6-6)	Starling vs Boston U. (12/07/2022)
, , , , , , , , , , , , , , , , , , , ,	1.000	(6-6)	Nate Laszewski vs Bowling Green (11/22/2022)
	1.000	(6-6)	Cormac Ryan vs Youngstown St. (11/13/2022)
	1.000	(6-6)	Dane Goodwin vs Radford (11/10/2022)
	1.000	(4-4)	Starling at Florida St. (12/21/2022)
	1.000	(4-4)	Nate Laszewski vs Lipscomb (11/18/2022)
	1.000	(3-3)	Nate Laszewski vs Youngstown St. (11/13/2022)
REBOUNDS	13		Ven-Allen Lubin vs St. Bonaventure (N) (11/25/2022)
	12		Dane Goodwin vs Georgia Tech (01/10/2023)
	12		Nate Laszewski vs Radford (11/10/2022)
ASSISTS	7		Trey Wertz vs Michigan St. (11/30/2022)
	6		Dane Goodwin at Syracuse (01/14/2023)
	6		Trey Wertz vs St. Bonaventure (N) (11/25/2022)
	6		Trey Wertz vs Bowling Green (11/22/2022)
STEALS	4		Cormac Ryan vs Boston U. (12/07/2022)
	3		Trey Wertz vs Georgia (N) (12/18/2022)
	3		JJ Starling vs Bowling Green (11/22/2022)
	3		Cormac Ryan vs Lipscomb (11/18/2022)

Notre	Dame -	 Individual 	Game	Highs	

BLOCKED SHOTS	3	Ven-Allen Lubin vs Boston U. (12/07/2022)
	2	Cormac Ryan at Syracuse (01/14/2023)
	2	Cormac Ryan vs Georgia Tech (01/10/2023)
	2	Ven-Allen Lubin vs Miami (FL) (12/30/2022)
	2	Nate Laszewski at Florida St. (12/21/2022)
	2	Ven-Allen Lubin vs Georgia (N) (12/18/2022)
	2	JJ Starling vs Marquette (12/11/2022)
	2	Dane Goodwin vs Boston U. (12/07/2022)
	2	JJ Starling vs Michigan St. (11/30/2022)
	2	Dane Goodwin vs Bowling Green (11/22/2022)
	2	Nate Laszewski vs Lipscomb (11/18/2022)
	2	Nate Laszewski vs Southern Ind. (11/16/2022)
	2	Ven-Allen Lubin vs Youngstown St. (11/13/2022)
TURNOVERS	5	Trey Wertz vs Miami (FL) (12/30/2022)
	4	JJ Starling vs Georgia Tech (01/10/2023)
	4	Dane Goodwin vs Miami (FL) (12/30/2022)
	4	JJ Starling vs Georgia (N) (12/18/2022)
	4	Trey Wertz vs Syracuse (12/03/2022)
FOULS	5	Dom Campbell at North Carolina (01/07/2023)
	5	Dane Goodwin vs Georgia (N) (12/18/2022)

OPPONENT INDIVIDUAL HIGHS

Opponent - Individual Game Highs			
POINTS	27		Adrian Nelson vs Youngstown St. (11/13/2022)
	25		Kam Jones vs Marquette (12/11/2022)
	22		Jesse Edwards vs Syracuse (12/03/2022)
	21		Armando Bacot at North Carolina (01/07/2023)
	21		Nijel Pack vs Miami (FL) (12/30/2022)
	21		Trevor Lakes vs Southern Ind. (11/16/2022)
FIELD GOALS MADE	12		Adrian Nelson vs Youngstown St. (11/13/2022)
	10		Kam Jones vs Marquette (12/11/2022)
	10		Jesse Edwards vs Syracuse (12/03/2022)
FIELD GOAL ATTEMPTS	20		Kam Jones vs Marquette (12/11/2022)
	18		Joseph Girard III vs Syracuse (12/03/2022)
	18		Adrian Nelson vs Youngstown St. (11/13/2022)
FIELD GOAL PERCENTAGE (min 5 made)	1.000	(9-9)	Braelen Bridges vs Georgia (N) (12/18/2022)
	1.000	(6-6)	Matthew-Alexander Moncrieffe vs Georgia (N) (12/18/2022)
3 PT FG MADE	5		Chris Bell at Syracuse (01/14/2023)
	5		Nijel Pack vs Miami (FL) (12/30/2022)
	5		Ethan Brittain-Watts vs Boston U. (12/07/2022)
	5		Trevor Lakes vs Southern Ind. (11/16/2022)
3 PT FG ATTEMPTS	12		Kam Jones vs Marquette (12/11/2022)
	10		Ethan Brittain-Watts vs Boston U. (12/07/2022)
	10		Joseph Girard III vs Syracuse (12/03/2022)
3 PT FG PERCENTAGE (min 2 made)	1.000	(2-2)	Anthony Morales vs Boston U. (12/07/2022)
	.750	(3-4)	Matthew Cleveland at Florida St. (12/21/2022)
FREE THROWS MADE	8		Judah Mintz at Syracuse (01/14/2023)
	7		Isaiah Wong vs Miami (FL) (12/30/2022)
FREE THROW ATTEMPTS	10		Judah Mintz at Syracuse (01/14/2023)
	8		Jordan Miller vs Miami (FL) (12/30/2022)
FREE THROW PERCENTAGE (min 3 made)	1.000	(7-7)	Isaiah Wong vs Miami (FL) (12/30/2022)
	1.000	(6-6)	Olivier-Maxence Prosper vs Marquette (12/11/2022)
	1.000	(6-6)	Gary Solomon vs Southern Ind. (11/16/2022)
	1.000	(5-5)	Jabri Abdur-Rahim vs Georgia (N) (12/18/2022)
	1.000	(4-4)	Gyasi Powell vs Jacksonville (12/27/2022)
	1.000	(4-4)	Caleb Mills at Florida St. (12/21/2022)
	1.000	(4-4)	Justin Hill vs Georgia (N) (12/18/2022)
	1.000	(4-4)	A.J. Hoggard vs Michigan St. (11/30/2022)
	1.000	(4-4)	Kyrell Luc vs St. Bonaventure (N) (11/25/2022)
	1.000	(4-4)	Samari Curtis vs Bowling Green (11/22/2022)
	1.000	(3-3)	Caleb Love at North Carolina (01/07/2023)
REBOUNDS	1.000	(3-3)	Rashaun Agee vs Bowling Green (11/22/2022) Oso Ighodaro vs Marquette (12/11/2022)
REBOUNDS	16		Jesse Edwards vs Syracuse (12/03/2022)
ASSISTS	8		Judah Mintz at Syracuse (01/14/2023)
A331313	8		DeMarr Langford Jr. at Boston College (01/03/2023)
STEALS	3		Miles Kelly vs Georgia Tech (01/10/2023)
STEALS	3		RI Davis at North Carolina (01/07/2023)
	3		Nijel Pack vs Miami (FL) (12/30/2022)
	3		Kevion Nolan vs Jacksonville (12/27/2022)
	3		Terry Roberts vs Georgia (N) (12/18/2022)
	3		ludah Mintz vs Syracuse (12/03/2022)
	3		Isaiah Swope vs Southern Ind. (11/16/2022)
BLOCKED SHOTS	4		Jesse Edwards at Syracuse (01/14/2023)
DEOCRED SHOTS	4		la'von Franklin vs Georgia Tech (01/10/2023)
	4		ja voii i raiikiili vs Georgia Tech (01/10/2025)

TURNOVERS	5	Samari Curtis vs Bowling Green (11/22/2022)
	4	Deivon Smith vs Georgia Tech (01/10/2023)
	4	Miles Kelly vs Georgia Tech (01/10/2023)
	4	Braelen Bridges vs Georgia (N) (12/18/2022)
	4	Nevin Zink vs Boston U. (12/07/2022)
OULS	5	Barry Evans vs St. Bonaventure (N) (11/25/2022)
	5	Gary Solomon vs Southern Ind. (11/16/2022)
	5	Onyebuchi Ezeakudo vs Radford (11/10/2022)

FT%
d FG%
3PT%
FT%
u FG%
3PT%
FT%

NC44

GAME

Nov. 13, 2022

2

Purcell Pavilion (South Bend, IN)

Youngstown St. at Notre Dame

Officials: Ted Valentine, Lee Cassell, Lamar Simpson

Youn	gstown St 81																			
				FG	3P	FT	Re	Rebounds I		Rebounds		unds Fouls		ΤP	AS	τ0	ОТ.	Blo	cks	+/-
NO.	Name		Min	M-A	M-A	M-A	OR	DR	TOT	PF	FD	IP	AS	10	31	BS	BA	+/-		
1	Adrian Nelson	F	34:29	12-18	2-4	1-1	3	7	10	2	1	27	1	0	0	2	0	-2		
2	Malek Green	F	23:35	3-8	1-4	0-1	1	3	4	2	1	7	0	1	0	0	0	-10		
5	Dwayne Cohill	G	32:57	7-13	1-2	3-4	0	0	0	2	4	18	6	2	0	1	1	3		
22	Shemar Rathan-Mayes	G	18:24	2-3	0-1	0-0	0	0	0	1	0	4	3	0	1	0	0	2		
32	Garrett Covington	G	24:05	1-3	1-3	2-2	0	2	2	1	2	5	2	1	1	0	0	-9		
3	Bryce McBride		15:14	1-5	1-3	2-2	0	0	0	2	3	5	0	1	1	0	0	-7		
10	John Lovelace, Jr.		13:46	2-2	0-0	0-0	1	0	1	3	0	4	0	2	1	0	0	-10		
0	Brandon Rush		16:50	4-11	1-4	0-0	0	0	0	2	0	9	0	0	1	0	2	0		
15	Myles Hunter		03:25	0-0	0-0	0-0	0	0	0	1	0	0	2	0	0	0	0	-2		
11	Will Dunn		17:15	1-2	0-1	0-0	2	1	3	1	0	2	0	2	1	1	0	0		
Tear	Team			1	3	4			0		0									
Tota	ls			33-65	7-22	8-10	8	16	24	17	11	81	14	9	6	4	3	-7		

YOUNGSTOWN ST, 81

(RV) NOTRE DAME, 88

52.9% 30.8% 100% 50.8% 31.8% 80.0% 2nd FG% 18-34 3PT% FT% 6M FG% 3PT% FT% 4-13 5-5 33-65 7-22 8-10

Notre	Dame - 88	Re	cord: 2-	0													
			FG	3P	FT	Re	bou	nds	Fo	uls	TP AS	40	то	от	Blo	cks	+/-
NO.	Name	Min	M-A	M-A	M-A	OR	DR	TOT	PF	FD	11-	AS	10	31	BS	BA	+/-
14	Nate Laszewski F	37:38	5-8	1-1	3-3	1	9	10	2	6	14	0	2	0	1	2	5
1	JJ Starling G	37:16	6-13	3-4	2-3	1	3	4	2	3	17	1	2	0	0	1	6
3	Trey Wertz G	31:04	6-9	1-4	2-2	0	3	3	2	1	15	3	2	2	0	0	10
5	Cormac Ryan G	30:12	3-7	1-3	6-6	1	2	3	3	4	13	2	1	2	0	0	-3
23	Dane Goodwin G	38:08	9-14	1-2	1-1	1	6	7	1	2	20	3	3	0	0	1	9
2	Ven-Allen Lubin	23:42	4-4	1-1	0-0	2	2	4	1	0	9	1	3	0	2	0	8
25	Matt Zona	02:00	0-0	0-0	0-0	0	0	0	0	1	0	1	0	0	0	0	0
Team					1	0	1			0		1					
Totals 33-55 8-15 14-15					7	25	32	11	17	88	11	14	4	3	4	7	
												_					0115

3110011	ng by re	mou
1 st FG%	17-27	63.0%
3PT%	4-7	57.1%
FT%	5-6	83.3%
2 nd FG%	16-28	57.1%
3PT%	4-8	50.0%
FT%	9-9	100%
GM FG%	33-55	60.0%
3PT%	8-15	53.3%
FT%	14-15	93.3%
Dead	Ball Rebo	unds: 0, 0

YSU	ND
2 (1st 19:33)	10 (2 nd 14:46)
6(2 nd 10:30)	6(2 nd 3:05)
	3
	4
01:28	35:55
	2 (1 st 19:33) 6(2 nd 10:30)

ints from	YSU	ND	Period by Period Scoring										
irnovers	16	11		1st	2nd	TOT							
int	48	44			45								
cond Chance	11	6	YSU	36	45	81							
st Breaks	6	4	ND	43	45	88							
ench	20	9	ND	43	45	88							

Radford - 76 FG Shooting By Pet FG% 16-34 3PT% 6-14 FT% 1-2 and FG% 14-31 3PT% 2-6 FT% 7-10 M FG% 20.66 47.1% 42.9% 50% 45.2% 33.3% 70% NO. Name NO. Name

13 Shaquan Jules
1 DaQuan Smith
2 Josiah Jeffers
12 Onyebuchi Ezeak
14 Bryan Antoine
15 Madiaw Niang
3 Kenyon Giles
5 Souleymane Kour
0 Justin Archer
54 Ibu Yamazaki F 19:23 G 33:27 G 32:44 G 21:33 G 30:33 15:50 31:55 01:54 11:11 M FG% 30-65 3PT% 8-20 FT% 8-12 30-65 8-20 8-12 10 19 29 21 15 76 12 6 6 1 Notre Dame - 79 | Recursi :1-0 | FG | 3P | FT | Min | M-A | M-A | M-A | G | 31:44 | 7-11 | 2-5 | 12-15 | 63:605 | 7-9 | 4-5 | 0-0 | 63:81:4 | 4-9 | 0-5 | 2-2 | 63:005 | 7-9 | 4-5 | 0-0 | 63:005 | 7-9 | 4-5 | 0-0 | 63:005 | 7-9 | 4-5 | 0-0 | 63:005 | 7-9 | 4-5 | 0-0 | 0-15 | 0-0 | 0-15 | 0-0 | 0-15 | 0-0 | 0-15 | 0-0 | 0-15 | 0-0 | 0-15 | 0-15 | 0-15 | 0-15 | 0-15 | 0-15 | 0-15 | 0-15 | 0-15 | 0-15 | 0-15 | 0-15 | 0-15 | 0-15 | 0-15 | 0-15 | 0-15 | 0-15 | 0-15 | 0-15 | 0-15 | 0-15 | 0-15 | 0-15 | 0-15 | 0-15 | 0-15 | 0-15 | 0-15 | 0-15 | 0-15 | 0-15 | 0-15 | 0-15 | 0-15 | 0-15 | 0-15 | 0-15 | 0-15 | 0-15 | 0-15 | 0-15 | 0-15 | 0-15 | 0-15 | 0-15 | 0-15 | 0-15 | 0-15 | 0-15 | 0-15 | 0-15 | 0-15 | 0-15 | 0-15 | 0-15 | 0-15 | 0-15 | 0-15 | 0-15 | 0-15 | 0-15 | 0-15 | 0-15 | 0-15 | 0-15 | 0-15 | 0-15 | 0-15 | 0-15 | 0-15 | 0-15 | 0-15 | 0-15 | 0-15 | 0-15 | 0-15 | 0-15 | 0-15 | 0-15 | 0-15 | 0-15 | 0-15 | 0-15 | 0-15 | 0-15 | 0-15 | 0-15 | 0-15 | 0-15 | 0-15 | 0-15 | 0-15 | 0-15 | 0-15 | 0-15 | 0-15 | 0-15 | 0-15 | 0-15 | 0-15 | 0-15 | 0-15 | 0-15 | 0-15 | 0-15 | 0-15 | 0-15 | 0-15 | 0-15 | 0-15 | 0-15 | 0-15 | 0-15 | 0-15 | 0-15 | 0-15 | 0-15 | 0-15 | 0-15 | 0-15 | 0-15 | 0-15 | 0-15 | 0-15 | 0-15 | 0-15 | 0-15 | 0-15 | 0-15 | 0-15 | 0-15 | 0-15 | 0-15 | 0-15 | 0-15 | 0-15 | 0-15 | 0-15 | 0-15 | 0-15 | 0-15 | 0-15 | 0-15 | 0-15 | 0-15 | 0-15 | 0-15 | 0-15 | 0-15 | 0-15 | 0-15 | 0-15 | 0-15 | 0-15 | 0-15 | 0-15 | 0-15 | 0-15 | 0-15 | 0-15 | 0-15 | 0-15 | 0-15 | 0-15 | 0-15 | 0-15 | 0-15 | 0-15 | 0-15 | 0-15 | 0-15 | 0-15 | 0-15 | 0-15 | 0-15 | 0-15 | 0-15 | 0-15 | 0-15 | 0-15 | 0-15 | 0-15 | 0-15 | 0-15 | 0-15 | 0-15 | 0-15 | 0-15 | 0-15 | 0-15 | 0-15 | 0-15 | 0-15 | 0-15 | 0-15 | 0-15 | 0-15 | 0-15 | 0-15 | 0-15 | 0-15 | 0-15 | 0-15 | 0-15 | 0-15 | 0-15 | 0-15 | 0-15 | 0-15 | 0-15 | 0-15 | 0-15 | 0-15 | 0-15 | 0-15 | 0-15 | 0-15 | 0-15 | 0-15 | 0-15 | 0-15 | 0-15 | 0-15 | 0-15 | 0-15 | 0-15 | 0-15 | 0-15 | 0-15 | 0-15 | 0-15 | 0-15 | 0-15 | 0-15 | 0-15 | 0-15 | 0-15 | 0-15 | 0-15 | 0-15 | 0-15 | 0-15 | 0-15 | 0-15 | 0-15 | 0-15 | 10 ST Blocks Bs Ba 3 3 0 0 0 0 0 3 3 0 0 1 4 2 2 2 0 0 2 3 1 0 0 0 1 1 0 0 0 1 1 0 1 Rebounds Fouls
OR DR TOT PF FD
0 12 12 3 11
1 2 3 2 1
0 3 3 2 1
3 3 6 3 2
1 4 5 3 6
1 1 2 2 0
0 1 1 FG% 15-25 3PT% 5-11 FT% 5-7 NO. Name 14 Nate Lasze 14 Nate Laszewski
1 JJ Starling
3 Trey Wertz
5 Cormac Ryan
23 Dane Goodwin
2 Ven-Allen Lubin

RAD ND 9 (2nd 13:22) 7 (1st 5:10 Best Scoring Run 8(1st 2:47) 7(1st 9:57) Lead Changes Times Tied Time with Lead 29:19

Points from	RAD	ND
Turnovers	18	6
Paint	36	32
Second Chance	8	5
Fast Breaks	2	2
Bench	35	6

25-48 8-22 21-25 6 26 32 15 21

ND	Period	by Pe	eriod S	coring
6		1st	2nd	TOT
32 5	RAD	39	37	76
6	ND	40	39	79

0 0 79 11 10 3 1 1 3

SOUTHERN INDIANA. 70 NOTRE DAME, 82 Nov. 16, 2022 Purcell Pavilion (South Bend, IN)

NC44 Southern Ind. - 70

NO. Name

33 Trevor Lakes
52 Kiyron Powell
0 Jelani Simmons
1 Isaiah Swope

2 Gary Solomon 32 Jacob Polakovich

32 Jacob Polakovich 24 Jack Campion 13 Jeremiah Hernandez 50 Nick Hittle 3 Tyler Henry 21 AJ Smith

Southern Ind. at Notre Dame cell Pavilion at the Joyce Cente 2022-23 Men's Basketball

5

AS TO ST

42.99 37.59 92.39

52.0% 30.0% 73.3% 47.2% 34.6%

NC44

Nov. 18, 2022

GAME

4

Purcell Pavilion (South Bend, IN)

Official Basketball Box Score - Fina **Lipscomb at Notre Dame**

3PT% FT% 22.2% 25% 48.4% 41.7% 90.9% 41.3% 33.3% 73.3% 15-31 3PT% FT% 5-12 10-11 26-63 7-21 11-15 M FG% 3PT%

Lipsc	omb - 65		Red	ord: 2-2	!	
				FG	3P	F
NO.	Name		Min	M-A	M-A	M-
23	Ahsan Asadullah	С	25:19	5-9	0-0	0-
2	Will Pruitt	G	30:41	1-3	0-0	0-
3	Trae Benham	G	32:25	7-13	4-7	1-
4	Derrin Boyd	G	34:12	4-7	1-1	0-
32	Matthew Schner	G	28:51	3-6	0-2	0-
0	A.J. McGinnis		12:44	0-2	0-1	0-
41	Jacob Ognacevic		26:49	9-12	1-1	0-
35	Grant Asman		02:59	0-0	0-0	0-
11	Quincy Clark		02:06	0-0	0-0	0-
14	Tommy Murr		03:54	0-1	0-1	0-
Tean	n					

g By Po 10-28 3-9 0-0 AS TO ST FG% 3PT% FT% 35.7% 33.3% 0% 76.0% 75.0% 100% 54.7% 46.2% PF F0
4 0
2 2
1 1 1
0 1
1 0
1 1
1 1
0 0
0 0 2 1 3 2 0 1 0 0 2 2 0 3 0 2 0 3 0 0 0 2 3 1 -4 5 -10 0 -4 3 4 5 5 8 1 3 0 1-1 1 4 0-0 0 5 0-0 2 6 0-0 0 1 0-0 0 3 0-0 0 0 0 0 1 nd FG% 19-25 1 0 0 1 0 0 3PT% 3-4 FT% 1-1 M FG% 29-53 3PT% 6-13 FT% 1-1 0 0 1 1 0 0 0 0 1

29-53 6-13 1-1 5 27 32 10 6 65 13 10 3 2 3 -1 Totals

LIPSCOMB, 65

NOTRE DAME, 66

lotre	Dame - 66	Re	cord: 4-0)																
			FG	3P	FT	Re	ebou	nds	Fo	uls	TP	AS	то	ет	Blo	cks	+/-	Shooti	ng By Pe	riod
NO.	Name	Min	M-A	M-A	M-A	OR	DR	TOT	PF	FD	11-	АЗ	10	31	BS	BA	+/-	1st FG%	12-31	38.7%
14	Nate Laszewski F	40:00	5-11	2-5	4-4	2	7	9	0	6	16	2	1	0	2	1	1	3PT%	5-20	25.0%
1	JJ Starling G	30:07	5-11	1-3	0-0	0	1	1	2	0	11	0	1	1	0	-1	-6	FT%	0-0	0%
3	Trey Wertz G	38:56	3-9	2-7	0-1	1	1	2	2	4	8	4	2	1	0	0	1	2 nd FG%	13-25	52.0%
5	Cormac Ryan G	37:50	3-9	1-5	0-0	2	1	3	1	0	7	4	1	3	1	0	-2	3PT%	7-10	70.0%
23	Dane Goodwin G	40:00	9-13	6-8	0-0	0	5	5	1	0	24	1	1	0	0	0	1	FT%	4-5	80%
2	Ven-Allen Lubin	13:07	0-3	0-2	0-0	0	3	3	0	0	0	0	1	0	0	0	10	GM FG%	25-56	44.6%
Tear	n					0	1	1			0		0					3PT%	12-30	40.0%
Tota	ls		25-56	12-30	4-5	5	19	24	6	10	66	11	7	5	3	2	1	FT%	4-5	80.0%
																		David	Dall Daka	

	LIP	ND				
Biggest lead	5 (1 st 19:07)	11 (1 st 4:27)				
Best Scoring Run	8(2 nd 2:11)	10(1 st 4:27)				
Lead Changes		3				
Times Tied	2	2				
Time with Lead	10:18	28:22				

Points from	LIP	ND	Period by Period Scoring									
Turnovers	5	13		1st	2nd	TOT						
Paint	42	22	LIP	23	42	0.5						
Second Chance	4	6	LIP	23	42	65						
Fast Breaks	0	0	ND	29	37	66						
Bench	19	0	ND	29	3/	99						

Tota	ils			26-63	7-21	11-15	8	2/	35	21	14	70	14	/	/	0	4	-12			
													Te	chn	ical	Foul	s::N	ONE			
Notre	Dame - 82		Re	cord: 3-	0																
				FG	3P	FT	Re	bou	ınds	Fo	uls	TD	AS	Τ0	СТ	Blo	cks	+/-	Shooti	ng By Pe	eri
NO.	Name		Min	M-A	M-A	M-A	OR	DR	TOT	PF	FD	115	AS	10	31	BS	BA	+/-	1st FG%	12-28	
14	Nate Laszewski	F	34:21	6-10	2-4	4-5	0	10	10	3	6	18	1	1	0	2	0	11	3PT%	6-16	
1	JJ Starling	G	33:49	4-12	0-4	2-2	0	5	5	2	2	10	1	1	1	0	0	16	FT%	12-13	
3	Trey Wertz	G	35:30	6-12	3-9	5-6	0	2	2	2	4	20	3	0	1	0	0	10	2 nd FG%	13-25	
5	Cormac Ryan	G	29:25	2-7	2-3	7-8	0	5	5	3	3	13	3	2	0	0	0	17	3PT%	3-10	
23	Dane Goodwin	G	34:27	5-7	2-4	2-2	1	2	3	2	3	14	2	1	1	0	0	14	FT%	11-15	
2	Ven-Allen Lubin		23:26	2-4	0-2	2-2	1	3	4	2	1	6	1	3	0	1	0	5	GM FG%	25-53	
13	Dom Campbell		03:29	0-0	0-0	0-0	0	0	0	0	0	0	1	0	0	0	0	1	3PT%	9-26	
25	Matt Zona		02:45	0-0	0-0	0-0	0	1	1	0	0	0	0	1	0	1	0	-6	FT%	23-28	
4	Alex Wade		01:24	0-0	0-0	1-3	0	0	0	0	2	1	0	1	0	0	0	-4	Dead	Ball Rebo	our
24	Robby Carmody		01:24	0-1	0-0	0-0	0	0	0	0	0	0	0	0	0	0	0	-4			
Tear	n						3	2	5			0		0							
Tota	ls			25-53	9-26	23-28	5	30	35	14	21	82	12	10	3	4	0	12			

M-A 2-3 1-4 0-0 0-0 6-6

2-2 0-0 0-0 0-0 0-0 0-0

FG 3P

7-11 1-5 2-10 4-10 2-5 7-10 0-3 0-2 1-1 1-5 1-1 5-7 0-0 1-6 0-4 1-1 0-0 0-0 0-0 0-0 0-3 0-0

Min

G 30:54 G 27:27 G 25:17

22:03

11:21

	USI	ND					
Biggest lead	0 (1st 20:00)	21 (2 nd 19:46)					
Best Scoring Run	9(2 nd 14:03)	9(1 st 8:26)					
Lead Changes		0					
Times Tied	0						
Time with Lead	00:00	39:43					

Points from	USI	ND	Period by Period Scoring									
Turnovers	14	10		1st	2nd	TOT						
Paint	30	26	USI	25	45	70						
Second Chance	12	10	USI	25	45	70						
Fast Breaks	7	0	ND	42	40	82						
Bench	22	7	ND	42	40	62						

31.09

25.0% 0% 38.5% 0.0% 78.6% 34.5% 11.8% 73.3%

46.2% 50.0% 100% 35.7% 35.7% 87.5% 40.7% 41.7% 90.0%

FG%

3PT% FT% 2-8 0-1

FT% 3PT% FT% iM FG% 3PT% FT% 0-1 10-26 0-9 11-14 19-55 2-17 11-15

FG% 3PT% FT% d FG%

3PT% 5-14 FT% 7-8 3M FG% 22-54 3PT% 10-24 FT% 9-10

| Shooting By Period | FG% | 12-26 | 46.3 | 3PT% | 5-10 | 50.0 | FT% | 2-2 | 100 | 4 | FG% | 10-28 | 35.3 |

Nov. 22, 2022 Purcell Pavilion (South Bend, IN)

МСДД Bowling Green - 66

NO. Name

14 Sam Towns
2 Leon Ayers III
3 Kaden Metheny
13 Chandler Turner
15 Samari Curls
5 Rashaun Agee
1 Brenton Mills
12 Isaac Elsasser
4 Willie Lightfoot
10 Anthony McComb III
3 Askson Watson
Team

Biggest lead

Lead Changes Times Tied Time with Lead

Tota

Bowling Green at Notre Dame

			Office	ais. rvi	an Gro	wei, C	arence A	mstrong, is	seac Daille
۸.	то	ст	Blo	cks	+/-		Shooti	ng By Pe	riod
АЗ	10	31	BS	BA	+/-	1 st	FG%	16-30	53.3%
0	0	0	0	0	-12		3PT%	4-10	40.0%
2	0	0	0	2	-11		FT%	4-5	80%
3	1	2	0	1	-8	2 ^{nc}	FG%	10-30	33.3%
2	1	0	0	0	-6		3PT%	2-11	18.2%
1	5	1	0	0	-9		FT%	4-4	100%
0	0	0	3	1	-4	GN	IFG%	26-60	43.3%
0	1	0	0	0	-9		3PT%	6-21	28.6%
0	0	0	0	0	-13		FT%	8-9	88.9%
0	0	0	0	0	-6		Dead	Ball Rebo	unds: 1, 0
0	0	0	0	0	-1				
0	0	0	0	0	-1				
	0								
٥									

8 8 3 3 4 -16

Notre	Dame - 82		Re	cord: 5-	0													
				FG	3P	FT	Re	bou	ınds	Fo	uls	TD	AS	то	ет	Blo	cks	+/-
NO.	Name		Min	M-A	M-A	M-A	OR	DR	TOT	PF	FD		73	.0	٥.	BS	BA	T /-
14	Nate Laszewski	F 3	38:01	6-10	4-6	6-6	0	3	3	0	4	22	3	1	0	0	0	17
1	JJ Starling	G 3	32:44	10-11	1-1	2-4	0	6	6	2	2	23	3	2	3	1	1	22
3	Trey Wertz	G 3	36:00	2-8	1-5	0-0	0	3	3	2	2	5	6	1	2	0	1	21
5	Cormac Ryan	G 3	38:42	3-9	0-4	2-2	0	6	6	2	1	8	1	0	0	1	0	16
23	Dane Goodwin	G 3	37:36	4-9	1-3	2-2	0	6	6	2	2	11	1	0	2	2	0	11
2	Ven-Allen Lubin	1	16:10	6-9	0-1	0-0	1	3	4	0	1	12	2	0	0	0	1	-5
13	Dom Campbell	(00:47	0-0	0-0	1-2	0	0	0	0	1	1	0	0	0	0	0	-2
Tear	n						2	1	3			0		1				
Tota	ls			31-56	7-20	13-16	3	28	31	8	13	82	16	5	7	4	3	16

26-60 6-21 8-9 6 24 30 13 8 66

FG M-A 4-6 6-14 2-6 3-6 4-9 5-12 0-2 0-1 1-3 0-0 1-1

19:08 32:28 29:21 29:57 35:25 20:52 09:43 10:20 10:22 01:12 01:12

2 (1st 19:42) 18 (2nd 0:25)

Best Scoring Run 7(2nd 10:55) 17(2nd 0:25)

Technical Fouls::NONE Points from Turnovers BG 40 26 ND 42

st FG% 3PT% FT% and FG% 3PT% FT% 3M FG% 3PT% FT% 5-14 9-10 17-26 2-6 4-6 31-56 7-20 13-16 35.7% 90% 65.4% 33.3% 66.7% 55.4% 35.0% 81.3% GAME ST. BONAVENTURE, 63 NOTRE DAME, 51 Nov. 25, 2022 UBS Arena (Elmont, NY) Official Basketball Box Score - Final

Notre Dame at St. Bonaventure

11/25/22 UBS Arena, Elmont
2022-23 Men's Basketball NC44 Notre Dame - 5 Rebounds Fouls
OR DR TOT PF FD NO. Name 14 Nate Laszewsk 14 Nate Laszewsk
1 JJ Starling
3 Trey Wertz
5 Cormac Ryan
23 Dane Goodwin
2 Ven-Allen Lubin
25 Matt Zona
4 Alex Wade 1 2 4 2 13 0 0 4 Alex Wade Totals Fecord: 4:

Min	FG
Min	M-A
F 16:53	3-5
F 30:56	3-9
F 36:50	7-12
G 40:00	4-13
G 40:00	2-8
23:07	2-6
03:10	0-0
09:04	1-1

0 Barry Evans
2 Yann Farell
32 Chad Venning
1 Kyrell Luc
5 Daryl Banks III
4 Moses Flowers
11 Anouar Mellouk 0-0 1 3-4 4 0-0 4 4-4 0 2-2 0 0-0 0 0-0 0 0-1 2-7 0-0 4-6 2-5 1-4 0-0 1 14 11 4 3 0 0 0 10 7 4 3 0 3 3 1 2 0 35 Anquan Hill 1-1 1-1 0-0 0 UND SBU 8 8 30 18 9 9 9 0 6 10 8 Biggest lead 0 (1st 20:00) 13 (1st 8:48) Turnovers Best Scoring Run 4(1st 6:31) 6(1st 13:54) Paint Second Chance HND 20 31 51 Lead Changes Times Tied 0
Time with Lead 00:00 39:23 Fast Breaks

GAME #20/20 MICHIGAN ST, 52 NOTRE DAME, 70 Nov. 30, 2022 Purcell Pavilion (South Bend, IN)

Michigan St. at Notre Dame NC44

28.69

100

40.7% 40.0% 100% 38.9% 33.3% 100.0%

55.29

61.5% 40% 44.0% 23.1% 8-13 2-5 2-5 11-25 3-13 3-3 27-54 11-26 1009

50.0% 42.3%

Be Le Tir Tir

10-27 2-7 2-2

11-27 2-5 4-4 21-54 4-12

3PT% FT%

Michigan St. FG M-A | 3P | FT | Rebounds | Fouls | NO. Name NO. Name

10 Joey Hauser
22 Mady Sissoko
1 Pierre Brooks
2 Tyson Walker
11 A.J. Hoggard
0 Jaxon Kohler
43 Jason Whitens
5 Tre Holloman
15 Carson Cooper BS BA
0 0
0 0
0 1
0 1
2 1
0 0
0 0
0 0
0 0 -20 -6 -12 -21 -16 -5 -2 6-13 0 1 0 2 3 1 0 G 22:20 G 28:49 G 36:32 G 32:18 07:18 13:52 2-5 1-4 4-13 5-13 1-2 0-0 1-2

22	Mady Sissoko	С	22:20	2-5	0-0	0-0	2	6	8	2	1	4	1	1	0	0	0	-6	FT%
1	Pierre Brooks	G	28:49	1-4	1-3	0-0	0	3	3	1	2	3	0	0	0	0	1	-12	2 nd FG%
2	Tyson Walker	G	36:32	4-13	2-4	2-2	0	4	4	2	1	12	2	2	2	0	1	-21	3PT%
11	A.J. Hoggard	G	32:18	5-13	1-4	4-4	0	3	3	4	5	15	3	3	0	2	1	-16	FT%
0	Jaxon Kohler		07:18	1-2	0-0	0-0	0	1	1	1	1	2	0	1	0	0	0	-5	GM FG%
43	Jason Whitens		13:52	0-0	0-0	0-0	0	1	1	0	0	0	0	0	1	0	0	-2	3PT%
5	Tre Holloman		11:21	1-2	0-0	0-0	0	1	1	1	0	2	1	0	0	0	0	-6	FT%
15	Carson Cooper		08:31	1-2	0-0	0-0	0	0	0	1	1	2	0	0	0	0	0	-8	Dead B
14	Davis Smith		03:11	0-0	0-0	0-0	0	0	0	0	0	0	0	0	0	0	0	6	
Tear	m						1	0	1			0		1					
													-						
Tota	als			21-54	4-12	6-6	3	26	29	12	12	52	8	8	4	2	3	-18	
	als			21-54	4-12	6-6	3	26	29	12	12	52				_	-	-18 ONE	
Tota	Dame - 70		Rec	21-54 cord: 6-1		6-6	3	26	29	12	12	52				_	-		
Tota			Rec			6-6			29 nds		12 ouls		Т	echr	ical	Foul	-	ONE	Shootin
Tota			Red	ord: 6-1			Re	ebou		Fo			Т		ical	Foul	ls::N		
Tota	Dame - 70	F	Min	ord: 6-1	3P	FT	Re	ebou	nds	Fo	ouls		Т	echr	ical	Foul	s::N	ONE	Shootin
Notre NO.	Dame - 70	F G	Min 38:31	FG M-A	3P M-A	FT M-A	Re or	ebou	nds тот	Fo	ouls FD	TP	AS	TO	ical	Foul Blo	ls::N	+/-	Shootin
Notre NO.	Dame - 70 Name Nate Laszewski		Min 38:31	FG M-A 4-9	3P M-A 1-4	FT M-A 0-0	Re or	bou DR 7	nds тот 8	Fo	ouls FD 4	TP	AS 2	TO 0	ical	Blo BS	ls::N	+/- 18	Shootin 1st FG% 3PT%
Notre NO.	Dame - 70 Name Nate Laszewski JJ Starling	G	Min 38:31 32:03 38:26	FG M-A 4-9 6-14	3P M-A 1-4 0-7	FT M-A 0-0 2-3	Re or 1	DR 7	nds TOT 8 4	FC PF 2	ouls FD 4	TP 9 14	AS 2 2 2	TO 0 0	ST 1	Blo BS 0 2	ls::N	+/- 18 14	Shootin 1 st FG% 3PT% FT%
Notre NO. 14 1 3	Dame - 70 Name Nate Laszewski JJ Starling Trey Wertz	G G	Min 38:31 32:03 38:26	FG M-A 4-9 6-14 2-6	3P M-A 1-4 0-7 2-4	FT M-A 0-0 2-3 2-2	Re or 1 1	DR 7 3 4	nds TOT 8 4 4	FC PF 2 1 2	puls FD 4 2	TP 9 14 8	AS 2 2 7	TO 0 0 3	ST 1 1 0	Blo BS 0 2 0	ls::N	+/- 18 14 18	Shootin 1st FG% 3PT% FT% 2 nd FG%
Notre NO. 14 1 3 5	Dame - 70 Name Nate Laszewski JJ Starling Trey Wertz Cormac Ryan	G G	Min 38:31 32:03 38:26 40:00	FG M-A 4-9 6-14 2-6 8-11	3P M-A 1-4 0-7 2-4 6-7	FT M-A 0-0 2-3 2-2 1-2	Re OR 1 1 0 0	DR 7 3 4 3	nds TOT 8 4 4 3	FC PF 2 1 2 3	9 FD 4 2 1 2	9 14 8 23	AS 2 2 7	TO 0 0 3 2	ST 1 1 0 0	Blo BS 0 2 0	Is::N	+/- 18 14 18	Shootin 1 st FG% 3PT% FT% 2 nd FG% 3PT%

27-54 11-26 5-8 4 26 30 12 12 70 13 6 2 3 2 18

							Tec	chnica	I Fouls
	MSU	ND	Points from	MSU	ND				
Biggest lead	2 (1 st 18·15)	23 (1st 4:33)	Turnovers	6	10	Period	,		
		- (,	Turriovers	-			1st	2nd	TOT
Best Scoring Run	6(1 st 0:36)	10(1st 13:23)	Paint	26	26	MSU	24	28	52
Lead Changes		1	Second Chance	6	0	MSU	24	28	52
Times Tied		1	Fast Breaks	4	5	ND	42	28	70
Time with Lead	00:07	36:44	Bench	6	4	ND	42	26	70

GAME SYRACUSE, 62 • NOTRE DAME, 61 Dec. 3, 2022 Purcell Pavilion (South Bend, IN)

NC44

Syracuse at Notre Dame Purcell Pavilion at the Joyce Center, No

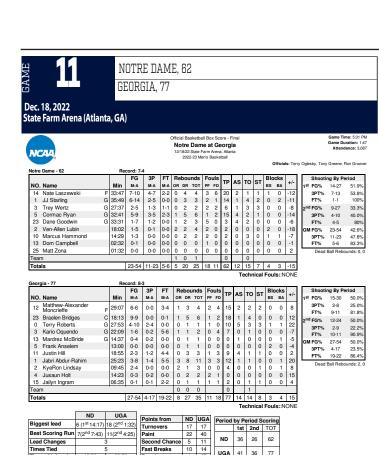
AS TO ST BIOCKS M-A OR DR TOT PF FD TP Shootii 1st FG% 3PT% FT% 2nd FG% 3PT% FT% GM FG% 3PT% FT% 50.0% 30.0% 100% NO. Name NO. Name

O Chris Bell
13 Benny Williams
14 Jesse Edwards
3 Judah Mintz
11 Joseph Girard III
5 Justin Taylor
2 John Bol Ajak
10 Symir Torrence
Team 15-30 Min MA
F 10:10 1-2
F 21:50 1-4
C 40:00 10:15
G 38:17 4-10
G 37:25 9-18
29:43 2-5
18:17 1-3
04:18 0-1 M-A M-A 0-1 0-0 0-1 0-0 0-0 2-2 0-3 1-2 2-10 0-0 1-3 0-0 0-0 0-0 0-0 0-0 0 2 0 0 5 9 0 2 0 5 0 4 0 0 0 0 0 0 0 3-10 2-2 2 0 14 2 5 4 0 1 0 3 0 0 0 0 2-2 13-28 0-8 1-2 28-58 3-18 3-4 46.4% 0.0% 50% 0 1 1 0 48.3% 16.7% 75.0% Totals 28-58 3-18 3-4 5 25 30 9 Technical Fouls: Girard III 2nd 8:18

Notre	Dame - 61		Red	ord: 6-2															_			
				FG	3P	FT	Re	bou	ınds	Fo	uls	ТР	۸.	то	ст	Blo	cks	+/-		Shootii	ng By Pe	riod
NO.	Name		Min	M-A	M-A	M-A	OR	DR	TOT	PF	FD	11-	AS	10	31	BS	BA	+/-	1 st	FG%	13-29	44.8%
14	Nate Laszewski	F	33:50	1-6	0-2	0-0	1	6	7	1	0	2	3	2	1	1	0	0		3PT%	8-18	44.4%
-1	JJ Starling	G	27:54	3-9	1-6	0-0	0	1	1	1	1	7	1	0	1	0	0	-4		FT%	1-2	50%
3	Trey Wertz	G	30:15	2-9	2-9	0-0	1	2	3	2	1	6	1	4	1	0	0	6	2 nd	FG%	10-31	32.3%
5	Cormac Ryan	G	35:10	5-11	4-8	0-0	0	3	3	0	1	14	3	2	1	1	0	-4		зрт%	3-15	20.0%
23	Dane Goodwin	G	35:49	6-13	3-4	1-1	4	5	9	1	1	16	3	0	0	0	0	-3		FT%	3-3	100%
2	Ven-Allen Lubin		18:16	4-6	0-0	2-3	4	4	8	0	2	10	1	0	0	0	0	-3	GM	FG%	23-60	38.3%
10	Marcus Hammond		18:46	2-6	1-4	1-1	0	2	2	1	3	6	3	0	0	1	0	3		3PT%	11-33	33.3%
Tear	n					•	2	2	4			0		2						FT%	4-5	80.0%
Tota	ls			23-60	11-33	4-5	12	25	37	6	9	61	15	10	4	3	0	-1		Dead	Ball Rebo	unds: 0, 0
							•						Te	echn	ical	Fou	s::N	ONE				

	01/10								
	SYR	UND	Points from	CVD	UND				
iggest lead	E (200d 2-20)	5 (1st 16:04)				Period	by Pe	erioa S	coring
	- \ -/	3 (1110.04)	Turnovers	13	6		1st	2nd	TOT
est Scoring Run	7(1st 6:20)	6(2 nd 0:29)	Paint	34	18				
ead Changes	1	2	Second Chance	8	17	SYR	35	27	62
mes Tied	1	2	Fast Breaks	4	0	UND	35	26	61
me with Lead	19:04	12:15	Bench	7	16	UND	33	20	61

10MARQUETTE, 79 GAME NOTRE DAME, 64 Dec. 11, 2022 Purcell Pavilion (South Bend, IN) Official Basketball Box Score - Final Marquette at Notre Dame Purceil Pavilion at the Joyce Center, Notre Da 2022-23 Men's Basketball NC44 FG Min M-A F 29:07 4-10 F 32:45 7-10 | Text | NO. Name 12 Olivier-Maxence Prosper 13 Oso Ighodaro 3PT% FT% ad FG% 3PT% FT% M FG% 3PT% FT% 22.2% 50% 48.6% 28.6% 100% 47.8% 26.1% 69.2% 2-9 4-8 4-8 18-37 4-14 5-5 32-67 6-23 9-13 1 Kam Jones
4 Stevie Mitchell
11 Tyler Kolek
23 David Joplin
5 Chase Ross
22 Sean Jones
21 Ben Gold
25 Caleb Kozinski
40 Keeyan Itejere
41 Jonah Lucas
42 Michael Kennedy
51 RJ Walson Kam Jones G 35:00 G 18:42 0 0 0 0 1 0 0 0 0 0 35:06 17:27 14:49 14:49 08:30 03:29 01:01 01:01 01:01 01:01 01:01 otre Dame - 64 Min M-A F 32:31 7-15 G 32:34 4-12 3P M-A 3-7 2-3 FT Rebounds
MAA OR DR TOT
3-4 3 4 7
2-4 2 2 4
1-2 0 3 3
2-2 0 3 3
2-2 0 0 2 2
0-0 2 2 4
0-0 1 3 4
0-0 0 0 0 0
0-0 0 1 1
0-0 0 0 0 0
1 3 4 ST Blocks BS BA 0 0 0 0 0 2 1 0 0 0 1 0 0 0 0 0 1 1 1 0 0 0 0 0 0 0 0 0 0 0 0 0 0 0 0 35.79 33.39 62.59 NO. Name 10-28 4-12 5-8 13-27 6-13 3-4 23-55 10-25 8-12 14 Nate Laszewski 1 JJ Starling 0 0 1 2 3 2 2 1 4 2 0 0 3 1 0 0 0 0 0 0 -17 -13 -14 -13 -16 -3 -1 2 0 3PT% FT% od FG% 3PT% FT% M FG% 3PT% FT% 20 12 7 7 6 4 8 0 0 1 JJ Starling 3 Trey Wertz 5 Cormac Ryan 23 Dane Goodwin 2 Ven-Allen Lubin 10 Marcus Hammond 25 Matt Zona 13 Dom Campbell 12 Tony Sanders Jr. Team G 32:34 G 29:26 G 25:54 G 36:59 15:37 23:53 01:37 01:01 00:28 2-6 2-5 3-8 2-3 3-5 0-1 0-0 0-0 2-5 1-4 0-2 0-0 2-3 0-1 0-0 0-0 2 3 3 1 3 1 4 0 2 0 0 0 0 0 48.1% 46.2% 75% 41.8% 40.0% 66.7% 23-55 10-25 8-12 9 23 32 16 12 64 13 10 1 4 3 -15 MARQ ND Biggest lead 20 (2nd 2:57) 3 (1st 12:25) Turnovers
Paint
Second Chance 10 7 50 22 22 7 Best Scoring Run 11(2nd 4:16) 8(2nd 10:41) 34 45 79 Fast Breaks Times Tied 2 2 Time with Lead 31:44 03:56



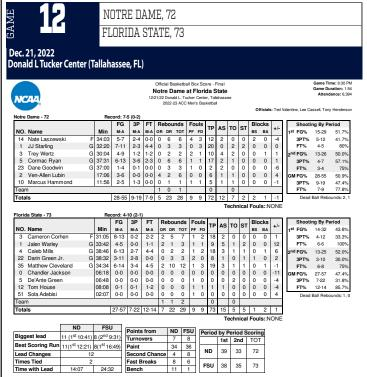
36

UGA 41

4 27

Time with Lead 12:30 23:50

Bench



13

JACKSONVILLE, 43 NOTRE DAME, 59

Dec. 27, 2022 Purcell Pavilion (South Bend, IN)

NC44

Jacksonville at Notre Dame
2 Purcell Pavilon at the Joves Center Motre Dame

Jacks	Oliville - 43		nec	2010: 7-4															
				FG	3P	FT	Re	bou	nds	Fo	uls	TP	•	то	от.	Blo	cks		lΓ
NO.	Name		Min	M-A	M-A	M-A	OR	DR	TOT	PF	FD	IP	AS	10	51	BS	BA	+/-	15
15	Osayi Osifo	F	13:51	0-1	0-0	0-0	0	4	4	4	0	0	0	3	0	1	1	-8	iΙ
3	Kevion Nolan	G	36:53	3-14	2-6	1-2	1	8	9	1	5	9	3	3	3	0	2	-8	i I
10	Gyasi Powell	G	34:35	4-9	0-2	4-4	0	2	2	1	2	12	1	3	0	0	0	-12	2 ^r
11	Jordan Davis	G	37:44	3-8	1-2	0-0	0	5	5	0	0	7	2	2	0	0	1	-14	i I
20	Jarius Cook	G	02:47	0-1	0-0	0-0	0	0	0	0	0	0	0	0	1	0	0	1	i I
0	Omar Payne		23:53	5-6	0-0	0-0	1	8	9	3	1	10	0	2	1	2	0	-6	G
2	Dylan O'Hearn		34:29	2-7	1-4	0-0	2	5	7	1	0	5	0	2	0	1	0	-18	i I
23	Sejr Deans		05:29	0-2	0-0	0-0	1	0	1	1	0	0	0	0	0	0	0	-8	i I
22	Jalen Nesmith		06:25	0-0	0-0	0-0	0	0	0	0	0	0	0	1	0	0	0	-3	· -
1	Oumar Koureissi		02:16	0-0	0-0	0-0	0	0	0	0	0	0	0	0	0	0	0	-2	i
14	Carson Brown		01:38	0-1	0-1	0-0	0	0	0	0	0	0	0	0	0	0	0	-2	i
Tear	n		•	•		•	1	1	2			0		1					i
Tota	ls			17-49	4-15	5-6	6	33	39	11	8	43	6	17	5	4	4	-16	ĺ

| Shooting By Pi
| 1st FG% 8-27
| 3PT% 3-9
| FT% 0-0
| 2nd FG% 9-22
| 3PT% 1-6
| FT% 5-6
| GM FG% 17-49
| 3PT% 4-15
| FT% 5-6
| Dand Ball Balu Balu 0% 40.9% 16.7% 83.3% 34.7% 26.7% 83.3%

WOU C	Daille - 35		nec	coru. o-s														
				FG	3P	FT	Re	bou	ınds	Fo	uls	TP	AS	то.		Blo	cks	+/-
NO.	Name		Min	M-A	M-A	M-A	OR	DR	TOT	PF	FD	IP	AS	10	51	BS	BA	+/-
14	Nate Laszewski	F	32:06	2-5	0-3	1-1	0	7	7	1	5	5	0	2	0	1	0	12
1	JJ Starling	G	30:19	5-12	1-3	0-1	3	5	8	2	1	11	3	3	0	0	1	13
3	Trey Wertz	G	27:50	3-7	0-3	0-0	0	3	3	0	1	6	2	0	2	1	0	4
5	Cormac Ryan	G	31:48	2-9	1-6	1-1	0	0	0	2	1	6	1	1	1	0	0	5
23	Dane Goodwin	G	29:46	5-12	2-5	0-0	1	1	2	1	2	12	3	0	2	0	2	4
2	Ven-Allen Lubin		15:42	1-4	0-0	0-0	0	3	3	1	0	2	1	0	1	1	1	13
10	Marcus Hammond		24:19	6-11	3-7	0-1	0	3	3	1	1	15	3	0	1	1	0	19
4	Alex Wade		01:38	0-1	0-0	0-0	0	0	0	0	0	0	0	0	0	0	0	2
12	Tony Sanders Jr.		01:38	0-0	0-0	0-0	0	0	0	0	0	0	0	1	0	0	0	2
13	Dom Campbell		01:38	0-0	0-0	0-0	0	2	2	0	0	0	0	0	0	0	0	2
24	Robby Carmody		01:38	0-0	0-0	0-0	0	0	0	0	0	0	0	0	0	0	0	2
25	Matt Zona		01:38	1-1	0-0	0-0	1	0	-1	0	0	2	0	0	0	0	0	2
Tean	n						1	2	3			0		0				_
Tota	ls			25-62	7-27	2-4	6	26	32	8	11	59	13	7	7	4	4	16

,		Shooti	ng By Pe	riod
-	1 st i	G%	9-31	29.0%
2	1	BPT%	2-16	12.5%
3		T%	1-2	50%
1	2 nd l	FG%	16-31	51.6%
5		3PT%	5-11	45.5%
1	1	FT%	1-2	50%
3	GMI	FG%	25-62	40.3%
9	;	3PT%	7-27	25.9%
2		FT%	2-4	50.0%
2	1	Dead	Ball Rebo	unds: 0, 0
>	l			

7 (1st 11:14) 16 (2nd 1:51) Best Scoring Run 7(1st 11:14) 9(2nd 8:46) Lead Changes 13:58 21:47 Time with Lead

oints from	JU	ND	Perio	d by F	Period S	Scoring
urnovers	5	17		1st	2nd	TOT
aint	20	34				
econd Chance	4	6	JU	19	24	43
ast Breaks	2	7	ND	21	38	59
ench	15	19	IND	21	30	39

#14/16 MIAMI, 76 NOTRE DAME, 65

Dec. 30, 2022 Purcell Pavilion (South Bend, IN)

NC44

GAME

Miami (FL) at Notre Dame

Miam	i (FL) - 76		Re	cord: 13	3-1 (4-0)															
				FG	3P	FT	Re	bou	nds	Fo	uls	1	AS			Blo	cks		Shoot	ing By Pe	eriod
NO.	Name		Min	M-A	M-A	M-A	OR	DR	TOT	PF	FD	IP	AS	10	51	BS	BA	+/-	1st FG%	12-26	46.29
15	Norchad Omier	F	29:39	8-11	0-0	2-4	3	4	7	3	2	18	0	0	2	3	0	14	3PT%	3-9	33.39
2	Isaiah Wong	G	35:57	4-11	0-4	7-7	1	3	4	1	5	15	3	2	1	0	1	13	FT%	6-10	609
11	Jordan Miller	G	34:28	4-9	0-1	4-8	4	4	8	3	5	12	2	2	2	0	1	10	2 nd FG%	17-31	54.89
24	Nijel Pack	G	30:45	8-13	5-8	0-0	0	3	3	3	1	21	0	1	4	0	0	14	3PT%	2-8	25.09
55	Wooga Poplar	G	19:03	2-5	0-1	0-0	0	2	2	0	0	4	1	0	0	0	2	-2	FT%	7-10	709
0	AJ Casey		10:21	0-0	0-0	0-0	0	3	3	0	0	0	0	1	0	0	0	-3	GM FG%	29-57	50.99
4	Bensley Joseph		23:23	1-6	0-3	0-0	0	1	1	0	0	2	0	2	0	0	0	2	3PT%	5-17	29.49
1	Anthony Walker		05:32	1-1	0-0	0-1	1	1	2	1	2	2	0	0	0	0	0	1	FT%	13-20	65.09
5	Harlond Beverly		10:52	1-1	0-0	0-0	0	1	1	0	0	2	4	1	2	0	0	6	Dead	Ball Rebo	ounds: 3.
Tear	n						0	1	1			0		0		•					
Tota	ıls			29-57	5-17	13-20	9	23	32	11	15	76	10	9	11	3	4	11			
													Τ.			F	N.I	ONIE			

ord: 9-6 (9-5)

FG 3P F Rebounds Fouls

MA MA MA 0-7 P 9 2 3

38 25 1-1 2 7 9 2 3

6-9 35 0-0 0 3 3 4 0

2-10 28 20 9 9 2 2 1

7-11 0-1 0-0 1 1 2 0 0

2-4 0-0 1-2 2 0 2 2 1

0-8 25 2 1 1 2 2 0 2 2

0-9 0-0 0 0 0 1 0 0 1

1 0 1 0 0 0 0 1 1 2 1

0-0 0 0 0 1 2 1

1 2 3 | FG | Max | NO. Name

14 Nate Laszewski
1 JJ Starling
3 Trey Wertz
5 Cormac Ryan
23 Dane Goodwin
2 Ven-Allen Lubin
10 Marcus Hammond
13 Dom Campbell
Team FF% 3PT% FT% 3PT% 3PT% FT% M FG% 3PT% FT% 13-27 4-10 4-5 12-29 5-14 2-2 25-56 9-24 6-7 40.09 20:24 32:12 35:11 30:20 18:46 27:32 03:41 41.4% 35.7% 100% 44.6% 37.5%

	MIA	ND
Biggest lead	14 (2 nd 5:59)	3 (1 st 0:49)
Best Scoring Run	9(2 nd 8:28)	8(1st 5:36)
Lead Changes	4	
Times Tied	3	
Time with Lead	34:53	02:43

16

Dean E. Smith Center (Chapel Hill, NC)

Points from	MIA	ND	Period	by P	eriod S	Scoring
Turnovers	25	7		1st	2nd	TOT
Paint	42	30		33		70
Second Chance	9	10	MIA	33	43	76
Fast Breaks	10	0	ND	34	31	65
Bench	6	17	ND	34	31	60

NOTRE DAME, 63

BOSTON COLLEGE, 70

Jan. 3, 2023 Conte Forum (Chestnut Hill, Mass.)

NC44

Biggest lead

Lead Changes
Times Tied
Time with Lead

38.5% 75% 31.0% 31.3% 33.3% 40.0% 34.5% 50.0%

NC44

GAME

Jan. 7, 2023

NOTRE DAME, 64

NORTH CAROLINA, 81

ing By Period
12-31 38.7%
4-8 50.0%
0-3 0%
13-29 44.8%
3-10 30.0%
7-11 63.6%
25-60 41.7%
7-18 38.9%
7-14 50.0%

50.09 50.09 44.49 45.59 33.39 709 47.79

Official Basketball Box Score - Final

Notre Dame at North Carolina

01/07/23 Smith Center, Chapel Hill

2022-23 Men's Basketball

Fecord: 8-7 (0-4)

Min	MA	MA
F 34:54	2-7	0-5
G 26:57	6-14	3-6
G 35:20	2-9	2-5
G 34:10	5-11	1-6
G 34:50	6-12	3-5
O0:44	0-0	0-0
21:38	2-5	1-2
O9:27	1-2	0-0 NO. Name M-A OR DR TOT BS BA
0 0 0
0 3
1 0 0
0 0 0
0 0 0
0 0 0
0 0 0 PF FD
4 1
2 2
3 1
0 2
2 4
1 1
3 0
2 1 6 3 3 16 2 0 6 2 0 11 0 1 16 2 0 1 0 0 5 1 1 2 0 0 3PT% 5-13 FT% 3-4 d FG% 9-29 3PT% 5-16 FT% 2-6 M FG% 24-60 3PT% 10-29 FT% 5-10

M-A OR DR TOT
2-2 0 6 6
1-4 0 3 3
0-0 0 1 1
0-0 2 3 5
1-2 2 4 6
1-2 1 0 1
0-0 1 2 3
0-0 0 1 1 NO. Name

14 Nate Laszewski
1 JJ Starling
3 Trey Wertz
5 Cormac Ryan
23 Dane Goodwin
2 Ven-Allen Lubin
10 Marcus Hammond
25 Matt Zona
Team

Bosto	n College - 70		Re	cord: 8-														
				FG	3P	FT	Re	bou	ınds	Fo	uls	ТР	AS	то	от	Blo	cks	+/-
NO.	Name		Min	M-A	M-A	M-A	OR	DR	TOT	PF	FD	115	АЗ	10	31	BS	BA	+/-
1	T.J. Bickerstaff	F	15:40	1-1	0-0	0-2	1	3	4	1	1	2	0	2	0	0	0	-10
10	Prince Aligbe	F	24:28	5-8	0-2	5-6	2	5	7	1	3	15	1	2	0	0	0	0
3	Jaeden Zackery	G	36:41	7-10	1-2	3-5	1	3	4	3	4	18	3	1	0	0	0	7
5	DeMarr Langford Jr.	G	35:58	1-6	0-0	2-2	1	6	7	0	2	4	8	1	0	0	0	8
11	Makai Ashton-Langford	G	32:11	5-12	1-4	1-2	0	1	1	2	2	12	2	2	0	1	1	3
12	Quinten Post		24:42	5-9	0-1	0-0	2	7	9	0	3	10	1	1	0	2	0	17
24	CJ Penha		08:53	1-2	0-1	1-2	0	0	0	1	2	3	0	0	1	0	0	4
45	Mason Madsen		15:10	2-4	0-2	0-0	0	2	2	1	0	4	2	0	0	0	0	3
21	Devin McGlockton		06:17	1-2	0-0	0-0	0	3	3	3	0	2	0	0	0	0	0	3
Tear	n			-	•		1	3	4			0		0				
Tota	ls			28-54	2-12	12-19	8	33	41	12	17	70	17	9	1	3	1	7
													Te	echn	ical	Fou	ls::N	ONE

ND BC

10 (2nd 17:53) 7 (2nd 0:20) Best Scoring Run 7(1st 17:06) 10(2nd 0:20)

37:19

т	Blo	cks	+/-	Sh
•	BS	BA	+/-	1 st FG
1	0	0	-10	3P1
1	0	0	0	FT5
1	0	0	7	2 nd FG
1	0	0	8	3P
1	1	1	3	FT ⁴
1	2	0	17	GM FG
	0	0	4	3P
1	0	0	3	FT*
1	0	0	3	D
	3	1	7	

	Shooti	ng By Pe	riod
st	FG%	15-25	60.0%
	3PT%	1-4	25.0%
	FT%	3-6	50%
nd	FG%	13-29	44.8%
	3PT%	1-8	12.5%
	FT%	9-13	69.2%
BM	FG%	28-54	51.9%
	3PT%	2-12	16.7%
	FT%	12-19	63.2%

						Tec	chnical	Fouls::N
	BC	Points from	ND	ВС	Perio	d by F	Period 9	Scoring
53)	7 (2 nd 0:20)	Turnovers	6	4		1st	2nd	TOT
3)	10(2 nd 0:20)	Paint	24	38			05	
1		Second Chance	4	7	ND	38	25	63
1		Fast Breaks	5	8	вс	34	36	70
	01:43	Bench	8	19	ВС	34	30	70

| Record: 8-8 (0-5) | FT | Rebounds | Fouls | TP | AS TO | ST | Blocks | Res and | Res Notre Dame - 6 NO. Name

14 Nate Laszewski
1 JJ Starling
5 Cormac Ryan
10 Marcus Hammond
23 Dane Goodwin
3 Trey Wertz
25 Matt Zona
13 Dom Campbell
12 Tony Sanders Jr.
24 Robby Carmody
Team # FG% 3PT% FT% nd FG% 3PT% FT% iM FG% 3PT% FT% 25-60 7-18 7-14 7 25 32 16 14 64 11 8 5 1 6 -17

North	Carolina - 81		Re	cord: 11	1.5 (3.2	1						,							
	Octobrilla - O1			FG	3P	FT	Re	bou	nds	Fo	uls	ТP	AS	τo	ST	Blo	cks	+/-	Shoot
NO.	Name		Min	M-A	M-A	M-A	OR	DR	TOT	PF	FD	٠	~~		٠.	BS	BA	•	1st FG%
5	Armando Bacot	F	31:21	9-17	0-0	3-7	6	7	13	2	7	21	4	2	0	2	0	9	3PT%
0	Seth Trimble	G	23:03	1-2	0-1	1-4	0	3	3	2	2	3	4	2	0	2	0	7	FT%
1	Leaky Black	G	22:40	2-7	0-2	0-0	1	6	7	2	0	4	3	0	2	2	0	13	2 nd FG%
2	Caleb Love	G	36:07	6-16	3-6	3-3	0	3	3	3	2	18	2	1	2	0	1	17	3PT%
4	RJ Davis	G	36:13	5-11	2-4	1-2	0	5	5	2	1	13	5	1	3	0	0	14	FT%
14	Puff Johnson		22:08	4-5	2-3	1-1	2	4	6	2	1	11	1	0	0	0	0	13	GM FG%
11	D'Marco Dunn		15:19	2-2	1-1	2-2	1	0	1	1	1	7	0	0	0	0	0	5	3PT%
13	Jalen Washington		06:22	1-2	0-0	0-0	1	2	3	1	0	2	0	2	0	0	0	7	FT%
22	Justin McKoy		03:47	0-1	0-1	0-0	0	0	0	0	0	0	0	0	0	0	0	2	Dead
3	Dontrez Styles		01:30	0-0	0-0	0-0	0	0	0	0	0	0	0	0	0	0	0	-1	1
24	Tyler Nickel		01:30	1-2	0-1	0-0	1	0	1	0	0	2	0	0	0	0	0	-1	l
Tear	n						1	2	3			0		0					l
Tota	ls			31-65	8-19	11-19	13	32	45	15	14	81	19	8	7	6	1	17	
												Te	chnic	al F	ouls	:Lov	e 2 ^{nc}	7:21	

ND UNC Points from 3 (1st 13:10) 18 (2nd 1:33) Tunnager	ND	UNC				
			Period	by Pe	eriod S	corina
3 (1 st 13:10) 18 (2 st 1:33) Turnovers	12	13		1st	2nd	TOT
Best Scoring Run 7(1st 13:10) 9(1st 8:05) Paint	26	36	+			
_ead Changes 4 Second Chance	9	12	ND	28	36	64
Times Tied 2 Fast Breaks	4	9	UNC			
Time with Lead 02:51 34:22 Bench	12	22	UNC	41	40	81

14

GEORGIA TECH, 72 NOTRE DAME, 73 (OT)

Jan. 10, 2023 Purcell Pavilion (South Bend, IN)

NCAA

Official Basketball Box Score - Final
Georgia Tech at Notre Dame
01/10/23 Purcell Pavilion at the Joyce Center, Notre Dame

Game Time: 7:00 Pt Game Duration: 2:1

Attendance: 4,502

36.0% 44.4% 66.7% 46.7% 23.1% 80% 50.0% 100.0% 100% 42.4% 37.5% 73.7%

Geor	ia Tech - 72		Re	cord: 84	B (1-5)														_		
				FG	3P	FT	Re	bou	nds	Fo	uls	TD	AS	τ0	ОТ.	Blo	cks		Shooti	ng By Pe	eriod
NO.	Name		Min	M-A	M-A	M-A	OR	DR	TOT	PF	FD	IP	AS	10	51	BS	BA	+/-	1st FG%	12-32	37.5%
4	Ja'von Franklin	F	44:57	5-7	0-0	2-4	6	6	12	1	3	12	3	0	1	4	0	2	3PT%	4-15	26.7%
24	Rodney Howard	С	13:02	1-3	0-0	0-0	2	1	3	2	0	2	0	1	1	0	0	-12	FT%	1-2	50%
0	Lance Terry	G	34:55	1-9	0-4	2-2	0	2	2	3	3	4	1	0	1	0	3	-13	2 nd FG%	13-27	48.1%
3	Dallan "Deebo" Coleman	G	27:11	2-8	0-6	2-2	0	4	4	2	3	6	1	1	0	0	0	-3	3PT%	3-9	33.3%
13	Miles Kelly	G	39:06	3-10	3-7	2-2	1	2	3	2	1	11	1	4	3	0	0	2	FT%	7-8	87.5%
5	Deivon Smith		36:10	7-12	2-4	0-0	2	8	10	4	4	16	7	4	0	1	2	7	:OTFG%	2-7	28.6%
11	Tristan Maxwell		11:01	1-5	1-3	0-0	0	2	2	2	0	3	0	1	0	0	0	11	3PT%	1-3	33.3%
1	Kyle Sturdivant		18:38	7-12	2-3	2-2	0	2	2	2	1	18	1	0	1	0	1	1	FT%	2-2	100%
Tea	n			-			3	1	4			0		3		•			GM FG%	27-66	40.9%
Tota	ls			27-66	8-27	10-12	14	28	42	18	15	72	14	14	7	5	6	-1	3PT%	8-27	29.6%
							_			_			T	echn	ical	Fou	le::N	ONE	FT%	10-12	83.3%
																			Dead	Ball Rebo	unds:1,0

Notre	Dame - 73		Ro	cord: 94	8 (1.5)														Deau	Dall Ne
				FG	3P	FT			nds	Fo		ΤP	ΔS	то	ST		cks	+/-	Shootii	,
NO.	Name		Min	M-A	M-A	M-A	OR	DR	TOT	PF	FD		~~		٠.	BS	BA		1st FG%	9-25
14	Nate Laszewski	F	41:41	4-8	1-4	5-6	0	7	7	3	6	14	1	2	2	1	1	-2	3PT%	4-9
3	Trey Wertz	G	36:31	2-7	2-4	0-2	0	4	4	3	1	6	3	0	1	1	0	7	FT%	8-12
5	Cormac Ryan	G	39:39	5-12	1-4	0-0	1	1	2	1	2	11	3	1	2	2	2	7	2 nd FG%	14-30
10	Marcus Hammond	G	19:55	2-6	2-5	1-1	0	0	0	1	1	7	0	2	0	1	0	-14	3PT%	3-13
23	Dane Goodwin	G	41:34	6-11	1-3	6-7	2	10	12	2	5	19	2	3	1	1	1	-3	FT%	4-5
1	JJ Starling		38:22	6-12	2-4	2-3	1	2	3	4	3	16	3	4	1	0	0	8	:OTFG%	2-4
25	Matt Zona		03:11	0-0	0-0	0-0	0	0	0	1	0	0	0	1	0	0	0	4	3PT%	2-2
13	Dom Campbell		04:07	0-3	0-0	0-0	2	1	3	0	0	0	0	0	0	0	1	-2	FT%	2-2
Tear	n						1	1	2			0		1					GM FG%	25-59
Tota	ls			25-59	9-24	14-19	7	26	33	15	18	73	12	14	7	6	5	1	3PT%	9-24
							_						Te	echn	ical	Fou	ls::N	ONE	FT%	14-19

	GT	ND								
Biggest lead	_		Points from	GT	ND	Peri	od b	y Per	iod So	coring
55	,	9 (2 nd 16:06)	Turnovers	17	18		1st	2nd	OT1	TOT
Best Scoring Run	8(2 nd 10:31)	11(1st 12:55)	Paint	32	28	1				
Lead Changes	1	3	Second Chance	14	6	GT	29	36	7	72
Times Tied	1	0	Fast Breaks	6	4	ND	30	35	8	73
Time with Lead	20:00	16:37	Bench	37	16	ND	30	35	8	13

18

NOTRE DAME, 73

SYRACUSE, 78

Jan. 14, 2023 JMA Wireless Dome (Syracuse, NY)

NCAA

GAME

Official Basketball Box Score - Final **Notre Dame at Syracuse** 01/14/23 JMA Wireless Dome, Syracuse 2022-23 Men's Basketball Game Time: 7:00 Pf Game Duration: 1:5

Notre	Dame - 73		Record: 9	9 (1-6)																
			FG	3P	FT	Re	ebou	ınds	Fo	uls	TP	AS	то.	ОТ.	Blo	cks		Shoot	ing By Pe	eriod
NO.	Name	Mi	n M-A	M-A	M-A	OR	DR	TOT	PF	FD	IP	AS	10	51	BS	BA	+/-	1st FG%	14-26	53.8%
14	Nate Laszewski	F 35:4	6 5-8	3-5	1-1	2	8	10	4	2	14	3	0	0	1	0	1	3PT%	9-18	50.0%
1	JJ Starling	3 26:4	4 3-10	0-3	0-0	0	0	0	4	1	6	2	0	0	0	1	-7	FT%	3-4	75%
3	Trey Wertz	38:0	7 4-9	4-8	0-0	1	6	7	1	0	12	4	1	0	0	1	-6	2nd FG%	13-33	39.4%
5	Cormac Ryan	3 26:	3 1-6	1-5	0-0	0	2	2	4	1	3	3	0	1	2	2	3	3PT%	6-19	31.6%
23	Dane Goodwin	38:3	8 6-13	3-9	0-0	1	1	2	2	0	15	6	1	2	0	1	-5	FT%	1-1	100%
10	Marcus Hammond	22:3	6 6-10	4-7	2-2	0	1	1	2	3	18	3	0	0	0	0	-9	GM FG%	27-59	45.8%
2	Ven-Allen Lubin	11:5	6 2-3	0-0	1-2	1	2	3	2	3	5	0	1	0	0	1	-2	3PT%	15-37	40.5%
Tear	n					3	1	4			0		2					FT%	4-5	80.0%
Tota	ls		27-59	15-37	4-5	8	21	29	19	10	73	21	5	3	3	6	-5	Dead	d Ball Rebo	unds: 0, 0
												Te	echn	ical	Foul	s::N	ONE			

Syrac	use - 78	Re	cord: 12	-6 (5-2)																
			FG	3P	FT	Re	bou	nds	Fo	uls	Ŧ	AS	т0		Blo	cks	. 1		Shootii	ng By Pe	eriod
NO.	Name	Min	M-A	M-A	M-A	OR	DR	тот	PF	FD	IP	AS	10	51	BS	BA	+/-	1 st	FG%	14-31	45.2
0	Chris Bell F	34:16	6-9	5-8	0-0	0	3	3	1	0	17	0	0	0	0	0	9		3PT%	5-13	38.5
13	Benny Williams F	10:52	2-4	1-1	0-0	0	3	3	0	0	5	1	1	0	0	0	-6		FT%	3-3	100
14	Jesse Edwards C	36:02	5-9	0-0	3-4	4	11	15	3	5	13	4	2	0	4	1	2	2 nd	FG%	14-23	60.9
3	Judah Mintz G	37:57	3-9	0-3	8-10	0	0	0	2	9	14	8	1	0	0	0	6		3PT%	3-6	50.0
11	Joseph Girard III G	31:23	2-9	1-5	2-2	0	2	2	0	1	7	4	2	0	0	2	-1		FT%	11-15	73.3
1	Maliq Brown	29:08	7-8	0-0	1-2	3	3	6	2	3	15	2	0	1	2	0	11	GM	IFG%	28-54	51.9
5	Justin Taylor	12:17	2-5	1-2	0-0	0	2	2	0	0	5	1	0	0	0	0	2		3PT%	8-19	42.1
10	Symir Torrence	04:07	0-0	0-0	0-0	0	0	0	1	1	0	0	0	0	0	0	-1		FT%	14-18	77.8
55	Mounir Hima	03:58	1-1	0-0	0-0	1	0	1	1	0	2	1	0	0	0	0	3	_	Dead	Ball Rebo	unds: 0
Tear	n			•		1	1	2			0		0		•		•				
Tota	ls		28-54	8-19	14-18	9	25	34	10	19	78	21	6	1	6	3	5				
						•						Τe	chn	ical	Fou	s::N	ONE				

							160	iiiiicai	rouis.
	ND	SYR	Points from	ND	SYR	Desired	b D.	id C	
Biggest lead	12 (2 nd 12:54)	5 (2 nd 0:20)	Turnovers	5	7	Period	1st	2nd	TOT
Best Scoring Run	6(1st 12:56)	7(2 nd 7:36)	Paint	20	36				
Lead Changes	11		Second Chance	8	16	ND	40	33	73
Times Tied	8		Fast Breaks	5	4	SYR	36	42	78
Time with Lead	26:19	07:13	Bench	23	22	SIR	30	*	70

15

 ${\tt FLORIDA~ST,}$

NOTRE DAME,

Jan. 17, 2023 Purcell Pavilion (South Bend, IN) 20

GAME

BOSTON COLLEGE,

NOTRE DAME,

Jan. 21, 2023 Purcell Pavilion (South Bend, IN)

NOTRE DAME GAME BY GAME COMPARISON

				Total		3-Pointe	ers	Free thr	rows		Rebo	ounds	3							
Opponent	Date	Score		FG-FGA	PCT	3FG-3FGA	PCT	FT-FTA	PCT	OFF	DEF	TOT	AVG	PF	Α	то	BLK	STL	PTS	AVG
Radford	11/10/2022	79-76	W	25-48	.521	8-22	.364	21-25	.840	6	26	32	32.0	15	11	10	1	3	79	79.0
Youngstown St.	11/13/2022	88-81	W	33-55	.600	8-15	.533	14-15	.933	7	25	32	32.0	11	11	14	3	4	88	83.5
Southern Ind.	11/16/2022	82-70	W	25-53	.472	9-26	.346	23-28	.821	5	30	35	33.0	14	12	10	4	3	82	83.0
Lipscomb	11/18/2022	66-65	W	25-56	.446	12-30	.400	4-5	.800	5	19	24	30.8	6	11	7	3	5	66	78.8
Bowling Green	11/22/2022	82-66	W	31-56	.554	7-20	.350	13-16	.813	3	28	31	30.8	8	16	5	4	7	82	79.4
vs St. Bonaventure	11/25/2022	51-63	L	19-55	.345	2-17	.118	11-15	.733	9	23	32	31.0	12	6	9	2	5	51	74.7
Michigan St.	11/30/2022	70-52	W	27-54	.500	11-26	.423	5-8	.625	4	26	30	30.9	12	13	6	3	2	70	74.0
Syracuse	12/03/2022	61-62	L	23-60	.383	11-33	.333	4-5	.800	12	25	37	31.6	6	15	10	3	4	61	72.4
Boston U.	12/07/2022	81-75	W	26-53	.491	9-17	.529	20-24	.833	5	26	31	31.6	16	13	8	6	8	81	73.3
Marquette	12/11/2022	64-79	L	23-55	.418	10-25	.400	8-12	.667	9	23	32	31.6	16	13	10	4	1	64	72.4
vs Georgia	12/18/2022	62-77	L	23-54	.426	11-23	.478	5-6	.833	5	20	25	31.0	18	12	15	4	7	62	71.5
at Florida St.	12/21/2022	72-73	L	28-55	.509	9-19	.474	7-9	.778	5	23	28	30.8	9	12	7	2	2	72	71.5
Jacksonville	12/27/2022	59-43	W	25-62	.403	7-27	.259	2-4	.500	6	26	32	30.8	8	13	7	4	7	59	70.5
Miami (FL)	12/30/2022	65-76	L	25-56	.446	9-24	.375	6-7	.857	8	23	31	30.9	15	11	17	4	2	65	70.1
at Boston College	01/03/2023	63-70	L	24-60	.400	10-29	.345	5-10	.500	6	22	28	30.7	17	10	5	1	5	63	69.7
at North Carolina	01/07/2023	64-81	L	25-60	.417	7-18	.389	7-14	.500	7	25	32	30.8	16	11	8	1	5	64	69.3
Georgia Tech	01/10/2023	73-72	Wot	25-59	.424	9-24	.375	14-19	.737	7	26	33	30.9	15	12	14	6	7	73	69.5
at Syracuse	01/14/2023	73-78	L	27-59	.458	15-37	.405	4-5	.800	8	21	29	30.8	19	21	5	3	3	73	69.7
Total		1255		459-1010	.454	164-432	.380	173-227	.762	117	437	554	30.8	233	223	167	58	80	1255	69.7
Opponents		1259		487-1054	.462	115-351	.328	170-226	.752	153	467	620	34.4	245	242	159	50	92	1259	69.9

Notre Dame Averages

Games Played	d game FG Pct Pct FT Pct		FT Pct	Rebounds/ game	Assists/ game	Turnovers/ game	Assist/Turnover ratio	Steals/ game	Blocks/ game	
18	69.7	45.4	38.0	76.2	30.8	12.4	9.3	1.3	4.4	3.2

OPPONENT GAME BY GAME COMPARISON

				Total		3-Pointe	ers	Free th	rows		Rebo	unds	,							
Opponent	Date	Score		FG-FGA	PCT	3FG-3FGA	PCT	FT-FTA	PCT	OFF	DEF	тот	AVG	PF	Α	то	BLK	STL	PTS	AVG
Radford	11/10/2022	79-76	W	30-65	.462	8-20	.400	8-12	.667	10	19	29	29.0	21	12	6	1	6	76	76.0
Youngstown St.	11/13/2022	88-81	W	33-65	.508	7-22	.318	8-10	.800	8	16	24	26.5	17	14	9	4	6	81	78.5
Southern Ind.	11/16/2022	82-70	W	26-63	.413	7-21	.333	11-15	.733	8	27	35	29.3	21	14	7	0	7	70	75.7
Lipscomb	11/18/2022	66-65	W	29-53	.547	6-13	.462	1-1	1.000	5	27	32	30.0	10	13	10	2	3	65	73.0
Bowling Green	11/22/2022	82-66	W	26-60	.433	6-21	.286	8-9	.889	6	24	30	30.0	13	8	8	3	3	66	71.6
vs St. Bonaventure	11/25/2022	51-63	L	22-54	.407	10-24	.417	9-10	.900	9	29	38	31.3	14	15	11	2	3	63	70.2
Michigan St.	11/30/2022	70-52	W	21-54	.389	4-12	.333	6-6	1.000	3	26	29	31.0	12	8	8	2	4	52	67.6
Syracuse	12/03/2022	61-62	L	28-58	.483	3-18	.167	3-4	.750	5	25	30	30.9	9	14	4	0	7	62	66.9
Boston U.	12/07/2022	81-75	W	26-59	.441	12-29	.414	11-16	.688	10	25	35	31.3	19	15	11	2	5	75	67.8
Marquette	12/11/2022	64-79	L	32-67	.478	6-23	.261	9-13	.692	15	26	41	32.3	12	13	3	3	3	79	68.9
vs Georgia	12/18/2022	62-77	L	27-54	.500	4-17	.235	19-22	.864	8	27	35	32.5	11	14	14	3	8	77	69.6
at Florida St.	12/21/2022	72-73	L	27-57	.474	7-22	.318	12-14	.857	7	22	29	32.3	9	15	5	1	5	73	69.9
Jacksonville	12/27/2022	59-43	W	17-49	.347	4-15	.267	5-6	.833	6	33	39	32.8	11	6	17	4	5	43	67.8
Miami (FL)	12/30/2022	65-76	L	29-57	.509	5-17	.294	13-20	.650	9	23	32	32.7	11	10	9	3	11	76	68.4
at Boston College	01/03/2023	63-70	L	28-54	.519	2-12	.167	12-19	.632	8	33	41	33.3	12	17	9	3	1	70	68.5
at North Carolina	01/07/2023	64-81	L	31-65	.477	8-19	.421	11-19	.579	13	32	45	34.0	15	19	8	6	7	81	69.3
Georgia Tech	01/10/2023	73-72	Wot	27-66	.409	8-27	.296	10-12	.833	14	28	42	34.5	18	14	14	5	7	72	69.5
at Syracuse	01/14/2023	73-78	L	28-54	.519	8-19	.421	14-18	.778	9	25	34	34.4	10	21	6	6	1	78	69.9
Total		1259		487-1054	.462	115-351	.328	170-226	.752	153	467	620	34.4	245	242	159	50	92	1259	69.9
Notre Dame		1255		459-1010	.454	164-432	.380	173-227	.762	117	437	554	30.8	233	223	167	58	80	1255	69.7

Opponents Averages

Games Played	Points/ game	FG Pct	3FG Pct	FT Pct	Rebounds/ game	Assists/ game	Turnovers/ game	Assist/Turnover ratio	Steals/ game	Blocks/ game
18	69.9	46.2	32.8	75.2	34.4	13.4	8.8	1.5	5.1	2.8



2022-23 Notre Dame Men's Basketball Combined Team Statistics All games

Page 1/1 **as of Jan 15, 2023**

Game Records				
Record	Overall	Home	Away	Neutral
ALL GAMES	9-9	9-3	0-4	0-2
CONFERENCE	1-6	1-2	0-4	0-0
NON-CONFERENCE	8-3	8-1	0-0	0-2

Score by Periods				
Team	1st	2nd	ОТ	тот
Notre Dame	624	623	8	1255
Opponents	587	665	7	1259

Team	Box	Score
------	-----	-------

ıea	m Box Score																					
Na.	Player				Total	l	3-Poi	nt	F-Thre	ow		Rebo	ounds	;								
NO.	Player	GP-GS	MIN	AVG	FG-FGA	FG%	3FG-3FGA	3FG%	FT-FTA	FT%	OFF	DEF	TOT	AVG	PF	DQ	Α	то	BLK	STL	PTS	AVG
14	LASZEWSKI, Nate	18-18	634:54	35.3	83-155	.535	28-72	.389	52-60	.867	16	124	140	7.8	40	0	28	22	12	6	246	13.7
1	STARLING, JJ	18-17	568:56	31.6	86-202	.426	22-66	.333	26-42	.619	10	42	52	2.9	34	0	26	28	7	16	220	12.2
23	GOODWIN, Dane	18-18	652:16	36.2	84-183	.459	27-63	.429	25-29	.862	16	70	86	4.8	34	1	39	19	6	12	220	12.2
5	RYAN, Cormac	18-18	606:31	33.7	69-165	.418	34-91	.374	32-37	.865	14	63	77	4.3	38	0	40	25	10	18	204	11.3
3	WERTZ, Trey	18-17	604:59	33.6	62-150	.413	34-91	.374	18-25	.720	4	48	52	2.9	36	0	61	29	3	17	176	9.8
10	HAMMOND, Marcus	11-2	226:01	20.5	31-71	.437	18-40	.450	7-11	.636	3	16	19	1.7	15	0	18	13	4	4	87	7.9
2	LUBIN, Ven-Allen	16-0	266:07	16.6	40-70	.571	1-8	.125	10-16	.625	26	44	70	4.4	24	0	9	14	14	6	91	5.7
25	ZONA, Matt	9-0	29:12	3.2	3-5	.600	0-1	.000	0-0	.000	1	2	3	0.3	4	0	1	3	1	0	6	0.7
13	CAMPBELL, Dom	8-0	24:26	3.1	1-7	.143	0-0	.000	2-4	.500	4	5	9	1.1	8	1	1	0	1	0	4	0.5
4	WADE, Alex	3-0	03:29	1.2	0-1	.000	0-0	.000	1-3	.333	0	0	0	0.0	0	0	0	1	0	0	1	0.3
12	SANDERS JR., Tony	3-0	03:36	1.2	0-0	.000	0-0	.000	0-0	.000	0	0	0	0.0	0	0	0	1	0	0	0	0.0
24	CARMODY, Robby	3-0	04:32	1.5	0-1	.000	0-0	.000	0-0	.000	0	0	0	0.0	0	0	0	0	0	1	0	0.0
Tea	m										23	23	46					12				
Tot	:al	18	3625		459-1010	.454	164-432	.380	173-227	.762	117	437	554	30.8	233	2	223	167	58	80	1255	69.7
Op	ponents	18	3625		487-1054	.462	115-351	.328	170-226	.752	153	467	620	34.4	245	3	242	159	50	92	1259	69.9

Team Statistics

	ND	OPP
Scoring	1255	1259
Points per game	69.7	69.9
Scoring margin	-0.2	-
Field goals-att	459-1010	487-1054
Field goal pct	.454	.462
3 point fg-att	164-432	115-351
3-point FG pct	.380	.328
3-pt FG made per game	9.1	6.4
Free throws-att	173-227	170-226
Free throw pct	.762	.752
F-Throws made per game	9.6	9.4
Rebounds	554	620
Rebounds per game	30.8	34.4
Rebounding margin	-3.7	-
Assists	223	242
Assists per game	12.4	13.4
Turnovers	167	159
Turnovers per game	9.3	8.8
Turnover margin	-0.4	-
Assist/turnover ratio	1.3	1.5
Steals	80	92
Steals per game	4.4	5.1
Blocks	58	50
Blocks per game	3.2	2.8
Winning streak	0	-
Home win streak	1	-
Attendance	67884	53004
Home games-Avg/Game	12-5657	4-13251
Neutral site-Avg/Game	-	2-4133

Team Results

Date	Opponent		Score	Att.
11/10/2022	Radford	W	79-76	4698
11/13/2022	Youngstown St.	W	88-81	4940
11/16/2022	Southern Ind.	w	82-70	4433
11/18/2022	Lipscomb	W	66-65	6552
11/22/2022	Bowling Green	W	82-66	4863
11/25/2022	vs St. Bonaventure	L	51-63	5178
11/30/2022	Michigan St.	w	70-52	7854
12/03/2022	Syracuse	L	61-62	5702
12/07/2022	Boston U.	W	81-75	4986
12/11/2022	Marquette	L	64-79	7098
12/18/2022	vs Georgia	L	62-77	3087
12/21/2022	at Florida St.	L	72-73	6394
12/27/2022	Jacksonville	W	59-43	6151
12/30/2022	Miami (FL)	L	65-76	6105
01/03/2023	at Boston College	L	63-70	4194
01/07/2023	at North Carolina	L	64-81	21750
01/10/2023	Georgia Tech	Wot	73-72	4502
01/14/2023	at Syracuse	L	73-78	20666



2022-23 Notre Dame Men's Basketball **Combined Team Statistics** In Conference games

Page 1/1 as of Jan 15, 2023

Game Records					Score by Periods				
Record	Overall	Home	Away	Neutral	Team	1st	2nd	ОТ	ТОТ
ALL GAMES	1-6	1-2	0-4	0-0	Notre Dame	244	210	0	471
CONFERENCE	1-6	1-2	0-4	0-0	Notice Dame		219	0	
NON-CONFERENCE	0-0	0-0	0-0	0-0	Opponents	246	259	7	512

Team	Box	Score

Na	Player				Tota	I	3-Poir	nt	F-Thr	ow		Reb	ounds	5								
NO.	riayei	GP-GS	MIN	AVG	FG-FGA	FG%	3FG-3FGA	3FG%	FT-FTA	FT%	OFF	DEF	TOT	AVG	PF	DQ	Α	то	BLK	STL	PTS	AVG
23	GOODWIN, Dane	7-7	254:48	36.4	37-74	.500	10-24	.417	8-10	.800	10	31	41	5.9	11	0	18	8	1	5	92	13.1
1	STARLING, JJ	7-6	204:43	29.2	30-72	.417	9-26	.346	8-14	.571	2	11	13	1.9	14	0	12	9	1	7	77	11.0
14	LASZEWSKI, Nate	7-7	246:07	35.2	27-54	.500	9-26	.346	11-13	.846	7	46	53	7.6	20	0	13	9	5	4	74	10.6
5	RYAN, Cormac	7-7	235:52	33.7	27-75	.360	14-42	.333	4-5	.800	4	29	33	4.7	10	0	18	8	7	6	72	10.3
3	WERTZ, Trey	7-6	231:57	33.1	22-58	.379	15-36	.417	3-6	.500	3	20	23	3.3	16	0	18	13	2	2	62	8.9
10	HAMMOND, Marcus	7-2	147:46	21.1	20-48	.417	13-30	.433	7-10	.700	2	7	9	1.3	10	0	11	7	2	2	60	8.6
2	LUBIN, Ven-Allen	5-0	66:49	13.4	11-19	.579	0-0	.000	5-9	.556	12	8	20	4.0	5	0	2	4	2	1	27	5.4
25	ZONA, Matt	3-0	18:59	6.3	2-3	.667	0-0	.000	0-0	.000	0	1	1	0.3	4	0	0	2	0	0	4	1.3
13	CAMPBELL, Dom	3-0	14:59	5.0	1-6	.167	0-0	.000	1-2	.500	4	2	6	2.0	7	1	0	0	0	0	3	1.0
12	SANDERS JR., Tony	1-0	01:30	1.5	0-0	.000	0-0	.000	0-0	.000	0	0	0	0.0	0	0	0	0	0	0	0	0.0
24	CARMODY, Robby	1-0	01:30	1.5	0-0	.000	0-0	.000	0-0	.000	0	0	0	0.0	0	0	0	0	0	1	0	0.0
Tea	m										9	10	19					6				
Tot	al	7	1425		177-409	.433	70-184	.380	47-69	.681	53	165	218	31.1	97	1	92	66	20	28	471	67.3
Op	oonents	7	1425		198-411	.482	41-134	.306	75-106	.708	65	188	253	36.1	84	0	110	55	24	39	512	73.1

Team Statistics

leam Statistics		
	ND	OPP
Scoring	471	512
Points per game	67.3	73.1
Scoring margin	-5.9	-
Field goals-att	177-409	198-411
Field goal pct	.433	.482
3 point fg-att	70-184	41-134
3-point FG pct	.380	.306
3-pt FG made per game	10.0	5.9
Free throws-att	47-69	75-106
Free throw pct	.681	.708
F-Throws made per game	6.7	10.7
Rebounds	218	253
Rebounds per game	31.1	36.1
Rebounding margin	-5.0	-
Assists	92	110
Assists per game	13.1	15.7
Turnovers	66	55
Turnovers per game	9.4	7.9
Turnover margin	-1.6	-
Assist/turnover ratio	1.4	2.0
Steals	28	39
Steals per game	4.0	5.6
Blocks	20	24
Blocks per game	2.9	3.4
Winning streak	0	-
Home win streak	1	-
Attendance	16309	53004
Home games-Avg/Game	3-5436	4-13251
Neutral site-Avg/Game	-	0-0

Team Results

Date	Opponent	Score	Att.	
12/03/2022	Syracuse	L	61-62	5702
12/21/2022	at Florida St.	L	72-73	6394
12/30/2022	Miami (FL)	L	65-76	6105
01/03/2023	at Boston College	L	63-70	4194
01/07/2023	at North Carolina	L	64-81	21750
01/10/2023	Georgia Tech	Wot	73-72	4502
01/14/2023	at Syracuse	L	73-78	20666



Steals

Blocks

Steals per game

Blocks per game

Home win streak

Home games-Avg/Game

Neutral site-Avg/Game

Winning streak

Attendance

2022-23 Notre Dame Men's Basketball Combined Team Statistics Won games

Page 1/1 as of Jan 11, 2023

Game Records													
Record	Overall	Home	Away	Neutral									
ALL GAMES	9-0	9-0	0-0	0-0									
CONFERENCE	1-0	1-0	0-0	0-0									
NON-CONFERENCE	8-0	8-0	0-0	0-0									

Score by Periods				
Team	1st	2nd	ОТ	тот
Notre Dame	325	347	8	680
Opponents	264	329	7	600

Tea	m Box Score																					
N.a	Diavor				Tota	al	3-Poi	nt	F-Thro	ow		Reb	ounds	;								
NO.	Player	GP-GS	MIN	AVG	FG-FGA	FG%	3FG-3FGA	3FG%	FT-FTA	FT%	OFF	DEF	TOT	AVG	PF	DQ	Α	то	BLK	STL	PTS	AVG
14	LASZEWSKI, Nate	9-9	327:31	36.4	43-77	.558	13-33	.394	36-41	.878	4	71	75	8.3	16	0	14	11	7	3	135	15.0
23	GOODWIN, Dane	9-9	334:16	37.1	46-93	.495	16-34	.471	21-24	.875	6	44	50	5.6	17	0	15	10	6	7	129	14.3
1	STARLING, JJ	9-8	300:57	33.4	49-103	.476	11-33	.333	17-24	.708	7	27	34	3.8	19	0	15	16	3	7	126	14.0
5	RYAN, Cormac	9-9	317:17	35.3	36-80	.450	16-41	.390	24-27	.889	9	24	33	3.7	22	0	19	12	5	13	112	12.4
3	WERTZ, Trey	9-9	316:41	35.2	37-79	.468	18-47	.383	10-14	.714	1	25	26	2.9	17	0	36	10	2	12	102	11.3
10	HAMMOND, Marcus	3-1	59:48	19.9	9-21	.429	5-12	.417	1-2	.500	0	4	4	1.3	2	0	4	4	2	2	24	8.0
2	LUBIN, Ven-Allen	8-0	141:12	17.7	21-37	.568	1-7	.143	5-7	.714	7	22	29	3.6	11	0	7	9	8	2	48	6.0
25	ZONA, Matt	4-0	09:34	2.4	1-1	1.000	0-0	.000	0-0	.000	1	1	2	0.5	1	0	1	2	1	0	2	0.5
4	WADE, Alex	2-0	03:02	1.5	0-1	.000	0-0	.000	1-3	.333	0	0	0	0.0	0	0	0	1	0	0	1	0.5
13	CAMPBELL, Dom	4-0	10:01	2.5	0-3	.000	0-0	.000	1-2	.500	2	3	5	1.3	0	0	1	0	0	0	1	0.3
12	SANDERS JR., Tony	1-0	01:38	1.6	0-0	.000	0-0	.000	0-0	.000	0	0	0	0.0	0	0	0	1	0	0	0	0.0
24	CARMODY, Robby	2-0	03:02	1.5	0-1	.000	0-0	.000	0-0	.000	0	0	0	0.0	0	0	0	0	0	0	0	0.0
Tea	m										11	11	22					5				
Tot	al	9	1825		242-496	.488	80-207	.386	116-144	.806	48	232	280	31.1	105	0	112	81	34	46	680	75.6
Op	ponents	9	1825		235-534	.440	62-180	.344	68-87	.782	70	225	295	32.8	142	2	104	90	23	46	600	66.7

Team Statistics ND OPP Scoring 680 600 Points per game 75.6 66.7 Scoring margin +8.9 Field goals-att 242-496 235-534 Field goal pct .488 .440 3 point fg-att 80-207 62-180 3-point FG pct .386 .344 3-pt FG made per game 8.9 6.9 Free throws-att 116-144 68-87 .806 Free throw pct .782 F-Throws made per game 12.9 7.6 Rebounds 280 295 Rebounds per game 31.1 32.8 Rebounding margin -1.7 Assists 112 104 Assists per game 12.4 11.6 81 90 Turnovers Turnovers per game 9.0 10.0 Turnover margin +1.0 Assist/turnover ratio 1.4 1.2

46

5.1

34

3.8

9

9 **48979**

9-5442

46

5.1

23

2.6

0

0-0

leam Kesuits				
Date	Opponent	Score	Att.	
11/10/2022	Radford	W	79-76	4698
11/13/2022	Youngstown St.	w	88-81	4940
11/16/2022	Southern Ind.	W	82-70	4433
11/18/2022	Lipscomb	w	66-65	6552
11/22/2022	Bowling Green	w	82-66	4863
11/30/2022	Michigan St.	w	70-52	7854
12/07/2022	Boston U.	w	81-75	4986
12/27/2022	Jacksonville	W	59-43	6151
01/10/2023	Georgia Tech	Wot	73-72	4502



2022-23 Notre Dame Men's Basketball Combined Team Statistics Lost games

Page 1/1 as of Jan 15, 2023

Game Records Record Overall Home Neutral Awav ALL GAMES 0-9 0-3 0-4 0-2 CONFERENCE 0-6 0-2 0-4 0-0 NON-CONFERENCE 0-0 0-3 0-1 0-2

Score by Per	aoas				
Team		1st	2nd	ОТ	тот
Notre Dame		299	276	0	575
Opponents		323	336	0	659

Геа	m Box Score																					
NI -	Diavas				Tota	ı	3-Poi	nt	F-Thre	ow		Reb	ounds	5								
NO.	Player	GP-GS	MIN	AVG	FG-FGA	FG%	3FG-3FGA	3FG%	FT-FTA	FT%	OFF	DEF	TOT	AVG	PF	DQ	Α	то	BLK	STL	PTS	AVG
14	LASZEWSKI, Nate	9-9	307:23	34.2	40-78	.513	15-39	.385	16-19	.842	12	53	65	7.2	24	0	14	11	5	3	111	12.3
1	STARLING, JJ	9-9	267:60	29.8	37-99	.374	11-33	.333	9-18	.500	3	15	18	2.0	15	0	11	12	4	9	94	10.4
5	RYAN, Cormac	9-9	289:14	32.1	33-85	.388	18-50	.360	8-10	.800	5	39	44	4.9	16	0	21	13	5	5	92	10.2
23	GOODWIN, Dane	9-9	317:60	35.3	38-90	.422	11-29	.379	4-5	.800	10	26	36	4.0	17	1	24	9	0	5	91	10.1
3	WERTZ, Trey	9-8	288:18	32.0	25-71	.352	16-44	.364	8-11	.727	3	23	26	2.9	19	0	25	19	1	5	74	8.2
10	HAMMOND, Marcus	8-1	166:13	20.8	22-50	.440	13-28	.464	6-9	.667	3	12	15	1.9	13	0	14	9	2	2	63	7.9
2	LUBIN, Ven-Allen	8-0	124:55	15.6	19-33	.576	0-1	.000	5-9	.556	19	22	41	5.1	13	0	2	5	6	4	43	5.4
25	ZONA, Matt	5-0	19:38	3.9	2-4	.500	0-1	.000	0-0	.000	0	1	1	0.2	3	0	0	1	0	0	4	0.8
13	CAMPBELL, Dom	4-0	14:25	3.6	1-4	.250	0-0	.000	1-2	.500	2	2	4	1.0	8	1	0	0	1	0	3	0.8
12	SANDERS JR., Tony	2-0	01:58	1.0	0-0	.000	0-0	.000	0-0	.000	0	0	0	0.0	0	0	0	0	0	0	0	0.0
4	WADE, Alex	1-0	00:27	0.5	0-0	.000	0-0	.000	0-0	.000	0	0	0	0.0	0	0	0	0	0	0	0	0.0
24	CARMODY, Robby	1-0	01:30	1.5	0-0	.000	0-0	.000	0-0	.000	0	0	0	0.0	0	0	0	0	0	1	0	0.0
Tea	im										12	12	24					7				
Tot	tal	9	1800		217-514	.422	84-225	.373	57-83	.687	69	205	274	30.4	128	2	111	86	24	34	575	63.9
Op	ponents	9	1800		252-520	.485	53-171	.310	102-139	.734	83	242	325	36.1	103	1	138	69	27	46	659	73.2

Team Statistics ND OPP Scoring 575 659 Points per game 63.9 73.2 Scoring margin -9.3 Field goals-att 217-514 252-520 Field goal pct .422 .485 3 point fg-att 84-225 53-171 3-point FG pct .373 .310 3-pt FG made per game 9.3 5.9 102-139 Free throws-att 57-83 .687 Free throw pct .734 F-Throws made per game 6.3 11.3 274 325 Rebounds Rebounds per game 30.4 36.1 Rebounding margin -5.7 138 Assists 111 Assists per game 12.3 15.3 86 69 Turnovers Turnovers per game 9.6 7.7 Turnover margin -1.9 Assist/turnover ratio 1.3 2.0 Steals 34 46 Steals per game 3.8 5.1 Blocks 24 27 Blocks per game 2.7 3.0 Winning streak 0 Home win streak 0 Attendance 18905 53004 4-13251 Home games-Avg/Game 3-6302 Neutral site-Avg/Game 2-4133

11/25/2022 vs St. Bonaventure L 51-63 5176 12/03/2022 Syracuse L 61-62 5700 12/11/2022 Marquette L 64-79 7096 12/18/2022 vs Georgia L 62-77 3080 12/21/2022 at Florida St. L 72-73 6394 12/30/2022 Miami (FL) L 65-76 6100	Team Results				
12/03/2022 Syracuse L 61-62 5700 12/11/2022 Marquette L 64-79 7098 12/18/2022 vs Georgia L 62-77 3080 12/21/2022 at Florida St. L 72-73 6394 12/30/2022 Miami (FL) L 65-76 6100	Date	Opponent	Score	Att.	
12/11/2022 Marquette L 64-79 7098 12/18/2022 vs Georgia L 62-77 3083 12/21/2022 at Florida St. L 72-73 6394 12/30/2022 Miami (FL) L 65-76 6105	11/25/2022	vs St. Bonaventure	L	51-63	5178
12/18/2022 vs Georgia L 62-77 308: 12/21/2022 at Florida St. L 72-73 6394: 12/30/2022 Miami (FL) L 65-76 610:	12/03/2022	Syracuse	L	61-62	5702
12/21/2022 at Florida St. L 72-73 6394 12/30/2022 Miami (FL) L 65-76 6105	12/11/2022	Marquette	L	64-79	7098
12/30/2022 Miami (FL) L 65-76 6105	12/18/2022	vs Georgia	L	62-77	3087
	12/21/2022	at Florida St.	L	72-73	6394
01/02/2022 at Poston College	12/30/2022	Miami (FL)	L	65-76	6105
01/03/2023	01/03/2023	at Boston College	L	63-70	4194
01/07/2023 at North Carolina L 64-81 21750	01/07/2023	at North Carolina	L	64-81	21750
01/14/2023 at Syracuse L 73-78 20666	01/14/2023	at Syracuse	L	73-78	20666

TV/RADIO ROSTER



#1 JJ Starling
Fr. // G // 6-4
Baldwinsville, NY
La Lumiere



#2 Ven-Allen Lubin Fr. // F // 6-8 Orlando, FL Orlando Christian Prep



#3 Trey Wertz Gr. // G // 6-5 Charlotte, NC Providence Day/Santa Clara



#4 Alex Wade So. // G // 6-0 San Diego, CA Cathedral Catholic



#5 Cormac Ryan Gr. // G // 6-5 New York, NY Milton Academy/Stanford



#10 Marcus Hammond Gr. // G // 6-4 Queens, NY Cardozo/Niagara



#12 Tony Sanders Jr Jr. // G // 6-7 Miami, FL Gulliver Prep



#13 Dom Campbell Fr. // F // 6-9 Scarborough, ME Phillips Exeter Academy



#14 Nate Laszewski Gr. // F // 6-10 Jupiter, FL Northfield Mount Herman



#20 J.R. Konieczny So. // G // 6-7 South Bend, IN St. Joseph



#23 Dane Goodwin Gr. // G // 6-6 Upper Arlington, OH Upper Arlington



#24 Robby Carmody Gr. // G // 6-4 Mars, PA Mars Area



#25 Matt Zona Jr. // F // 6-9 Blauvelt, NY Bergen Catholic



Glenn & Stacey Murphy Head Coach 23rd Overall Season at ND 28th Season as Head Coach



Anthony Solomon Associate Head Coach 13th Season at ND



Antoni Wyche Assistant Coach 2nd Season at ND



Hamlet Tibbs Assistant Coach 1st Season



Pat Rogers Director of Ops 2nd Season 5th year at ND



Ryan GreerDevelopment & Recruiting
Coordinator
1st Season