

NOTRE DAME

FIGHTING IRISH MEDIA

Primary Men's Basketball Contact

Josh Bates @Josh13Bates ibates2@nd.edu 574-310-9954

GAME 20

BOSTON COLLEGE (8-11, 2-6)

| Date | Opponent | TV | Time/Result |
|--------|---------------------------------|----------|---------------|
| 11/10 | Radford | ACCN | W, 79-76 |
| 11/13 | Youngstown State | RSN | W, 88-81 |
| 11/16 | Southern Indiana+ | ACCN | W, 82-70 |
| 11/18 | Lipscomb | ACCNX | W, 66-65 |
| 11/22 | Bowling Green+ | ACCN | W, 82-66 |
| 11/25 | vs St. Bonaventure+ (Elmon, NY) | ESPN+ | L, 63-51 |
| 11/30 | #20/20 Michigan State | ESPN2 | W, 70-52 |
| 12/3 | Syracuse* | ESPN2 | L, 62-61 |
| 12/7 | Boston | ACCNX | W, 81-75 |
| 12/11 | Marquette | ESPN2 | L, 79-64 |
| 12/18 | vs Georgia (Atlanta) | ESPN2 | L, 77-62 |
| 12/21 | @ Florida State* | ACCN | L, 73-72 |
| 12/27 | Jacksonville | ACCN | W, 59-43 |
| 12/30 | #14/16 Miami* | ACCN | L, 76-65 |
| 1/3 | @ Boston College* | ACCN | L, 70-63 |
| 1/7 | @ North Carolina* | ESPN2 | L, 81-64 |
| 1/10 | Georgia Tech* | ACCN | W, 73-72 (OT) |
| 1/14 | @ Syracuse* | ACCN | L, 78-73 |
| 1/17 | Florida State* | ESPNU | 7 pm |
| 1/21 | Boston College* | RSN | 2 pm |
| 1/24 | @ NC State* | ACCN | 7 pm |
| 1/28 | Louisville* | ESPN/2 | Noon |
| 2/4 | Wake Forest* | RSN | 1 pm |
| 2/8 | @ Georgia Tech* | RSN | 7 pm |
| 2/11 | Virginia Tech* | RSN | 2 pm |
| 2/14 | @ Duke* | ESPN/2 | 7 pm |
| 2/18 | @ Virginia* | ESPN/2/U | Noon |
| 2/22 | North Carolina* | ESPN/2 | 9 pm |
| 2/25 | @ Wake Forest* | ACCN | 7 pm |
| 3/1 | Pitt* | ESPN/2/U | 7 pm |
| 3/4 | @ Clemson* | ACCN | 8 pm |
| 3/7-11 | ACC Tournament (Greensboro, NC) | TBD | TBD |

- * Atlantic Coast Conference game
- # ACC Tournament (Greensboro, N.C.)
- ! NCAA Championship

| GAME INFO | | | |
|-------------------------------|-----------------------------------|--|--|
| Saturday, Jan. 21 2 pm ET | South Bend, IN Purcell Pavilion | | |
| RSN - Marquee Network locally | Tom Werme, Mike Gminski | | |
| Notre Dame Radio Network | Tony Simeone | | |
| Statbroadcast | | | |
| @NDMBB #Golrish | | | |

| | | THE SERIES | |
|---------|-----------------|----------------------------------|------------|
| vs BC | ND leads, 25-14 | Last: L, 70-63, at BC, on 1/3/23 | Streak: L1 |
| at Home | ND leads, 16-5 | Last: W, 99-95 OT, on 2/16/22 | Streak: W1 |
| | | | |

| THE COACHES | | | | |
|------------------------------|------------|---------------------|---------------------|--|
| Head Coach At School Overall | | | | |
| ND | Mike Brey | 481-269 (23rd year) | 580-321 (28th year) | |
| ВС | Earl Grant | 21-31 (2nd year) | 148-120 (9th year) | |

| BY THE NUMBERS | | | | |
|----------------|---|--|--|--|
| 5,849 | combined career points on the 2022–23 squad entering the year – most ever in Brey Era to start a season | | | |
| 990 | career points for Cormac Ryan | | | |
| 901 | career games coached for Mike Brey | | | |
| 145 | games played for Dane Goodwin – program record | | | |
| 127 | three-pointers made over last 13 games -> leads all P5 schools since Nov. 30 | | | |
| 75 | the magic number for ND's offense to reach. The Irish would be 13-6 overall and 4-4 in ACC play if so | | | |
| 37 | total points in past 2 games for Hammond -> back-to-back team highs in points | | | |
| 26-13 | all-time overtime record for Coach Brey at Notre Dame | | | |
| 23 | years for Brey at the helm of the program. Brey will step away at the conclusion of the season | | | |
| 14.2 | ppg in the year 2023 for Dane Goodwin, in addition to 7.0 rpg | | | |
| 13 | NCAA Tournament appearances for Coach Brey – his 15 NCAA victories are tied for the most in program history | | | |
| 12.2 | ppg for Starling – ranks 3rd amongst ACC freshmen | | | |
| 7 | straight games in double figures for Goodwin - longest active streak on the team | | | |
| 6 | graduate students on the roster - most of any Power-5 team | | | |
| 4th | in the country in least fouls per game - 13.2 | | | |
| T-3rd | for most 1,000-point scorers of and D-I program | | | |
| 2nd | in the country in least amount of turnovers per game - 9.0 | | | |

| | NOTRE DAME ROSTER | | | | | |
|------------|-------------------|-----------------|---------------|-------------|---------------------|------------------------------|
| <u>No.</u> | <u>Name</u> | <u>Position</u> | <u>Height</u> | <u>Year</u> | <u>Hometown</u> | Previous School |
| 1 | JJ Starling | G | 6-4 | Fr. | Baldwinsville, NY | La Lumiere |
| 2 | Ven-Allen Lubin | F | 6-8 | Fr. | Orlando, FL | Orlando Christian Prep |
| 3 | Trey Wertz | G | 6-5 | Gr. | Charlotte, NC | Providence Day / Santa Clara |
| 4 | Alex Wade | G | 6-0 | So. | San Diego, CA | Cathedral Catholic |
| 5 | Cormac Ryan | G | 6-5 | Gr. | New York, NY | Milton Academy / Stanford |
| 10 | Marcus Hammond | G | 6-4 | Gr. | Queens, NY | Cardozo / Niagara |
| 12 | Tony Sanders Jr. | G | 6-7 | Jr. | Miami, FL | Gulliver Prep |
| 13 | Dom Campbell | F | 6-9 | Fr. | Scarborough, ME | Phillips Exeter Academy |
| 14 | Nate Laszewski | F | 6-10 | Gr. | Jupiter, FL | Northfield Mount Herman |
| 20 | J.R. Konieczny | G | 6-7 | So. | South Bend, IN | St. Joseph |
| 23 | Dane Goodwin | G | 6-6 | Gr. | Upper Arlington, OH | Upper Arlington |
| 24 | Robby Carmody | G | 6-4 | Gr. | Mars, PA | Mars Area |
| 25 | Matt Zona | F | 6-9 | Jr. | Blauvelt, NY | Bergen Catholic |

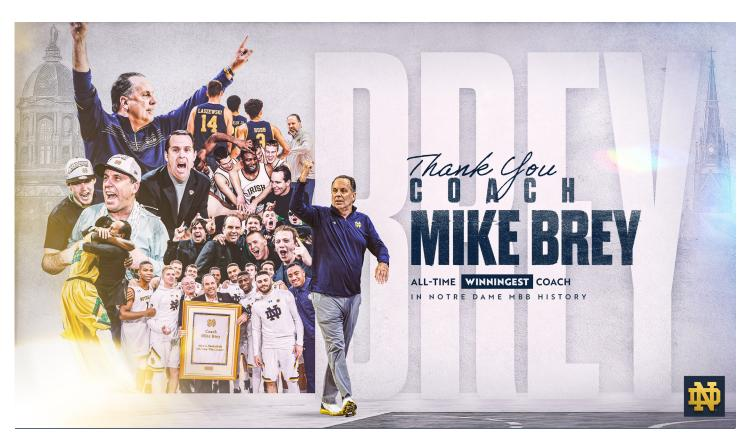
| Glenn & Stacey Murphyl Head Coach | Mike Brey | George Washington '82 | 23rd year |
|--------------------------------------|-----------------|-----------------------|-----------|
| Associate Head Coach | Anthony Solomon | Virginia '87 | 13th year |
| Assistant Coach | Antoni Wyche | Notre Dame '99 | 2nd year |
| Assistant Coach | Hamlet Tibbs | West Virginia '07 | 1st year |
| Director of Operations | Pat Rogers | Notre Dame '10 | 2nd year |
| Development of Basketball Operations | Ryan Greer | Northwestern'22 | 1st year |
| Sport Administrator | Jim Fraleigh | | |

PRONUNCIATION

Robby Carmody - Car-muh-dee Nixon Dorvilien - Door-VILL-ee-an J.R. Konieczny - ko-NEZZ-knee Nate Laszewski - La-SHEH-skee Ven-Allen Lubin — Lew-bin Antoni Wyche - An-TONE-ee Why-shh

TEAM INFORMATION

Atlantic Coast Conference Home Arena (Capacity) Purcell Pavilion (9,149) Starters Returning/Lost 2/3 Total Returning/Lost 8/4 Newcomers 4 First Season 1897 Full Seasons 119 All-Time Record 1,948-1078-2 (.642) NCAA Appearances/Record 37 / 41-42 (.494) First/Last NCAA Appearance 1953 / 2022 2013-14 - present 87-87 (.500) ACC Member ACC Regular Season ACC Tournament 11-7 (.611) ACC Tournament Championships 1 - 2015



| NOTRE DAME | ACC STATS |
|--------------------|----------------|
| Team Stats | All Games (Rk) |
| Scoring Offense | 69.8 (11) |
| Scoring Defense | 70.7 (11) |
| Scoring Margin | -0.9 (12) |
| FT Percentage | .759 (4) |
| FG Percentage | .450 (9) |
| FG Pct. Defense | .464 (14) |
| 3-FG Percentage | .372 (4) |
| 3-FG Pct. Defense | .331 (9) |
| Rebounding Offense | 30.7 (15) |
| Rebounding Defense | 34.9 (10) |
| Rebounding Margin | -4.2 (15) |
| Blocked Shots | 3.1 (12) |
| Assists | 12.3 (13) |
| Steals | 4.6 (15) |
| Turnover Margin | 0.0 (10) |
| Assist/TO Ratio | 1.36 (4) |
| Offensive Rebounds | 6.6 (15) |
| Defensive Rebounds | 24.1 (11) |
| 3-FG Made | 9.1 (2) |

| INDIV | IDUAL AC | CC STAT | S |
|--------------------|------------|----------|----------|
| Individual Leaders | Stat | ACC (Rk) | All (Rk) |
| | | | |
| Laszewski | D.I. | | 7.5 (0) |
| | Reb | | 7.5 (8) |
| | FT% | | .871 (2) |
| | D-Reb | | 6.7 (4) |
| | Min | | 34.8 (8) |
| | | | |
| | | | |
| Goodwin | | | |
| | Min | | 36.3 (1) |
| | | | |
| | | | |
| | | | |
| | | | |
| | | | |
| Wertz | | | |
| | A/TO Ratio | | 2.28 (3) |
| | | | |
| | | | |
| | | | |
| | | | |
| | | | |
| | | | |
| | | | |
| | | | |
| | | | |

BREY TO STEP DOWN AFTER 23 SEASONS

The University of Notre Dame announced on Jan. 19 that Glenn and Stacey Murphy Head Men's Basketball Coach Mike Brey will step away from the program at the conclusion of the 2022-23 season.

"Mike (Brey) and I have talked often in recent years about a future transition in the program's leadership and during our most recent conversation we reached the mutual conclusion that the end of this season represented the right time," said University Vice President and James E. Rohr Director of Athletics Jack Swarbrick.

"That Mike (Brey) is the winningest coach in the 119-year history of Notre Dame men's basketball speaks to his skill as a teacher of the game. His even greater legacy, however, lies in his achievements as an educator and mentor of the young men who played for him. In that sense, he represents this University as well as any coach I have worked with during my time at Notre Dame. And for that reason, I look forward to working with Mike to define his future role within Notre Dame Athletics."

"For over two decades Mike Brey's program has maintained the highest integrity, graduated its student athletes and achieved tremendous success on the court," said Rev. John I. Jenkins, C.S.C., president of the University of Notre Dame. "Despite the many pressures of his sport, he remained at heart a teacher of young men, helping them play at the highest level while growing into adults and preparing for success beyond basketball."

Brey has compiled 481 victories with the Irish, which ranks sixth among active NCAA coaches at their current Division-I schools. Career wise, Brey has achieved a 580-321 (.644) record spanning 28 years at Notre Dame and Delaware. Both his career wins and career games coached rank among the top-20 in active head coaches in Division-I and he's produced 16 20-win seasons at the helm.

Brey has always loved playing at home in front of the Notre Dame students and Irish faithful, and his record backs up that sentiment. Under Brey's guidance, the Irish have gone 314-76 (.805) inside Purcell Pavilion, which ranks as the 15th-most home wins in the country since 2000.

"It has been a great run for me and our program over the past two decades, but it is time for a new voice to lead this group into the future," said Brey. "I want to thank our student-athletes, assistant coaches and support staff who have played such a key role in the culture we have created."

"From Fr. Malloy hiring me, to Fr. Jenkins' guidance and Jack's (Swarbrick) friendship, I leave this place with immense gratitude to the University and I'm proud of everything we've accomplished together. I look forward to working with Jack in any role that can help the Notre

| ACC 2022-23 | | | | | |
|----------------|------------|----------------|--|--|--|
| Team | ACC Record | Overall Record | | | |
| Clemson | 7-1 | 15-4 | | | |
| Miami | 6-2 | 15-3 | | | |
| Wake Forest | 6-2 | 14-5 | | | |
| Virginia | 5-2 | 13-3 | | | |
| Pitt | 5-2 | 12-6 | | | |
| NC State | 5-3 | 15-4 | | | |
| North Carolina | 5-3 | 13-6 | | | |
| Syracuse | 5-3 | 12-7 | | | |
| Duke | 4-3 | 13-5 | | | |
| Florida St | 4-4 | 6-13 | | | |
| Boston College | 2-6 | 8-11 | | | |
| Virginia Tech | 1-5 | 11-6 | | | |
| Notre Dame | 1-7 | 9-10 | | | |
| Georgia Tech | 1-7 | 8-10 | | | |
| Louisville | 0-7 | 2-16 | | | |

| ACC F | PLAYERS OF THE WEEK | | |
|---------|---|--|--|
| Nov. 15 | Nate Laszewski, ND | | |
| Nov. 21 | Reece Beekman, Virginia | | |
| Nov. 28 | Jarkel Joiner, NC State | | |
| Dec. 5 | Justyn Mutts, Virginia Tech | | |
| Dec. 12 | Isaiah Wong, Miami | | |
| Dec. 19 | Armando Bacot, UNC | | |
| Dec. 27 | Isaiah Wong, Miami Blake Hinson, Pitt | | |
| Jan. 2 | Hunter Tyson, Clemson Jamarius Burton, Pitt | | |
| Jan. 9 | Armando Bacot, UNC | | |
| Jan. 16 | Andrew Carr, Wake Forest | | |
| | | | |
| | | | |
| | | | |
| | | | |
| | | | |
| | | | |

| ACC 1 | ROOKIES OF THE WEEK | | |
|---------|------------------------|--|--|
| Nov. 15 | Kyle Filipowski, Duke | | |
| Nov. 21 | Kyle Filipowski, Duke | | |
| Nov. 28 | Kyle Filipowski, Duke | | |
| Dec. 5 | Kyle Filipowski, Duke | | |
| Dec. 12 | Judah Mintz, Syracuse | | |
| Dec. 19 | Judah Mintz, Syracuse | | |
| Dec. 27 | Cam Corhen, FSU | | |
| Jan. 2 | Judah Mintz, Syracuse | | |
| Jan. 9 | Mike James, Louisville | | |
| Jan. 16 | Kyle Filipowski, Duke | | |
| | | | |
| | | | |
| | | | |
| | | | |
| | | | |

Dame family."

Brey-led Irish squads have reached the NCAA Tournament 13 times, earning 15 victories along the way which ties for the most in program history. Furthermore, Notre Dame was the only school in the nation to earn back-to-back Elite Eight runs in the 2015 and 2016 season.

Brey has also achieved enormous conference success and recognition over the past two decades. A three-time BIG EAST Coach of the Year (2007, 2008, 2011), he finished his tenure in the BIG EAST as the league's fourth all-time winningest coach with 146 wins (now tied for fifth).

Most notably he went 27-7 in 2011 with a perfect 17-0 record at home. As a result he was named the 2011 A.P. Coach of the Year, USBWA Henry Iba Coach of the Year and Basketball Times Coach of the Year.

It didn't take long after joining in the ACC in 2013 for Brey and the Irish to make an impression. In 2015, Notre Dame produced a program record 32-6 and defeated Miami, Duke and North Carolina in Greensboro to claim the 2015 ACC Tournament championship. Since, the Irish made an ACC Tournament semifinal appearance in 2016 and title-game appearance in 2017.

Brey has coached six All-Americans, three conference players of the year, 26 different all-conference selections and two Academic All-Americans. In addition, seven student-athletes fulfilled their dreams of being drafted into the NBA under his watch.

ND vs BC

Notre Dame leads the overall series 25-14 and owns a commanding 16-5 record at home against the Eagles.

The two sides have already met this season, back on Jan. 3. Notre Dame led for the first 37:19 of the game but couldn't rid its ACC road demons, as Boston College closed on a 17-4 run to take it 70-63.

Dane Goodwin has achieved great success against the Eagles over the past few years. He has scored 83 points in his last five games against BC, averaging 16.6 points in that span. Goodwin scored 15 of his 16 points in the first half and finished 6-of-12 overall and 3-of-5 from three.

JJ Starling registered a co-team-high 16 points on 6-of-14 shooting and a 3-for-6 clip from three.

GAMES GETTING AWAY

The Irish have now had three ACC games in which they've garnered double-digit leads, only to succumb to the opponent's rally. Coach Brey has emphasized that this group has to learn, and quickly, how to close

out games, especially on the road.

Largest Lead Given Out in Loss

12 at Syracuse (12:54 in 2H), 1/14/23 11 at Florida State (10:41 in 1H), 12/21/22 10 at Boston College (17:53 in 2H), 1/3/23

And what's tough specifically about the Syracuse and Boston College losses was that Notre Dame led for almost the entire game in both. Take this stat - in those two games, Notre Dame led for a combined 63:38 out of the 80 minutes. More on that below

A DIFFERENCE OF A FEW POSSESSIONS

A difference in a few possessions - one in each of the following games - Syracuse x2, Florida State, Boston College.

1st game vs. Syracuse - Down five, with under 1:20 to play, Cormac Ryan and Marcus Hammond recorded back-to-back three-point plays to go up 61-60, but the Orange answered with 14 seconds on the clock. Notre Dame couldn't connect on the buzzer-beater, falling 62-61.

Florida State - With six seconds remaining on the clock down one, Notre Dame ran a great in-bounds play to Wertz but his next pass to an open and sprinting Cormac Ryan was thrown just a tad too high/long as the Seminoles tracked it down and escaped with a 73-72 win. The Irish were on a 6-0 run with two big defensive stands in the final minute before the final play of the game.

Boston College - The Irish led for the first 37:19 of the game but Boston College closed on a 17-4 run to take it 70-63. Notre Dame led 59-53 with 4 minutes remaining. When BC took its first lead at 1:43, 62-61, Notre Dame went 0-3 on its next three possessions.

2nd game at Syracuse - Irish led for a majority, 26:19 in fact, leading as much as 12 points with 12:54 to play. However, the Orange ultimately closed the game on a 24-10 scoring run, stealing the victory from the Irish in the closing minutes. The Irish, who made a season high 15 three-pointers in the contest, suddenly went cold, missing 8 of their last 9 three-pointer attempts.

THE POSITIVES OUT OF SYRACUSE

Offensively, that was one of ND's best games of the season. They converted a season best 15 three-pointers. In fact, they recorded a stretch in which they made 11 of 16 three attempts. But as much as three-ball giveth, the three-ball taketh, as one has to wonder if they could have gotten a few more - for the Irish missed on 8 of their last 9 three attempts of the game.

Next, the Irish dished out a season high 21 assists on 27

made baskets. Plus, they didn't turn the ball over, only committing five in the game.

Four different Irish had at least three treys - Laszewski, Wertz, Hammond and Goodwin.

23 IN '23

Goodwin has found his offensive rhythm and is Notre Dame's best player right now with 7 straight games in double figures. He's amassed 97 points in the last 7 games, averaging 13.9 ppg. He is 40-of-80 from the field and 10-of-27 from three.

In 2023 (5 games), Goodwin is averaging 14.2 ppg. He's also been more active on the glass grabbing 35 boards over the last 5 games aka 7.0 rpg.

He had a season high 6 assists to go with his 15 points at Syracuse on Jan. 14. A game prior vs Georgia Tech, he produced a team high 19 points and a career best 12 rebounds. Goodwin connected on a big three in the overtime period to help seal the win.

"THAT WAS MARCUS HAMMOND"

Marcus Hammond is starting to get in a groove as of late and be that guy that Coach Brey thought he could be for the Irish.

How about back-to-back games leading the team in scoring, amassing 37 total points. How about back-to-back games with a season high in made threes --> 4+5.

He also has compiled 83 points over the last 7 games, averaging 11.9 ppg in that span.

And here's an odd stat for you --> he is shooting better from three (.442) than overall from the field (.432).

Now more on that three-ball. He's connected on multiple threes in 6 of the last 7 games. He's 19-for-42 during that stretch (.452).

Hammond tied his career high in made three-pointers with five, leading the team with 19 points vs FSU on Jan. 17. Prior, Hammond knocked down 4 threes to register 18 points at Syracuse on Jan. 14.

VOCAL LEADER - RYAN

A three-time captain, Ryan used his voice and his leadership ability to rally the Irish in a huddle down seven with 2:30 to go against Georgia Tech on Jan. 10.

"C-Mac's huddle," said Brey. "Coach didn't need to say anything. The guys react to him. He was unbelievable. Cormac wants it so bad. He's invested so much."

Notre Dame then closed regulation on a 9-2 run to tie the game at 65-all to force overtime, where they

| Day of the Week | | Miscellaneous | |
|--|---|--|--|
| Sunday | 1-2 | Vs. top-25 | |
| Monday | | Vs. top-10 | |
| Tuesday | 3-2 | When ranked higher | |
| Wednesday | 3-1 | When ranked lower | |
| Thursday | 1-0 | Both unranked | |
| Friday | 1-2 | In overtime games | |
| Saturday | 0-3 | _ | |
| | | Margin of Victory | |
| Time of Game | | 1-5 points | |
| Day games (before 6 pm local time) | 1-6 | 6-10 points | |
| Night games (6 pm or later local time) | 8-4 | 11-15 points | |
| | | 16-20 points | |
| Location | | 21+ points | |
| Home games | 9-4 | _ | |
| Road games | 0-4 | Month | |
| Neutral site | 0-2 | November | |
| | | December | |
| Halftime Score | | January | |
| Leading at the half | 9-4 | February | |
| Tied at the half | 0-1 | March | |
| Trailing at the half | 0-5 | April | |
| Individual Scoring | | - | |
| Two or fewer double-figure scorers | 0-2 | - | |
| Three double-figure scorers | 5-5 | - | |
| Four double-figure scorers | 2-3 | - | |
| | | | |
| Five or more double-figure scorers | 2-0 | - | |
| <u> </u> | 2-0 | - | |
| Rebounding margin | | | |
| Rebounding margin More rebounds than opponent | 4-1 | Statistic | N |
| Rebounding margin More rebounds than opponent Same number of rebounds | 4-1 1-0 | Statistic | N |
| Rebounding margin More rebounds than opponent Same number of rebounds | 4-1 | Statistic A/TO Ratio | N 37 |
| Rebounding margin More rebounds than opponent Same number of rebounds Fewer rebounds than opponent | 4-1 1-0 | A/TO Ratio | 37 |
| Rebounding margin More rebounds than opponent Same number of rebounds Fewer rebounds than opponent Field goal shooting | 4-1 1-0 4-9 | A/TO Ratio Fouls/Game | 37 |
| Rebounding margin More rebounds than opponent Same number of rebounds Fewer rebounds than opponent Field goal shooting Shot higher percentage than opponent | 4-1 1-0 | A/TO Ratio Fouls/Game FT% | 37 4 27 |
| Rebounding margin More rebounds than opponent Same number of rebounds Fewer rebounds than opponent Field goal shooting Shot higher percentage than opponent Shot same percentage as opponent | 4-1 1-0 4-9 | A/TO Ratio Fouls/Game | 37 4 27 50 |
| Rebounding margin More rebounds than opponent Same number of rebounds Fewer rebounds than opponent Field goal shooting Shot higher percentage than opponent Shot same percentage than opponent Shot lower percentage than opponent | 4-1 1-0 4-9 8-1 | A/TO Ratio Fouls/Game FT% | 37 4 27 |
| Rebounding margin More rebounds than opponent Same number of rebounds Fewer rebounds than opponent Field goal shooting Shot higher percentage than opponent Shot same percentage than opponent Shot lower percentage than opponent Shot 45% or better | 4-1 1-0 4-9 8-1 1-9 | A/TO Ratio Fouls/Game FT% 3PT FG% | 37 4 27 50 |
| Rebounding margin More rebounds than opponent Same number of rebounds Fewer rebounds than opponent Field goal shooting Shot higher percentage than opponent Shot same percentage as opponent Shot lower percentage than opponent Shot 45% or better Shoot less than 45% | 4-1 1-0 4-9 8-1 1-9 6-2 | A/TO Ratio Fouls/Game FT% 3PT FG% 3PT Made/Game | 37 4 27 50 35 |
| Rebounding margin More rebounds than opponent Same number of rebounds Fewer rebounds than opponent Field goal shooting Shot higher percentage than opponent Shot same percentage as opponent Shot lower percentage than opponent Shot 145% or better Shoot less than 45% Hold opponent under 40% | 4-1 1-0 4-9 8-1 1-9 6-2 3-8 | A/TO Ratio Fouls/Game FT% 3PT FG% 3PT Made/Game Turnovers/Game | 33 4 27 50 33 2 |
| Rebounding margin More rebounds than opponent Same number of rebounds Fewer rebounds than opponent Field goal shooting Shot higher percentage than opponent Shot same percentage as opponent Shot lower percentage than opponent Shot lower percentage than opponent Shot lower percentage than opponent Shot loss than 45% Hold opponent under 40% | 4-1 1-0 4-9 8-1 1-9 6-2 3-8 2-0 | A/TO Ratio Fouls/Game FT% 3PT FG% 3PT Made/Game | 37 4 27 50 35 |
| Rebounding margin More rebounds than opponent Same number of rebounds Fewer rebounds than opponent Field goal shooting Shot higher percentage than opponent Shot same percentage as opponent Shot lower percentage than opponent Shot lower percentage than opponent Shot less than 45% or better Shoot less than 45% Hold opponent under 40% Free-throw margin Make more free-throws than opponent | 4-1 1-0 4-9 8-1 1-9 6-2 3-8 | A/TO Ratio Fouls/Game FT% 3PT FG% 3PT Made/Game Turnovers/Game | 33 4 27 50 33 2 |
| Rebounding margin More rebounds than opponent Same number of rebounds Fewer rebounds than opponent Field goal shooting Shot higher percentage than opponent Shot same percentage as opponent Shot lower percentage than opponent Shot 45% or better Shoot less than 45% Hold opponent under 40% Free-throw margin Make more free-throws than opponent Make same number of free-throws | 4-1 1-0 4-9 8-1 1-9 6-2 3-8 2-0 | A/TO Ratio Fouls/Game FT% 3PT FG% 3PT Made/Game Turnovers/Game | 33 4 27 50 33 2 |
| Rebounding margin More rebounds than opponent Same number of rebounds Fewer rebounds than opponent Field goal shooting Shot higher percentage than opponent Shot same percentage as opponent Shot lower percentage than opponent Shot 45% or better Shoot less than 45% Hold opponent under 40% Free-throw margin Make more free-throws than opponent Make same number of free-throws | 4-1 1-0 4-9 8-1 1-9 6-2 3-8 2-0 | A/TO Ratio Fouls/Game FT% 3PT FG% 3PT Made/Game Turnovers/Game | 37 4 27 50 33 2 |
| Rebounding margin More rebounds than opponent Same number of rebounds Fewer rebounds than opponent Field goal shooting Shot higher percentage than opponent Shot same percentage as opponent Shot lower percentage than opponent Shot 145% or better Shoot less than 45% Hold opponent under 40% Free-throw margin Make more free-throws than opponent Make same number of free-throws Make fewer free-throws than opponent | 4-1 1-0 4-9 8-1 1-9 6-2 3-8 2-0 | A/TO Ratio Fouls/Game FT% 3PT FG% 3PT Made/Game Turnovers/Game Statistic Def Reb/Game FT% | 3;3;4 4 4 2;5 5;6 3;3;5 2 2 PP N.N.N.N. |
| Rebounding margin More rebounds than opponent Same number of rebounds Fewer rebounds than opponent Field goal shooting Shot higher percentage than opponent Shot same percentage as opponent Shot lower percentage than opponent Shot 45% or better Shoot less than 45% Hold opponent under 40% Free-throw margin Make more free-throws than opponent Make same number of free-throws Make fewer free-throws than opponent | 4-1 1-0 4-9 8-1 1-9 6-2 3-8 2-0 | A/TO Ratio Fouls/Game FT% 3PT FG% 3PT Made/Game Turnovers/Game Statistic Def Reb/Game | 35 4 27 50 35 2 |
| Rebounding margin More rebounds than opponent Same number of rebounds Fewer rebounds than opponent Field goal shooting Shot higher percentage than opponent Shot same percentage as opponent Shot lower percentage than opponent Shot lower percentage than opponent Shot lower percentage than opponent Shot less than 45% Hold opponent under 40% Free-throw margin Make more free-throws than opponent Make same number of free-throws Make fewer free-throws than opponent Turnovers Commit fewer turnovers | 4-1 1-0 4-9 8-1 1-9 6-2 3-8 2-0 7-2 2-8 | A/TO Ratio Fouls/Game FT% 3PT FG% 3PT Made/Game Turnovers/Game Statistic Def Reb/Game FT% | 3;3;4 4 4 2;5 5;6 3;3;5 2 2 PP N.N.N.N. |
| Rebounding margin More rebounds than opponent Same number of rebounds Fewer rebounds than opponent Field goal shooting Shot higher percentage than opponent Shot same percentage as opponent Shot lower percentage than opponent Shot lower percentage than opponent Shot lower percentage than opponent Shot less than 45% Hold opponent under 40% Free-throw margin Make more free-throws than opponent Make same number of free-throws Make fewer free-throws than opponent Turnovers Commit fewer turnovers Commit fewer turnovers | 4-1 1-0 4-9 8-1 1-9 6-2 3-8 2-0 | A/TO Ratio Fouls/Game FT% 3PT FG% 3PT Made/Game Turnovers/Game Statistic Def Reb/Game FT% | 3;3;4 4 2;5 5(6 3;3;2 2 PN N.N. |
| Rebounding margin More rebounds than opponent Same number of rebounds Fewer rebounds than opponent Field goal shooting Shot higher percentage than opponent Shot same percentage as opponent Shot lower percentage than opponent Shot lower percentage than opponent Shot lower percentage than opponent Shot less than 45% Hold opponent under 40% Free-throw margin Make more free-throws than opponent Make same number of free-throws Make fewer free-throws than opponent Turnovers Commit fewer turnovers Commit same number of turnovers Commit more turnovers | 4-1 1-0 4-9 8-1 1-9 6-2 3-8 2-0 7-2 2-8 | A/TO Ratio Fouls/Game FT% 3PT FG% 3PT Made/Game Turnovers/Game Statistic Def Reb/Game FT% | 3;3;4 4 2;5 5(6 3;3;2 2 PN N.N. |
| Rebounding margin More rebounds than opponent Same number of rebounds Fewer rebounds than opponent Field goal shooting Shot higher percentage than opponent Shot same percentage as opponent Shot lower percentage than opponent Make ame number of bree-throws Make fewer free-throws than opponent Turnovers Commit fewer turnovers Commit fewer turnovers Commit form Combinations White ierselve with hold | 4-1 1-0 4-9 8-1 1-9 6-2 3-8 2-0 7-2 2-8 | A/TO Ratio Fouls/Game FT% 3PT FG% 3PT Made/Game Turnovers/Game Statistic Def Reb/Game FT% | 3;3;4 4 2;5 5(6 3;3;2 2 PN N.N. |
| Rebounding margin More rebounds than opponent Same number of rebounds Fewer rebounds than opponent Field goal shooting Shot higher percentage than opponent Shot same percentage as opponent Shot Jower percentage than opponent Shot 45% or better Shoot less than 45% Hold opponent under 40% Free-throw margin Make more free-throws than opponent Make same number of free-throws Make fewer free-throws than opponent Turnovers Commit fewer turnovers Commit same number of turnovers Commit more turnovers Uniform Combinations White jerseys with gold | 4-1 1-0 4-9 8-1 1-9 6-2 3-8 2-0 7-2 2-8 5-4 1-1 3-5 | A/TO Ratio Fouls/Game FT% 3PT FG% 3PT Made/Game Turnovers/Game Statistic Def Reb/Game FT% | 3;3;4 4 2;5 5(6 3;3;2 2 PN N.N. |
| Rebounding margin More rebounds than opponent Same number of rebounds Fewer rebounds than opponent Field goal shooting Shot higher percentage than opponent Shot same percentage as opponent Shot Jower percentage than opponent Shot Jess than 45% Hold opponent under 40% Free-throw margin Make more free-throws than opponent Make same number of free-throws Make fewer free-throws than opponent Turnovers Commit fewer turnovers Commit same number of turnovers Commit more turnovers Uniform Combinations White jerseys with gold Green Jerseys | 4-1 1-0 4-9 8-1 1-9 6-2 3-8 2-0 7-2 2-8 5-4 1-1 3-5 | A/TO Ratio Fouls/Game FT% 3PT FG% 3PT Made/Game Turnovers/Game Statistic Def Reb/Game FT% | 3;3;4 4 2;5 5(6 3;3;2 2 PN N.N. |
| Rebounding margin More rebounds than opponent Same number of rebounds Fewer rebounds than opponent Field goal shooting Shot higher percentage than opponent Shot same percentage as opponent Shot Jower percentage than opponent Shot 45% or better Shoot less than 45% Hold opponent under 40% Free-throw margin Make more free-throws than opponent Make same number of free-throws Make fewer free-throws than opponent Turnovers Commit fewer turnovers Commit same number of turnovers Commit more turnovers Uniform Combinations White jerseys with gold | 4-1 1-0 4-9 8-1 1-9 6-2 3-8 2-0 7-2 2-8 5-4 1-1 3-5 | A/TO Ratio Fouls/Game FT% 3PT FG% 3PT Made/Game Turnovers/Game Statistic Def Reb/Game FT% | 3;3;4 4 2;5 5(6 3;3;2 2 PN N.N. |

| 1-1 |
|-----|
| |
| |
| 1-1 |
| 8-9 |
| 1-0 |
| |
| 3-3 |
| 2-1 |
| 1-5 |
| 3-1 |
| |
| |
| 6-1 |
| 2-5 |
| 1-4 |
| |
| |
| _ |

| NCAA NATIONAL RANKINGS | | | | | |
|------------------------|----------------|---------------|-------|-----------------|-------|
| Statistic | Nat'l Rank | Conf Rank | Value | National Leader | Value |
| A/TO Ratio | 37 | 4 | 1.36 | Colorado St | 1.73 |
| Fouls/Game | 4 | 1 | 13.2 | Butler | 12.6 |
| FT% | 27 | 4 | .759 | Villanova | .834 |
| 3PT FG% | 50 | 4 | .372 | Utah St | .426 |
| 3PT Made/Game | 35 | 2 | 9.1 | Chattanooga | 11.9 |
| Turnovers/Game | 2 | 1 | 9.0 | Penn St | 8.7 |
| | | | | | |
| Statistic | Player | Nat'l Rank | Value | National Leader | Value |
| Def Reb/Game | Nate Laszewski | 28 | 6.7 | | |
| FT% | Nate Lasewski | 43 | .871 | | |
| Minutes/Game | Dane Goodwin | 16 | 36:21 | | |
| | | | | | |
| | | | | | |
| | | | | | |
| | | | | | |

| GAME BY GAME STARTING LINEUPS | | | | | | | |
|-------------------------------|------------------|---------|----------|------|---------|-----------|--------|
| DATE | <u>OPPONENT</u> | LINEUP | | | | | RECORD |
| 11/10 | Radford | Wertz | Starling | Ryan | Goodwin | Laszewski | 1-0 |
| 11/13 | Youngstown St | Wertz | Starling | Ryan | Goodwin | Laszweski | 2-0 |
| 11/16 | Southern Indiana | Wertz | Starling | Ryan | Goodwin | Laszewski | 3-0 |
| 11/18 | Lipscomb | Wertz | Starling | Ryan | Goodwin | Laszewski | 4-0 |
| 11/22 | Bowling Green | Wertz | Starling | Ryan | Goodwin | Laszewski | 5-0 |
| 11/25 | St Bonaventure | Wertz | Starling | Ryan | Goodwin | Laszewski | 5-1 |
| 11/30 | Michigan St | Wertz | Starling | Ryan | Goodwin | Laszewski | 6-1 |
| 12/3 | Syracuse | Wertz | Starling | Ryan | Goodwin | Laszewski | 6-2 |
| 12/7 | Boston U | Wertz | Starling | Ryan | Goodwin | Laszewski | 7-2 |
| 12/11 | Marquette | Wertz | Starling | Ryan | Goodwin | Laszewski | 7-3 |
| 12/18 | Georgia | Wertz | Starling | Ryan | Goodwin | Laszewski | 7-4 |
| 12/21 | Florida St | Wertz | Starling | Ryan | Goodwin | Laszewski | 7-5 |
| 12/27 | Jacksonville | Wertz | Starling | Ryan | Goodwin | Laszewski | 8-5 |
| 12/30 | Miami | Wertz | Starling | Ryan | Goodwin | Laszewski | 8-6 |
| 1/3 | Boston College | Wertz | Starling | Ryan | Goodwin | Laszewski | 8-7 |
| 1/7 | North Carolina | Hammond | Starling | Ryan | Goodwin | Laszewski | 0-1 |
| 1/10 | Georgia Tech | Wertz | Hammond | Ryan | Goodwin | Laszewski | 1-0 |
| 1/14 | Syracuse | Wertz | Starling | Ryan | Goodwin | Laszewski | 8-8 |
| 1/17 | Florida State | Wertz | Starling | Ryan | Goodwin | Laszewski | 8-9 |
| | | | | | | | |

Season/Career Start Totals

| Player | 2022-23 | Career | Streak |
|-----------|---------|--------|--------|
| Goodwin | 19 | 83 | |
| Laszewski | 19 | 77 | |
| Ryan | 19 | 74 | |
| Wertz | 18 | 32 | |
| Starling | 18 | 18 | |
| Hammond | 2 | 87 | 2 |
| | | | |
| | | | |
| | | | |

Record When Starting

| necora when starting | | |
|----------------------|---------|-----------|
| Player | 2022-23 | ND Career |
| Goodwin | 9-10 | |
| Laszewski | 9-10 | |
| Ryan | 9-10 | |
| Wertz | 9-9 | |
| Starling | 8-10 | 8-10 |
| Hammond | 1-1 | 1-1 |
| | | |
| | | |
| | | |

utlimately won it 73-72.

"Cormac kind of lit a fire under us and I think that certainly helped," Goodwin said. "He just kind of got into us. It happens. That's what a veteran leader should do. I think we responded well and I think we responded how we should have."

BREY IN OVERTIME

Coach Brey and the Irish have been a force in overtime games the past couple of years. With the 73-72 OT victory over Georgia Tech on Jan. 10, the Irish have now won four straight overtime games and five of their last six - which dates back to Toledo on Jan. 21, 2019.

Overall, Brey is 26-13 in overtime, with a .667 winning percentage. Or how about this stat - he's 23-6 in his last 29 OT games. A full list can be found in his bio on page 9.

MILESTONE APPROACHING

Cormac Ryan sits at 990 career points, which spans his four year career (including freshman year at Stanford). However, he still needs 219 points to reach 1,000 at Notre Dame.

THREAT FROM THREE

Over the last 13 games, Notre Dame has knocked down 127 three-pointers (9.8 per game) which leads all Power-Five schools since Nov. 30. Amongst ACC schools it's not even close, with the 2nd highest number being 105 by Wake Forest.

Overall on the season, they are averaging 9.1 threes per game, which would crack the program's all-time top-10. The program record is 9.7 set by the 19-20 squad.

Furthermore, let's dive in to the recent three-point shooting trends of the team:

- Hammond back-to-back games with a season high in made threes --> 4+5. He has connected on multiple threes in 6 of the last 7 games. He's 19-for-42 during that stretch (.452). In fact, he tied his career high in made three-pointers with five vs FSU on Jan. 17.
- Wertz 13-of-30 from three in the last 6 games aka 43.3 percent. He tied his season high in made threes with four and grabbed a season best 7 rebounds at Syracuse on Jan. 14, totaling 12 points. Only made 2 buckets against Georgia Tech on Jan. 10 but they were the 2 most clutch of the game. Wertz hit a three in the corner which tied the game at 65-all with 53 seconds left and sent the game to overtime. Then in OT, he hit a go-ahead three with 55 seconds left. Lastly, 10 of Trey's last 15 made buckets have been threes.

WINS VS LOSSES

The stats that stick out:

- Points ND is averaging 75.6 ppg in wins versus 64.6 in losses. Defensively, a lesser difference, allowing 66 in wins vs. 74.3 in losses. The magic number for this offense has been 75. Get to 75 and this team would be 13-6 on the season and 4-4 in ACC play.
- FG% shooting 48.8 percent in wins vs. 41.8 percent in losses
- 3PT Interesting to note that teams are shooting better against us from three in games Notre Dame wins vs. loses. In wins, opponents are averaging 6.9 threes per game at a 34.4 percent rate. In losses, 6.0 threes per game at 31.7 percent rate. Offensively, Notre Dame makes nearly the same amount of threes in wins and losses.
- FT Made ND is averaging 12.9 makes in wins vs. 6.7 in losses. In fact, in losses, opponents have made more free throws (125) than Notre Dame has even attempted (97).

NOTRE NOTABLES

The Irish currently rank in the top-5 in two statistical categories. Their highest ranking - 2nd in turnovers per game, only surrendering 9.0 per game. Penn State leads there with 8.7.

They rank 4th in least amount of fouls per game with 13.2. That has been a Coach Brey staple for awhile. In the last 12 years, Notre Dame has only failed to finish among the top 10 in least amount of personal fouls committed just once. They have also led the country in least amount of personal fouls five times.

Next, they rank 27th in free-throw percentage, converting 75.9 percent from the stripe - ranks 4th in the ACC. Goodwin, Ryan and Laszewski are all shooting above 80 percent from the stripe.

STAR(LING) FRESHMAN

All the talk about the grad school vets but there's a freshmen named JJ Starling looking to make a name for himself in the collegiate landscape.

Starling, who was ranked 18th by ESPN and was the highest ranked ND recruit since at least 2007 (when ESPN recruiting database began), is off to a solid start - averaging 12.2 ppg. In fact, if the season ended today, JJ's 12.2 ppg would rank 8th all-time at ND for a freshmen.

He ranks 3rd in scoring amongst ACC freshmen. The top two spots belong to Duke's Kyle Filipowski and Syracuse's Judah Mintz. All-in-all, they're the only 3 ACC freshmen in double figures.

BREY ERA - STILL TOPS IN A/TO RATIO

Since 2000-01 (first year of the Mike Brey era), Notre Dame has led the NCAA in assist/turnover ratio (1.44).

In his now 23 years patrolling the sidelines, Coach Brey's teams have developed certain tenets they can be counted on to display — take care of the ball, defend without fouling, shot making and free throw percentage. Those traits are reflected in Notre Dame's statistical rankings, compared to all NCAA teams and the ACC, since the Brey era began. See the table below.

| NCAA Statistical Ranking Since 2000-01 | ACC Rank | Statistic | ND Number |
|--|-------------|---|--------------|
| 1 | 1 | Assist/Turnover Ratio | 1.44 |
| 1 | 1 | Least Amount Of Fouls Per Game | 14.9 |
| 3 | 1 | Least Amount Of Turnovers Per Game | 10.9 |
| 6 | 2 | Assists Per Game | 15.7 |
| 9 | 1 | Free Throw Percentage | .733 |
| 9 | 2 | Assists Per Field Goals Made | .602 |
| 10 | 1 | Three Point Field Goals Made Per Game | 8.2 |

IRISH CLIMBING 1,000-POINT SCOREERS LIST

With the additions of Dane Goodwin and Nate Laszewski to Notre Dame's 1,000-point scorers club, the lrish program total bumped to 67. Notre Dame is now in a three-way tie alongside Duke and Villanova for producing the most 1000-point scorers of any program. Louisville sits in second with 69 and UNC the top spot with 79.

Of those 67, 26 of those players having been recruited by Mike Brey and exhausted their eligibility (or turned professional early).

| School | All-Time 1,000 Point Scorers |
|----------------|------------------------------|
| North Carolina | 79 |
| Louisville | 69 |
| NOTRE DAME | 67 |
| Duke | 67 |
| Villanova | 67 |
| Syracuse | 65 |
| Kansas | 65 |
| Kentucky | 60 |
| Ohio St | 60 |

NOTRE DAME CAREER GAMES PLAYED

| Rank | Player | Year | Number |
|------|-----------------|--------------|--------|
| 1. | Dane Goodwin | 2018-present | 145 |
| 2. | Nate Laszewski | 2018-present | 144 |
| 3. | Rex Pflueger | 2015-20 | 141 |
| 4. | Pat Connaughton | 2011-15 | 139 |
| 5. | Steve Vasturia | 2013-17 | 137 |
| | | | |

| NOTRE DAME CAREER 3FGM LEADERBOARD | | | | |
|---------------------------------------|-----------------|---------|--------|--|
| Rank | Player | Year | Number | |
| 5. | Pat Connaughton | 2011-15 | 268 | |
| 6. | David Graves | 1998-02 | 259 | |
| 7. | Ryan Hoover | 1992-96 | 248 | |
| 8. | T.J. Gibbs | 2016-20 | 241 | |
| 9. | Chris Quinn | 2002-05 | 239 | |
| 10. | Prentiss Hubb | 2018-22 | 236 | |
| 11. | V.J. Beachem | 2013-17 | 228 | |
| 12. | Dane Goodwin | 2018-22 | 212 | |
| 13. | Nate Laszewski | 2018-22 | 206 | |
| 14. | Matt Farrell | 2014-18 | 191 | |

| Leading Scorer - season | | | |
|-------------------------|---|--|--|
| Nate Laszewski | 5 | | |
| Dane Goodwin | 5 | | |
| JJ Starling | 3 | | |
| Marcus Hammond | 3 | | |
| Cormac Ryan | 2 | | |
| Trey Wertz | 2 | | |

Leading Rebounder

| Nate Laszewski | 12 | |
|-----------------|----|--|
| Dane Goodwin | 5 | |
| Cormac Ryan | 4 | |
| Ven-Allen Lubin | 2 | |
| JJ Starling | 2 | |

Leader in Assists

| Trey Wertz | 11 | |
|----------------|----|--|
| Cormac Ryan | 6 | |
| Dane Goodwin | 6 | |
| Marcus Hammond | 3 | |
| JJ Starling | 3 | |
| Nate Laszewski | 2 | |
| | | |

20-Point Scoring Games

| Opponents | 9 | |
|----------------|----|--|
| Notre Dame | 11 | |
| | | |
| Nate Laszewski | 4 | |
| Cormac Ryan | 2 | |
| Dane Goodwin | 2 | |
| JJ Starling | 2 | |
| Trey Wertz | 1 | |

30-Point Scoring Games

| Opponents | 0 |
|------------|---|
| Notre Dame | 0 |
| | |

Tip-Offs Controlled

| Opponents | 12 | |
|----------------|------|--|
| Notre Dame | 7 | |
| Nato Laczowski | 7 10 | |

First Score

| Opponents | 14 | |
|----------------|----|--|
| Notre Dame | 5 | |
| JJ Starling | 2 | |
| Nate Laszewski | 2 | |
| Cormac Ryan | 1 | |

Runs of 10 or Better

| Opponents | 4 |
|------------|---|
| Notre Dame | 7 |

Largest Halftime Lead

18, vs #20 Michigan St, 11/30/22

Largest Halftime Deficit

13 at North Carolina, 1/7/23

Largest Lead

23 vs #20 Michigan St (1:08 in 2H), 11/30/22

Largest Deficit

24 vs Florida State (11:05 in 1H), 1/17/23

Largest Deficit Overcome to Win

9 vs Radford (10:23 in 2H), 11/10/22

Largest Lead Given Out in Loss

12 at Syracuse (12:54 in 2H), 1/14/23 11 at Florida State (10:41 in 1H), 12/21/22 10 at Boston College (17:53 in 2H), 1/3/23

Most Consecutive Points

17 vs Bowling Green, 11/22/22

Most Consecutive Points (Opponent)

13 vs Florida State, 1/17/23

Double-Figure Points

| Player | 2022-23 | Career | |
|-----------------|---------|--------|--|
| JJ Starling | 14 | 14 | |
| Dane Goodwin | 13 | 86 | |
| Nate Laszewski | 12 | 65 | |
| Cormac Ryan | 10 | 46 | |
| Trey Wertz | 8 | 54 | |
| Ven-Allen Lubin | 3 | 3 | |
| Marcus Hammond | 4 | 71 | |

Double-Figure Rebounds

| Player | 2022-23 | Career | |
|-----------------|---------|--------|--|
| Nate Laszewski | 4 | 15 | |
| Ven-Allen Lubin | 1 | 1 | |
| Dane Goodwin | 1 | 5 | |

5-5-5 Games

(aka "Stat Sheet Stuffers")

| Player | 2022-23 | Career | |
|-------------|---------|--------|--|
| Cormac Ryan | 1 | 1 | |
| | | | |
| | | | |

Double-Doubles

| Player | 2022-23 | Career | |
|-----------------|---------|--------|--|
| Nate Laszewski | 4 | 13 | |
| Ven-Allen Lubin | 1 | 1 | |
| Dane Goodwin | 1 | 5 | |

Season Point Totals

| Date | Opp. | OffT0 | Paint | 2ndCh | FBreak | Bench |
|-------|----------------|---------|---------|---------|---------|---------|
| 11/10 | Radford | 6 / 18 | 32/36 | 5/8 | 2/2 | 6/35 |
| 11/13 | Youngstown St | 11 / 16 | 44 / 48 | 6 / 11 | 4/6 | 9 / 20 |
| 11/16 | Southern Ind | 10 / 14 | 26/30 | 10 / 12 | 0/7 | 7 / 22 |
| 11/18 | Lipscomb | 13 / 5 | 22 / 42 | 6/4 | 0/0 | 0 / 19 |
| 11/22 | Bowling Green | 13 / 4 | 44/34 | 5/9 | 11/9 | 13 / 17 |
| 11/25 | St Bonaventure | 8/8 | 30 / 18 | 9/9 | 0/6 | 10/8 |
| 11/30 | Michigan St | 10 / 6 | 26 / 26 | 0/6 | 5/4 | 4/6 |
| 12/3 | Syracuse | 6 / 13 | 18 / 34 | 17 / 8 | 0/4 | 16 / 7 |
| 12/7 | Boston | 14 / 12 | 22 / 24 | 14 / 6 | 11/5 | 11 / 32 |
| 12/11 | Marquette | 7 / 10 | 22 / 50 | 7 / 22 | 2/2 | 12 / 7 |
| 12/18 | Georgia | 17 / 17 | 22 / 40 | 5 / 11 | 10 / 14 | 4 / 27 |
| 12/21 | Florida St | 7/8 | 34/36 | 4/8 | 8/6 | 11 / 1 |
| 12/27 | Jacksonville | 17 / 5 | 34 / 20 | 6/4 | 7/2 | 19 / 15 |
| 12/30 | Miami | 7 / 25 | 30 / 42 | 10/9 | 0 / 10 | 17 / 6 |
| 1/3 | Boston College | 6/4 | 24 / 38 | 4/7 | 5/8 | 8 / 19 |
| 1/7 | North Carolina | 12 / 13 | 26 / 36 | 9 / 12 | 4/9 | 12 / 22 |
| 1/10 | Georgia Tech | 18 / 17 | 28 / 32 | 6 / 14 | 4/6 | 16 / 37 |
| 1/14 | Syracuse | 5/7 | 20 / 36 | 8 / 16 | 5/4 | 23 / 22 |
| 1/17 | Florida St | 14 / 10 | 30 / 28 | 9/4 | 7/8 | 20 / 12 |
| | | | | | | |
| | | | | | | |

Points Off Turnovers

| | Total | Average |
|------------|-------|---------|
| Notre Dame | 197 | 10.4 |
| Opponents | 224 | 11.8 |

Points in the Paint

| | Total | Average |
|------------|-------|---------|
| Notre Dame | 534 | 28.1 |
| Opponents | 650 | 34.2 |

Second Chance Points

| | Total | Average | |
|------------|-------|---------|--|
| Notre Dame | 140 | 7.4 | |
| Opponents | 180 | 9.5 | |

Fast Break Points

| | Total | Average | |
|------------|-------|---------|--|
| Notre Dame | 84 | 4.4 | |
| Opponents | 112 | 5.9 | |

Bench Scoring

| | ·· y | | | | | |
|------------|-------|---------|--|--|--|--|
| | Total | Average | | | | |
| Notre Dame | 218 | 11.5 | | | | |
| Opponents | 338 | 17.8 | | | | |

^{*} Notre Dame is listed first in each column



MIKE BREY

GLENN & STACEY MURHPY HEAD COACH
23RD SEASON AT NOTRE DAME
28TH OVERALL AS HEAD COACH

BREY BIO

"He is so normal, he is abnormal," ESPN analyst Seth Greenberg often says about Glenn and Stacey Murphy Head Men's Basketball Coach Mike Brey. Perennially voted as one of the most likeable and easy-to-work-with coaches in college basketball, Brey's accomplishments — both on and off the court — are anything but normal.

Entering his 23rd year on the Notre Dame sidelines for the 2022-23 season, Brey is the all-time winningest men's basketball coach in school history while becoming the only Irish head coach to reach 400 victories under the Golden Dome.

Brey has accumulated 481 wins at Notre Dame and 580 in his career. His 481 ND victories ranks sixth among NCAA active coaches for wins at current Division I school. Overall, his 580 career wins ranks 17th among active Division I head coaches.

Brey has led the Irish through the program's most sustained period of excellence since his hiring in July 2000. Under his leadership, Notre Dame has competed in the postseason 18 of 21 seasons with 13 NCAA tournament berths, three Sweet 16 trips, two Elite Eight appearances and a 2015 ACC Championship.

The Irish have sustained a lot of success over the last decade. Notre Dame was the only school in the nation to make back-to-back appearances in the NCAA Championship Elite Eight at the end of the 2015 and 2016 seasons, claimed an Atlantic Coast Conference title in 2015 and has made two ACC title game appearances since joining the league at the start of the 2013-14 season.

Brey is coming off a big year in which the 2021-22 squad put Notre Dame back in the spotlight, finishing 2nd in the ACC with a 15-5 mark and earning an at-large bid to the NCAA Tournament. With two victories in the Big Dance, Brey now boasts 15 for his career at Notre Dame, which ties Digger Phelps for the most. Brey also recruited his first one-and-done in Blake Wesley, who was drafted in the first round of the 2022 NBA Draft. The recruiting momentum continued with landing the 15th best class in the country and the program's highest-ranked recruit ever in JJ Starling.

Brey was named head coach at Notre Dame on July 14, 2000. In his first season with the Irish, he led the team to the 2001 BIG EAST West Division championship and quickly established his program as one of the best in the BIG EAST.

Notre Dame finished in the top five of the final BIG EAST conference standings eight times in 13 seasons, advancing to the conference tournament semifinals six times. Brey finished his time in the BIG EAST Conference fourth on the all-time wins list (he is currently tied for fifth).

Notre Dame moved to the Atlantic Coast Conference for the 2013-14 season and after a single season of adjustment, Brey quickly established that the Irish were ready to compete in the best basketball conference in the nation.

The 2014-15 team compiled a program-best 32-6 overall record, eventually advancing to the NCAA Elite Eight. It was on 'Tobacco Road,' however, that the Irish announced their presence to the new league by defeating Miami (FL), Duke and North Carolina in the Greensboro Coliseum to claim the 2015 ACC Championship.

Since that first 2015 ACC crown, Notre Dame appeared in the conference tournament final (2017) and semifinal (2016) to further reinforce its position as a yearly contender.

In 2011, Brey was the recipient of both the Associated Press and the Henry Iba/USBWA National Coach of the Year award after leading the Irish to a 27-7 record, perfect 17-0 record at home and finishing second in the BIG EAST. Brey also was named the BIG EAST Coach of the Year in 2007 and 2008.

Before arriving at Notre Dame, Brey was the head basketball coach at the University of Delaware, where he compiled a 99-52 mark from 1995-2000 and won America East Co-Coach of the Year honors in 1998.

Leading into his time at Delaware, he was an assistant coach at Duke University. During his eight years at Duke, the Blue Devils advanced to the Final Four six times and won back-to-back national championships in 1991 and 1992.



Prior to entering the collegiate ranks, Brey played for and coached with legendary high school coach Morgan Wootten at DeMatha High School. He played two years at DeMatha, helping the Stags to a 55-9 record. After his graduation from George Washington, Brey spent five seasons as an assistant coach at his high school alma mater, helping DeMatha compile a 139-22 record, four league titles and a No. 1 ranking by USA Today in 1984.

Brey serves on the Coaches vs. Cancer National Council and has helped raise over three million dollars for the organization. He also has partnered with the American Heart Association to create the Men of Heart initiative, raising funds and awareness for men's heart health. Brey is on the National Advisory Board of the Positive Coaching Alliance. He has also been inducted into the University of Delaware and the George Washington University Athletics Halls of Fame.

In 2019-20, Brey assumed the presidency of the National Association of Basketball Coaches.

AN ATHLETIC FAMILY

Brey was a standout guard in his collegiate playing days, competing for three seasons at Northwestern Louisiana State (now Northwestern State) from 1977-80. He led the team in assists and steals all three years and still ranks among the top 10 in career assists at Northwestern State. He played his final collegiate season at George Washington in 1980-81 after sitting out the 1979-80 season as a transfer. He averaged 5.0 points and 4.8 rebounds per game for the Colonials, serving as team captain and eventually earning the team's Most Valuable Player Award.

Brey comes from an athletic family of educators. His late father, Paul, was a high school athletics director in Maryland while his mother, the late Betty Mullen, was the women's swimming coach at George Washington.

Betty was perhaps the family's most accomplished athlete, as she attended Purdue University and swam for the AAU team in West Lafayette, Indiana. For a time, she held a world record in the butterfly events and competed for the United States at the 1956 Olympics in Melbourne, Australia. Betty's brother, Jack Mullen, played guard at Duke University and was a member of the school's first ACC championship team in 1950.

Brey's mother passed away on March 21, 2015, hours before Notre Dame defeated Butler 67-64 in overtime of the NCAA Tournament in Pittsburgh. He coached the game that night as a tribute to his mother and the inspiration she provided to him throughout his career, with the Irish team only learning of his mother's passing after the conclusion of the game. Brey's father, Paul, passed away on Dec. 20, 2015.

Brey's younger sister, Brenda, swam competitively at LSU and is a physical education teacher in the Rockville, Maryland, area. His younger brother, Shane, was a high school standout at Walter Johnson High School in Bethesda, Maryland.

Born March 22, 1959, Brey is a 1982 graduate of George Washington with a degree in physical education. He has two children — Kyle and Callie — a granddaughter, Olivia Marie, and two grandsons, Jude and Wes. Kyle was a tight end and fullback for the University of Buffalo from 2006-09, then moved into the coaching ranks as a quality control coach at Kansas, Youngstown State and Ohio State. He is currently the head football coach of the Varsity Team at IMG Academy in Bradenton, Florida.

MIKE BREY, GLENN AND STACEY MURPHY HEAD MEN'S BASKETBALL COACH

22nd Season at ND | George Washington '82 | Career Record: 580-321 | ND Record: 481-269

IN OVERTIME

HONORS AND AWARDS

- 2011 AP, Henry Iba, Basketball Times, CollegeInsider.com National Coach of the Year
- 2007, 2008 & 2011 BIG EAST Coach of the Year
- 2008 Inaugural Skip Prosser Award
- 2006 University of Notre Dame Honorary Monogram
- George Washington and Delaware Athletics Hall of Fame

TEAM ACCOMPLISHMENTS

- 2015 ACC Champions
- 2015 & 2016 NCAA Elite Eight
- 15 NCAA Championship Appearances (13 at Notre Dame)
- 21 Postseason Appearances Notre Dame: 13 NCAA, 5 NIT | Delaware: 2 NCAA, 1 NIT
- 3 Conference Players of the Year

NCAA STATISTICAL SINGLE-SEASON CHAMPION

| 2008 | Assists | 18.4 |
|------|--------------------------|-------|
| 2009 | Assist/Turnover | 1.75 |
| 2009 | Fewest Turnovers | 9.53 |
| 2012 | Fewest Personal Fouls | 13.82 |
| 2017 | Free Throw % | 80.0 |
| 2018 | Fewest Personal Fouls | 13.06 |
| 2019 | Fewest Personal Fouls | 13.80 |
| 2020 | Fewest Personal Fouls | 12.4 |
| 2020 | Assist/Turnover | 1.68 |
| 2020 | Fewest Total Fouls | 394 |

IN GAMES DECIDED BY ...

| 1 point | 24-21 |
|--------------|---------|
| 2 points | 16-23 |
| 3 points | 28-26 |
| 4 points | 23-16 |
| 5 points | 21-18 |
| 6 points | 22-15 |
| 7 points | 28-21 |
| 8 points | 22-16 |
| 9 points | 18-8 |
| 10 points | 23-12 |
| 11-15 points | 83-81 |
| 16-20 points | 49-23 |
| 21-30 points | 66-14 |
| 31-40 points | 42-1 |
| 41-50 points | 14-1 |
| 50+points | 1-0 |
| Total | 481-269 |

| Team | Date | W/L | ND | Орр | OTs |
|--------------------|----------|-------|------|-----|-----|
| at Georgetown | 2/9/02 | W | 116 | 111 | 4 |
| at Boston College | 1/25/03 | W | 101 | 96 | 1 |
| Georgetown | 2/1/03 | W | 93 | 92 | 2 |
| at Pittsburgh | 1/4/06 | I | 97 | 100 | 2 |
| Georgetown | 1/24/06 | Ī | 82 | 85 | 2 |
| at Louisville | 2/4/06 | Ī | 86 | 89 | 1 |
| at Connecticut | 2/21/06 | L | 74 | 75 | 1 |
| at Michigan | 3/20/06 | L | 84 | 87 | 2 |
| Providence | 1/31/08 | W | 81 | 74 | 1 |
| at Louisville | 1/12/09 | L | 73 | 87 | 1 |
| at Louisville | 2/17/10 | L | 89 | 91 | 2 |
| at Marguette | 3/6/10 | W | 63 | 60 | 1 |
| vs. Georgia | 11/25/10 | W | 89 | 83 | 2 |
| Louisville | 2/9/11 | W | 89 | 79 | 1 |
| vs. Louisville | 3/11/11 | L | 77 | 83 | 1 |
| at Louisville | 1/7/12 | W | 67 | 65 | 2 |
| at Villanova | 2/18/12 | W | 74 | 70 | 1 |
| vs. USF | 3/8/12 | W | 57 | 53 | 1 |
| vs. Saint Joseph's | 11/16/12 | L | 70 | 79 | 1 |
| at DePaul | 2/2/13 | W | 79 | 71 | 1 |
| Louisville | 2/9/13 | W | 104 | 101 | 5 |
| DePaul | 2/13/13 | W | 82 | 78 | 1 |
| Canisius | 12/29/13 | W | 87 | 81 | 1 |
| Boston College | 2/1/14 | W | 76 | 73 | 1 |
| Clemson | 2/11/14 | W | 68 | 64 | 2 |
| Pittsburgh | 3/1/14 | L | 81 | 85 | 1 |
| Michigan State | 12/3/14 | W | 79 | 78 | 1 |
| Georgia Tech | 1/3/15 | W | 83 | 76 | 2 |
| at NC State | 1/25/15 | W | 81 | 78 | 1 |
| vs. Butler | 3/21/15 | W | 67 | 64 | 1 |
| vs. Duke | 3/10/16 | W | 84 | 79 | 1 |
| at Pittsburgh | 12/31/16 | W | 78 | 77 | 1 |
| vs. Indiana | 12/16/17 | L | 77 | 80 | 1 |
| Louisville | 1/16/18 | L | 78 | 82 | 2 |
| Toledo | 1/21/19 | W | 64 | 62 | 1 |
| at Virginia | 2/11/20 | L | 49 | 50 | 1 |
| at Georgia Tech | 1/8/22 | W | 72 | 68 | 1 |
| Boston College | 2/16/22 | W | 99 | 95 | 1 |
| vs. Rutgers | 3/16/22 | W | 89 | 87 | 2 |
| Georgia Tech | 1/10/23 | W | 73 | 72 | 1 |
| Total | | 26-13 | .667 | | |
| | | | | | |

MIKE BREY YEAR-BY-YEAR AT NOTRE DAME - QF - Quarterfinals | SF - Semifinals | F - Finalist | C - Champion

| Year | Conference | Overall | Home | Away | Neutral | Conference | Ranked Teams | As Ranked Team | Conf. Finish | Conference Tournament | Post Season |
|---------|------------|----------------|---------------|---------------|--------------|-------------------|---------------|----------------|--------------|--------------------------|--------------------------|
| 2000-01 | Big East | 20-10 | 12-4 | 6-4 | 2-2 | 11-5 | 4-2 | 16-10 | 1st - West | 0-1 - QF | NCAA: 1-1 - 2nd Round |
| 2001-02 | Big East | 22-11 | 9-4 | 8-4 | 5-3 | 10-6 | 3-6 | 0-0 | 2nd - West | 1-1 - SF | NCAA: 1-1 - 2nd Round |
| 2002-03 | Big East | 24-10 | 14-2 | 4-5 | 6-3 | 10-6 | 5-6 | 16-9 | t-3rd - West | 0-1 - QF | NCAA: 2-1 - Sweet 16 |
| 2003-04 | Big East | 19-13 | 11-7 | 6-5 | 2-1 | 9-7 | 2-7 | 2-2 | 7th | 1-1 - QF | NIT: 2-1 - QF |
| 2004-05 | Big East | 17-12 | 13-5 | 4-6 | 0-1 | 9-7 | 2-5 | 3-1 | 6th | 0-1 | NIT: 0-1 |
| 2005-06 | Big East | 16-14 | 12-5 | 4-7 | 0-2 | 6-10 | 1-7 | 0-0 | t-11th | 0-1 | NIT: 1-1 - 2nd Round |
| 2006-07 | Big East | 24-8 | 18-0 | 3-5 | 3-3 | 11-5 | 3-2 | 15-7 | 4th | 1-1 - SF | NCAA: 0-1 |
| 2007-08 | Big East | 25-8 | 17-0 | 5-4 | 3-4 | 14-4 | 2-6 | 10-4 | t-2nd | 0-1 - QF | NCAA: 1-1 - 2nd Round |
| 2008-09 | Big East | 21-15 | 15-3 | 3-8 | 3-4 | 8-10 | 3-9 | 12-8 | t-9th | 1-1 - QF | NIT: 3-1 - SF |
| 2009-10 | Big East | 23-12 | 17-3 | 3-6 | 3-3 | 10-8 | 4-4 | 2-1 | t-7th | 2-1 - SF | NCAA: 0-1 |
| 2010-11 | Big East | 27-7 | 17-0 | 5-4 | 5-3 | 14-4 | 8-3 | 19-6 | 2nd | 1-1 - SF | NCAA: 1-1 - 2nd Round |
| 2011-12 | Big East | 22-12 | 16-1 | 5-5 | 1-6 | 13-5 | 5-5 | 5-3 | 3rd | 1-1 - SF | NCAA: 0-1 |
| 2012-13 | Big East | 25-10 | 17-2 | 4-5 | 4-3 | 11-7 | 5-4 | 19-10 | t-5th | 2-1 - SF | NCAA: 0-1 |
| 2013-14 | ACC | 15-17 | 13-6 | 1-9 | 1-2 | 6-12 | 1-5 | 2-1 | t-11th | 0-1 | - |
| 2014-15 | ACC | 32-6 | 17-2 | 7-2 | 8-2 | 14-4 | 8-3 | 24-5 | 3rd | 3-0 - C | NCAA: 3-1 - Elite Eight |
| 2015-16 | ACC | 24-12 | 14-2 | 5-5 | 5-5 | 11-7 | 4-6 | 6-5 | 4th | 1-1 - SF | NCAA: 3-1 - Elite Eight |
| 2016-17 | ACC | 26-10 | 16-2 | 5-4 | 5-4 | 12-6 | 4-11 | 18-10 | t-2nd | 2-1 - F | NCAA: 1-1 - 2nd Round |
| 2017-18 | ACC | 21-15 | 11-6 | 5-7 | 5-2 | 8-10 | 1-6 | 8-5 | 10th | 2-1 - QF | NIT: 1-1 - 2nd Round |
| 2018-19 | ACC | 14-19 | 11-8 | 1-9 | 2-2 | 3-15 | 0-9 | 0-0 | 15th | 1-1 - 2nd Round | = |
| 2019-20 | ACC | 20-12 | 15-4 | 4-7 | 1-1 | 10-10 | 0-2 | 0-0 | 7th | 1-0 | N/A |
| 2020-21 | ACC | 11-15 | 6-5 | 4-8 | 1-2 | 7-11 | 1-7 | 0-0 | 11th | 1-1 | - |
| 2021-22 | ACC | 24-11 | 14-1 | 7-5 | 3-5 | 15-5 | 1-2 | 0-0 | 2nd | 0-1 - QF | NCAA: 2-1 - Second Round |
| 2022-23 | ACC | 9-10 | 9-4 | 0-4 | 0-2 | 1-7 | 1-1 | | | | |
| Totals | | 481-269 (.642) | 314-76 (.803) | 99-126 (.440) | 68-66 (.508) | ACC: 87-87 (.500) | 70-113 (.383) | 177-87 (.661) | | ACC: 11-7 (.611) | NCAA: 15-13 (.536) |

NOTRE DAME MEN'S BASKETBALL COACHING HISTORY

| Coach | Wins | Losses | Ties | % | Games | NCAA App | NCAA Ws | Seasons | Seasons Coached |
|------------------|------|--------|------|------|-------|----------|---------|---------|----------------------------|
| MIKE BREY | 481 | 269 | 0 | .641 | 750 | 13 | 15 | 23 | 2000-01 — current |
| Digger Phelps | 393 | 197 | 0 | .666 | 590 | 14 | 15 | 20 | 1971-72 — 1990-91 |
| George E. Keogan | 332 | 100 | 1 | .767 | 433 | 0 | 0 | 20 | 1923-24 — 1942-43 |
| John Jordan | 199 | 131 | 0 | .603 | 330 | 6 | 8 | 13 | 1951-52 — 1963-64 |
| John Dee | 116 | 80 | 0 | .592 | 196 | 4 | 2 | 7 | 1964-65 — 1970-71 |
| John MacLeod | 106 | 124 | 0 | .461 | 230 | 0 | 0 | 8 | 1991-92 —1998-99 |
| Moose Krause | 87 | 48 | 0 | .644 | 135 | 0 | 0 | 6 | 1943-44, 1946-47 — 1950-51 |
| Bertram Maris | 78 | 20 | 0 | .780 | 98 | 0 | 0 | 5 | 1907-08 1911-12 |
| Jesse Harper | 46 | 30 | 0 | .605 | 76 | 0 | 0 | 6 | 1913-14 — 1918-19 |

NCAA ACTIVE COACHING WINS AT CURRENT DIVISION I SCHOOL

as of Oct. 31, 2022

| | Wins | Coach | School |
|----|------|-------------|----------------|
| 1. | 997 | Jim Boeheim | Syracuse |
| 2. | 662 | Greg Kampe | Oakland |
| 3. | 662 | Tom Izzo | Michigan State |
| 4. | 654 | Mark Few | Gonzaga |
| 5. | 545 | Bill Self | Kansas |
| 6. | 472 | MIKE BREY | Notre Dame |

NCAA DIVISION I ACTIVE COACHING WINS

as of Oct. 31, 2022

| | Wins | Coach | School | | | | |
|-----|------|------------------|---|--|--|--|--|
| 1. | 997 | Jim Boeheim | Syracuse | | | | |
| 2. | 914 | Bob Huggins | Akron, Cincinnati, Kansas State, West Virginia | | | | |
| 3. | 814 | Cliff Ellis | Coastal Carolina, Clemson, Auburn, South Alabama | | | | |
| 4. | 766 | John Calipari | Kentucky, Massachusetts, Memphis | | | | |
| 5. | 752 | Bill Self | Illinois (78), Kansas, Oral Roberts (55), Tulsa (74) | | | | |
| 6. | 749 | Rick Barnes | Clemson, George Mason, Providence, Tennessee , Texas | | | | |
| 7. | 708 | Dana Altman | Creighton, Kansas State, Marshall, Oregon | | | | |
| 8. | 693 | Kelvin Sampson | Houston, Indiana, Oklahoma, Washington State, Montana Tech | | | | |
| 9. | 691 | Jim Larranaga | American International, Bowling Green, George Mason, Miami (FL) | | | | |
| 10. | 683 | Rick Pitino | Hawaii (2), Boston U (91), Providence (42), Kentucky (209), Louisville (293), Iona | | | | |
| 11. | 662 | Tom Izzo | Michigan State | | | | |
| | 662 | Greg Kampe | Oakland | | | | |
| 13. | 654 | Mark Few | Gonzaga | | | | |
| 14. | 634 | Steve Alford | Manchester, Iowa, Missouri State, New Mexico, UCLA, Nevada | | | | |
| 15. | 626 | Bruce Pearl | Southern Indiana, Milwaukee, Tennessee, Auburn | | | | |
| 16. | 595 | Leonard Hamilton | Florida State, Miami (FL), Oklahoma State | | | | |
| 17. | 571 | MIKE BREY | Delaware, Notre Dame | | | | |

NCAA DIVISION I ACTIVE GAMES COACHED

as of Jan. 8, 2023

| | Games | Coach | School |
|-----|-------|------------------|------------------|
| 1. | 1440 | Jim Boeheim | Syracuse |
| 2. | 1372 | Cliff Ellis | Coastal Carolina |
| 3. | 1330 | Bob Huggins | West Virginia |
| 4. | 1186 | Jim Larranaga | Miami (FL) |
| 5. | 1185 | Greg Kampe | Oakland |
| 6. | 1164 | Rick Barnes | Tennessee |
| 7. | 1094 | Dana Altman | Oregon |
| 8. | 1063 | Leonard Hamilton | Florida State |
| 9. | 1056 | Kelvin Sampson | Houston |
| 10. | 1022 | John Calipari | Kentucky |
| 11. | 1007 | Bill Self | Kansas |
| 12. | 990 | Steve Alford | Nevada |
| 13. | 982 | Rick Pitino | Iona |
| 14. | 993 | Ron Cottrell | Houston Baptist |
| 15. | 954 | Jeff Jones | Old Dominion |
| 16. | 948 | Tom Izzo | Michigan State |
| 17. | 921 | Bill Herrion | New Hampshire |
| 18. | 908 | Herb Sendek | Santa Clara |
| 19. | 904 | Greg McDermott | Creighton |
| 20. | 898 | MIKE BREY | Notre Dame |



IJ **STARLING**

6-4 // FRESHMAN // GUARD

BALDWINSVILLE, NY

LA LUMIERE

2022-23 UPDATE

- Played in all 19 games, with 18 starts, averaging 31.5 minutes for the Irish.
- He's the first McDonald's All-American at Notre Dame since Demetrius Jackson arrived in 2013. In addition, he was the first McDonald's All-American to start right away for Notre Dame since Torin Francis in 2002.
- Ranked 18th by ESPN and was the highest ranked ND recruit since at least 2007 (when ESPN recruiting database began). That spot wwas previously held by Demetrius Jackson, who was ranked No. 24 in 2013.
- T-2nd in the team in scoring with his 12.2 ppg. That number ranks 3rd amongst ACC freshmen, with the top two spots belonging to Duke's Kyle Filipowski and Syracuse's Judah Mintz. They are the only 3 ACC freshmen in double figures.
- · Amongst's all Power-Five freshmen, JJ's ppg ranks 13th.
- If season ended today, JJ's 12.2 ppg would rank 8th all-time at ND for a freshmen.
- He's been one of ND's most consistent and reliable scorers since Dec. 7, recording double figures in 9 of the last 11 games.
- With 5 minutes left vs Georgia Tech on Jan. 10, Starling scored 6 of the team's final 11 points to help force overtime and the eventual win. Starling finished with 16 points.
- Scored all 11 of his points in the 2nd half vs. Jacksonville on Jan. 27. Also grabbed a season high 8 rebounds.
- "JJ is getting better," Brey said. "And more comfortable, in a good rhythm. He's improved defensively. He's moving the ball and playing. I'm excited about where he's at. He has just been really good. When he can square his shoulders and we get some cutters and we move and he can turn a corner, we don't have anybody like that. He's the guy."
- Did what he could in Florida State matchup on Dec. 21 recording his 2nd 20-point performance of the season. Starling went on a 6-0 run to end the game to pull the Irish within one and give them an opportunity to win the game with 6 seconds left.
- Helped bring home the Michigan State win on Nov. 30, scoring 9 of his 14 points in the 2nd half.
- Took over the Bowling Green game on Nov. 22 pouring in 23 points on a near-perfect 10-for-11 shooting night. He joins Torin Francis (10-11 vs Arizona on 3/27/2003) as the only other freshman in ND history to make at least 10 field goals while only missing one from the floor.
- 17-point breakout performance vs Youngstown State on Nov. 13. Starling went clutch mode, making back-to-back treys under the two-minute mark to help clinch the win.

SEASON BESTS

23 (vs Bowling Green, 11/22/22) Pts: Rehs: 8 (vs Jacksonville, 12/27/22) 10 (vs Bowling Green, 11/22/22) FGM: FGA: 14, 3x (last at BC, 1/3/23) 3, 2x (last at BC, 1/3/23) 3FGM: 3FGA: 7 (vs Michigan St, 11/30/22) FTM: 6 (vs Boston, 12/7/22) FTA: 6 (vs Boston, 12/7/22) Ast:

3, 4x (last vs Georgia Tech, 1/10/23) Blk: 2, 2x (last vs Marquette, 12/11/22) Stl: 3 (vs Bowling Green, 11/22/22) Min: 38 (vs Georgia Tech, 1/10/23)

CAREER BESTS

Pts:

23 (vs Bowling Green, 11/22/22) Rehs: 8 (vs Jacksonville, 12/27/22) 10 (vs Bowling Green, 11/22/22) FGM: 14, 3x (last at BC, 1/3/23) 3, 2x (last at BC, 1/3/23) FGA. 3FGM: 3FGA: 7 (vs Michigan St, 11/30/22) 2, 4x (last vs Michigan St, 11/30/22) FTM: FTA: 4 (vs Bowling Green, 11/22/22) 3, 4x (last vs Georgia Tech, 1/10/23) Ast: Blk: 2, 2x (last vs Marquette, 12/11/22) Stl: 3 (vs Bowling Green, 11/22/22) 38 (vs Georgia Tech, 1/10/23)

| <u>SEASON</u> | | CAREER |
|---------------|-----------------------|--------|
| 14 | Double-Figure Scoring | 14 |
| 2 | 20+ Points | 2 |

| Date | Opponent | GS | MIN | FG-A | 3P-A | FT-A | RB | PF | Α | TO | ST | BL | РТ |
|-------|-------------------|----|-----|-------|------|------|-------|----|---|----|----|----|----|
| 11/10 | Radford | * | 32 | 3-7 | 2-4 | 1-2 | 1-2-3 | 2 | 0 | 3 | 0 | 0 | 9 |
| 1/13 | Youngstown St | * | 37 | 6-13 | 3-4 | 2-3 | 1-3-4 | 2 | 1 | 2 | 0 | 0 | 17 |
| 1/16 | Southern Indiana | * | 34 | 4-12 | 0-4 | 2-2 | 0-5-5 | 2 | 1 | 1 | 1 | 0 | 10 |
| 11/18 | Lipscomb | * | 30 | 5-11 | 1-3 | 0-0 | 0-1-1 | 2 | 0 | 1 | 1 | 0 | 11 |
| 11/22 | Bowling Green | * | 33 | 10-11 | 1-1 | 2-4 | 0-6-6 | 2 | 3 | 2 | 3 | 1 | 23 |
| 11/25 | vs St Bonaventure | * | 33 | 3-13 | 0-3 | 1-3 | 0-1-1 | 2 | 0 | 1 | 1 | 1 | 7 |
| 11/30 | Michigan St | * | 32 | 6-14 | 0-7 | 2-3 | 1-3-4 | 1 | 2 | 0 | 1 | 2 | 14 |
| 12/3 | Syracuse | * | 28 | 3-9 | 1-6 | 0-0 | 0-1-1 | 1 | 1 | 0 | 1 | 0 | 7 |
| 12/7 | Boston | * | 35 | 4-11 | 1-3 | 6-6 | 0-0-0 | 2 | 2 | 0 | 0 | 0 | 15 |
| 12/11 | Marquette | * | 33 | 4-12 | 2-3 | 2-4 | 2-2-4 | 1 | 1 | 2 | 0 | 2 | 12 |
| 12/18 | vs Georgia | * | 36 | 6-14 | 2-5 | 0-0 | 0-3-3 | 2 | 1 | 4 | 2 | 0 | 14 |
| 12/21 | @ Florida St | * | 32 | 7-11 | 2-3 | 4-4 | 0-3-3 | 0 | 0 | 2 | 2 | 0 | 20 |
| 12/27 | Jacksonville | * | 30 | 5-12 | 1-3 | 0-1 | 3-5-8 | 2 | 3 | 3 | 0 | 0 | 11 |
| 12/30 | Miami | * | 20 | 1-6 | 0-0 | 0-0 | 0-0-0 | 2 | 1 | 1 | 0 | 1 | 2 |
| 1/3 | @ BC | * | 29 | 6-14 | 3-6 | 1-4 | 0-3-3 | 2 | 2 | 0 | 1 | 0 | 16 |
| 1/7 | @ UNC | * | 30 | 4-10 | 1-4 | 1-3 | 1-2-3 | 1 | 3 | 2 | 2 | 0 | 10 |
| 1/10 | Georgia Tech | | 38 | 6-12 | 2-4 | 2-3 | 1-2-3 | 4 | 3 | 4 | 1 | 0 | 16 |
| 1/14 | @ Syracuse | * | 27 | 3-10 | 0-3 | 0-0 | 0-0-0 | 4 | 2 | 0 | 0 | 0 | 6 |
| 1/17 | Florida St | * | 30 | 5-12 | 1-3 | 1-2 | 0-1-1 | 2 | 0 | 2 | 0 | 0 | 12 |
| 1/21 | BC | | | | | | | | | | | | |
| 1/24 | @ NC St | | | | | | | | | | | | |
| 1/28 | Louisville | | | | | | | | | | | | |
| 2/4 | Wake Forest | | | | | | | | | | | | |
| 2/8 | @ GT | | | | | | | | | | | | |
| 2/11 | VT | | | | | | | | | | | | |
| 2/14 | @ Duke | | | | | | | | | | | | |
| 2/18 | @ Virginia | | | | | | | | | | | | |
| 2/22 | UNC | | | | | | | | | | | | |
| 2/25 | @ Wake Forest | | | | | | | | | | | | |
| 3/1 | Pitt | | | | | | | | | | | | |
| 3/4 | @ Clemson | | | | | | | | | | | | |
| | | | | | | | | | | | | | |
| | | | | | | | | | | | | | |

STARLING'S OVERALL CAREER STATISTICS

| SEASON TEAM | GP-GS MIN/AVG | FG-FGA FG% | 3FG-3FGA 3FG% | FT-FTA FT% | OFF DEF TOT AVG | PF-FO A TO | BLK STL PTS AVG |
|-------------|----------------|-------------|---------------|------------|-----------------|------------|-----------------|
| 2022-23 ND | 19-18 599/31.5 | 91-214 .425 | 23-69 .333 | 27-44 .614 | 10 43 53 2.8 | 36-0 26 30 | 0 7 16 232 12.2 |
| TOTAL | 19-18 599/31.5 | 91-214 .425 | 23-69 .333 | 27-44 .614 | 10 43 53 2.8 | 36-0 26 30 | 7 16 232 12.2 |



VEN-ALLEN LUBIN

6-8 // FRESHMAN // FORWARD

ORLANDO, FL

ORLANDO CHRISTIAN PREP

SEASON BESTS CAREER BESTS 12 (vs Bowling Green, 11/22/22) Pts: 12 (vs Bowling Green, 11/22/22) 13 (vs St Bonaventure, 11/25/22)

13 (vs St Bonaventure, 11/25/22) FGM: 6 (vs Bowling Green, 11/22/22) FGM: 9 (vs Bowling Green, 11/22/22) 3FGM: 1 (vs Youngstown St, 11/13/22) 3FGM: 3FGA: 2, 2x (last vs Lipscomb, 11/18/22)

24, 2x (last vs St Bonaventure, 11/25/22)

FTM: 3 (vs Boston, 12/7/22) FTA: 4 (vs Boston, 12/7/22) 2 (vs Bowling Green, 11/22/22) Ast: 3 (vs Boston, 12/7/22) Stl: 2 (vs St Bonaventure, 11/25/22)

Pts:

1 (vs Youngstown St, 11/13/22) 3FGA: 2, 2x (last vs Lipscomb, 11/18/22) FTM: 3 (vs Boston, 12/7/22) 4 (vs Boston, 12/7/22) 2 (vs Bowling Green, 11/22/22) 3 (vs Boston, 12/7/22) 2 (vs St Bonaventure, 11/25/22) Stl:

6 (vs Bowling Green, 11/22/22)

9 (vs Bowling Green, 11/22/22)

24, 2x (last vs St Bonaventure, 11/25/22)

| <u>SEASON</u> | | CAREER |
|---------------|-----------------------|--------|
| 3 | Double-Figure Scoring | 3 |
| 1 | Double-Double | 1 |
| 1 | Double-Double | 1 |

| 11/13 \ \\ \text{11/18} \ \\ \text{11/16} \ \\ \text{11/18} \ \\ \text{11/25} \ \\ \text{11/25} \ \\ \text{11/26} \ \\ \text{11/27} \ \\ \text{11/27} \ \\ \text{12/31} \ \\ \text{12/27} \ \\ \text{12/11} \ \\ \text{12/27} \ \\ \text{11/27} \ \\ \ | Radford Youngstown St Southern Indiana Lipscomb Bowling Green vs St Bonaventure Michigan St Syracuse Boston Marquette vs Georgia @ Florida St Jacksonville Miami @ BC | 16 24 23 13 16 24 15 18 18 16 18 17 16 | 3-4 4-4 2-4 0-3 6-9 5-6 2-5 4-6 3-4 2-3 1-5 3-6 1-4 | 0-1 1-1 0-2 0-2 0-1 0-0 0-0 0-0 0-0 0-1 0-0 | 0-0 0-0 2-2 0-0 0-0 0-1 2-3 3-4 0-0 0-0 | 1-1-2 2-2-4 1-3-4 0-3-3 1-3-4 3-10-13 1-3-4 4-4-8 1-4-5 2-2-4 2-2-4 4-2-6 | 2 1 2 0 0 2 2 2 0 3 4 2 | 1 1 0 2 0 1 1 0 0 | 1 3 3 1 0 1 1 0 0 0 0 | 0 0 0 0 0 2 0 0 1 1 | 1 2 1 0 0 1 0 0 3 1 2 | 6 9 6 0 12 10 4 10 9 4 2 |
|--|---|--|---|---|--|--|--|---|---|--|---|--|
| 11/16 | Southern Indiana Lipscomb Bowling Green vs St Bonaventure Michigan St Syracuse Boston Marquette vs Georgia @ Florida St Jacksonville Miami | 23 13 16 24 15 18 18 16 18 17 | 2-4 0-3 6-9 5-6 2-5 4-6 3-4 2-3 1-5 3-6 | 0-2 0-2 0-1 0-0 0-0 0-0 0-0 0-0 0-1 0-0 | 2-2 0-0 0-0 0-0 0-1 2-3 3-4 0-0 0-0 | 1-3-4 0-3-3 1-3-4 3-10-13 1-3-4 4-4-8 1-4-5 2-2-4 2-2-4 | 2 0 0 2 2 0 3 4 2 | 1 0 2 0 1 1 0 0 | 3 1 0 1 1 0 0 0 | 0 0 0 2 0 0 1 1 | 1 0 0 1 0 0 3 1 | 6 0 12 10 4 10 9 4 |
| 11/18 1 11/22 1 11/25 1 11/25 1 11/30 1 12/3 2 12/7 1 12/11 1 12/18 1 12/21 (12/27 1 12/30 1 1/3 (11/7 (1/10 (| Lipscomb Bowling Green vs St Bonaventure Michigan St Syracuse Boston Marquette vs Georgia @ Florida St Jacksonville Miami | 13 16 24 15 18 18 16 18 17 | 0-3 6-9 5-6 2-5 4-6 3-4 2-3 1-5 3-6 | 0-2 0-1 0-0 0-0 0-0 0-0 0-0 0-1 0-0 | 0-0 0-0 0-0 0-1 2-3 3-4 0-0 0-0 | 0-3-3 1-3-4 3-10-13 1-3-4 4-4-8 1-4-5 2-2-4 2-2-4 | 0 0 2 2 0 3 4 2 | 0 2 0 1 1 0 0 | 1 0 1 1 0 0 0 | 0 0 2 0 0 1 | 0 0 1 0 0 3 1 | 0 12 10 4 10 9 4 |
| 11/22 11/25 11/25 11/25 11/30 112/3 12/7 112/11 112/18 112/21 (12/27 12/27 11/3 (11/7 (11/10 (11/25 | Bowling Green vs St Bonaventure Michigan St Syracuse Boston Marquette vs Georgia @ Florida St Jacksonville Miami | 16 24 15 18 18 16 18 17 | 6-9 5-6 2-5 4-6 3-4 2-3 1-5 3-6 | 0-1 0-0 0-0 0-0 0-0 0-0 0-1 0-0 | 0-0 0-0 0-1 2-3 3-4 0-0 0-0 | 1-3-4 3-10-13 1-3-4 4-4-8 1-4-5 2-2-4 2-2-4 | 0 2 2 0 3 4 2 | 2 0 1 1 0 0 | 0 1 1 0 0 0 | 0 2 0 0 1 | 0 1 0 0 3 1 | 12 10 4 10 9 4 |
| 11/25 | vs St Bonaventure Michigan St Syracuse Boston Marquette vs Georgia @ Florida St Jacksonville Miami | 24 15 18 18 16 18 17 16 | 5-6 2-5 4-6 3-4 2-3 1-5 3-6 | 0-0 0-0 0-0 0-0 0-0 0-1 0-0 | 0-0 0-1 2-3 3-4 0-0 0-0 | 3-10-13 1-3-4 4-4-8 1-4-5 2-2-4 2-2-4 | 2 2 0 3 4 2 | 0 1 1 0 0 | 1 1 0 0 0 | 2 0 0 1 | 1 0 0 3 1 | 10 4 10 9 4 |
| 11/30 1 12/3 9 12/7 1 12/11 1 12/18 1 12/21 (12/27 1 12/30 1 1/3 (1/7 (1/10 (| Michigan St Syracuse Boston Marquette vs Georgia @ Florida St Jacksonville Miami | 15 18 18 16 18 17 16 | 2-5 4-6 3-4 2-3 1-5 3-6 | 0-0 0-0 0-0 0-0 0-1 0-0 | 0-1 2-3 3-4 0-0 0-0 0-0 | 1-3-4 4-4-8 1-4-5 2-2-4 2-2-4 | 2 0 3 4 2 | 1 1 0 0 | 1 0 0 0 | 0 0 1 1 | 0 0 3 1 | 4 10 9 4 |
| 12/3 S 12/7 I 12/11 I 12/18 N 12/21 (12/27 I 12/30 I 1/3 (1/7 (1/10 (| Syracuse Boston Marquette vs Georgia @ Florida St Jacksonville Miami | 18 18 16 18 17 16 | 4-6 3-4 2-3 1-5 3-6 | 0-0 0-0 0-0 0-1 0-0 | 2-3 3-4 0-0 0-0 0-0 | 4-4-8 1-4-5 2-2-4 2-2-4 | 0 3 4 2 | 1 0 0 | 0 0 0 0 | 0 1 1 | 0 3 1 | 10 9 4 |
| 12/7 1 12/11 1 12/18 1 12/21 (12/27 1 12/30 1 1/3 (1/7 (1/10 (| Boston Marquette vs Georgia @ Florida St Jacksonville Miami | 18 16 18 17 16 | 3-4 2-3 1-5 3-6 | 0-0 0-0 0-1 0-0 | 3-4 0-0 0-0 0-0 | 1-4-5 2-2-4 2-2-4 | 3 4 2 | 0 0 | 0 0 | 1 | 3 | 9 |
| 12/11 1 12/18 1 12/21 (12/27 1 12/30 1 1/3 (1/7 (1/10 (| Marquette vs Georgia @ Florida St Jacksonville Miami | 16 18 17 16 | 2-3 1-5 3-6 | 0-0 0-1 0-0 | 0-0 0-0 0-0 | 2-2-4 2-2-4 | 4 | 0 | 0 | 1 | 1 | 4 |
| 12/18 1 12/21 (1 12/27 J 12/30 J 1/3 (1 1/7 (1 1/10 (1 | vs Georgia @ Florida St Jacksonville Miami | 18 17 16 | 1-5 3-6 | 0-1 0-0 | 0-0 0-0 | 2-2-4 | 2 | 0 | 0 | | - | |
| 12/21 (12/27 J 12/30 I 1/3 (1/7 (1/10 (| @ Florida St Jacksonville Miami | 17 16 | 3-6 | 0-0 | 0-0 | | - | • | | 0 | 2 | 2 |
| 12/27 J 12/30 J 1/3 (1/7 (1/10 (| Jacksonville Miami | 16 | | | | 4-2-6 | Λ | | | | | |
| 12/30 I 1/3 (1/7 (1/10 (| Miami | | 1-4 | 0-0 | | | U | 1 | 1 | 0 | 0 | 6 |
| 1/3 (1/7 (1/10 (| | 19 | | 0 0 | 0-0 | 0-3-3 | 1 | 1 | 0 | 1 | 1 | 2 |
| 1/7 (1/10 (| @ BC | | 2-4 | 0-0 | 1-2 | 2-0-2 | 2 | 0 | 2 | 1 | 2 | 5 |
| 1/10 | | 1 | 0-0 | 0-0 | 1-2 | 1-0-1 | 1 | 0 | 0 | 0 | 0 | 1 |
| | @ UNC | DNP | | | | | | | | | | |
| | Georgia Tech | DNP | | | | | | | | | | |
| 1/14 (| @ Syracuse | 12 | 2-3 | 0-0 | 1-2 | 1-2-3 | 2 | 0 | 1 | 0 | 0 | 5 |
| 1/17 I | Florida St | 13 | 0-1 | 0-0 | 1-2 | 1-2-3 | 0 | 0 | 1 | 0 | 0 | 1 |
| 1/21 I | BC | | | | | | | | | | | |
| 1/24 (| @ NC St | | | | | | | | | | | |
| 1/28 I | Louisville | | | | | | | | | | | |
| 2/4 | Wake Forest | | | | | | | | | | | |
| 2/8 | @ GT | | | | | | | | | | | |
| 2/11 | VT | | | | | | | | | | | |
| 2/14 (| @ Duke | | | | | | | | | | | |
| 2/18 (| @ Virginia | | | | | | | | | | | |
| 2/22 I | UNC | | | | | | | | | | | |
| 2/25 (| @ Wake Forest | | | | | | | | | | | |
| 3/1 I | Pitt | | | | | | | | | | | |

2022-23 UPDATE

- Played in 17 games, averaging 16.4 minutes off the bench.
- Suffered a left ankle sprain at Boston College on Jan. 3 and missed the next 2 games. Returned at Syracuse on Jan. 14.
- Averaging 5.4 points and 4.3 rebounds.
- ND's best offensive rebound option team best 1.6 per game.
- Shooting 61.9 percent from two and knocking down 56.3 percent from the floor overall, which leads the team. That would rank in top-10 all-time for a ND freshman if the season ended today. Top spot is Harold Swanagan's .645 in 98-99.
- If you look at the stat Points+Rebounds+Assists per 40 minutes Lubin's numbers would be comparable to Laszewski's and rank 2nd on team -- 24.9 to Nate's 25.7.
- Was subbed in for his defense with under a minute left in the Boston U game and it paid off, earning a pivotal block and rebound, then converting a free throw on the other end. He finished with nine points, 5 rebounds and a career best 3 blocks.
- First career double-double on Nov. 25 vs St. Bonaventure, posting 10 points and 13 rebounds.
- First double-digit performance against Bowling Green on Nov. 22. Lubin had 10 points at the half and finished with a career high of 12 on 6-of-9 shooting. Also dished out a career high 2 assists.
- Flashed his athletic prowess in game two vs Youngstown St on Nov. 13. Whether it was running down a Penguin player to record a big block, draining his first career three, or simply going 4-for-4 from the field

Prep:

Rivals 4 Star - 63rd overall, 8th power forward // 24/7 4 Star - 114th overall, 22nd power forward, 18th state // ESPN 4 star - 75th overall, 12th power forward, 14th state

Invited to the Pangos All-American and National Basketball Players Association Top 100 Camp in the summer of 2021

Helped lead Orlando Christian Prep to the 2020 Class 2A State Championship and was a first-team all-state selection by SourceHoops.com/Florida Association of Basketball Coaches

Ranked by Florida Hoops Report as the 10th-rated prospect in the state

The Rise League Most Valuable Player as a member of the Southeast Elite Grassroots Academy AAU team, coached by Anthony Ricks

Coached by Treig Burke at Orlando Christian Academy

Father, Lubenique and Mother, Carmee Francois, emigrated from Haiti to the United States when they were 17 years old

LUBIN'S OVERALL CAREER STATISTICS

| SEASON | ТЕЛМ | CD-CS | MIN/AVG | EG-EGA | FG% | 3FG-3FGA | 3FG% | ET-ETA | FT% | OFF | DEE | OT / | WG | DE-EO | Λ | TΩ | RI K | CTI | DTS | ۸VG |
|---------|------|---------|----------|----------|--------|------------|------|--------|------|-----|-----|------|-----|-------|---|----|------|-----|-----|-----|
| JEASON | ILAM | GF - G3 | MINV/AVO | 1 U-1 UA | 1 0 /0 | 31 G-31 GA | | | | | | - | | | - | | | | | |
| 2022-23 | ND | 17-0 | 279/16.4 | 40-71 | .563 | 1-8 | .125 | 11-18 | .611 | 27 | 46 | 73 | 4.3 | 24-0 | 9 | 15 | 14 | 6 | 92 | 5.4 |
| TOT | AL | 17-0 | 279/16.4 | 40-71 | .563 | 1-8 | .125 | 11-18 | .611 | 27 | 46 | 73 | 4.3 | 24-0 | 9 | 15 | 14 | 6 | 92 | 5.4 |



TREY WERTZ

6-5 // GRADUATE // GUARD

CHARLOTTE, NC

PROVIDENCE DAY / SANTA CLARA

2022-23 UPDATE

- Played all 19 games, with 18 starts, averaging 33.4 minutes.
- Averaging 10.1 ppg and a team best 3.5 apg.
- His 2.28 assist-to-turnover ratio ranks 3rd in the ACC.
- 27 points over the last 2 games. 9-of-23 from the field.
- 13-of-30 from three in the last 6 games aka 43.3 percent.
- Tied his season high in made threes with four and grabbed a season best 7 rebounds at Syracuse on Jan. 14, totaling 12 points.
- Only made 2 buckets against Georgia Tech on Jan. 10 but they were the 2 most clutch of the game. Wertz hit a three in the corner which tied the game at 65-all with 53 seconds left and sent the game to overtime. Then in OT, he hit a go-ahead three with 55 seconds left.
- 10 of Trey's last 15 made buckets have been threes.
- Led the team in scoring vs Miami on Dec. 30 with 15 points went 3-of-5 from three.
- Tied his career high of 3 steals vs Georgia on Dec. 18.
- Got back in double figures against Boston U on Dec. 7. In fact, he recorded a stretch in the 2nd half in which he made 12 of the team's next 16 points, recording three three-pointers in that stretch.
- Season high 7 assists, plus 8 points, in Michigan St win on Nov. 30.
- Recorded 3 straight games in double figures for the first time of his Irish career. It marked the 5th time over his collegiate career.
- Season high 20 points against Southern Indiana (11/16), including 12 in the 2nd half. It marked his 2nd highest scoring output in an Irish uniform, second to his 27 vs Purdeu back on Dec. 19, 2020.
- Wertz helped power the offense in the season-opening win over Radford. He had 10 points at the half and finished with 18. In fact, Wertz connected on three treys in a row from 8:22-6:51 in the second half.

SEASON BESTS

20 (vs Southern Indiana, 11/16/22) Pts: 7 (at Syracuse, 1/14/23) 7 (vs Radford, 11/10/22) Rehs: FGM: 14 (vs FSU, 1/17/23) FGA:

4, 2x (last at Syracuse, 1/14/23) 3FGM: 3FGA: 9, 2x (last vs Syracuse, 12/3/22) FTM: 5 (vs Southern Indiana, 11/16/22)

FTA: 6 (vs Southern Indiana, 11/16/22) Ast: 7 (vs Michigan St, 11/30/22) 1, 3x (last vs Georgia Tech, 1/10/23) Blk:

Stl: 3 (vs Georgia, 12/18/22) 39 (vs Lipscomb, 11/18/22)

CAREER BESTS

33 (vs Jackson State, 11/29/18) Pts: Rehs:

11 (vs Miss. Valley, 12/20/19) FGM: FGA.

FTA:

3FGM: 6 (vs Miss. Valley, 12/20/19)

3FGA: FTM:

11 (vs Jackson St, 11/29/18)

10, 2x

Ast: Blk: 1, 12x (last vs Georgia Tech, 1/10/23) Stl: 3, 6x (last vs Georgia, 12/18/22) 39 (vs Lipscomb, 11/18/22)

| <u>SEASON</u> | | CAREER |
|---------------|-----------------------|--------|
| 8 | Double-Figure Scoring | 54 |
| 1 | 20+ Point Games | 8 |
| 0 | 30+ Point Games | 1 |

| Date | Opponent | G۶ | MIN | FG-A | 3P-A | FT-A | RB | PF | Α | ТО | ST | BL | PTS |
|------|-------------------|----|-----|------|------|------|-------|----|---|----|----|----|-----|
| 1/10 | Radford | * | 36 | 7-9 | 4-5 | 0-0 | 0-3-3 | 2 | 4 | 2 | 2 | 0 | 18 |
| 1/13 | Youngstown St | * | 31 | 6-9 | 1-4 | 2-2 | 0-3-3 | 2 | 3 | 2 | 2 | 0 | 15 |
| 1/16 | Southern Indiana | * | 36 | 6-12 | 3-9 | 5-6 | 0-2-2 | 2 | 3 | 0 | 1 | 0 | 20 |
| 1/18 | Lipscomb | * | 39 | 3-9 | 2-7 | 0-1 | 1-1-2 | 2 | 4 | 2 | 1 | 0 | 8 |
| 1/22 | Bowling Green | * | 36 | 2-8 | 1-5 | 0-0 | 0-3-3 | 2 | 6 | 1 | 2 | 0 | 5 |
| 1/25 | vs St Bonaventure | * | 36 | 1-9 | 0-4 | 3-4 | 0-2-2 | 2 | 6 | 1 | 1 | 0 | 5 |
| 1/30 | Michigan St | * | 38 | 2-6 | 2-4 | 2-2 | 0-4-4 | 2 | 7 | 3 | 0 | 0 | 8 |
| 2/3 | Syracuse | * | 30 | 2-9 | 2-9 | 0-0 | 1-2-3 | 2 | 1 | 4 | 1 | 0 | 6 |
| 2/7 | Boston | * | 36 | 6-12 | 3-6 | 1-1 | 0-2-2 | 2 | 4 | 0 | 1 | 0 | 16 |
| 2/11 | Marquette | * | 30 | 2-6 | 2-5 | 1-2 | 0-3-3 | 2 | 3 | 2 | 0 | 0 | 7 |
| 2/18 | vs Georgia | * | 28 | 2-5 | 1-3 | 1-1 | 0-2-2 | 2 | 1 | 3 | 3 | 0 | 6 |
| 2/21 | @ Florida St | * | 30 | 4-9 | 1-2 | 1-2 | 0-2-2 | 2 | 4 | 2 | 0 | 0 | 10 |
| 2/27 | Jacksonville | * | 28 | 3-7 | 0-3 | 0-0 | 0-3-3 | 0 | 2 | 0 | 2 | 1 | 6 |
| 2/30 | Miami | * | 32 | 6-9 | 3-5 | 0-0 | 0-3-3 | 4 | 2 | 5 | 0 | 0 | 15 |
| /3 | @ BC | * | 35 | 2-9 | 2-5 | 0-0 | 0-1-1 | 3 | 2 | 0 | 0 | 1 | 6 |
| /7 | @ UNC | | 29 | 2-6 | 1-3 | 2-2 | 1-2-3 | 1 | 2 | 1 | 0 | 0 | 7 |
| /10 | Georgia Tech | * | 37 | 2-7 | 2-4 | 0-2 | 0-4-4 | 3 | 3 | 0 | 1 | 1 | 6 |
| /14 | @ Syracuse | * | 38 | 4-9 | 4-8 | 0-0 | 1-6-7 | 1 | 4 | 1 | 0 | 0 | 12 |
| /17 | Florida St | * | 29 | 5-14 | 1-7 | 4-4 | 1-2-3 | 3 | 5 | 0 | 2 | 0 | 15 |
| /21 | BC | | | | | | | | | | | | |
| /24 | @ NC St | | | | | | | | | | | | |
| /28 | Louisville | | | | | | | | | | | | |
| /4 | Wake Forest | | | | | | | | | | | | |
| /8 | @ GT | | | | | | | | | | | | |
| /11 | VT | | | | | | | | | | | | |
| /14 | @ Duke | | | | | | | | | | | | |
| /18 | @ Virginia | | | | | | | | | | | | |
| /22 | UNC | | | | | | | | | | | | |
| /25 | @ Wake Forest | | | | | | | | | | | | |
| /1 | Pitt | | | | | | | | | | | | |
| /4 | @ Clemson | | | | | | | | | | | | |

WERTZ'S OVERALL CAREER STATISTICS

| SEASON | TEAM | GP-GS | MIN/AVG | FG-FGA | FG% | 3FG-3FGA | 3FG% | FT-FTA | FT% | OFF | DEF | TOT | AVG | PF-FO | Α | то | BLK | STL | PTS | AVG |
|----------|-----------|--------|-----------|----------|------|----------|------|---------|------|-----|-----|-----|-----|-------|-----|-----|-----|-----|------|------|
| 2018-19 | SCU | 31-29 | 1012/32.7 | 134-301 | .445 | 39-123 | .317 | 72-95 | .758 | 12 | 79 | 91 | 2.9 | 93-6 | 146 | 118 | 3 | 28 | 379 | 12.2 |
| 2019-20 | SCU | 31-29 | 883/28.5 | 131-268 | .489 | 50-125 | .400 | 56-74 | .757 | 12 | 95 | 107 | 3.5 | 85-0 | 122 | 78 | 4 | 28 | 368 | 11.9 |
| 2020-21 | ND | 21-14 | 553/26.3 | 59-146 | .404 | 33-77 | .429 | 23-28 | .821 | 4 | 52 | 56 | 2.7 | 37-0 | 49 | 36 | 2 | 8 | 174 | 8.3 |
| 2021-22 | ND | 34-0 | 641/18.8 | 47-122 | .385 | 26-66 | .394 | 17-21 | .810 | 2 | 58 | 60 | 1.8 | 47-1 | 69 | 33 | 0 | 13 | 137 | 4.0 |
| 2022-23 | ND | 19-18 | 634/33.4 | 67-164 | .409 | 35-98 | .357 | 22-29 | .759 | 5 | 50 | 55 | 2.9 | 39-0 | 66 | 29 | 3 | 19 | 191 | 10.1 |
| TOTAL FO | OR ND | 74-32 | 1827/24.7 | 173-432 | .400 | 94-241 | .390 | 62-78 | .795 | 11 | 160 | 171 | 2.3 | 123-1 | 184 | 98 | 5 | 40 | 502 | 6.8 |
| TOTA | AL | 136-90 | 3723/27.4 | 438-1001 | .438 | 183-489 | .374 | 190-247 | .769 | 35 | 334 | 369 | 2.7 | 301-7 | 452 | 294 | 12 | 96 | 1249 | 9.2 |



ALEX WADE

4

6-0 // SOPHOMORE // GUARD

SAN DIEGO, CA

CATHEDRAL CATHOLIC

| 2022 | 22 | IDD | ATE |
|------|-----|-----|-----|
| /U// | -/5 | UPD | инг |

• Played in the final minute of the Southern Indiana win (11/16). Registered his first collegiate point via the free-throw line.

HIGH SCHOOL:

- The 2021 Western League Player of the Year, competing in a truncated senior season due to the COVID-19 pandemic. Previous winners of the award include Norman Powell, Bookie Ellis and Chibuzo Agbo.
- Finished his career as the all-time leader in assists in Cathedral Catholic history and top-five all-time in San Diego County, eventually scoring over 1,000 points in his career.
- Helped lead Central Catholic to a 68-59 victory over St. Augustine to claim the team's third consecutive Western League Championship (2019, 2020, 2021).
- Scored 12 points with 15 assists in his final game for Cathedral Catholic.
- Also hit a game-winning free-throw line jumper to defeat Mission Hills 56-54 on April 20, 2021.
- Served as a four-year varsity captain and started all four seasons at Cathedral Catholic.
- Played for Dream Vision on the AAU circuit, helping the team claim an AAU Division 1 National Championship.
- Also helped Dream Vision finish in the top gold division at the 17-under Adidas Gauntlet.
- A member of the San Diego Select, which captured the 2016 AAU Division I National Championship.

| SEASOI | N BESTS | CAREE | R BESTS |
|--------|-----------------------------------|-------|-----------------------------------|
| Pts: | 1 (vs Southern Indiana, 11/16/22) | Pts: | 1 (vs Southern Indiana, 11/16/22) |
| Rebs: | | Rebs: | |
| FGM: | | FGM: | |
| FGA: | | FGA: | |
| 3FGM: | | 3FGM: | |
| 3FGA: | | 3FGA: | |
| FTM: | 1 (vs Southern Indiana, 11/16/22) | FTM: | 1 (vs Southern Indiana, 11/16/22) |
| FTA: | 3 (vs Southern Indiana, 11/16/22) | FTA: | 3 (vs Southern Indiana, 11/16/22) |
| Ast: | | Ast: | |
| Blk: | | Blk: | |
| Stl: | | Stl: | |
| Min. | | Min. | |

| <u>SEASON</u> | | <u>CAREER</u> |
|---------------|-----------------------|---------------|
| 0 | Double-Figure Scoring | 0 |
| | | |

| Date | Opponent | GS | MIN | FG-A | 3P-A | FT-A | RB | PF | Α | TO | ST | BL | PT: |
|-------|-------------------|----|-----|------|------|------|-------|----|---|----|----|----|-----|
| 11/10 | Radford | | DNP | | | | | | | | | | |
| 11/13 | Youngstown St | | DNP | | | | | | | | | | |
| 11/16 | Southern Indiana | | 1 | 0-0 | 0-0 | 1-3 | 0-0-0 | 0 | 0 | 1 | 0 | 0 | 1 |
| 11/18 | Lipscomb | | DNP | | | | | | | | | | |
| 11/22 | Bowling Green | | DNP | | | | | | | | | | |
| 11/25 | vs St Bonaventure | | DNP | | | | | | | | | | |
| 11/30 | Michigan St | | DNP | | | | | | | | | | |
| 12/3 | Syracuse | | DNP | | | | | | | | | | |
| 12/7 | Boston | | DNP | | | | | | | | | | |
| 12/11 | Marquette | | DNP | | | | | | | | | | |
| 12/18 | vs Georgia | | DNP | | | | | | | | | | |
| 12/21 | @ Florida St | | DNP | | | | | | | | | | |
| 12/27 | Jacksonville | | 2 | 0-1 | 0-0 | 0-0 | 0-0-0 | 0 | 0 | 0 | 0 | 0 | 0 |
| 12/30 | Miami | | DNP | | | | | | | | | | |
| 1/3 | @ BC | | DNP | | | | | | | | | | |
| 1/7 | @ UNC | | DNP | | | | | | | | | | |
| 1/10 | Georgia Tech | | DNP | | | | | | | | | | |
| 1/14 | @ Syracuse | | DNP | | | | | | | | | | |
| 1/17 | Florida St | | DNP | | | | | | | | | | |
| 1/21 | BC | | | | | | | | | | | | |
| 1/24 | @ NC St | | | | | | | | | | | | |
| 1/28 | Louisville | | | | | | | | | | | | |
| 2/4 | Wake Forest | | | | | | | | | | | | |
| 2/8 | @ GT | | | | | | | | | | | | |
| 2/11 | VT | | | | | | | | | | | | |
| 2/14 | @ Duke | | | | | | | | | | | | |
| 2/18 | @ Virginia | | | | | | | | | | | | |
| 2/22 | UNC | | | | | | | | | | | | |
| 2/25 | @ Wake Forest | | | | | | | | | | | | |
| 3/1 | Pitt | | | | | | | | | | | | |
| 3/4 | @ Clemson | | | | | | | | | | | | |
| | | | | | | | | | | | | | |

WADE'S OVERALL CAREER STATISTICS

| | | | | | Field G | ioals | 3-Poii | nt | F-Thr | ows | F | Rebo | unds | ; | | | | | | Sco | ring |
|---|--------------------------|----|---------|--------|---------|----------|--------|--------|-------|------|-----|------|------|-------|-----|----|-----|-----|-----|-----|------|
| S | SEASON TEAM GP-GS MIN/AV | | MIN/AVG | FG-FGA | FG% | 3FG-3FGA | 3FG% | FT-FTA | FT% | OFF | DEF | тот | AVG | PF-FO | Α | то | BLK | STL | PTS | AVG | |
| 2 | 022-23 | ND | 3-0 | 3/1.2 | 0-1 | .000 | 0-0 | .000 | 1-3 | .333 | 0 | 0 | 0 | 0.0 | 0-0 | 0 | 1 | 0 | 0 | 1 | 0.3 |
| | TOTA | \L | 3-0 | 3/1.2 | 0-1 | .000 | 0-0 | .000 | 1-3 | .333 | 0 | 0 | 0 | 0.0 | 0-0 | 0 | 1 | 0 | 0 | 1 | 0.3 |



CORMAC RYAN

6-5 // GRADUATE // GUARD

NEW YORK, NY

MILTON ACADEMY / STANFORD

SEASON BESTS CAREER BESTS

8 (vs Southern Indiana, 11/16/22)

Ast:

VT 2/11

2/14

2/18

2/22 UNC

2/25

3/1

3/4

@ Duke

@ Virginia

@ Clemson

@ Wake Forest

23 (vs Michigan St, 11/30/22) 29 (vs Alabama, 3/18/22) 9 (vs Miami, 12/30/22) 10 (vs Georgia Tech, 2/26/22)

8 (vs Michigan St, 11/30/22) FGM: 10, 2x

13 (at Florida St, 12/21/22) 6 (vs Michigan St, 11/30/22) 3FGM: 7 (vs Alabama, 3/18/22) 3FGA: 8, 2x (last vs Miami, 12/30/22) 3FGA: FTM: 7 (vs Southern Indiana, 11/16/22) FTM: 8 (vs Virginia Tech, 3/10/22)

5 (vs Miami, 12/30/22) Ast: 2, 2x (last at Syracuse, 1/14/23) 3 (vs Western Michigan, 12/20/21)

4 (vs Boston, 12/7/22) 4 (vs Boston, 12/7/22) 40, 2x (last vs Georgia Tech, 1/10/23)

| <u>JLAJUN</u> | | CARLLE |
|---------------|-----------------------|--------|
| 10 | Double-Figure Scoring | 46 |
| 2 | 20+ Point Games | E. |

| 10 | | Double-Figure Scoring | 46 |
|------|----------|----------------------------------|-------------|
| 2 | | 20+ Point Games | 5 |
| | | | |
| | | | |
| | | 2022-23 GAME-BY-GAME STATISTICS | |
| | | 2022 23 GAME DI GAME STATISTICS | |
| Date | Opponent | GS MIN FG-A 3P-A FT-A RB PF A TO | O ST BL PTS |

| | | 202 | 22-23 | GAM | E-BY- | GAME | STATI | STIC | S | | | | |
|-------|-------------------|-----|-------|------|-------|------|-------|------|---|----|----|----|-----|
| Date | Opponent | GS | MIN | FG-A | 3P-A | FT-A | RB | PF | Α | TO | ST | BL | PTS |
| 11/10 | Radford | * | 38 | 4-9 | 0-5 | 2-2 | 3-3-6 | 3 | 2 | 3 | 1 | 0 | 10 |
| 11/13 | Youngstown St | * | 30 | 3-7 | 1-3 | 6-6 | 1-2-3 | 3 | 2 | 1 | 2 | 0 | 13 |
| 11/16 | Southern Indiana | * | 29 | 2-7 | 2-3 | 7-8 | 0-5-5 | 3 | 3 | 2 | 0 | 0 | 13 |
| 11/18 | Lipscomb | * | 38 | 3-9 | 1-5 | 0-0 | 2-1-3 | 1 | 4 | 1 | 3 | 1 | 7 |
| 11/22 | Bowling Green | * | 39 | 3-9 | 0-4 | 2-2 | 0-6-6 | 2 | 1 | 0 | 0 | 1 | 8 |
| 11/25 | vs St Bonaventure | * | 34 | 4-8 | 1-3 | 0-0 | 1-3-4 | 3 | 0 | 3 | 0 | 0 | 9 |
| 11/30 | Michigan St | * | 40 | 8-11 | 6-7 | 1-2 | 0-3-3 | 3 | 0 | 2 | 0 | 0 | 23 |
| 12/3 | Syracuse | * | 35 | 5-11 | 4-8 | 0-0 | 0-3-3 | 0 | 3 | 2 | 1 | 1 | 14 |
| 12/7 | Boston | * | 31 | 6-7 | 4-4 | 5-6 | 2-3-5 | 4 | 3 | 1 | 4 | 1 | 21 |
| 12/11 | Marquette | * | 26 | 2-5 | 1-4 | 2-2 | 0-3-3 | 3 | 2 | 1 | 0 | 0 | 7 |
| 12/18 | vs Georgia | * | 33 | 5-9 | 3-5 | 2-3 | 1-5-6 | 1 | 4 | 2 | 1 | 0 | 15 |
| 12/21 | @ Florida St | * | 38 | 6-13 | 3-6 | 2-3 | 0-6-6 | 1 | 2 | 1 | 0 | 0 | 17 |
| 12/27 | Jacksonville | * | 32 | 2-9 | 1-6 | 1-1 | 0-0-0 | 2 | 1 | 1 | 1 | 0 | 6 |
| 12/30 | Miami | * | 35 | 2-10 | 2-8 | 2-2 | 0-9-9 | 2 | 5 | 1 | 0 | 1 | 8 |
| 1/3 | @ BC | * | 34 | 5-11 | 1-6 | 0-0 | 2-3-5 | 0 | 0 | 1 | 1 | 0 | 11 |
| 1/7 | @ UNC | * | 28 | 3-12 | 2-5 | 0-0 | 1-5-6 | 2 | 2 | 2 | 1 | 1 | 8 |
| 1/10 | Georgia Tech | * | 40 | 5-12 | 1-4 | 0-0 | 1-1-2 | 1 | 3 | 1 | 2 | 2 | 11 |
| 1/14 | @ Syracuse | * | 26 | 1-6 | 1-5 | 0-0 | 0-2-2 | 4 | 3 | 0 | 1 | 2 | 3 |
| 1/17 | Florida St | * | 31 | 2-7 | 0-4 | 2-4 | 2-4-6 | 3 | 2 | 1 | 2 | 0 | 6 |
| 1/21 | BC | | | | | | | | | | | | |
| 1/24 | @ NC St | | | | | | | | | | | | |
| 1/28 | Louisville | | | | | | | | | | | | |
| 2/4 | Wake Forest | | | | | | | | | | | | |
| 2/8 | @ GT | | | | | | | | | | | | |

2022-23 UPDATE

- 2022-23 Team Captain, 3x Team Captain
- Two-Time ACC Academic Honor Roll
- Started all 19 games, averaging 33.5 minutes.
- Averaging a career best 11.1 ppg.
- Ryan is 219 points away from 1,000 in his ND career. Overall in his career he's 10 points away from 1,000.
- Vocal leader of the team -- Down 7 with 2:30 to play against Georgia Tech on Jan. 10, Ryan led the huddle with the team that inspired the comeback. "C-Mac's huddle," said Brey. "Coach didn't need to say anything. The guys react to him. He was unbelievable. Cormac wants it so bad. He's invested so much."

"Cormac kind of lit a fire under us and I think that certainly helped," Goodwin said. "He just kind of got into us. It happens. That's what a veteran leader should do. I think we responded well and I think we responded how we should have."

- Shooting a career best 82.9 perecent from the free-throw line.
- Shots weren't falling against Miami on Dec. 30, but got it done in other areas with season highs in rebounds (9) and assists (5).
- Led the team in scoring with 21 points in the win over Boston U on Dec. 7 converted 5 critical free throws with under three min remaining.
- Scoremac unleased on Michigan St (Nov. 30) Had one of the best halves of basketball you could ask for - going 5-for-5 from deep, 7-for-8 overall, to score 20 of the team's 42 halftime points. Ryan finished 6-for-6 from deep to tally a season high 23 points.
- Scored 10 points in the 79-76 season-opening win over Radford and delivered on the game-winning basket. Down one with 9.5 seconds on the clock, Ryan drove the lane and converted.
- Since joining the starting lineup back on Feb. 9, 2022, Ryan has averaged 11.9 ppg (369 points over 31 games - extending into/counting this season's games)

RYAN'S OVERALL CAREER STATISTICS

| SEASON | TEAM | GP-GS | MIN/AVG | FG-FGA | FG% | 3FG-3FGA | 3FG% | FT-FTA | FT% | OFF | DEF | TOT | AVG | PF-FO | Α | TO | BLK | STL | PTS | AVG |
|---------|-------|--------|-----------|---------|------|----------|------|---------|------|-----|-----|-----|-----|-------|-----|-----|-----|-----|-----|------|
| 2018-19 | Stan | 24-17 | 685/28.5 | 66-198 | .333 | 49-155 | .316 | 28-38 | .737 | 8 | 75 | 83 | 3.5 | 60-0 | 45 | 38 | 4 | 24 | 209 | 8.7 |
| 2020-21 | ND | 25-16 | 737/29.5 | 84-217 | .387 | 43-125 | .344 | 37-45 | .822 | 22 | 89 | 111 | 4.4 | 47-0 | 63 | 42 | 9 | 26 | 248 | 9.9 |
| 2021-22 | ND | 35-22 | 1048/30.0 | 108-238 | .454 | 57-140 | .407 | 50-62 | .806 | 24 | 143 | 167 | 4.8 | 68-0 | 65 | 38 | 7 | 31 | 323 | 9.2 |
| 2022-23 | ND | 19-19 | 637/33.5 | 71-172 | .413 | 34-95 | .358 | 34-41 | .829 | 16 | 67 | 83 | 4.4 | 41-0 | 42 | 26 | 10 | 20 | 210 | 11.1 |
| TOTAL F | OR ND | 79-57 | 2422/30.7 | 263-627 | .419 | 134-360 | .372 | 121-148 | .818 | 62 | 299 | 361 | 4.6 | 156-0 | 170 | 106 | 26 | 77 | 781 | 9.9 |
| TOTA | ΔL | 103-74 | 3107/30.2 | 329-825 | .399 | 183-515 | .355 | 149-186 | .801 | 70 | 374 | 444 | 4.3 | 216-0 | 215 | 144 | 30 | 101 | 990 | 9.6 |



MARCUS HAMMOND

10

6-4 // GRADUATE // GUARD

QUEENS, NY

CARDOZO / NIAGARA

2022-23 UPDATE

- Was poised to be the starting PG but sprained his MCL during preseason. Made his Irish debut for the ACC opener on Dec. 3 vs Syracuse. Was able to remove the knee brace for Dec. 18 game vs Georgia.
- Played in 12 games, with 2 starts, averaging 21.3 minutes.
- Back-to-back games leading the team in scoring, amassing 37 total points. Back-to-back games with a season high in made threes --> 4+5.
- He also has compiled 83 points over the last 7 games, averaging 11.9 ppg.
- He is shooting better from three (.442) than overall from the field (.432).
- Connected on multiple threes in 6 of the last 7 games. He's 19-for-42 during that stretch (.452).
- Tied his career high in made three-pointers with five, leading the team with 19 points vs FSU on Jan. 17.
- Hammond knocked down 4 threes to register 18 points at Syracuse on Jan. 14. He led the team in scoring and even flashed his fast-break prowess with a couple great drives in the 2nd half.
- The Hammond breakout game was Dec. 27 vs Jacksonville when he poured in a team best 15 points in the win. He shot 6-of-11 from the field and 3-of-7 from deep. "That was Marcus Hammond," said Coach Brey. "He's a scorer. He's really gifted. I think he was thinking too much. He's really gifted. Man, he's played a lot of basketball and I'm thrilled for him. He deserved that."
- Scored 10 of his 12 points in the 2nd half vs Miami, which included a four-point play which made it a one-possession game with 12 min remaining.
- Tallied 6 points and 3 assists in his debut vs Syracuse, which included what could have been the game-winning go-ahead and-one basket with less than 30 seconds left.
- Brey on Hammond "Marcus brings an elite and balanced skill set to our back court. He can handle it, shoot it and defend and knows how to play the game. Marcus will fit in perfectly with what we have coming back on the perimeter next season as we push for an ACC title and a deep run in the NCAA tournament."

Career Honors

Three-time All-Metro Atlantic Athletic Conference selection (two-time First Team selection)

At Niagara Last Season

2021-22 (Senior)

Eighth player in NU history to earn all-conference honors three or more times. Was a First-Team selection in 2021-22

Led the Purple Eagles in scoring, averaging 18.1 ppg - also ranked second in the MAAC

Surpassed 1,000 career points in Niagara's 70-59 win over Colgate on Nov. 29. He finished his senior season with 1,422 career points

SEASON BESTS

Pts: 19 (vs FSU, 1/17/23)
Rebs: 4 (vs Marquette, 12/11/22)
FGM: 7 (vs FSU, 1/17/23)
FGA: 17 (vs FSU, 1/17/23)
3FGM: 5 (vs FSU, 1/17/23)

3FGM: 5 (vs FSU, 1/17/23) 3FGA: 12 (vs FSU, 1/17/23) FTM: 2, 2x (last at Syracuse, 1/14/23) FTA: 4 (at UNC, 1/7/23) Ast: 3,5x (last at Syracuse, 1/14/23)

Blk: 1, 4x (last vs Georgia Tech, 1/10/23)
Stl: 1, 5x (last vs FSU, 1/17/23)
Min: 30 (vs FSU, 1/17/23)

CAREER BESTS

Pts: 36 (at Quinnipiac, 1/10/20)
Rebs: 12 (vs Monmouth, 2/16/20)
FGM: 14 (at Quinnipiac, 1/10/20)
FGA: 22, 2x

3FGM: 5, 3x (last vs FSU, 1/17/23) 3FGA: 12 (vs FSU, 1/17/23)

FTM: 9, 2x FTA: 9 Ast: 8, 2x Blk: 1, 18x Stl: 3 Min: 40

| SEASON | | CAREER |
|--------|--------------------------|--------|
| 3 | Double-Figure Scoring | 70 |
| 0 | | 25 |
| 0 | 30-Point Games | 1 |
| 0 | Double-Figure Rebounding | 5 |
| | Double-Doubles | |
| · | | |

| 11/10 Radford DNP 11/13 Youngstown St DNP 11/16 Southern Indiana DNP 11/17 Southern Indiana DNP 11/18 Lipscomb DNP 11/22 Bowling Green DNP 11/25 vs St Bonaventure DNP 11/26 Syracuse DNP 11/27 Boston 16 1-4 0-0 0-0 0-1-1 0 1 2 1 0 12/17 Boston 16 1-4 0-0 0-0 0-1-1 0 1 2 1 0 12/11 Marquette 24 3-5 2-3 0-0 1-3-4 2 3 1 0 0 12/11 Marquette 24 3-5 2-3 0-0 1-3-4 2 3 1 0 0 12/12 «Florida St 12 2-5 1-3 0-0 0-1-1 1 1 1 0 0 12/27 Jacksonville 24 6-11 3-7 0-1 0-3-3 1 3 0 1 1 12/27 Jacksonville 24 6-11 3-7 0-1 0-3-3 1 3 0 0 1 1 12/30 Miami 28 4-8 2-5 2-2 1-1-2 1 0 2 0 0 1/3 @ BC 22 2-5 1-2 0-0 1-2-3 3 1 1 1 0 1/7 @ UNC * 25 2-8 2-4 1-4 0-0-0 1 3 1 1 0 1/10 Georgia Tech * 20 2-6 2-5 1-1 0-0-0 1 0 2 0 1 1/14 @ Syracuse 23 6-10 4-7 2-2 0-1-1 2 3 0 0 0 1/17 Florida St 30 7-17 5-12 0-0 0-2-2 2 1 0 1 0 1/18 @ GT 2/11 VT 2/14 @ Duke 2/18 @ Virginia 2/22 UNC 2/25 @ Wake Forest 3/1 Pitt 3/4 @ Clemson | 11/13 Youngstown St DNP Southern Indiana DNP Lipscomb L | ate | Opponent | GS | MIN | FG-A | 3P-A | FT-A | RB | PF | Α | TO | ST | BL | PT |
|--|--|------|-------------------|----|-----|------|------|------|-------|----|---|----|----|----|----|
| 11/16 Southern Indiana DNP Lipscomb DNP DN | 11/16 Southern Indiana DNP | 1/10 | Radford | | DNP | | | | | | | | | | |
| 1/18 Lipscomb DNP DNP Bowling Green DNP | 1/18 Lipscomb DNP Bowling Green DNP | 1/13 | | | DNP | | | | | | | | | | |
| 11/22 Bowling Green DNP VS 5t Bonaventure DNP DN | 11/22 Sowling Green DNP VS \$t Bonaventure DNP DN | 1/16 | Southern Indiana | | DNP | | | | | | | | | | |
| 11/25 vs St Bonaventure DNP | 11/25 vs St Bonaventure 11/30 Michigan St 11/30 Michigan St 12/3 Syracuse 19 2-6 1-4 1-1 0-2-2 1 3 0 0 0 1 12/7 Boston 16 1-4 0-0 0-0 0-10-1-1 0 1 2 1 0 12/11 Marquette 24 3-5 2-3 0-0 1-3-4 2 3 1 0 0 12/12 @Florida St 12 2-5 1-3 0-0 0-1-1 1 1 1 1 0 0 12/21 @Florida St 12 2-5 1-3 0-0 0-1-1 1 1 1 1 0 0 12/21 @Grorida St 12 2-5 1-3 0-0 0-1-1 1 1 1 1 0 0 12/21 @Grorida St 12 2-5 1-3 0-0 0-1-1 1 0 1 0 0 12/21 @Grorida St 12 2-5 1-3 0-0 0-1-1 1 0 1 0 0 12/21 @Grorida St 12 2-5 1-3 0-0 0-1-1 1 1 1 1 0 0 12/21 @Grorida St 12 2-5 1-3 0-0 0-1-1 1 1 1 1 0 0 12/21 @Grorida St 12 2-5 1-2 0-0 1-2-3 3 1 3 0 1 1 10 0 11/3 @ BC 22 2-5 1-2 0-0 1-2-3 3 1 1 0 0 11/7 @UNC * 25 2-8 2-4 1-4 0-0-0 1 3 1 1 0 11/10 @Georgia Tech * 20 2-6 2-5 1-1 0-0-0 1 0 2 0 1 11/14 @Syracuse 23 6-10 4-7 2-2 0-1-1 2 3 0 0 0 11/17 Florida St 12 10 10 10 10 10 10 10 10 10 10 10 10 10 | 1/18 | Lipscomb | | DNP | | | | | | | | | | |
| 11/30 Michigan St DNP 2-6 1-4 1-1 0-2-2 1 3 0 0 1 1 2 1 2 1 3 0 0 1 1 2 1 0 2 1 3 0 0 1 1 2 1 0 1 | 11/30 Michigan St DNP | 1/22 | Bowling Green | | DNP | | | | | | | | | | |
| 12/3 Syracuse 19 2-6 1-4 1-1 0-2-2 1 3 0 0 1 1 1 1 1 1 1 1 1 1 1 1 1 1 1 1 | 12/3 Syracuse 19 2-6 1-4 1-1 0-2-2 1 3 0 0 1 12/7 Boston 16 1-4 0-0 0-0 0-1-1 0 1 2 1 0 12/11 Marquette 24 3-5 2-3 0-0 1-3-4 2 3 1 0 0 12/18 vs Georgia 14 1-3 0-0 0-0-1-1 1 1 0 0 12/21 @ Florida St 12 2-5 1-3 0-0 0-1-1 1 1 0 0 12/27 Jacksonville 24 6-11 3-7 0-1 0-3-3 1 3 0 1 1 12/30 Miami 28 4-8 2-5 2-2 1-1-2 1 0 2 0 0 1/7 @ UNC * 25 2-8 2-4 1-4 0-0-0 1 3 <td>1/25</td> <td>vs St Bonaventure</td> <td></td> <td>DNP</td> <td></td> | 1/25 | vs St Bonaventure | | DNP | | | | | | | | | | |
| 12/77 Soston 16 | 10 | 1/30 | Michigan St | | DNP | | | | | | | | | | |
| 12/11 Marquette | 12/11 Marquette | 2/3 | Syracuse | | 19 | 2-6 | 1-4 | 1-1 | 0-2-2 | 1 | 3 | 0 | 0 | 1 | 6 |
| 12 218 | 12/218 | 2/7 | Boston | | 16 | 1-4 | 0-0 | 0-0 | 0-1-1 | 0 | 1 | 2 | 1 | 0 | 2 |
| 12/21 | 12/21 | 2/11 | Marquette | | 24 | 3-5 | 2-3 | 0-0 | 1-3-4 | 2 | 3 | 1 | 0 | 0 | 8 |
| 12/27 Jacksonville | 12/27 Jacksonville | 2/18 | vs Georgia | | 14 | 1-3 | 0-0 | 0-0 | 0-2-2 | 2 | 0 | 3 | 0 | 1 | 2 |
| 12/30 Miami | 12/30 Miami | 2/21 | @ Florida St | | 12 | 2-5 | 1-3 | 0-0 | 0-1-1 | 1 | 1 | 1 | 0 | 0 | 5 |
| 1 | 1 | 2/27 | Jacksonville | | 24 | 6-11 | 3-7 | 0-1 | 0-3-3 | 1 | 3 | 0 | 1 | 1 | 15 |
| 1 | 1 | 2/30 | Miami | | 28 | 4-8 | 2-5 | 2-2 | 1-1-2 | 1 | 0 | 2 | 0 | 0 | 12 |
| 1/10 Georgia Tech * 20 2-6 2-5 1-1 0-0-0 1 0 2 0 1 1/14 @ Syracuse 23 6-10 4-7 2-2 0-1-1 2 3 0 0 1/17 Florida St 30 7-17 5-12 0-0 0-2-2 2 1 0 1 0 1/21 BC 1/24 @ NC St 1/28 2/4 2/4 2/8 2/18 2/18 2/15 3/1 1/1 1/2 1/3 1/4 1/5 1/6 1/7 1/8 1/2 1/3 1/4 1/4 1/5 | 1/10 Georgia Tech | /3 | @ BC | | 22 | 2-5 | 1-2 | 0-0 | 1-2-3 | 3 | 1 | 1 | 1 | 0 | 5 |
| 1/14 | 1 | /7 | @ UNC | * | 25 | 2-8 | 2-4 | 1-4 | 0-0-0 | 1 | 3 | 1 | 1 | 0 | 7 |
| 1/17 Florida St 30 7-17 5-12 0-0 0-2-2 2 1 0 1 0 1/21 BC 1/24 @ NC St 1/28 Louisville 1/2/4 Wake Forest 1/2/1 VT 1/2/11 VT 1/2/14 @ Duke 1/2/18 @ Virginia 1/2/22 UNC 1/2/25 @ Wake Forest 1/3/1 Pitt | 1/17 Florida St 30 7-17 5-12 0-0 0-2-2 2 1 0 1 0 1/21 BC 1/24 @ NC St 1/28 Louisville 1/2/4 Wake Forest 1/2/8 @ GT 1/2/11 VT 1/2/14 @ Duke 1/2/18 @ Virginia 1/2/22 UNC 1/2/25 @ Wake Forest | /10 | Georgia Tech | * | 20 | 2-6 | 2-5 | 1-1 | 0-0-0 | 1 | 0 | 2 | 0 | 1 | 7 |
| 1/21 BC 1/24 @ NC St 1/28 Louisville 2/4 Wake Forest 2/8 @ GT 2/11 VT 2/11 | 1/21 BC 1/24 @ NC St 1/28 Louisville 2/24 Wake Forest 2/8 @ GT 2/11 VT 2/14 @ Duke 2/18 @ Virginia 2/22 UNC 2/25 @ Wake Forest | /14 | @ Syracuse | | 23 | 6-10 | 4-7 | 2-2 | 0-1-1 | 2 | 3 | 0 | 0 | 0 | 18 |
| 1/24 @ NC St Louisville Wake Forest 2/18 @ GT 2/11 VT 2/14 @ Duke 2/18 @ Wirginia 2/2/22 UNC 2/2/25 @ Wake Forest | 1/24 @ NC St 1/28 Louisville 2/4 Wake Forest 2/8 @ GT 2/11 VT 2/14 @ Duke 2/18 @ Virginia 2/22 UNC 2/25 @ Wake Forest | /17 | Florida St | | 30 | 7-17 | 5-12 | 0-0 | 0-2-2 | 2 | 1 | 0 | 1 | 0 | 19 |
| 1/28 | 1/28 | /21 | BC | | | | | | | | | | | | |
| 2/4 Wake Forest 2/8 @ GT 2/11 VT 2/14 @ Duke 2/18 @ Virginia 2/22 UNC 2/25 @ Wake Forest 3/1 Pitt | 2/4 Wake Forest 2/8 @ GT 2/11 VT 2/14 @ Duke 2/18 @ Virginia 2/22 UNC 2/25 @ Wake Forest | /24 | @ NC St | | | | | | | | | | | | |
| 2/8 @ GT 2/11 VT 2/14 @ Duke 2/18 @ Virginia 2/22 UNC 2/25 @ Wake Forest 3/1 Pitt | 2/8 @ GT 2/11 VT 2/14 @ Duke 2/18 @ Virginia 2/22 UNC 2/25 @ Wake Forest | /28 | Louisville | | | | | | | | | | | | |
| 2/11 VT 2/14 @ Duke 2/18 @ Virginia 2/2/22 UNC 2/25 @ Wake Forest 3/1 Pitt | 2/11 VT 2/14 @ Duke 2/18 @ Virginia 2/22 UNC 2/25 @ Wake Forest | /4 | Wake Forest | | | | | | | | | | | | |
| 2/14 @ Duke 2/18 @ Virginia 2/22 UNC 2/25 @ Wake Forest 3/1 Pitt | 2/14 @ Duke 2/18 @ Virginia 2/22 UNC 2/25 @ Wake Forest | /8 | @ GT | | | | | | | | | | | | |
| 2/18 @ Virginia 2/22 UNC 2/25 @ Wake Forest 3/1 Pitt | 2/18 @ Virginia 2/22 UNC 2/25 @ Wake Forest | /11 | VT | | | | | | | | | | | | |
| 2/22 UNC 2/25 @ Wake Forest 3/1 Pitt | 2/22 UNC 2/25 @ Wake Forest | /14 | @ Duke | | | | | | | | | | | | |
| 2/22 UNC 2/25 @ Wake Forest 3/1 Pitt | 2/22 UNC 2/25 @ Wake Forest | /18 | @ Virginia | | | | | | | | | | | | |
| 3/1 Pitt | | /22 | | | | | | | | | | | | | |
| | 3/1 Pitt | /25 | @ Wake Forest | | | | | | | | | | | | |
| 3/4 @ Clemson | | /1 | Pitt | | | | | | | | | | | | |
| | 3/4 @ Clemson | /4 | @ Clemson | | | | | | | | | | | | |
| | טיא ש עופווואטוו שי ערפווואטוו | /4 | @ Clellison | | | | | | | | | | | | |

HAMMOND'S OVERALL CAREER STATISTICS

| SEASON | TEAM | GP-GS | MIN/AVG | FG-FGA | FG% | 3FG-3FGA | 3FG% | FT-FTA | FT% | OFF | DEF | TOT | AVG | PF-FO | Α | то | BLK | STL | PTS | AVG |
|---------|-----------|--------|-----------|----------|------|----------|------|---------|------|-----|-----|-----|-----|-------|-----|-----|-----|-----|------|------|
| 2018-19 | Niag | 32-4 | 623/19.5 | 59-123 | .480 | 36-69 | .522 | 32-38 | .842 | 15 | 50 | 65 | 2.0 | 42-1 | 43 | 25 | 4 | 13 | 186 | 5.8 |
| 2019-20 | Niag | 32-32 | 992/31.0 | 166-377 | .440 | 74-174 | .425 | 53-66 | .803 | 15 | 132 | 147 | 4.6 | 48-0 | 92 | 49 | 4 | 33 | 459 | 14.3 |
| 2020-21 | Niag | 20-20 | 692/34.6 | 83-247 | .336 | 35-120 | .292 | 52-68 | .765 | 10 | 106 | 116 | 5.8 | 38-0 | 60 | 36 | 0 | 21 | 253 | 12.7 |
| 2021-22 | Niag | 29-29 | 988/34.1 | 174-405 | .430 | 68-184 | .370 | 108-130 | .831 | 21 | 116 | 137 | 4.7 | 58-1 | 84 | 64 | 8 | 24 | 524 | 18.1 |
| 2022-23 | ND | 12-2 | 256/21.3 | 38-88 | .432 | 23-52 | .442 | 7-11 | .636 | 3 | 18 | 21 | 1.8 | 17-0 | 19 | 13 | 4 | 5 | 106 | 8.8 |
| TOTAL F | OR ND | 12-2 | 256/21.3 | 38-88 | .432 | 23-52 | .442 | 7-11 | .636 | 3 | 18 | 21 | 1.8 | 17-0 | 19 | 13 | 4 | 5 | 106 | 8.8 |
| тот | AL | 125-87 | 3551/28.4 | 520-1240 | .419 | 236-599 | .394 | 252-313 | .805 | 64 | 422 | 486 | 3.9 | 203-2 | 298 | 187 | 20 | 96 | 1528 | 12.2 |



TONY SANDERS JR.

6-7 // JUNIOR // GUARD

MIAMI, FL

GULLIVER PREP

| SEASO | N BESTS | CAREE | RBESTS |
|-------|-----------------------------|-------|-------------------------------|
| Pts: | | Pts: | 6 (vs UNC, 3/10/21) |
| Rebs: | | Rebs: | 3 (vs UNC, 3/10/21) |
| FGM: | | FGM: | |
| FGA: | | FGA: | |
| 3FGM: | | 3FGM: | 2 (vs UNC, 3/10/21) |
| 3FGA: | | 3FGA: | |
| FTM: | | FTM: | 3 (vs Pitt, 3/5/22) |
| FTA: | | FTA: | |
| Ast: | | Ast: | |
| Blk: | | Blk: | 1 (vs UNC, 3/10/21) |
| Stl: | | Stl: | 1 (vs Virginia Tech, 1/27/21) |
| Min: | 2, 2x (last at UNC, 1/7/23) | Min: | 15 (vs Ohio St, 12/8/20) |

| SEASON | | CAREER |
|---------------|-----------------------|--------|
| 0 | Double-Figure Scoring | 0 |
| | | |

2022-23 UPDATE • Suffered an ankle injury and missed the first couple weeks of the season. Returned to full practices before the Marquette game. • Saw his first action of the season in the final 2 minutes of the Jacksonville win on Dec. 27. 2021-22 Played six games averaging 2.7 minutes off the bench

Also tallied three points via a trey in the Duke matchup on Jan. 31.

Connected on a career high three free-throws against Pittsburgh on March 5

2020-21

Gave the Irish a spark off the bench against No. 20/19 Virginia Tech, getting a put-back score, grabbing two rebounds and getting his first career steal in 11 minutes of action.

After a focused effort in practice leading up to his first game back in his hometown of Miami, earned a start against the Hurricanes (1/24/21), playing the first 4:03 of the game and grabbing a rebound.

Played a key role off of Notre Dame's limited bench in the 2020 home opener with Detroit Mercy (12/6/20), connecting on his first two career field goals, a three pointer in the first half and a baseline jumper in the second half.

HIGH SCHOOL

The No. 198 ranked prospect by 247Sports in the class of 2020.

Played for head coach Gary DeCesare at Gulliver Prep.

Averaged 20.6 points and 7.2 rebounds per game as a senior at Gulliver Prep and finished his career with 1,966 points and over 500 rebounds.

Helped lead Gulliver Prep to three Class 4A District 16 championships.

Competed for Game Elite on the AAU circuit.

Earned a nomination for the McDonald's All-America game during his senior season.

| | | 2022-23 | GAM | E-BY- | GAME | STATI | STIC | S | | | | |
|-------|-------------------|---------|------|-------|------|-------|------|---|----|----|----|-----|
| Date | | GS MIN | FG-A | 3P-A | FT-A | RB | PF | Α | TO | ST | BL | PTS |
| 11/10 | Radford | DNP | | | | | | | | | | |
| 11/13 | Youngstown St | DNP | | | | | | | | | | |
| 11/16 | Southern Indiana | DNP | | | | | | | | | | |
| 11/18 | Lipscomb | DNP | | | | | | | | | | |
| 11/22 | Bowling Green | DNP | | | | | | | | | | |
| 11/25 | vs St Bonaventure | DNP | | | | | | | | | | |
| 11/30 | Michigan St | DNP | | | | | | | | | | |
| 12/3 | Syracuse | DNP | | | | | | | | | | |
| 12/7 | Boston | DNP | | | | | | | | | | |
| 12/11 | Marquette | DNP | | | | | | | | | | |
| 12/18 | vs Georgia | DNP | | | | | | | | | | |
| 12/21 | @ Florida St | DNP | | | | | | | | | | |
| 12/27 | Jacksonville | 2 | 0-0 | 0-0 | 0-0 | 0-0-0 | 0 | 0 | 1 | 0 | 0 | 0 |
| 12/30 | Miami | DNP | | | | | | | | | | |
| 1/3 | @ BC | DNP | | | | | | | | | | |
| 1/7 | @ UNC | 2 | 0-0 | 0-0 | 0-0 | 0-0-0 | 0 | 0 | 0 | 0 | 0 | 0 |
| 1/10 | Georgia Tech | DNP | | | | | | | | | | |
| 1/14 | @ Syracuse | DNP | | | | | | | | | | |
| 1/17 | Florida St | DNP | | | | | | | | | | |
| 1/21 | BC | | | | | | | | | | | |
| 1/24 | @ NC St | | | | | | | | | | | |
| 1/28 | Louisville | | | | | | | | | | | |
| 2/4 | Wake Forest | | | | | | | | | | | |
| 2/8 | @ GT | | | | | | | | | | | |
| 2/11 | VT | | | | | | | | | | | |
| 2/14 | @ Duke | | | | | | | | | | | |
| 2/18 | @ Virginia | | | | | | | | | | | |
| 2/22 | UNC | | | | | | | | | | | |
| 2/25 | @ Wake Forest | | | | | | | | | | | |
| 3/1 | Pitt | | | | | | | | | | | |
| 3/4 | @ Clemson | | | | | | | | | | | |
| | | | | | | | | | | | | |
| | | | | | | | | | | | | |
| | | | | | | | | | | | | |
| | | | | | | | | | | | | |
| | | | | | | | | | | | | |

| | | | | | SZ | ANDERS JR O | VERAL | L CAREE | R STATI | STICS | 1 | | | | | | | | | |
|---------|------|-------|---------|--------|------|-------------|-------|---------|---------|-------|-----|-----|-----|-------|---|----|-----|-----|-----|-----|
| SEASON | TEAM | GP-GS | MIN/AVG | FG-FGA | FG% | 3FG-3FGA | 3FG% | FT-FTA | FT% | OFF | DEF | TOT | AVG | PF-FO | A | TO | BLK | STL | PTS | AVG |
| 2020-21 | ND | 15-1 | 80/5.3 | 6-16 | .375 | 3-6 | .500 | 0-0 | .000 | 5 | 4 | 9 | 0.6 | 9-0 | 0 | 7 | 1 | 1 | 15 | 1.0 |
| 2021-22 | ND | 6-0 | 16/2.7 | 1-3 | .333 | 1-3 | .333 | 3-4 | .750 | 0 | 1 | 1 | 0.2 | 0-0 | 0 | 0 | 0 | 0 | 6 | 1.0 |
| 2022-23 | ND | 2-0 | 2/1.1 | 0-0 | .000 | 0-0 | .000 | 0-0 | .000 | 0 | 0 | 0 | 0.0 | 0-0 | 0 | 1 | 0 | 0 | 0 | 0.0 |
| TOTA | ٩L | 23-1 | 98/4.3 | 7-19 | .368 | 4-9 | .444 | 3-4 | .750 | 5 | 5 | 10 | 0.4 | 9-0 | 0 | 8 | 1 | 1 | 21 | 0.9 |



DOM CAMPBELL 13

6-9 // FRESHMAN // FORWARD

SCARBOROUGH, ME

PHILLIPS EXETER ACADEMY

CAREER BESTS SEASON BESTS 3 (at UNC, 1/7/23) 3 (at UNC, 1/7/23) Pts: Pts: 3 (vs Georgia Tech, 1/10/23) 3 (vs Georgia Tech, 1/10/23) Rebs: Rebs: FGM: 1 (at UNC, 1/7/23) FGM: 1 (at UNC, 1/7/23) 3, 2x (last vs Georgia Tech, 1/10/23) 3, 2x (last vs Georgia Tech, 1/10/23) FGA: FGA: 3FGM: 3FGM: 3FGA: 3FGA: FTM: 1, 2x (last at UNC, 1/7/23) FTM: 1, 2x (last at UNC, 1/7/23) FTA: 2, 2x (last at UNC, 1/7/23) 2, 2x (last at UNC, 1/7/23) Ast: 1 (vs Southern Indiana, 11/16/22) 1 (vs Southern Indiana, 11/16/22) 1 (vs Marquette, 12/11/22) 1 (vs Marquette, 12/11/22) 7 (at UNC, 1/7/23) 7 (at UNC, 1/7/23)

| SEASON | | CAREER |
|--------|--------------------------|--------|
| 0 | Double-Figure Scoring | 0 |
| 0 | Double-Figure Rebounding | 0 |
| | | |

| Date | Opponent | GS | MIN | FG-A | 3P-A | FT-A | RB | PF | Α | TO | ST | BL | PT |
|-------|-------------------|----|-----|------|------|------|-------|----|---|----|----|----|----|
| 11/10 | Radford | | DNP | | | | | | | | | | |
| 11/13 | Youngstown St | | DNP | | | | | | | | | | |
| 11/16 | Southern Indiana | | 3 | 0-0 | 0-0 | 0-0 | 0-0-0 | 0 | 1 | 0 | 0 | 0 | (|
| 11/18 | Lipscomb | | DNP | | | | | | | | | | |
| 11/22 | Bowling Green | | 1 | 0-0 | 0-0 | 1-2 | 0-0-0 | 0 | 0 | 0 | 0 | 0 | 1 |
| 11/25 | vs St Bonaventure | | DNP | | | | | | | | | | |
| 11/30 | Michigan St | | DNP | | | | | | | | | | |
| 12/3 | Syracuse | | DNP | | | | | | | | | | |
| 12/7 | Boston | | DNP | | | | | | | | | | |
| 12/11 | Marquette | | 1 | 0-0 | 0-0 | 0-0 | 0-1-1 | 0 | 0 | 0 | 0 | 1 | (|
| 12/18 | vs Georgia | | 3 | 0-1 | 0-0 | 0-0 | 0-0-0 | 1 | 0 | 0 | 0 | 0 | (|
| 12/21 | @ Florida St | | DNP | | | | | | | | | | |
| 12/27 | Jacksonville | | 2 | 0-0 | 0-0 | 0-0 | 0-2-2 | 0 | 0 | 0 | 0 | 0 | (|
| 12/30 | Miami | | 4 | 0-0 | 0-0 | 0-0 | 1-0-1 | 2 | 0 | 0 | 0 | 0 | (|
| 1/3 | @ BC | | DNP | | | | | | | | | | |
| 1/7 | @ UNC | | 7 | 1-3 | 0-0 | 1-2 | 1-1-2 | 5 | 0 | 0 | 0 | 0 | 3 |
| 1/10 | Georgia Tech | | 4 | 0-3 | 0-0 | 0-0 | 2-1-3 | 0 | 0 | 0 | 0 | 0 | (|
| 1/14 | @ Syracuse | | DNP | | | | | | | | | | |
| 1/17 | Florida St | | DNP | | | | | | | | | | |
| 1/21 | BC | | | | | | | | | | | | |
| 1/24 | @ NC St | | | | | | | | | | | | |
| 1/28 | Louisville | | | | | | | | | | | | |
| 2/4 | Wake Forest | | | | | | | | | | | | |
| 2/8 | @ GT | | | | | | | | | | | | |
| 2/11 | VT | | | | | | | | | | | | |
| 2/14 | @ Duke | | | | | | | | | | | | |
| 2/18 | @ Virginia | | | | | | | | | | | | |
| 2/22 | UNC | | | | | | | | | | | | |
| 2/25 | @ Wake Forest | | | | | | | | | | | | |
| 3/1 | Pitt | | | | | | | | | | | | |
| 3/4 | @ Clemson | | | | | | | | | | | | |

2022-23 UPDATE:

- Played in 8 games, averaging 3.1 minutes off the bench.
- Saw his first minutes against Southern Indiana on Nov. 16, dishing out his first collegiate assist.
- Scored his first collegiate point against Bowling Green on Nov. 22.
- Was able to grab 2 boards in just 2 minutes of play vs Jacksonville on Dec. 27.
- Inserted in the 2nd half at North Carolina (Jan. 7) and gave the Irish a physical presence they had been lacking. Recorded 3 points and 2 rebounds before fouling out.
- A game later vs Georgia Tech on Jan. 10, Campbell grabbed a season high 3 boards.

Prep

Rivals 4 Star – 96th overall, 11th power forward

24/7 4 star - 120th overall, 17th power forward, 2nd state

Played three years at The Wynflete School in Portland, Maine, before enrolling at Phillips Exeter Academy in New Hampshire to repeat his junior year. Phillips Exeter did not compete in 2020-21 due to the coronavirus pandemic

Garnered accolades on the AAU circuit in the summer of 2021 as a member of the Middlesex Magic, earning second team honors on The Circuit awards by averaging 17.3 points and 9.0 rebounds during the event

Middlesex Magic, coached by Michael Crotty, also featured former Irish captain and NBA Champion Pat Connaughton and current senior guard Cormac Ryan

The third player from Maine to sign with the Irish under Mike Brey (Chris Markwood, Tom Knight)

CAMPBELL'S OVERALL CAREER STATISTICS

| SEASON TEAM | GP-GS | MIN/AVG | FG-FGA | FG% | 3FG-3FGA | 3FG% | FT-FTA | FT% | OFF I | DEF | TOT / | AVG | PF-FO | Α | то | BLK | STL | PTS AVG |
|--------------------|-------|---------|--------|------|----------|------|--------|------|-------|-----|-------|-----|-------|---|----|-----|-----|---------|
| 2022-23 ND | 8-0 | 24/3.1 | 1-7 | .143 | 0-0 | .000 | 2-4 | .500 | 4 | 5 | 9 | 1.1 | 8-1 | 1 | 0 | 1 | 0 | 4 0.5 |
| TOTAL | 8-0 | 24/3.1 | 1-7 | .143 | 0-0 | .000 | 2-4 | .500 | 4 | 5 | 9 | 1.1 | 8-1 | 1 | 0 | 1 | 0 | 4 0.5 |



NATE LASZEWSKI

14

6-10 // GRADUATE // FORWARD

JUPITER, FL

NORTHFIELD MOUNT HERMAN

SEASON BESTS

Pts: 28 (vs Radford, 11/10/22) Rebs: 12 (vs Radford, 11/10/22) FGM: 7, 4x (last at UNC, 1/7/23) FGA: 15 (vs Marquette, 12/11/22) 3FGM: 4, 2x (last vs Georgia, 12/18/22)

3FGA: 7, 2x (last vs Georgia, 12/18/22) FTM: 12 (vs Radford, 11/10/22) FTA: 15 (vs Radford, 11/10/22) Ast: 3, 5x (last at Syracuse, 1/14/23)

Blk: 2, 3x (last at Florida St, 12/21/22)
Stl: 2 (vs Georgia Tech, 1/10/23)
Min: 42 (vs Georgia Tech, 1/10/23)

CAREER BESTS

Pts: 28, 2x (last vs Radford, 11/10/22)
Rebs: 16 (vs High Point, 11/16/21)
FGM: 9 (at UNC, 1/2/21)

FGA: 3FGM: 7 (at UNC, 1/2/21) 3FGA:

FTM: 12 (vs Radford, 11/10/22) FTA: 15 (vs Radford, 11/10/22) Ast: 3, 8x (last at Syracuse, 1/14/23)

Blk: 3, 2x Stl: 3, 3x Min:

| SEASON | | CAREER |
|--------|--------------------------|--------|
| 12 | Double-Figure Scoring | 65 |
| 4 | Double-Figure Rebounding | 15 |
| 4 | Double-Doubles | 13 |
| 4 | | 10 |

| | | 202 | 22-23 | GAM | F-RA- | GAME | STATIS | 5110 | .5 | | | | |
|--------------|-------------------|-----|-------|------|-------|-------|---------|------|----|----|----|----|----|
| Date | Opponent | GS | MIN | | 3P-A | FT-A | RB | PF | Α | TO | ST | BL | PT |
| 11/10 | Radford | * | 39 | 7-11 | 2-5 | 12-15 | 0-12-12 | 3 | 3 | 0 | 0 | 0 | 28 |
| 11/13 | Youngstown St | * | 38 | 5-8 | 1-1 | 3-3 | 1-9-10 | 2 | 0 | 2 | 0 | 1 | 14 |
| 11/16 | Southern Indiana | * | 34 | 6-10 | 2-4 | 4-5 | 0-10-10 | 3 | 1 | 1 | 0 | 2 | 18 |
| 11/18 | Lipscomb | * | 40 | 5-11 | 2-5 | 4-4 | 2-7-9 | 0 | 2 | 1 | 0 | 2 | 16 |
| 11/22 | Bowling Green | * | 38 | 6-10 | 4-6 | 6-6 | 0-3-3 | 0 | 3 | 1 | 0 | 0 | 22 |
| 11/25 | vs St Bonaventure | * | 37 | 3-7 | 0-3 | 5-6 | 2-6-8 | 3 | 0 | 3 | 0 | 0 | 11 |
| 11/30 | Michigan St | * | 39 | 4-9 | 1-4 | 0-0 | 1-7-8 | 2 | 2 | 0 | 1 | 0 | 9 |
| 12/3 | Syracuse | * | 34 | 1-6 | 0-2 | 0-0 | 1-6-7 | 1 | 3 | 2 | 1 | 1 | 2 |
| 12/7 | Boston | * | 26 | 4-5 | 0-1 | 1-1 | 0-9-9 | 2 | 2 | 2 | 0 | 0 | 9 |
| 12/11 | Marquette | * | 33 | 7-15 | 3-7 | 3-4 | 3-4-7 | 1 | 0 | 0 | 0 | 0 | 20 |
| 12/18 | vs Georgia | * | 34 | 7-10 | 4-7 | 2-2 | 0-4-4 | 3 | 2 | 1 | 1 | 1 | 20 |
| 12/21 | @ Florida St | * | 34 | 5-7 | 2-4 | 0-0 | 0-6-6 | 4 | 2 | 0 | 0 | 2 | 12 |
| 12/27 | Jacksonville | * | 32 | 2-5 | 0-3 | 1-1 | 0-7-7 | 1 | 0 | 2 | 0 | 1 | 5 |
| 12/30 | Miami | * | 32 | 3-8 | 2-5 | 1-1 | 2-7-9 | 2 | 1 | 1 | 0 | 0 | 9 |
| 1/3 | @ BC | * | 35 | 2-7 | 0-5 | 2-2 | 0-6-6 | 4 | 3 | 3 | 1 | 0 | 6 |
| 1/7 | @ UNC | * | 34 | 7-10 | 1-1 | 2-3 | 2-6-8 | 2 | 0 | 1 | 0 | 0 | 17 |
| 1/10 | Georgia Tech | * | 42 | 4-8 | 1-4 | 5-6 | 0-7-7 | 3 | 1 | 2 | 2 | 1 | 14 |
| 1/14 | @ Syracuse | * | 36 | 5-8 | 3-5 | 1-1 | 2-8-10 | 4 | 3 | 0 | 0 | 1 | 14 |
| 1/17 | Florida St | * | 27 | 2-5 | 1-3 | 2-2 | 0-3-3 | 4 | 1 | 0 | 0 | 0 | 7 |
| 1/21 | BC | | | | | | | | | | | | |
| 1/24 | @ NC St | | | | | | | | | | | | |
| 1/28 | Louisville | | | | | | | | | | | | |
| 2/4 | Wake Forest | | | | | | | | | | | | |
| 2/8 | @ GT | | | | | | | | | | | | |
| 2/11 | VT | | | | | | | | | | | | |
| 2/14 | @ Duke | | | | | | | | | | | | |
| 2/18 | @ Virginia | | | | | | | | | | | | |
| 2/22 2/25 | UNC | | | | | | | | | | | | |
| | @ Wake Forest | | | | | | | | | | | | |

2022-23 UPDATE

Career Honors

- 2022-23 Team Captain, 2x Team Captain
- ACC Player of the Week (Nov. 15, 2022)
- 2021-22 All-ACC Academic Team
- 2021 NABC District II All-District Team
- 2020-21 All-ACC Honorable Mention
- Started all 19 games, averaging 34.8 minutes.
- Averaging 13.3 ppg and a career high 7.5 rpg.
- Entered the year with six 20-point scoring games has 4 on the season.
- ACC individual rankings Laszewski ranks 8th in rebounds (7.5), 2nd in FT% (.871) and 4th in defensive rebounds (6.7).
- In fact his 6.7 defensive rebounds per game rank 28th in the country.
- Leads the team in effective FG% -- 62.2 percent.
- Got his 4th double-double and first since Nov. 16 with 14 points and 10 rebounds at Syracuse on Jan. 14.
- Laszewski was clutch in the 73-72 overtime win over Georgia Tech on Jan. 10. With 23 seconds left down one, he stepped up to the free-throw line and hit both to give the Irish the lead and eventual victory.
- Scored a team high 17 points on 7-of-10 shooting at UNC on Jan. 7. He now has 86 points (17.2 ppg) against the Tar Heels in his five last games against them.
- Recorded 3 straight double-doubles to start the year and was one rebound shy against Lipscomb for making it 4-for-4.
- ACC Player of the Week (Nov. 15) after averaging 21 points and 11 rebounds in back-to-back wins over Radford and Youngstown St. Lazewski recorded back-to-back double-doubles.
- Tied his career high of 28 points, powering the Irish to a season-opening victory over Radford. He scored the first nine points of the game. Also scored 10 of the team's last 15 points. Nate also achieved a double-double with 12 rebounds.

LASZEWSKI'S OVERALL CAREER STATISTICS

3/4

@ Clemson

| SEASON | TEAM | GP-GS | MIN/AVG | FG-FGA | FG% | 3FG-3FGA | 3FG% | FT-FTA | FT% | OFF | DEF | TOT | AVG | PF-FO | Α | TO | BLK | STL | PTS | AVG |
|---------|-----------|--------|-----------|---------|------|----------|------|---------|------|-----|-----|-----|-----|-------|----|-----|-----|-----|------|------|
| 2018-19 | ND | 33-7 | 626/19.0 | 74-189 | .392 | 44-130 | .338 | 36-50 | .720 | 45 | 83 | 128 | 3.9 | 55-0 | 7 | 18 | 12 | 7 | 228 | 6.9 |
| 2019-20 | ND | 32-1 | 670/21.0 | 80-195 | .410 | 40-129 | .310 | 38-52 | .731 | 24 | 124 | 148 | 4.6 | 44-0 | 16 | 19 | 10 | 7 | 238 | 7.4 |
| 2020-21 | ND | 26-25 | 811/31.2 | 119-202 | .589 | 36-83 | .434 | 71-100 | .710 | 33 | 157 | 190 | 7.3 | 54-1 | 21 | 29 | 15 | 14 | 345 | 13.3 |
| 2021-22 | ND | 34-25 | 985/29.0 | 109-212 | .514 | 57-125 | .456 | 40-47 | .851 | 24 | 198 | 222 | 6.5 | 72-0 | 26 | 37 | 18 | 17 | 315 | 9.3 |
| 2022-23 | ND | 19-19 | 661/34.8 | 85-160 | .531 | 29-76 | .382 | 54-62 | .871 | 16 | 127 | 143 | 7.5 | 44-0 | 29 | 22 | 12 | 6 | 253 | 13.3 |
| TOTA | AL | 144-77 | 3753/26.1 | 467-958 | .487 | 206-543 | .379 | 239-311 | .768 | 142 | 689 | 831 | 5.8 | 269-1 | 99 | 125 | 67 | 51 | 1379 | 9.6 |



J.R. 20

6-7 // SOPHOMORE // GUARD

SOUTH BEND, IN

ST. JOSEPH

| SEASON BESTS | CAREER BESTS |
|--------------|-----------------------------------|
| Pts: | Pts: 4 (vs Georgia Tech, 2/26/22) |
| Rebs: | Rebs: 1 (vs Pitt, 3/5/22) |
| FGM: | FGM: 2 (vs Georgia Tech, 2/26/22) |
| FGA: | FGA: |
| 3FGM: | 3FGM: 1 (vs Pitt, 3/5/22) |
| 3FGA: | 3FGA: |
| FTM: | FTM: |
| FTA: | FTA: |
| Ast: | Ast: |
| Blk: | Blk: 1 (vs Duke, 1/31/22) |
| Stl: | Stl: 1, 3x |
| Min: | Min: 5, 2x |

| SEASON | | CAREER |
|--------|-----------------------|--------|
| 0 | Double-Figure Scoring | 0 |

2022-23 UPDATE

• Redshirting the 2022-23 season

2021-22

Played in seven games for the Irish, averaging 3.3 minutes off the bench.

Scored in four games, including a season high four points against Georgia Tech on Feb. 26.

Tallied his first collegiate three-pointer against Pittsburgh on March 5.

HIGH SCHOOL

2021 McDonald's All-America Game Nominee // 2021 Northern Indiana Conference Most Valuable Player // 2021 Associated Press Second Team All-State // 2021 Indiana All-Star Selection // 2020 IndyStar Third Team All-State // 2020 IndyStar Indiana Junior All-Star Team // 2020 Indiana Basketball Coaches Association // Subway "Supreme 15" Underclass Team // 2020 Northern Indiana Conference First-Team

Finished his career as the all-time leading scorer in St. Joseph High School and St. Joseph County history with 1,996 points, surpassing former St. Joseph stand out Chris Quinn (1993) who went on to play at Evansville.

Ended up fifth in Indiana Mr. Basketball voting in 2021.

Averaged 28.3 points, 7.7 rebonds, 3.5 assists and 2.4 steals as a senior (2020-21), leading St. Joseph High School to its first Indiana 3A Regional Title since 1993.

Broke St. Joseph's single-season scoring record of 648 points that stood for 49 years.

An ESPN.com four-star prospect, ranked 81st nationally, 25th small forward, 22nd in the region and fifth in the state.

Played for Mike Adams and the Indiana Elite on the AAU circuit.

Played for Mark Johnson at St. Joseph High School.

Joins classmate Blake Wesley as the first Northern Indiana Conference players to sign to play at Notre Dame since Demetrius Jackson (Marian) and Austin Torres (Penn) in 2012.

First St. Joseph basketball player on the Notre Dame roster since Pete Miller, who joined the Irish in 1993 as a walk on and eventually earned a scholarship and served as team captain his senior season.

KONIECZNY'S OVERALL CAREER STATISTICS

| SEASON TEAM | GP-GS | MIN/AVG | FG-FGA | FG% | 3FG-3FGA | 3FG% | FT-FTA | FT% | OFF | DEF | тот | AVG | PF-FO | A | ТΟ | BLK | STL | PTS | AVG |
|--------------------|-------|---------|--------|------|----------|-------|--------|------|-----|-----|-----|-----|-------|---|----|-----|-----|-----|-----|
| 2021-22 ND | 7-0 | 23/3.3 | 5-6 | .833 | 1-1 | 1.000 | 0-0 | .000 | 0 | 1 | 1 | 0.1 | 4-0 | 1 | 2 | 1 | 3 | 11 | 1.6 |
| TOTAL | 7-0 | 23/3.3 | 5-6 | .833 | 1-1 | 1.000 | 0-0 | .000 | 0 | 1 | 1 | 0.1 | 4-0 | 1 | 2 | 1 | 3 | 11 | 1.6 |



DANE **GOODWIN**

SEASON BESTS

24 (vs Lipscomb, 11/18/22)

Pts:

6-6 // GRADUATE // GUARD

UPPER ARLINGTON, OH

UPPER ARLINGTON

27, 2x 12 (vs Georgia Tech, 1/10/23) Rehs: 12 (vs Georgia Tech, 1/10/23) Rehs: FGM: 9, 2x (last vs Lipscomb, 11/18/22) FGM: 10, 2x FGA: 14 (vs Youngstown St, 11/13/22) FGA: 3FGM: 6 (vs Lipscomb, 11/18/22) 3FGM: 6, 2x (last vs Lipscomb, 11/18/22) 3FGA: 9 (at Syracuse, 1/14/23) 3FGA: FTM: 6, 2x (last vs Georgia Tech, 1/10/23) FTM: 11 (vs Bellarmine, 12/23/20) FTA: 7 (vs Georgia Tech, 1/10/23) FTA: 6 (at Syracuse, 1/14/23) 6 (at Syracuse, 1/14/23) Ast: Ast: 2, 2x (last vs Boston, 12/7/22) 2, 2x (last vs Boston, 12/7/22) Stl: 2, 4x (last vs FSU, 1/17/23) Stl: 4 (at Georgia Tech, 1/22/19) 42 (vs Georgia Tech, 1/10/23) 42, 2x (last vs Georgia Tech, 1/10/23)

| <u>SEASON</u> | | <u>Career</u> |
|---------------|--------------------------|---------------|
| 13 | Double-Figure Scoring | 86 |
| 1 | Double-Figure Rebounding | |
| | Double-Doubles | |
| 2 | 20-Point Games | 1(|

CAREER BESTS

Pts:

| Date | Opponent | GS | MIN | FG-A | 3P-A | FT-A | RB | PF | Α | TO | ST | BL | PT: |
|-------|-------------------|----|-----|------|------|------|---------|----|---|----|----|----|-----|
| 11/10 | Radford | * | 39 | 1-8 | 0-2 | 6-6 | 1-4-5 | 3 | 1 | 1 | 0 | 0 | 8 |
| 11/13 | Youngstown St | * | 38 | 9-14 | 1-2 | 1-1 | 1-6-7 | 1 | 3 | 3 | 0 | 0 | 20 |
| 11/16 | Southern Indiana | * | 34 | 5-7 | 2-4 | 2-2 | 1-2-3 | 2 | 2 | 1 | 1 | 0 | 14 |
| 11/18 | Lipscomb | * | 40 | 9-13 | 6-8 | 0-0 | 0-5-5 | 1 | 1 | 1 | 0 | 0 | 24 |
| 11/22 | Bowling Green | * | 38 | 4-9 | 1-3 | 2-2 | 0-6-6 | 2 | 1 | 0 | 2 | 2 | 11 |
| 11/25 | vs St Bonaventure | * | 34 | 3-12 | 1-4 | 2-2 | 1-1-2 | 0 | 0 | 0 | 1 | 0 | 9 |
| 11/30 | Michigan St | * | 36 | 5-9 | 2-4 | 0-0 | 0-5-5 | 2 | 1 | 0 | 0 | 1 | 12 |
| 12/3 | Syracuse | * | 36 | 6-13 | 3-4 | 1-1 | 4-5-9 | 1 | 3 | 0 | 0 | 0 | 16 |
| 12/7 | Boston | * | 37 | 2-10 | 1-3 | 4-6 | 0-5-5 | 3 | 1 | 1 | 1 | 2 | 9 |
| 12/11 | Marquette | * | 37 | 3-8 | 0-2 | 0-0 | 0-2-2 | 3 | 4 | 2 | 0 | 0 | 6 |
| 12/18 | vs Georgia | * | 34 | 1-7 | 1-2 | 0-0 | 1-2-3 | 5 | 4 | 2 | 0 | 0 | 3 |
| 12/21 | @ Florida St | * | 37 | 1-4 | 0-1 | 0-0 | 0-3-3 | 1 | 2 | 0 | 0 | 0 | 2 |
| 12/27 | Jacksonville | * | 30 | 5-12 | 2-5 | 0-0 | 1-1-2 | 1 | 3 | 0 | 2 | 0 | 12 |
| 12/30 | Miami | * | 30 | 7-11 | 0-1 | 0-0 | 1-1-2 | 0 | 2 | 4 | 1 | 0 | 14 |
| 1/3 | @ BC | * | 35 | 6-12 | 3-5 | 1-2 | 2-4-6 | 2 | 2 | 0 | 1 | 0 | 16 |
| 1/7 | @ UNC | * | 37 | 5-10 | 0-1 | 0-0 | 0-7-7 | 3 | 1 | 0 | 0 | 0 | 10 |
| 1/10 | Georgia Tech | * | 42 | 6-11 | 1-3 | 6-7 | 2-10-12 | 2 | 2 | 3 | 1 | 1 | 19 |
| 1/14 | @ Syracuse | * | 39 | 6-13 | 3-9 | 0-0 | 1-1-2 | 2 | 6 | 1 | 2 | 0 | 15 |
| 1/17 | Florida St | * | 38 | 5-11 | 1-3 | 0-0 | 4-4-8 | 4 | 1 | 0 | 2 | 0 | 11 |
| 1/21 | BC | | | | | | | | | | | | |
| 1/24 | @ NC St | | | | | | | | | | | | |
| 1/28 | Louisville | | | | | | | | | | | | |
| 2/4 | Wake Forest | | | | | | | | | | | | |
| 2/8 | @ GT | | | | | | | | | | | | |
| 2/11 | VT | | | | | | | | | | | | |
| 2/14 | @ Duke | | | | | | | | | | | | |
| 2/18 | @ Virginia | | | | | | | | | | | | |
| 2/22 | UNC | | | | | | | | | | | | |
| 2/25 | @ Wake Forest | | | | | | | | | | | | |
| 3/1 | Pitt | | | | | | | | | | | | |
| 3/4 | @ Clemson | | | | | | | | | | | | |
| | | | | | | | | | | | | | |

2022-23 UPDATE

lonors

- 2022-23 Team Captain, 2x Team Captain
- 2022 All-ACC Third Team
- 2022 NABC All-District 2 Second Team
- 2021-22 ACC Co-Player of the Week (12/27/21)
- Started all 19 games, averaging 36.3 minutes ranks 2nd in the ACC.
- Played in his 142nd game against North Carolina on Jan. 7 breaking the all-time program record previously held by Rex Pfleuger. Now at 145 - played in every game since arriving to campus.
- Entered the year with 8 20+ point scoring performances. Has 2 on the season.
- Connecting on 42.4 percent from deep, averaging 1.5 makes per game.
- Goodwin has found his offensive rhythm with 7 straight games in double figures. He's amassed 97 points in the last 7 games, averaging 13.9 ppg. He is 40-of-80 (.500) from the field in that stretch and 10-of-27 from three.
- In 2023 (5 games), Goodwin is averaging 14.2 ppg,
- He's also been more active on the glass in 2023 grabbing 35 boards over the last 5 games aka 7.0 rpg.
- Season high 6 assists to go with his 15 points at Syracuse on Jan. 14.
- Team high 19 points and career best 12 rebounds in ACC win over Georgia Tech on Jan. 10. Goodwin connected on a big three in the overtime period.
- Despite battlling a sinus infection, Goodwin still managed to score a team best 16 points at Boston College on Jan. 3.
- Carried the Irish to a 66-65 victory over Lipscomb, hitting the go-ahead three and game-winner with 14 seconds left. Goodwin tied his career high in made three-pointers, converting 6-of-8 from deep. He finished with 24 points on 9-of-13 shooting.
- · Led the Irish in scoring with a 20-point performance in the 88-81 win over Youngstown St on Nov. 13. It was the 9th 20-point scoring effort of his career.
- One of ND's best from the free-throw line if he can get there, converting 25-of-29 this season. A career best 86.2 percent from the line.

GOODWIN'S OVERALL CAREER STATISTICS

| SEASON | TEAM | GP-GS | MIN/AVG | FG-FGA | FG% | 3FG-3FGA | 3FG% | FT-FTA | FT% | OFF | DEF | TOT | AVG | PF-FO | Α | TO | BLK | STL | PTS | AVG |
|---------|------|--------|-----------|----------|------|----------|------|---------|------|-----|-----|-----|-----|-------|-----|-----|-----|-----|------|------|
| 2018-19 | ND | 33-9 | 813/24.6 | 70-186 | .376 | 24-70 | .343 | 47-61 | .770 | 39 | 68 | 107 | 3.2 | 38-0 | 36 | 27 | 5 | 14 | 211 | 6.4 |
| 2019-20 | ND | 32-2 | 837/26.2 | 125-289 | .433 | 52-138 | .377 | 45-54 | .833 | 27 | 96 | 123 | 3.8 | 37-0 | 42 | 26 | 5 | 13 | 347 | 10.8 |
| 2020-21 | ND | 26-19 | 867/33.4 | 110-255 | .431 | 38-108 | .352 | 50-58 | .862 | 21 | 113 | 134 | 5.2 | 32-0 | 43 | 26 | 5 | 13 | 308 | 11.8 |
| 2021-22 | ND | 35-34 | 1170/33.4 | 177-351 | .504 | 70-153 | .458 | 51-62 | .823 | 32 | 133 | 165 | 4.7 | 58-0 | 44 | 35 | 3 | 22 | 475 | 13.6 |
| 2022-23 | ND | 19-19 | 691/36.3 | 89-194 | .459 | 28-66 | .424 | 25-29 | .862 | 20 | 74 | 94 | 4.9 | 38-1 | 40 | 19 | 6 | 14 | 231 | 12.2 |
| TOTA | ۱L | 145-83 | 4378/30.2 | 571-1275 | .448 | 212-535 | .396 | 218-264 | .826 | 139 | 484 | 623 | 4.3 | 203-1 | 205 | 133 | 24 | 76 | 1572 | 10.8 |



ROBBY CARMODY

| 6-3 // GRADUATE // GUARD | |
|--------------------------|--|
| MARS, PA | |
| MARS AREA | |
| | |

2022-23 UPDATE

Honors • 2020 ACC Academic Honor Roll

• Played the final minute of the Southern Indiana win on Nov. 16. Then saw action in the final 2 minutes of both the Jacksonville win on Dec. 27 and the UNC game on Jan. 7.

Carmody has battled back from numerous injuries over his Irish career. Below is a timeline:

2018-19

An MRI conducted on December 14, 2018, revealed a partial labrum tear in his left shoulder that required

2019-20

Underwent successful surgery on Monday, December 9, 2019, on his left ACL

2020-21

Had a set back in his recovery from ACL surgery, suffering a broken knee cap in his surgically repaired knee in September. Underwent surgery to repair the fracture on September 23, 2020. Did not compete during the 2020-21 season.

2021-22

Made his first appearance in a game in over two years, checking in for the final six seconds of the victory over Pittsburgh (3/5/22). Continuing to rehab from his knee injuries, he still wasn't cleared for full basketball participation.

| 11/9/19) |
|----------|
| |
| 1/9/19) |
| |
| 18) |
| |
| |
| |
| 19) |
| 1/9/19) |
| |
| 2/19) |
| , |

| <u>SEASON</u> | | CAREER |
|---------------|-----------------------|--------|
| 0 | Double-Figure Scoring | 0 |
| | | |

| Date | Opponent | GS MIN | FG-A | 3P-A | FT-A | RB | PF | Α | TO | ST | BL | PT |
|-------|-------------------|--------|------|------|------|-------|----|---|----|----|----|----|
| 11/10 | Radford | DNP | | | | | | | | | | |
| 11/13 | Youngstown St | DNP | | | | | | | | | | |
| 11/16 | Southern Indiana | 1 | 0-1 | 0-0 | 0-0 | 0-0-0 | 0 | 0 | 0 | 0 | 0 | 0 |
| 11/18 | Lipscomb | DNP | | | | | | | | | | |
| 11/22 | Bowling Green | DNP | | | | | | | | | | |
| 11/25 | vs St Bonaventure | DNP | | | | | | | | | | |
| 11/30 | Michigan St | DNP | | | | | | | | | | |
| 12/3 | Syracuse | DNP | | | | | | | | | | |
| 12/7 | Boston | DNP | | | | | | | | | | |
| 12/11 | Marquette | DNP | | | | | | | | | | |
| 12/18 | vs Georgia | DNP | | | | | | | | | | |
| 12/21 | @ Florida St | DNP | | | | | | | | | | |
| 12/27 | Jacksonville | 2 | 0-0 | 0-0 | 0-0 | 0-0-0 | 0 | 0 | 0 | 0 | 0 | 0 |
| 12/30 | Miami | DNP | | | | | | | | | | |
| 1/3 | @ BC | DNP | | | | | | | | | | |
| 1/7 | @ UNC | 2 | 0-0 | 0-0 | 0-0 | 0-0-0 | 0 | 0 | 0 | 1 | 0 | 0 |
| 1/10 | Georgia Tech | DNP | | | | | | | | | | |
| 1/14 | @ Syracuse | DNP | | | | | | | | | | |
| 1/17 | Florida St | DNP | | | | | | | | | | |
| 1/21 | BC | | | | | | | | | | | |
| 1/24 | @ NC St | | | | | | | | | | | |
| 1/28 | Louisville | | | | | | | | | | | |
| 2/4 | Wake Forest | | | | | | | | | | | |
| 2/8 | @ GT | | | | | | | | | | | |
| 2/11 | VT | | | | | | | | | | | |
| 2/14 | @ Duke | | | | | | | | | | | |
| 2/18 | @ Virginia | | | | | | | | | | | |
| 2/22 | UNC | | | | | | | | | | | |
| 2/25 | @ Wake Forest | | | | | | | | | | | |
| 3/1 | Pitt | | | | | | | | | | | |
| 3/4 | @ Clemson | | | | | | | | | | | |
| | <u> </u> | | | | | | | | | | | |
| | | | | | | | | | | | | |
| | | | | | | | | | | | | |
| | | | | | | | | | | | | |

CARMODY'S OVERALL CAREER STATISTICS

| SEASON | TEAM | GP-GS | MIN/AVG | FG-FGA | FG% | 3FG-3FGA | 3FG% | FT-FTA | FT% | OFF | DEF | тот | AVG | PF-FO | A | то | BLK | STL | PTS | AVG |
|---------|------|-------|---------|--------|------|----------|------|--------|------|-----|-----|-----|-----|-------|---|----|-----|-----|-----|-----|
| 2018-19 | ND | 9-2 | 89/9.9 | 11-34 | .324 | 1-11 | .091 | 10-13 | .769 | 9 | 6 | 15 | 1.7 | 11-0 | 2 | 11 | 1 | 4 | 33 | 3.7 |
| 2019-20 | ND | 7-0 | 96/13.8 | 13-26 | .500 | 0-6 | .000 | 12-17 | .706 | 2 | 9 | 11 | 1.6 | 14-0 | 4 | 6 | 1 | 6 | 38 | 5.4 |
| 2021-22 | ND | 1-0 | 0/0.1 | 0-0 | .000 | 0-0 | .000 | 0-0 | .000 | 0 | 0 | 0 | 0.0 | 0-0 | 0 | 0 | 0 | 0 | 0 | 0.0 |
| 2022-23 | ND | 2-0 | 3/1.5 | 0-1 | .000 | 0-0 | .000 | 0-0 | .000 | 0 | 0 | 0 | 0.0 | 0-0 | 0 | 0 | 0 | 0 | 0 | 0.0 |
| TOTA | \L | 19-2 | 189/9.9 | 24-61 | .393 | 1-17 | .059 | 22-30 | .733 | 11 | 15 | 26 | 1.4 | 25-0 | 6 | 17 | 2 | 10 | 71 | 3.7 |



MATT ZONA

25

6-9 // JUNIOR // FORWARD

BLAUVELT, NY

BERGEN CATHOLIC

2022-23 UPDATE

- Played 10 games, averaging 3.2 minutes off the bench.
- Saw his first minutes of the 2022-23 season against Youngstown St on Nov. 13. Recorded an assist in two minutes of action.
- Recorded his first block and rebound of the season in three minutes of action vs Southern Indiana (11/16).
- In the final 2 minutes of the Jacksonville win on Dec. 27, Zona got an O-board and putback for 2 points.
- Scored in 3 straight games from Dec. 27-Jan. 7, going 3-for-4.

2021-22

Played in eight games, averaging 2.3 minutes off the bench.

Scored a season-high three points against Western Michigan on Dec. 20.

Also tallied points against Duke on Jan. 31 and Pittsburgh on March 5.

Reeled in a season-high four rebounds vs Georgia Tech on Feb. 26.

2020-21

Focused effort in practice leading up to the game at Miami (1/24/21) earned him his first career start, pulling down two rebounds in the game's first four minutes.

Scored his first career field goal in the second half against No. 22/20 Ohio State (12/8/20), putting back an offensive rebound.

Made his Notre Dame debut at No. 13/12 Michigan State (11/28/20), hitting a free throw, blocking a shot and recording a steal in six minutes of action.

HIGH SCHOOL

The 64th-ranked center and 15th-ranked player in New Jersey by 247Sports // The 2019-20 North Jersey Basketball Player of the Year after leading Bergen Catholic to a 22-7 record, scoring 14.8 points per game with 11.4 rebounds and 2.5 blocks // Finished his career at Bergen Catholic by logging 1,237 points, second-most all-time in the boys basketball program // Named the New Jersey Scholar-Athlete of the Year in 2020 // Earned first-team all-Bergen County honors in 2018, 2019 and 2020 // Competed for NJ Shoreshots on the AAU circuit.

| SEASO | N BESTS | CAREE | R BESTS |
|-------|-----------------------------------|-------|--|
| Pts: | 2, 3x (last at UNC, 1/7/23) | Pts: | 3, 3x |
| Rebs: | 1, 4x (last vs FSU, 1/17/23) | Rebs: | 5 (at UNC, 1/2/21) |
| FGM: | 1, 3x (last at UNC, 1/7/23) | FGM: | 1, 5x (last at UNC, 1/7/23) |
| FGA: | 2 (at BC, 1/3/23) | FGA: | |
| 3FGM: | | 3FGM: | |
| 3FGA: | 1 (vs Marquette, 12/11/22) | 3FGA: | |
| FTM: | • • • | FTM: | 2 (vs Duke, 1/31/22) |
| FTA: | | FTA: | |
| Ast: | 1 (vs Youngstown St, 11/13/22) | Ast: | 1, 3x (last vs Youngstown St, 11/13/22) |
| Blk: | 1 (vs Southern Indiana, 11/16/22) | Blk: | 1, 6x (last vs Southern Indiana, 11/16/22) |

10 (at BC, 1/3/23)

| <u>SEASON</u> | | CAREER |
|---------------|------------------------|--------|
| 0 | Double-Figure Scoring | 0 |
| 0 | Double-Figure Rebounds | 0 |

18 (at UNC, 1/2/21)

| 11/10 Radford DNP 11/13 Youngstown St 2 0-0 0-0 0-0 0-0 0-0-0 0 1 0 0 0 1 11/16 Southern Indiana 3 0-0 0-0 0-0 0-0-1 0 0 1 0 1 0 1 11/18 Lipscomb DNP 11/22 Bowling Green DNP 11/25 vs St Bonaventure DNP 11/26 Syracuse DNP 12/17 Boston DNP 12/11 Marquette 2 0-1 0-1 0-0 0-0-0 0 0 0 0 0 0 0 0 1 12/18 vs Georgia 2 0-0 0-0 0-0 0-0-0 0 0 0 0 0 0 0 0 0 1 12/18 vs Georgia 2 1-1 0-0 0-0 0-0-0 0 0 0 0 0 0 0 0 1 12/18 gBC 10 1-2 0-0 0-0 1-0-1 0 0 0 0 0 0 0 0 1 12/18 gBC 10 1-2 0-0 0-0 0-0 0-0 1 0 1 0 1 0 0 0 0 1 1/17 @UNC 6 1-1 0-0 0-0 0-0 1 0 1 0 1 0 0 0 0 1 1/18 Syracuse DNP 1/17 Florida St DNP 1/17 Florida St 2 0-0 0-0 0-0 0-0 0-1-1 0 0 0 0 0 0 0 0 0 | ate | Opponent | GS | MIN | FG-A | 3P-A | FT-A | RB | PF | Α | TO | ST | BL | PT |
|--|------|-------------------|----|-----|------|------|------|-------|----|---|----|----|----|----|
| 11/16 Southern Indiana 3 0-0 0-0 0-0 0-1-1 0 0 1 0 1 | | | | | | | | | | | | | | |
| 11/18 Lipscomb DNP Bowling Green DNP | 1/13 | Youngstown St | | 2 | 0-0 | 0-0 | 0-0 | 0-0-0 | 0 | 1 | 0 | 0 | 0 | 0 |
| 11/22 Dowling Green DNP | 1/16 | Southern Indiana | | 3 | 0-0 | 0-0 | 0-0 | 0-1-1 | 0 | 0 | 1 | 0 | 1 | 0 |
| 11/25 | 1/18 | Lipscomb | | DNP | | | | | | | | | | |
| 11/30 Michigan St DNP Syracuse S | 1/22 | Bowling Green | | DNP | | | | | | | | | | |
| 12/3 Syracuse DNP | 1/25 | vs St Bonaventure | | DNP | | | | | | | | | | |
| 12/7 Noston DNP | 1/30 | Michigan St | | DNP | | | | | | | | | | |
| 12/11 Marquette | 2/3 | Syracuse | | DNP | | | | | | | | | | |
| 12/18 vs Georgia 2 0-0 0-0 0-0 0-0-0 0 0 0 | | | | | | | | | | | | | | |
| 12/21 | | | | 2 | | | | | 0 | | | | 0 | 0 |
| 12/27 Jacksonville 2 1-1 0-0 0-0 1-0-1 0 0 0 0 0 0 12/30 Miami DNP 1/3 @ BC 10 1-2 0-0 0-0 0-1-1 2 0 0 0 0 0 0 1/7 @ UNC 6 1-1 0-0 0-0 0-0-0 1 0 1 0 0 0 1/7 0 Georgia Tech 3 0-0 0-0 0-0 0-0-0 1 0 1 0 0 0 0 1/7 1/7 Florida St 2 0-0 0-0 0-0 0-1-1 0 0 0 0 0 0 0 0 0 | 2/18 | vs Georgia | | 2 | 0-0 | 0-0 | 0-0 | 0-0-0 | 0 | 0 | 0 | 0 | 0 | 0 |
| 12/30 Miami DNP 1/3 | 2/21 | @ Florida St | | DNP | | | | | | | | | | |
| 1/3 @ BC | | Jacksonville | | _ | 1-1 | 0-0 | 0-0 | 1-0-1 | 0 | 0 | 0 | 0 | 0 | 2 |
| 1/7 @ UNC 6 1-1 0-0 0-0 0-0-0 1 0 1 0 0 0 1/10 Georgia Tech 3 0-0 0-0 0-0 0-0 0-0 1 0 1 0 0 0 1/14 @ Syracuse DNP 1/17 Florida St 2 0-0 0-0 0-0 0-1-1 0 0 0 0 0 0 1/21 BC | 2/30 | Miami | | DNP | | | | | | | | | | |
| .7/10 Georgia Tech 3 0-0 0-0 0-0 0-0-0 1 0 1 0 0 1/14 @ Syracuse DNP 1/17 Florida St 2 0-0 0-0 0-0 0-1-1 0 0 0 0 0 1/21 BC 1/24 @ NC St 1/28 Louisville 2/4 Wake Forest 2/8 @ GT 2/11 VT 2/14 @ Duke 2/18 @ Urginia | /3 | @ BC | | 10 | 1-2 | 0-0 | 0-0 | 0-1-1 | 2 | 0 | 0 | 0 | 0 | 2 |
| 1/14 @ Syracuse DNP 1/17 Florida St 2 0-0 0-0 0-0 0-1-1 0 0 0 0 1/21 BC 1/24 @ NC St 1/28 Louisville 2/4 Wake Forest 2/8 @ GT 2/11 VT 2/14 @ Duke 2/18 @ Virginia | /7 | @ UNC | | 6 | 1-1 | 0-0 | 0-0 | 0-0-0 | 1 | 0 | 1 | 0 | 0 | 2 |
| 1/17 Florida St 2 0-0 0-0 0-0 0-1-1 0 0 0 0 0 1/21 BC 1/24 @ NC St 1/28 Louisville 2/4 Wake Forest 2/8 @ GT 2/11 VT 2/14 @ Duke 2/18 @ Virginia | /10 | Georgia Tech | | 3 | 0-0 | 0-0 | 0-0 | 0-0-0 | 1 | 0 | 1 | 0 | 0 | 0 |
| 1/21 BC 1/24 @ NC St 1/28 Louisville 2/4 Wake Forest 2/8 @ GT 2/11 VT 2/14 @ Duke 2/18 @ Virginia | /14 | @ Syracuse | | DNP | | | | | | | | | | |
| 1/24 @ NC St 1/28 Louisville 2/4 Wake Forest 2/8 @ GT 2/11 VT 2/14 @ Duke 2/18 @ Virginia | | | | 2 | 0-0 | 0-0 | 0-0 | 0-1-1 | 0 | 0 | 0 | 0 | 0 | 0 |
| 1/28 Couisville 2/4 Wake Forest 2/8 @ GT 2/11 VT 2/14 @ Duke 2/18 @ Virginia | /21 | BC | | | | | | | | | | | | |
| 2/4 Wake Forest 2/8 @ GT 2/11 VT 2/14 @ Duke 2/18 @ Virginia | | @ NC St | | | | | | | | | | | | |
| 2/8 @ GT 2/11 VT 2/14 @ Duke 2/18 @ Virginia | | | | | | | | | | | | | | |
| 2/11 VT 2/14 @ Duke 2/18 @ Virginia | | | | | | | | | | | | | | |
| 2/14 @ Duke 2/18 @ Virginia | | | | | | | | | | | | | | |
| 2/18 @ Virginia | | | | | | | | | | | | | | |
| | | - | | | | | | | | | | | | |
| 2/22 IINC | | @ Virginia | | | | | | | | | | | | |
| | | UNC | | | | | | | | | | | | |
| 2/25 @ Wake Forest | | @ Wake Forest | | | | | | | | | | | | |
| 3/1 Pitt | | | | | | | | | | | | | | |
| 3/4 @ Clemson | /4 | @ Clemson | | | | | | | | | | | | |
| | | | | | | | | | | | | | | |
| | | | | | | | | | | | | | | |
| | | | | | | | | | | | | | | |

ZONA'S OVERALL CAREER STATISTICS

| SEASON | TEAM | GP-GS | MIN/AVG | FG-FGA | FG% | 3FG-3FGA | 3FG% | FT-FTA | FT% | OFF | DEF | TOT | AVG | PF-FO | A | TO | BLK | STL | PTS AVG |
|---------------|-----------|-------|---------|--------|------|----------|------|--------|------|-----|-----|-----|-----|-------|---|----|-----|-----|---------|
| 2020-21 | ND | 15-1 | 75/5.0 | 5-20 | .250 | 0-3 | .000 | 3-6 | .500 | 11 | 11 | 22 | 1.5 | 11-0 | 4 | 0 | 3 | 2 | 13 0.9 |
| 2021-22 | ND | 8-0 | 19/2.3 | 1-2 | .500 | 0-0 | .000 | 4-5 | .800 | 1 | 6 | 7 | 0.9 | 2-0 | 0 | 1 | 3 | 1 | 6 0.8 |
| 2022-23 | ND | 10-0 | 32/3.2 | 3-5 | .600 | 0-1 | .000 | 0-0 | .000 | 1 | 3 | 4 | 0.4 | 4-0 | 1 | 3 | 1 | 0 | 6 0.6 |
| TOTA | AL | 33-1 | 126/3.8 | 9-27 | .333 | 0-4 | .000 | 7-11 | .636 | 13 | 20 | 33 | 1.0 | 17-0 | 5 | 4 | 7 | 3 | 25 0.8 |

| | | |] | LAST : | TIME N | IOTRE DA | ME | | | | | |
|--|--------------|------------------|---|----------------------|--------|----------------------------------|-------------------------------|-----------|------------------------------------|------------------|-------------------------------------|----------------------------------|
| NOTRE DAME RECORED A | | | | | | NOTRE DAME HAI | | | | | | |
| 1 Deleterin | Scor | | pponent | Date | Note | | | Oppone | | Date | Player | Stat |
| 1-Point win 20-Point win | 73-7 78-5 | | s Georgia Tech (OT) ittsburgh | 1/10/23 3/5/22 | | 5 double-figure so | orers | Southern | Indiana | 11/16/22 | Nate Laszewski | 18 |
| Consecutive 20-Point wins | 79-5 | | /ake Forest | 2/2/21 | | | | | | | Cormac Ryan JJ Starling | 13 10 |
| consecutive 20 Found Wills | 84-5 | | : Pittsburgh | 1/30/21 | | | | | | | Dane Goodwin | 14 |
| 30-Point win | 90-5 | | eorgia Tech | 2/26/22 | | | | | | | Trey Wertz | 20 |
| 30-Point ACC win | 90-5 | | eorgia Tech | 2/26/22 | | 6 double-figure sco | orers | Boston C | ollege (OT) | 2/16/22 | Dane Goodwin | 23 |
| 40-Point win 50-Point win | 92-4 107- | | eattle orth Carolina A&T | 11/16/16 12/4/16 | & | | | | | | Blake Wesley | 18 |
| 30-Point loss | 59- | | S. North Carolina | 3/10/21 | # | | | | | | Nate Laszewski Paul Atkinson Jr. | 16 13 |
| 15-Point rally | 93-8 | | : Duke | 2/9/21 | | | | | | | Prentiss Hubb | 13 |
| 20-Point rally | 71-6 | | s. Virginia Tech (2nd half) | 3/17/18 | # | | | | | | Cormac Ryan | 12 |
| last-second shot win | 89-8 | | Rutgers (Atkinson Jr. lay up, 1.4 | | \$ | 7 double-figure scor | rers & | North Car | rolina A&T | 12/4/16 | V.J. Beachem | 19 |
| last-10-second win overtime game | 79-7 73-7 | | s Radford (Ryan layup 9.5 sec) s Georgia Tech (OT) | 11/10/22 1/10/23 | | | | | | | Matt Ryan | 17 |
| multi-overtime game | 89-8 | | s. Rutgers (20T) | 3/16/22 | \$ | | | | | | Matt Farrell Steve Vasturia | 15 13 |
| overtime victory | 73-7 | | Georgia Tech (OT) | 1/10/23 | , | | | | | | T.J. Gibbs | 12 |
| 5-game win streak | | | 1/10/22 to present | | | | | | | | Rex Pflueger | 10 |
| 10-game win streak | - | | 1/26/14 through 1/5/15 | | | | | | | | Bonzie Colson | 10 |
| 15-game win streak 5-game loss streak | 18 g 7 | | 2/31/53 through 3/9/54 /16/19 through 3/12/19 | | | 4 players score 15 | points | Ohio Sta | te | 12/8/20 | Prentiss Hubb | 26 |
| win over a ranked team | 70-5 | | 20/20 Michigan St | 11/30/22 | | | | | | | Nate Laszewski Dane Goodwin | 17 16 |
| Ster a rannea team | , , , | " | | ,50122 | | | | | | | Cormac Ryan | 15 |
| NOTRE DAME SHOT | | | | | | 2 double-figure reb | oounders | Detroit N | Легсу | 12/6/20 | Nate Laszewski | 11 |
| | % | | A Opponent | Date | Note | | | | | | Dane Goodwin | 10 |
| 55% on FGs | | 31-56 | Bowling Green | 11/22/22 | | 2 players with 10 c | or more assists | Chicago ! | state | 11/26/12 | Eric Atkins | 11 10 |
| 55% on FGs, consecutive games | | 32-58 | at Duke | 2/9/21 2/6/21 | | 3 players with 5 or | more acciete | Fairleigh | Dickinson | 11/26/29 | Jerian Grant T.J. Gibbs | 10 5 |
| 60% on FGs | .593 | 32-64 33-55 | at Georgia Tech Youngstown State | 11/13/22 | | 5 players with 5 or | IIIOIC 0331313 | raincign | DICKITSUIT | 11/20/27 | Rex Pflueger | 5 |
| 65% on FGs | .660 | 35-53 | at Boston College | 2/21/15 | | | | | | | Prentiss Hubb | 5 |
| 65% on FGs, first half | .667 | 18-27 | Georgia Tech | 2/26/22 | | 2 players with dou | ble-doubles | at NC Sta | ate | 2/5/22 | Paul Atkinson Jr. | 15 pts, 10 reb |
| 55% on 3FGs (10+ att) | .583 | 14-24 | Pittsburgh | 3/5/22 | | 2 | late of earlies | Hall Date | | 11/1//21 | Dane Goodwin | 12 pts, 10 reb |
| 60% on 3FGs (10+ att) | | 10-16 15-21 | vs. Alabama at Florida State | 3/18/22 | \$ | 3 players with dou | Die-doubles | High Poir | TT . | 11/16/21 | Paul Atkinson Jr. Nate Laszewski | 19 pts, 11 reb 10 pts, 16 reb |
| 70% on 3FGs (10+ att) 90% on FTs (10+ att) | | 10-11 | vs. Alabama | 1/18/17 3/18/22 | \$ | | | | | | Dane Goodwin | 12 pts, 11 reb |
| 100% on FTs (10+ att) | | 14-14 | North Carolina A&T | 12/4/16 | 4 | 2 players with 5 or | more 3FGM | at Syracı | ıse | 1/30/21 | Prentiss Hubb | 5-7 |
| 100% on FTs | 1.000 | 7-7 | at Boston College | 12/3/21 | | | | | | | Cormac Ryan | 5-6 |
| NOTRE DAME | | | | | | 3 players with 3 or | more 3FGM | at Lousiv | rille | 1/22/22 | Blake Wesley | 3-4 |
| C | Pts | ND-0p | * | Date | Note | | | | | | Prentiss Hubb Dane Goodwin | 3-5 3-5 |
| Scored 100 points Scored 110 points | 110 110 | 110-71 110-71 | , | 12/10/19 12/10/19 | | | | | | | Trey Wertz | 3-3 |
| Scored 100 points on the road | 103 | 10-71 | , | 2/21/09 | | 2 30-point scorers | | Villanov | a | 2/28/11 | Ben Hansbrough | 30 |
| Scored 100 points at a neutral site | 100 | 100-77 | | 3/12/78 | \$ | | | | | | Tim Abromaitis | 30 |
| Scored 100 points and lost | 106 | | 9 vs. Houston | 3/20/71 | \$ | 2 20-point scorers | | Bowling | Green | 11/22/22 | Nate Laszewski JJ Starling | 22 23 |
| Allowed 100 points | 101 | 59-101 | | 3/10/21 | # | 3 20-point scorers | | at Syracı | ISP | 1/4/20 | John Mooney | 28 |
| Scored less than 50 points Allowed less than 40 points | 40 39 | 40-50 82-39 | at Virginia (OT) Binghamton | 2/11/20 11/14/14 | | 3 20 point scorers | | ut syluci | | 17 17 20 | Prentiss Hubb | 22 |
| Allowed less than 50 points | 43 | 59-43 | Jacksonville | 12/27/22 | | | | | | | T.J. Gibbs | 21 |
| | Stat | Md-Att | | Date | Note | A player ejected | | | , | 12/3/17 | Bonzie Colson | Flagrant 2 elbow |
| Made 40 FGs | 41 | 41-59 | Detroit Mercy | 12/10/19 | | A coach ejected | | St. Franc | is Brooklyn | 12/3/17 | Mike Brey | |
| Made 10 or more 3FGs | | 15-37 | at Syarcuse | 1/14/23 | | | | | | | | |
| Made 15 or more 3FGs Made 15 or more 3FGs in consecutive | | 15-37 | at Syracuse | 1/14/23 | | AN OPPOSING PI | LAYER HAD | | | | | |
| games | | 20-39 | Detroit Mercy | 12/10/19 | | | Stat | | Player | Oppone | ent | Date |
| Made 10 3FGs in a half | .556 | 15-39 10-18 | UCLA Miami (FL) First Half | 12/14/19 2/23/20 | | 25+ points | 27 | | Adrian Nelson | Youngs | town St | 11/13/22 |
| Made 20 3FGs | | 20-39 | Detroit Mercy | 12/10/19 | & | 30+ points | 30 | | Olivier Sarr | at Wake | | 2/29/20 |
| Made 30 free throws | | 6 36-38 | UIC | 11/6/18 | | 35+ points 40+ points | 46 46 | | Jerome Robinson Jerome Robinson | Boston Boston | , | 2/6/18 2/6/18 |
| Had 15 or more assists in 1st half | 15 | | at Syracuse | 2/20/21 | | 45+ points | 46 | | Jerome Robinsoin | Boston | - | 2/6/18 |
| Had 15 or more assists in 2nd half | 16 | | Detroit Mercy | 12/10/19 | | 50+ points | 52 | | Marshon Brooks | Provide | | 2/23/11 |
| Had 20 or more assists Had 25 or more assists | 21 26 | | at Syracuse at Syracuse | 1/14/23 1/4/20 | | 16 rebounds | 16 | | Matthew Cleveland | | | 1/17/23 |
| Had 30 or more assists | 33 | | Detroit Mercy | 12/10/19 | & | 20 rebounds | 22 11 nainta 1 | 4 wala | DeJuan Blair | Pittsbur | gh | 1/31/09 |
| Had 15 offensive rebounds | 19 | | High Point | 11/16/21 | | 2 players w/ | 11 points, 14 | | Yann Faarell | St. Bona | aventure | 11/25/22 |
| Had 20 offensive rebounds | 22 | | Marshall | 11/15/19 | | double-double a triple-double | 14 points, 1 18 pts, 10 re | | Chad Venning Marcus Williams | Connec | ticut | 2/21/06 |
| Had 25 offensive rebounds | 26 | | Louisville (2 OT) | 1/16/18 | & | 20 pts, 10 reb | 21 pts, 13 re | | Armando Bacot | North C | | 1/7/23 |
| Had 45 total rebounds Had 50 total rebounds | 54 54 | | High Point High Point | 11/16/21 11/16/21 | | 20 pts, 20 reb | 23 pts, 22 re | | DeJuan Blair | Pittsbur | - | 1/31/09 |
| Doubled opponent rebound total | 34/15 | -) | Bellarmine | 12/23/20 | | 10 assists | 10 | | Markell Johnson | at NC St | | 2/3/18 |
| Allowed zero offensive rebounds | 0 | | Bellarmine | 12/23/20 | & | 10 blocks 10 steals | 10 11 | | Hasheem Thabeet Mark Macon | Connec Temple | | 1/5/08 1/29/89 |
| | | | Florida State | 1/17/23 | | IO SIEdis | 11 | | IAIGLY IAIGCOLL | iempie | | 1/27/07 |
| Committed 5 turnovers or less | 4 | | | | | | | | | | | |
| Committed 5 turnovers or less Committed 25 turnovers | 26 | | at Villanova | 2/8/00 | | | | | | | | |
| Committed 5 turnovers or less Committed 25 turnovers Forced 15 turnovers | 26 17 | | at Villanova Jacksonville | 12/27/22 | | | | | | | | |
| Committed 5 turnovers or less Committed 25 turnovers | 26 | | at Villanova | | | | | | | | | |

LAST TIME A PLAYER ...

| AN IRISH PLAYER HA | AD | | | |
|--|--------------------------------|---------------------------------------|---|--------------------|
| | Stat | Player | Opponent | Date |
| 20 or more pts in a half | 20 (1st) | Cormac Ryan | #20 Michigan St | 11/30/22 |
| 20 or more pts in 1st half | 20 | Cormac Ryan | #20 Michigan St | 11/30/22 |
| 20 or more pts in 2nd half | 23 | Prentiss Hubb | at Boston College | 2/27/21 |
| 25-29 points | 28 | Nate Laszewski | Radford | 11/10/22 |
| 30-39 points | 37 | Matt Farrell | at Boston College | 2/17/18 |
| 40-49 points | 40 | Luke Harangody | at Louisville | 2/28/08 |
| 50+ points | 52 | Austin Carr | vs. TCU | 3/13/71 |
| 15-19 rebounds | 17 | Paul Atkinson Jr. | Syracuse | 2/23/22 |
| 20+ rebounds | 20 | John Mooney | Clemson | 3/6/19 |
| a double-double off the bench | 16 pts, 10 reb | Nate Laszewski | at Miami | 1/24/21 |
| consecutive double-doubles | 28 pts, 12 reb | Nate Laszewski | Radford | 11/10/22 |
| | 14 pts, 10 reb | | Youngstown St | 11/13/22 |
| | 18 pts, 10 reb | | Southern Indiana | 11/16/22 |
| guard double-double | e 19 pts, 12 reb | Dane Goodwin | Georgia Tech | 1/10/23 |
| 12 consecutive double-doubles | 12 | John Mooney | FDU, MD, BC, Det Mercy, UCLA, Indiana, AA&M, Syracuse, NC State, Lville, at GT, Syracuse | 11/26/19 - 1/22/20 |
| a triple-double | 24 pts, 11 ast, 11 stls | Chris Thomas & | New Hampshire | 11/16/01 |
| 20 pts, 10 reb | 28 pts, 12 reb | Nate Laszewski | Radford | 11/10/22 |
| 25 pts, 15 reb | 28 pts, 16 reb | John Mooney | Marshall | 11/15/19 |
| 20 pts, 20 reb | 25 pts, 20 reb | Troy Murphy | at Seton Hall | 1/8/01 |
| 20 pts, 10 ast | 22 pts, 10 ast | Matt Farrell | vs. Purdue | 12/17/16 |
| 10+ assists | 10 | Prentiss Hubb | Syracuse | 2/23/22 |
| 5-9 blocks | 5 | Juwan Durham | Alabama A&M | 12/29/19 |
| 10+ blocks | 11 | Jordan Cornette | Belmont | 11/17/02 |
| 5-9 steals | 6 | Rex Pflueger | Toledo (OT) | 11/21/19 |
| 10+ steals | 11 | Chris Thomas | New Hampshire | 11/16/01 |
| 10+ offensive rebounds | 11 | Martinas Geben # | Louisville (20T) | 1/13/16 |
| 6 3FGs | 6-7 | Cormac Ryan | #20 Michigan St | 11/30/22 |
| 7 3FGs | 7-9 | Cormac Ryan | vs. Alabama | 3/18/22 |
| 8 3FGs | 8-15 | Colin Falls | vs. Syracuse | 3/8/07 |
| 9 3FGs | 9-13 | Tim Abromaitis | Villanova | 2/28/11 |
| 10 3FGs | 10-12 | Matt Farrell | at Boston College | 2/17/18 |
| 5 consecutive 3FGs without a miss 9 consecutive 3FGs | 6 (went 6-6) | Cormac Ryan | #20 Michigan St | 11/30/22 |
| without a miss | 9-9 | Matt Farrell | at Boston College | 2/17/18 |
| 2 consecutive 20-pt games | 20 | Nate Laszewski | vs Georgia | 12/18/22 |
| 2 consequitive 20 mt | 20 | | Marquette | 12/11/22 |
| 3 consecutive 20-pt games | 27 | Bonzie Colson | Wake Forest | 2/7/17 |
| | 33 | | Florida State | 2/11/17 |
| 4 20 | 20 | | at Boston College | 2/14/17 |
| 4 consecutive 20-pt games | 32 | Ben Hansbrough (5) | | 2/23/11 |
| | 21 | | Seton Hall | 2/26/11 |
| | 30 | | Villanova | 2/28/11 |
| | 21 | | Connecticut | 3/5/11 |
| faulad aut | 23 | Dama Camarili -III | Cincinnati | 3/10/11 |
| fouled out # school record; @ Pu | 5 urcell Pavilion record; & | Dom Campbell only triple-double in | at North Carolina school history | 1/7/23 |

NOTRE DAME HIGHS

| POINTS | 88 | | Youngstown St. (11/13/202) |
|-----------------------|------|---------|-----------------------------|
| | 82 | | Bowling Green (11/22/2022 |
| | 82 | | Southern Ind. (11/16/2022) |
| | 81 | | Boston U. (12/07/2022) |
| | 79 | | Radford (11/10/2022) |
| FIELD GOALS MADE | 33 | | Youngstown St. (11/13/2022 |
| | 31 | | Bowling Green (11/22/2022 |
| FIELD GOAL ATTEMPTS | 67 | | Florida St. (01/17/2023) |
| | 62 | | Jacksonville (12/27/2022) |
| FIELD GOAL PERCENTAGE | .600 | (33-55) | Youngstown St. (11/13/2022 |
| | .554 | (31-56) | Bowling Green (11/22/2022 |
| 3 PT FG MADE | 15 | | at Syracuse (01/14/2023) |
| | 12 | | Lipscomb (11/18/2022) |
| 3 PT FG ATTEMPTS | 38 | | at Syracuse (01/14/2023) |
| | 33 | | Syracuse (12/03/2022) |
| 3 PT FG PERCENTAGE | .533 | (8-15) | Youngstown St. (11/13/202) |
| | .529 | (9-17) | Boston U. (12/07/2022) |
| FREE THROWS MADE | 23 | | Southern Ind. (11/16/2022) |
| | 21 | | Radford (11/10/2022) |
| FREE THROW ATTEMPTS | 28 | | Southern Ind. (11/16/2022) |
| | 25 | | Radford (11/10/2022) |
| FREE THROW PERCENTAGE | .933 | (14-15) | Youngstown St. (11/13/202) |
| | .857 | (6-7) | Miami (FL) (12/30/2022) |
| REBOUNDS | 37 | | Syracuse (12/03/2022) |
| | 35 | | Southern Ind. (11/16/2022) |
| ASSISTS | 21 | | at Syracuse (01/14/2023) |
| | 16 | | Bowling Green (11/22/2022 |
| STEALS | 8 | | Boston U. (12/07/2022) |
| | 7 | | Florida St. (01/17/2023) |
| | 7 | | Georgia Tech (01/10/2023) |
| | 7 | | Jacksonville (12/27/2022) |
| | 7 | | vs Georgia (N) (12/18/2022 |
| | 7 | | Bowling Green (11/22/2022 |
| BLOCKED SHOTS | 6 | | Georgia Tech (01/10/2023) |
| | 6 | | Boston U. (12/07/2022) |
| TURNOVERS | 17 | | Miami (FL) (12/30/2022) |
| | 15 | | vs Georgia (N) (12/18/2022 |
| FOULS | 19 | | at Syracuse (01/14/2023) |
| | 18 | | Florida St. (01/17/2023) |
| | 18 | | vs Georgia (N) (12/18/2022) |

OPPONENT HIGHS

| POINTS | 84 | | Florida St. (01/17/2023) |
|-----------------------|-------|---------|-------------------------------|
| | 81 | | at North Carolina (01/07/2023 |
| | 81 | | Youngstown St. (11/13/2022) |
| | 79 | | Marquette (12/11/2022) |
| | 78 | | at Syracuse (01/14/2023) |
| FIELD GOALS MADE | 33 | | Youngstown St. (11/13/2022) |
| | 32 | | Marquette (12/11/2022) |
| FIELD GOAL ATTEMPTS | 67 | | Marquette (12/11/2022) |
| | 66 | | Georgia Tech (01/10/2023) |
| FIELD GOAL PERCENTAGE | .547 | (29-53) | Lipscomb (11/18/2022) |
| | .519 | (28-54) | at Boston College (01/03/2023 |
| 3 PT FG MADE | 12 | | Boston U. (12/07/2022) |
| | 10 | | vs St. Bonaventure (N) (11/25 |
| 3 PT FG ATTEMPTS | 29 | | Boston U. (12/07/2022) |
| | 27 | | Georgia Tech (01/10/2023) |
| 3 PT FG PERCENTAGE | .462 | (6-13) | Lipscomb (11/18/2022) |
| | .421 | (8-19) | at Syracuse (01/14/2023) |
| | .421 | (8-19) | at North Carolina (01/07/2023 |
| FREE THROWS MADE | 23 | | Florida St. (01/17/2023) |
| | 19 | | vs Georgia (N) (12/18/2022) |
| FREE THROW ATTEMPTS | 29 | | Florida St. (01/17/2023) |
| | 22 | | vs Georgia (N) (12/18/2022) |
| FREE THROW PERCENTAGE | 1.000 | (6-6) | Michigan St. (11/30/2022) |
| | 1.000 | (1-1) | Lipscomb (11/18/2022) |
| REBOUNDS | 45 | | at North Carolina (01/07/2023 |
| | 42 | | Florida St. (01/17/2023) |
| | 42 | | Georgia Tech (01/10/2023) |
| ASSISTS | 20 | | at Syracuse (01/14/2023) |
| | 19 | | at North Carolina (01/07/2023 |
| STEALS | 11 | | Miami (FL) (12/30/2022) |
| | 8 | | vs Georgia (N) (12/18/2022) |
| BLOCKED SHOTS | 6 | | Florida St. (01/17/2023) |
| | 6 | | at Syracuse (01/14/2023) |
| | 6 | | at North Carolina (01/07/2023 |
| TURNOVERS | 17 | | Jacksonville (12/27/2022) |
| | 14 | | Georgia Tech (01/10/2023) |
| | 14 | | vs Georgia (N) (12/18/2022) |
| FOULS | 21 | | Southern Ind. (11/16/2022) |
| | 21 | | Radford (11/10/2022) |

NOTRE DAME LOWS

| POINTS | 51 | | vs St. Bonaventure (N) (11/25/2022) |
|-----------------------|------|---------|-------------------------------------|
| roin13 | 59 | | Jacksonville (12/27/2022) |
| | 61 | | Syracuse (12/03/2022) |
| | 62 | | vs Georgia (N) (12/18/2022) |
| | 63 | | at Boston College (01/03/2023) |
| FIELD GOALS MADE | 19 | | vs St. Bonaventure (N) (11/25/2022) |
| FIELD GOALS MADE | 23 | | vs Georgia (N) (12/18/2022) |
| | 23 | | Marquette (12/11/2022) |
| | 23 | | Syracuse (12/03/2022) |
| FIELD GOAL ATTEMPTS | 48 | | Radford (11/10/2022) |
| FIELD GOAL ATTEMPTS | 53 | | Boston U. (12/07/2022) |
| | 53 | | Southern Ind. (11/16/2022) |
| FIELD GOAL PERCENTAGE | .345 | (19-55) | vs St. Bonaventure (N) (11/25/2022) |
| FIELD GOAL PERCENTAGE | | | |
| | .383 | (23-60) | Syracuse (12/03/2022) |
| 3 PT FG MADE | 2 | | vs St. Bonaventure (N) (11/25/2022) |
| | 7 | | at North Carolina (01/07/2023) |
| | 7 | | Jacksonville (12/27/2022) |
| | 7 | | Bowling Green (11/22/2022) |
| B PT FG ATTEMPTS | 15 | | Youngstown St. (11/13/2022) |
| | 17 | | Boston U. (12/07/2022) |
| | 17 | | vs St. Bonaventure (N) (11/25/2022) |
| B PT FG PERCENTAGE | .118 | (2-17) | vs St. Bonaventure (N) (11/25/2022) |
| | .259 | (7-27) | Jacksonville (12/27/2022) |
| FREE THROWS MADE | 2 | | Jacksonville (12/27/2022) |
| | 4 | | at Syracuse (01/14/2023) |
| | 4 | | Syracuse (12/03/2022) |
| | 4 | | Lipscomb (11/18/2022) |
| FREE THROW ATTEMPTS | 4 | | Jacksonville (12/27/2022) |
| | 5 | | at Syracuse (01/14/2023) |
| | 5 | | Syracuse (12/03/2022) |
| | 5 | | Lipscomb (11/18/2022) |
| FREE THROW PERCENTAGE | .500 | (7-14) | at North Carolina (01/07/2023) |
| | .500 | (5-10) | at Boston College (01/03/2023) |
| | .500 | (2-4) | Jacksonville (12/27/2022) |
| REBOUNDS | 24 | | Lipscomb (11/18/2022) |
| | 25 | | vs Georgia (N) (12/18/2022) |
| ASSISTS | 6 | | vs St. Bonaventure (N) (11/25/2022) |
| | 10 | | Florida St. (01/17/2023) |
| | 10 | | at Boston College (01/03/2023) |
| STEALS | 1 | | Marguette (12/11/2022) |
| | 2 | | Miami (FL) (12/30/2022) |
| | 2 | | at Florida St. (12/21/2022) |
| | 2 | | Michigan St. (11/30/2022) |
| BLOCKED SHOTS | 0 | | Florida St. (01/17/2023) |
| | 1 | | at North Carolina (01/07/2023) |
| | 1 | | at Boston College (01/03/2023) |
| | 1 | | Radford (11/10/2022) |
| TURNOVERS | 4 | | Florida St. (01/17/2023) |
| | 5 | | at Syracuse (01/14/2023) |
| | 5 | | at Boston College (01/03/2023) |
| | 5 | | Bowling Green (11/22/2022) |
| FOULS | 6 | | Syracuse (12/03/2022) |
| | | | J. 46456 (12/05/2022) |

OPPONENT LOWS

| POINTS | 43 | | Jacksonville (12/27/2022) |
|-----------------------|------|---------|-------------------------------------|
| | 52 | | Michigan St. (11/30/2022) |
| | 62 | | Syracuse (12/03/2022) |
| | 63 | | vs St. Bonaventure (N) (11/25/2022) |
| | 65 | | Lipscomb (11/18/2022) |
| FIELD GOALS MADE | 17 | | Jacksonville (12/27/2022) |
| | 21 | | Michigan St. (11/30/2022) |
| FIELD GOAL ATTEMPTS | 49 | | Jacksonville (12/27/2022) |
| | 53 | | Florida St. (01/17/2023) |
| | 53 | | Lipscomb (11/18/2022) |
| FIELD GOAL PERCENTAGE | .347 | (17-49) | Jacksonville (12/27/2022) |
| | .389 | (21-54) | Michigan St. (11/30/2022) |
| 3 PT FG MADE | 2 | | at Boston College (01/03/2023) |
| | 3 | | Syracuse (12/03/2022) |
| 3 PT FG ATTEMPTS | 12 | | at Boston College (01/03/2023) |
| | 12 | | Michigan St. (11/30/2022) |
| 3 PT FG PERCENTAGE | .167 | (3-18) | Syracuse (12/03/2022) |
| | .167 | (2-12) | at Boston College (01/03/2023) |
| FREE THROWS MADE | 1 | | Lipscomb (11/18/2022) |
| | 3 | | Syracuse (12/03/2022) |
| FREE THROW ATTEMPTS | 1 | | Lipscomb (11/18/2022) |
| | 4 | | Syracuse (12/03/2022) |
| FREE THROW PERCENTAGE | .579 | (11-19) | at North Carolina (01/07/2023) |
| | .632 | (12-19) | at Boston College (01/03/2023) |
| REBOUNDS | 24 | | Youngstown St. (11/13/2022) |
| | 29 | | at Florida St. (12/21/2022) |
| | 29 | | Michigan St. (11/30/2022) |
| | 29 | | Radford (11/10/2022) |
| ASSISTS | 6 | | Jacksonville (12/27/2022) |
| | 8 | | Michigan St. (11/30/2022) |
| | 8 | | Bowling Green (11/22/2022) |
| STEALS | 0 | | Florida St. (01/17/2023) |
| | 1 | | at Syracuse (01/14/2023) |
| | 1 | | at Boston College (01/03/2023) |
| BLOCKED SHOTS | 0 | | Syracuse (12/03/2022) |
| | 0 | | Southern Ind. (11/16/2022) |
| TURNOVERS | 3 | | Marquette (12/11/2022) |
| | 4 | | Syracuse (12/03/2022) |
| FOULS | 9 | | at Florida St. (12/21/2022) |
| | 9 | | Syracuse (12/03/2022) |

NOTRE DAME INDIVIDUAL HIGHS

| Notre Dame - Individual Game Highs POINTS | 28 | | Note 1 |
|---|-------|-------|---|
| POINTS | | | Nate Laszewski vs Radford (11/10/2022) |
| | 24 | | Dane Goodwin vs Lipscomb (11/18/2022) |
| | 23 | | Cormac Ryan vs Michigan St. (11/30/2022) |
| | 23 | | JJ Starling vs Bowling Green (11/22/2022) |
| | 22 | | Nate Laszewski vs Bowling Green (11/22/2022) |
| FIELD GOALS MADE | 10 | | JJ Starling vs Bowling Green (11/22/2022) |
| | 9 | | Dane Goodwin vs Lipscomb (11/18/2022) |
| | 9 | | Dane Goodwin vs Youngstown St. (11/13/2022) |
| FIELD GOAL ATTEMPTS | 17 | | Marcus Hammond vs Florida St. (01/17/2023) |
| | 15 | | Nate Laszewski vs Marquette (12/11/2022) |
| FIELD GOAL PERCENTAGE (min 5 made) | .909 | | JJ Starling vs Bowling Green (11/22/2022) |
| | .857 | (6-7) | Cormac Ryan vs Boston U. (12/07/2022) |
| 3 PT FG MADE | 6 | | Cormac Ryan vs Michigan St. (11/30/2022) |
| | 6 | | Dane Goodwin vs Lipscomb (11/18/2022) |
| 3 PT FG ATTEMPTS | 12 | | Marcus Hammond vs Florida St. (01/17/2023) |
| | 9 | | Dane Goodwin at Syracuse (01/14/2023) |
| | 9 | | Trey Wertz vs Syracuse (12/03/2022) |
| | 9 | | Trey Wertz vs Southern Ind. (11/16/2022) |
| 3 PT FG PERCENTAGE (min 2 made) | 1.000 | (4-4) | Cormac Ryan vs Boston U. (12/07/2022) |
| | .857 | (6-7) | Cormac Ryan vs Michigan St. (11/30/2022) |
| FREE THROWS MADE | 12 | | Nate Laszewski vs Radford (11/10/2022) |
| | 7 | | Cormac Ryan vs Southern Ind. (11/16/2022) |
| FREE THROW ATTEMPTS | 15 | | Nate Laszewski vs Radford (11/10/2022) |
| | 8 | | Cormac Ryan vs Southern Ind. (11/16/2022) |
| FREE THROW PERCENTAGE (min 3 made) | 1.000 | (6-6) | JJ Starling vs Boston U. (12/07/2022) |
| | 1.000 | (6-6) | Nate Laszewski vs Bowling Green (11/22/2022) |
| | 1.000 | (6-6) | Cormac Ryan vs Youngstown St. (11/13/2022) |
| | 1.000 | (6-6) | Dane Goodwin vs Radford (11/10/2022) |
| | 1.000 | (4-4) | Trey Wertz vs Florida St. (01/17/2023) |
| | 1.000 | (4-4) | JJ Starling at Florida St. (12/21/2022) |
| | 1.000 | (4-4) | Nate Laszewski vs Lipscomb (11/18/2022) |
| | 1.000 | (3-3) | Nate Laszewski vs Youngstown St. (11/13/2022) |
| REBOUNDS | 13 | | Ven-Allen Lubin vs St. Bonaventure (N) (11/25/2022) |
| | 12 | | Dane Goodwin vs Georgia Tech (01/10/2023) |
| | 12 | | Nate Laszewski vs Radford (11/10/2022) |
| ASSISTS | 7 | | Trey Wertz vs Michigan St. (11/30/2022) |
| | 6 | | Dane Goodwin at Syracuse (01/14/2023) |
| | 6 | | Trey Wertz vs St. Bonaventure (N) (11/25/2022) |
| | 6 | | Trey Wertz vs Bowling Green (11/22/2022) |
| STEALS | 4 | | Cormac Ryan vs Boston U. (12/07/2022) |
| | 3 | | Trey Wertz vs Georgia (N) (12/18/2022) |
| | 3 | | JJ Starling vs Bowling Green (11/22/2022) |
| | 3 | | Cormac Ryan vs Lipscomb (11/18/2022) |

| Notre Dame | - Individual | Game Highs | |
|-------------------|--------------|-------------------|--|
|-------------------|--------------|-------------------|--|

| BLOCKED SHOTS | 3 | Ven-Allen Lubin vs Boston U. (12/07/2022) |
|---------------|---|--|
| | 2 | Cormac Ryan at Syracuse (01/14/2023) |
| | 2 | Cormac Ryan vs Georgia Tech (01/10/2023) |
| | 2 | Ven-Allen Lubin vs Miami (FL) (12/30/2022) |
| | 2 | Nate Laszewski at Florida St. (12/21/2022) |
| | 2 | Ven-Allen Lubin vs Georgia (N) (12/18/2022) |
| | 2 | JJ Starling vs Marquette (12/11/2022) |
| | 2 | Dane Goodwin vs Boston U. (12/07/2022) |
| | 2 | JJ Starling vs Michigan St. (11/30/2022) |
| | 2 | Dane Goodwin vs Bowling Green (11/22/2022) |
| | 2 | Nate Laszewski vs Lipscomb (11/18/2022) |
| | 2 | Nate Laszewski vs Southern Ind. (11/16/2022) |
| | 2 | Ven-Allen Lubin vs Youngstown St. (11/13/2022) |
| TURNOVERS | 5 | Trey Wertz vs Miami (FL) (12/30/2022) |
| | 4 | JJ Starling vs Georgia Tech (01/10/2023) |
| | 4 | Dane Goodwin vs Miami (FL) (12/30/2022) |
| | 4 | JJ Starling vs Georgia (N) (12/18/2022) |
| | 4 | Trey Wertz vs Syracuse (12/03/2022) |
| FOULS | 5 | Dom Campbell at North Carolina (01/07/2023) |
| | 5 | Dane Goodwin vs Georgia (N) (12/18/2022) |

OPPONENT INDIVIDUAL HIGHS

| Opponent - Individual Game Highs | | | Add Notice Version Ct (Annapage) |
|------------------------------------|----------|-------|--|
| POINTS | 27 | | Adrian Nelson vs Youngstown St. (11/13/2022) |
| | 25 | | Kam Jones vs Marquette (12/11/2022) |
| | 22 | | Jesse Edwards vs Syracuse (12/03/2022) |
| | 21 | | Armando Bacot at North Carolina (01/07/2023) |
| | 21 | | Nijel Pack vs Miami (FL) (12/30/2022) |
| | 21 | | Trevor Lakes vs Southern Ind. (11/16/2022) |
| FIELD GOALS MADE | 12 | | Adrian Nelson vs Youngstown St. (11/13/2022) |
| | 10 | | Kam Jones vs Marquette (12/11/2022) |
| | 10 | | Jesse Edwards vs Syracuse (12/03/2022) |
| FIELD GOAL ATTEMPTS | 20 | | Kam Jones vs Marquette (12/11/2022) |
| | 18 | | Joseph Girard III vs Syracuse (12/03/2022) |
| | 1.000 | (9-9) | Adrian Nelson vs Youngstown St. (11/13/2022) |
| FIELD GOAL PERCENTAGE (min 5 made) | | | Braelen Bridges vs Georgia (N) (12/18/2022) |
| | 1.000 | (6-6) | Matthew-Alexander Moncrieffe vs Georgia (N) (12/18/2022 |
| 3 PT FG MADE | 5 | | Chris Bell at Syracuse (01/14/2023) |
| | 5 | | Nijel Pack vs Miami (FL) (12/30/2022) |
| | 5 | | Ethan Brittain-Watts vs Boston U. (12/07/2022) |
| 2 DT EC ATTEMPTS | 5 | | Trevor Lakes vs Southern Ind. (11/16/2022) |
| 3 PT FG ATTEMPTS | 12 10 | | Kam Jones vs Marquette (12/11/2022) |
| | 10 | | Ethan Brittain-Watts vs Boston U. (12/07/2022) |
| | | (0.0) | Joseph Girard III vs Syracuse (12/03/2022) |
| 3 PT FG PERCENTAGE (min 2 made) | 1.000 | (2-2) | Anthony Morales vs Boston U. (12/07/2022) |
| FREE THROWS MADE | .750 | (3-4) | Matthew Cleveland at Florida St. (12/21/2022) |
| FREE THROWS MADE | | | Jalen Warley vs Florida St. (01/17/2023) |
| FREE THROW ATTEMPTS | 10 | | Judah Mintz at Syracuse (01/14/2023) |
| FREE THROW ATTEMPTS | 10 | | Jalen Warley vs Florida St. (01/17/2023) |
| ERECTUROW REDCENTAGE (i- 2i-) | 1.000 | (7-7) | Judah Mintz at Syracuse (01/14/2023) |
| FREE THROW PERCENTAGE (min 3 made) | 1.000 | (6-6) | Isaiah Wong vs Miami (FL) (12/30/2022) |
| | 1.000 | (6-6) | Olivier-Maxence Prosper vs Marquette (12/11/2022) Gary Solomon vs Southern Ind. (11/16/2022) |
| | 1.000 | (5-5) | Caleb Mills vs Florida St. (01/17/2023) |
| | 1.000 | (5-5) | Jabri Abdur-Rahim vs Georgia (N) (12/18/2022) |
| | 1.000 | (4-4) | Darin Green Jr. vs Florida St. (01/17/2023) |
| | 1.000 | (4-4) | Gyasi Powell vs Jacksonville (12/27/2022) |
| | 1.000 | (4-4) | Caleb Mills at Florida St. (12/21/2022) |
| | 1.000 | (4-4) | Justin Hill vs Georgia (N) (12/18/2022) |
| | 1.000 | (4-4) | A.J. Hoggard vs Michigan St. (11/30/2022) |
| | 1.000 | (4-4) | Kyrell Luc vs St. Bonaventure (N) (11/25/2022) |
| | 1.000 | (4-4) | Samari Curtis vs Bowling Green (11/22/2022) |
| | 1.000 | (3-3) | Caleb Love at North Carolina (01/07/2023) |
| | 1.000 | (3-3) | Rashaun Agee vs Bowling Green (11/22/2022) |
| REBOUNDS | 18 | (0.0) | Oso Ighodaro vs Marquette (12/11/2022) |
| | 16 | | Matthew Cleveland vs Florida St. (01/17/2023) |
| | 16 | | Jesse Edwards vs Syracuse (12/03/2022) |
| ASSISTS | 9 | | Judah Mintz at Syracuse (01/14/2023) |
| A551515 | 8 | | DeMarr Langford Jr. at Boston College (01/03/2023) |
| STEALS | 3 | | Miles Kelly vs Georgia Tech (01/10/2023) |
| | 3 | | RJ Davis at North Carolina (01/07/2023) |
| | 3 | | Nijel Pack vs Miami (FL) (12/30/2022) |
| | 3 | | Kevion Nolan vs Jacksonville (12/27/2022) |
| | 3 | | Terry Roberts vs Georgia (N) (12/18/2022) |
| | 3 | | Judah Mintz vs Syracuse (12/03/2022) |
| | 3 | | Isaiah Swope vs Southern Ind. (11/16/2022) |
| BLOCKED SHOTS | 4 | | lesse Edwards at Syracuse (01/14/2023) |
| | 7 | | Ja'von Franklin vs Georgia Tech (01/10/2023) |

_ I IVECTATE

| Opponent - Individual Game Hig | jhs | |
|--------------------------------|-----|---|
| TURNOVERS | 5 | Samari Curtis vs Bowling Green (11/22/2022) |
| | 4 | Deivon Smith vs Georgia Tech (01/10/2023) |
| | 4 | Miles Kelly vs Georgia Tech (01/10/2023) |
| | 4 | Braelen Bridges vs Georgia (N) (12/18/2022) |
| | 4 | Nevin Zink vs Boston U. (12/07/2022) |
| FOULS | 5 | Barry Evans vs St. Bonaventure (N) (11/25/2022) |
| | 5 | Gary Solomon vs Southern Ind. (11/16/2022) |
| | 5 | Onyebuchi Ezeakudo vs Radford (11/10/2022) |

FT%
d FG%
3PT%
FT%
u FG%
3PT%
FT%

NC44

GAME

Nov. 13, 2022

2

Purcell Pavilion (South Bend, IN)

Youngstown St. at Notre Dame

Officials: Ted Valentine, Lee Cassell, Lamar Simpson

| Youn | gstown St 81 | | Re | cord: 2- | 1 | | | | | | | | | | | | | |
|------|---------------------|---|-------|----------|------|------|----|-----|------|----|-----|----|----|----|-----|-----|-----|-----|
| | | | | FG | 3P | FT | Re | bou | ınds | Fo | uls | ΤP | AS | τ0 | ОТ. | Blo | cks | |
| NO. | Name | | Min | M-A | M-A | M-A | OR | DR | TOT | PF | FD | IP | AS | 10 | 51 | BS | BA | +/- |
| 1 | Adrian Nelson | F | 34:29 | 12-18 | 2-4 | 1-1 | 3 | 7 | 10 | 2 | 1 | 27 | 1 | 0 | 0 | 2 | 0 | -2 |
| 2 | Malek Green | F | 23:35 | 3-8 | 1-4 | 0-1 | 1 | 3 | 4 | 2 | 1 | 7 | 0 | 1 | 0 | 0 | 0 | -10 |
| 5 | Dwayne Cohill | G | 32:57 | 7-13 | 1-2 | 3-4 | 0 | 0 | 0 | 2 | 4 | 18 | 6 | 2 | 0 | 1 | 1 | 3 |
| 22 | Shemar Rathan-Mayes | G | 18:24 | 2-3 | 0-1 | 0-0 | 0 | 0 | 0 | 1 | 0 | 4 | 3 | 0 | 1 | 0 | 0 | 2 |
| 32 | Garrett Covington | G | 24:05 | 1-3 | 1-3 | 2-2 | 0 | 2 | 2 | 1 | 2 | 5 | 2 | 1 | 1 | 0 | 0 | -9 |
| 3 | Bryce McBride | | 15:14 | 1-5 | 1-3 | 2-2 | 0 | 0 | 0 | 2 | 3 | 5 | 0 | 1 | 1 | 0 | 0 | -7 |
| 10 | John Lovelace, Jr. | | 13:46 | 2-2 | 0-0 | 0-0 | 1 | 0 | 1 | 3 | 0 | 4 | 0 | 2 | 1 | 0 | 0 | -10 |
| 0 | Brandon Rush | | 16:50 | 4-11 | 1-4 | 0-0 | 0 | 0 | 0 | 2 | 0 | 9 | 0 | 0 | 1 | 0 | 2 | 0 |
| 15 | Myles Hunter | | 03:25 | 0-0 | 0-0 | 0-0 | 0 | 0 | 0 | 1 | 0 | 0 | 2 | 0 | 0 | 0 | 0 | -2 |
| 11 | Will Dunn | | 17:15 | 1-2 | 0-1 | 0-0 | 2 | 1 | 3 | 1 | 0 | 2 | 0 | 2 | 1 | 1 | 0 | 0 |
| Tear | n | | | | | | 1 | 3 | 4 | | | 0 | | 0 | | | | |
| Tota | ls | | | 33-65 | 7-22 | 8-10 | 8 | 16 | 24 | 17 | 11 | 81 | 14 | 9 | 6 | 4 | 3 | -7 |

YOUNGSTOWN ST, 81

(RV) NOTRE DAME, 88

52.9% 30.8% 100% 50.8% 31.8% 80.0% 2nd FG% 18-34 3PT% FT% 6M FG% 3PT% FT% 4-13 5-5 33-65 7-22 8-10

| Notre | Dame - 88 | Re | cord: 2- | 0 | | | | | | | | | | | | | |
|-------|------------------|-------|----------|------|-------|----|-----|-----|----|-----|-----|----|----|----|-----|-----|------|
| | | | FG | 3P | FT | Re | bou | nds | Fo | uls | TP | 40 | то | от | Blo | cks | +/- |
| NO. | Name | Min | M-A | M-A | M-A | OR | DR | TOT | PF | FD | 11- | AS | 10 | 31 | BS | BA | +/- |
| 14 | Nate Laszewski F | 37:38 | 5-8 | 1-1 | 3-3 | 1 | 9 | 10 | 2 | 6 | 14 | 0 | 2 | 0 | 1 | 2 | 5 |
| 1 | JJ Starling G | 37:16 | 6-13 | 3-4 | 2-3 | 1 | 3 | 4 | 2 | 3 | 17 | 1 | 2 | 0 | 0 | 1 | 6 |
| 3 | Trey Wertz G | 31:04 | 6-9 | 1-4 | 2-2 | 0 | 3 | 3 | 2 | 1 | 15 | 3 | 2 | 2 | 0 | 0 | 10 |
| 5 | Cormac Ryan G | 30:12 | 3-7 | 1-3 | 6-6 | 1 | 2 | 3 | 3 | 4 | 13 | 2 | 1 | 2 | 0 | 0 | -3 |
| 23 | Dane Goodwin G | 38:08 | 9-14 | 1-2 | 1-1 | 1 | 6 | 7 | 1 | 2 | 20 | 3 | 3 | 0 | 0 | 1 | 9 |
| 2 | Ven-Allen Lubin | 23:42 | 4-4 | 1-1 | 0-0 | 2 | 2 | 4 | 1 | 0 | 9 | 1 | 3 | 0 | 2 | 0 | 8 |
| 25 | Matt Zona | 02:00 | 0-0 | 0-0 | 0-0 | 0 | 0 | 0 | 0 | 1 | 0 | 1 | 0 | 0 | 0 | 0 | 0 |
| Tear | n | | • | • | | 1 | 0 | 1 | | | 0 | | 1 | | | | |
| Tota | ls | | 33-55 | 8-15 | 14-15 | 7 | 25 | 32 | 11 | 17 | 88 | 11 | 14 | 4 | 3 | 4 | 7 |
| | | | | | | | | | | | | _ | | | | | 0115 |

| 3110011 | ng by re | mou |
|---------------------|-----------|------------|
| 1 st FG% | 17-27 | 63.0% |
| 3PT% | 4-7 | 57.1% |
| FT% | 5-6 | 83.3% |
| 2 nd FG% | 16-28 | 57.1% |
| 3PT% | 4-8 | 50.0% |
| FT% | 9-9 | 100% |
| GM FG% | 33-55 | 60.0% |
| 3PT% | 8-15 | 53.3% |
| FT% | 14-15 | 93.3% |
| Dead | Ball Rebo | unds: 0, 0 |
| | | |
| | | |

| YSU | ND |
|--------------------------|-------------------------------|
| 2 (1st 19:33) | 10 (2 nd 14:46) |
| 6(2 nd 10:30) | 6(2 nd 3:05) |
| | 3 |
| | 4 |
| 01:28 | 35:55 |
| | 2 (1st 19:33) 6(2nd 10:30) |

| ints from | YSU | ND | Period by Period Scoring | | | | | | | | | |
|-------------|-----|----|--------------------------|-----|-----|-----|--|--|--|--|--|--|
| irnovers | 16 | 11 | | 1st | 2nd | TOT | | | | | | |
| int | 48 | 44 | | | 45 | | | | | | | |
| cond Chance | 11 | 6 | YSU | 36 | 45 | 81 | | | | | | |
| st Breaks | 6 | 4 | ND | 43 | 45 | 88 | | | | | | |
| ench | 20 | 9 | ND | 43 | 45 | 88 | | | | | | |

Radford - 76 FG Shooting By Pet FG% 16-34 3PT% 6-14 FT% 1-2 and FG% 14-31 3PT% 2-6 FT% 7-10 M FG% 20.66 47.1% 42.9% 50% 45.2% 33.3% 70% NO. Name NO. Name

13 Shaquan Jules
1 DaQuan Smith
2 Josiah Jeffers
12 Onyebuchi Ezeak
14 Bryan Antoine
15 Madiaw Niang
3 Kenyon Giles
5 Souleymane Kour
0 Justin Archer
54 Ibu Yamazaki F 19:23 G 33:27 G 32:44 G 21:33 G 30:33 15:50 31:55 01:54 11:11 M FG% 30-65 3PT% 8-20 FT% 8-12 30-65 8-20 8-12 10 19 29 21 15 76 12 6 6 1 Notre Dame - 79 | Recursi :1-0 | FG | 3P | FT | Min | M-A | M-A | M-A | G | 31:44 | 7-11 | 2-5 | 12-15 | 63:605 | 7-9 | 4-5 | 0-0 | 63:81:4 | 4-9 | 0-5 | 2-2 | 63:005 | 7-9 | 4-5 | 0-0 | 63:005 | 7-9 | 4-5 | 0-0 | 63:005 | 7-9 | 4-5 | 0-0 | 63:005 | 7-9 | 4-5 | 0-0 | 0-15 | 0-0 | 0-15 | 0-0 | 0-15 | 0-0 | 0-15 | 0-0 | 0-15 | 0-0 | 0-15 | 0-15 | 0-15 | 0-15 | 0-15 | 0-15 | 0-15 | 0-15 | 0-15 | 0-15 | 0-15 | 0-15 | 0-15 | 0-15 | 0-15 | 0-15 | 0-15 | 0-15 | 0-15 | 0-15 | 0-15 | 0-15 | 0-15 | 0-15 | 0-15 | 0-15 | 0-15 | 0-15 | 0-15 | 0-15 | 0-15 | 0-15 | 0-15 | 0-15 | 0-15 | 0-15 | 0-15 | 0-15 | 0-15 | 0-15 | 0-15 | 0-15 | 0-15 | 0-15 | 0-15 | 0-15 | 0-15 | 0-15 | 0-15 | 0-15 | 0-15 | 0-15 | 0-15 | 0-15 | 0-15 | 0-15 | 0-15 | 0-15 | 0-15 | 0-15 | 0-15 | 0-15 | 0-15 | 0-15 | 0-15 | 0-15 | 0-15 | 0-15 | 0-15 | 0-15 | 0-15 | 0-15 | 0-15 | 0-15 | 0-15 | 0-15 | 0-15 | 0-15 | 0-15 | 0-15 | 0-15 | 0-15 | 0-15 | 0-15 | 0-15 | 0-15 | 0-15 | 0-15 | 0-15 | 0-15 | 0-15 | 0-15 | 0-15 | 0-15 | 0-15 | 0-15 | 0-15 | 0-15 | 0-15 | 0-15 | 0-15 | 0-15 | 0-15 | 0-15 | 0-15 | 0-15 | 0-15 | 0-15 | 0-15 | 0-15 | 0-15 | 0-15 | 0-15 | 0-15 | 0-15 | 0-15 | 0-15 | 0-15 | 0-15 | 0-15 | 0-15 | 0-15 | 0-15 | 0-15 | 0-15 | 0-15 | 0-15 | 0-15 | 0-15 | 0-15 | 0-15 | 0-15 | 0-15 | 0-15 | 0-15 | 0-15 | 0-15 | 0-15 | 0-15 | 0-15 | 0-15 | 0-15 | 0-15 | 0-15 | 0-15 | 0-15 | 0-15 | 0-15 | 0-15 | 0-15 | 0-15 | 0-15 | 0-15 | 0-15 | 0-15 | 0-15 | 0-15 | 0-15 | 0-15 | 0-15 | 0-15 | 0-15 | 0-15 | 0-15 | 0-15 | 0-15 | 0-15 | 0-15 | 0-15 | 0-15 | 0-15 | 0-15 | 0-15 | 0-15 | 0-15 | 0-15 | 0-15 | 0-15 | 0-15 | 0-15 | 0-15 | 0-15 | 0-15 | 0-15 | 0-15 | 0-15 | 0-15 | 0-15 | 0-15 | 0-15 | 0-15 | 0-15 | 0-15 | 0-15 | 0-15 | 0-15 | 0-15 | 0-15 | 0-15 | 0-15 | 0-15 | 0-15 | 0-15 | 0-15 | 0-15 | 0-15 | 0-15 | 0-15 | 0-15 | 0-15 | 0-15 | 0-15 | 0-15 | 0-15 | 0-15 | 0-15 | 0-15 | 0-15 | 0-15 | 0-15 | 0-15 | 0-15 | 0-15 | 0-15 | 0-15 | 0-15 | 0-15 | 0-15 | 0-15 | 0-15 | 0-15 | 0-15 | 0-15 | 0-15 | 0-15 | 0-15 | 0-15 | 0-15 | 0-15 | 0-15 | 0-15 | 0-15 | 0-15 | 0-15 | 0-15 | 0-15 | 0-15 | 10 ST Blocks BS BA 3 3 0 0 0 0 0 3 3 0 0 1 4 2 2 2 0 0 2 3 1 0 0 0 1 1 0 0 0 1 1 0 1 Rebounds Fouls
OR DR TOT PF FD
0 12 12 3 11
1 2 3 2 1
0 3 3 2 1
3 3 6 3 2
1 4 5 3 6
1 1 2 2 0
0 1 1 FG% 15-25 3PT% 5-11 FT% 5-7 NO. Name 14 Nate Lasze 14 Nate Laszewski
1 JJ Starling
3 Trey Wertz
5 Cormac Ryan
23 Dane Goodwin
2 Ven-Allen Lubin

RAD ND 9 (2nd 13:22) 7 (1st 5:10 Best Scoring Run 8(1st 2:47) 7(1st 9:57) Lead Changes Times Tied Time with Lead 29:19

| Points from | RAD | ND |
|---------------|-----|----|
| Turnovers | 18 | 6 |
| Paint | 36 | 32 |
| Second Chance | 8 | 5 |
| Fast Breaks | 2 | 2 |
| Bench | 35 | 6 |

25-48 8-22 21-25 6 26 32 15 21

| ND | Period | by Pe | eriod S | coring |
|---------|--------|-------|---------|--------|
| 6 | | 1st | 2nd | TOT |
| 32 5 | RAD | 39 | 37 | 76 |
| 6 | ND | 40 | 39 | 79 |

0 0 79 11 10 3 1 1 3

SOUTHERN INDIANA. 70 NOTRE DAME, 82 Nov. 16, 2022 Purcell Pavilion (South Bend, IN)

NC44 Southern Ind. - 70

NO. Name

33 Trevor Lakes
52 Kiyron Powell
0 Jelani Simmons
1 Isaiah Swope

2 Gary Solomon 32 Jacob Polakovich

32 Jacob Polakovich 24 Jack Campion 13 Jeremiah Hernandez 50 Nick Hittle 3 Tyler Henry 21 AJ Smith

Southern Ind. at Notre Dame cell Pavilion at the Joyce Cente 2022-23 Men's Basketball

5

AS TO ST

42.99 37.59 92.39

52.0% 30.0% 73.3% 47.2% 34.6%

NC44

Nov. 18, 2022

GAME

4

Purcell Pavilion (South Bend, IN)

Official Basketball Box Score - Fina **Lipscomb at Notre Dame**

3PT% FT% 22.2% 25% 48.4% 41.7% 90.9% 41.3% 33.3% 73.3% 15-31 3PT% FT% 5-12 10-11 26-63 7-21 11-15 M FG% 3PT%

| Lipsc | omb - 65 | | Red | ord: 2-2 | ! | |
|-------|-----------------|---|-------|----------|-----|----|
| | | | | FG | 3P | F |
| NO. | Name | | Min | M-A | M-A | M- |
| 23 | Ahsan Asadullah | С | 25:19 | 5-9 | 0-0 | 0- |
| 2 | Will Pruitt | G | 30:41 | 1-3 | 0-0 | 0- |
| 3 | Trae Benham | G | 32:25 | 7-13 | 4-7 | 1- |
| 4 | Derrin Boyd | G | 34:12 | 4-7 | 1-1 | 0- |
| 32 | Matthew Schner | G | 28:51 | 3-6 | 0-2 | 0- |
| 0 | A.J. McGinnis | | 12:44 | 0-2 | 0-1 | 0- |
| 41 | Jacob Ognacevic | | 26:49 | 9-12 | 1-1 | 0- |
| 35 | Grant Asman | | 02:59 | 0-0 | 0-0 | 0- |
| 11 | Quincy Clark | | 02:06 | 0-0 | 0-0 | 0- |
| 14 | Tommy Murr | | 03:54 | 0-1 | 0-1 | 0- |
| Tean | n | | | | | |

g By Po 10-28 3-9 0-0 AS TO ST FG% 3PT% FT% 35.7% 33.3% 0% 76.0% 75.0% 100% 54.7% 46.2% PF F0
4 0
2 2
1 1 1
0 1
1 0
1 1
1 0
0 0
0 0 2 1 3 2 0 1 0 0 2 2 0 3 0 2 0 3 0 0 0 2 3 1 -4 5 -10 0 -4 3 4 5 5 8 1 3 0 1-1 1 4 0-0 0 5 0-0 2 6 0-0 0 1 0-0 0 3 0-0 0 0 0 0 1 nd FG% 19-25 1 0 0 1 0 0 3PT% 3-4 FT% 1-1 M FG% 29-53 3PT% 6-13 FT% 1-1 0 0 1 1 0 0 0 0 1

29-53 6-13 1-1 5 27 32 10 6 65 13 10 3 2 3 -1 Totals

LIPSCOMB, 65

NOTRE DAME, 66

| lotre | Dame - 66 | Re | cord: 4-0 |) | | | | | | | | | | | | | | | | |
|-------|------------------|-------|-----------|-------|-----|----|------|-----|----|-----|-----|----|----|----|-----|-----|-----|---------------------|-----------|-------|
| | | | FG | 3P | FT | Re | ebou | nds | Fo | uls | TP | AS | то | ет | Blo | cks | +/- | Shooti | ng By Pe | riod |
| NO. | Name | Min | M-A | M-A | M-A | OR | DR | TOT | PF | FD | 11- | АЗ | 10 | 31 | BS | BA | +/- | 1st FG% | 12-31 | 38.7% |
| 14 | Nate Laszewski F | 40:00 | 5-11 | 2-5 | 4-4 | 2 | 7 | 9 | 0 | 6 | 16 | 2 | 1 | 0 | 2 | 1 | 1 | 3PT% | 5-20 | 25.0% |
| 1 | JJ Starling G | 30:07 | 5-11 | 1-3 | 0-0 | 0 | 1 | 1 | 2 | 0 | 11 | 0 | 1 | 1 | 0 | -1 | -6 | FT% | 0-0 | 0% |
| 3 | Trey Wertz G | 38:56 | 3-9 | 2-7 | 0-1 | 1 | 1 | 2 | 2 | 4 | 8 | 4 | 2 | 1 | 0 | 0 | 1 | 2 nd FG% | 13-25 | 52.0% |
| 5 | Cormac Ryan G | 37:50 | 3-9 | 1-5 | 0-0 | 2 | 1 | 3 | 1 | 0 | 7 | 4 | 1 | 3 | 1 | 0 | -2 | 3PT% | 7-10 | 70.0% |
| 23 | Dane Goodwin G | 40:00 | 9-13 | 6-8 | 0-0 | 0 | 5 | 5 | 1 | 0 | 24 | 1 | 1 | 0 | 0 | 0 | 1 | FT% | 4-5 | 80% |
| 2 | Ven-Allen Lubin | 13:07 | 0-3 | 0-2 | 0-0 | 0 | 3 | 3 | 0 | 0 | 0 | 0 | 1 | 0 | 0 | 0 | 10 | GM FG% | 25-56 | 44.6% |
| Tear | n | | | | | 0 | 1 | 1 | | | 0 | | 0 | | | | | 3PT% | 12-30 | 40.0% |
| Tota | ls | | 25-56 | 12-30 | 4-5 | 5 | 19 | 24 | 6 | 10 | 66 | 11 | 7 | 5 | 3 | 2 | 1 | FT% | 4-5 | 80.0% |
| | | | | | | | | | | | | | | | | | | David | Dall Daka | |

| | LIP | ND |
|------------------|---------------------------|---------------------------|
| Biggest lead | 5 (1 st 19:07) | 11 (1 st 4:27) |
| Best Scoring Run | 8(2 nd 2:11) | 10(1 st 4:27) |
| Lead Changes | | 3 |
| Times Tied | 2 | 2 |
| Time with Lead | 10:18 | 28:22 |

| Points from | LIP | ND | Perio | d by F | eriod | Scoring |
|---------------|-----|----|-------|--------|-------|---------|
| Turnovers | 5 | 13 | | 1st | 2nd | TOT |
| Paint | 42 | 22 | LIP | 23 | 42 | 0.5 |
| Second Chance | 4 | 6 | LIP | 23 | 42 | 65 |
| Fast Breaks | 0 | 0 | ND | 29 | 37 | 66 |
| Bench | 19 | 0 | ND | 29 | 3/ | 99 |
| | | | | | | |

| Tota | ils | | | 26-63 | 7-21 | 11-15 | 8 | 2/ | 35 | 21 | 14 | 70 | 14 | / | / | 0 | 4 | -12 | | | |
|-------|-----------------|---|-------|----------|------|-------|----|-----|------|----|-----|-----|----|-----|------|------|------|-----|---------------------|-----------|-----|
| | | | | | | | | | | | | | Te | chn | ical | Foul | s::N | ONE | | | |
| Notre | Dame - 82 | | Re | cord: 3- | 0 | | | | | | | | | | | | | | | | |
| | | | | FG | 3P | FT | Re | bou | ınds | Fo | uls | TD | AS | Τ0 | СТ | Blo | cks | +/- | Shooti | ng By Pe | eri |
| NO. | Name | | Min | M-A | M-A | M-A | OR | DR | TOT | PF | FD | 115 | AS | 10 | 31 | BS | BA | +/- | 1st FG% | 12-28 | |
| 14 | Nate Laszewski | F | 34:21 | 6-10 | 2-4 | 4-5 | 0 | 10 | 10 | 3 | 6 | 18 | 1 | 1 | 0 | 2 | 0 | 11 | 3PT% | 6-16 | |
| 1 | JJ Starling | G | 33:49 | 4-12 | 0-4 | 2-2 | 0 | 5 | 5 | 2 | 2 | 10 | 1 | 1 | 1 | 0 | 0 | 16 | FT% | 12-13 | |
| 3 | Trey Wertz | G | 35:30 | 6-12 | 3-9 | 5-6 | 0 | 2 | 2 | 2 | 4 | 20 | 3 | 0 | 1 | 0 | 0 | 10 | 2 nd FG% | 13-25 | |
| 5 | Cormac Ryan | G | 29:25 | 2-7 | 2-3 | 7-8 | 0 | 5 | 5 | 3 | 3 | 13 | 3 | 2 | 0 | 0 | 0 | 17 | 3PT% | 3-10 | |
| 23 | Dane Goodwin | G | 34:27 | 5-7 | 2-4 | 2-2 | 1 | 2 | 3 | 2 | 3 | 14 | 2 | 1 | 1 | 0 | 0 | 14 | FT% | 11-15 | |
| 2 | Ven-Allen Lubin | | 23:26 | 2-4 | 0-2 | 2-2 | 1 | 3 | 4 | 2 | 1 | 6 | 1 | 3 | 0 | 1 | 0 | 5 | GM FG% | 25-53 | |
| 13 | Dom Campbell | | 03:29 | 0-0 | 0-0 | 0-0 | 0 | 0 | 0 | 0 | 0 | 0 | 1 | 0 | 0 | 0 | 0 | 1 | 3PT% | 9-26 | |
| 25 | Matt Zona | | 02:45 | 0-0 | 0-0 | 0-0 | 0 | 1 | 1 | 0 | 0 | 0 | 0 | 1 | 0 | 1 | 0 | -6 | FT% | 23-28 | |
| 4 | Alex Wade | | 01:24 | 0-0 | 0-0 | 1-3 | 0 | 0 | 0 | 0 | 2 | 1 | 0 | 1 | 0 | 0 | 0 | -4 | Dead | Ball Rebo | our |
| 24 | Robby Carmody | | 01:24 | 0-1 | 0-0 | 0-0 | 0 | 0 | 0 | 0 | 0 | 0 | 0 | 0 | 0 | 0 | 0 | -4 | | | |
| Tear | n | | | | | | 3 | 2 | 5 | | | 0 | | 0 | | | | | | | |
| Tota | ls | | | 25-53 | 9-26 | 23-28 | 5 | 30 | 35 | 14 | 21 | 82 | 12 | 10 | 3 | 4 | 0 | 12 | | | |

M-A 2-3 1-4 0-0 0-0 6-6

2-2 0-0 0-0 0-0 0-0 0-0

FG 3P

7-11 1-5 2-10 4-10 2-5 7-10 0-3 0-2 1-1 1-5 1-1 5-7 0-0 1-6 0-4 1-1 0-0 0-0 0-0 0-0 0-3 0-0

Min

G 30:54 G 27:27 G 25:17

22:03

11:21

| | USI | ND |
|------------------|--------------------------|----------------------------|
| Biggest lead | 0 (1st 20:00) | 21 (2 nd 19:46) |
| Best Scoring Run | 9(2 nd 14:03) | 9(1 st 8:26) |
| Lead Changes | | 0 |
| Times Tied | | 0 |
| Time with Lead | 00:00 | 39:43 |

| Points from | USI | ND | Period | by P | eriod S | Scoring |
|---------------|-----|----|--------|------|---------|---------|
| Turnovers | 14 | 10 | | 1st | 2nd | TOT |
| Paint | 30 | 26 | USI | 25 | 45 | 70 |
| Second Chance | 12 | 10 | USI | 25 | 45 | 70 |
| Fast Breaks | 7 | 0 | ND | 42 | 40 | 82 |
| Bench | 22 | 7 | ND | 42 | 40 | 62 |
| | | | | | | |

31.09

25.0% 0% 38.5% 0.0% 78.6% 34.5% 11.8% 73.3%

46.2% 50.0% 100% 35.7% 35.7% 87.5% 40.7% 41.7% 90.0%

FG%

3PT% FT% 2-8 0-1

FT% 3PT% FT% iM FG% 3PT% FT% 0-1 10-26 0-9 11-14 19-55 2-17 11-15

FG% 3PT% FT% d FG%

3PT% 5-14 FT% 7-8 3M FG% 22-54 3PT% 10-24 FT% 9-10

| Shooting By Period | FG% | 12-26 | 46.3 | 3PT% | 5-10 | 50.0 | FT% | 2-2 | 100 | 4 | FG% | 10-28 | 35.3 |

Nov. 22, 2022 Purcell Pavilion (South Bend, IN)

МСДД Bowling Green - 66

NO. Name

14 Sam Towns
2 Leon Ayers III
3 Kaden Metheny
13 Chandler Turner
15 Samari Curls
5 Rashaun Agee
1 Brenton Mills
12 Isaac Elsasser
4 Willie Lightfoot
10 Anthony McComb III
3 Askson Watson
Team

Biggest lead

Lead Changes Times Tied Time with Lead

Tota

Bowling Green at Notre Dame

| | | | Office | ais. rvi | an Gro | wei, C | arence A | mstrong, is | seac Daille |
|----|----|----|--------|----------|--------|-----------------|----------|-------------|-------------|
| 40 | то | ст | Blocks | | +/- | | Shooti | ng By Pe | riod |
| АЗ | 10 | 31 | BS | BA | +/- | 1 st | FG% | 16-30 | 53.3% |
| 0 | 0 | 0 | 0 | 0 | -12 | | 3PT% | 4-10 | 40.0% |
| 2 | 0 | 0 | 0 | 2 | -11 | | FT% | 4-5 | 80% |
| 3 | 1 | 2 | 0 | 1 | -8 | 2 ^{nc} | FG% | 10-30 | 33.3% |
| 2 | 1 | 0 | 0 | 0 | -6 | | 3PT% | 2-11 | 18.2% |
| 1 | 5 | 1 | 0 | 0 | -9 | | FT% | 4-4 | 100% |
| 0 | 0 | 0 | 3 | 1 | -4 | GN | IFG% | 26-60 | 43.3% |
| 0 | 1 | 0 | 0 | 0 | -9 | | 3PT% | 6-21 | 28.6% |
| 0 | 0 | 0 | 0 | 0 | -13 | | FT% | 8-9 | 88.9% |
| 0 | 0 | 0 | 0 | 0 | -6 | | Dead | Ball Rebo | unds: 1, 0 |
| 0 | 0 | 0 | 0 | 0 | -1 | | | | |
| 0 | 0 | 0 | 0 | 0 | -1 | | | | |
| | 0 | | | | | | | | |
| ٥ | | | | | | | | | |

8 8 3 3 4 -16

| Notre | Dame - 82 | | Re | cord: 5- | 0 | | | | | | | | | | | | | |
|-------|-----------------|-----|-------|----------|------|-------|----|-----|------|----|-----|----|----|----|----|-----|-----|-------------|
| | | | | FG | 3P | FT | Re | bou | ınds | Fo | uls | TD | AS | то | ет | Blo | cks | +/- |
| NO. | Name | | Min | M-A | M-A | M-A | OR | DR | TOT | PF | FD | | 73 | .0 | ٥. | BS | BA | T /- |
| 14 | Nate Laszewski | F 3 | 38:01 | 6-10 | 4-6 | 6-6 | 0 | 3 | 3 | 0 | 4 | 22 | 3 | 1 | 0 | 0 | 0 | 17 |
| 1 | JJ Starling | G 3 | 32:44 | 10-11 | 1-1 | 2-4 | 0 | 6 | 6 | 2 | 2 | 23 | 3 | 2 | 3 | 1 | 1 | 22 |
| 3 | Trey Wertz | G 3 | 36:00 | 2-8 | 1-5 | 0-0 | 0 | 3 | 3 | 2 | 2 | 5 | 6 | 1 | 2 | 0 | 1 | 21 |
| 5 | Cormac Ryan | G 3 | 38:42 | 3-9 | 0-4 | 2-2 | 0 | 6 | 6 | 2 | 1 | 8 | 1 | 0 | 0 | 1 | 0 | 16 |
| 23 | Dane Goodwin | G 3 | 37:36 | 4-9 | 1-3 | 2-2 | 0 | 6 | 6 | 2 | 2 | 11 | 1 | 0 | 2 | 2 | 0 | 11 |
| 2 | Ven-Allen Lubin | 1 | 16:10 | 6-9 | 0-1 | 0-0 | 1 | 3 | 4 | 0 | 1 | 12 | 2 | 0 | 0 | 0 | 1 | -5 |
| 13 | Dom Campbell | (| 00:47 | 0-0 | 0-0 | 1-2 | 0 | 0 | 0 | 0 | 1 | 1 | 0 | 0 | 0 | 0 | 0 | -2 |
| Tear | n | | | | | | 2 | 1 | 3 | | | 0 | | 1 | | | | |
| Tota | ls | | | 31-56 | 7-20 | 13-16 | 3 | 28 | 31 | 8 | 13 | 82 | 16 | 5 | 7 | 4 | 3 | 16 |

26-60 6-21 8-9 6 24 30 13 8 66

FG M-A 4-6 6-14 2-6 3-6 4-9 5-12 0-2 0-1 1-3 0-0 1-1

19:08 32:28 29:21 29:57 35:25 20:52 09:43 10:20 10:22 01:12 01:12

2 (1st 19:42) 18 (2nd 0:25)

Best Scoring Run 7(2nd 10:55) 17(2nd 0:25)

Technical Fouls::NONE Points from Turnovers | Points from | BG | ND | Turnovers | 4 | 13 | Paint | 34 | 44 | Second Chance | 9 | 5 | Fast Breaks | 9 | 11 | Bench | 17 | 13 | BG 40 26 ND 42

st FG% 3PT% FT% and FG% 3PT% FT% 3M FG% 3PT% FT% 5-14 9-10 17-26 2-6 4-6 31-56 7-20 13-16 35.7% 90% 65.4% 33.3% 66.7% 55.4% 35.0% 81.3% GAME ST. BONAVENTURE, 63 NOTRE DAME, 51 Nov. 25, 2022 UBS Arena (Elmont, NY) Official Basketball Box Score - Final

Notre Dame at St. Bonaventure

11/25/22 UBS Arena, Elmont
2022-23 Men's Basketball NC44 Notre Dame - 5 Rebounds Fouls
OR DR TOT PF FD NO. Name 14 Nate Laszewsk 14 Nate Laszewsk
1 JJ Starling
3 Trey Wertz
5 Cormac Ryan
23 Dane Goodwin
2 Ven-Allen Lubin
25 Matt Zona
4 Alex Wade 1 2 4 2 13 0 0 4 Alex Wade Totals Fecord: 4:

| Min | FG |
| Min | M-A |
| F 16:53 | 3-5 |
| F 30:56 | 3-9 |
| F 36:50 | 7-12 |
| G 40:00 | 4-13 |
| G 40:00 | 2-8 |
| 23:07 | 2-6 |
| 03:10 | 0-0 |
| 09:04 | 1-1 | NO. Name

0 Barry Evans
2 Yann Farell
32 Chad Venning
1 Kyrell Luc
5 Daryl Banks III
4 Moses Flowers
11 Anouar Mellouk 0-0 1 3-4 4 0-0 4 4-4 0 2-2 0 0-0 0 0-0 0 0-1 2-7 0-0 4-6 2-5 1-4 0-0 1 14 11 4 3 0 0 0 10 7 4 3 0 3 3 1 2 0 35 Anquan Hill 1-1 1-1 0-0 0 UND SBU 8 8 30 18 9 9 9 0 6 10 8 Biggest lead 0 (1st 20:00) 13 (1st 8:48) Turnovers Best Scoring Run 4(1st 6:31) 6(1st 13:54) Paint Second Chance HND 20 31 51 Lead Changes Times Tied 0
Time with Lead 00:00 39:23 Fast Breaks

GAME #20/20 MICHIGAN ST, 52 NOTRE DAME, 70 Nov. 30, 2022 Purcell Pavilion (South Bend, IN)

Michigan St. at Notre Dame NC44

28.69

100

40.7% 40.0% 100% 38.9% 33.3% 100.0%

55.29

61.5% 40% 44.0% 23.1% 8-13 2-5 2-5 11-25 3-13 3-3 27-54 11-26 1009

50.0% 42.3%

Be Le Tir Tir

10-27 2-7 2-2

11-27 2-5 4-4 21-54 4-12

3PT% FT%

Michigan St. FG M-A | 3P | FT | Rebounds | Fouls | NO. Name NO. Name

10 Joey Hauser
22 Mady Sissoko
1 Pierre Brooks
2 Tyson Walker
11 A.J. Hoggard
0 Jaxon Kohler
43 Jason Whitens
5 Tre Holloman
15 Carson Cooper BS BA
0 0
0 0
0 1
0 1
2 1
0 0
0 0
0 0
0 0 -20 -6 -12 -21 -16 -5 -2 6-13 0 1 0 2 3 1 0 G 22:20 G 28:49 G 36:32 G 32:18 07:18 13:52 2-5 1-4 4-13 5-13 1-2 0-0 1-2

| 22 | Mady Sissoko | С | 22:20 | 2-5 | 0-0 | 0-0 | 2 | 6 | 8 | 2 | 1 | 4 | 1 | 1 | 0 | 0 | 0 | -6 | FT% |
|-----------------------------------|--|--------|---|---|---------------------------------------|---------------------------------------|--------------------|----------------|--------------------------------|------------------------------|----------------------|--------------------|----------|------------------------|------------|--------------------------|-----------|-----------------------|--|
| -1 | Pierre Brooks | G | 28:49 | 1-4 | 1-3 | 0-0 | 0 | 3 | 3 | 1 | 2 | 3 | 0 | 0 | 0 | 0 | 1 | -12 | 2 nd FG% |
| 2 | Tyson Walker | G | 36:32 | 4-13 | 2-4 | 2-2 | 0 | 4 | 4 | 2 | 1 | 12 | 2 | 2 | 2 | 0 | 1 | -21 | 3PT% |
| 11 | A.J. Hoggard | G | 32:18 | 5-13 | 1-4 | 4-4 | 0 | 3 | 3 | 4 | 5 | 15 | 3 | 3 | 0 | 2 | 1 | -16 | FT% |
| 0 | Jaxon Kohler | | 07:18 | 1-2 | 0-0 | 0-0 | 0 | 1 | 1 | 1 | 1 | 2 | 0 | 1 | 0 | 0 | 0 | -5 | GM FG% |
| 43 | Jason Whitens | | 13:52 | 0-0 | 0-0 | 0-0 | 0 | 1 | 1 | 0 | 0 | 0 | 0 | 0 | 1 | 0 | 0 | -2 | 3PT% |
| 5 | Tre Holloman | | 11:21 | 1-2 | 0-0 | 0-0 | 0 | 1 | 1 | 1 | 0 | 2 | 1 | 0 | 0 | 0 | 0 | -6 | FT% |
| 15 | Carson Cooper | | 08:31 | 1-2 | 0-0 | 0-0 | 0 | 0 | 0 | 1 | 1 | 2 | 0 | 0 | 0 | 0 | 0 | -8 | Dead B |
| 14 | Davis Smith | | 03:11 | 0-0 | 0-0 | 0-0 | 0 | 0 | 0 | 0 | 0 | 0 | 0 | 0 | 0 | 0 | 0 | 6 | |
| Tear | m | | | | | | 1 | 0 | 1 | | | 0 | | 1 | | | | | |
| | | | | | | | | | | | | | - | | | | | | |
| Tota | als | | | 21-54 | 4-12 | 6-6 | 3 | 26 | 29 | 12 | 12 | 52 | 8 | 8 | 4 | 2 | 3 | -18 | |
| | als | | | 21-54 | 4-12 | 6-6 | 3 | 26 | 29 | 12 | 12 | 52 | | | | _ | - | -18 ONE | |
| Tota | Dame - 70 | | Rec | 21-54 cord: 6-1 | | 6-6 | 3 | 26 | 29 | 12 | 12 | 52 | | | | _ | - | | |
| Tota | | | Rec | | | 6-6 | | | 29 nds | | 12 ouls | | Т | echr | ical | Foul | - | ONE | Shootin |
| Tota | | | Red | ord: 6-1 | | | Re | ebou | | Fo | | | Т | | ical | Foul | ls::N | | |
| Tota | Dame - 70 | F | Min | ord: 6-1 | 3P | FT | Re | ebou | nds | Fo | ouls | | Т | echr | ical | Foul | s::N | ONE | Shootin |
| Notre NO. | Dame - 70 | F G | Min 38:31 | FG M-A | 3P M-A | FT M-A | Re or | ebou | nds тот | Fo | ouls FD | TP | AS | TO | ical | Foul Blo | ls::N | +/- | Shootin |
| Notre NO. | Dame - 70 Name Nate Laszewski | | Min 38:31 | FG M-A 4-9 | 3P M-A 1-4 | FT M-A 0-0 | Re or | bou DR 7 | nds тот 8 | Fo | ouls FD 4 | TP | AS 2 | TO 0 | ical | Blo BS | cks BA | +/- 18 | Shootin 1st FG% 3PT% |
| Notre NO. | Dame - 70 Name Nate Laszewski JJ Starling | G | Min 38:31 32:03 38:26 | FG M-A 4-9 6-14 | 3P M-A 1-4 0-7 | FT M-A 0-0 2-3 | Re or 1 | DR 7 | nds TOT 8 4 | FC PF 2 | ouls FD 4 | TP 9 14 | AS 2 2 2 | TO 0 0 | ST 1 | Blo BS 0 2 | ls::N | +/- 18 14 | Shootin 1 st FG% 3PT% FT% |
| Notre NO. 14 1 3 | Dame - 70 Name Nate Laszewski JJ Starling Trey Wertz | G G | Min 38:31 32:03 38:26 | FG M-A 4-9 6-14 2-6 | 3P M-A 1-4 0-7 2-4 | FT M-A 0-0 2-3 2-2 | Re or 1 1 | DR 7 3 4 | nds тот 8 4 4 | FC PF 2 1 2 | puls FD 4 2 | TP 9 14 8 | AS 2 2 7 | TO 0 0 3 | ST 1 1 0 | Blo BS 0 2 0 | ls::N | +/- 18 14 18 | Shootin 1st FG% 3PT% FT% 2 nd FG% |
| Notre NO. 14 1 3 5 | Dame - 70 Name Nate Laszewski JJ Starling Trey Wertz Cormac Ryan | G G | Min 38:31 32:03 38:26 40:00 | FG M-A 4-9 6-14 2-6 8-11 | 3P M-A 1-4 0-7 2-4 6-7 | FT M-A 0-0 2-3 2-2 1-2 | Re OR 1 1 0 0 | DR 7 3 4 3 | nds TOT 8 4 4 3 | FC PF 2 1 2 3 | 9 PD 4 2 1 2 | 9 14 8 23 | AS 2 2 7 | TO 0 0 3 2 | ST 1 1 0 0 | Blo BS 0 2 0 | Is::N | +/- 18 14 18 | Shootin 1 st FG% 3PT% FT% 2 nd FG% 3PT% |

27-54 11-26 5-8 4 26 30 12 12 70 13 6 2 3 2 18

| | | | | | | | Tec | chnica | I Fouls |
|------------------|---------------------------|---------------|---------------|-----|----|--------|-----|--------|---------|
| | MSU | ND | Points from | MSU | ND | | | | |
| Biggest lead | 2 (1 st 18·15) | 23 (1st 4:33) | Turnovers | 6 | 10 | Period | , | | |
| | | - (, | Turriovers | - | | | 1st | 2nd | TOT |
| Best Scoring Run | 6(1 st 0:36) | 10(1st 13:23) | Paint | 26 | 26 | MSU | 24 | 28 | 52 |
| Lead Changes | | 1 | Second Chance | 6 | 0 | MSU | 24 | 28 | 52 |
| Times Tied | | 1 | Fast Breaks | 4 | 5 | ND | 42 | 28 | 70 |
| Time with Lead | 00:07 | 36:44 | Bench | 6 | 4 | ND | 42 | 26 | 70 |

GAME SYRACUSE, 62 • NOTRE DAME, 61 Dec. 3, 2022 Purcell Pavilion (South Bend, IN)

NC44

Syracuse at Notre Dame Purcell Pavilion at the Joyce Center, No

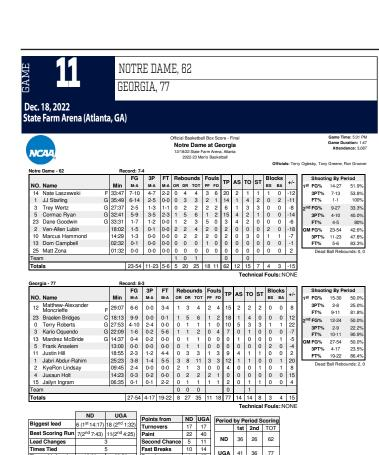
AS TO ST BIOCKS M-A OR DR TOT PF FD TP Shootii 1st FG% 3PT% FT% 2nd FG% 3PT% FT% GM FG% 3PT% FT% 50.0% 30.0% 100% NO. Name NO. Name

O Chris Bell
13 Benny Williams
14 Jesse Edwards
3 Judah Mintz
11 Joseph Girard III
5 Justin Taylor
2 John Bol Ajak
10 Symir Torrence
Team 15-30 Min MA
F 10:10 1-2
F 21:50 1-4
C 40:00 10:15
G 38:17 4-10
G 37:25 9-18
29:43 2-5
18:17 1-3
04:18 0-1 M-A M-A 0-1 0-0 0-1 0-0 0-0 2-2 0-3 1-2 2-10 0-0 1-3 0-0 0-0 0-0 0-0 0-0 0 2 0 0 5 9 0 2 0 5 0 4 0 0 3-10 2-2 2 0 14 2 5 4 0 1 0 3 0 0 0 0 2-2 13-28 0-8 1-2 28-58 3-18 3-4 46.4% 0.0% 50% 0 1 1 0 48.3% 16.7% 75.0% Totals 28-58 3-18 3-4 5 25 30 9 Technical Fouls: Girard III 2nd 8:18

| Notre | Dame - 61 | | Red | ord: 6-2 | | | | | | | | | | | | | | | _ | | | |
|-------|-----------------|---|-------|----------|-------|-----|----|-----|------|----|-----|-----|----|------|------|-----|------|-----|-----------------|---------|-----------|------------|
| | | | | FG | 3P | FT | Re | bou | ınds | Fo | uls | ТР | ۸. | то | ст | Blo | cks | +/- | | Shootii | ng By Pe | riod |
| NO. | Name | | Min | M-A | M-A | M-A | OR | DR | TOT | PF | FD | 11- | AS | 10 | 31 | BS | BA | +/- | 1 st | FG% | 13-29 | 44.8% |
| 14 | Nate Laszewski | F | 33:50 | 1-6 | 0-2 | 0-0 | 1 | 6 | 7 | 1 | 0 | 2 | 3 | 2 | 1 | 1 | 0 | 0 | | 3PT% | 8-18 | 44.4% |
| -1 | JJ Starling | G | 27:54 | 3-9 | 1-6 | 0-0 | 0 | 1 | 1 | 1 | 1 | 7 | 1 | 0 | 1 | 0 | 0 | -4 | | FT% | 1-2 | 50% |
| 3 | Trey Wertz | G | 30:15 | 2-9 | 2-9 | 0-0 | 1 | 2 | 3 | 2 | 1 | 6 | 1 | 4 | 1 | 0 | 0 | 6 | 2 nd | FG% | 10-31 | 32.3% |
| 5 | Cormac Ryan | G | 35:10 | 5-11 | 4-8 | 0-0 | 0 | 3 | 3 | 0 | 1 | 14 | 3 | 2 | 1 | 1 | 0 | -4 | | зрт% | 3-15 | 20.0% |
| 23 | Dane Goodwin | G | 35:49 | 6-13 | 3-4 | 1-1 | 4 | 5 | 9 | 1 | 1 | 16 | 3 | 0 | 0 | 0 | 0 | -3 | | FT% | 3-3 | 100% |
| 2 | Ven-Allen Lubin | | 18:16 | 4-6 | 0-0 | 2-3 | 4 | 4 | 8 | 0 | 2 | 10 | 1 | 0 | 0 | 0 | 0 | -3 | GM | FG% | 23-60 | 38.3% |
| 10 | Marcus Hammond | | 18:46 | 2-6 | 1-4 | 1-1 | 0 | 2 | 2 | 1 | 3 | 6 | 3 | 0 | 0 | 1 | 0 | 3 | | 3PT% | 11-33 | 33.3% |
| Tear | n | | | | | • | 2 | 2 | 4 | | | 0 | | 2 | | | | | | FT% | 4-5 | 80.0% |
| Tota | ls | | | 23-60 | 11-33 | 4-5 | 12 | 25 | 37 | 6 | 9 | 61 | 15 | 10 | 4 | 3 | 0 | -1 | | Dead | Ball Rebo | unds: 0, 0 |
| | | | | | | | • | | | | | | Te | echn | ical | Fou | s::N | ONE | | | | |

| | 01/10 | | | | | | | | |
|-----------------|---------------|-------------------------|---------------|-----|-----|--------|-------|---------|--------|
| | SYR | UND | Points from | CVD | UND | | | | |
| iggest lead | E (200d 2-20) | 5 (1st 16:04) | | | | Period | by Pe | erioa S | coring |
| | - \ -/ | 3 (1110.04) | Turnovers | 13 | 6 | | 1st | 2nd | TOT |
| est Scoring Run | 7(1st 6:20) | 6(2 nd 0:29) | Paint | 34 | 18 | | | | |
| ead Changes | 1 | 2 | Second Chance | 8 | 17 | SYR | 35 | 27 | 62 |
| mes Tied | 1 | 2 | Fast Breaks | 4 | 0 | UND | 35 | 26 | 61 |
| me with Lead | 19:04 | 12:15 | Bench | 7 | 16 | UND | 33 | 20 | 61 |
| | | | | | | | | | |

10MARQUETTE, 79 GAME NOTRE DAME, 64 Dec. 11, 2022 Purcell Pavilion (South Bend, IN) Official Basketball Box Score - Final Marquette at Notre Dame Purceil Pavilion at the Joyce Center, Notre Da 2022-23 Men's Basketball NC44 FG Min M-A F 29:07 4-10 F 32:45 7-10 | Text | NO. Name 12 Olivier-Maxence Prosper 13 Oso Ighodaro 3PT% FT% ad FG% 3PT% FT% M FG% 3PT% FT% 22.2% 50% 48.6% 28.6% 100% 47.8% 26.1% 69.2% 2-9 4-8 4-8 18-37 4-14 5-5 32-67 6-23 9-13 1 Kam Jones
4 Stevie Mitchell
11 Tyler Kolek
23 David Joplin
5 Chase Ross
22 Sean Jones
21 Ben Gold
25 Caleb Kozinski
40 Keeyan Itejere
41 Jonah Lucas
42 Michael Kennedy
51 RJ Walson Kam Jones G 35:00 G 18:42 0 0 0 0 1 0 0 0 0 0 35:06 17:27 14:49 14:49 08:30 03:29 01:01 01:01 01:01 01:01 01:01 otre Dame - 64 Min M-A F 32:31 7-15 G 32:34 4-12 3P M-A 3-7 2-3 FT Rebounds
MAA OR DR TOT
3-4 3 4 7
2-4 2 2 4
1-2 0 3 3
2-2 0 3 3
2-2 0 0 2 2
0-0 2 2 4
0-0 1 3 4
0-0 0 0 0 0
0-0 0 1 1
0-0 0 0 0 0
1 3 4 ST Blocks BS BA 0 0 0 0 0 2 1 0 0 0 1 0 0 0 0 0 1 1 1 0 0 0 0 0 0 0 0 0 0 0 0 0 0 0 0 35.79 33.39 62.59 NO. Name 10-28 4-12 5-8 13-27 6-13 3-4 23-55 10-25 8-12 14 Nate Laszewski 1 JJ Starling 0 0 1 2 3 2 2 1 4 2 0 0 3 1 0 0 0 0 0 0 -17 -13 -14 -13 -16 -3 -1 2 0 3PT% FT% od FG% 3PT% FT% M FG% 3PT% FT% 20 12 7 7 6 4 8 0 0 1 JJ Starling 3 Trey Wertz 5 Cormac Ryan 23 Dane Goodwin 2 Ven-Allen Lubin 10 Marcus Hammond 25 Matt Zona 13 Dom Campbell 12 Tony Sanders Jr. Team G 32:34 G 29:26 G 25:54 G 36:59 15:37 23:53 01:37 01:01 00:28 2-6 2-5 3-8 2-3 3-5 0-1 0-0 0-0 2-5 1-4 0-2 0-0 2-3 0-1 0-0 0-0 2 3 3 1 3 1 4 0 2 0 0 0 0 0 48.1% 46.2% 75% 41.8% 40.0% 66.7% 23-55 10-25 8-12 9 23 32 16 12 64 13 10 1 4 3 -15 MARQ ND Biggest lead 20 (2nd 2:57) 3 (1st 12:25) Turnovers
Paint
Second Chance 10 7 50 22 22 7 Best Scoring Run 11(2nd 4:16) 8(2nd 10:41) 34 45 79 Fast Breaks Times Tied 2 2 Time with Lead 31:44 03:56



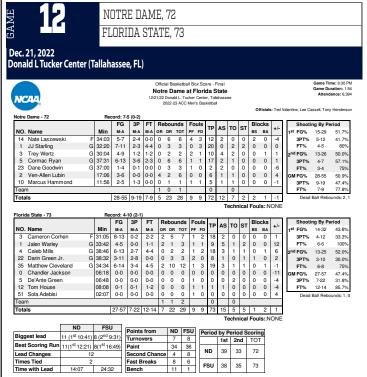
36

UGA 41

4 27

Time with Lead 12:30 23:50

Bench



13

JACKSONVILLE, 43 NOTRE DAME, 59

Dec. 27, 2022 Purcell Pavilion (South Bend, IN)

NC44

Official Basketball Box Score - Final

Jacksonville at Notre Dame

22 Purcell Pavilion at the Joyce Center, Notre Dame
2022-23 Men's Basketball

| Jacks | Oliville - 43 | | nec | 2010: 7-4 | | | | | | | | | | | | | | | |
|-------|-----------------|---|-------|-----------|------|-----|----|-----|-----|----|-----|----|----|----|-----|-----|-----|-----|----------------|
| | | | | FG | 3P | FT | Re | bou | nds | Fo | uls | TP | • | то | ОТ. | Blo | cks | | lΓ |
| NO. | Name | | Min | M-A | M-A | M-A | OR | DR | TOT | PF | FD | IP | AS | 10 | 51 | BS | BA | +/- | 15 |
| 15 | Osayi Osifo | F | 13:51 | 0-1 | 0-0 | 0-0 | 0 | 4 | 4 | 4 | 0 | 0 | 0 | 3 | 0 | 1 | 1 | -8 | iΙ |
| 3 | Kevion Nolan | G | 36:53 | 3-14 | 2-6 | 1-2 | 1 | 8 | 9 | 1 | 5 | 9 | 3 | 3 | 3 | 0 | 2 | -8 | i I |
| 10 | Gyasi Powell | G | 34:35 | 4-9 | 0-2 | 4-4 | 0 | 2 | 2 | 1 | 2 | 12 | 1 | 3 | 0 | 0 | 0 | -12 | 2 ^r |
| 11 | Jordan Davis | G | 37:44 | 3-8 | 1-2 | 0-0 | 0 | 5 | 5 | 0 | 0 | 7 | 2 | 2 | 0 | 0 | 1 | -14 | i I |
| 20 | Jarius Cook | G | 02:47 | 0-1 | 0-0 | 0-0 | 0 | 0 | 0 | 0 | 0 | 0 | 0 | 0 | 1 | 0 | 0 | 1 | i I |
| 0 | Omar Payne | | 23:53 | 5-6 | 0-0 | 0-0 | 1 | 8 | 9 | 3 | 1 | 10 | 0 | 2 | 1 | 2 | 0 | -6 | G |
| 2 | Dylan O'Hearn | | 34:29 | 2-7 | 1-4 | 0-0 | 2 | 5 | 7 | 1 | 0 | 5 | 0 | 2 | 0 | 1 | 0 | -18 | i I |
| 23 | Sejr Deans | | 05:29 | 0-2 | 0-0 | 0-0 | 1 | 0 | 1 | 1 | 0 | 0 | 0 | 0 | 0 | 0 | 0 | -8 | i I |
| 22 | Jalen Nesmith | | 06:25 | 0-0 | 0-0 | 0-0 | 0 | 0 | 0 | 0 | 0 | 0 | 0 | 1 | 0 | 0 | 0 | -3 | i |
| 1 | Oumar Koureissi | | 02:16 | 0-0 | 0-0 | 0-0 | 0 | 0 | 0 | 0 | 0 | 0 | 0 | 0 | 0 | 0 | 0 | -2 | i |
| 14 | Carson Brown | | 01:38 | 0-1 | 0-1 | 0-0 | 0 | 0 | 0 | 0 | 0 | 0 | 0 | 0 | 0 | 0 | 0 | -2 | i |
| Tear | n | | • | • | | • | 1 | 1 | 2 | | | 0 | | 1 | | | | | i |
| Tota | ls | | | 17-49 | 4-15 | 5-6 | 6 | 33 | 39 | 11 | 8 | 43 | 6 | 17 | 5 | 4 | 4 | -16 | ĺ |

Shooting By Period
1st FG% 8.27 29.6
3PT% 3-9 33.5
PT% 0-0 0.0
pnd FG% 9-22 40.5
3PT% 1-6 16.7
FT% 5-6 83.5
GM FG% 17-49 34.7
3PT% 4-15 26.7
FT% 5-6 83.8 0% 40.9% 16.7% 83.3% 34.7% 26.7% 83.3%

| WOU C | Daille - 35 | | nec | coru. o-s | | | | | | | | | | | | | | |
|-------|------------------|---|-------|-----------|------|-----|----|-----|------|----|-----|----|----|-----|----|-----|-----|-----|
| | | | | FG | 3P | FT | Re | bou | ınds | Fo | uls | TP | AS | то. | | Blo | cks | +/- |
| NO. | Name | | Min | M-A | M-A | M-A | OR | DR | TOT | PF | FD | IP | AS | 10 | 51 | BS | BA | +/- |
| 14 | Nate Laszewski | F | 32:06 | 2-5 | 0-3 | 1-1 | 0 | 7 | 7 | 1 | 5 | 5 | 0 | 2 | 0 | 1 | 0 | 12 |
| 1 | JJ Starling | G | 30:19 | 5-12 | 1-3 | 0-1 | 3 | 5 | 8 | 2 | 1 | 11 | 3 | 3 | 0 | 0 | 1 | 13 |
| 3 | Trey Wertz | G | 27:50 | 3-7 | 0-3 | 0-0 | 0 | 3 | 3 | 0 | 1 | 6 | 2 | 0 | 2 | 1 | 0 | 4 |
| 5 | Cormac Ryan | G | 31:48 | 2-9 | 1-6 | 1-1 | 0 | 0 | 0 | 2 | 1 | 6 | 1 | 1 | 1 | 0 | 0 | 5 |
| 23 | Dane Goodwin | G | 29:46 | 5-12 | 2-5 | 0-0 | 1 | 1 | 2 | 1 | 2 | 12 | 3 | 0 | 2 | 0 | 2 | 4 |
| 2 | Ven-Allen Lubin | | 15:42 | 1-4 | 0-0 | 0-0 | 0 | 3 | 3 | 1 | 0 | 2 | 1 | 0 | 1 | 1 | 1 | 13 |
| 10 | Marcus Hammond | | 24:19 | 6-11 | 3-7 | 0-1 | 0 | 3 | 3 | 1 | 1 | 15 | 3 | 0 | 1 | 1 | 0 | 19 |
| 4 | Alex Wade | | 01:38 | 0-1 | 0-0 | 0-0 | 0 | 0 | 0 | 0 | 0 | 0 | 0 | 0 | 0 | 0 | 0 | 2 |
| 12 | Tony Sanders Jr. | | 01:38 | 0-0 | 0-0 | 0-0 | 0 | 0 | 0 | 0 | 0 | 0 | 0 | 1 | 0 | 0 | 0 | 2 |
| 13 | Dom Campbell | | 01:38 | 0-0 | 0-0 | 0-0 | 0 | 2 | 2 | 0 | 0 | 0 | 0 | 0 | 0 | 0 | 0 | 2 |
| 24 | Robby Carmody | | 01:38 | 0-0 | 0-0 | 0-0 | 0 | 0 | 0 | 0 | 0 | 0 | 0 | 0 | 0 | 0 | 0 | 2 |
| 25 | Matt Zona | | 01:38 | 1-1 | 0-0 | 0-0 | 1 | 0 | -1 | 0 | 0 | 2 | 0 | 0 | 0 | 0 | 0 | 2 |
| Tean | n | | | | | | 1 | 2 | 3 | | | 0 | | 0 | | | | _ |
| Tota | ls | | | 25-62 | 7-27 | 2-4 | 6 | 26 | 32 | 8 | 11 | 59 | 13 | 7 | 7 | 4 | 4 | 16 |
| | | | | | | | | | | | | | | | | | | |

| , | | Shooti | ng By Pe | riod |
|---|-------------------|--------|-----------|------------|
| - | 1 st i | G% | 9-31 | 29.0% |
| 2 | 1 | BPT% | 2-16 | 12.5% |
| 3 | | -T% | 1-2 | 50% |
| 1 | 2 nd l | FG% | 16-31 | 51.6% |
| 5 | | 3PT% | 5-11 | 45.5% |
| 1 | 1 | FT% | 1-2 | 50% |
| 3 | GMI | FG% | 25-62 | 40.3% |
| 9 | ; | 3PT% | 7-27 | 25.9% |
| 2 | | FT% | 2-4 | 50.0% |
| 2 | 1 | Dead | Ball Rebo | unds: 0, 0 |
| > | l | | | |

7 (1st 11:14) 16 (2nd 1:51) Best Scoring Run 7(1st 11:14) 9(2nd 8:46) Lead Changes Time with Lead 13:58 21:47

| oints from | JU | ND | Perio | d by F | eriod 9 | Scoring |
|--------------|----|----|-------|--------|---------|---------|
| urnovers | 5 | 17 | | 1st | 2nd | TOT |
| aint | 20 | 34 | | | | - 10 |
| econd Chance | 4 | 6 | JU | 19 | 24 | 43 |
| ast Breaks | 2 | 7 | ND | 21 | 38 | 59 |
| ench | 15 | 19 | IND | 21 | 30 | 39 |

#14/16 MIAMI, 76 NOTRE DAME, 65

Dec. 30, 2022 Purcell Pavilion (South Bend, IN)

NC44

GAME

Miami (FL) at Notre Dame

| Miam | i (FL) - 76 | | Re | cord: 13 | 3-1 (4-0 |) | | | | | | | | | | | | | | | |
|------|-----------------|---|-------|----------|----------|-------|----|-----|-----|----|-----|----|----|----|----|-----|-----|------|---------------------|-----------|-----------|
| | | | | FG | 3P | FT | Re | bou | nds | Fo | uls | 1 | AS | | | Blo | cks | | Shoot | ing By Pe | eriod |
| NO. | Name | | Min | M-A | M-A | M-A | OR | DR | TOT | PF | FD | IP | AS | 10 | 51 | BS | BA | +/- | 1st FG% | 12-26 | 46.29 |
| 15 | Norchad Omier | F | 29:39 | 8-11 | 0-0 | 2-4 | 3 | 4 | 7 | 3 | 2 | 18 | 0 | 0 | 2 | 3 | 0 | 14 | 3PT% | 3-9 | 33.39 |
| 2 | Isaiah Wong | G | 35:57 | 4-11 | 0-4 | 7-7 | 1 | 3 | 4 | 1 | 5 | 15 | 3 | 2 | 1 | 0 | 1 | 13 | FT% | 6-10 | 609 |
| 11 | Jordan Miller | G | 34:28 | 4-9 | 0-1 | 4-8 | 4 | 4 | 8 | 3 | 5 | 12 | 2 | 2 | 2 | 0 | 1 | 10 | 2 nd FG% | 17-31 | 54.89 |
| 24 | Nijel Pack | G | 30:45 | 8-13 | 5-8 | 0-0 | 0 | 3 | 3 | 3 | 1 | 21 | 0 | 1 | 4 | 0 | 0 | 14 | 3PT% | 2-8 | 25.09 |
| 55 | Wooga Poplar | G | 19:03 | 2-5 | 0-1 | 0-0 | 0 | 2 | 2 | 0 | 0 | 4 | 1 | 0 | 0 | 0 | 2 | -2 | FT% | 7-10 | 709 |
| 0 | AJ Casey | | 10:21 | 0-0 | 0-0 | 0-0 | 0 | 3 | 3 | 0 | 0 | 0 | 0 | 1 | 0 | 0 | 0 | -3 | GM FG% | 29-57 | 50.99 |
| 4 | Bensley Joseph | | 23:23 | 1-6 | 0-3 | 0-0 | 0 | 1 | 1 | 0 | 0 | 2 | 0 | 2 | 0 | 0 | 0 | 2 | 3PT% | 5-17 | 29.49 |
| 1 | Anthony Walker | | 05:32 | 1-1 | 0-0 | 0-1 | 1 | 1 | 2 | 1 | 2 | 2 | 0 | 0 | 0 | 0 | 0 | 1 | FT% | 13-20 | 65.09 |
| 5 | Harlond Beverly | | 10:52 | 1-1 | 0-0 | 0-0 | 0 | 1 | 1 | 0 | 0 | 2 | 4 | 1 | 2 | 0 | 0 | 6 | Dead | Ball Rebo | ounds: 3. |
| Tear | n | | | | | | 0 | 1 | 1 | | | 0 | | 0 | | • | | | | | |
| Tota | ıls | | | 29-57 | 5-17 | 13-20 | 9 | 23 | 32 | 11 | 15 | 76 | 10 | 9 | 11 | 3 | 4 | 11 | | | |
| | | | | | | | | | | | | | Τ. | | | F | N.I | ONIE | | | |

ord: 86 (93)

FG 3P FT Rebounds Fouls 18.4 M OR TOR TOR FP P0
3-8 25 1-11 2 7 9 2 3
3-8 25 1-11 2 7 9 2 3
4-9 35 00 0 0 0 0 2 2
6-9 35 00 0 3 3 4 0
2-10 28 2 0 9 9 0 2
7-11 0-1 00 0 1 1 2 0 0
4-8 25 22 1 1 0 2 1 2
4-8 25 22 1 1 0 1 2 1
0-0 0 0 0 1 1 2 1
2 1 2 1 | FG | Max | NO. Name

14 Nate Laszewski
1 JJ Starling
3 Trey Wertz
5 Cormac Ryan
23 Dane Goodwin
2 Ven-Allen Lubin
10 Marcus Hammond
13 Dom Campbell Shootin
st FG%
3PT%
FT%
apT%
3PT%
FF%
SPT%
SPT%
FF% F 31:54 G 20:24 G 32:12 G 35:11 G 30:20 18:46 27:32 03:41 40.09 80% 41.4% 35.7% 100% 44.6% 37.5% 85.7%

| | MIA | ND |
|------------------|---------------------------|--------------------------|
| Biggest lead | 14 (2 nd 5:59) | 3 (1 st 0:49) |
| Best Scoring Run | 9(2 nd 8:28) | 8(1st 5:36) |
| Lead Changes | 4 | |
| Times Tied | 3 | |
| Time with Lead | 34:53 | 02:43 |

| Points from | MIA | ND | Period | by P | eriod S | Scoring |
|---------------|-----|----|--------|------|---------|---------|
| Turnovers | 25 | 7 | | 1st | 2nd | TOT |
| Paint | 42 | 30 | | 33 | | 70 |
| Second Chance | 9 | 10 | MIA | 33 | 43 | 76 |
| Fast Breaks | 10 | 0 | ND | 34 | 31 | 65 |
| Bench | 6 | 17 | ND | 34 | 31 | 60 |

NOTRE DAME, 63

BOSTON COLLEGE, 70

Jan. 3, 2023 Conte Forum (Chestnut Hill, Mass.)

NC44

38.5% 75% 31.0% 31.3% 33.3% 40.0% 34.5% 50.0%

Shooting By Period
18 FG% 15-25 60.0%
3PT% 1-4 25.0%
FT% 3-6 50%
2nd FG% 13-29 44.8%
3PT% 1-8 12.5%
FT% 9-13 69.2%
GM FG% 28-54 51.9%
3PT% 2-12 16.7%
FT% 12-19 63.2%

NC44

GAME

50.0% 50.0% 44.4% 45.5% 33.3% 70% 47.7% 42.1% 57.9% 16-32 5-10 4-9 15-33 3-9 7-10 31-65 8-19 11-19

BIOCKS
BS BA

0 0 0
0 3
1 0 0
0 0
0 0
0 0
0 0
0 0 NO. Name NO. Name

14 Nate Laszewski

1 JJ Starling

3 Trey Wertz

5 Cormac Ryan

23 Dane Goodwin

2 Ven-Allen Lubin

10 Marcus Hammond

25 Matt Zona 3PT% FT% d FG% 3PT% FT% M FG% 3PT% FT% 5-13 3-4 9-29 5-16 2-6 24-60 10-29 5-10

| Tear | n | | | | | | 0 | 2 | 2 | | | 0 | | 0 | | | | |
|-------|------------------------|---|-------|----------|---------|------|----|-----|------|----|-----|----|----|------|------|-----|-------|-----|
| Tota | ls | | | 24-60 | 10-29 | 5-10 | 6 | 22 | 28 | 17 | 12 | 63 | 10 | 5 | 5 | 1 | 3 | -7 |
| | | | | | | | | | | | | | Te | echr | ical | Fou | ls::N | ONE |
| Bosto | n College - 70 | | Red | cord: 8- | 7 (2-2) | | | | | | | | | | | | | |
| | | | | FG | 3P | FT | Re | bou | ınds | Fo | uls | TP | AS | то | от | Blo | cks | +/- |
| NO. | Name | | Min | M-A | M-A | M-A | OR | DR | TOT | PF | FD | 11 | АЗ | 10 | 31 | BS | BA | +/- |
| 1 | T.J. Bickerstaff | F | 15:40 | 1-1 | 0-0 | 0-2 | 1 | 3 | 4 | 1 | 1 | 2 | 0 | 2 | 0 | 0 | 0 | -10 |
| 10 | Prince Aligbe | F | 24:28 | 5-8 | 0-2 | 5-6 | 2 | 5 | 7 | 1 | 3 | 15 | 1 | 2 | 0 | 0 | 0 | 0 |
| 3 | Jaeden Zackery | G | 36:41 | 7-10 | 1-2 | 3-5 | 1 | 3 | 4 | 3 | 4 | 18 | 3 | 1 | 0 | 0 | 0 | 7 |
| 5 | DeMarr Langford Jr. | G | 35:58 | 1-6 | 0-0 | 2-2 | 1 | 6 | 7 | 0 | 2 | 4 | 8 | 1 | 0 | 0 | 0 | 8 |
| 11 | Makai Ashton-Langford | G | 32:11 | 5-12 | 1-4 | 1-2 | 0 | 1 | 1 | 2 | 2 | 12 | 2 | 2 | 0 | 1 | 1 | 3 |
| 12 | Quinten Post | | 24:42 | 5-9 | 0-1 | 0-0 | 2 | 7 | 9 | 0 | 3 | 10 | 1 | 1 | 0 | 2 | 0 | 17 |
| 24 | C _v I Penha | | 08:53 | 1-2 | 0-1 | 1-2 | 0 | 0 | 0 | 1 | 2 | 3 | 0 | 0 | 1 | 0 | 0 | 4 |

| | | | FG | 3P | FI | He | pou | ınas | Fo | uis | TD | AS | TO | ОТ | BIO | CKS | +/- |
|------|-------------------------|-------|-------|------|-------|----|-----|------|----|-----|-----|----|-----|----|-----|-------|------|
| NO. | Name | Min | M-A | M-A | M-A | OR | DR | TOT | PF | FD | 1,6 | M3 | 1.0 | 31 | BS | ВА | +/- |
| 1 | T.J. Bickerstaff | 15:40 | 1-1 | 0-0 | 0-2 | 1 | 3 | 4 | 1 | 1 | 2 | 0 | 2 | 0 | 0 | 0 | -10 |
| 10 | Prince Aligbe I | 24:28 | 5-8 | 0-2 | 5-6 | 2 | 5 | 7 | 1 | 3 | 15 | 1 | 2 | 0 | 0 | 0 | 0 |
| 3 | Jaeden Zackery C | 36:41 | 7-10 | 1-2 | 3-5 | 1 | 3 | 4 | 3 | 4 | 18 | 3 | 1 | 0 | 0 | 0 | 7 |
| 5 | DeMarr Langford Jr. 0 | 35:58 | 1-6 | 0-0 | 2-2 | 1 | 6 | 7 | 0 | 2 | 4 | 8 | 1 | 0 | 0 | 0 | 8 |
| 11 | Makai Ashton-Langford C | 32:11 | 5-12 | 1-4 | 1-2 | 0 | 1 | 1 | 2 | 2 | 12 | 2 | 2 | 0 | 1 | 1 | 3 |
| 12 | Quinten Post | 24:42 | 5-9 | 0-1 | 0-0 | 2 | 7 | 9 | 0 | 3 | 10 | 1 | 1 | 0 | 2 | 0 | 17 |
| 24 | CJ Penha | 08:53 | 1-2 | 0-1 | 1-2 | 0 | 0 | 0 | 1 | 2 | 3 | 0 | 0 | 1 | 0 | 0 | 4 |
| 45 | Mason Madsen | 15:10 | 2-4 | 0-2 | 0-0 | 0 | 2 | 2 | 1 | 0 | 4 | 2 | 0 | 0 | 0 | 0 | 3 |
| 21 | Devin McGlockton | 06:17 | 1-2 | 0-0 | 0-0 | 0 | 3 | 3 | 3 | 0 | 2 | 0 | 0 | 0 | 0 | 0 | 3 |
| Tear | n | | | | | 1 | 3 | 4 | | | 0 | | 0 | | | | |
| Tota | ls | | 28-54 | 2-12 | 12-19 | 8 | 33 | 41 | 12 | 17 | 70 | 17 | 9 | 1 | 3 | 1 | 7 |
| | - | | | | | | | | | | | - | | | F | L N I | ONIE |

| 21 Devin McGlor | ekton | 06:17 | 1-2 | 0-0 | 0-0 | 0 | 3 | 3 | 3 | 0 | 2 | 0 | 0 | 0 | 0 (|) | 3 |
|------------------|----------------------------|--------------------|-------|------|---------|-----|-----|----|----|-----|------|-----|-----|------|---------|-----|-----|
| Team | | | | | | 1 | 3 | 4 | | | 0 | | 0 | | | | |
| Totals | | | 28-54 | 2-12 | 12-19 | 8 | 33 | 41 | 12 | 17 | 70 | 17 | 9 | 1 | 3 1 | | 7 |
| | | | | | | | | | | | | Te | chn | ical | Fouls: | :NO | ONE |
| | ND | В | С | Dain | ts fron | _ | L | D | вс | 1 = | | | _ | | | _ | |
| Biggest lead | 10 (2 nd 17:53) | 7 (2nd | 0.50) | | | 1 | - | _ | - | P | erio | | | | Scoring | 3 | |
| | | , | / | | overs | | | _ | 4 | 11 | | 1st | 2 | nd | TOT | | |
| Best Scoring Run | 7(1 st 17:06) | 10(2 ^{nc} | 0:20) | Pain | t | | 2 | 4 | 38 | IГ. | | | Т | | | ٦. | |
| Lead Changes | 1 | | | Seco | nd Ch | anc | 9 4 | 4 | 7 | 111 | ND | 38 | 1 | 25 | 63 | | |
| Times Tied | 1 | | | Fast | Break | 5 | - | 5 | 8 | 1 . | вс | 0.4 | , | 20 | 70 | 1 | |
| Time with Lead | 37:19 | 01: | 43 | Ben | ch | | 1 | 3 | 19 |] L | вС | 34 | 1 | 36 | 70 | _ | |

Jan. 7, 2023 Dean E. Smith Center (Chapel Hill, NC)

16

| Notre | Dame - 64 | | recora: 8- | 8 (0-5) | | | | | | | | | | | | | | | | |
|-------|------------------|------|------------|---------|------|----|------|------|------|------|------|------|-------|-----|-----|--------------------|-------|---------------------|------------|-------------|
| | | | FG | 3P | FT | Re | ebou | ınds | Fo | uls | Ŧ | | то | ОТ. | Blo | cks | | Shoo | ting By P | eriod |
| NO. | Name | Min | M-A | M-A | M-A | OR | DR | TOT | PF | FD | IP | AS | 10 | 51 | BS | BA | +/- | 1st FG% | 12-31 | 38.7% |
| 14 | Nate Laszewski | 33:5 | 9 7-10 | 1-1 | 2-3 | 2 | 6 | 8 | 2 | 3 | 17 | 0 | 1 | 0 | 0 | 0 | -16 | 3PT9 | 4-8 | 50.0% |
| 1 | JJ Starling (| 30:0 | 2 4-10 | 1-4 | 1-3 | 1 | 2 | 3 | 1 | 2 | 10 | 3 | 2 | 2 | 0 | 3 | -17 | FT% | 0-3 | 0% |
| 5 | Cormac Ryan (| 27:5 | 8 3-12 | 2-5 | 0-0 | 1 | 5 | 6 | 2 | 0 | 8 | 2 | 2 | 1 | 1 | 0 | -11 | 2 nd FG% | 13-29 | 44.8% |
| 10 | Marcus Hammond 0 | 25:2 | 3 2-8 | 2-4 | 1-4 | 0 | 0 | 0 | 1 | 3 | 7 | 3 | 1 | 1 | 0 | 2 | -12 | 3PT ⁹ | 3-10 | 30.0% |
| 23 | Dane Goodwin (| 36:3 | 8 5-10 | 0-1 | 0-0 | 0 | 7 | 7 | 3 | 3 | 10 | 1 | 0 | 0 | 0 | 1 | -10 | FT% | 7-11 | 63.6% |
| 3 | Trey Wertz | 29:2 | 8 2-6 | 1-3 | 2-2 | 1 | 2 | 3 | 1 | 1 | 7 | 2 | 1 | 0 | 0 | 0 | -10 | GM FG% | 25-60 | 41.7% |
| 25 | Matt Zona | 06:2 | 1 1-1 | 0-0 | 0-0 | 0 | 0 | 0 | 1 | 0 | 2 | 0 | 1 | 0 | 0 | 0 | -8 | 3PT ⁹ | 7-18 | 38.9% |
| 13 | Dom Campbell | 07:1 | 1 1-3 | 0-0 | 1-2 | 1 | 1 | 2 | 5 | 2 | 3 | 0 | 0 | 0 | 0 | 0 | -2 | FT% | 7-14 | 50.0% |
| 12 | Tony Sanders Jr. | 01:3 | 0-0 | 0-0 | 0-0 | 0 | 0 | 0 | 0 | 0 | 0 | 0 | 0 | 0 | 0 | 0 | 0 | Dea | d Ball Reb | ounds: 3, 1 |
| 24 | Robby Carmody | 01:3 | 0-0 | 0-0 | 0-0 | 0 | 0 | 0 | 0 | 0 | 0 | 0 | 0 | 1 | 0 | 0 | 1 | | | |
| Tear | n | | • | | | 1 | 2 | 3 | | | 0 | | 0 | | | | | | | |
| Tota | ls | | 25-60 | 7-18 | 7-14 | 7 | 25 | 32 | 16 | 14 | 64 | 11 | 8 | 5 | 1 | 6 | -17 | | | |
| | | | | | | | Ter | hnic | al F | ouls | ··Bv | an 2 | 1d7.2 | 1Ca | mnh | ell 2 ⁿ | d7-21 | | | |

NOTRE DAME, 64

NORTH CAROLINA, 81

| | | | | | | | | Tecl | hnica | l Fo | uls | :Rya | ın 2 ^{nı} | 7:2 | 1Car | npbe | ll 2 nd | 7:21 | |
|-------|------------------|---|-------|----------|---------|-------|----|------|-------|------|-----|------|--------------------|-----|------|------|--------------------|------|---------------------|
| North | Carolina - 81 | | Re | cord: 11 | -5 (3-2 |) | | | | | | | | | | | | | |
| | | | | FG | 3P | FT | Re | bou | nds | Fo | uls | TP | AS | то | от | Blo | cks | +/- | Shootin |
| NO. | Name | | Min | M-A | M-A | M-A | OR | DR | TOT | PF | FD | 115 | AS | 10 | 31 | BS | BA | +/- | 1 st FG% |
| 5 | Armando Bacot | F | 31:21 | 9-17 | 0-0 | 3-7 | 6 | 7 | 13 | 2 | 7 | 21 | 4 | 2 | 0 | 2 | 0 | 9 | 3PT% |
| 0 | Seth Trimble | G | 23:03 | 1-2 | 0-1 | 1-4 | 0 | 3 | 3 | 2 | 2 | 3 | 4 | 2 | 0 | 2 | 0 | 7 | FT% |
| 1 | Leaky Black | G | 22:40 | 2-7 | 0-2 | 0-0 | 1 | 6 | 7 | 2 | 0 | 4 | 3 | 0 | 2 | 2 | 0 | 13 | 2 nd FG% |
| 2 | Caleb Love | G | 36:07 | 6-16 | 3-6 | 3-3 | 0 | 3 | 3 | 3 | 2 | 18 | 2 | 1 | 2 | 0 | 1 | 17 | 3PT% |
| 4 | RJ Davis | G | 36:13 | 5-11 | 2-4 | 1-2 | 0 | 5 | 5 | 2 | 1 | 13 | 5 | 1 | 3 | 0 | 0 | 14 | FT% |
| 14 | Puff Johnson | | 22:08 | 4-5 | 2-3 | 1-1 | 2 | 4 | 6 | 2 | 1 | 11 | 1 | 0 | 0 | 0 | 0 | 13 | GM FG% |
| 11 | D'Marco Dunn | | 15:19 | 2-2 | 1-1 | 2-2 | 1 | 0 | 1 | 1 | 1 | 7 | 0 | 0 | 0 | 0 | 0 | 5 | 3PT% |
| 13 | Jalen Washington | | 06:22 | 1-2 | 0-0 | 0-0 | 1 | 2 | 3 | 1 | 0 | 2 | 0 | 2 | 0 | 0 | 0 | 7 | FT% |
| 22 | Justin McKoy | | 03:47 | 0-1 | 0-1 | 0-0 | 0 | 0 | 0 | 0 | 0 | 0 | 0 | 0 | 0 | 0 | 0 | 2 | Dead I |
| 3 | Dontrez Styles | | 01:30 | 0-0 | 0-0 | 0-0 | 0 | 0 | 0 | 0 | 0 | 0 | 0 | 0 | 0 | 0 | 0 | -1 | |
| 24 | Tyler Nickel | | 01:30 | 1-2 | 0-1 | 0-0 | 1 | 0 | 1 | 0 | 0 | 2 | 0 | 0 | 0 | 0 | 0 | -1 | |
| Tear | n | | | | | - | 1 | 2 | 3 | | | 0 | | 0 | | • | | | |
| Tota | ils | | | 31-65 | 8-19 | 11-19 | 13 | 32 | 45 | 15 | 14 | 81 | 19 | 8 | 7 | 6 | 1 | 17 | |

| | | | | | | | | | U.L.O. O. | | | |
|------------------|--------------|---------------------------|---------------|----|-----|--------|---|-----|-----------|--|--|--|
| | ND | UNC | n · · · | ND | | | | | | | | |
| Biggest lead | 0.48140.40 | 18 (2 nd 1:33) | Points from | | UNC | Period | I by Period Scoring 1st 2nd TOT 28 36 64 41 40 81 | | | | | |
| | | | Turnovers | 12 | 13 | | 1st | 2nd | TOT | | | |
| Best Scoring Run | 7(1st 13:10) | 9(1 st 8:05) | Paint | 26 | 36 | | | | | | | |
| Lead Changes | | 4 | Second Chance | 9 | 12 | ND | 28 | 36 | 64 | | | |
| Times Tied | | 2 | Fast Breaks | 4 | 9 | UNC | | 40 | 04 | | | |
| Time with Lead | 02:51 | 34:22 | Bench | 12 | 22 | UNC | 41 | 40 | 81 | | | |
| | • | | | | | | | - | | | | |

GEORGIA TECH, 72

NOTRE DAME, 73 (OT)

Jan. 10, 2023 Purcell Pavilion (South Bend, IN)



Georgia Tech at Notre Dame

37.59

48.1% 33.3% 87.5% 28.6% 33.3% 100% 40.9% 29.6%

83.3%

36.0%
44.4%
66.7%
46.7%
23.1%
80%
50.0%
100.0%
42.4%
37.5%
73.7%

| | | | | FG | 3P | FT | Re | bou | ınds | Fo | uls | ΤP | AS | то | от | Blo | cks | +/- |
|------|------------------------|---|-------|-------|------|-------|----|-----|------|----|-----|----|----|------|------|-----|-------|-----|
| NO. | Name | | Min | M-A | M-A | M-A | OR | DR | TOT | PF | FD | 11 | AS | 10 | 31 | BS | ВА | +/- |
| 4 | Ja'von Franklin | F | 44:57 | 5-7 | 0-0 | 2-4 | 6 | 6 | 12 | 1 | 3 | 12 | 3 | 0 | 1 | 4 | 0 | 2 |
| 24 | Rodney Howard | С | 13:02 | 1-3 | 0-0 | 0-0 | 2 | 1 | 3 | 2 | 0 | 2 | 0 | 1 | 1 | 0 | 0 | -12 |
| 0 | Lance Terry | G | 34:55 | 1-9 | 0-4 | 2-2 | 0 | 2 | 2 | 3 | 3 | 4 | 1 | 0 | 1 | 0 | 3 | -13 |
| 3 | Dallan "Deebo" Coleman | G | 27:11 | 2-8 | 0-6 | 2-2 | 0 | 4 | 4 | 2 | 3 | 6 | 1 | 1 | 0 | 0 | 0 | -3 |
| 13 | Miles Kelly | G | 39:06 | 3-10 | 3-7 | 2-2 | 1 | 2 | 3 | 2 | 1 | 11 | 1 | 4 | 3 | 0 | 0 | 2 |
| 5 | Deivon Smith | | 36:10 | 7-12 | 2-4 | 0-0 | 2 | 8 | 10 | 4 | 4 | 16 | 7 | 4 | 0 | 1 | 2 | 7 |
| 11 | Tristan Maxwell | | 11:01 | 1-5 | 1-3 | 0-0 | 0 | 2 | 2 | 2 | 0 | 3 | 0 | 1 | 0 | 0 | 0 | 11 |
| 1 | Kyle Sturdivant | | 18:38 | 7-12 | 2-3 | 2-2 | 0 | 2 | 2 | 2 | 1 | 18 | 1 | 0 | 1 | 0 | 1 | 1 |
| Tear | n | | | | | | 3 | 1 | 4 | | | 0 | | 3 | | | | |
| Tota | ls | | | 27-66 | 8-27 | 10-12 | 14 | 28 | 42 | 18 | 15 | 72 | 14 | 14 | 7 | 5 | 6 | -1 |
| | - | | | | | | | | | | | | Te | echn | ical | Fou | ls::N | ONE |

Record: 8-8 (1-5)

| Notre | Dame - 73 | | Re | cord: 9- | 8 (1-5) | | | | | | | | | | | | | | | |
|-------|----------------|---|-------|----------|---------|-------|----|------|------|----|-----|----|----|----|-----|-----|-----|-----|---------------------|----------|
| | | | | FG | 3P | FT | Re | ebou | ınds | Fo | uls | TP | 40 | то | ОТ. | Blo | cks | +/- | Shootii | ng By Pe |
| NO. | Name | | Min | M-A | M-A | M-A | OR | DR | TOT | PF | FD | IP | AS | 10 | 51 | BS | BA | +/- | 1st FG% | 9-25 |
| 14 | Nate Laszewski | F | 41:41 | 4-8 | 1-4 | 5-6 | 0 | 7 | 7 | 3 | 6 | 14 | 1 | 2 | 2 | 1 | 1 | -2 | 3PT% | 4-9 |
| 3 | Trey Wertz | G | 36:31 | 2-7 | 2-4 | 0-2 | 0 | 4 | 4 | 3 | 1 | 6 | 3 | 0 | 1 | 1 | 0 | 7 | FT% | 8-12 |
| 5 | Cormac Ryan | G | 39:39 | 5-12 | 1-4 | 0-0 | 1 | 1 | 2 | 1 | 2 | 11 | 3 | 1 | 2 | 2 | 2 | 7 | 2 nd FG% | 14-30 |
| 10 | Marcus Hammond | G | 19:55 | 2-6 | 2-5 | 1-1 | 0 | 0 | 0 | 1 | 1 | 7 | 0 | 2 | 0 | 1 | 0 | -14 | 3PT% | 3-13 |
| 23 | Dane Goodwin | G | 41:34 | 6-11 | 1-3 | 6-7 | 2 | 10 | 12 | 2 | 5 | 19 | 2 | 3 | 1 | 1 | 1 | -3 | FT% | 4-5 |
| 1 | JJ Starling | | 38:22 | 6-12 | 2-4 | 2-3 | 1 | 2 | 3 | 4 | 3 | 16 | 3 | 4 | 1 | 0 | 0 | 8 | :OT FG% | 2-4 |
| 25 | Matt Zona | | 03:11 | 0-0 | 0-0 | 0-0 | 0 | 0 | 0 | 1 | 0 | 0 | 0 | 1 | 0 | 0 | 0 | 4 | 3PT% | 2-2 |
| 13 | Dom Campbell | | 04:07 | 0-3 | 0-0 | 0-0 | 2 | 1 | 3 | 0 | 0 | 0 | 0 | 0 | 0 | 0 | -1 | -2 | FT% | 2-2 |
| Tea | m | | | | | | 1 | 1 | 2 | | | 0 | | 1 | | | | | GM FG% | 25-59 |
| Tota | nls | | | 25-59 | 9-24 | 14-19 | 7 | 26 | 33 | 15 | 18 | 73 | 12 | 14 | 7 | 6 | 5 | 1 | 3PT% | 9-24 |
| | | | | | | | | | | _ | | | | | | F | I N | ONE | FT% | 14-19 |

| | GT | ND | Points from | GT | ND | _ | | | | |
|------------------|--------------------------|---------------------------|---------------|----|----|------|------|-------|--------|--------|
| Biggest lead | 7 (48] 47.00) | 9 (2 nd 16:06) | | ū | - | Peri | oa b | y Per | loa So | coring |
| 33 | , | , | Turnovers | 17 | 18 | | 1st | 2nd | OT1 | TOT |
| Best Scoring Run | 8(2 nd 10:31) | 11(1 st 12:55) | Paint | 32 | 28 | | | | - | 70 |
| Lead Changes | 1 | 13 | Second Chance | 14 | 6 | GT | 29 | 36 | / | 72 |
| Times Tied | 1 | 0 | Fast Breaks | 6 | 4 | ND | 30 | 35 | 8 | 73 |
| Time with I ead | 20:00 | 16:37 | Rench | 37 | 16 | ND | 30 | 35 | 8 | /3 |

NOTRE DAME, 73 SYRACUSE, 78

Jan. 14, 2023 JMA Wireless Dome (Syracuse, NY)

NC44

GAME

Official Basketball Box Score -Notre Dame at Syracu 01/14/23 JMA Wireless Dome, Syr 2022-23 Men's Basketball

| Notre | Dame - 73 | | Re | cord: 9-9 | 3 (1-6) | | | | | | | | | | | | | | | | | |
|-------|-----------------|---|-------|-----------|---------|-----|----|------|------|----|-----|----|----|------|------|-----|------|-----|-----------------|---------|-----------|------------|
| | | | | FG | 3P | FT | Re | ebou | ınds | Fo | uls | TP | 40 | то | ОТ. | Blo | cks | | | Shootii | ng By Pe | riod |
| NO. | Name | | Min | M-A | M-A | M-A | OR | DR | TOT | PF | FD | IP | AS | 10 | SI | BS | BA | +/- | 1 st | FG% | 14-26 | 53.8% |
| 14 | Nate Laszewski | F | 35:46 | 5-8 | 3-5 | 1-1 | 2 | 8 | 10 | 4 | 2 | 14 | 3 | 0 | 0 | 1 | 0 | 1 | | 3PT% | 9-18 | 50.0% |
| 1 | JJ Starling | G | 26:44 | 3-10 | 0-3 | 0-0 | 0 | 0 | 0 | 4 | 1 | 6 | 2 | 0 | 0 | 0 | -1 | -7 | | FT% | 3-4 | 75% |
| 3 | Trey Wertz | G | 38:07 | 4-9 | 4-8 | 0-0 | 1 | 6 | 7 | 1 | 0 | 12 | 4 | 1 | 0 | 0 | 1 | -6 | 2 nd | FG% | 13-33 | 39.4% |
| 5 | Cormac Ryan | G | 26:13 | 1-6 | 1-5 | 0-0 | 0 | 2 | 2 | 4 | 1 | 3 | 3 | 0 | 1 | 2 | 2 | 3 | | 3PT% | 6-19 | 31.6% |
| 23 | Dane Goodwin | G | 38:38 | 6-13 | 3-9 | 0-0 | 1 | 1 | 2 | 2 | 0 | 15 | 6 | 1 | 2 | 0 | 1 | -5 | | FT% | 1-1 | 100% |
| 10 | Marcus Hammond | | 22:36 | 6-10 | 4-7 | 2-2 | 0 | 1 | 1 | 2 | 3 | 18 | 3 | 0 | 0 | 0 | 0 | -9 | GM | FG% | 27-59 | 45.8% |
| 2 | Ven-Allen Lubin | | 11:56 | 2-3 | 0-0 | 1-2 | 1 | 2 | 3 | 2 | 3 | 5 | 0 | 1 | 0 | 0 | 1 | -2 | | зрт% | 15-37 | 40.5% |
| Tear | n | | | | | • | 3 | 1 | 4 | | | 0 | | 2 | | • | | | | FT% | 4-5 | 80.0% |
| Tota | ls | | | 27-59 | 15-37 | 4-5 | 8 | 21 | 29 | 19 | 10 | 73 | 21 | 5 | 3 | 3 | 6 | -5 | _ | Dead | Ball Rebo | unds: 0, 0 |
| | | | | | | | | | | | | | Te | echn | ical | Fou | s::N | ONE | | | | |

| cuse - 78 | | Re | cord: 12 | -6 (5-2 |) | | | | | | | | | | | | | | | |
|-------------------|---|---|---|---------|-------|------|------|------|------|------|------|------|---|------|------|------|------|--------------------|------------|-----------|
| | | | FG | 3P | FT | Re | bou | ınds | Fo | uls | TD | • | τ0 | от. | Blo | cks | | Sh | ootii | ng By Pe |
| Name | | Min | M-A | M-A | M-A | OR | DR | TOT | PF | FD | IP | AS | 10 | 51 | BS | BA | +/- | 1 st FG | % | 14-31 |
| Chris Bell | F | 34:16 | 6-9 | 5-8 | 0-0 | 0 | 3 | 3 | 1 | 0 | 17 | 0 | 0 | 0 | 0 | 0 | 9 | 3P | T% | 5-13 |
| Benny Williams | F | 10:52 | 2-4 | 1-1 | 0-0 | 0 | 3 | 3 | 0 | 0 | 5 | 1 | 1 | 0 | 0 | 0 | -6 | FT | % | 3-3 |
| Jesse Edwards | С | 36:02 | 5-9 | 0-0 | 3-4 | 4 | 11 | 15 | 3 | 5 | 13 | 4 | 2 | 0 | 4 | 1 | 2 | 2 nd FG | % | 14-23 |
| Judah Mintz | G | 37:57 | 3-9 | 0-3 | 8-10 | 0 | 0 | 0 | 2 | 9 | 14 | 8 | 1 | 0 | 0 | 0 | 6 | 3P | T% | 3-6 |
| Joseph Girard III | G | 31:23 | 2-9 | 1-5 | 2-2 | 0 | 2 | 2 | 0 | 1 | 7 | 4 | 2 | 0 | 0 | 2 | -1 | FT | % | 11-15 |
| Maliq Brown | | 29:08 | 7-8 | 0-0 | 1-2 | 3 | 3 | 6 | 2 | 3 | 15 | 2 | 0 | 1 | 2 | 0 | 11 | GM FG | % | 28-54 |
| Justin Taylor | | 12:17 | 2-5 | 1-2 | 0-0 | 0 | 2 | 2 | 0 | 0 | 5 | 1 | 0 | 0 | 0 | 0 | 2 | 3P | T% | 8-19 |
| Symir Torrence | | 04:07 | 0-0 | 0-0 | 0-0 | 0 | 0 | 0 | 1 | 1 | 0 | 0 | 0 | 0 | 0 | 0 | -1 | FT | % | 14-18 |
| Mounir Hima | | 03:58 | 1-1 | 0-0 | 0-0 | 1 | 0 | 1 | 1 | 0 | 2 | 1 | 0 | 0 | 0 | 0 | 3 | D | ead | Ball Rebo |
| m | | | - | • | | 1 | 1 | 2 | | | 0 | | 0 | | • | | | | | |
| nls | | | 28-54 | 8-19 | 14-18 | 9 | 25 | 34 | 10 | 19 | 78 | 21 | 6 | 1 | 6 | 3 | 5 | | | |
| | | | | | | | | | • | | | Τe | chn | ical | Foul | s::N | ONE | | | |
| | Benny Williams Jesse Edwards Judah Mintz Joseph Girard III Maliq Brown Justin Taylor Symir Torrence | Name Chris Bell F Benny Williams F Jesse Edwards C Judah Mintz G Joseph Girard III G Malig Brown Justin Taylor Symir Torrence Mounir Hima | Name Min Chris Bell F 34:16 Benny Williams F 10:52 Jesse Edwards C 36:02 Judah Mintz G 37:57 Joseph Girard III G 37:57 Joseph Girard III G 31:28 Justin Taylor 29:08 Justin Taylor 12:17 Symir Torrence 04:07 Mounir Hima 03:58 | Name | Name | Name | Name | Name | Name | Name | Name | Name | Name Indicate the property of the pro | Name | Name | Name | Name | Name | Name Min | Name |

| | ND | SYR | | | | | | | |
|------------------|----------------------------|-------------------------|---------------|----|-----|--------|------|---------|--------|
| Biggest lead | 12 (2 nd 12:54) | e cond o oo | Points from | ND | SYR | Period | by P | eriod S | coring |
| | , | 5 (2.000:20) | Turnovers | 5 | 7 | | 1st | 2nd | TOT |
| Best Scoring Run | 6(1st 12:56) | 7(2 nd 7:36) | Paint | 20 | 36 | | | | |
| Lead Changes | 11 | | Second Chance | 8 | 16 | ND | 40 | 33 | 73 |
| Times Tied | 8 | | Fast Breaks | 5 | 4 | SYR | 36 | 42 | 78 |
| Time with Lead | 26:19 | 07:13 | Bench | 23 | 22 | STR | 36 | 42 | 78 |

Lead Changes Times Tied Time with Lead

FLORIDA ST, 84

NOTRE DAME, 71

Jan. 17, 2023 Purcell Pavilion (South Bend, IN)



Official Basketball Box Score - Final Florida St. at Notre Dame

45.2% 33.3% 87.5% 59.1% 50.0% 76.2% 50.9% 38.9% 79.3%

35.5% 25.0% 66.7% 41.7% 30.0% 75% 38.8% 28.1% 71.4%

| Shooting By Per |
| 1st FG% | 14-31 |
| 3PT% | 4-12 |
| FT% | 7-8 |
| 1st FG% | 13-22 |
| 3PT% | 3-6 |
| FT% | 16-21 |
| 3M FG% | 27-53 |
| 3PT% | 7-18 |
| FT% | 23-29 |
| Dearf Ball Babe

Shooting By Pi
st FG% 11-31
3PT% 3-12
FT% 4-6
and FG% 15-36
3PT% 6-20
FT% 6-8
iM FG% 26-67
3PT% 9-32
FT% 10-14

FG 3P M-A M-A 4-6 0-0 4-6 1-2 3-6 0-1 6-13 4-8 5-10 1-3 0-0 0-0 2-4 0-1 0-2 0-2 1-2 0-0 NO. Name
3 Cameron Corhen
1 Jalen Warley
4 Caleb Mills
22 Darin Green Jr.
35 Matthew Cleveland
5 De'Ante Green
11 Baba Miller
0 Chandler Jackson
12 Tom House
24 Naheem McLeod Rebounds Founds Rebounds Rebou Min 29:09 34:18 23:14 35:59 36:52 05:14 18:14 08:51 02:32 M-A 2-2 8-10 5-5 4-4 3-6 1-2 0-0 0-0 27-53 7-18 23-29 7 35 42 13 18 84 14 12 0 6 0 13 Technical Fouls::NONE Totals

Notre Dame - 71 | New NO. Name

14 Nate Laszewski
1 JJ Starling
3 Trey Wertz
5 Cormac Ryan
23 Dane Goodwin
10 Marcus Hammond
2 Ven-Allen Lubin
25 Matt Zona
Team 0 2 2 0 0 0 26-67 9-32 10-14 8 21 29 18 13 71 10 4 7 0 6 -13

| | FSU | ND | ī |
|------------------|----------------------------|---------------------------|----|
| Biggest lead | 24 (1 st 11:05) | 0 (1 st 20:00) | ł |
| Best Scoring Run | 13(1st 16:17) | 10(2 nd 3:23) | 1 |
| Lead Changes | 0 | | 1 |
| Times Tied | 0 | | ١Ī |
| Time with Lead | 39:36 | 00:00 | П |

| Points from | FSU | ND | l | Period | by P | eriod S | Scoring |
|---------------|-----|----|---|--------|------|---------|---------|
| Turnovers | 10 | 14 | | | 1st | 2nd | TOT |
| Paint | 28 | 30 | | | 39 | 45 | 84 |
| Second Chance | 4 | 9 | | FSU | 39 | 45 | 84 |
| Fast Breaks | 8 | 7 | | ND | 29 | 42 | 71 |
| Bench | 12 | 20 | | ND | 29 | 42 | 7.1 |

GAME

BOSTON COLLEGE,

NOTRE DAME,

Jan. 21, 2023 Purcell Pavilion (South Bend, IN)

NOTRE DAME GAME BY GAME COMPARISON

| | | | | Total | | 3-Pointe | ers | Free thi | rows | | Rebo | ounds | | | | | | | | |
|--------------------|------------|-------|-----|----------|------|----------|------|----------|------|-----|------|-------|------|-----|-----|-----|-----|-----|------|------|
| Opponent | Date | Score | | FG-FGA | PCT | 3FG-3FGA | PCT | FT-FTA | PCT | OFF | DEF | TOT | AVG | PF | Α | то | BLK | STL | PTS | AVG |
| Radford | 11/10/2022 | 79-76 | W | 25-48 | .521 | 8-22 | .364 | 21-25 | .840 | 6 | 26 | 32 | 32.0 | 15 | 11 | 10 | 1 | 3 | 79 | 79.0 |
| Youngstown St. | 11/13/2022 | 88-81 | W | 33-55 | .600 | 8-15 | .533 | 14-15 | .933 | 7 | 25 | 32 | 32.0 | 11 | 11 | 14 | 3 | 4 | 88 | 83.5 |
| Southern Ind. | 11/16/2022 | 82-70 | W | 25-53 | .472 | 9-26 | .346 | 23-28 | .821 | 5 | 30 | 35 | 33.0 | 14 | 12 | 10 | 4 | 3 | 82 | 83.0 |
| Lipscomb | 11/18/2022 | 66-65 | W | 25-56 | .446 | 12-30 | .400 | 4-5 | .800 | 5 | 19 | 24 | 30.8 | 6 | 11 | 7 | 3 | 5 | 66 | 78.8 |
| Bowling Green | 11/22/2022 | 82-66 | W | 31-56 | .554 | 7-20 | .350 | 13-16 | .813 | 3 | 28 | 31 | 30.8 | 8 | 16 | 5 | 4 | 7 | 82 | 79.4 |
| vs St. Bonaventure | 11/25/2022 | 51-63 | L | 19-55 | .345 | 2-17 | .118 | 11-15 | .733 | 9 | 23 | 32 | 31.0 | 12 | 6 | 9 | 2 | 5 | 51 | 74.7 |
| Michigan St. | 11/30/2022 | 70-52 | W | 27-54 | .500 | 11-26 | .423 | 5-8 | .625 | 4 | 26 | 30 | 30.9 | 12 | 13 | 6 | 3 | 2 | 70 | 74.0 |
| Syracuse | 12/03/2022 | 61-62 | L | 23-60 | .383 | 11-33 | .333 | 4-5 | .800 | 12 | 25 | 37 | 31.6 | 6 | 15 | 10 | 3 | 4 | 61 | 72.4 |
| Boston U. | 12/07/2022 | 81-75 | W | 26-53 | .491 | 9-17 | .529 | 20-24 | .833 | 5 | 26 | 31 | 31.6 | 16 | 13 | 8 | 6 | 8 | 81 | 73.3 |
| Marquette | 12/11/2022 | 64-79 | L | 23-55 | .418 | 10-25 | .400 | 8-12 | .667 | 9 | 23 | 32 | 31.6 | 16 | 13 | 10 | 4 | 1 | 64 | 72.4 |
| vs Georgia | 12/18/2022 | 62-77 | L | 23-54 | .426 | 11-23 | .478 | 5-6 | .833 | 5 | 20 | 25 | 31.0 | 18 | 12 | 15 | 4 | 7 | 62 | 71.5 |
| at Florida St. | 12/21/2022 | 72-73 | L | 28-55 | .509 | 9-19 | .474 | 7-9 | .778 | 5 | 23 | 28 | 30.8 | 9 | 12 | 7 | 2 | 2 | 72 | 71.5 |
| Jacksonville | 12/27/2022 | 59-43 | W | 25-62 | .403 | 7-27 | .259 | 2-4 | .500 | 6 | 26 | 32 | 30.8 | 8 | 13 | 7 | 4 | 7 | 59 | 70.5 |
| Miami (FL) | 12/30/2022 | 65-76 | L | 25-56 | .446 | 9-24 | .375 | 6-7 | .857 | 8 | 23 | 31 | 30.9 | 15 | 11 | 17 | 4 | 2 | 65 | 70.1 |
| at Boston College | 01/03/2023 | 63-70 | L | 24-60 | .400 | 10-29 | .345 | 5-10 | .500 | 6 | 22 | 28 | 30.7 | 17 | 10 | 5 | 1 | 5 | 63 | 69.7 |
| at North Carolina | 01/07/2023 | 64-81 | L | 25-60 | .417 | 7-18 | .389 | 7-14 | .500 | 7 | 25 | 32 | 30.8 | 16 | 11 | 8 | 1 | 5 | 64 | 69.3 |
| Georgia Tech | 01/10/2023 | 73-72 | Wot | 25-59 | .424 | 9-24 | .375 | 14-19 | .737 | 7 | 26 | 33 | 30.9 | 15 | 12 | 14 | 6 | 7 | 73 | 69.5 |
| at Syracuse | 01/14/2023 | 73-78 | L | 27-59 | .458 | 15-38 | .395 | 4-5 | .800 | 8 | 21 | 29 | 30.8 | 19 | 21 | 5 | 3 | 3 | 73 | 69.7 |
| Florida St. | 01/17/2023 | 71-84 | L | 26-67 | .388 | 9-32 | .281 | 10-14 | .714 | 8 | 21 | 29 | 30.7 | 18 | 10 | 4 | 0 | 7 | 71 | 69.8 |
| Total | | 1326 | | 485-1077 | .450 | 173-465 | .372 | 183-241 | .759 | 125 | 458 | 583 | 30.7 | 251 | 233 | 171 | 58 | 87 | 1326 | 69.8 |
| Opponents | | 1343 | | 514-1108 | .464 | 122-369 | .331 | 193-255 | .757 | 161 | 502 | 663 | 34.9 | 258 | 255 | 171 | 56 | 92 | 1343 | 70.7 |

Notre Dame Averages

| Games Played | Points/ game | FG Pct | 3FG Pct | FT Pct | Rebounds/ game | Assists/ game | Turnovers/ game | Assist/Turnover ratio | Steals/ game | Blocks/ game |
|-----------------|-----------------|--------|------------|--------|-------------------|------------------|--------------------|-----------------------|-----------------|-----------------|
| 19 | 69.8 | 45.0 | 37.2 | 75.9 | 30.7 | 12.3 | 9.0 | 1.4 | 4.6 | 3.1 |

OPPONENT GAME BY GAME COMPARISON

| | | | | Total | | 3-Pointe | ers | Free th | rows | | Rebo | ounds | | <u> </u> | | | | | | |
|--------------------|------------|-------|-----|----------|------|----------|------|---------|-------|-----|------|-------|------|----------|-----|-----|-----|-----|------|------|
| Opponent | Date | Score | | FG-FGA | PCT | 3FG-3FGA | PCT | FT-FTA | PCT | OFF | DEF | TOT | AVG | PF | Α | то | BLK | STL | PTS | AVG |
| Radford | 11/10/2022 | 79-76 | W | 30-65 | .462 | 8-20 | .400 | 8-12 | .667 | 10 | 19 | 29 | 29.0 | 21 | 12 | 6 | 1 | 6 | 76 | 76.0 |
| Youngstown St. | 11/13/2022 | 88-81 | W | 33-65 | .508 | 7-22 | .318 | 8-10 | .800 | 8 | 16 | 24 | 26.5 | 17 | 14 | 9 | 4 | 6 | 81 | 78.5 |
| Southern Ind. | 11/16/2022 | 82-70 | W | 26-63 | .413 | 7-21 | .333 | 11-15 | .733 | 8 | 27 | 35 | 29.3 | 21 | 14 | 7 | 0 | 7 | 70 | 75.7 |
| Lipscomb | 11/18/2022 | 66-65 | W | 29-53 | .547 | 6-13 | .462 | 1-1 | 1.000 | 5 | 27 | 32 | 30.0 | 10 | 13 | 10 | 2 | 3 | 65 | 73.0 |
| Bowling Green | 11/22/2022 | 82-66 | W | 26-60 | .433 | 6-21 | .286 | 8-9 | .889 | 6 | 24 | 30 | 30.0 | 13 | 8 | 8 | 3 | 3 | 66 | 71.6 |
| vs St. Bonaventure | 11/25/2022 | 51-63 | L | 22-54 | .407 | 10-24 | .417 | 9-10 | .900 | 9 | 29 | 38 | 31.3 | 14 | 15 | 11 | 2 | 3 | 63 | 70.2 |
| Michigan St. | 11/30/2022 | 70-52 | W | 21-54 | .389 | 4-12 | .333 | 6-6 | 1.000 | 3 | 26 | 29 | 31.0 | 12 | 8 | 8 | 2 | 4 | 52 | 67.6 |
| Syracuse | 12/03/2022 | 61-62 | L | 28-58 | .483 | 3-18 | .167 | 3-4 | .750 | 5 | 25 | 30 | 30.9 | 9 | 14 | 4 | 0 | 7 | 62 | 66.9 |
| Boston U. | 12/07/2022 | 81-75 | W | 26-59 | .441 | 12-29 | .414 | 11-16 | .688 | 10 | 25 | 35 | 31.3 | 19 | 15 | 11 | 2 | 5 | 75 | 67.8 |
| Marquette | 12/11/2022 | 64-79 | L | 32-67 | .478 | 6-23 | .261 | 9-13 | .692 | 15 | 26 | 41 | 32.3 | 12 | 13 | 3 | 3 | 3 | 79 | 68.9 |
| vs Georgia | 12/18/2022 | 62-77 | L | 27-54 | .500 | 4-17 | .235 | 19-22 | .864 | 8 | 27 | 35 | 32.5 | 11 | 14 | 14 | 3 | 8 | 77 | 69.6 |
| at Florida St. | 12/21/2022 | 72-73 | L | 27-57 | .474 | 7-22 | .318 | 12-14 | .857 | 7 | 22 | 29 | 32.3 | 9 | 15 | 5 | 1 | 5 | 73 | 69.9 |
| Jacksonville | 12/27/2022 | 59-43 | W | 17-49 | .347 | 4-15 | .267 | 5-6 | .833 | 6 | 33 | 39 | 32.8 | 11 | 6 | 17 | 4 | 5 | 43 | 67.8 |
| Miami (FL) | 12/30/2022 | 65-76 | L | 29-57 | .509 | 5-17 | .294 | 13-20 | .650 | 9 | 23 | 32 | 32.7 | 11 | 10 | 9 | 3 | 11 | 76 | 68.4 |
| at Boston College | 01/03/2023 | 63-70 | L | 28-54 | .519 | 2-12 | .167 | 12-19 | .632 | 8 | 33 | 41 | 33.3 | 12 | 17 | 9 | 3 | 1 | 70 | 68.5 |
| at North Carolina | 01/07/2023 | 64-81 | L | 31-65 | .477 | 8-19 | .421 | 11-19 | .579 | 13 | 32 | 45 | 34.0 | 15 | 19 | 8 | 6 | 7 | 81 | 69.3 |
| Georgia Tech | 01/10/2023 | 73-72 | Wot | 27-66 | .409 | 8-27 | .296 | 10-12 | .833 | 14 | 28 | 42 | 34.5 | 18 | 14 | 14 | 5 | 7 | 72 | 69.5 |
| at Syracuse | 01/14/2023 | 73-78 | L | 28-55 | .509 | 8-19 | .421 | 14-18 | .778 | 10 | 25 | 35 | 34.5 | 10 | 20 | 6 | 6 | 1 | 78 | 69.9 |
| Florida St. | 01/17/2023 | 71-84 | L | 27-53 | .509 | 7-18 | .389 | 23-29 | .793 | 7 | 35 | 42 | 34.9 | 13 | 14 | 12 | 6 | 0 | 84 | 70.7 |
| Total | | 1343 | | 514-1108 | .464 | 122-369 | .331 | 193-255 | .757 | 161 | 502 | 663 | 34.9 | 258 | 255 | 171 | 56 | 92 | 1343 | 70.7 |
| Notre Dame | | 1326 | | 485-1077 | .450 | 173-465 | .372 | 183-241 | .759 | 125 | 458 | 583 | 30.7 | 251 | 233 | 171 | 58 | 87 | 1326 | 69.8 |

Opponents Averages

| Games Played | Points/ game | FG Pct | 3FG Pct | FT Pct | Rebounds/ game | Assists/ game | Turnovers/ game | Assist/Turnover ratio | Steals/ game | Blocks/ game |
|-----------------|-----------------|--------|------------|--------|-------------------|------------------|--------------------|-----------------------|-----------------|-----------------|
| 19 | 70.7 | 46.4 | 33.1 | 75.7 | 34.9 | 13.4 | 9.0 | 1.5 | 4.8 | 2.9 |



2022-23 Notre Dame Men's Basketball Combined Team Statistics All games

Page 1/1 **as of Jan 18, 2023**

| Game Records | | | | |
|----------------|---------|------|------|---------|
| Record | Overall | Home | Away | Neutral |
| ALL GAMES | 9-10 | 9-4 | 0-4 | 0-2 |
| CONFERENCE | 1-7 | 1-3 | 0-4 | 0-0 |
| NON-CONFERENCE | 8-3 | 8-1 | 0-0 | 0-2 |

| Score by Periods | | | | |
|------------------|-----|-----|----|------|
| Team | 1st | 2nd | ОТ | тот |
| Notre Dame | 653 | 665 | 8 | 1326 |
| Opponents | 626 | 710 | 7 | 1343 |

| Team | Box | Score |
|------|-----|-------|
| Team | Box | Score |

| Na | Blaver | | | | Total | | 3-Poir | nt | F-Thre | ow | | Rebo | ounds | , | | | | | | | | |
|-----|-------------------|-------|--------|------|----------|------|----------|------|---------|------|-----|------|-------|------|-----|----|-----|-----|-----|-----|------|------|
| NO. | Player | GP-GS | MIN | AVG | FG-FGA | FG% | 3FG-3FGA | 3FG% | FT-FTA | FT% | OFF | DEF | TOT | AVG | PF | DQ | Α | то | BLK | STL | PTS | AVG |
| 14 | LASZEWSKI, Nate | 19-19 | 661:27 | 34.8 | 85-160 | .531 | 29-76 | .382 | 54-62 | .871 | 16 | 127 | 143 | 7.5 | 44 | 0 | 29 | 22 | 12 | 6 | 253 | 13.3 |
| 1 | STARLING, JJ | 19-18 | 599:16 | 31.5 | 91-214 | .425 | 23-69 | .333 | 27-44 | .614 | 10 | 43 | 53 | 2.8 | 36 | 0 | 26 | 30 | 7 | 16 | 232 | 12.2 |
| 23 | GOODWIN, Dane | 19-19 | 690:32 | 36.3 | 89-194 | .459 | 28-66 | .424 | 25-29 | .862 | 20 | 74 | 94 | 4.9 | 38 | 1 | 40 | 19 | 6 | 14 | 231 | 12.2 |
| 5 | RYAN, Cormac | 19-19 | 637:20 | 33.5 | 71-172 | .413 | 34-95 | .358 | 34-41 | .829 | 16 | 67 | 83 | 4.4 | 41 | 0 | 42 | 26 | 10 | 20 | 210 | 11.1 |
| 3 | WERTZ, Trey | 19-18 | 633:43 | 33.4 | 67-164 | .409 | 35-98 | .357 | 22-29 | .759 | 5 | 50 | 55 | 2.9 | 39 | 0 | 66 | 29 | 3 | 19 | 191 | 10.1 |
| 10 | HAMMOND, Marcus | 12-2 | 255:52 | 21.3 | 38-88 | .432 | 23-52 | .442 | 7-11 | .636 | 3 | 18 | 21 | 1.8 | 17 | 0 | 19 | 13 | 4 | 5 | 106 | 8.8 |
| 2 | LUBIN, Ven-Allen | 17-0 | 279:10 | 16.4 | 40-71 | .563 | 1-8 | .125 | 11-18 | .611 | 27 | 46 | 73 | 4.3 | 24 | 0 | 9 | 15 | 14 | 6 | 92 | 5.4 |
| 25 | ZONA, Matt | 10-0 | 31:36 | 3.2 | 3-5 | .600 | 0-1 | .000 | 0-0 | .000 | 1 | 3 | 4 | 0.4 | 4 | 0 | 1 | 3 | 1 | 0 | 6 | 0.6 |
| 13 | CAMPBELL, Dom | 8-0 | 24:26 | 3.1 | 1-7 | .143 | 0-0 | .000 | 2-4 | .500 | 4 | 5 | 9 | 1.1 | 8 | 1 | 1 | 0 | 1 | 0 | 4 | 0.5 |
| 4 | WADE, Alex | 3-0 | 03:29 | 1.2 | 0-1 | .000 | 0-0 | .000 | 1-3 | .333 | 0 | 0 | 0 | 0.0 | 0 | 0 | 0 | 1 | 0 | 0 | 1 | 0.3 |
| 12 | SANDERS JR., Tony | 3-0 | 03:36 | 1.2 | 0-0 | .000 | 0-0 | .000 | 0-0 | .000 | 0 | 0 | 0 | 0.0 | 0 | 0 | 0 | 1 | 0 | 0 | 0 | 0.0 |
| 24 | CARMODY, Robby | 3-0 | 04:32 | 1.5 | 0-1 | .000 | 0-0 | .000 | 0-0 | .000 | 0 | 0 | 0 | 0.0 | 0 | 0 | 0 | 0 | 0 | 1 | 0 | 0.0 |
| Tea | m | | | | | | | | | | 23 | 25 | 48 | | | | | 12 | | | | |
| Tot | :al | 19 | 3825 | | 485-1077 | .450 | 173-465 | .372 | 183-241 | .759 | 125 | 458 | 583 | 30.7 | 251 | 2 | 233 | 171 | 58 | 87 | 1326 | 69.8 |
| Op | ponents | 19 | 3825 | | 514-1108 | .464 | 122-369 | .331 | 193-255 | .757 | 161 | 502 | 663 | 34.9 | 258 | 3 | 255 | 171 | 56 | 92 | 1343 | 70.7 |

Team Statistics

| | ND | OPF |
|------------------------|----------|----------|
| Scoring | 1326 | 1343 |
| Points per game | 69.8 | 70.7 |
| Scoring margin | -0.9 | - |
| Field goals-att | 485-1077 | 514-1108 |
| Field goal pct | .450 | .464 |
| 3 point fg-att | 173-465 | 122-369 |
| 3-point FG pct | .372 | .331 |
| 3-pt FG made per game | 9.1 | 6.4 |
| Free throws-att | 183-241 | 193-255 |
| Free throw pct | .759 | .757 |
| F-Throws made per game | 9.6 | 10.2 |
| Rebounds | 583 | 663 |
| Rebounds per game | 30.7 | 34.9 |
| Rebounding margin | -4.2 | - |
| Assists | 233 | 255 |
| Assists per game | 12.3 | 13.4 |
| Turnovers | 171 | 171 |
| Turnovers per game | 9.0 | 9.0 |
| Turnover margin | 0.0 | - |
| Assist/turnover ratio | 1.4 | 1.5 |
| Steals | 87 | 92 |
| Steals per game | 4.6 | 4.8 |
| Blocks | 58 | 56 |
| Blocks per game | 3.1 | 2.9 |
| Winning streak | 0 | - |
| Home win streak | 0 | - |
| Attendance | 74100 | 53004 |
| Home games-Avg/Game | 13-5700 | 4-13251 |
| Neutral site-Avg/Game | - | 2-4133 |

Team Results

| Date | Opponent | | Score | Att. |
|------------|--------------------|-----|-------|-------|
| 11/10/2022 | Radford | W | 79-76 | 4698 |
| 11/13/2022 | Youngstown St. | W | 88-81 | 4940 |
| 11/16/2022 | Southern Ind. | W | 82-70 | 4433 |
| 11/18/2022 | Lipscomb | W | 66-65 | 6552 |
| 11/22/2022 | Bowling Green | W | 82-66 | 4863 |
| 11/25/2022 | vs St. Bonaventure | L | 51-63 | 5178 |
| 11/30/2022 | Michigan St. | W | 70-52 | 7854 |
| 12/03/2022 | Syracuse | L | 61-62 | 5702 |
| 12/07/2022 | Boston U. | W | 81-75 | 4986 |
| 12/11/2022 | Marquette | L | 64-79 | 7098 |
| 12/18/2022 | vs Georgia | L | 62-77 | 3087 |
| 12/21/2022 | at Florida St. | L | 72-73 | 6394 |
| 12/27/2022 | Jacksonville | W | 59-43 | 6151 |
| 12/30/2022 | Miami (FL) | L | 65-76 | 6105 |
| 01/03/2023 | at Boston College | L | 63-70 | 4194 |
| 01/07/2023 | at North Carolina | L | 64-81 | 21750 |
| 01/10/2023 | Georgia Tech | Wot | 73-72 | 4502 |
| 01/14/2023 | at Syracuse | L | 73-78 | 20666 |
| 01/17/2023 | Florida St. | L | 71-84 | 6216 |

TOT

542

596



2022-23 Notre Dame Men's Basketball Combined Team Statistics In Conference games

Page 1/1 as of Jan 18, 2023

ОТ

8

2nd

261

304

| Game Records | | | | | Score by Periods | | |
|----------------|---------|------|------|---------|------------------|-----|--|
| Record | Overall | Home | Away | Neutral | Team | 1st | |
| ALL GAMES | 1-7 | 1-3 | 0-4 | 0-0 | Notre Dame | 273 | |
| CONFERENCE | 1-7 | 1-3 | 0-4 | 0-0 | | _ | |
| NON-CONFERENCE | 0-0 | 0-0 | 0-0 | 0-0 | Opponents | 285 | |

| NON-CONFERENCE | _ |
|----------------|---|
| Team Box Score | ! |

| | | | | | Tota | ı | 3-Poi | nt | F-Thr | ow | | Reb | ounds | 3 | | | | | | | | |
|-----|-------------------|-------|--------|------|---------|------|----------|------|--------|------|-----|-----|-------|------|-----|----|-----|----|-----|-----|-----|------|
| No. | Player | GP-GS | MIN | AVG | FG-FGA | FG% | 3FG-3FGA | 3FG% | FT-FTA | FT% | OFF | DEF | тот | AVG | PF | DQ | Α | то | BLK | STL | PTS | AVG |
| 23 | GOODWIN, Dane | 8-8 | 293:04 | 36.6 | 42-85 | .494 | 11-27 | .407 | 8-10 | .800 | 14 | 35 | 49 | 6.1 | 15 | 0 | 19 | 8 | 1 | 7 | 103 | 12.9 |
| 1 | STARLING, JJ | 8-7 | 235:03 | 29.4 | 35-84 | .417 | 10-29 | .345 | 9-16 | .563 | 2 | 12 | 14 | 1.8 | 16 | 0 | 12 | 11 | 1 | 7 | 89 | 11.1 |
| 14 | LASZEWSKI, Nate | 8-8 | 272:39 | 34.1 | 29-59 | .492 | 10-30 | .333 | 13-15 | .867 | 7 | 49 | 56 | 7.0 | 24 | 0 | 14 | 9 | 5 | 4 | 81 | 10.1 |
| 10 | HAMMOND, Marcus | 8-2 | 177:37 | 22.2 | 27-65 | .415 | 18-42 | .429 | 7-10 | .700 | 2 | 9 | 11 | 1.4 | 12 | 0 | 12 | 7 | 2 | 3 | 79 | 9.9 |
| 5 | RYAN, Cormac | 8-8 | 266:41 | 33.3 | 29-82 | .354 | 14-46 | .304 | 6-9 | .667 | 6 | 33 | 39 | 4.9 | 13 | 0 | 20 | 9 | 7 | 8 | 78 | 9.8 |
| 3 | WERTZ, Trey | 8-7 | 260:41 | 32.6 | 27-72 | .375 | 16-43 | .372 | 7-10 | .700 | 4 | 22 | 26 | 3.3 | 19 | 0 | 23 | 13 | 2 | 4 | 77 | 9.6 |
| 2 | LUBIN, Ven-Allen | 6-0 | 79:52 | 13.3 | 11-20 | .550 | 0-0 | .000 | 6-11 | .545 | 13 | 10 | 23 | 3.8 | 5 | 0 | 2 | 5 | 2 | 1 | 28 | 4.7 |
| 25 | ZONA, Matt | 4-0 | 21:24 | 5.4 | 2-3 | .667 | 0-0 | .000 | 0-0 | .000 | 0 | 2 | 2 | 0.5 | 4 | 0 | 0 | 2 | 0 | 0 | 4 | 1.0 |
| 13 | CAMPBELL, Dom | 3-0 | 14:59 | 5.0 | 1-6 | .167 | 0-0 | .000 | 1-2 | .500 | 4 | 2 | 6 | 2.0 | 7 | 1 | 0 | 0 | 0 | 0 | 3 | 1.0 |
| 12 | SANDERS JR., Tony | 1-0 | 01:30 | 1.5 | 0-0 | .000 | 0-0 | .000 | 0-0 | .000 | 0 | 0 | 0 | 0.0 | 0 | 0 | 0 | 0 | 0 | 0 | 0 | 0.0 |
| 24 | CARMODY, Robby | 1-0 | 01:30 | 1.5 | 0-0 | .000 | 0-0 | .000 | 0-0 | .000 | 0 | 0 | 0 | 0.0 | 0 | 0 | 0 | 0 | 0 | 1 | 0 | 0.0 |
| Tea | m | | | | | | | | | | 9 | 12 | 21 | | | | | 6 | | | | |
| Tot | al | 8 | 1625 | | 203-476 | .426 | 79-217 | .364 | 57-83 | .687 | 61 | 186 | 247 | 30.9 | 115 | 1 | 102 | 70 | 20 | 35 | 542 | 67.8 |
| Ор | ponents | 8 | 1625 | | 225-465 | .484 | 48-152 | .316 | 98-135 | .726 | 73 | 223 | 296 | 37.0 | 97 | 0 | 123 | 67 | 30 | 39 | 596 | 74.5 |

Team Statistics

| | ND | OP |
|------------------------|---------|---------|
| Scoring | 542 | 596 |
| Points per game | 67.8 | 74.5 |
| Scoring margin | -6.8 | |
| Field goals-att | 203-476 | 225-465 |
| Field goal pct | .426 | .484 |
| 3 point fg-att | 79-217 | 48-152 |
| 3-point FG pct | .364 | .316 |
| 3-pt FG made per game | 9.9 | 6.0 |
| Free throws-att | 57-83 | 98-135 |
| Free throw pct | .687 | .726 |
| F-Throws made per game | 7.1 | 12.3 |
| Rebounds | 247 | 296 |
| Rebounds per game | 30.9 | 37.0 |
| Rebounding margin | -6.1 | |
| Assists | 102 | 123 |
| Assists per game | 12.8 | 15.4 |
| Turnovers | 70 | 67 |
| Turnovers per game | 8.8 | 8.4 |
| Turnover margin | -0.4 | |
| Assist/turnover ratio | 1.5 | 1.8 |
| Steals | 35 | 39 |
| Steals per game | 4.4 | 4.9 |
| Blocks | 20 | 30 |
| Blocks per game | 2.5 | 3.8 |
| Winning streak | 0 | |
| Home win streak | 0 | |
| Attendance | 22525 | 53004 |
| Home games-Avg/Game | 4-5631 | 4-13251 |
| Neutral site-Avg/Game | - | 0-0 |

Team Results

| Date | Opponent | | Score | Att. |
|------------|-------------------|-----|-------|-------|
| 12/03/2022 | Syracuse | L | 61-62 | 5702 |
| 12/21/2022 | at Florida St. | L | 72-73 | 6394 |
| 12/30/2022 | Miami (FL) | L | 65-76 | 6105 |
| 01/03/2023 | at Boston College | L | 63-70 | 4194 |
| 01/07/2023 | at North Carolina | L | 64-81 | 21750 |
| 01/10/2023 | Georgia Tech | Wot | 73-72 | 4502 |
| 01/14/2023 | at Syracuse | L | 73-78 | 20666 |
| 01/17/2023 | Florida St. | L | 71-84 | 6216 |



Steals

Blocks

Steals per game

Blocks per game

Home win streak

Home games-Avg/Game

Neutral site-Avg/Game

Winning streak

Attendance

2022-23 Notre Dame Men's Basketball Combined Team Statistics Won games

Page 1/1 as of Jan 11, 2023

| Game Records | | | | |
|----------------|---------|------|------|---------|
| Record | Overall | Home | Away | Neutral |
| ALL GAMES | 9-0 | 9-0 | 0-0 | 0-0 |
| CONFERENCE | 1-0 | 1-0 | 0-0 | 0-0 |
| NON-CONFERENCE | 8-0 | 8-0 | 0-0 | 0-0 |

| Score by Periods | | | | |
|------------------|-----|-----|----|-----|
| Team | 1st | 2nd | ОТ | тот |
| Notre Dame | 325 | 347 | 8 | 680 |
| Opponents | 264 | 329 | 7 | 600 |

| Tea | m Box Score | | | | | | | | | | | | | | | | | | | | | |
|-----|-------------------|-------|--------|------|---------|-------|----------|------|---------|------|-----|-----|-------|------|-----|----|-----|----|-----|-----|-----|------|
| N.a | Dlaver | | | | Tota | al | 3-Poi | nt | F-Thro | ow | | Reb | ounds | ; | | | | | | | | |
| NO. | Player | GP-GS | MIN | AVG | FG-FGA | FG% | 3FG-3FGA | 3FG% | FT-FTA | FT% | OFF | DEF | TOT | AVG | PF | DQ | Α | то | BLK | STL | PTS | AVG |
| 14 | LASZEWSKI, Nate | 9-9 | 327:31 | 36.4 | 43-77 | .558 | 13-33 | .394 | 36-41 | .878 | 4 | 71 | 75 | 8.3 | 16 | 0 | 14 | 11 | 7 | 3 | 135 | 15.0 |
| 23 | GOODWIN, Dane | 9-9 | 334:16 | 37.1 | 46-93 | .495 | 16-34 | .471 | 21-24 | .875 | 6 | 44 | 50 | 5.6 | 17 | 0 | 15 | 10 | 6 | 7 | 129 | 14.3 |
| 1 | STARLING, JJ | 9-8 | 300:57 | 33.4 | 49-103 | .476 | 11-33 | .333 | 17-24 | .708 | 7 | 27 | 34 | 3.8 | 19 | 0 | 15 | 16 | 3 | 7 | 126 | 14.0 |
| 5 | RYAN, Cormac | 9-9 | 317:17 | 35.3 | 36-80 | .450 | 16-41 | .390 | 24-27 | .889 | 9 | 24 | 33 | 3.7 | 22 | 0 | 19 | 12 | 5 | 13 | 112 | 12.4 |
| 3 | WERTZ, Trey | 9-9 | 316:41 | 35.2 | 37-79 | .468 | 18-47 | .383 | 10-14 | .714 | 1 | 25 | 26 | 2.9 | 17 | 0 | 36 | 10 | 2 | 12 | 102 | 11.3 |
| 10 | HAMMOND, Marcus | 3-1 | 59:48 | 19.9 | 9-21 | .429 | 5-12 | .417 | 1-2 | .500 | 0 | 4 | 4 | 1.3 | 2 | 0 | 4 | 4 | 2 | 2 | 24 | 8.0 |
| 2 | LUBIN, Ven-Allen | 8-0 | 141:12 | 17.7 | 21-37 | .568 | 1-7 | .143 | 5-7 | .714 | 7 | 22 | 29 | 3.6 | 11 | 0 | 7 | 9 | 8 | 2 | 48 | 6.0 |
| 25 | ZONA, Matt | 4-0 | 09:34 | 2.4 | 1-1 | 1.000 | 0-0 | .000 | 0-0 | .000 | 1 | 1 | 2 | 0.5 | 1 | 0 | 1 | 2 | 1 | 0 | 2 | 0.5 |
| 4 | WADE, Alex | 2-0 | 03:02 | 1.5 | 0-1 | .000 | 0-0 | .000 | 1-3 | .333 | 0 | 0 | 0 | 0.0 | 0 | 0 | 0 | 1 | 0 | 0 | 1 | 0.5 |
| 13 | CAMPBELL, Dom | 4-0 | 10:01 | 2.5 | 0-3 | .000 | 0-0 | .000 | 1-2 | .500 | 2 | 3 | 5 | 1.3 | 0 | 0 | 1 | 0 | 0 | 0 | 1 | 0.3 |
| 12 | SANDERS JR., Tony | 1-0 | 01:38 | 1.6 | 0-0 | .000 | 0-0 | .000 | 0-0 | .000 | 0 | 0 | 0 | 0.0 | 0 | 0 | 0 | 1 | 0 | 0 | 0 | 0.0 |
| 24 | CARMODY, Robby | 2-0 | 03:02 | 1.5 | 0-1 | .000 | 0-0 | .000 | 0-0 | .000 | 0 | 0 | 0 | 0.0 | 0 | 0 | 0 | 0 | 0 | 0 | 0 | 0.0 |
| Tea | ım | | | | | | | | | | 11 | 11 | 22 | | | | | 5 | | | | |
| Tot | al | 9 | 1825 | | 242-496 | .488 | 80-207 | .386 | 116-144 | .806 | 48 | 232 | 280 | 31.1 | 105 | 0 | 112 | 81 | 34 | 46 | 680 | 75.6 |
| Op | ponents | 9 | 1825 | | 235-534 | .440 | 62-180 | .344 | 68-87 | .782 | 70 | 225 | 295 | 32.8 | 142 | 2 | 104 | 90 | 23 | 46 | 600 | 66.7 |

Team Statistics ND OPP Scoring 680 600 Points per game 75.6 66.7 Scoring margin +8.9 Field goals-att 242-496 235-534 Field goal pct .488 .440 3 point fg-att 80-207 62-180 3-point FG pct .386 .344 3-pt FG made per game 8.9 6.9 Free throws-att 116-144 68-87 .806 Free throw pct .782 F-Throws made per game 12.9 7.6 Rebounds 280 295 Rebounds per game 31.1 32.8 Rebounding margin -1.7 Assists 112 104 Assists per game 12.4 11.6 81 90 Turnovers Turnovers per game 9.0 10.0 Turnover margin +1.0 Assist/turnover ratio 1.4 1.2

46

5.1

34

3.8

9

9 **48979**

9-5442

46

5.1

23

2.6

0

0-0

| leam Kesuits | | | | |
|--------------|----------------|-----|-------|------|
| Date | Opponent | | Score | Att. |
| 11/10/2022 | Radford | W | 79-76 | 4698 |
| 11/13/2022 | Youngstown St. | w | 88-81 | 4940 |
| 11/16/2022 | Southern Ind. | W | 82-70 | 4433 |
| 11/18/2022 | Lipscomb | w | 66-65 | 6552 |
| 11/22/2022 | Bowling Green | w | 82-66 | 4863 |
| 11/30/2022 | Michigan St. | w | 70-52 | 7854 |
| 12/07/2022 | Boston U. | w | 81-75 | 4986 |
| 12/27/2022 | Jacksonville | W | 59-43 | 6151 |
| 01/10/2023 | Georgia Tech | Wot | 73-72 | 4502 |
| | | | | |



2022-23 Notre Dame Men's Basketball Combined Team Statistics Lost games

Page 1/1 as of Jan 18, 2023

| Game Records | | | | |
|----------------|---------|------|------|---------|
| Record | Overall | Home | Away | Neutral |
| ALL GAMES | 0-10 | 0-4 | 0-4 | 0-2 |
| CONFERENCE | 0-7 | 0-3 | 0-4 | 0-0 |
| NON-CONFERENCE | 0-3 | 0-1 | 0-0 | 0-2 |

| Score by Periods | | | | |
|------------------|-----|-----|----|-----|
| Team | 1st | 2nd | ОТ | тот |
| Notre Dame | 328 | 318 | 0 | 646 |
| Opponents | 362 | 381 | 0 | 743 |

| Tea | m Box Score | | | | | | | | | | | | | | | | | | | | | |
|----------------|-------------------|-------|--------|------|---------|------|----------|---------|---------|---------|-----|-----|-------|------|-----|----|-----|----|-----|-----|-----|------|
| N ₀ | Player | | | | Total | | 3-Poi | 3-Point | | F-Throw | | Reb | ounds | 5 | | | | | | | | |
| NO. | riayei | GP-GS | MIN | AVG | FG-FGA | FG% | 3FG-3FGA | 3FG% | FT-FTA | FT% | OFF | DEF | TOT | AVG | PF | DQ | Α | то | BLK | STL | PTS | AVG |
| 14 | LASZEWSKI, Nate | 10-10 | 333:55 | 33.4 | 42-83 | .506 | 16-43 | .372 | 18-21 | .857 | 12 | 56 | 68 | 6.8 | 28 | 0 | 15 | 11 | 5 | 3 | 118 | 11.8 |
| 1 | STARLING, JJ | 10-10 | 298:20 | 29.8 | 42-111 | .378 | 12-36 | .333 | 10-20 | .500 | 3 | 16 | 19 | 1.9 | 17 | 0 | 11 | 14 | 4 | 9 | 106 | 10.6 |
| 23 | GOODWIN, Dane | 10-10 | 356:16 | 35.6 | 43-101 | .426 | 12-32 | .375 | 4-5 | .800 | 14 | 30 | 44 | 4.4 | 21 | 1 | 25 | 9 | 0 | 7 | 102 | 10.2 |
| 5 | RYAN, Cormac | 10-10 | 320:03 | 32.0 | 35-92 | .380 | 18-54 | .333 | 10-14 | .714 | 7 | 43 | 50 | 5.0 | 19 | 0 | 23 | 14 | 5 | 7 | 98 | 9.8 |
| 10 | HAMMOND, Marcus | 9-1 | 196:04 | 21.8 | 29-67 | .433 | 18-40 | .450 | 6-9 | .667 | 3 | 14 | 17 | 1.9 | 15 | 0 | 15 | 9 | 2 | 3 | 82 | 9.1 |
| 3 | WERTZ, Trey | 10-9 | 317:01 | 31.7 | 30-85 | .353 | 17-51 | .333 | 12-15 | .800 | 4 | 25 | 29 | 2.9 | 22 | 0 | 30 | 19 | 1 | 7 | 89 | 8.9 |
| 2 | LUBIN, Ven-Allen | 9-0 | 137:58 | 15.3 | 19-34 | .559 | 0-1 | .000 | 6-11 | .545 | 20 | 24 | 44 | 4.9 | 13 | 0 | 2 | 6 | 6 | 4 | 44 | 4.9 |
| 13 | CAMPBELL, Dom | 4-0 | 14:25 | 3.6 | 1-4 | .250 | 0-0 | .000 | 1-2 | .500 | 2 | 2 | 4 | 1.0 | 8 | 1 | 0 | 0 | 1 | 0 | 3 | 0.8 |
| 25 | ZONA, Matt | 6-0 | 22:03 | 3.7 | 2-4 | .500 | 0-1 | .000 | 0-0 | .000 | 0 | 2 | 2 | 0.3 | 3 | 0 | 0 | 1 | 0 | 0 | 4 | 0.7 |
| 12 | SANDERS JR., Tony | 2-0 | 01:58 | 1.0 | 0-0 | .000 | 0-0 | .000 | 0-0 | .000 | 0 | 0 | 0 | 0.0 | 0 | 0 | 0 | 0 | 0 | 0 | 0 | 0.0 |
| 4 | WADE, Alex | 1-0 | 00:27 | 0.5 | 0-0 | .000 | 0-0 | .000 | 0-0 | .000 | 0 | 0 | 0 | 0.0 | 0 | 0 | 0 | 0 | 0 | 0 | 0 | 0.0 |
| 24 | CARMODY, Robby | 1-0 | 01:30 | 1.5 | 0-0 | .000 | 0-0 | .000 | 0-0 | .000 | 0 | 0 | 0 | 0.0 | 0 | 0 | 0 | 0 | 0 | 1 | 0 | 0.0 |
| Tea | m | | | | | | | | | | 12 | 14 | 26 | | | | | 7 | | | | |
| Tot | al | 10 | 2000 | | 243-581 | .418 | 93-258 | .360 | 67-97 | .691 | 77 | 226 | 303 | 30.3 | 146 | 2 | 121 | 90 | 24 | 41 | 646 | 64.6 |
| Op | ponents | 10 | 2000 | | 279-574 | .486 | 60-189 | .317 | 125-168 | .744 | 91 | 277 | 368 | 36.8 | 116 | 1 | 151 | 81 | 33 | 46 | 743 | 74.3 |

Team Statistics ND OPP Scoring 646 743 Points per game 64.6 74.3 Scoring margin -9.7 Field goals-att 243-581 279-574 Field goal pct .418 .486 3 point fg-att 93-258 60-189 .360 3-point FG pct .317 3-pt FG made per game 9.3 6.0 125-168 Free throws-att 67-97 Free throw pct .691 .744 F-Throws made per game 6.7 12.5 303 368 Rebounds Rebounds per game 30.3 36.8 Rebounding margin -6.5 121 151 Assists Assists per game 12.1 15.1 81 90 Turnovers Turnovers per game 9.0 8.1 Turnover margin -0.9 Assist/turnover ratio 1.3 1.9 Steals 41 46 4.1 4.6 Steals per game Blocks 24 33 Blocks per game 2.4 3.3 Winning streak 0 Home win streak 0 Attendance 25121 53004

Home games-Avg/Game

Neutral site-Avg/Game

| Team Results | | | | |
|--------------|--------------------|---|-------|-------|
| Date | Opponent | | Score | Att. |
| 11/25/2022 | vs St. Bonaventure | L | 51-63 | 5178 |
| 12/03/2022 | Syracuse | L | 61-62 | 5702 |
| 12/11/2022 | Marquette | L | 64-79 | 7098 |
| 12/18/2022 | vs Georgia | L | 62-77 | 3087 |
| 12/21/2022 | at Florida St. | L | 72-73 | 6394 |
| 12/30/2022 | Miami (FL) | L | 65-76 | 6105 |
| 01/03/2023 | at Boston College | L | 63-70 | 4194 |
| 01/07/2023 | at North Carolina | L | 64-81 | 21750 |
| 01/14/2023 | at Syracuse | L | 73-78 | 20666 |
| 01/17/2023 | Florida St. | L | 71-84 | 6216 |

4-13251

2-4133

4-6280

TV/RADIO ROSTER



#1 JJ Starling
Fr. // G // 6-4
Baldwinsville, NY
La Lumiere



#2 Ven-Allen Lubin Fr. // F // 6-8 Orlando, FL Orlando Christian Prep



#3 Trey Wertz Gr. // G // 6-5 Charlotte, NC Providence Day/Santa Clara



#4 Alex Wade So. // G // 6-0 San Diego, CA Cathedral Catholic



#5 Cormac Ryan Gr. // G // 6-5 New York, NY Milton Academy/Stanford



#10 Marcus Hammond Gr. // G // 6-4 Queens, NY Cardozo/Niagara



#12 Tony Sanders Jr Jr. // G // 6-7 Miami, FL Gulliver Prep



#13 Dom Campbell Fr. // F // 6-9 Scarborough, ME Phillips Exeter Academy



#14 Nate Laszewski Gr. // F // 6-10 Jupiter, FL Northfield Mount Herman



#20 J.R. Konieczny So. // G // 6-7 South Bend, IN St. Joseph



#23 Dane Goodwin Gr. // G // 6-6 Upper Arlington, OH Upper Arlington



#24 Robby Carmody Gr. // G // 6-4 Mars, PA Mars Area



#25 Matt Zona Jr. // F // 6-9 Blauvelt, NY Bergen Catholic



Glenn & Stacey Murphy Head Coach 23rd Overall Season at ND 28th Season as Head Coach



Anthony Solomon Associate Head Coach 13th Season at ND



Antoni Wyche Assistant Coach 2nd Season at ND



Hamlet Tibbs Assistant Coach 1st Season



Pat Rogers Director of Ops 2nd Season 5th year at ND



Ryan GreerDevelopment & Recruiting
Coordinator
1st Season