NOTRE DAME MEN'S BASKETBALL

FIGHTING IRISH MEDIA

 Josh Bates
 jbates2@nd.edu

 @Josh13Bates
 574-310-9954

GAME 21

NC STATE (15-5, 5-4)

2022-23 SCHEDULE (9-11, 1-8)

| Date | Opponent | TV | Time/Result |
|--------|---------------------------------|----------|---------------|
| 11/10 | Radford | ACCN | W, 79-76 |
| 11/13 | Youngstown State | RSN | W, 88-81 |
| 11/16 | Southern Indiana+ | ACCN | W, 82-70 |
| 11/18 | Lipscomb | ACCNX | W, 66-65 |
| 11/22 | Bowling Green+ | ACCN | W, 82-66 |
| 11/25 | vs St. Bonaventure+ (Elmon, NY) | ESPN+ | L, 63-51 |
| 11/30 | #20/20 Michigan State | ESPN2 | W, 70-52 |
| 12/3 | Syracuse* | ESPN2 | L, 62-61 |
| 12/7 | Boston | ACCNX | W, 81-75 |
| 12/11 | Marquette | ESPN2 | L, 79-64 |
| 12/18 | vs Georgia (Atlanta) | ESPN2 | L, 77-62 |
| 12/21 | @ Florida State* | ACCN | L, 73-72 |
| 12/27 | Jacksonville | ACCN | W, 59-43 |
| 12/30 | #14/16 Miami* | ACCN | L, 76-65 |
| 1/3 | @ Boston College* | ACCN | L, 70-63 |
| 1/7 | @ North Carolina* | ESPN2 | L, 81-64 |
| 1/10 | Georgia Tech* | ACCN | W, 73-72 (OT) |
| 1/14 | @ Syracuse* | ACCN | L, 78-73 |
| 1/17 | Florida State* | ESPNU | L, 84-71 |
| 1/21 | Boston College* | RSN | L, 84-72 |
| 1/24 | @ NC State* | ACCN | 7 pm |
| 1/28 | Louisville* | ESPN/2 | Noon |
| 2/4 | Wake Forest* | RSN | 1 pm |
| 2/8 | @ Georgia Tech* | RSN | 7 pm |
| 2/11 | Virginia Tech* | RSN | 2 pm |
| 2/14 | @ Duke* | ESPN/2 | 7 pm |
| 2/18 | @ Virginia* | ESPN/2/U | Noon |
| 2/22 | North Carolina* | ESPN/2 | 9 pm |
| 2/25 | @ Wake Forest* | ACCN | 7 pm |
| 3/1 | Pitt* | ESPN/2/U | 7 pm |
| 3/4 | @ Clemson* | ACCN | 8 pm |
| 3/7-11 | ACC Tournament (Greensboro, NC) | TBD | TBD |

+ - Gotham Classic

* - Atlantic Coast Conference game

- ACC Tournament (Greensboro, N.C.)

! - NCAA Championship

| | | | GAM | IE INFO | |
|------------|-------------|------------------|--------------|----------------------------|------------|
| | Tuesday, Ja | an. 24 7 pm ET | | Raleigh, NC PNC Arena | |
| Ľ. | ACC Netwo | rk | | Jay Atler, Malcolm Huckaby | |
| | Notre Dam | e Radio Network | | Tony Simeone | |
| | Statbroadc | ast | | | |
| Ē | @NDMBB | #Golrish | | | |
| | | | THE S | SERIES | |
| vs NC Stat | e | ND leads 10-8 | Last: W, 69- | 57, in Raleigh, on 2/5/22 | Streak: W2 |
| at NC Stat | e | ND leads, 6-2 | Last: Same | | Streak: W1 |

| | | THE COACHES | |
|------|--------------|---------------------|---------------------|
| | Head Coach | At School | Overall |
| ND | Mike Brey | 481-270 (23rd year) | 580-322 (28th year) |
| NCST | Kevin Keatts | 105-73 (6th year) | 177-101 (9th year) |
| | | BY THE NUMBERS | |

| | DI INE NUMBERS |
|-------|---|
| 5,849 | combined career points on the 2022-23 squad entering the year - most ever in Brey Era to start a season |
| 1,003 | career points for Cormac Ryan |
| 902 | career games coached for Mike Brey |
| 146 | games played for Dane Goodwin – program record |
| 139 | three-pointers made over last 14 games -> leads all P5 schools since Nov. 30 |
| 75 | the magic number for ND's offense to reach. The Irish would be 13-7 overall |
| 29 | points vs BC on Jan. 21 - a career high for Laszewski - tied his career high in made threes (7) |
| 26-13 | all-time overtime record for Coach Brey at Notre Dame |
| 23 | years for Brey at the helm of the program. Brey will step away at the conclusion of the season |
| 14.7 | ppg for Hammond over the last 3 games |
| 14.0 | ppg in the year 2023 for Dane Goodwin, in addition to 6.7 rpg |
| 13 | NCAA Tournament appearances for Coach Brey - his 15 NCAA victories are tied for the most in program history |
| 11.8 | ppg for Starling - ranks 3rd amongst ACC freshmen |
| 9.3 | made three-pointers per game - leads the ACC |
| 8 | straight games in double figures for Goodwin - longest active streak on the team |
| 6 | graduate students on the roster - most of any Power-5 team |
| 5th | in the country in least fouls per game - 13.2 |
| 4th | in the country in least amount of turnovers per game - 9.2 |
| T-3rd | for most 1,000-point scorers of and D-I program |
| | |


| | | | NOT | RE DA | ME ROS | TER | |
|------------|--------------------------|----------|---------------|-------------|--------------|----------------------|------------------------------|
| <u>No.</u> | Name | Position | <u>Height</u> | <u>Year</u> | Hometown | | Previous School |
| 1 | JJ Starling | G | 6-4 | Fr. | Baldwinsvill | e, NY | La Lumiere |
| 2 | Ven-Allen Lubin | F | 6-8 | Fr. | Orlando, FL | | Orlando Christian Prep |
| 3 | Trey Wertz | G | 6-5 | Gr. | Charlotte, N | C | Providence Day / Santa Clara |
| 4 | Alex Wade | G | 6-0 | So. | San Diego, C | Ā | Cathedral Catholic |
| 5 | Cormac Ryan | G | 6-5 | Gr. | New York, N | Y | Milton Academy / Stanford |
| 10 | Marcus Hammond | G | 6-4 | Gr. | Queens, NY | | Cardozo / Niagara |
| 12 | Tony Sanders Jr. | G | 6-7 | Jr. | Miami, FL | | Gulliver Prep |
| 13 | Dom Campbell | F | 6-9 | Fr. | Scarborough | n, ME | Phillips Exeter Academy |
| 14 | Nate Laszewski | F | 6-10 | Gr. | Jupiter, FL | | Northfield Mount Herman |
| 20 | J.R. Konieczny | G | 6-7 | So. | South Bend, | , IN | St. Joseph |
| 23 | Dane Goodwin | G | 6-6 | Gr. | Upper Arling | gton, OH | Upper Arlington |
| 24 | Robby Carmody | G | 6-4 | Gr. | Mars, PA | | Mars Area |
| 25 | Matt Zona | F | 6-9 | Jr. | Blauvelt, NY | , | Bergen Catholic |
| Glenr | n & Stacey Murphyl Head | Coach | | Mike Bre | ey. | George Washington '8 | 2 23rd year |
| Asso | ciate Head Coach | | | Anthony | Solomon | Virginia'87 | 13th year |
| Assis | tant Coach | | | Antoni V | Vyche | Notre Dame '99 | 2nd year |
| Assis | tant Coach | | | Hamlet | libbs | West Virginia '07 | 1st year |
| Direc | tor of Operations | | | Pat Roge | ers | Notre Dame '10 | 2nd year |
| Deve | lopment of Basketball Op | erations | | Ryan Gre | er | Northwestern '22 | 1st year |
| Sport | t Administrator | | | Jim Frale | eigh | | |

PRONUNCIATION

Robby Carmody - Car-muh-dee Nixon Dorvilien - Door-VILL-ee-an J.R. Konieczny - ko-NEZZ-knee Nate Laszewski - La-SHEH-skee Ven-Allen Lubin – Lew-bin Antoni Wyche - An-TONE-ee Why-shh

TEAM INFORMATION

| nference | Atlantic Coast |
|----------------------------|--------------------------|
| me Arena (Capacity) | Purcell Pavilion (9,149) |
| arters Returning/Lost | 2/3 |
| al Returning/Lost | 8/4 |
| wcomers | 4 |
| st Season | 1897 |
| II Seasons | 119 |
| -Time Record | 1,948-1079-2 (.641) |
| AA Appearances/Record | 37 / 41-42 (.494) |
| st/Last NCAA Appearance | 1953 / 2022 |
| C Member | 2013-14 - present |
| C Regular Season | 87-88 (.497) |
| C Tournament | 11-7 (.611) |
| C Tournament Championships | 1 - 2015 |
| | |



2022-23 NOTRE DAME BASKETBALL NOTES

NOTRE DAME ACC STATS

| Team Stats | All Games (Rk) |
|--------------------|----------------|
| Scoring Offense | 69.9 (11) |
| Scoring Defense | 71.4 (11) |
| Scoring Margin | -1.5 (12) |
| FT Percentage | .749 (4) |
| FG Percentage | .450 (9) |
| FG Pct. Defense | .469 (14) |
| 3-FG Percentage | .373 (3) |
| 3-FG Pct. Defense | .343 (11) |
| Rebounding Offense | 30.4 (15) |
| Rebounding Defense | 34.7 (10) |
| Rebounding Margin | -4.3 (15) |
| Blocked Shots | 3.0 (13) |
| Assists | 12.3 (13) |
| Steals | 4.9 (15) |
| Turnover Margin | 0.0 (9) |
| Assist/TO Ratio | 1.3 (4) |
| Offensive Rebounds | 6.6 (15) |
| Defensive Rebounds | 23.8 (13) |
| 3-FG Made | 9.3 (1) |

| INDIV | IDUAL A | CC STAT | S |
|--------------------|------------|----------|----------|
| Individual Leaders | Stat | ACC (Rk) | All (Rk) |
| | | | |
| Laszewski | | | |
| | Reb | | 7.5 (8) |
| | FT% | | .882 (2) |
| | D-Reb | | 6.7 (5) |
| | Min | | 34.8 (8) |
| | | | |
| | | | |
| | | | |
| Goodwin | | | |
| | Min | | 36.4 (1) |
| | | | |
| | | | |
| | | | |
| | | | |
| | | | |
| | | | |
| Wertz | | | |
| | A/TO Ratio | | 2.16 (6) |
| | | | |
| | | | |
| | | | |
| | | | |
| | | | |
| | | | |
| | - | | |
| | | | |
| | | | |
| | | | |

BREY TO STEP DOWN AFTER 23 SEASONS

The University of Notre Dame announced on Jan. 19 that Glenn and Stacey Murphy Head Men's Basketball Coach Mike Brey will step away from the program at the conclusion of the 2022-23 season.

"Mike (Brey) and I have talked often in recent years about a future transition in the program's leadership and during our most recent conversation we reached the mutual conclusion that the end of this season represented the right time," said University Vice President and James E. Rohr Director of Athletics Jack Swarbrick.

"That Mike (Brey) is the winningest coach in the 119year history of Notre Dame men's basketball speaks to his skill as a teacher of the game. His even greater legacy, however, lies in his achievements as an educator and mentor of the young men who played for him. In that sense, he represents this University as well as any coach I have worked with during my time at Notre Dame. And for that reason, I look forward to working with Mike to define his future role within Notre Dame Athletics."

"For over two decades Mike Brey's program has maintained the highest integrity, graduated its student athletes and achieved tremendous success on the court," said Rev. John I. Jenkins, C.S.C., president of the University of Notre Dame. "Despite the many pressures of his sport, he remained at heart a teacher of young men, helping them play at the highest level while growing into adults and preparing for success beyond basketball."

Brey has compiled 481 victories with the Irish, which ranks sixth among active NCAA coaches at their current Division-I schools. Career wise, Brey has achieved a 580-321 (.644) record spanning 28 years at Notre Dame and Delaware. Both his career wins and career games coached rank among the top-20 in active head coaches in Division-I and he's produced 16 20-win seasons at the helm.

Brey has always loved playing at home in front of the Notre Dame students and Irish faithful, and his record backs up that sentiment. Under Brey's guidance, the Irish have gone 314-76 (.805) inside Purcell Pavilion, which ranks as the 15th-most home wins in the country since 2000.

"It has been a great run for me and our program over the past two decades, but it is time for a new voice to lead this group into the future," said Brey. "I want to thank our student-athletes, assistant coaches and support staff who have played such a key role in the culture we have created."

"From Fr. Malloy hiring me, to Fr. Jenkins' guidance and Jack's (Swarbrick) friendship, I leave this place with immense gratitude to the University and I'm proud of everything we've accomplished together. I look forward to working with Jack in any role that can help the Notre

ACC 5055-53

| _ | | |
|----------------|------------|----------------|
| Team | ACC Record | Overall Record |
| Clemson | 8-1 | 16-4 |
| Virginia | 7-2 | 15-3 |
| Miami | 6-3 | 15-4 |
| North Carolina | 6-3 | 14-6 |
| Wake Forest | 6-3 | 14-6 |
| Pitt | 6-3 | 13-7 |
| Syracuse | 6-3 | 13-7 |
| Duke | 5-3 | 14-5 |
| NC State | 5-4 | 15-5 |
| Florida St | 5-4 | 7-13 |
| Boston College | 3-6 | 9-11 |
| Virginia Tech | 1-7 | 11-8 |
| Notre Dame | 1-8 | 9-11 |
| Georgia Tech | 1-8 | 8-11 |
| Louisville | 0-8 | 2-17 |

ACC PLAYERS OF THE WEEK

| Nov. 15 | Nate Laszewski, ND |
|---------|---|
| Nov. 21 | Reece Beekman, Virginia |
| Nov. 28 | Jarkel Joiner, NC State |
| Dec. 5 | Justyn Mutts, Virginia Tech |
| Dec. 12 | Isaiah Wong, Miami |
| Dec. 19 | Armando Bacot, UNC |
| Dec. 27 | Isaiah Wong, Miami Blake Hinson, Pitt |
| Jan. 2 | Hunter Tyson, Clemson Jamarius Burton, Pitt |
| Jan. 9 | Armando Bacot, UNC |
| Jan. 16 | Andrew Carr, Wake Forest |
| | |
| | |
| | |
| | |
| | |
| | |

| ROOKIES OF THE WEEK |
|------------------------|
| Kyle Filipowski, Duke |
| Judah Mintz, Syracuse |
| Judah Mintz, Syracuse |
| Cam Corhen, FSU |
| Judah Mintz, Syracuse |
| Mike James, Louisville |
| Kyle Filipowski, Duke |
| |
| |
| |
| |
| |
| |

Dame family."

Brey-led Irish squads have reached the NCAA Tournament 13 times, earning 15 victories along the way which ties for the most in program history. Furthermore, Notre Dame was the only school in the nation to earn back-to-back Elite Eight runs in the 2015 and 2016 season.

Brey has also achieved enormous conference success and recognition over the past two decades. A three-time BIG EAST Coach of the Year (2007, 2008, 2011), he finished his tenure in the BIG EAST as the league's fourth all-time winningest coach with 146 wins (now tied for fifth).

Most notably he went 27-7 in 2011 with a perfect 17-0 record at home. As a result he was named the 2011 A.P. Coach of the Year, USBWA Henry Iba Coach of the Year and Basketball Times Coach of the Year.

It didn't take long after joining in the ACC in 2013 for Brey and the Irish to make an impression. In 2015, Notre Dame produced a program record 32-6 and defeated Miami, Duke and North Carolina in Greensboro to claim the 2015 ACC Tournament championship. Since, the Irish made an ACC Tournament semifinal appearance in 2016 and title-game appearance in 2017.

Brey has coached six All-Americans, three conference players of the year, 26 different all-conference selections and two Academic All-Americans. In addition, seven student-athletes fulfilled their dreams of being drafted into the NBA under his watch.

ND vs NC STATE

Notre Dame leads the overall series 10-8 against NC State and has enjoyed much of that success in PNC Arena where they hare 6-2. Last year the Irish achieved a regular-season sweep of the Wolfpack.

The Irish won 69-57 at PNC last season and 73-65 inside Purcell. As far as the returners go, Dane Goodwin posted a 12-point, 10-rebound double-double at NC State and 17 points and 8 rebounds in South Bend.

THREAT FROM THREE

Over the last 14 games, Notre Dame has knocked down 139 three-pointers (9.9 per game) which leads all Power-Five schools since Nov. 30. Amongst ACC schools it's not even close, with the 2nd highest number being 105 by Wake Forest. Amongst all D-I schools since that date, it ranks 13th.

Overall on the season, they are averaging 9.3 threes per game, which would rank 4th all-time. The program record is 9.7 set by the 19-20 squad.

Furthermore, let's dive in to the recent three-point

shooting trends of the team:

- Hammond - back-to-back games with a season high in made threes in Syracuse and Florida State --> 4+5. He has connected on multiple threes in 6 of the last 8 games. In fact, he tied his career high in made three-pointers with five vs FSU on Jan. 17. Lastly, Hammond is shooting better from three (.429) than overall from the field (.426).

- Wertz - tied his season high in made threes with four at Syracuse on Jan. 14, totaling 12 points. Only made 2 buckets against Georgia Tech on Jan. 10 but they were the 2 most clutch of the game. Wertz hit a three in the corner which tied the game at 65-all with 53 seconds left and sent the game to overtime. Then in OT, he hit a go-ahead three with 55 seconds left. Lastly, 10 of Trey's last 15 made buckets have been threes.

- Laszewski - tied his career high in made threes with a 7-of-9 performance against Boston College on Jan. 21, earning a new career best 29 points in the process.

GAMES GETTING AWAY

The Irish have now had three ACC games in which they've garnered double-digit leads, only to succumb to the opponent's rally. Coach Brey has emphasized that this group has to learn, and quickly, how to close out games, especially on the road.

Largest Lead Given Out in Loss

12 at Syracuse (12:54 in 2H), 1/14/23 11 at Florida State (10:41 in 1H), 12/21/22 10 at Boston College (17:53 in 2H), 1/3/23

And what's tough specifically about the Syracuse and Boston College losses was that Notre Dame led for almost the entire game in both. Take this stat - in those two games, Notre Dame led for a combined 63:38 out of the 80 minutes. More on that below

A DIFFERENCE OF A FEW POSSESSIONS

A difference in a few possessions - one in each of the following games - Syracuse x2, Florida State, Boston College.

1st game vs. Syracuse - Down five, with under 1:20 to play, Cormac Ryan and Marcus Hammond recorded back-to-back three-point plays to go up 61-60, but the Orange answered with 14 seconds on the clock. Notre Dame couldn't connect on the buzzer-beater, falling 62-61.

Florida State - With six seconds remaining on the clock down one, Notre Dame ran a great in-bounds play to Wertz but his next pass to an open and sprinting Cormac Ryan was thrown just a tad too high/long as the Seminoles tracked it down and escaped with a 73-72 win. The Irish were on a 6-0 run with two big defensive stands in the final minute before the final play of the game.

Boston College - The Irish led for the first 37:19 of the game but Boston College closed on a 17-4 run to take it 70-63. Notre Dame led 59-53 with 4 minutes remaining. When BC took its first lead at 1:43, 62-61, Notre Dame went 0-3 on its next three possessions.

2nd game at Syracuse - Irish led for a majority, 26:19 in fact, leading as much as 12 points with 12:54 to play. However, the Orange ultimately closed the game on a 24-10 scoring run, stealing the victory from the Irish in the closing minutes. The Irish, who made a season high 15 three-pointers in the contest, suddenly went cold, missing 8 of their last 9 three-pointer attempts.

THE POSITIVES OUT OF SYRACUSE

Offensively, that was one of ND's best games of the season. They converted a season best 15 three-pointers. In fact, they recorded a stretch in which they made 11 of 16 three attempts. But as much as three-ball giveth, the three-ball taketh, as one has to wonder if they could have gotten a few more - for the Irish missed on 8 of their last 9 three attempts of the game.

Next, the Irish dished out a season high 21 assists on 27 made baskets. Plus, they didn't turn the ball over, only committing five in the game.

Four different Irish had at least three treys - Laszewski, Wertz, Hammond and Goodwin.

23 IN '23

Goodwin has found his offensive rhythm and is Notre Dame's best player right now with 8 straight games in double figures. He's amassed 110 points in the last 8 games, averaging 13.4 ppg. He is 45-of-93 (.484) from the field in that stretch.

In 2023 (6 games), Goodwin is averaging 14.0 ppg. Plus, he's also been more active on the glass in 2023 grabbing 40 boards over the last 6 games aka 6.7 rpg.

He had a season high 6 assists to go with his 15 points at Syracuse on Jan. 14. A game prior vs Georgia Tech, he produced a team high 19 points and a career best 12 rebounds. Goodwin connected on a big three in the overtime period to help seal the win.

"THAT WAS MARCUS HAMMOND"

Marcus Hammond is starting to get in a groove as of late and be that guy that Coach Brey thought he could be for the Irish.

How about back-to-back games leading the team in scoring at Syracuse and vs Florida State (Jan. 14-17) and back-to-back games with a season high in made threes (4+5).

NOTRE DAME'S RECORD WHEN ...

| Day of the Week | |
|--|------|
| Sunday | 1-2 |
| Monday | |
| Tuesday | 3-2 |
| Wednesday | 3-1 |
| Thursday | 1-0 |
| Friday | 1-2 |
| Saturday | 0-4 |
| Time of Game | |
| Day games (before 6 pm local time) | 1-7 |
| Night games (6 pm or later local time) | 8-4 |
| Location | |
| Home games | 9-5 |
| Road games | 0-4 |
| Neutral site | 0-2 |
| Halftime Score | |
| Leading at the half | 9-4 |
| Tied at the half | 0-1 |
| Trailing at the half | 0-6 |
| Individual Scoring | |
| Two or fewer double-figure scorers | 0-2 |
| Three double-figure scorers | 5-6 |
| Four double-figure scorers | 2-3 |
| Five or more double-figure scorers | 2-0 |
| Rebounding margin | |
| More rebounds than opponent | 4-1 |
| Same number of rebounds | 1-0 |
| Fewer rebounds than opponent | 4-10 |
| | |
| Field goal shooting | |
| Shot higher percentage than opponent | 8-1 |
| Shot same percentage as opponent | |
| Shot lower percentage than opponent | 1-10 |
| Shot 45% or better | 6-2 |
| Shoot less than 45% | 3-9 |
| Hold opponent under 40% | 2-0 |
| Free-throw margin | |
| Make more free-throws than opponent | 7-2 |
| Make same number of free-throws | |
| Make fewer free-throws than opponent | 2-9 |
| Turnovers | |
| Commit fewer turnovers | 5-4 |
| Commit same number of turnovers | 1-2 |
| Commit more turnovers | 3-5 |
| Uniform Combinations | |
| White jerseys with gold | 4-0 |
| Green Jerseys | 0-1 |
| White jerseys with navy trim | 5-4 |
| winte jeiseys with havy thin | |

| Miscellaneous | |
|--------------------|------|
| Vs. top-25 | 1-1 |
| Vs. top-10 | |
| When ranked higher | |
| When ranked lower | 1-1 |
| Both unranked | 8-10 |
| In overtime games | 1-0 |
| | |
| Margin of Victory | |
| 1-5 points | 3-3 |
| 6-10 points | 2-1 |
| 11-15 points | 1-6 |
| 16-20 points | 3-1 |
| 21+ points | |
| | |
| Month | |
| November | 6-1 |
| December | 2-5 |
| January | 1-5 |
| February | |
| March | |
| April | |
| | |

| NCAA NATIONAL RANKINGS | | | | | |
|------------------------|----------------|--------------|-------|-----------------|-------|
| Statistic | Nat'l Rank | Conf Rank | Value | National Leader | Value |
| A/TO Ratio | 35 | 4 | 1.34 | Virginia | 1.78 |
| Fouls/Game | 5 | 1 | 13.2 | Butler | 12.6 |
| 3PT FG% | 41 | 3 | .373 | Utah St | .427 |
| 3PT Made/Game | 25 | 1 | 9.2 | Cornell | 11.7 |
| Turnovers/Game | 4 | 2 | 9.2 | Penn St | 8.8 |
| Statistic | Player | Nat'l | Value | National Leader | Value |
| | | Rank | | | |
| Def Reb/Game | Nate Laszewski | 31 | 6.7 | | |
| FT% | Nate Lasewski | 30 | .882 | | |
| Minutes/Game | Dane Goodwin | 16 | 36:22 | | |
| | | | | | |
| | | | | | |
| | | | | | |

GAME BY GAME STARTING LINEUPS

| DATE | OPPONENT | LINEUP | | | | | RECORD |
|-------|------------------|---------|----------|------|---------|-----------|--------|
| 11/10 | Radford | Wertz | Starling | Ryan | Goodwin | Laszewski | 1-0 |
| 11/13 | Youngstown St | Wertz | Starling | Ryan | Goodwin | Laszweski | 2-0 |
| 11/16 | Southern Indiana | Wertz | Starling | Ryan | Goodwin | Laszewski | 3-0 |
| 11/18 | Lipscomb | Wertz | Starling | Ryan | Goodwin | Laszewski | 4-0 |
| 11/22 | Bowling Green | Wertz | Starling | Ryan | Goodwin | Laszewski | 5-0 |
| 11/25 | St Bonaventure | Wertz | Starling | Ryan | Goodwin | Laszewski | 5-1 |
| 11/30 | Michigan St | Wertz | Starling | Ryan | Goodwin | Laszewski | 6-1 |
| 12/3 | Syracuse | Wertz | Starling | Ryan | Goodwin | Laszewski | 6-2 |
| 12/7 | Boston U | Wertz | Starling | Ryan | Goodwin | Laszewski | 7-2 |
| 12/11 | Marquette | Wertz | Starling | Ryan | Goodwin | Laszewski | 7-3 |
| 12/18 | Georgia | Wertz | Starling | Ryan | Goodwin | Laszewski | 7-4 |
| 12/21 | Florida St | Wertz | Starling | Ryan | Goodwin | Laszewski | 7-5 |
| 12/27 | Jacksonville | Wertz | Starling | Ryan | Goodwin | Laszewski | 8-5 |
| 12/30 | Miami | Wertz | Starling | Ryan | Goodwin | Laszewski | 8-6 |
| 1/3 | Boston College | Wertz | Starling | Ryan | Goodwin | Laszewski | 8-7 |
| 1/7 | North Carolina | Hammond | Starling | Ryan | Goodwin | Laszewski | 0-1 |
| 1/10 | Georgia Tech | Wertz | Hammond | Ryan | Goodwin | Laszewski | 1-0 |
| 1/14 | Syracuse | Wertz | Starling | Ryan | Goodwin | Laszewski | 8-8 |
| 1/17 | Florida State | Wertz | Starling | Ryan | Goodwin | Laszewski | 8-9 |
| 1/21 | Boston College | Hammond | Starling | Ryan | Goodwin | Laszewski | 0-2 |

Season/Career Start Totals

| Player | 2022-23 | Career | Streak |
|-----------|---------|--------|--------|
| Goodwin | 20 | 84 | |
| Laszewski | 20 | 78 | |
| Ryan | 20 | 75 | |
| Wertz | 18 | 32 | |
| Starling | 19 | 19 | |
| Hammond | 3 | 88 | 3 |
| | | | |
| | | | |
| | | | |

Record When Starting

| | - | | |
|-----------|---------|-----------|--|
| Player | 2022-23 | ND Career | |
| Goodwin | 9-11 | | |
| Laszewski | 9-11 | | |
| Ryan | 9-11 | | |
| Wertz | 9-9 | | |
| Starling | 8-11 | 8-11 | |
| Hammond | 1-2 | 1-2 | |
| | | | |
| | | | |
| | | | |

He also has compiled 90 points over the last 8 games, averaging 11.3 ppg. Or, one could say he's averaging 14.7 ppg over the last 3 games.

VOCAL LEADER - RYAN

A three-time captain, Ryan used his voice and his leadership ability to rally the Irish in a huddle down seven with 2:30 to go against Georgia Tech on Jan. 10.

"C-Mac's huddle," said Brey. "Coach didn't need to say anything. The guys react to him. He was unbelievable. Cormac wants it so bad. He's invested so much."

Notre Dame then closed regulation on a 9-2 run to tie the game at 65-all to force overtime, where they ultimately won it 73-72.

"Cormac kind of lit a fire under us and I think that certainly helped," Goodwin said. "He just kind of got into us. It happens. That's what a veteran leader should do. I think we responded well and I think we responded how we should have."

BREY IN OVERTIME

Coach Brey and the Irish have been a force in overtime games the past couple of years. With the 73-72 OT victory over Georgia Tech on Jan. 10, the Irish have now won four straight overtime games and five of their last six - which dates back to Toledo on Jan. 21, 2019.

Overall, Brey is 26-13 in overtime, with a .667 winning percentage. Or how about this stat - he's 23-6 in his last 29 OT games. A full list can be found in his bio in the notes.

WINS VS LOSSES

The stats that stick out:

- Points - ND is averaging 75.6 ppg in wins versus 65.3 in losses. Defensively, a lesser difference, allowing 66 in wins vs. 75.2 in losses. The magic number for this offense has been 75. Get to 75 and this team would be 13-7 on the season.

- FG% - shooting 48.8 percent in wins vs. 42.0 percent in losses

- FT Made - ND is averaging 12.9 makes in wins vs. 7.4 in losses. In fact, in losses, opponents have made more free throws (140) than Notre Dame has even attempted (119).

NOTRE NOTABLES

The Irish currently rank in the top-5 in two statistical categories. Their highest ranking - 4th in turnovers per game, only surrendering 9.2 per game. Penn State leads there with 8.8.

They rank 5th in least amount of fouls per game with 13.2. That has been a Coach Brey staple for awhile. In the last 12 years, Notre Dame has only failed to finish among the top 10 in least amount of personal fouls committed just once. They have also led the country in least amount of personal fouls five times.

Next, they rank 25th in made three-pointers per game, averaging 9.3. That number leads the ACC.

STAR(LING) FRESHMAN

All the talk about the grad school vets but there's a freshmen named JJ Starling looking to make a name for himself in the collegiate landscape.

Starling, who was ranked 18th by ESPN and was the highest ranked ND recruit since at least 2007 (when ESPN recruiting database began), is off to a solid start - averaging 11.8 ppg. In fact, if the season ended today, JJ's 11.8 ppg would rank 10th all-time at ND for a freshmen.

He ranks 3rd in scoring amongst ACC freshmen. The top two spots belong to Duke's Kyle Filipowski and Syracuse's Judah Mintz. All-in-all, they're the only 3 ACC freshmen in double figures.

BREY ERA - STILL TOPS IN A/TO RATIO

Since 2000-01 (first year of the Mike Brey era), Notre Dame has led the NCAA in assist/turnover ratio (1.44).

In his now 23 years patrolling the sidelines, Coach Brey's teams have developed certain tenets they can be counted on to display – take care of the ball, defend without fouling, shot making and free throw percentage. Those traits are reflected in Notre Dame's statistical rankings, compared to all NCAA teams and the ACC, since the Brey era began. See the table below.

| NCAA Statistical Ranking Since 2000-01 | ACC Rank | Statistic | ND Number |
|--|-------------|---|--------------|
| 1 | 1 | Assist/Turnover Ratio | 1.44 |
| 1 | 1 | Least Amount Of Fouls Per Game | 14.9 |
| 3 | 1 | Least Amount Of Turnovers Per Game | 10.9 |
| 6 | 2 | Assists Per Game | 15.7 |
| 9 | 1 | Free Throw Percentage | .733 |
| 9 | 2 | Assists Per Field Goals Made | .602 |
| 10 | 1 | Three Point Field Goals Made Per Game | 8.2 |

IRISH CLIMBING 1,000-POINT SCOREERS LIST

With the additions of Dane Goodwin and Nate Laszewski to Notre Dame's 1,000-point scorers club, the Irish program total bumped to 67. Notre Dame is now in a three-way tie alongside Duke and Villanova for producing the most 1000-point scorers of any program. Louisville sits in second with 69 and UNC the top spot with 79.

Of those 67, 26 of those players having been recruited by Mike Brey and exhausted their eligibility (or turned professional early).

| School | All-Time 1,000 Point Scorers |
|----------------|------------------------------|
| North Carolina | 79 |
| Louisville | 69 |
| NOTRE DAME | 67 |
| Duke | 67 |
| Villanova | 67 |
| Syracuse | 65 |
| Kansas | 65 |
| Kentucky | 60 |
| Ohio St | 60 |

NOTRE DAME CAREER GAMES PLAYED

| Rank | Player | Year | Number |
|------|-----------------|--------------|--------|
| 1. | Dane Goodwin | 2018-present | 146 |
| 2. | Nate Laszewski | 2018-present | 145 |
| 3. | Rex Pflueger | 2015-20 | 141 |
| 4. | Pat Connaughton | 2011-15 | 139 |
| 5. | Steve Vasturia | 2013-17 | 137 |

| | NOTRE DAME CAREER 3FGM LEADERBOARD | | | | |
|------|---------------------------------------|---------|--------|--|--|
| Rank | Player | Year | Number | | |
| 5. | Pat Connaughton | 2011-15 | 268 | | |
| 6. | David Graves | 1998-02 | 259 | | |
| 7. | Ryan Hoover | 1992-96 | 248 | | |
| 8. | T.J. Gibbs | 2016-20 | 241 | | |
| 9. | Chris Quinn | 2002-05 | 239 | | |
| 10. | Prentiss Hubb | 2018-22 | 236 | | |
| 11. | V.J. Beachem | 2013-17 | 228 | | |
| 12. | Dane Goodwin | 2018-22 | 213 | | |
| | Nate Laszewski | 2018-22 | 213 | | |
| 14. | Matt Farrell | 2014-18 | 191 | | |

| Leading Scorer - seas | on | |
|-----------------------|----|--|
| Nate Laszewski | 6 | |
| Dane Goodwin | 5 | |
| JJ Starling | 3 | |
| Marcus Hammond | 3 | |
| Cormac Ryan | 2 | |
| Trey Wertz | 2 | |
| | | |

Leading Rebounder

| Nate Laszewski | 13 | |
|-----------------|----|--|
| Dane Goodwin | 5 | |
| Cormac Ryan | 4 | |
| Ven-Allen Lubin | 2 | |
| JJ Starling | 2 | |
| | | |

Leader in Assists

| Trey Wertz | 11 | |
|----------------|----|--|
| Cormac Ryan | 7 | |
| Dane Goodwin | 6 | |
| Marcus Hammond | 3 | |
| JJ Starling | 3 | |
| Nate Laszewski | 2 | |

20-Point Scoring Games

| Opponents | 10 | |
|----------------|----|--|
| Notre Dame | 12 | |
| Nate Laszewski | 5 | |
| Cormac Ryan | 2 | |
| Dane Goodwin | 2 | |

30-Point Scoring Games

| so rome scoring dames | | | |
|-----------------------|---|--|--|
| Opponents | 0 | | |
| Notre Dame | 0 | | |

Tip-Offs Controlled

| - | | |
|----------------|------|--|
| Opponents | 13 | |
| Notre Dame | 7 | |
| Nate Laszewski | 7-19 | |

First Score

JJ Starling Trey Wertz

| <u> </u> | 15 | |
|----------------|----|--|
| Opponents | 15 | |
| Notre Dame | 5 | |
| JJ Starling | 2 | |
| Nate Laszewski | 2 | |
| Cormac Ryan | 1 | |

Runs of 10 or Better

| Opponents | 5 | |
|------------|---|--|
| Notre Dame | 7 | |

Largest Halftime Lead

18, vs #20 Michigan St, 11/30/22

Largest Halftime Deficit

13 at North Carolina, 1/7/23

Largest Lead 23 vs #20 Michigan St (1:08 in 2H), 11/30/22

Largest Deficit 24 vs Florida State (11:05 in 1H), 1/17/23

Largest Deficit Overcome to Win

9 vs Radford (10:23 in 2H), 11/10/22

Largest Lead Given Out in Loss

12 at Syracuse (12:54 in 2H), 1/14/23 11 at Florida State (10:41 in 1H), 12/21/22 10 at Boston College (17:53 in 2H), 1/3/23

Most Consecutive Points

17 vs Bowling Green, 11/22/22

Most Consecutive Points (Opponent)

15 vs Boston College, 1/21/23

Double-Figure Points

| Player | 2022-23 | Career | |
|-----------------|---------|--------|--|
| JJ Starling | 14 | 14 | |
| Dane Goodwin | 14 | 87 | |
| Nate Laszewski | 13 | 66 | |
| Cormac Ryan | 11 | 47 | |
| Trey Wertz | 8 | 54 | |
| Ven-Allen Lubin | 3 | 3 | |
| Marcus Hammond | 4 | 71 | |

.

Double-Figure Rebounds

| Player | 2022-23 | Career |
|-----------------|---------|--------|
| Nate Laszewski | 4 | 15 |
| Ven-Allen Lubin | 1 | 1 |
| Dane Goodwin | 1 | 5 |

5-5-5 Games

| ffers") | |
|---------|--------|
| 2022-23 | Career |
| 1 | 1 |
| | , |

Double-Doubles

| Player | 2022-23 | Career | |
|-----------------|---------|--------|--|
| Nate Laszewski | 4 | 13 | |
| Ven-Allen Lubin | 1 | 1 | |
| Dane Goodwin | 1 | 5 | |

Season Point Totals

| Seas | on Point To | tals | | | | |
|-------|----------------|---------|---------|---------|---------|---------|
| Date | Opp. | OffT0 | Paint | 2ndCh | FBreak | Bench |
| 11/10 | Radford | 6 / 18 | 32/36 | 5/8 | 2/2 | 6/35 |
| 11/13 | Youngstown St | 11 / 16 | 44/48 | 6/11 | 4/6 | 9/20 |
| 11/16 | Southern Ind | 10 / 14 | 26/30 | 10 / 12 | 0/7 | 7/22 |
| 11/18 | Lipscomb | 13/5 | 22/42 | 6/4 | 0/0 | 0/19 |
| 11/22 | Bowling Green | 13/4 | 44/34 | 5/9 | 11/9 | 13 / 17 |
| 11/25 | St Bonaventure | 8/8 | 30 / 18 | 9/9 | 0/6 | 10/8 |
| 11/30 | Michigan St | 10/6 | 26 / 26 | 0/6 | 5/4 | 4/6 |
| 12/3 | Syracuse | 6/13 | 18/34 | 17 / 8 | 0/4 | 16 / 7 |
| 12/7 | Boston | 14 / 12 | 22/24 | 14/6 | 11/5 | 11/32 |
| 12/11 | Marquette | 7 / 10 | 22/50 | 7/22 | 2/2 | 12/7 |
| 12/18 | Georgia | 17 / 17 | 22/40 | 5 / 11 | 10 / 14 | 4/27 |
| 12/21 | Florida St | 7/8 | 34/36 | 4/8 | 8/6 | 11/1 |
| 12/27 | Jacksonville | 17 / 5 | 34/20 | 6/4 | 7/2 | 19 / 15 |
| 12/30 | Miami | 7/25 | 30/42 | 10/9 | 0/10 | 17/6 |
| 1/3 | Boston College | 6/4 | 24/38 | 4/7 | 5/8 | 8 / 19 |
| 1/7 | North Carolina | 12 / 13 | 26/36 | 9/12 | 4/9 | 12/22 |
| 1/10 | Georgia Tech | 18 / 17 | 28/32 | 6/14 | 4/6 | 16/37 |
| 1/14 | Syracuse | 5/7 | 20/36 | 8 / 16 | 5/4 | 23/22 |
| 1/17 | Florida St | 14 / 10 | 30/28 | 9/4 | 7/8 | 20/12 |
| 1/21 | Boston College | 12 / 11 | 16 / 28 | 7 / 10 | 5 / 10 | 7 / 16 |

| 1 In a 1 C at | | |
|---------------|--|--|

* Notre Dame is listed first in each column

Points Off Turnovers

| | Total | Average | |
|------------|-------|---------|---|
| Notre Dame | 209 | 10.5 | _ |
| Opponents | 235 | 11.8 | |

Points in the Paint

| | Total | Average | |
|------------|-------|---------|--|
| Notre Dame | 550 | 27.5 | |
| Opponents | 678 | 33.9 | |
| | | | |

Second Chance Points

| | Total | Average | |
|------------|-------|---------|--|
| Notre Dame | 147 | 7.4 | |
| Opponents | 190 | 9.5 | |

Fast Break Points

| | Total | Average |
|------------|-------|---------|
| Notre Dame | 89 | 4.5 |
| Opponents | 122 | 6.1 |

Bench Scoring

| | Total | Average | |
|------------|-------|---------|--|
| Notre Dame | 225 | 11.5 | |
| Opponents | 354 | 17.7 | |



MIKE

BREY GLENN & STACEY MURHPY HEAD COACH 23RD SEASON AT NOTRE DAME 28TH OVERALL AS HEAD COACH

BREY BIO

"He is so normal, he is abnormal," ESPN analyst Seth Greenberg often says about Glenn and Stacey Murphy Head Men's Basketball Coach Mike Brey. Perennially voted as one of the most likeable and easy-to-work-with coaches in college basketball, Brey's accomplishments – both on and off the court – are anything but normal.

Entering his 23rd year on the Notre Dame sidelines for the 2022-23 season, Brey is the all-time winningest men's basketball coach in school history while becoming the only Irish head coach to reach 400 victories under the Golden Dome.

Brey has accumulated 481 wins at Notre Dame and 580 in his career. His 481 ND victories ranks sixth among NCAA active coaches for wins at current Division I school. Overall, his 580 career wins ranks 17th among active Division I head coaches.

Brey has led the Irish through the program's most sustained period of excellence since his hiring in July 2000. Under his leadership, Notre Dame has competed in the postseason 18 of 21 seasons with 13 NCAA tournament berths, three Sweet 16 trips, two Elite Eight appearances and a 2015 ACC Championship.

The Irish have sustained a lot of success over the last decade. Notre Dame was the only school in the nation to make back-to-back appearances in the NCAA Championship Elite Eight at the end of the 2015 and 2016 seasons, claimed an Atlantic Coast Conference title in 2015 and has made two ACC title game appearances since joining the league at the start of the 2013-14 season.

Brey is coming off a big year in which the 2021-22 squad put Notre Dame back in the spotlight, finishing 2nd in the ACC with a 15-5 mark and earning an at-large bid to the NCAA Tournament. With two victories in the Big Dance, Brey now boasts 15 for his career at Notre Dame, which ties Digger Phelps for the most. Brey also recruited his first one-and-done in Blake Wesley, who was drafted in the first round of the 2022 NBA Draft. The recruiting momentum continued with landing the 15th best class in the country and the program's highest-ranked recruit ever in JJ Starling.

Brey was named head coach at Notre Dame on July 14, 2000. In his first season with the Irish, he led the team to the 2001 BIG EAST West Division championship and quickly established his program as one of the best in the BIG EAST.

Notre Dame finished in the top five of the final BIG EAST conference standings eight times in 13 seasons, advancing to the conference tournament semifinals six times. Brey finished his time in the BIG EAST Conference fourth on the all-time wins list (he is currently tied for fifth).

Notre Dame moved to the Atlantic Coast Conference for the 2013-14 season and after a single season of adjustment, Brey quickly established that the Irish were ready to compete in the best basketball conference in the nation.

The 2014-15 team compiled a program-best 32-6 overall record, eventually advancing to the NCAA Elite Eight. It was on 'Tobacco Road,' however, that the Irish announced their presence to the new league by defeating Miami (FL), Duke and North Carolina in the Greensboro Coliseum to claim the 2015 ACC Championship.

Since that first 2015 ACC crown, Notre Dame appeared in the conference tournament final (2017) and semifinal (2016) to further reinforce its position as a yearly contender.

In 2011, Brey was the recipient of both the Associated Press and the Henry Iba/USBWA National Coach of the Year award after leading the Irish to a 27-7 record, perfect 17-0 record at home and finishing second in the BIG EAST. Brey also was named the BIG EAST Coach of the Year in 2007 and 2008.

Before arriving at Notre Dame, Brey was the head basketball coach at the University of Delaware, where he compiled a 99-52 mark from 1995-2000 and won America East Co-Coach of the Year honors in 1998.

Leading into his time at Delaware, he was an assistant coach at Duke University. During his eight years at Duke, the Blue Devils advanced to the Final Four six times and won back-to-back national championships in 1991 and 1992.



Prior to entering the collegiate ranks, Brey played for and coached with legendary high school coach Morgan Wootten at DeMatha High School. He played two years at DeMatha, helping the Stags to a 55-9 record. After his graduation from George Washington, Brey spent five seasons as an assistant coach at his high school alma mater, helping DeMatha compile a 139-22 record, four league titles and a No. 1 ranking by USA Today in 1984.

Brey serves on the Coaches vs. Cancer National Council and has helped raise over three million dollars for the organization. He also has partnered with the American Heart Association to create the Men of Heart initiative, raising funds and awareness for men's heart health. Brey is on the National Advisory Board of the Positive Coaching Alliance. He has also been inducted into the University of Delaware and the George Washington University Athletics Halls of Fame.

In 2019-20, Brey assumed the presidency of the National Association of Basketball Coaches.

AN ATHLETIC FAMILY

Brey was a standout guard in his collegiate playing days, competing for three seasons at Northwestern Louisiana State (now Northwestern State) from 1977-80. He led the team in assists and steals all three years and still ranks among the top 10 in career assists at Northwestern State. He played his final collegiate season at George Washington in 1980-81 after sitting out the 1979-80 season as a transfer. He averaged 5.0 points and 4.8 rebounds per game for the Colonials, serving as team captain and eventually earning the team's Most Valuable Player Award.

Brey comes from an athletic family of educators. His late father, Paul, was a high school athletics director in Maryland while his mother, the late Betty Mullen, was the women's swimming coach at George Washington.

Betty was perhaps the family's most accomplished athlete, as she attended Purdue University and swam for the AAU team in West Lafayette, Indiana. For a time, she held a world record in the butterfly events and competed for the United States at the 1956 Olympics in Melbourne, Australia. Betty's brother, Jack Mullen, played guard at Duke University and was a member of the school's first ACC championship team in 1950.

Brey's mother passed away on March 21, 2015, hours before Notre Dame defeated Butler 67-64 in overtime of the NCAA Tournament in Pittsburgh. He coached the game that night as a tribute to his mother and the inspiration she provided to him throughout his career, with the Irish team only learning of his mother's passing after the conclusion of the game. Brey's father, Paul, passed away on Dec. 20, 2015.

Brey's younger sister, Brenda, swam competitively at LSU and is a physical education teacher in the Rockville, Maryland, area. His younger brother, Shane, was a high school standout at Walter Johnson High School in Bethesda, Maryland.

Born March 22, 1959, Brey is a 1982 graduate of George Washington with a degree in physical education. He has two children – Kyle and Callie – a granddaughter, Olivia Marie, and two grandsons, Jude and Wes. Kyle was a tight end and fullback for the University of Buffalo from 2006-09, then moved into the coaching ranks as a quality control coach at Kansas, Youngstown State and Ohio State. He is currently the head football coach of the Varsity Team at IMG Academy in Bradenton, Florida.

MIKE BREY, GLENN AND STACEY MURPHY HEAD MEN'S BASKETBALL COACH

22nd Season at ND | George Washington '82 | Career Reco

HONORS AND AWARDS

- 2011 AP, Henry Iba, Basketball Times, CollegeInsider.com National Coach of the Year
- 2007, 2008 & 2011 BIG EAST Coach of the Year
- 2008 Inaugural Skip Prosser Award
- 2006 University of Notre Dame Honorary Monogram
- · George Washington and Delaware Athletics Hall of Fame

TEAM ACCOMPLISHMENTS

- 2015 ACC Champions
- 2015 & 2016 NCAA Elite Eight
- 15 NCAA Championship Appearances (13 at Notre Dame)
- 21 Postseason Appearances Notre Dame: 13 NCAA, 5 NIT | Delaware: 2 NCAA, 1 NIT
- 3 Conference Players of the Year

NCAA STATISTICAL SINGLE-SEASON CHAMPION

| 2008 | Assists | 18.4 |
|------|--------------------------|-------|
| 2009 | Assist/Turnover | 1.75 |
| 2009 | Fewest Turnovers | 9.53 |
| 2012 | Fewest Personal Fouls | 13.82 |
| 2017 | Free Throw % | 80.0 |
| 2018 | Fewest Personal Fouls | 13.06 |
| 2019 | Fewest Personal Fouls | 13.80 |
| 2020 | Fewest Personal Fouls | 12.4 |
| 2020 | Assist/Turnover | 1.68 |
| 2020 | Fewest Total Fouls | 394 |
| | | |

| Career Record: 5 | 580-322 ND Record: 48 | 1-270 | | | | RTIME | | | |
|------------------|-------------------------|-------------------------------|-----------------|--------|-----------|----------|--|--|--|
| | | Team | Date | W/L | ND | Opp | | | |
| IN GAME | S DECIDED BY | at Georgetown | 2/9/02 | W | 116 | 111 | | | |
| 1 point | 24-21 | at Boston College | 1/25/03 | W | 101 | 96 | | | |
| 2 points | 16-23 | Georgetown | 2/1/03 | W | 93 | 92 | | | |
| 3 points | 28-26 | at Pittsburgh | 1/4/06 | L | 97 | 100 | | | |
| | | Georgetown | 1/24/06 | L | 82 | 85 | | | |
| 4 points | 23-16 | at Louisville | 2/4/06 | L | 86 | 89 75 | | | |
| 5 points | 21-18 | at Connecticut at Michigan | 2/21/06 3/20/06 | L | 74 84 | 87 | | | |
| 6 points | 22-15 | Providence | 1/31/08 | W | 81 | 74 | | | |
| 7 points | 28-21 | at Louisville | 1/12/09 | L | 73 | 87 | | | |
| 8 points | 22-16 | at Louisville | 2/17/10 | L | 89 | 91 | | | |
| 9 points | 18-8 | at Marquette | 3/6/10 | W | 63 | 60 | | | |
| | | vs. Georgia | 11/25/10 | W | 89 | 83 | | | |
| 10 points | 23-12 | Louisville | 2/9/11 | W | 89 | 79 | | | |
| 11–15 points | 83-81 | vs. Louisville | 3/11/11 | L | 77 | 83 | | | |
| 16-20 points | 49-23 | at Louisville | 1/7/12 | W | 67 | 65 | | | |
| 21-30 points | 66-14 | at Villanova | 2/18/12 | W | 74 | 70 | | | |
| 31-40 points | 42-1 | vs. USF | 3/8/12 | W | 57 | 53 | | | |
| - | | vs. Saint Joseph's | 11/16/12 | L W | 70 | 79 71 | | | |
| 41-50 points | 14-1 | at DePaul Louisville | 2/2/13 2/9/13 | W | 79 104 | 101 | | | |
| 50+points | 1-0 | DePaul | 2/9/15 | W | 82 | 78 | | | |
| Total | 481-270 | Canisius | 12/29/13 | W | 87 | 81 | | | |
| | | Boston College | 2/1/14 | W | 76 | 73 | | | |
| | | Clemson | 2/11/14 | W | 68 | 64 | | | |
| | | Pittsburgh | 3/1/14 | L | 81 | 85 | | | |
| | | Michigan State | 12/3/14 | W | 79 | 78 | | | |
| | | Georgia Tech | 1/3/15 | W | 83 | 76 | | | |
| | | at NC State | 1/25/15 | W | 81 | 78 | | | |
| | | vs. Butler | 3/21/15 | W | 67 | 64 | | | |
| | | vs. Duke | 3/10/16 | W | 84 | 79 | | | |
| | | at Pittsburgh | 12/31/16 | W | 78 | 77 | | | |
| | | vs. Indiana Louisville | 12/16/17 | L | 77 78 | 80 | | | |
| | | Toledo | 1/10/18 | L W | 64 | 62 | | | |
| | | at Virginia | 2/11/20 | VV | 49 | 50 | | | |
| | | at Georgia Tech | 1/8/22 | W | 72 | 68 | | | |
| | | Boston College | 2/16/22 | W | 99 | 95 | | | |
| | | vs. Rutgers | 3/16/22 | W | 89 | 87 | | | |
| | | Georgia Tech | 1/10/23 | W | 73 | 72 | | | |
| | | Total | | 26-13 | .667 | | | | |
| | | | | | | | | | |

OTs

1 2

MIKE BREY YEAR-BY-YEAR AT NOTRE DAME - QF - Quarterfinals | SF - Semifinals | F - Finalist | C - Champion

| Year | Conference | Overall | Home | Away | Neutral | Conference | Ranked Teams | As Ranked Team | Conf. Finish | Conference Tournament | Post Season |
|---------|------------|----------------|---------------|---------------|--------------|-------------------|---------------|----------------|--------------|--------------------------|--------------------------|
| 2000-01 | Big East | 20-10 | 12-4 | 6-4 | 2-2 | 11-5 | 4-2 | 16-10 | 1st – West | 0-1 - QF | NCAA: 1-1 - 2nd Round |
| 2001-02 | Big East | 22-11 | 9-4 | 8-4 | 5-3 | 10-6 | 3-6 | 0-0 | 2nd - West | 1-1 - SF | NCAA: 1-1 - 2nd Round |
| 2002-03 | Big East | 24-10 | 14-2 | 4-5 | 6-3 | 10-6 | 5-6 | 16-9 | t-3rd - West | 0-1 - QF | NCAA: 2-1 - Sweet 16 |
| 2003-04 | Big East | 19-13 | 11-7 | 6-5 | 2-1 | 9-7 | 2-7 | 2-2 | 7th | 1-1 - QF | NIT: 2-1 - QF |
| 2004-05 | Big East | 17-12 | 13-5 | 4-6 | 0-1 | 9-7 | 2-5 | 3-1 | 6th | 0-1 | NIT: 0-1 |
| 2005-06 | Big East | 16-14 | 12-5 | 4-7 | 0-2 | 6-10 | 1-7 | 0-0 | t-11th | 0-1 | NIT: 1-1 - 2nd Round |
| 2006-07 | Big East | 24-8 | 18-0 | 3-5 | 3-3 | 11-5 | 3-2 | 15-7 | 4th | 1-1 - SF | NCAA: 0-1 |
| 2007-08 | Big East | 25-8 | 17-0 | 5-4 | 3-4 | 14-4 | 2-6 | 10-4 | t-2nd | 0-1 - QF | NCAA: 1-1 - 2nd Round |
| 2008-09 | Big East | 21-15 | 15-3 | 3-8 | 3-4 | 8-10 | 3-9 | 12-8 | t-9th | 1-1 - QF | NIT: 3-1 - SF |
| 2009-10 | Big East | 23-12 | 17-3 | 3-6 | 3-3 | 10-8 | 4-4 | 2-1 | t-7th | 2-1 - SF | NCAA: 0-1 |
| 2010-11 | Big East | 27-7 | 17-0 | 5-4 | 5-3 | 14-4 | 8-3 | 19-6 | 2nd | 1-1 - SF | NCAA: 1-1 - 2nd Round |
| 2011-12 | Big East | 22-12 | 16-1 | 5-5 | 1-6 | 13-5 | 5-5 | 5-3 | 3rd | 1-1 - SF | NCAA: 0-1 |
| 2012-13 | Big East | 25-10 | 17-2 | 4-5 | 4-3 | 11-7 | 5-4 | 19-10 | t-5th | 2-1 - SF | NCAA: 0-1 |
| 2013-14 | ACC | 15-17 | 13-6 | 1-9 | 1-2 | 6-12 | 1-5 | 2-1 | t-11th | 0-1 | - |
| 2014-15 | ACC | 32-6 | 17-2 | 7-2 | 8-2 | 14-4 | 8-3 | 24-5 | 3rd | 3-0 - C | NCAA: 3-1 - Elite Eight |
| 2015-16 | ACC | 24-12 | 14-2 | 5-5 | 5-5 | 11-7 | 4-6 | 6-5 | 4th | 1-1 - SF | NCAA: 3-1 - Elite Eight |
| 2016-17 | ACC | 26-10 | 16-2 | 5-4 | 5-4 | 12-6 | 4-11 | 18-10 | t-2nd | 2-1 - F | NCAA: 1-1 - 2nd Round |
| 2017-18 | ACC | 21-15 | 11-6 | 5-7 | 5-2 | 8-10 | 1-6 | 8-5 | 10th | 2-1 - QF | NIT: 1-1 - 2nd Round |
| 2018-19 | ACC | 14-19 | 11-8 | 1-9 | 2-2 | 3-15 | 0-9 | 0-0 | 15th | 1-1 - 2nd Round | - |
| 2019-20 | ACC | 20-12 | 15-4 | 4-7 | 1-1 | 10-10 | 0-2 | 0-0 | 7th | 1-0 | N/A |
| 2020-21 | ACC | 11-15 | 6-5 | 4-8 | 1-2 | 7-11 | 1-7 | 0-0 | 11th | 1-1 | - |
| 2021-22 | ACC | 24-11 | 14-1 | 7-5 | 3-5 | 15-5 | 1-2 | 0-0 | 2nd | 0-1 - QF | NCAA: 2-1 - Second Round |
| 2022-23 | ACC | 9-11 | 9-5 | 0-4 | 0-2 | 1-8 | 1-1 | | | | |
| Totals | | 481-269 (.641) | 314-76 (.801) | 99-126 (.440) | 68-66 (.508) | ACC: 87-88 (.497) | 70-113 (.383) | 177-87 (.661) | | ACC: 11-7 (.611) | NCAA: 15-13 (.536) |

NOTRE DAME MEN'S BASKETBALL COACHING HISTORY

| Coach | Wins | Losses | Ties | % | Games | NCAA App | NCAA Ws | Seasons | Seasons Coached |
|------------------|------|--------|------|------|-------|----------|---------|---------|----------------------------|
| MIKE BREY | 481 | 270 | 0 | .641 | 751 | 13 | 15 | 23 | 2000-01 — current |
| Digger Phelps | 393 | 197 | 0 | .666 | 590 | 14 | 15 | 20 | 1971-72 — 1990-91 |
| George E. Keogan | 332 | 100 | 1 | .767 | 433 | 0 | 0 | 20 | 1923-24 — 1942-43 |
| John Jordan | 199 | 131 | 0 | .603 | 330 | 6 | 8 | 13 | 1951-52 — 1963-64 |
| John Dee | 116 | 80 | 0 | .592 | 196 | 4 | 2 | 7 | 1964-65 — 1970-71 |
| John MacLeod | 106 | 124 | 0 | .461 | 230 | 0 | 0 | 8 | 1991-92 - 1998-99 |
| Moose Krause | 87 | 48 | 0 | .644 | 135 | 0 | 0 | 6 | 1943-44, 1946-47 — 1950-51 |
| Bertram Maris | 78 | 20 | 0 | .780 | 98 | 0 | 0 | 5 | 1907-08-1911-12 |
| Jesse Harper | 46 | 30 | 0 | .605 | 76 | 0 | 0 | 6 | 1913-14 — 1918-19 |

NCAA ACTIVE COACHING WINS AT CURRENT DIVISION I SCHOOL

as of Oct. 31, 2022

| | Wins | Coach | School |
|----|------|-------------|----------------|
| 1. | 997 | Jim Boeheim | Syracuse |
| 2. | 662 | Greg Kampe | Oakland |
| 3. | 662 | Tom Izzo | Michigan State |
| 4. | 654 | Mark Few | Gonzaga |
| 5. | 545 | Bill Self | Kansas |
| 6. | 472 | MIKE BREY | Notre Dame |

NCAA DIVISION I ACTIVE COACHING WINS

as of Oct. 31, 2022

| | Wins | Coach | School |
|-----|------|------------------|--|
| 1. | 997 | Jim Boeheim | Syracuse |
| 2. | 914 | Bob Huggins | Akron, Cincinnati, Kansas State, West Virginia |
| 3. | 814 | Cliff Ellis | Coastal Carolina, Clemson, Auburn, South Alabama |
| 4. | 766 | John Calipari | Kentucky, Massachusetts, Memphis |
| 5. | 752 | Bill Self | Illinois (78), Kansas, Oral Roberts (55), Tulsa (74) |
| 6. | 749 | Rick Barnes | Clemson, George Mason, Providence, Tennessee, Texas |
| 7. | 708 | Dana Altman | Creighton, Kansas State, Marshall, Oregon |
| 8. | 693 | Kelvin Sampson | Houston, Indiana, Oklahoma, Washington State, Montana Tech |
| 9. | 691 | Jim Larranaga | American International, Bowling Green, George Mason, Miami (FL) |
| 10. | 683 | Rick Pitino | Hawaii (2), Boston U (91), Providence (42), Kentucky (209), Louisville (293), Iona |
| 11. | 662 | Tom Izzo | Michigan State |
| | 662 | Greg Kampe | Oakland |
| 13. | 654 | Mark Few | Gonzaga |
| 14. | 634 | Steve Alford | Manchester, Iowa, Missouri State, New Mexico, UCLA, Nevada |
| 15. | 626 | Bruce Pearl | Southern Indiana, Milwaukee, Tennessee, Auburn |
| 16. | 595 | Leonard Hamilton | Florida State, Miami (FL), Oklahoma State |
| 17. | 571 | MIKE BREY | Delaware, Notre Dame |

NCAA DIVISION I ACTIVE GAMES COACHED as of Jan. 8, 2023

| | Games | Coach | School |
|-----|-------|------------------|------------------|
| 1. | 1440 | Jim Boeheim | Syracuse |
| 2. | 1372 | Cliff Ellis | Coastal Carolina |
| 3. | 1330 | Bob Huggins | West Virginia |
| 4. | 1186 | Jim Larranaga | Miami (FL) |
| 5. | 1185 | Greg Kampe | Oakland |
| 6. | 1164 | Rick Barnes | Tennessee |
| 7. | 1094 | Dana Altman | Oregon |
| 8. | 1063 | Leonard Hamilton | Florida State |
| 9. | 1056 | Kelvin Sampson | Houston |
| 10. | 1022 | John Calipari | Kentucky |
| 11. | 1007 | Bill Self | Kansas |
| 12. | 990 | Steve Alford | Nevada |
| 13. | 982 | Rick Pitino | lona |
| 14. | 993 | Ron Cottrell | Houston Baptist |
| 15. | 954 | Jeff Jones | Old Dominion |
| 16. | 948 | Tom Izzo | Michigan State |
| 17. | 921 | Bill Herrion | New Hampshire |
| 18. | 908 | Herb Sendek | Santa Clara |
| 19. | 904 | Greg McDermott | Creighton |
| 20. | 898 | MIKE BREY | Notre Dame |



STARLING

6-4 // FRESHMAN // GUARD

BALDWINSVILLE, NY

LA LUMIERE

2022-23 UPDATE

• Played in all 20 games, with 19 starts, averaging 31.2 minutes for the Irish.

JJ

• He's the first McDonald's All-American at Notre Dame since Demetrius Jackson arrived in 2013. In addition, he was the first McDonald's All-American to start right away for Notre Dame since Torin Francis in 2002.

• Ranked 18th by ESPN and was the highest ranked ND recruit since at least 2007 (when ESPN recruiting database began). That spot wwas previously held by Demetrius Jackson, who was ranked No. 24 in 2013.

• T-2nd in the team in scoring with his 11.8 ppg. That number ranks 3rd amongst ACC freshmen, with the top two spots belonging to Duke's Kyle Filipowski and Syracuse's Judah Mintz. They are the only 3 ACC freshmen in double figures.

· Amongst's all Power-Five freshmen, JJ's ppg ranks 13th.

• If season ended today, JJ's 11.8 ppg would rank 10th all-time at ND for a freshmen.

• With 5 minutes left vs Georgia Tech on Jan. 10, Starling scored 6 of the team's final 11 points to help force overtime and the eventual win. Starling finished with 16 points.

• Scored all 11 of his points in the 2nd half vs. Jacksonville on Jan. 27. Also grabbed a season high 8 rebounds.

"JJ is getting better," Brey said. "And more comfortable, in a good rhythm. He's improved defensively. He's moving the ball and playing. I'm excited about where he's at. He has just been really good. When he can square his shoulders and we get some cutters and we move and he can turn a corner, we don't have anybody like that. He's the guy."

• Did what he could in Florida State matchup on Dec. 21 - recording his 2nd 20-point performance of the season. Starling went on a 6-0 run to end the game to pull the Irish within one and give them an opportunity to win the game with 6 seconds left.

• Helped bring home the Michigan State win on Nov. 30, scoring 9 of his 14 points in the 2nd half.

• Took over the Bowling Green game on Nov. 22 - pouring in 23 points on a near-perfect 10-for-11 shooting night. He joins Torin Francis (10-11 vs Arizona on 3/27/2003) as the only other freshman in ND history to make at least 10 field goals while only missing one from the floor.

• 17-point breakout performance vs Youngstown State on Nov. 13. Starling went clutch mode, making back-to-back treys under the two-minute mark to help clinch the win.

SEASON RESTS

| SEASO | N BESTS | CAREE | R BESTS |
|-------|---------------------------------------|-------|---------------------------------------|
| Pts: | 23 (vs Bowling Green, 11/22/22) | Pts: | 23 (vs Bowling Green, 11/22/22) |
| Rebs: | 8 (vs Jacksonville, 12/27/22) | Rebs: | 8 (vs Jacksonville, 12/27/22) |
| FGM: | 10 (vs Bowling Green, 11/22/22) | FGM: | 10 (vs Bowling Green, 11/22/22) |
| FGA: | 14, 3x (last at BC, 1/3/23) | FGA: | 14, 3x (last at BC, 1/3/23) |
| 3FGM: | 3, 2x (last at BC, 1/3/23) | 3FGM: | 3, 2x (last at BC, 1/3/23) |
| 3FGA: | 7 (vs Michigan St, 11/30/22) | 3FGA: | 7 (vs Michigan St, 11/30/22) |
| FTM: | 6 (vs Boston, 12/7/22) | FTM: | 2, 4x (last vs Michigan St, 11/30/22) |
| FTA: | 6 (vs Boston, 12/7/22) | FTA: | 4 (vs Bowling Green, 11/22/22) |
| Ast: | 3, 4x (last vs Georgia Tech, 1/10/23) | Ast: | 3, 4x (last vs Georgia Tech, 1/10/23) |
| Blk: | 2, 2x (last vs Marguette, 12/11/22) | Blk: | 2, 2x (last vs Marguette, 12/11/22) |
| Stl: | 3 (vs Bowling Green, 11/22/22) | Stl: | 3 (vs Bowling Green, 11/22/22) |
| Min: | 38 (vs Georgia Tech, 1/10/23) | Min: | 38 (vs Georgia Tech, 1/10/23) |

CAREER

...14

.2

SEASON

. Double-Figure Scoring..... 14. 20+ Points

| | | 202 | 22-23 | GAM | E-BY- | GAME | STATI | STIC | S | | | | |
|-------|-------------------|-----|-------|-------|-------|------|-------|------|---|----|----|----|-----|
| Date | Opponent | GS | | FG-A | | | RB | PF | Α | то | ST | BL | PTS |
| 11/10 | Radford | * | 32 | 3-7 | 2-4 | 1-2 | 1-2-3 | 2 | 0 | 3 | 0 | 0 | 9 |
| 11/13 | Youngstown St | * | 37 | 6-13 | 3-4 | 2-3 | 1-3-4 | 2 | 1 | 2 | 0 | 0 | 17 |
| 11/16 | Southern Indiana | * | 34 | 4-12 | 0-4 | 2-2 | 0-5-5 | 2 | 1 | 1 | 1 | 0 | 10 |
| 11/18 | Lipscomb | * | 30 | 5-11 | 1-3 | 0-0 | 0-1-1 | 2 | 0 | 1 | 1 | 0 | 11 |
| 11/22 | Bowling Green | * | 33 | 10-11 | 1-1 | 2-4 | 0-6-6 | 2 | 3 | 2 | 3 | 1 | 23 |
| 11/25 | vs St Bonaventure | * | 33 | 3-13 | 0-3 | 1-3 | 0-1-1 | 2 | 0 | 1 | 1 | 1 | 7 |
| 11/30 | Michigan St | * | 32 | 6-14 | 0-7 | 2-3 | 1-3-4 | 1 | 2 | 0 | 1 | 2 | 14 |
| 12/3 | Syracuse | * | 28 | 3-9 | 1-6 | 0-0 | 0-1-1 | 1 | 1 | 0 | 1 | 0 | 7 |
| 12/7 | Boston | * | 35 | 4-11 | 1-3 | 6-6 | 0-0-0 | 2 | 2 | 0 | 0 | 0 | 15 |
| 12/11 | Marquette | * | 33 | 4-12 | 2-3 | 2-4 | 2-2-4 | 1 | 1 | 2 | 0 | 2 | 12 |
| 12/18 | vs Georgia | * | 36 | 6-14 | 2-5 | 0-0 | 0-3-3 | 2 | 1 | 4 | 2 | 0 | 14 |
| 12/21 | @ Florida St | * | 32 | 7-11 | 2-3 | 4-4 | 0-3-3 | 0 | 0 | 2 | 2 | 0 | 20 |
| 12/27 | Jacksonville | * | 30 | 5-12 | 1-3 | 0-1 | 3-5-8 | 2 | 3 | 3 | 0 | 0 | 11 |
| 12/30 | Miami | * | 20 | 1-6 | 0-0 | 0-0 | 0-0-0 | 2 | 1 | 1 | 0 | 1 | 2 |
| 1/3 | @ BC | * | 29 | 6-14 | 3-6 | 1-4 | 0-3-3 | 2 | 2 | 0 | 1 | 0 | 16 |
| 1/7 | @ UNC | * | 30 | 4-10 | 1-4 | 1-3 | 1-2-3 | 1 | 3 | 2 | 2 | 0 | 10 |
| 1/10 | Georgia Tech | * | 38 | 6-12 | 2-4 | 2-3 | 1-2-3 | 4 | 3 | 4 | 1 | 0 | 16 |
| 1/14 | @ Syracuse | * | 27 | 3-10 | 0-3 | 0-0 | 0-0-0 | 4 | 2 | 0 | 0 | 0 | 6 |
| 1/17 | Florida St | * | 30 | 5-12 | 1-3 | 1-2 | 0-1-1 | 2 | 0 | 2 | 0 | 0 | 12 |
| 1/21 | BC | * | 26 | 1-5 | 0-3 | 1-2 | 0-1-1 | 3 | 0 | 0 | 2 | 0 | 3 |
| 1/24 | @ NC St | | | | | | | | | | | | |
| 1/28 | Louisville | | | | | | | | | | | | |
| 2/4 | Wake Forest | | | | | | | | | | | | |
| 2/8 | @ GT | | | | | | | | | | | | |
| 2/11 | VT | | | | | | | | | | | | |
| 2/14 | @ Duke | | | | | | | | | | | | |
| 2/18 | @ Virginia | | | | | | | | | | | | |
| 2/22 | UNC | | | | | | | | | | | | |
| 2/25 | @ Wake Forest | | | | | | | | | | | | |
| 3/1 | Pitt | | | | | | | | | | | | |
| 3/4 | @ Clemson | | | | | | | | | | | | |
| | | | | | | | | | | | | | |
| | | | | | | | | | | | | | |
| | | | | | | | | | | | | | |
| | | | | | | | | | | | | | |
| | | | | | | | | | | | | | |
| | | | | | | | | | | | | | |
| | | | | | | | | | | | | | |
| | | | | | | | | | | | | | |

STARLING'S OVERALL CAREER STATISTICS

| SEASON TEAM | GP-GS MIN/AVG | FG-FGA FG% | 3FG-3FGA 3FG% | FT-FTA FT% | OFF DEF TOT AVG | PF-FO A TO | BLK STL PTS AVG |
|-------------|----------------|-------------|---------------|------------|-----------------|------------|-----------------|
| 2022-23 ND | 20-19 625/31.2 | 92-219 .420 | 23-72 .319 | 28-46 .609 | 10 44 54 2.7 | 39-0 26 30 |) 7 18 235 11.8 |
| TOTAL | 20-19 625/31.2 | 92-219 .420 | 23-72 .319 | 28-46 .609 | 10 44 54 2.7 | 39-0 26 30 |) 7 18 235 11.8 |



VEN-ALLEN

6-8 // FRESHMAN // FORWARD

ORLANDO, FL

LUBIN

ORLANDO CHRISTIAN PREP

2022-23 UPDATE

• Played in 18 games, averaging 16.4 minutes off the bench.

• Suffered a left ankle sprain at Boston College on Jan. 3 and missed the next 2 games. Returned at Syracuse on Jan. 14.

• Averaging 5.5 points and 4.3 rebounds.

• ND's best offensive rebound option - team best 1.7 per game.

 Shooting 61.8 percent from two and knocking down 56.6 percent from the floor overall, which leads the team. That would rank in top-10 all-time for a ND freshman if the season ended today. Top spot is Harold Swanagan's .645 in 98-99.

• If you look at the stat Points+Rebounds+Assists per 40 minutes - Lubin's numbers would be comparable to Laszewski's and rank 2nd on team -- 25.2 to Nate's 26.5.

• In 15 minutes of action vs BC on Jan. 21, Lubin grabbed 4 of the team's 7 offensive boards. Also supplied 7 points.

• Was subbed in for his defense with under a minute left in the Boston U game and it paid off, earning a pivotal block and rebound, then converting a free throw on the other end. He finished with nine points, 5 rebounds and a career best 3 blocks.

• First career double-double on Nov. 25 vs St. Bonaventure, posting 10 points and 13 rebounds.

• First double-digit performance against Bowling Green on Nov. 22. Lubin had 10 points at the half and finished with a career high of 12 on 6-of-9 shooting. Also dished out a career high 2 assists.

• Flashed his athletic prowess in game two vs Youngstown St on Nov. 13. Whether it was running down a Penguin player to record a big block, draining his first career three, or simply going 4-for-4 from the field

Prep:

Rivals 4 Star – 63rd overall, 8th power forward // 24/7 4 Star – 114th overall, 22nd power forward, 18th state // ESPN 4 star - 75th overall, 12th power forward, 14th state

Invited to the Pangos All-American and National Basketball Players Association Top 100 Camp in the summer of 2021

Helped lead Orlando Christian Prep to the 2020 Class 2A State Championship and was a first-team all-state selection by SourceHoops.com/Florida Association of Basketball Coaches

Ranked by Florida Hoops Report as the 10th-rated prospect in the state

The Rise League Most Valuable Player as a member of the Southeast Elite Grassroots Academy AAU team, coached by Anthony Ricks

Coached by Treig Burke at Orlando Christian Academy

Father, Lubenique and Mother, Carmee Francois, emigrated from Haiti to the United States when they were 17 years old

SEASON BESTS

CADEED RECTO

| JLAJU | | CANELI | N DEJIJ |
|-------|---|--------|---|
| Pts: | 12 (vs Bowling Green, 11/22/22) | Pts: | 12 (vs Bowling Green, 11/22/22) |
| Rebs: | 13 (vs St Bonaventure, 11/25/22) | Rebs: | 13 (vs St Bonaventure, 11/25/22) |
| FGM: | 6 (vs Bowling Green, 11/22/22) | FGM: | 6 (vs Bowling Green, 11/22/22) |
| FGA: | 9 (vs Bowling Green, 11/22/22) | FGA: | 9 (vs Bowling Green, 11/22/22) |
| 3FGM: | 1 (vs Youngstown St, 11/13/22) | 3FGM: | 1 (vs Youngstown St, 11/13/22) |
| 3FGA: | 2, 2x (last vs Lipscomb, 11/18/22) | 3FGA: | 2, 2x (last vs Lipscomb, 11/18/22) |
| FTM: | 3 (vs Boston, 12/7/22) | FTM: | 3 (vs Boston, 12/7/22) |
| FTA: | 4 (vs Boston, 12/7/22) | FTA: | 4 (vs Boston, 12/7/22) |
| Ast: | 2 (vs Bowling Green, 11/22/22) | Ast: | 2 (vs Bowling Green, 11/22/22) |
| Blk: | 3 (vs Boston, 12/7/22) | Blk: | 3 (vs Boston, 12/7/22) |
| Stl: | 2 (vs St Bonaventure, 11/25/22) | Stl: | 2 (vs St Bonaventure, 11/25/22) |
| Min: | 24, 2x (last vs St Bonaventure, 11/25/22) | Min: | 24, 2x (last vs St Bonaventure, 11/25/22) |
| | | | |

SEASON 3

1.

Double-Figure Scoring.. .Double-Double ..

2022-23 GAME-BY-GAME STATISTICS

| | | 2022 | 25 GA | | U.M.M. | | 511 | | | | | |
|-------|-------------------|-------|--------|--------|--------|---------|-----|---|----|----|----|-----|
| Date | Opponent | GS MI | N FG-A | A 3P-A | FT-A | RB | PF | Α | TO | ST | BL | PTS |
| 11/10 | Radford | 16 | i 3-4 | 0-1 | 0-0 | 1-1-2 | 2 | 1 | 1 | 0 | 1 | 6 |
| 11/13 | Youngstown St | 24 | 4-4 | 1-1 | 0-0 | 2-2-4 | 1 | 1 | 3 | 0 | 2 | 9 |
| 11/16 | Southern Indiana | 23 | 2-4 | 0-2 | 2-2 | 1-3-4 | 2 | 1 | 3 | 0 | 1 | 6 |
| 11/18 | Lipscomb | 13 | 0-3 | 0-2 | 0-0 | 0-3-3 | 0 | 0 | 1 | 0 | 0 | 0 |
| 11/22 | Bowling Green | 16 | 6-9 | 0-1 | 0-0 | 1-3-4 | 0 | 2 | 0 | 0 | 0 | 12 |
| 11/25 | vs St Bonaventure | 24 | 5-6 | 0-0 | 0-0 | 3-10-13 | 2 | 0 | 1 | 2 | 1 | 10 |
| 11/30 | Michigan St | 15 | 2-5 | 0-0 | 0-1 | 1-3-4 | 2 | 1 | 1 | 0 | 0 | 4 |
| 12/3 | Syracuse | 18 | 4-6 | 0-0 | 2-3 | 4-4-8 | 0 | 1 | 0 | 0 | 0 | 10 |
| 12/7 | Boston | 18 | | 0-0 | 3-4 | 1-4-5 | 3 | 0 | 0 | 1 | 3 | 9 |
| 12/11 | Marquette | 16 | i 2-3 | 0-0 | 0-0 | 2-2-4 | 4 | 0 | 0 | 1 | 1 | 4 |
| 12/18 | vs Georgia | 18 | 1-5 | 0-1 | 0-0 | 2-2-4 | 2 | 0 | 0 | 0 | 2 | 2 |
| 12/21 | @ Florida St | 17 | | 0-0 | 0-0 | 4-2-6 | 0 | 1 | 1 | 0 | 0 | 6 |
| 12/27 | Jacksonville | 16 | i 1-4 | 0-0 | 0-0 | 0-3-3 | 1 | 1 | 0 | 1 | 1 | 2 |
| 12/30 | Miami | 19 | | 0-0 | 1-2 | 2-0-2 | 2 | 0 | 2 | 1 | 2 | 5 |
| 1/3 | @ BC | 1 | | 0-0 | 1-2 | 1-0-1 | 1 | 0 | 0 | 0 | 0 | 1 |
| 1/7 | @ UNC | DN | | | | | | | | | | |
| 1/10 | Georgia Tech | DN | | | | | | | | | | |
| 1/14 | @ Syracuse | 12 | | 0-0 | 1-2 | 1-2-3 | 2 | 0 | 1 | 0 | 0 | 5 |
| 1/17 | Florida St | 13 | 0-1 | 0-0 | 1-2 | 1-2-3 | 0 | 0 | 1 | 0 | 0 | 1 |
| 1/21 | BC | 15 | 3-5 | 0-0 | 1-2 | 4-0-4 | 0 | 0 | 1 | 0 | 0 | 7 |
| 1/24 | @ NC St | | | | | | | | | | | |
| 1/28 | Louisville | | | | | | | | | | | |
| 2/4 | Wake Forest | | | | | | | | | | | |
| 2/8 | @ GT | | | | | | | | | | | |
| 2/11 | VT | | | | | | | | | | | |
| 2/14 | @ Duke | | | | | | | | | | | |
| 2/18 | @ Virginia | | | | | | | | | | | |
| 2/22 | UNC | | | | | | | | | | | |
| 2/25 | @ Wake Forest | | | | | | | | | | | |
| 3/1 | Pitt | | | | | | | | | | | |
| 3/4 | @ Clemson | | | | | | | | | | | |
| | | | | | | | | | | | | |
| | | | | | | | | | | | | |
| | | | | | | | | | | | | |
| | | | | | | | | | | | | |
| | | | | | | | | | | | | |
| | | | | | | | | | | | | |
| | | | | | | | | | | | | |
| | | | | | | | | | | | | |

LUBIN'S OVERALL CAREER STATISTICS

| SEASON | TEAM | GP-GS | MIN/AVG | FG-FGA | FG% | 3FG-3FGA | 3FG% | FT-FTA | FT% | OFF | DEF | тот | AVG | PF-FO | A T |) BLK | STL | PTS | AVG |
|---------|------|-------|----------|--------|------|----------|------|--------|------|-----|-----|-----|-----|-------|-----|-------|-----|-----|-----|
| 2022-23 | ND | 18-0 | 294/16.4 | 43-76 | .566 | 1-8 | .125 | 12-20 | .600 | 31 | 46 | 77 | 4.3 | 24-0 | 91 | 6 14 | 6 | 99 | 5.5 |
| ΤΟΤΑ | ۸L | 18-0 | 294/16.4 | 43-76 | .566 | 1-8 | .125 | 12-20 | .600 | 31 | 46 | 77 | 4.3 | 24-0 | 9 1 | 6 14 | 6 | 99 | 5.5 |

2022-23 NOTRE DAME BASKETBALL NOTES

CAREER

3



TREY

WERTZ

6-5 // GRADUATE // GUARD

CHARLOTTE, NC

PROVIDENCE DAY / SANTA CLARA

2022-23 UPDATE

• Played all 20 games, with 19 starts, averaging 32.8 minutes.

• Averaging 9.6 ppg and a team best 3.5 apg.

• His 2.16 assist-to-turnover ratio ranks 6th in the ACC.

• Tied his season high in made threes with four and grabbed a season best 7 rebounds at Syracuse on Jan. 14, totaling 12 points.

 Only made 2 buckets against Georgia Tech on Jan. 10 but they were the 2 most clutch of the game. Wertz hit a three in the corner which tied the game at 65-all with 53 seconds left and sent the game to overtime. Then in OT, he hit a go-ahead three with 55 seconds left.

• 10 of Trey's last 15 made buckets have been threes.

• Led the team in scoring vs Miami on Dec. 30 with 15 points - went 3-of-5 from three.

• Tied his career high of 3 steals vs Georgia on Dec. 18.

• Got back in double figures against Boston U on Dec. 7. In fact, he recorded a stretch in the 2nd half in which he made 12 of the team's next 16 points, recording three three-pointers in that stretch.

• Season high 7 assists, plus 8 points, in Michigan St win on Nov. 30.

• Recorded 3 straight games in double figures for the first time of his Irish career. It marked the 5th time over his collegiate career.

• Season high 20 points against Southern Indiana (11/16), including 12 in the 2nd half. It marked his 2nd highest scoring output in an Irish uniform, second to his 27 vs Purdeu back on Dec. 19, 2020.

• Wertz helped power the offense in the season-opening win over Radford. He had 10 points at the half and finished with 18. In fact, Wertz connected on three treys in a row from 8:22-6:51 in the second half.

SEA

| SEASO | N BESTS | CAREE | R BESTS |
|-------|---------------------------------------|-------|--|
| Pts: | 20 (vs Southern Indiana, 11/16/22) | Pts: | 33 (vs Jackson State, 11/29/18) |
| Rebs: | 7 (at Syracuse, 1/14/23) | Rebs: | 9, 2x |
| FGM: | 7 (vs Radford, 11/10/22) | FGM: | 11 (vs Miss. Valley, 12/20/19) |
| FGA: | 14 (vs FSU, 1/17/23) | FGA: | |
| 3FGM: | 4, 2x (last at Syracuse, 1/14/23) | 3FGM: | 6 (vs Miss. Valley, 12/20/19) |
| 3FGA: | 9, 2x (last vs Syracuse, 12/3/22) | 3FGA: | |
| FTM: | 5 (vs Southern Indiana, 11/16/22) | FTM: | 11 (vs Jackson St, 11/29/18) |
| FTA: | 6 (vs Southern Indiana, 11/16/22) | FTA: | |
| Ast: | 7 (vs Michigan St, 11/30/22) | Ast: | 10, 2x |
| Blk: | 1, 3x (last vs Georgia Tech, 1/10/23) | Blk: | 1, 12x (last vs Georgia Tech, 1/10/23) |
| Stl: | 3 (vs Georgia, 12/18/22) | Stl: | 3, 6x (last vs Georgia, 12/18/22) |
| Min: | 39 (vs Lipscomb, 11/18/22) | Min: | 39 (vs Lipscomb, 11/18/22) |

| SEASON | | CAREER |
|--------|-----------------------|--------|
| 8 | Double-Figure Scoring | 54 |
| 1 | | 8 |
| 0 | | 1 |

| | | 202 | 22-23 | GAM | E-BY- | GAME | STATI | STIC | S | | | | |
|-------|-------------------|-----|-------|------|-------|------|-------|------|---|----|----|----|-----|
| Date | Opponent | | | FG-A | | FT-A | RB | PF | Α | то | ST | BL | PTS |
| 11/10 | Radford | * | 36 | 7-9 | 4-5 | 0-0 | 0-3-3 | 2 | 4 | 2 | 2 | 0 | 18 |
| 11/13 | Youngstown St | * | 31 | 6-9 | 1-4 | 2-2 | 0-3-3 | 2 | 3 | 2 | 2 | 0 | 15 |
| 11/16 | Southern Indiana | * | 36 | 6-12 | 3-9 | 5-6 | 0-2-2 | 2 | 3 | 0 | 1 | 0 | 20 |
| 11/18 | Lipscomb | * | 39 | 3-9 | 2-7 | 0-1 | 1-1-2 | 2 | 4 | 2 | 1 | 0 | 8 |
| 11/22 | Bowling Green | * | 36 | 2-8 | 1-5 | 0-0 | 0-3-3 | 2 | 6 | 1 | 2 | 0 | 5 |
| 11/25 | vs St Bonaventure | * | 36 | 1-9 | 0-4 | 3-4 | 0-2-2 | 2 | 6 | 1 | 1 | 0 | 5 |
| 11/30 | Michigan St | * | 38 | 2-6 | 2-4 | 2-2 | 0-4-4 | 2 | 7 | 3 | 0 | 0 | 8 |
| 12/3 | Syracuse | * | 30 | 2-9 | 2-9 | 0-0 | 1-2-3 | 2 | 1 | 4 | 1 | 0 | 6 |
| 12/7 | Boston | * | 36 | 6-12 | 3-6 | 1-1 | 0-2-2 | 2 | 4 | 0 | 1 | 0 | 16 |
| 12/11 | Marquette | * | 30 | 2-6 | 2-5 | 1-2 | 0-3-3 | 2 | 3 | 2 | 0 | 0 | 7 |
| 12/18 | vs Georgia | * | 28 | 2-5 | 1-3 | 1-1 | 0-2-2 | 2 | 1 | 3 | 3 | 0 | 6 |
| 12/21 | @ Florida St | * | 30 | 4-9 | 1-2 | 1-2 | 0-2-2 | 2 | 4 | 2 | 0 | 0 | 10 |
| 12/27 | Jacksonville | * | 28 | 3-7 | 0-3 | 0-0 | 0-3-3 | 0 | 2 | 0 | 2 | 1 | 6 |
| 12/30 | Miami | * | 32 | 6-9 | 3-5 | 0-0 | 0-3-3 | 4 | 2 | 5 | 0 | 0 | 15 |
| 1/3 | @ BC | * | 35 | 2-9 | 2-5 | 0-0 | 0-1-1 | 3 | 2 | 0 | 0 | 1 | 6 |
| 1/7 | @ UNC | | 29 | 2-6 | 1-3 | 2-2 | 1-2-3 | 1 | 2 | 1 | 0 | 0 | 7 |
| 1/10 | Georgia Tech | * | 37 | 2-7 | 2-4 | 0-2 | 0-4-4 | 3 | 3 | 0 | 1 | 1 | 6 |
| 1/14 | @ Syracuse | * | 38 | 4-9 | 4-8 | 0-0 | 1-6-7 | 1 | 4 | 1 | 0 | 0 | 12 |
| 1/17 | Florida St | * | 29 | 5-14 | 1-7 | 4-4 | 1-2-3 | 3 | 5 | 0 | 2 | 0 | 15 |
| 1/21 | BC | | 21 | 0-3 | 0-2 | 0-0 | 0-1-1 | 2 | 3 | 3 | 0 | 0 | 0 |
| 1/24 | @ NC St | | | | | | | | | | | | |
| 1/28 | Louisville | | | | | | | | | | | | |
| 2/4 | Wake Forest | | | | | | | | | | | | |
| 2/8 | @ GT | | | | | | | | | | | | |
| 2/11 | VT | | | | | | | | | | | | |
| 2/14 | @ Duke | | | | | | | | | | | | |
| 2/18 | @ Virginia | | | | | | | | | | | | |
| 2/22 | UNC | | | | | | | | | | | | |
| 2/25 | @ Wake Forest | | | | | | | | | | | | |
| 3/1 | Pitt | | | | | | | | | | | | |
| 3/4 | @ Clemson | | | | | | | | | | | | |
| | | | | | | | | | | | | | |
| | | | | | | | | | | | | | |

WERTZ'S OVERALL CAREER STATISTICS

| SEASO | N TEAM | GP-GS | MIN/AVG | FG-FGA | FG% | 3FG-3FGA | 3FG% | FT-FTA | FT% | OFF | DEF | тот | AVG | PF-FO | Α | то | BLK | STL | PTS | AVG |
|--------|--------|--------|-----------|----------|------|----------|------|---------|------|-----|-----|-----|-----|-------|-----|-----|-----|-----|------|------|
| 2018-1 | 9 SCU | 31-29 | 1012/32.7 | 134-301 | .445 | 39-123 | .317 | 72-95 | .758 | 12 | 79 | 91 | 2.9 | 93-6 | 146 | 118 | 3 | 28 | 379 | 12.2 |
| 2019-2 |) SCU | 31-29 | 883/28.5 | 131-268 | .489 | 50-125 | .400 | 56-74 | .757 | 12 | 95 | 107 | 3.5 | 85-0 | 122 | 78 | 4 | 28 | 368 | 11.9 |
| 2020-2 | 1 ND | 21-14 | 553/26.3 | 59-146 | .404 | 33-77 | .429 | 23-28 | .821 | 4 | 52 | 56 | 2.7 | 37-0 | 49 | 36 | 2 | 8 | 174 | 8.3 |
| 2021-2 | 2 ND | 34-0 | 641/18.8 | 47-122 | .385 | 26-66 | .394 | 17-21 | .810 | 2 | 58 | 60 | 1.8 | 47-1 | 69 | 33 | 0 | 13 | 137 | 4.0 |
| 2022-2 | 3 ND | 20-18 | 655/32.8 | 67-167 | .401 | 35-100 | .350 | 22-29 | .759 | 5 | 51 | 56 | 2.8 | 41-0 | 69 | 32 | 3 | 19 | 191 | 9.6 |
| TOTAL | FOR ND | 75-32 | 1848/24.6 | 173-435 | .398 | 94-243 | .387 | 62-78 | .795 | 11 | 161 | 172 | 2.3 | 125-1 | 187 | 101 | 5 | 40 | 502 | 6.7 |
| то | TAL | 137-90 | 3744/27.3 | 438-1004 | .436 | 183-491 | .373 | 190-247 | .769 | 35 | 335 | 370 | 2.7 | 303-7 | 455 | 297 | 12 | 96 | 1249 | 9.1 |



ALEX WADE

6-0 // SOPHOMORE // GUARD

SAN DIEGO, CA

CATHEDRAL CATHOLIC

2022-23 UPDATE

• Played in the final minute of the Southern Indiana win (11/16). Registered his first collegiate point via the free-throw line.

HIGH SCHOOL:

• The 2021 Western League Player of the Year, competing in a truncated senior season due to the COVID-19 pandemic. Previous winners of the award include Norman Powell, Bookie Ellis and Chibuzo Agbo.

· Finished his career as the all-time leader in assists in Cathedral Catholic history and top-five all-time in San Diego County, eventually scoring over 1,000 points in his career.

· Helped lead Central Catholic to a 68-59 victory over St. Augustine to claim the team's third consecutive Western League Championship (2019, 2020, 2021).

• Scored 12 points with 15 assists in his final game for Cathedral Catholic.

• Also hit a game-winning free-throw line jumper to defeat Mission Hills 56-54 on April 20, 2021.

• Served as a four-year varsity captain and started all four seasons at Cathedral Catholic.

Played for Dream Vision on the AAU circuit, helping the team claim an AAU Division 1 National Championship.

• Also helped Dream Vision finish in the top gold division at the 17-under Adidas Gauntlet.

• A member of the San Diego Select, which captured the 2016 AAU Division I National Championship.

| SEASON | BESTS | CAREER | BESTS |
|---|--|---|--|
| Pts: Rebs: FGM: FGA: 3FGM: 3FGA: | 1 (vs Southern Indiana, 11/16/22) | Pts: Rebs: FGM: FGA: 3FGM: 3FGA: | 1 (vs Southern Indiana, 11/16/22) |
| FTM: FTA: Ast: Blk: Stl: Min: | 1 (vs Southern Indiana, 11/16/22) 3 (vs Southern Indiana, 11/16/22) | FTM: FTA: Ast: Blk: Stl: Min: | 1 (vs Southern Indiana, 11/16/22) 3 (vs Southern Indiana, 11/16/22) |

SEASON 0..

CAREER ..0

2022-23 GAME-BY-GAME STATISTICS

. Double-Figure Scoring..

| 11/10 Radford DNP 11/13 Youngstown St DNP 11/16 Southern Indiana 1 0-0 0-0 1-3 0-0-0 0 1 0 1 11/16 Southern Indiana 1 0-0 0-0 1-3 0-0-0 0 1 0 1 11/18 Lipscomb DNP 1 1/22 sowling Green DNP 11/22 Vs Bonaventure DNP 1 1/25 vs St Bonaventure DNP 11/30 Michigan St DNP 1 1 1 1 |
|---|
| 11/16 Southern Indiana 1 0-0 0-0 1-3 0-0-0 0 1 0 0 1 11/18 Lipscomb DNP 11/22 Bowling Green DNP 11/25 vs St Bonaventure DNP 11/25 11/25 11/25 11/25 11/25 11/25 11/25 11/25 11/25 11/25 11/25 11/25 11/25 11/25 11/25 |
| 11/18 Lipscomb DNP 11/22 Bowling Green DNP 11/25 vs St Bonaventure DNP |
| 11/22 Bowling Green DNP 11/25 vs St Bonaventure DNP |
| 11/25 vs St Bonaventure DNP |
| |
| |
| 12/3 Syracuse DNP |
| 12/7 Boston DNP |
| 12/11 Marguette DNP |
| 12/18 vs Georgia DNP |
| 12/21 @ Florida St DNP |
| 12/27 Jacksonville 2 0-1 0-0 0-0 0-0 0 0 0 0 0 |
| 12/30 Miami DNP |
| 1/3 @ BC DNP |
| 1/7 @ UNC DNP |
| 1/10 Georgia Tech DNP |
| 1/14 @ Syracuse DNP |
| 1/17 Florida St DNP |
| 1/21 BC DNP |
| 1/24 @ NC St |
| 1/28 Louisville |
| 2/4 Wake Forest |
| 2/8 @ GT |
| 2/11 VT |
| 2/14 @ Duke |
| 2/18 @ Virginia |
| 2/22 UNC |
| 2/25 @ Wake Forest |
| 3/1 Pitt |
| 3/4 @ Clemson |
| |
| |
| |
| |
| |
| |
| |

WADE'S OVERALL CAREER STATISTICS

| | | | | Field G | ioals | 3-Poir | nt | F-Thr | ows | R | lebo | unds | | | | | | | Sco | ring |
|---------|------|-------|---------|---------|-------|----------|------|--------|------|-----|------|------|-----|-------|---|----|-----|-----|-----|------|
| SEASON | TEAM | GP-GS | MIN/AVG | FG-FGA | FG% | 3FG-3FGA | 3FG% | FT-FTA | FT% | OFF | DEF | тот | AVG | PF-FO | A | то | BLK | STL | PTS | AVG |
| 2022-23 | ND | 3-0 | 3/1.2 | 0-1 | .000 | 0-0 | .000 | 1-3 | .333 | 0 | 0 | 0 | 0.0 | 0-0 | 0 | 1 | 0 | 0 | 1 | 0.3 |
| ΤΟΤΑ | ۱L | 3-0 | 3/1.2 | 0-1 | .000 | 0-0 | .000 | 1-3 | .333 | 0 | 0 | 0 | 0.0 | 0-0 | 0 | 1 | 0 | 0 | 1 | 0.3 |



CORMAC RYAN

6-5 // GRADUATE // GUARD

NEW YORK, NY

MILTON ACADEMY / STANFORD

2022-23 UPDATE

Honors

- 2022-23 Team Captain, 3x Team Captain • Two-Time ACC Academic Honor Roll
- Started all 20 games, averaging 33.3 minutes.
- Averaging a career best 11.2 ppg.

• Ryan is 206 points away from 1,000 in his ND career. Overall in his career - he crossed the 1,000 point mark in the Boston College game on Jan. 21.

• 14 three-pointers away from 200 in his career.

• Vocal leader of the team -- Down 7 with 2:30 to play against Georgia Tech on Jan. 10, Ryan led the huddle with the team that inspired the comeback. "C-Mac's huddle," said Brey. "Coach didn't need to say anything. The guys react to him. He was unbelievable. Cormac wants it so bad. He's invested so much.'

"Cormac kind of lit a fire under us and I think that certainly helped," Goodwin said. "He just kind of got into us. It happens. That's what a veteran leader should do. I think we responded well and I think we responded how we should have."

• Shots weren't falling against Miami on Dec. 30, but got it done in other areas with season highs in rebounds (9) and assists (5).

• Led the team in scoring with 21 points in the win over Boston U on Dec. 7 - converted 5 critical free throws with under three min remaining.

• Scoremac unleased on Michigan St (Nov. 30) - Had one of the best halves of basketball you could ask for - going 5-for-5 from deep, 7-for-8 overall, to score 20 of the team's 42 halftime points. Ryan finished 6-for-6 from deep to tally a season high 23 points.

• Scored 10 points in the 79-76 season-opening win over Radford and delivered on the game-winning basket. Down one with 9.5 seconds on the clock, Ryan drove the lane and converted.

• Since joining the starting lineup back on Feb. 9, 2022, Ryan has averaged 11.9 ppg (382 points over 32 games - extending into/counting this season's games)

SEASON RECTO

| l | SEASOI | N BESTS | CAREE | R BESTS |
|---|--------|--|-------|-----------------------------------|
| | Pts: | 23 (vs Michigan St, 11/30/22) | Pts: | 29 (vs Alabama, 3/18/22) |
| | Rebs: | 9 (vs Miami, 12/30/22) | Rebs: | 10 (vs Georgia Tech, 2/26/22) |
| | FGM: | 8 (vs Michigan St, 11/30/22) | FGM: | 10, 2x |
| | FGA: | 13 (at Florida St, 12/21/22) | FGA: | |
| | 3FGM: | 6 (vs Michigan St, 11/30/22) | 3FGM: | 7 (vs Alabama, 3/18/22) |
| | 3FGA: | 8, 2x (last vs Miami, 12/30/22) | 3FGA: | |
| | FTM: | 7 (vs Southern Indiana, 11/16/22) | FTM: | 8 (vs Virginia Tech, 3/10/22) |
| | FTA: | 8 (vs Southern Indiana, 11/16/22) | FTA: | |
| | Ast: | 5 (vs Miami, 12/30/22) | Ast: | 6, 2x |
| | Blk: | 2, 2x (last at Syracuse, 1/14/23) | Blk: | 3 (vs Western Michigan, 12/20/21) |
| | Stl: | 4 (vs Boston, 12/7/22) | Stl: | 4 (vs Boston, 12/7/22) |
| | Min: | 40, 2x (last vs Georgia Tech, 1/10/23) | Min: | |
| | | | | |

SEASON

11 Double-Figure Scoring.. ...47 2... .. 20+ Point Games .5

| Date | Opponent | GS | MIN | FG-A | 3P-A | FT-A | RB | PF | А | ТО | ST | BL | PT |
|-------|-------------------|----|-----|------|------|------|-------|----|---|----|----|----|----|
| 11/10 | Radford | * | 38 | 4-9 | 0-5 | 2-2 | 3-3-6 | 3 | 2 | 3 | 1 | 0 | 1 |
| 11/13 | Youngstown St | * | 30 | 3-7 | 1-3 | 6-6 | 1-2-3 | 3 | 2 | 1 | 2 | 0 | 1 |
| 11/16 | Southern Indiana | * | 29 | 2-7 | 2-3 | 7-8 | 0-5-5 | 3 | 3 | 2 | 0 | 0 | 1 |
| 11/18 | Lipscomb | * | 38 | 3-9 | 1-5 | 0-0 | 2-1-3 | 1 | 4 | 1 | 3 | 1 | 7 |
| 11/22 | Bowling Green | * | 39 | 3-9 | 0-4 | 2-2 | 0-6-6 | 2 | 1 | 0 | 0 | 1 | 8 |
| 11/25 | vs St Bonaventure | * | 34 | 4-8 | 1-3 | 0-0 | 1-3-4 | 3 | 0 | 3 | 0 | 0 | 9 |
| 11/30 | Michigan St | * | 40 | 8-11 | 6-7 | 1-2 | 0-3-3 | 3 | 0 | 2 | 0 | 0 | 2 |
| 12/3 | Syracuse | * | 35 | 5-11 | 4-8 | 0-0 | 0-3-3 | 0 | 3 | 2 | 1 | 1 | 1 |
| 12/7 | Boston | * | 31 | 6-7 | 4-4 | 5-6 | 2-3-5 | 4 | 3 | 1 | 4 | 1 | 2 |
| 12/11 | Marquette | * | 26 | 2-5 | 1-4 | 2-2 | 0-3-3 | 3 | 2 | 1 | 0 | 0 | 7 |
| 12/18 | vs Georgia | * | 33 | 5-9 | 3-5 | 2-3 | 1-5-6 | 1 | 4 | 2 | 1 | 0 | 1 |
| 12/21 | @ Florida St | * | 38 | 6-13 | 3-6 | 2-3 | 0-6-6 | 1 | 2 | 1 | 0 | 0 | 1 |
| 12/27 | Jacksonville | * | 32 | 2-9 | 1-6 | 1-1 | 0-0-0 | 2 | 1 | 1 | 1 | 0 | 6 |
| 12/30 | Miami | * | 35 | 2-10 | 2-8 | 2-2 | 0-9-9 | 2 | 5 | 1 | 0 | 1 | 8 |
| 1/3 | @ BC | * | 34 | 5-11 | 1-6 | 0-0 | 2-3-5 | 0 | 0 | 1 | 1 | 0 | 1 |
| 1/7 | @ UNC | * | 28 | 3-12 | 2-5 | 0-0 | 1-5-6 | 2 | 2 | 2 | 1 | 1 | 8 |
| 1/10 | Georgia Tech | * | 40 | 5-12 | 1-4 | 0-0 | 1-1-2 | 1 | 3 | 1 | 2 | 2 | 1 |
| 1/14 | @ Syracuse | * | 26 | 1-6 | 1-5 | 0-0 | 0-2-2 | 4 | 3 | 0 | 1 | 2 | 3 |
| 1/17 | Florida St | * | 31 | 2-7 | 0-4 | 2-4 | 2-4-6 | 3 | 2 | 1 | 2 | 0 | 6 |
| 1/21 | BC | * | 29 | 4-10 | 3-7 | 2-4 | 1-2-3 | 1 | 4 | 3 | 3 | 0 | 1 |
| 1/24 | @ NC St | | | | | | | | | | | | |
| 1/28 | Louisville | | | | | | | | | | | | |
| 2/4 | Wake Forest | | | | | | | | | | | | |
| 2/8 | @ GT | | | | | | | | | | | | |
| 2/11 | VT | | | | | | | | | | | | |
| 2/14 | @ Duke | | | | | | | | | | | | |
| 2/18 | @ Virginia | | | | | | | | | | | | |
| 2/22 | UNC | | | | | | | | | | | | |
| 2/25 | @ Wake Forest | | | | | | | | | | | | |
| 3/1 | Pitt | | | | | | | | | | | | |
| 3/4 | @ Clemson | | | | | | | | | | | | |
| | | | | | | | | | | | | | |
| | | | | | | | | | | | | | |
| | | | | | | | | | | | | | |
| | | | | | | | | | | | | | |
| | | | | | | | | | | | | | |
| | | | | | | | | | | | | | |

RYAN'S OVERALL CAREER STATISTICS

| SEASON | TEAM | GP-GS | MIN/AVG | FG-FGA | FG% | 3FG-3FGA | 3FG% | FT-FTA | FT% | OFF | DEF | тот | AVG | PF-FO | Α | то | BLK | STL | PTS | AVG |
|---------|-------|--------|-----------|---------|------|----------|------|---------|------|-----|-----------------|-----|-----|-------|-----|-----|-----|-----|------|------|
| 2018-19 | Stan | 24-17 | 685/28.5 | 66-198 | .333 | 49-155 | .316 | 28-38 | .737 | 8 | 75 | 83 | 3.5 | 60-0 | 45 | 38 | 4 | 24 | 209 | 8.7 |
| 2020-21 | ND | 25-16 | 737/29.5 | 84-217 | .387 | 43-125 | .344 | 37-45 | .822 | 22 | 89 | 111 | 4.4 | 47-0 | 63 | 42 | 9 | 26 | 248 | 9.9 |
| 2021-22 | ND | 35-22 | 1048/30.0 | 108-238 | .454 | 57-140 | .407 | 50-62 | .806 | 24 | 143 | 167 | 4.8 | 68-0 | 65 | 38 | 7 | 31 | 323 | 9.2 |
| 2022-23 | ND | 20-20 | 666/33.3 | 75-182 | .412 | 37-102 | .363 | 36-45 | .800 | 17 | <mark>69</mark> | 86 | 4.3 | 42-0 | 46 | 29 | 10 | 23 | 223 | 11.2 |
| TOTAL F | OR ND | 80-58 | 2451/30.6 | 267-637 | .419 | 137-367 | .373 | 123-152 | .809 | 63 | 301 | 364 | 4.6 | 157-0 | 174 | 109 | 26 | 80 | 794 | 9.9 |
| тот | AL | 104-75 | 3136/30.2 | 333-835 | .399 | 186-522 | .356 | 151-190 | .795 | 71 | 376 | 447 | 4.3 | 217-0 | 219 | 147 | 30 | 104 | 1003 | 9.6 |

2022-23 NOTRE DAME BASKETBALL NOTES

CAREER



MARCUS HAMMOND

6-4 // GRADUATE // GUARD

QUEENS, NY

CARDOZO / NIAGARA

2022-23 UPDATE

• Was poised to be the starting PG but sprained his MCL during preseason. Made his Irish debut for the ACC opener on Dec. 3 vs Syracuse. Was able to remove the knee brace for Dec. 18 game vs Georgia.

• Played in 13 games, with 3 starts, averaging 22.1 minutes.

• Led the team in scoring in back-to-back games (Syracuse + BC, Jan. 14-17), amassing 37 total points. Back-to-back games with a season high in made threes as well --> 4+5.

• He also has compiled 90 points over the last 8 games, averaging 11.3 ppg.

• Averaging 14.7 ppg over the last 3 games.

• He is shooting better from three (.429) than overall from the field (.426).

· Connected on multiple threes in 6 of the last 8 games.

• Tied his career high in made three-pointers with five, leading the team with 19 points vs FSU on Jan. 17.

• Hammond knocked down 4 threes to register 18 points at Syracuse on Jan. 14. He led the team in scoring and even flashed his fast-break prowess with a couple great drives in the 2nd half.

• The Hammond breakout game was Dec. 27 vs Jacksonville when he poured in a team best 15 points in the win. He shot 6-of-11 from the field and 3-of-7 from deep. "That was Marcus Hammond," said Coach Brey. "He's a scorer. He's really gifted. I think he was thinking too much. He's really gifted. Man, he's played a lot of basketball and I'm thrilled for him. He deserved that."

• Scored 10 of his 12 points in the 2nd half vs Miami, which included a four-point play which made it a one-possession game with 12 min remaining.

• Tallied 6 points and 3 assists in his debut vs Syracuse, which included what could have been the game-winning go-ahead and-one basket with less than 30 seconds left.

• Brey on Hammond - "Marcus brings an elite and balanced skill set to our back court. He can handle it, shoot it and defend and knows how to play the game. Marcus will fit in perfectly with what we have coming back on the perimeter next season as we push for an ACC title and a deep run in the NCAA tournament."

Career Honors

Three-time All-Metro Atlantic Athletic Conference selection (two-time First Team selection)

At Niagara Last Season

2021-22 (Senior)

Eighth player in NU history to earn all-conference honors three or more times. Was a First-Team selection in 2021-22 // Led the Purple Eagles in scoring, averaging 18.1 ppg — also ranked second in the MAAC // Surpassed 1,000 career points in Niagara's 70-59 win over Colgate on Nov. 29. He finished his senior season with 1,422 career points

SEASON BESTS

CAREER BESTS 36 (at Quinnipiac, 1/10/20) 12 (vs Monmouth, 2/16/20) 14 (at Quinnipiac, 1/10/20) 19 (vs FSU, 1/17/23) Pts: Pts: 4 (vs Marquette, 12/11/22) 7 (vs FSU, 1/17/23) Rehs. Rehs. FGM: FGM: 17 (vs FSU, 1/17/23) 5 (vs FSU, 1/17/23) FGA: FGA: 22, 2x 5, 3x (last vs FSU, 1/17/23) 3FGM: 3FGM: 3FGA: 12 (vs FSU, 1/17/23) 3FGA: 12 (vs FSU, 1/17/23) FTM: 2, 3x (last vs BC, 1/21/23) FTM: 9, 2x FTA: 4, 2x (last vs BC, 1/21/23) FTA: 9 8, 2x 3, 5x (last at Syracuse, 1/14/23) Ast: Ast: 1, 4x (last vs Georgia Tech, 1/10/23) Blk: Blk: 1, 18x Stl: 1, 6x (last vs BC, 1/21/23) Stl: Min: 32 (vs BC, 1/21/23) Min: 40

| <u>SEASON</u> | | CAREER |
|---------------|--------------------------|--------|
| 3 | Double-Figure Scoring | |
| 0 | | |
| 0 | | |
| 0 | Double-Figure Rebounding | 5 |
| | | |

2022-23 GAME-BY-GAME STATISTICS

| Date | Opponent | GS | | FG-A | 3P-A | FT-A | RB | PF | А | то | ST | BL | PTS |
|-------|-------------------|----|-----|------|------|------|-------|----|---|----|----|----|-----|
| 11/10 | Radford | | DNP | | | | | | | | | | |
| 11/13 | Youngstown St | | DNP | | | | | | | | | | |
| 11/16 | Southern Indiana | | DNP | | | | | | | | | | |
| 11/18 | Lipscomb | | DNP | | | | | | | | | | |
| 11/22 | Bowling Green | | DNP | | | | | | | | | | |
| 11/25 | vs St Bonaventure | | DNP | | | | | | | | | | |
| 11/30 | Michigan St | | DNP | | | | | | | | | | |
| 12/3 | Syracuse | | 19 | 2-6 | 1-4 | 1-1 | 0-2-2 | 1 | 3 | 0 | 0 | 1 | 6 |
| 12/7 | Boston | | 16 | 1-4 | 0-0 | 0-0 | 0-1-1 | 0 | 1 | 2 | 1 | 0 | 2 |
| 12/11 | Marquette | | 24 | 3-5 | 2-3 | 0-0 | 1-3-4 | 2 | 3 | 1 | 0 | 0 | 8 |
| 12/18 | vs Georgia | | 14 | 1-3 | 0-0 | 0-0 | 0-2-2 | 2 | 0 | 3 | 0 | 1 | 2 |
| 12/21 | @ Florida St | | 12 | 2-5 | 1-3 | 0-0 | 0-1-1 | 1 | 1 | 1 | 0 | 0 | 5 |
| 12/27 | Jacksonville | | 24 | 6-11 | 3-7 | 0-1 | 0-3-3 | 1 | 3 | 0 | 1 | 1 | 15 |
| 12/30 | Miami | | 28 | 4-8 | 2-5 | 2-2 | 1-1-2 | 1 | 0 | 2 | 0 | 0 | 12 |
| 1/3 | @ BC | | 22 | 2-5 | 1-2 | 0-0 | 1-2-3 | 3 | 1 | 1 | 1 | 0 | 5 |
| 1/7 | @ UNC | * | 25 | 2-8 | 2-4 | 1-4 | 0-0-0 | 1 | 3 | 1 | 1 | 0 | 7 |
| 1/10 | Georgia Tech | * | 20 | 2-6 | 2-5 | 1-1 | 0-0-0 | 1 | 0 | 2 | 0 | 1 | 7 |
| 1/14 | @ Syracuse | | 23 | 6-10 | 4-7 | 2-2 | 0-1-1 | 2 | 3 | 0 | 0 | 0 | 18 |
| 1/17 | Florida St | | 30 | 7-17 | 5-12 | 0-0 | 0-2-2 | 2 | 1 | 0 | 1 | 0 | 19 |
| 1/21 | BC | * | 32 | 2-6 | 1-4 | 2-4 | 1-2-3 | 3 | 1 | 1 | 1 | 0 | 7 |
| 1/24 | @ NC St | | | | | | | | | | | | |
| 1/28 | Louisville | | | | | | | | | | | | |
| 2/4 | Wake Forest | | | | | | | | | | | | |
| 2/8 | @ GT | | | | | | | | | | | | |
| 2/11 | VT | | | | | | | | | | | | |
| 2/14 | @ Duke | | | | | | | | | | | | |
| 2/18 | @ Virginia | | | | | | | | | | | | |
| 2/22 | UNC | | | | | | | | | | | | |
| 2/25 | @ Wake Forest | | | | | | | | | | | | |
| 3/1 | Pitt | | | | | | | | | | | | |
| 3/4 | @ Clemson | | | | | | | | | | | | |
| | | | | | | | | | | | | | |
| | | | | | | | | | | | | | |
| | | | | | | | | | | | | | |
| | | | | | | | | | | | | | |
| | | | | | | | | | | | | | |
| | | | | | | | | | | | | | |
| | | | | | | | | | | | | | |
| | | | | | | | | | | | | | |

HAMMOND'S OVERALL CAREER STATISTICS

| SEASON | TEAM | GP-GS | MIN/AVG | FG-FGA | FG% | 3FG-3FGA | 3FG% | FT-FTA | FT% | OFF | DEF | тот | AVG | PF-FO | Α | то | BLK | STL | PTS | AVG |
|----------|-------|--------|-----------|----------|------|----------|------|---------|------|-----|-----|-----|-----|-------|-----------------|-----|-----|-----|------|------|
| 2018-19 | Niag | 32-4 | 623/19.5 | 59-123 | .480 | 36-69 | .522 | 32-38 | .842 | 15 | 50 | 65 | 2.0 | 42-1 | 43 | 25 | 4 | 13 | 186 | 5.8 |
| 2019-20 | Niag | 32-32 | 992/31.0 | 166-377 | .440 | 74-174 | .425 | 53-66 | .803 | 15 | 132 | 147 | 4.6 | 48-0 | 92 | 49 | 4 | 33 | 459 | 14.3 |
| 2020-21 | Niag | 20-20 | 692/34.6 | 83-247 | .336 | 35-120 | .292 | 52-68 | .765 | 10 | 106 | 116 | 5.8 | 38-0 | <mark>60</mark> | 36 | 0 | 21 | 253 | 12.7 |
| 2021-22 | Niag | 29-29 | 988/34.1 | 174-405 | .430 | 68-184 | .370 | 108-130 | .831 | 21 | 116 | 137 | 4.7 | 58-1 | 84 | 64 | 8 | 24 | 524 | 18.1 |
| 2022-23 | ND | 13-3 | 288/22.1 | 40-94 | .426 | 24-56 | .429 | 9-15 | .600 | 4 | 20 | 24 | 1.8 | 20-0 | 20 | 14 | 4 | 6 | 113 | 8.7 |
| TOTAL FO | OR ND | 13-3 | 288/22.1 | 40-94 | .426 | 24-56 | .429 | 9-15 | .600 | 4 | 20 | 24 | 1.8 | 20-0 | 20 | 14 | 4 | 6 | 113 | 8.7 |
| тоти | AL | 126-88 | 3583/28.4 | 522-1246 | .419 | 237-603 | .393 | 254-317 | .801 | 65 | 424 | 489 | 3.9 | 206-2 | 299 | 188 | 20 | 97 | 1535 | 12.2 |



TONY SANDERS JR. **12**

6-7 // JUNIOR // GUARD

MIAMI, FL

GULLIVER PREP

2022-23 UPDATE

Suffered an ankle injury and missed the first couple weeks of the season. Returned to full practices before the Marquette game.

• Saw his first action of the season in the final 2 minutes of the Jacksonville win on Dec. 27.

2021-22

Played six games averaging 2.7 minutes off the bench

Connected on a career high three free-throws against Pittsburgh on March 5

Also tallied three points via a trey in the Duke matchup on Jan. 31.

2020-21

Gave the Irish a spark off the bench against No. 20/19 Virginia Tech, getting a put-back score, grabbing two rebounds and getting his first career steal in 11 minutes of action.

After a focused effort in practice leading up to his first game back in his hometown of Miami, earned a start against the Hurricanes (1/24/21), playing the first 4:03 of the game and grabbing a rebound.

Played a key role off of Notre Dame's limited bench in the 2020 home opener with Detroit Mercy (12/6/20), connecting on his first two career field goals, a three pointer in the first half and a baseline jumper in the second half.

HIGH SCHOOL

The No. 198 ranked prospect by 247Sports in the class of 2020.

Played for head coach Gary DeCesare at Gulliver Prep.

Averaged 20.6 points and 7.2 rebounds per game as a senior at Gulliver Prep and finished his career with 1,966 points and over 500 rebounds.

Helped lead Gulliver Prep to three Class 4A District 16 championships.

Competed for Game Elite on the AAU circuit.

Earned a nomination for the McDonald's All-America game during his senior season.

| SEASO | N BESTS | CAREE | R BESTS |
|-------|-----------------------------|-------|-------------------------------|
| Pts: | | Pts: | 6 (vs UNC, 3/10/21) |
| Rebs: | | Rebs: | 3 (vs UNC, 3/10/21) |
| FGM: | | FGM: | |
| FGA: | | FGA: | |
| 3FGM: | | 3FGM: | 2 (vs UNC, 3/10/21) |
| 3FGA: | | 3FGA: | |
| FTM: | | FTM: | 3 (vs Pitt, 3/5/22) |
| FTA: | | FTA: | |
| Ast: | | Ast: | |
| Blk: | | Blk: | 1 (vs UNC, 3/10/21) |
| Stl: | | Stl: | 1 (vs Virginia Tech, 1/27/21) |
| Min: | 2, 2x (last at UNC, 1/7/23) | Min: | 15 (vs Ohio St, 12/8/20) |

Double-Figure Scoring.....

SEASON 0..... CAREER

| Opponent | GS MIN | FG-A | 3P-A | FT-A | RB | PF | Α | TO | ST | BL | PTS |
|---------------|--|--|---|--|--|--|---|--|--|---|--|
| Radford | DNP | | | | | | | | | | |
| Youngstown St | DNP | | | | | | | | | | |
| | | | | | | | | | | | |
| | | | | | | | | | | | |
| | | | | | | | | | | | |
| | | | | | | | | | | | |
| | | | | | | | | | | | |
| | | | | | | | | | | | |
| | | | | | | | | | | | |
| | | | | | | | | | | | |
| | | | | | | | | | | | |
| | | | | | | | | | | | |
| Jacksonville | | 0-0 | 0-0 | 0-0 | 0-0-0 | 0 | 0 | 1 | 0 | 0 | 0 |
| Miami | | | | | | | | | | | |
| @ BC | DNP | | | | | | | | | | |
| @ UNC | | 0-0 | 0-0 | 0-0 | 0-0-0 | 0 | 0 | 0 | 0 | 0 | 0 |
| | | | | | | | | | | | |
| @ Syracuse | DNP | | | | | | | | | | |
| Florida St | DNP | | | | | | | | | | |
| | DNP | | | | | | | | | | |
| | | | | | | | | | | | |
| | | | | | | | | | | | |
| | | | | | | | | | | | |
| @ GT | | | | | | | | | | | |
| VT | | | | | | | | | | | |
| @ Duke | | | | | | | | | | | |
| @ Virginia | | | | | | | | | | | |
| UNC | | | | | | | | | | | |
| @ Wake Forest | | | | | | | | | | | |
| Pitt | | | | | | | | | | | |
| @ Clemson | | | | | | | | | | | |
| | | | | | | | | | | | |
| | | | | | | | | | | | |
| | | | | | | | | | | | |
| | | | | | | | | | | | |
| | Southern Indiana Lipscomb Bowling Green vs St Bonaventure Michigan St Syracuse Boston Marquette vs Georgia @ Florida St Jacksonville Miami @ BC @ UNC Georgia Tech @ Syracuse Florida St BC @ NC St Louisville Wake Forest @ GT VT @ Duke @ Virginia UNC @ Wake Forest Pitt | Southern Indiana DNP Lipscomb DNP Bowling Green DNP Bowling Green DNP Wichigan St DNP Syracuse DNP Boston DNP Marquette DNP wiscorgia DNP @ Florida St DNP @ BC DNP @ BC DNP @ WINC 2 Georgia Tech DNP @ VINC 2 Georgia Tech DNP @ VINC 2 Wake Forest DNP @ NC St Louisville Wake Forest @ VT @ Duke @ Virginia UNC @ @ Wake Forest Pitt | Southern Indiana DNP Lipscomb DNP Bowling Green DNP Bowling Green DNP wichigan St DNP Sytacuse DNP Boston DNP Warquette DNP @ Florida St DNP @ Florida St DNP @ BC DNP @ UNC 2 0-0 Georgia Tech DNP @ VIC 2 0-0 Georgia Tech DNP @ Stracuse DNP Ø NC St DNP Louisville VT @ Duke VT @ Duke VT @ Virginia UNC @ Wake Forest Virtitia | Southern Indiana DNP Lipscomb DNP Bowling Green DNP Bowling Green DNP st Bonaventure DNP Wichigan St DNP Syracuse DNP Boston DNP Warquette DNP @ Florida St DNP Jacksonville 2 0-0 @ BC DNP @ UNC 2 0-0 Georgia Tech DNP @ UNC 2 0-0 Gorgia Tech DNP BC DNP Ø STracuse DNP Ø NC St DNP Louisville VT Ø Duke VT Ø Duke Virginia UNC Q Ø Wake Forest | Southern Indiana DNP Lipscomb DNP Bowling Green DNP Bowling Green DNP st Bonaventure DNP Wichigan St DNP Syracuse DNP Boston DNP Warquette DNP @ Florida St DNP Jacksonville 2 0-0 0-0 Miami DNP @ BC DNP @ UNC 2 0-0 0-0 Georgia Tech DNP @ VINC 2 0-0 0-0 Georgia Tech DNP UNC 2 @ Syracuse DNP UNC 1 @ Syracuse DNP UNC 1 @ NC St DNP UNC 1 Louisville Wake Forest UNC 1 @ Duke UNC UNC 1 @ Vake Forest UNC 0 0 @ Wake Forest UNC 0 0 @ Wake Forest UNC 0 0 | Southern Indiana DNP Lipscomb DNP Bowling Green DNP Bowling Green DNP st Bonaventure DNP Syracuse DNP Bosting DNP Boston DNP Warquette DNP @ Florida St DNP @ Florida St DNP @ BC DNP @ BC DNP @ BC DNP @ Syracuse DNP @ Syracuse DNP @ Syracuse DNP @ NC 2 0-0 0-0 0-0-0 Georgia Tech DNP | Southern Indiana DNP Lipscomb DNP Bowling Green DNP Bowling Green DNP st Bonaventure DNP Wichigan St DNP Syracuse DNP Bosting Green DNP Syracuse DNP Boston DNP Warquette DNP @ Florida St DNP Jacksonville 2 0-0 0-0 0-0-0 0 @ BC DNP @ BC DNP <td>Southern Indiana DNP Lipscomb DNP Bowling Green DNP Sot Stanaventure DNP Wichigan St DNP Syracuse DNP Bosting Green DNP Syracuse DNP Boston DNP Warquette DNP @ Florida St DNP @ Florida St DNP @ BC DNP @ BC DNP @ WICC 2 0-0 0-0 0-0-0 0 0 Georgia Tech DNP @ Syracuse DNP</td> <td>Southern Indiana DNP Lipscomb DNP Bowling Green DNP Bowling Green DNP ws St Bonaventure DNP Wichigan St DNP Syracuse DNP Boson DNP Warquette DNP @ Florida St DNP @ BC DNP @ BC DNP @ BC DNP @ Stracuse DNP @ Syracuse DNP @ Syracuse DNP @ Syracuse DNP @ Syracuse DNP @ NCS t DNP Louisville Q 0-0 0-0-0 0 0 0 @ NC St DNP UNC st UNC st UNC st UNC st UNC st UN st @ Duke @ Virginia UNC st UNC st UN st UN st UN st @ Wake Forest @ Wake Forest Wirginia UN st UN st UN st @</td> <td>Southern Indiana DNP Lipscomb DNP Bowling Green DNP Bowling Green DNP st Bonaventure DNP Wichigan St DNP Syracuse DNP @ Florida St DNP @ Florida St DNP @ Gorgia DNP @ BC DNP @ BC DNP @ Syracuse DNP @ NCS t DNP Louisville 2 0-0 0-0 0-0-0 0 0 0 @ Stracuse DNP </td> <td>Southern Indiana DNP Lipscomb DNP Bowling Green DNP Bowling Green DNP st Bonaventure DNP Wataga St DNP Syracuse DNP Bosting DNP Warquette DNP @ Florida St DNP @ Florida St DNP @ BC DNP @ BC DNP @ BC DNP @ BC DNP @ Stracuse DNP @ Stracuse DNP @ VICC 2 0-0 0-0 0-0-0 0</td> | Southern Indiana DNP Lipscomb DNP Bowling Green DNP Sot Stanaventure DNP Wichigan St DNP Syracuse DNP Bosting Green DNP Syracuse DNP Boston DNP Warquette DNP @ Florida St DNP @ Florida St DNP @ BC DNP @ BC DNP @ WICC 2 0-0 0-0 0-0-0 0 0 Georgia Tech DNP @ Syracuse DNP | Southern Indiana DNP Lipscomb DNP Bowling Green DNP Bowling Green DNP ws St Bonaventure DNP Wichigan St DNP Syracuse DNP Boson DNP Warquette DNP @ Florida St DNP @ BC DNP @ BC DNP @ BC DNP @ Stracuse DNP @ Syracuse DNP @ Syracuse DNP @ Syracuse DNP @ Syracuse DNP @ NCS t DNP Louisville Q 0-0 0-0-0 0 0 0 @ NC St DNP UNC st UNC st UNC st UNC st UNC st UN st @ Duke @ Virginia UNC st UNC st UN st UN st UN st @ Wake Forest @ Wake Forest Wirginia UN st UN st UN st @ | Southern Indiana DNP Lipscomb DNP Bowling Green DNP Bowling Green DNP st Bonaventure DNP Wichigan St DNP Syracuse DNP @ Florida St DNP @ Florida St DNP @ Gorgia DNP @ BC DNP @ BC DNP @ Syracuse DNP @ NCS t DNP Louisville 2 0-0 0-0 0-0-0 0 0 0 @ Stracuse DNP | Southern Indiana DNP Lipscomb DNP Bowling Green DNP Bowling Green DNP st Bonaventure DNP Wataga St DNP Syracuse DNP Bosting DNP Warquette DNP @ Florida St DNP @ Florida St DNP @ BC DNP @ BC DNP @ BC DNP @ BC DNP @ Stracuse DNP @ Stracuse DNP @ VICC 2 0-0 0-0 0-0-0 0 |

SANDERS JR OVERALL CAREER STATISTICS

| SEASON TEA | M GP-GS | MIN/AVG | FG-FGA | FG% | 3FG-3FGA | 3FG% | FT-FTA | FT% | OFF | DEF | тот | AVG | PF-FO | A | то | BLK | STL | PTS | AVG |
|------------|---------|---------|--------|------|----------|------|--------|------|-----|-----|-----|-----|-------|---|----|-----|-----|-----|-----|
| 2020-21 NE |) 15-1 | 80/5.3 | 6-16 | .375 | 3-6 | .500 | 0-0 | .000 | 5 | 4 | 9 | 0.6 | 9-0 | 0 | 7 | 1 | 1 | 15 | 1.0 |
| 2021-22 N | 6-0 | 16/2.7 | 1-3 | .333 | 1-3 | .333 | 3-4 | .750 | 0 | 1 | 1 | 0.2 | 0-0 | 0 | 0 | 0 | 0 | 6 | 1.0 |
| 2022-23 NE | 2-0 | 2/1.1 | 0-0 | .000 | 0-0 | .000 | 0-0 | .000 | 0 | 0 | 0 | 0.0 | 0-0 | 0 | 1 | 0 | 0 | 0 | 0.0 |
| TOTAL | 23-1 | 98/4.3 | 7-19 | .368 | 4-9 | .444 | 3-4 | .750 | 5 | 5 | 10 | 0.4 | 9-0 | 0 | 8 | 1 | 1 | 21 | 0.9 |



DOM CAMPBELL

6-9 // FRESHMAN // FORWARD

SCARBOROUGH, ME

PHILLIPS EXETER ACADEMY

2022-23 UPDATE:

• Played in 8 games, averaging 3.1 minutes off the bench.

• Saw his first minutes against Southern Indiana on Nov. 16, dishing out his first collegiate assist.

• Scored his first collegiate point against Bowling Green on Nov. 22.

• Was able to grab 2 boards in just 2 minutes of play vs Jacksonville on Dec. 27.

• Inserted in the 2nd half at North Carolina (Jan. 7) and gave the Irish a physical presence they had been lacking. Recorded 3 points and 2 rebounds before fouling out.

• A game later vs Georgia Tech on Jan. 10, Campbell grabbed a season high 3 boards.

Prep

Rivals 4 Star - 96th overall, 11th power forward

24/7 4 star - 120th overall, 17th power forward, 2nd state

Played three years at The Wynflete School in Portland, Maine, before enrolling at Phillips Exeter Academy in New Hampshire to repeat his junior year. Phillips Exeter did not compete in 2020-21 due to the coronavirus pandemic

Garnered accolades on the AAU circuit in the summer of 2021 as a member of the Middlesex Magic, earning second team honors on The Circuit awards by averaging 17.3 points and 9.0 rebounds during the event

Middlesex Magic, coached by Michael Crotty, also featured former Irish captain and NBA Champion Pat Connaughton and current senior guard Cormac Ryan

The third player from Maine to sign with the Irish under Mike Brey (Chris Markwood, Tom Knight)

SEASON REST Pts

| | SEASON | N BESTS | CAREEI | R BESTS |
|---|--------|---------------------------------------|--------|---------------------------------------|
| | Pts: | 3 (at UNC, 1/7/23) | Pts: | 3 (at UNC, 1/7/23) |
| | Rebs: | 3 (vs Georgia Tech, 1/10/23) | Rebs: | 3 (vs Georgia Tech, 1/10/23) |
| | FGM: | 1 (at UNC, 1/7/23) | FGM: | 1 (at UNC, 1/7/23) |
| | FGA: | 3, 2x (last vs Georgia Tech, 1/10/23) | FGA: | 3, 2x (last vs Georgia Tech, 1/10/23) |
| | 3FGM: | | 3FGM: | |
| | 3FGA: | | 3FGA: | |
| | FTM: | 1, 2x (last at UNC, 1/7/23) | FTM: | 1, 2x (last at UNC, 1/7/23) |
| | FTA: | 2, 2x (last at UNC, 1/7/23) | FTA: | 2, 2x (last at UNC, 1/7/23) |
| | Ast: | 1 (vs Southern Indiana, 11/16/22) | Ast: | 1 (vs Southern Indiana, 11/16/22) |
| | Blk: | 1 (vs Marquette, 12/11/22) | Blk: | 1 (vs Marquette, 12/11/22) |
| | Stl: | - | Stl: | |
| | Min: | 7 (at UNC, 1/7/23) | Min: | 7 (at UNC, 1/7/23) |
| L | | | | |

......

SEASON 0...

0

> . Double-Figure Scoring.... **Double-Figure Rebounding**

Date Opponent GS MIN FG-A 3P-A FT-A RB PF A TO ST BL PTS 11/10 Radford DNP 11/13 Youngstown St DNP 11/16 Southern Indiana 3 0-0 0-0 0-0 0-0-0 0 1 0 0 0 0 DNP 11/18 Lipscomb 11/22 . Bowling Green 0-0 1 0-0 1-2 0-0-0 0 0 0 0 0 1 11/25 vs St Bonaventure DNP 11/30 Michigan St DNP 12/3 Syracuse DNP 12/7 Boston DNP 12/11 Marquette 0-0 0-0 0-0 0-1-1 0 0 0 0 0 1 1 12/18 vs Georgia 3 0-1 0-0 0-0-0 0 0 0 0 0 0-0 1 @ Florida St DNP 12/21 Jacksonville 0 0 12/272 0-0 0-0 0-0 0-2-2 0 0 0 0 12/30 Miami 4 1-0-1 0 0 0 0-0 0-0 0-0 2 0 0 1/3 @ BC DNP 1/7 @ UNC 7 1-3 0-0 1-2 1-1-2 5 0 0 0 0 3 1/10 Georgia Tech 4 0 0 0-0 0 0 0 0 0-3 0-0 2-1-3 1/14 DNP @ Svracuse DNP 1/17 Florida St 1/21 DNP RC @ NC St 1/24 1/28 Louisville 2/4 Wake Forest 2/8 @ GT 2/11 VT @ Duke 2/14 2/18 @ Virginia 2/22 LINC @ Wake Forest 2/25 3/1 Pitt 3/4 @ Clemson

CAMPBELL'S OVERALL CAREER STATISTICS

| | | | | | | | | | | | | | | | | | | | | <u> </u> |
|-----------|-----|-------|---------|--------|------|----------|------|--------|------|-------|-----|-----|-----|-------|---|----|-----|-----|-------|----------|
| SEASON TI | EAM | GP-GS | MIN/AVG | FG-FGA | FG% | 3FG-3FGA | 3FG% | FT-FTA | FT% | OFF I | DEF | тот | AVG | PF-FO | A | то | BLK | STL | PTS / | AVG |
| 2022-23 | ND | 8-0 | 24/3.1 | 1-7 | .143 | 0-0 | .000 | 2-4 | .500 | 4 | 5 | 9 | 1.1 | 8-1 | 1 | 0 | 1 | 0 | 4 | 0.5 |
| TOTAL | | 8-0 | 24/3.1 | 1-7 | .143 | 0-0 | .000 | 2-4 | .500 | 4 | 5 | 9 | 1.1 | 8-1 | 1 | 0 | 1 | 0 | 4 | 0.5 |

CAREER

..0

0

2022-23 NOTRE DAME BASKETBALL NOTES

2022-23 GAME-BY-GAME STATISTICS



NATE LASZEWSKI

6-10 // GRADUATE // FORWARD

JUPITER, FL

NORTHFIELD MOUNT HERMAN

2022-23 UPDATE

Career Honors

- 2022-23 Team Captain, 2x Team Captain
- ACC Player of the Week (Nov. 15, 2022)
- 2021-22 All-ACC Academic Team
- 2021 NABC District II All-District Team 2020-21 All-ACC Honorable Mention

• Started all 20 games, averaging 35.0 minutes.

• Averaging a career best 14.1 ppg and a career high 7.5 rpg.

• Entered the year with six 20-point scoring games - has 5 on the season.

• ACC individual rankings - Laszewski ranks 8th in rebounds (7.5), 2nd in FT% (.882) and 5th in defensive rebounds (6.7).

• In fact his 6.7 defensive rebounds per game rank 31st in the country.

• Leads the team in effective FG% -- 64.9 percent. Leads team in PTS+REB+AST/Game --> 23.2.

• Was hitting threes all over the court on Jan. 21 vs BC. He tied his career high with 7 to record a career high of 29 points.

• Got his 4th double-double and first since Nov. 16 with 14 points and 10 rebounds at Syracuse on Jan. 14.

 Laszewski was clutch in the 73-72 overtime win over Georgia Tech on Jan. 10. With 23 seconds left down one, he stepped up to the free-throw line and hit both to give the Irish the lead and eventual victory.

• Scored a team high 17 points on 7-of-10 shooting at UNC on Jan. 7. He now has 86 points (17.2 ppg) against the Tar Heels in his five last games against them.

• Recorded 3 straight double-doubles to start the year and was one rebound shy against Lipscomb for making it 4-for-4.

• ACC Player of the Week (Nov. 15) after averaging 21 points and 11 rebounds in back-to-back wins over Radford and Youngstown St. Lazewski recorded back-to-back double-doubles.

• Tied his career high of 28 points, powering the Irish to a season-opening victory over Radford. He scored the first nine points of the game. Also scored 10 of the team's last 15 points. Nate also achieved a double-double with 12 rebounds

SEASON BESTS

29 (vs BC, 1/21/23) 12 (vs Radford, 11/10/22) Pts: Rebs: FGM: 8 (vs BC, 1/21/23) 15 (vs Marquette, 12/11/22) FGA: 3FGM: 7 (vs BC, 1/21/23) 3FGA: 9 (vs BC, 1/21/23) FTM: 12 (vs Radford, 11/10/22) FTA: 15 (vs Radford, 11/10/22) Ast: 3, 6x (last vs BC, 1/21/23) Blk: 2, 3x (last at Florida St, 12/21/22) Stl: 2 (vs Georgia Tech, 1/10/23) Min: 42 (vs Georgia Tech, 1/10/23)

CAREER BESTS

29 (vs BC, 1/21/23) 16 (vs High Point, 11/16/21) Pts: Rebs: 9 (at UNC, 1/2/21) FGM: FGA: 3FGM: 7, 2x (last vs BC, 1/21/23) 3FGA: 12 (vs Radford, 11/10/22) FTM: FTA: 15 (vs Radford, 11/10/22) Ast: 3, 9x (last vs BC, 1/21/23) Blk: 3, 2x Stl: 3, 3x Min:

| SEASON | | CAREER |
|--------|--------------------------|--------|
| 13 | Double-Figure Scoring | |
| 4 | Double-Figure Rebounding | |
| 4 | Double-Doubles | |
| 5 | 20-Point Games | 11 |

2022-23 GAME-BY-GAME STATISTICS

| Date | Opponent | GS | MIN | FG-A | 3P-A | FT-A | RB | PF | Α | TO | ST | BL | PTS |
|-------|-------------------|----|-----|------|------|-------|---------|----|---|----|----|----|-----|
| 11/10 | Radford | * | 39 | 7-11 | 2-5 | 12-15 | 0-12-12 | 3 | 3 | 0 | 0 | 0 | 28 |
| 11/13 | Youngstown St | * | 38 | 5-8 | 1-1 | 3-3 | 1-9-10 | 2 | 0 | 2 | 0 | 1 | 14 |
| 11/16 | Southern Indiana | * | 34 | 6-10 | 2-4 | 4-5 | 0-10-10 | 3 | 1 | 1 | 0 | 2 | 18 |
| 11/18 | Lipscomb | * | 40 | 5-11 | 2-5 | 4-4 | 2-7-9 | 0 | 2 | 1 | 0 | 2 | 16 |
| 11/22 | Bowling Green | * | 38 | 6-10 | 4-6 | 6-6 | 0-3-3 | 0 | 3 | 1 | 0 | 0 | 22 |
| 11/25 | vs St Bonaventure | * | 37 | 3-7 | 0-3 | 5-6 | 2-6-8 | 3 | 0 | 3 | 0 | 0 | 11 |
| 11/30 | Michigan St | * | 39 | 4-9 | 1-4 | 0-0 | 1-7-8 | 2 | 2 | 0 | 1 | 0 | 9 |
| 12/3 | Syracuse | * | 34 | 1-6 | 0-2 | 0-0 | 1-6-7 | 1 | 3 | 2 | 1 | 1 | 2 |
| 12/7 | Boston | * | 26 | 4-5 | 0-1 | 1-1 | 0-9-9 | 2 | 2 | 2 | 0 | 0 | 9 |
| 12/11 | Marquette | * | 33 | 7-15 | 3-7 | 3-4 | 3-4-7 | 1 | 0 | 0 | 0 | 0 | 20 |
| 12/18 | vs Georgia | * | 34 | 7-10 | 4-7 | 2-2 | 0-4-4 | 3 | 2 | 1 | 1 | 1 | 20 |
| 12/21 | @ Florida St | * | 34 | 5-7 | 2-4 | 0-0 | 0-6-6 | 4 | 2 | 0 | 0 | 2 | 12 |
| 12/27 | Jacksonville | * | 32 | 2-5 | 0-3 | 1-1 | 0-7-7 | 1 | 0 | 2 | 0 | 1 | 5 |
| 12/30 | Miami | * | 32 | 3-8 | 2-5 | 1-1 | 2-7-9 | 2 | 1 | 1 | 0 | 0 | 9 |
| 1/3 | @ BC | * | 35 | 2-7 | 0-5 | 2-2 | 0-6-6 | 4 | 3 | 3 | 1 | 0 | 6 |
| 1/7 | @ UNC | * | 34 | 7-10 | 1-1 | 2-3 | 2-6-8 | 2 | 0 | 1 | 0 | 0 | 17 |
| 1/10 | Georgia Tech | * | 42 | 4-8 | 1-4 | 5-6 | 0-7-7 | 3 | 1 | 2 | 2 | 1 | 14 |
| 1/14 | @ Syracuse | * | 36 | 5-8 | 3-5 | 1-1 | 2-8-10 | 4 | 3 | 0 | 0 | 1 | 14 |
| 1/17 | Florida St | * | 27 | 2-5 | 1-3 | 2-2 | 0-3-3 | 4 | 1 | 0 | 0 | 0 | 7 |
| 1/21 | BC | * | 39 | 8-11 | 7-9 | 6-6 | 0-7-7 | 3 | 3 | 2 | 0 | 1 | 29 |
| 1/24 | @ NC St | | | | | | | | | | | | |
| 1/28 | Louisville | | | | | | | | | | | | |
| 2/4 | Wake Forest | | | | | | | | | | | | |
| 2/8 | @ GT | | | | | | | | | | | | |
| 2/11 | VT | | | | | | | | | | | | |
| 2/14 | @ Duke | | | | | | | | | | | | |
| 2/18 | Ø Virginia | | | | | | | | | | | | |
| 2/22 | UNC | | | | | | | | | | | | |
| 2/25 | @ Wake Forest | | | | | | | | | | | | |
| 3/1 | Pitt | | | | | | | | | | | | |
| 3/4 | @ Clemson | | | | | | | | | | | | |
| | <u> </u> | | | | | | | | | | | | |
| | | | | | | | | | | | | | |
| | | | | | | | | | | | | | |
| | | | | | | | | | | | | | |
| | | | | | | | | | | | | | |
| | | | | | | | | | | | | | |
| | | | | | | | | | | | | | |

LASZEWSKI'S OVERALL CAREER STATISTICS

| | | | | | | | | | | 1 | | | | | | | | | | - |
|---------|------|--------|-----------|---------|------|----------|------|---------|------|-----|-----|-----|-----|-------|-----|-----|-----|-----|------|------|
| SEASON | TEAM | GP-GS | MIN/AVG | FG-FGA | FG% | 3FG-3FGA | 3FG% | FT-FTA | FT% | OFF | DEF | тот | AVG | PF-FO | Α | то | BLK | STL | PTS | AVG |
| 2018-19 | ND | 33-7 | 626/19.0 | 74-189 | .392 | 44-130 | .338 | 36-50 | .720 | 45 | 83 | 128 | 3.9 | 55-0 | 7 | 18 | 12 | 7 | 228 | 6.9 |
| 2019-20 | ND | 32-1 | 670/21.0 | 80-195 | .410 | 40-129 | .310 | 38-52 | .731 | 24 | 124 | 148 | 4.6 | 44-0 | 16 | 19 | 10 | 7 | 238 | 7.4 |
| 2020-21 | ND | 26-25 | 811/31.2 | 119-202 | .589 | 36-83 | .434 | 71-100 | .710 | 33 | 157 | 190 | 7.3 | 54-1 | 21 | 29 | 15 | 14 | 345 | 13.3 |
| 2021-22 | ND | 34-25 | 985/29.0 | 109-212 | .514 | 57-125 | .456 | 40-47 | .851 | 24 | 198 | 222 | 6.5 | 72-0 | 26 | 37 | 18 | 17 | 315 | 9.3 |
| 2022-23 | ND | 20-20 | 700/35.0 | 93-171 | .544 | 36-85 | .424 | 60-68 | .882 | 16 | 134 | 150 | 7.5 | 47-0 | 32 | 24 | 13 | 6 | 282 | 14.1 |
| тоти | AL | 145-78 | 3792/26.2 | 475-969 | .490 | 213-552 | .386 | 245-317 | .773 | 142 | 696 | 838 | 5.8 | 272-1 | 102 | 127 | 68 | 51 | 1408 | 9.7 |



J.R.

KONIECZNY

6-7 // SOPHOMORE // GUARD

SOUTH BEND, IN

ST. JOSEPH

2022-23 UPDATE

Redshirting the 2022-23 season

2021-22

Played in seven games for the Irish, averaging 3.3 minutes off the bench.

Scored in four games, including a season high four points against Georgia Tech on Feb. 26.

Tallied his first collegiate three-pointer against Pittsburgh on March 5.

HIGH SCHOOL

2021 McDonald's All-America Game Nominee // 2021 Northern Indiana Conference Most Valuable Player // 2021 Associated Press Second Team All-State // 2021 Indiana All-Star Selection // 2020 IndyStar Third Team All-State // 2020 IndyStar Indiana Junior All-Star Team // 2020 Indiana Basketball Coaches Association/ Subway "Supreme 15" Underclass Team // 2020 Northern Indiana Conference First-Team

Finished his career as the all-time leading scorer in St. Joseph High School and St. Joseph County history with 1,996 points, surpassing former St. Joseph stand out Chris Quinn (1993) who went on to play at Evansville.

Ended up fifth in Indiana Mr. Basketball voting in 2021.

Averaged 28.3 points, 7.7 rebonds, 3.5 assists and 2.4 steals as a senior (2020-21), leading St. Joseph High School to its first Indiana 3A Regional Title since 1993.

Broke St. Joseph's single-season scoring record of 648 points that stood for 49 years.

An ESPN.com four-star prospect, ranked 81st nationally, 25th small forward, 22nd in the region and fifth in the state.

Played for Mike Adams and the Indiana Elite on the AAU circuit.

Played for Mark Johnson at St. Joseph High School.

Joins classmate Blake Wesley as the first Northern Indiana Conference players to sign to play at Notre Dame since Demetrius Jackson (Marian) and Austin Torres (Penn) in 2012.

First St. Joseph basketball player on the Notre Dame roster since Pete Miller, who joined the Irish in 1993 as a walk on and eventually earned a scholarship and served as team captain his senior season.

| SEASON BESTS | CAREER BESTS |
|--------------|-----------------------------------|
| Pts: | Pts: 4 (vs Georgia Tech, 2/26/22) |
| Rebs: | Rebs: 1 (vs Pitt, 3/5/22) |
| FGM: | FGM: 2 (vs Georgia Tech, 2/26/22) |
| FGA: | FGA: |
| 3FGM: | 3FGM: 1 (vs Pitt, 3/5/22) |
| 3FGA: | 3FGA: |
| FTM: | FTM: |
| FTA: | FTA: |
| Ast: | Ast: |
| Blk: | Blk: 1 (vs Duke, 1/31/22) |
| Stl: | Stl: 1, 3x |
| Min: | Min: 5, 2x |

0.

SEASON

. Double-Figure Scoring..

CAREER ..0

| KONIECZNY'S OVERALL CAREER STATIST | ILS |
|------------------------------------|-----|
|------------------------------------|-----|

| SEASON TE | AM GP-G | S MIN/AVG | FG-FGA | FG% | 3FG-3FGA | 3FG% | FT-FTA | FT% | OFF D | EF T(| OT AVG | PF-FO A | το ι | BLK S | TL | PTS AVG |
|-----------|---------|-----------|------------|---------------------|----------|-------|--------|------|-------|-------|--------|---------|------|-------|-----------|---------|
| 2021-22 N | D 7-0 | 23/3.3 | 5-6 | . <mark>8</mark> 33 | 1-1 | 1.000 | 0-0 | .000 | 0 | 1 | 1 0.1 | 4-0 1 | 2 | 1 | 3 | 11 1.6 |
| TOTAL | 7-0 | 23/3.3 | 5-6 | .833 | 1-1 | 1.000 | 0-0 | .000 | 0 | 1 | 1 0.1 | 4-0 1 | 2 | 1 | 3 | 11 1.6 |



DANE

GOODWIN

6-6 // GRADUATE // GUARD

UPPER ARLINGTON, OH

UPPER ARLINGTON

2022-23 UPDATE

Honors

- 2022-23 Team Captain, 2x Team Captain
- 2022 All-ACC Third Team
- 2022 NABC All-District 2 Second Team
- 2021-22 ACC Co-Player of the Week (12/27/21)

• Started all 20 games, averaging 36.4 minutes - ranks 1st in the ACC.

• Played in his 142nd game against North Carolina on Jan. 7 - breaking the all-time program record previously held by Rex Pfleuger. Now at 146 - played in every game since arriving to campus.

• Entered the year with 8 20+ point scoring performances. Has 2 on the season.

• Connecting on 40.3 percent from deep, averaging 1.5 makes per game.

• Goodwin has found his offensive rhythm with 8 straight games in double figures. He's amassed 110 points in the last 8 games, averaging 13.4 ppg. He is 45-of-93 (.484) from the field in that stretch.

• In 2023 (6 games), Goodwin is averaging 14.0 ppg,

• He's also been more active on the glass in 2023 grabbing 40 boards over the last 6 games aka 6.7 rpg.

• Tied his career high of 4 steals to go with his 13 points vs BC on Jan. 21. He now has amassed 96 points in his last 6 games against Boston College (16.0 ppg). The first game vs BC earlier this season, Goodwin managed to score a team best 16 points.

• Season high 6 assists to go with his 15 points at Syracuse on Jan. 14.

• Team high 19 points and career best 12 rebounds in ACC win over Georgia Tech on Jan. 10. Goodwin connected on a big three in the overtime period.

 Carried the Irish to a 66-65 victory over Lipscomb, hitting the go-ahead three and game-winner with 14 seconds left. Goodwin tied his career high in made three-pointers, converting 6-of-8 from deep. He finished with 24 points on 9-of-13 shooting.

• Led the Irish in scoring with a 20-point performance in the 88-81 win over Youngstown St on Nov. 13. It was the 9th 20-point scoring effort of his career.

SEASON RESTS

| SEASO | N BESTS | CAREE | R BESTS |
|-------|---------------------------------------|-------|--|
| Pts: | 24 (vs Lipscomb, 11/18/22) | Pts: | 27, 2x |
| Rebs: | 12 (vs Georgia Tech, 1/10/23) | Rebs: | 12 (vs Georgia Tech, 1/10/23) |
| FGM: | 9, 2x (last vs Lipscomb, 11/18/22) | FGM: | 10, 2x |
| FGA: | 14 (vs Youngstown St, 11/13/22) | FGA: | |
| 3FGM: | 6 (vs Lipscomb, 11/18/22) | 3FGM: | 6, 2x (last vs Lipscomb, 11/18/22) |
| 3FGA: | 9 (at Syracuse, 1/14/23) | 3FGA: | |
| FTM: | 6, 2x (last vs Georgia Tech, 1/10/23) | FTM: | 11 (vs Bellarmine, 12/23/20) |
| FTA: | 7 (vs Georgia Tech, 1/10/23) | FTA: | |
| Ast: | 6 (at Syracuse, 1/14/23) | Ast: | 6 (at Syracuse, 1/14/23) |
| Blk: | 2, 2x (last vs Boston, 12/7/22) | Blk: | 2, 2x (last vs Boston, 12/7/22) |
| Stl: | 4 (vs BC, 1/21/23) | Stl: | 4, 2x (last vs BC, 1/21/23) |
| Min: | 42 (vs Georgia Tech, 1/10/23) | Min: | 42, 2x (last vs Georgia Tech, 1/10/23) |

......

| <u>SEASON</u> | | CAREER |
|---------------|--------------------------|--------|
| 14 | Double-Figure Scoring | |
| 1 | Double-Figure Rebounding | 5 |
| 1 | Double-Doubles | 5 |
| 2 | 20-Point Games | 10 |

2022-23 GAME-BY-GAME STATISTICS

| Date | Opponent | GS | | FG-A | 3P-A | FT-A | RB | PF | Α | то | ST | BL | PTS |
|-------|-------------------|----|----|------|------|------|---------|----|-----|----|----|----|-----|
| 11/10 | Radford | * | 39 | 1-8 | 0-2 | 6-6 | 1-4-5 | 3 | 1 | 1 | 0 | 0 | 8 |
| 11/13 | Youngstown St | * | 38 | 9-14 | 1-2 | 1-1 | 1-6-7 | 1 | 3 | 3 | 0 | 0 | 20 |
| 11/16 | Southern Indiana | * | 34 | 5-7 | 2-4 | 2-2 | 1-2-3 | 2 | 2 | 1 | 1 | 0 | 14 |
| 11/18 | Lipscomb | * | 40 | 9-13 | 6-8 | 0-0 | 0-5-5 | 1 | 1 | 1 | 0 | 0 | 24 |
| 11/22 | Bowling Green | * | 38 | 4-9 | 1-3 | 2-2 | 0-6-6 | 2 | 1 | 0 | 2 | 2 | 11 |
| 11/25 | vs St Bonaventure | * | 34 | 3-12 | 1-4 | 2-2 | 1-1-2 | 0 | 0 | 0 | 1 | 0 | 9 |
| 11/30 | Michigan St | * | 36 | 5-9 | 2-4 | 0-0 | 0-5-5 | 2 | 1 | 0 | 0 | 1 | 12 |
| 12/3 | Syracuse | * | 36 | 6-13 | 3-4 | 1-1 | 4-5-9 | 1 | 3 | 0 | 0 | 0 | 16 |
| 12/7 | Boston | * | 37 | 2-10 | 1-3 | 4-6 | 0-5-5 | 3 | 1 1 | | 1 | 2 | 9 |
| 12/11 | Marquette | * | 37 | 3-8 | 0-2 | 0-0 | 0-2-2 | 3 | 4 | 2 | 0 | 0 | 6 |
| 12/18 | vs Georgia | * | 34 | 1-7 | 1-2 | 0-0 | 1-2-3 | 5 | 4 | 2 | 0 | 0 | 3 |
| 12/21 | @ Florida St | * | 37 | 1-4 | 0-1 | 0-0 | 0-3-3 | 1 | 2 | 0 | 0 | 0 | 2 |
| 12/27 | Jacksonville | * | 30 | 5-12 | 2-5 | 0-0 | 1-1-2 | 1 | 3 | 0 | 2 | 0 | 12 |
| 12/30 | Miami | * | 30 | 7-11 | 0-1 | 0-0 | 1-1-2 | 0 | 2 | 4 | 1 | 0 | 14 |
| 1/3 | @ BC | * | 35 | 6-12 | 3-5 | 1-2 | 2-4-6 | 2 | 2 | 0 | 1 | 0 | 16 |
| 1/7 | @ UNC | * | 37 | 5-10 | 0-1 | 0-0 | 0-7-7 | 3 | 1 | 0 | 0 | 0 | 10 |
| 1/10 | Georgia Tech | * | 42 | 6-11 | 1-3 | 6-7 | 2-10-12 | 2 | 2 | 3 | 1 | 1 | 19 |
| 1/14 | @ Syracuse | * | 39 | 6-13 | 3-9 | 0-0 | 1-1-2 | 2 | 6 | 1 | 2 | 0 | 15 |
| 1/17 | Florida St | * | 38 | 5-11 | 1-3 | 0-0 | 4-4-8 | 4 | 1 | 0 | 2 | 0 | 11 |
| 1/21 | BC | * | 37 | 5-13 | 1-6 | 2-4 | 1-4-5 | 2 | 2 | 2 | 4 | 0 | 13 |
| 1/24 | @ NC St | | | | | | | | | | | | |
| 1/28 | Louisville | | | | | | | | | | | | |
| 2/4 | Wake Forest | | | | | | | | | | | | |
| 2/8 | @ GT | | | | | | | | | | | | |
| 2/11 | VT | | | | | | | | | | | | |
| 2/14 | @ Duke | | | | | | | | | | | | |
| 2/18 | @ Virginia | | | | | | | | | | | | |
| 2/22 | ŪNC | | | | | | | | | | | | |
| 2/25 | @ Wake Forest | | | | | | | | | | | | |
| 3/1 | Pitt | | | | | | | | | | | | |
| 3/4 | @ Clemson | | | | | | | | | | | | |
| | | | | | | | | | | | | | |
| | | | | | | | | | | | | | |
| | | | | | | | | | | | | | |
| | | | | | | | | | | | | | |
| | | | | | | | | | | | | | |
| | | | | | | | | | | | | | |
| | | | | | | | | | | | | | |

GOODWIN'S OVERALL CAREER STATISTICS

| SEASON | TEAM | GP-GS | MIN/AVG | FG-FGA | FG% | 3FG-3FGA | 3FG% | FT-FTA | FT% | OFF | DEF | тот | AVG | PF-FO | Α | то | BLK | STL | PTS | AVG |
|---------|------|--------|-----------|----------|------|----------|------|---------|------|-----|-----|-----|-----|-------|-----|-----|-----|-----|------|------|
| 2018-19 | ND | 33-9 | 813/24.6 | 70-186 | .376 | 24-70 | .343 | 47-61 | .770 | 39 | 68 | 107 | 3.2 | 38-0 | 36 | 27 | 5 | 14 | 211 | 6.4 |
| 2019-20 | ND | 32-2 | 837/26.2 | 125-289 | .433 | 52-138 | .377 | 45-54 | .833 | 27 | 96 | 123 | 3.8 | 37-0 | 42 | 26 | 5 | 13 | 347 | 10.8 |
| 2020-21 | ND | 26-19 | 867/33.4 | 110-255 | .431 | 38-108 | .352 | 50-58 | .862 | 21 | 113 | 134 | 5.2 | 32-0 | 43 | 26 | 5 | 13 | 308 | 11.8 |
| 2021-22 | ND | 35-34 | 1170/33.4 | 177-351 | .504 | 70-153 | .458 | 51-62 | .823 | 32 | 133 | 165 | 4.7 | 58-0 | 44 | 35 | 3 | 22 | 475 | 13.6 |
| 2022-23 | ND | 20-20 | 727/36.4 | 94-207 | .454 | 29-72 | .403 | 27-33 | .818 | 21 | 78 | 99 | 5.0 | 40-1 | 42 | 21 | 6 | 18 | 244 | 12.2 |
| TOTA | AL | 146-84 | 4415/30.2 | 576-1288 | .447 | 213-541 | .394 | 220-268 | .821 | 140 | 488 | 628 | 4.3 | 205-1 | 207 | 135 | 24 | 80 | 1585 | 10.9 |

| _ | - 1 |
|---|-----|
| | |

| | | | | | | | | | | | | | | 2 | 23 |
|---|---|--------------------------------|--|---|---|--------|---|---|---|--|---|---|----------------|---------|-----------------|
| | ROBBY CARMODY 6-3 // GRADUATE // GU MARS, PA MARS AREA | 24 Jard | SEASO Pts: Rebs: FGM: FGA: 3FGM: 3FGM: 5TA: ASt: Blk: Stl: Min: | N BESTS 1 (vs Southern Ir 1 (at UNC, 1/7/2 2, 2x (last at UNC | 3) | 5/22) | P R Fi 3 3 F F A B S | ebs: 4 GM: 4 GA: FGM: 5 FGA: 5 TM: 5 TA: 5 St: 2 Ik: 4 Ik: 4 | BESTS 13 (vs Ro 4 (vs UIC, 4 (vs Rob 1 (vs Rad 5, 2x 2 (vs Hov 1 (vs Rob 4 (at UNC 22 (vs Ho | , 11/6/ ert Mc ford, 1 vard, 1 ert Mc 2, 11/6 | (18) prris, 11/14, 11/12, prris, (/19) | 2/19/ 11/9/ 1/18) 2/19) 11/9/ | 19) 19) | | |
| 2022-23 UPDATE | | | <u>SEA</u> | <u>50N</u> | | Double | -Figure | Scorina | | | | | | CAREE | _ |
| Honors • 2020 ACC Academic Honor Roll | | | | | 2022-23 | | | | | | | | | | |
| Played the final minute of the Sou of both the Jacksonville win on Dec. | thern Indiana win on Nov. 16. Then saw 27 and the UNC game on Jan. 7. | action in the final 2 minutes | Date 11/10 11/13 11/16 11/18 11/22 | Opponent Radford Youngstown St Southern Indiana Lipscomb Bowling Green | GS MIN DNP DNP 1 DNP DNP | | | | <u>RB</u> 0-0-0 | | | <u>то</u> 0 | <u>ST</u> 0 | BL 0 | <u>PTS</u> 0 |
| Carmody has battled back from num | nerous injuries over his Irish career. Belov | v is a timeline: | 11/25 11/30 12/3 12/7 12/11 | vs St Bonaventure Michigan St Syracuse Boston Marquette | DNP DNP DNP DNP DNP | | | | | | | | | | |
| season-ending surgery. | 2018, revealed a partial labrum tear in h | is left shoulder that required | 12/18 12/21 12/27 12/30 1/3 | vs Georgia @ Florida St Jacksonville Miami @ BC | DNP DNP 2 DNP DNP | 0-0 | 0-0 | 0-0 | 0-0-0 | 0 | 0 | 0 | 0 | 0 | 0 |
| 2019-20 Underwent successful surgery on Mo 2020-21 | onday, December 9, 2019, on his left ACL | | 1/7 1/10 1/14 1/17 1/21 | @ UNC Georgia Tech @ Syracuse Florida St BC | 2 DNP DNP DNP DNP | 0-0 | 0-0 | 0-0 | 0-0-0 | 0 | 0 | 0 | 1 | 0 | 0 |
| Had a set back in his recovery from A | CL surgery, suffering a broken knee cap in o repair the fracture on September 23, 20 | | 1/24 1/28 2/4 2/8 2/11 2/14 | @ NC St Louisville Wake Forest @ GT VT @ Duke | | | | | | | | | | | |
| | e in over two years, checking in for the fi g to rehab from his knee injuries, he stil | | 2/14 2/18 2/22 2/25 3/1 3/4 | @ Virginia UNC @ Wake Forest Pitt @ Clemson | | | | | | | | | | | |
| | | | | | | | | | | | | | | | |

CARMODY'S OVERALL CAREER STATISTICS

| SEASON T | FEAM | GP-GS | MIN/AVG | FG-FGA | FG% | 3FG-3FGA | 3FG% | FT-FTA | FT% | OFF | DEF | тот | AVG | PF-FO | A | то | BLK | STL | PTS | AVG |
|----------|-------------|-------|---------|--------|------|----------|------|--------|------|-----|-----|-----|-----|-------|---|----|-----|-----|-----|-----|
| 2018-19 | ND | 9-2 | 89/9.9 | 11-34 | .324 | 1-11 | .091 | 10-13 | .769 | 9 | 6 | 15 | 1.7 | 11-0 | 2 | 11 | 1 | 4 | 33 | 3.7 |
| 2019-20 | ND | 7-0 | 96/13.8 | 13-26 | .500 | 0-6 | .000 | 12-17 | .706 | 2 | 9 | 11 | 1.6 | 14-0 | 4 | 6 | 1 | 6 | 38 | 5.4 |
| 2021-22 | ND | 1-0 | 0/0.1 | 0-0 | .000 | 0-0 | .000 | 0-0 | .000 | 0 | 0 | 0 | 0.0 | 0-0 | 0 | 0 | 0 | 0 | 0 | 0.0 |
| 2022-23 | ND | 2-0 | 3/1.5 | 0-1 | .000 | 0-0 | .000 | 0-0 | .000 | 0 | 0 | 0 | 0.0 | 0-0 | 0 | 0 | 0 | 0 | 0 | 0.0 |
| ΤΟΤΑ | L | 19-2 | 189/9.9 | 24-61 | .393 | 1-17 | .059 | 22-30 | .733 | 11 | 15 | 26 | 1.4 | 25-0 | 6 | 17 | 2 | 10 | 71 | 3.7 |



MATT ZONA

6-9 // JUNIOR // FORWARD

BLAUVELT, NY

BERGEN CATHOLIC

2022-23 UPDATE

• Played 11 games, averaging 3.0 minutes off the bench.

• Saw his first minutes of the 2022-23 season against Youngstown St on Nov. 13. Recorded an assist in two minutes of action.

• Recorded his first block and rebound of the season in three minutes of action vs Southern Indiana (11/16).

• In the final 2 minutes of the Jacksonville win on Dec. 27, Zona got an O-board and putback for 2 points.

• Scored in 3 straight games from Dec. 27-Jan. 7, going 3-for-4.

2021-22

Played in eight games, averaging 2.3 minutes off the bench.

Scored a season-high three points against Western Michigan on Dec. 20.

Also tallied points against Duke on Jan. 31 and Pittsburgh on March 5.

Reeled in a season-high four rebounds vs Georgia Tech on Feb. 26.

2020-21

Focused effort in practice leading up to the game at Miami (1/24/21) earned him his first career start, pulling down two rebounds in the game's first four minutes.

Scored his first career field goal in the second half against No. 22/20 Ohio State (12/8/20), putting back an offensive rebound.

Made his Notre Dame debut at No. 13/12 Michigan State (11/28/20), hitting a free throw, blocking a shot and recording a steal in six minutes of action.

HIGH SCHOOL

The 64th-ranked center and 15th-ranked player in New Jersey by 247Sports // The 2019-20 North Jersey Basketball Player of the Year after leading Bergen Catholic to a 22-7 record, scoring 14.8 points per game with 11.4 rebounds and 2.5 blocks // Finished his career at Bergen Catholic by logging 1,237 points, second-most all-time in the boys basketball program // Named the New Jersey Scholar-Athlete of the Year in 2020 // Earned first-team all-Bergen County honors in 2018, 2019 and 2020 // Competed for NJ Shoreshots on the AAU circuit.

SEASON BESTS CAREER BESTS Pts: 2, 3x (last at UNC, 1/7/23) Pts: 3, 3x 5 (at UNC, 1/2/21) Rebs: 1, 5x (last vs BC, 1/21/23) Rebs: 1, 5x (last at UNC, 1/7/23) FGM: 1, 3x (last at UNC, 1/7/23) FGM: FGA: 2 (at BC, 1/3/23) FGA: 3FGM: 3FGM: 3FGA: 1 (vs Marquette, 12/11/22) 3FGA: FTM: FTM: 2 (vs Duke, 1/31/22) FTA: FTA: Ast: 1 (vs Youngstown St, 11/13/22) 1, 3x (last vs Youngstown St, 11/13/22) Ast: Blk: 1 (vs Southern Indiana, 11/16/22) Blk: 1, 6x (last vs Southern Indiana, 11/16/22) Stl: Stl: 1, 2x Min: 10 (at BC, 1/3/23) 18 (at UNC, 1/2/21) Min:

<u>SEASON</u>

0 Double-Figure Scoring...... 0 Double-Figure Rebounds......

2022-23 GAME-BY-GAME STATISTICS

CAREER

..0

.0

| Date | Opponent | GS | | FG-A | 3P-A | FT-A | RB | PF | Α | то | ST | BL | PTS |
|----------------|-----------------------------------|----|----------|------------|------|------|-------|--------|--------|--------|--------|--------|-----|
| 11/10 | Radford | | DNP | 0.0 | 0.0 | 0.0 | | 0 | 1 | 0 | 0 | 0 | |
| 11/13 | Youngstown St Southern Indiana | | 2 3 | 0-0 0-0 | 0-0 | 0-0 | 0-0-0 | 0 0 | 1 0 | 0 1 | 0 0 | 0 1 | 0 |
| 11/16 | | | 3 DNP | 0-0 | 0-0 | 0-0 | 0-1-1 | 0 | 0 | I | 0 | 1 | 0 |
| 11/18 | Lipscomb Bowling Green | | DNP | | | | | | | | | | |
| 11/22 11/25 | vs St Bonaventure | | DNP | | | | | | | | | | |
| 11/25 | Michigan St | | DNP | | | | | | | | | | |
| 11/30 | Syracuse | | DNP | | | | | | | | | | |
| 12/5 | Boston | | DNP | | | | | | | | | | |
| | | | | 0-1 | 0-1 | 0-0 | 0-0-0 | ٥ | 0 | ٥ | 0 | 0 | 0 |
| 12/11 | Marquette | | 2 2 | 0-1 | 0-0 | 0-0 | 0-0-0 | 0 0 | 0 0 | 0 0 | 0 0 | 0 0 | 0 |
| 12/18 | vs Georgia | | | 0-0 | 0-0 | 0-0 | 0-0-0 | 0 | 0 | 0 | 0 | 0 | 0 |
| 12/21 | @ Florida St | | DNP | 1 1 | 0.0 | 0.0 | 101 | 0 | 0 | 0 | 0 | 0 | |
| 12/27 | Jacksonville | | 2 | 1-1 | 0-0 | 0-0 | 1-0-1 | 0 | 0 | 0 | 0 | 0 | 2 |
| 12/30 | Miami | | DNP | 1.2 | | | 0 1 1 | 2 | ~ | ~ | ~ | ~ | 2 |
| 1/3 | @ BC | | 10 | 1-2 | 0-0 | 0-0 | 0-1-1 | 2 | 0 | 0 | 0 | 0 | 2 |
| 1/7 | @ UNC | | 6 | 1-1 | 0-0 | 0-0 | 0-0-0 | 1 | 0 | 1 | 0 | 0 | 2 |
| 1/10 | Georgia Tech | | 3 | 0-0 | 0-0 | 0-0 | 0-0-0 | 1 | 0 | 1 | 0 | 0 | 0 |
| 1/14 | @ Syracuse | | DNP | | | | | | | | | | |
| 1/17 | Florida St | | 2 | 0-0 | 0-0 | 0-0 | 0-1-1 | 0 | 0 | 0 | 0 | 0 | 0 |
| 1/21 | BC | | 1 | 0-0 | 0-0 | 0-0 | 0-1-1 | 0 | 0 | 0 | 0 | 0 | 0 |
| 1/24 | @ NC St | | | | | | | | | | | | |
| 1/28 | Louisville | | | | | | | | | | | | |
| 2/4 | Wake Forest | | | | | | | | | | | | |
| 2/8 | @ GT | | | | | | | | | | | | |
| 2/11 | VT | | | | | | | | | | | | |
| 2/14 | @ Duke | | | | | | | | | | | | |
| 2/18 | @ Virginia | | | | | | | | | | | | |
| 2/22 | UNC | | | | | | | | | | | | |
| 2/25 | @ Wake Forest | | | | | | | | | | | | |
| 3/1 | Pitt | | | | | | | | | | | | |
| 3/4 | @ Clemson | | | | | | | | | | | | |
| | | | | | | | | | | | | | |
| | | | | | | | | | | | | | |
| | | | | | | | | | | | | | |
| | | | | | | | | | | | | | |
| | | | | | | | | | | | | | |
| | | | | | | | | | | | | | |
| | | | | | | | | | | | | | |

ZONA'S OVERALL CAREER STATISTICS

| SEASON | TEAM | GP-GS | MIN/AVG | FG-FGA | FG% | 3FG-3FGA | 3FG% | FT-FTA | FT% | OFF | DEF | тот | AVG | PF-FO | A | то | BLK | STL | PTS | AVG |
|---------|------|-------|---------|--------|------|----------|------|--------|------|-----|-----|-----|-----|-------|---|----|-----|-----|-----|-----|
| 2020-21 | ND | 15-1 | 75/5.0 | 5-20 | .250 | 0-3 | .000 | 3-6 | .500 | 11 | 11 | 22 | 1.5 | 11-0 | 4 | 0 | 3 | 2 | 13 | 0.9 |
| 2021-22 | ND | 8-0 | 19/2.3 | 1-2 | .500 | 0-0 | .000 | 4-5 | .800 | 1 | 6 | 7 | 0.9 | 2-0 | 0 | 1 | 3 | 1 | 6 | 0.8 |
| 2022-23 | ND | 11-0 | 33/3.0 | 3-5 | .600 | 0-1 | .000 | 0-0 | .000 | 1 | 4 | 5 | 0.5 | 4-0 | 1 | 3 | 1 | 0 | 6 | 0.5 |
| ΤΟΤΑ | AL . | 34-1 | 127/3.7 | 9-27 | .333 | 0-4 | .000 | 7-11 | .636 | 13 | 21 | 34 | 1.0 | 17-0 | 5 | 4 | 7 | 3 | 25 | 0.7 |

LAST TIME NOTRE DAME ...

| NOTRE DAME RECORED A | | | - | | | NOTRE DAME HAI | | | | | | |
|---|-------------|-----------|--|---------------------|------|----------------------|-------------------|-------------|-------------------|------------|--------------------------------|------------------|
| NOTILE DAME RECORED A | Sco | re O | pponent | Date | Note | | J | Oppone | ht | Date | Player | Stat |
| 1-Point win | 73- | | s Georgia Tech (OT) | 1/10/23 | | 5 double-figure so | orers | Southern | | 11/16/22 | Nate Laszewski | 18 |
| 20-Point win | 78- | | ittsburgh | 3/5/22 | | s double ligare se | 01015 | Journen | | 11, 10, 22 | Cormac Ryan | 13 |
| Consecutive 20-Point wins | 79- | | Vake Forest | 2/2/21 | | | | | | | JJ Starling | 10 |
| | 84- | 58 a | t Pittsburgh | 1/30/21 | | | | | | | Dane Goodwin | 14 |
| 30-Point win | 90- | 56 G | eorgia Tech | 2/26/22 | | | | | | | Trey Wertz | 20 |
| 30-Point ACC win | 90- | 56 G | eorgia Tech | 2/26/22 | | 6 double-figure sco | orers | Boston G | ollege (OT) | 2/16/22 | Dane Goodwin | 23 |
| 40-Point win | 92- | 49 S | eattle | 11/16/16 | | | | | <u> </u> | | Blake Wesley | 18 |
| 50-Point win | 107 | | lorth Carolina A&T | 12/4/16 | & | | | | | | Nate Laszewski | 16 |
| 30-Point loss | 59- | | s. North Carolina | 3/10/21 | # | | | | | | Paul Atkinson Jr. | 13 |
| 15-Point rally | 93- | | t Duke | 2/9/21 | | | | | | | Prentiss Hubb | 13 |
| 20-Point rally | 71- | | s. Virginia Tech (2nd half) | 3/17/18 | # | | | | | | Cormac Ryan | 12 |
| last-second shot win | 89- | | s. Rutgers (Atkinson Jr. lay up, 1.4) | | \$ | 7 double-figure scor | rers & | North Car | olina A&T | 12/4/16 | V.J. Beachem | 19 |
| last-10-second win | 79- | | s Radford (Ryan layup 9.5 sec) | 11/10/22 | | | | | | | Matt Ryan | 17 |
| overtime game | 73- | | s Georgia Tech (OT) | 1/10/23 | ~ | | | | | | Matt Farrell | 15 |
| multi-overtime game | 89- | | s. Rutgers (20T) | 3/16/22 | \$ | | | | | | Steve Vasturia | 13 |
| overtime victory | 73- | | s Georgia Tech (OT) | 1/10/23 | | | | | | | T.J. Gibbs | 12 |
| 5-game win streak | 2 | | 1/10/22 to present 1/26/14 through 1/5/15 | | | | | | | | Rex Pflueger | 10 |
| 10-game win streak 15-game win streak | | 5 | 2/31/53 through 3/9/54 | | | 4 | | 01: 01 | | 12/0/20 | Bonzie Colson | 10 |
| 5-game loss streak | 7 | 5 | /16/19 through 3/12/19 | | | 4 players score 15 | points | Ohio Sta | te | 12/8/20 | Prentiss Hubb | 26 17 |
| win over a ranked team | , 70-1 | | 20/20 Michigan St | 11/30/22 | | | | | | | Nate Laszewski Dane Goodwin | 16 |
| win over a fanked team | 70 | JZ π | 20/20 Milchigan Sc | 11/30/22 | | | | | | | Cormac Ryan | 15 |
| | | | | | | 2 double-figure reb | ounderc | Detroit N | lorcy | 12/6/20 | Nate Laszewski | 11 |
| NOTRE DAME SHOT | 0/ | | CA Oppoppet | Data | Note | 2 double-ligule let | JUUIIUEIS | Detioit | nercy | 12/0/20 | Dane Goodwin | 10 |
| 55% on FGs | % .554 | | GA Opponent Bowling Green | Date 11/22/22 | NOLE | 2 players with 10 c | or more assists | Chicago | State | 11/26/12 | | 10 |
| 55% on FGs, consecutive games | | 32-58 | at Duke | 2/9/21 | | | JI IIIUIC 0331313 | cilicayo. | Juic | 11/20/12 | Jerian Grant | 10 |
| 5570 off Fds, consecutive games | | | at Georgia Tech | 2/6/21 | | 3 players with 5 or | more assists | Fairleigh | Dickinson | 11/26/29 | T.J. Gibbs | 5 |
| 60% on FGs | .600 | | Youngstown State | 11/13/22 | | s players with 5 or | 111010 0351515 | runneigh | Dickinboli | 11/20/27 | Rex Pflueger | 5 |
| 65% on FGs | .660 | | at Boston College | 2/21/15 | | | | | | | Prentiss Hubb | 5 |
| 65% on FGs, first half | .667 | 18-27 | Georgia Tech | 2/26/22 | | 2 players with dou | ble-doubles | at NC Sta | ate | 2/5/22 | Paul Atkinson Jr. | 15 pts, 10 reb |
| 55% on 3FGs (10+ att) | .583 | | Pittsburgh | 3/5/22 | | | | | | | Dane Goodwin | 12 pts, 10 reb |
| 60% on 3FGs (10+ att) | .625 | | vs. Alabama | 3/18/22 | \$ | 3 players with dou | ble-doubles | High Poir | nt | 11/16/21 | Paul Atkinson Jr. | 19 pts, 11 reb |
| 70% on 3FGs (10+ att) | .714 | | at Florida State | 1/18/17 | | | | | | | Nate Laszewski | 10 pts, 16 reb |
| 90% on FTs (10+ att) | .909 | 10-11 | vs. Alabama | 3/18/22 | \$ | | | | | | Dane Goodwin | 12 pts, 11 reb |
| 100% on FTs (10+ att) | 1.000 |) 14-14 | North Carolina A&T | 12/4/16 | | 2 players with 5 or | more 3FGM | at Syracı | ISE | 1/30/21 | Prentiss Hubb | 5-7 |
| 100% on FTs | 1.000 |) 7-7 | at Boston College | 12/3/21 | | | | | | | Cormac Ryan | 5-6 |
| NOTRE DAME | | | | | | 3 players with 3 or | more 3FGM | at Lousiv | rille | 1/22/22 | Blake Wesley | 3-4 |
| | Pts | ND-Op | p Opponent | Date | Note | | | | | | Prentiss Hubb | 3-5 |
| Scored 100 points | 110 | 110-71 | | 12/10/19 | | | | | | | Dane Goodwin | 3-5 |
| Scored 110 points | 110 | 110-71 | Detroit Mercy | 12/10/19 | | | | | | | Trey Wertz | 3-3 |
| Scored 100 points on the road | 103 | 103-84 | at Providence | 2/21/09 | | 2 30-point scorers | | Villanov | 3 | 2/28/11 | Ben Hansbrough | 30 |
| Scored 100 points at a neutral site | 100 | 100-77 | vs. Houston | 3/12/78 | \$ | 2.20 | | Development | Carrow | 11/22/22 | Tim Abromaitis | 30 |
| Scored 100 points and lost | 106 | 106-11 | | 3/20/71 | \$ | 2 20-point scorers | | Bowling | Green | 11/22/22 | Nate Laszewski | 22 |
| Allowed 100 points | 101 | 59-101 | | 3/10/21 | # | 2 20 point contars | | at Curaci | 100 | 1/4/20 | JJ Starling | 23 |
| Scored less than 50 points | 40 | 40-50 | at Virginia (OT) | 2/11/20 | | 3 20-point scorers | | at Syracı | ise | 1/4/20 | John Mooney Prentiss Hubb | 28 22 |
| Allowed less than 40 points | 39 | 82-39 | Binghamton | 11/14/14 | | | | | | | T.J. Gibbs | 22 |
| Allowed less than 50 points | 43 | 59-43 | Jacksonville | 12/27/22 | | A player ejected | | St Franc | is Brooklyn | 12/3/17 | Bonzie Colson | Flagrant 2 elbow |
| | Stat | Md-Att | | Date | Note | A coach ejected | | | | | Mike Brey | Tragrant 2 Cibow |
| Made 40 FGs | 41 | 41-59 | Detroit Mercy | 12/10/19 | | A couch ejected | | Ji. Hund | 15 DIOORIYII | 12/ 5/ 17 | WINC DICY | |
| Made 10 or more 3FGs | | 15-37 | at Syarcuse | 1/14/23 | | | | | | | | |
| Made 15 or more 3FGs Made 15 or more 3FGs in consecutive | | 15-37 | at Syracuse | 1/14/23 | | AN OPPOSING PI | AYER HAD | | | | | |
| games | | 20-39 | Detroit Mercy | 12/10/19 | | | Stat | | Player | Oppone | int | Date |
| - | | 15-39 | UCLA | 12/14/19 | | 25+ points | 29 | | Quinten Post | Boston | | 1/21/23 |
| Made 10 3FGs in a half | .556 | | Miami (FL) First Half | 2/23/20 | | 30+ points | 30 | | Olivier Sarr | at Wake | 2 | 2/29/20 |
| Made 20 3FGs | | 20-39 | Detroit Mercy | 12/10/19 | & | 35+ points | 46 | | Jerome Robinson | Boston | | 2/6/18 |
| Made 30 free throws | | % 36-38 | UIC | 11/6/18 | | 40+ points | 46 | | Jerome Robinson | Boston | | 2/6/18 |
| Had 15 or more assists in 1st half | 15 | | at Syracuse | 2/20/21 | | 45+ points | 46 | | Jerome Robinsoin | Boston | | 2/6/18 |
| Had 15 or more assists in 2nd half | 16 | | Detroit Mercy | 12/10/19 | | 50+ points | 52 | | Marshon Brooks | Provider | | 2/23/11 |
| Had 20 or more assists | 21 | | at Syracuse | 1/14/23 | | 16 rebounds | 16 | | Matthew Cleveland | f Florida | State | 1/17/23 |
| Had 25 or more assists | 26 | | at Syracuse | 1/4/20 | 0 | 20 rebounds | 22 | | DeJuan Blair | Pittsbur | qh | 1/31/09 |
| Had 30 or more assists | 33 | | Detroit Mercy | 12/10/19 | & | 2 players w/ | 11 points, 1- | 4 reb | Yann Faarell | | 5 | |
| Had 15 offensive rebounds | 19 | | High Point | 11/16/21 | | double-double | 14 points, 1 | 1 reb | Chad Venning | SL. DONG | aventure | 11/25/22 |
| Had 20 offensive rebounds | 22 | | Marshall Louisville (2 OT) | 11/15/19 | 8. | a triple-double | 18 pts, 10 re | eb, 13 ast | Marcus Williams | Connect | ticut | 2/21/06 |
| Had 25 offensive rebounds Had 45 total rebounds | 26 54 | | High Point | 1/16/18 11/16/21 | & | 20 pts, 10 reb | 29 pts, 14 re | | Quinten Post | Boston | | 1/21/23 |
| Had 45 total rebounds Had 50 total rebounds | 54 54 | | High Point | 11/16/21 | | 20 pts, 20 reb | 23 pts, 22 re | eb | DeJuan Blair | Pittsbur | | 1/31/09 |
| Doubled opponent rebounds | 54 34/15 | 5 | Bellarmine | 12/23/20 | | 10 assists | 10 | | Markell Johnson | at NC St | | 2/3/18 |
| Allowed zero offensive rebounds | 0 | J | Bellarmine | 12/23/20 | & | 10 blocks | 10 | | Hasheem Thabeet | Connect | ticut | 1/5/08 |
| Committed 5 turnovers or less | 4 | | Florida State | 1/17/23 | u | 10 steals | 11 | | Mark Macon | Temple | | 1/29/89 |
| Committed 25 turnovers | 26 | | at Villanova | 2/8/00 | | | | | | | | |
| Forced 15 turnovers | 17 | | Jacksonville | 12/27/22 | | | | | | | | |
| Forced 20 turnovers | 21 | | Toledo (OT) | 11/21/2019 | | | | | | | | |
| Forced 25 turnovers | 30 | | New Hampshire | 11/16/01 | | | | | | | | |
| \$ - NCAA Tournament # - ACC Tourna | | & – Proai | | | ii) | | | | | | | |
| | | J | | | | 1 | | | | | | |

AN IRISH PLAYER HAD ...

| AN IKISH PLAYEK HA | Stat | Player | Opponent | Date |
|--|-------------------------|--------------------|---|--------------------|
| 20 or more pts in | 20 (1st) | Cormac Ryan | #20 Michigan St | 11/30/22 |
| <u>a half</u> 20 or more pts in 1st half | 20 (150) | Cormac Ryan | #20 Michigan St | 11/30/22 |
| 20 or more pts in 2nd half | 23 | Prentiss Hubb | at Boston College | 2/27/21 |
| 25-29 points | 29 | Nate Laszewski | Boston College | 1/21/23 |
| 30-39 points | 37 | Matt Farrell | at Boston College | 2/17/18 |
| 40-49 points | 40 | Luke Harangody | at Louisville | 2/28/08 |
| 50+ points | 52 | Austin Carr | vs. TCU | 3/13/71 |
| 15-19 rebounds | 17 | Paul Atkinson Jr. | Syracuse | 2/23/22 |
| 20+ rebounds | 20 | John Mooney | Clemson | 3/6/19 |
| a double-double off the bench | 16 pts, 10 reb | Nate Laszewski | at Miami | 1/24/21 |
| consecutive double-doubles | 28 pts, 12 reb | Nate Laszewski | Radford | 11/10/22 |
| | 14 pts, 10 reb | | Youngstown St | 11/13/22 |
| | 18 pts, 10 reb | | Southern Indiana | 11/16/22 |
| guard double-double | 19 pts, 12 reb | Dane Goodwin | Georgia Tech | 1/10/23 |
| 12 consecutive double-doubles | 12 | John Mooney | FDU, MD, BC, Det Mercy, UCLA, Indiana, AA&M, Syracuse, NC State, Lville, at GT, Syracuse | 11/26/19 - 1/22/20 |
| a triple-double | 24 pts, 11 ast, 11 stls | Chris Thomas & | New Hampshire | 11/16/01 |
| 20 pts, 10 reb | 28 pts, 12 reb | Nate Laszewski | Radford | 11/10/22 |
| 25 pts, 15 reb | 28 pts, 16 reb | John Mooney | Marshall | 11/15/19 |
| 20 pts, 20 reb | 25 pts, 20 reb | Troy Murphy | at Seton Hall | 1/8/01 |
| 20 pts, 10 ast | 22 pts, 10 ast | Matt Farrell | vs. Purdue | 12/17/16 |
| 10+ assists | 10 | Prentiss Hubb | Syracuse | 2/23/22 |
| 5-9 blocks | 5 | Juwan Durham | Alabama A&M | 12/29/19 |
| 10+ blocks | 11 | Jordan Cornette | Belmont | 11/17/02 |
| 5-9 steals | 6 | Rex Pflueger | Toledo (OT) | 11/21/19 |
| 10+ steals | 11 | Chris Thomas | New Hampshire | 11/16/01 |
| 10+ offensive rebounds | 11 | Martinas Geben # | Louisville (20T) | 1/13/16 |
| 6 3FGs | See 7 | | | |
| 7 3FGs | 7-9 | Nate Laszewski | Boston College | 1/21/23 |
| 8 3FGs | 8-15 | Colin Falls | vs. Syracuse | 3/8/07 |
| 9 3FGs | 9-13 | Tim Abromaitis | Villanova | 2/28/11 |
| 10 3FGs | 10-12 | Matt Farrell | at Boston College | 2/17/18 |
| 5 consecutive 3FGs without a miss | 6 (went 6-6) | Cormac Ryan | #20 Michigan St | 11/30/22 |
| 9 consecutive 3FGs without a miss | 9-9 | Matt Farrell | at Boston College | 2/17/18 |
| 2 consecutive 20-pt games | 20 | Nate Laszewski | vs Georgia | 12/18/22 |
| 3 consecutive 20-pt | 20 | | Marquette | 12/11/22 |
| games | 27 | Bonzie Colson | Wake Forest | 2/7/17 |
| | 33 | | Florida State | 2/11/17 |
| A conception 20 | 20 | | at Boston College | 2/14/17 |
| 4 consecutive 20-pt games | 32 | Ben Hansbrough (5) | | 2/23/11 |
| | 21 | | Seton Hall | 2/26/11 |
| | 30 | | Villanova | 2/28/11 |
| | | | C | 2/5/11 |
| | 21 23 | | Connecticut Cincinnati | 3/5/11 3/10/11 |

school record; @ Purcell Pavilion record; & only triple-double in school history

NOTRE DAME HIGHS

Notre Dame - Game Highs POINT

| Notre Dame - Game Highs | | | |
|-------------------------|------|---------|----------------------------|
| POINTS | 88 | | Youngstown St. (11/13/202 |
| | 82 | | Bowling Green (11/22/2022 |
| | 82 | | Southern Ind. (11/16/2022) |
| | 81 | | Boston U. (12/07/2022) |
| | 79 | | Radford (11/10/2022) |
| FIELD GOALS MADE | 33 | | Youngstown St. (11/13/202 |
| | 31 | | Bowling Green (11/22/2022 |
| FIELD GOAL ATTEMPTS | 67 | | Florida St. (01/17/2023) |
| | 62 | | Jacksonville (12/27/2022) |
| FIELD GOAL PERCENTAGE | .600 | (33-55) | Youngstown St. (11/13/202 |
| | .554 | (31-56) | Bowling Green (11/22/2022 |
| 3 PT FG MADE | 15 | | at Syracuse (01/14/2023) |
| | 12 | | Boston College (01/21/202 |
| | 12 | | Lipscomb (11/18/2022) |
| 3 PT FG ATTEMPTS | 38 | | at Syracuse (01/14/2023) |
| | 33 | | Syracuse (12/03/2022) |
| 3 PT FG PERCENTAGE | .533 | (8-15) | Youngstown St. (11/13/202 |
| | .529 | (9-17) | Boston U. (12/07/2022) |
| FREE THROWS MADE | 23 | | Southern Ind. (11/16/2022) |
| | 21 | | Radford (11/10/2022) |
| FREE THROW ATTEMPTS | 28 | | Southern Ind. (11/16/2022) |
| | 25 | | Radford (11/10/2022) |
| FREE THROW PERCENTAGE | .933 | (14-15) | Youngstown St. (11/13/202 |
| | .857 | (6-7) | Miami (FL) (12/30/2022) |
| REBOUNDS | 37 | | Syracuse (12/03/2022) |
| | 35 | | Southern Ind. (11/16/2022) |
| ASSISTS | 21 | | at Syracuse (01/14/2023) |
| | 16 | | Bowling Green (11/22/2022 |
| STEALS | 10 | | Boston College (01/21/202 |
| | 8 | | Boston U. (12/07/2022) |
| BLOCKED SHOTS | 6 | | Georgia Tech (01/10/2023) |
| | 6 | | Boston U. (12/07/2022) |
| TURNOVERS | 17 | | Miami (FL) (12/30/2022) |
| | 15 | | vs Georgia (N) (12/18/2022 |
| FOULS | 19 | | at Syracuse (01/14/2023) |
| | | | |
| | 18 | | Florida St. (01/17/2023) |

Opponent - Game Highs

| opponent came ingits | | | |
|-----------------------|-------|---------|-------------------------------|
| POINTS | 84 | | Boston College (01/21/2023) |
| | 84 | | Florida St. (01/17/2023) |
| | 81 | | at North Carolina (01/07/2023 |
| | 81 | | Youngstown St. (11/13/2022) |
| | 79 | | Marquette (12/11/2022) |
| FIELD GOALS MADE | 33 | | Youngstown St. (11/13/2022) |
| | 32 | | Marquette (12/11/2022) |
| FIELD GOAL ATTEMPTS | 67 | | Marquette (12/11/2022) |
| | 66 | | Georgia Tech (01/10/2023) |
| FIELD GOAL PERCENTAGE | .569 | (29-51) | Boston College (01/21/2023) |
| | .547 | (29-53) | Lipscomb (11/18/2022) |
| 3 PT FG MADE | 12 | | Boston U. (12/07/2022) |
| | 11 | | Boston College (01/21/2023) |
| 3 PT FG ATTEMPTS | 29 | | Boston U. (12/07/2022) |
| | 27 | | Georgia Tech (01/10/2023) |
| 3 PT FG PERCENTAGE | .579 | (11-19) | Boston College (01/21/2023) |
| | .462 | (6-13) | Lipscomb (11/18/2022) |
| FREE THROWS MADE | 23 | | Florida St. (01/17/2023) |
| | 19 | | vs Georgia (N) (12/18/2022) |
| FREE THROW ATTEMPTS | 29 | | Florida St. (01/17/2023) |
| | 22 | | vs Georgia (N) (12/18/2022) |
| FREE THROW PERCENTAGE | 1.000 | (6-6) | Michigan St. (11/30/2022) |
| | 1.000 | (1-1) | Lipscomb (11/18/2022) |
| REBOUNDS | 45 | | at North Carolina (01/07/2023 |
| | 42 | | Florida St. (01/17/2023) |
| | 42 | | Georgia Tech (01/10/2023) |
| ASSISTS | 20 | | Boston College (01/21/2023) |
| | 20 | | at Syracuse (01/14/2023) |
| STEALS | 11 | | Miami (FL) (12/30/2022) |
| | 8 | | Boston College (01/21/2023) |
| | 8 | | vs Georgia (N) (12/18/2022) |
| BLOCKED SHOTS | 6 | | Florida St. (01/17/2023) |
| | 6 | | at Syracuse (01/14/2023) |
| | 6 | | at North Carolina (01/07/2023 |
| TURNOVERS | 17 | | Jacksonville (12/27/2022) |
| | 14 | | Georgia Tech (01/10/2023) |
| | 14 | | vs Georgia (N) (12/18/2022) |
| FOULS | 21 | | Southern Ind. (11/16/2022) |
| | 21 | | Radford (11/10/2022) |
| | | | |

NOTRE DAME LOWS Notre Dame - Game Lows POINTS vs St. Bonaventure (N) (11/25/2022) Jacksonville (12/27/2022) Syracuse (12/03/2022) 51 59 61 syracuse (12/03/2022) vs Georgia (N) (12/18/2022) at Boston College (01/03/2023) vs St. Bonaventure (N) (11/25/2022) Boston College (01/21/2023) vs Georgia (N) (12/18/2022) 62 63 19 23 23 FIELD GOALS MADE 23 Marguette (12/11/2022) Syracuse (12/11/2022) Radford (11/10/2022) Boston College (01/21/2023) Boston U. (12/07/2022) 23 48 FIELD GOAL ATTEMPTS 53 53 25 bookin is 110/17/25/2022) 345 (19-55) vs 5t. Bonaventure (M) (11/25/2022) 348 (23-60) syracuse (12/03/2022) 2 vs 5t. Bonaventure (M) (11/25/2022) 3 at North Carolina (01/07/2023) 7 jacksonville (12/27/2022) 7 Bowling Green (11/22/2022) 15 Youngstown St. (11/3/37022) 17 vs 5t. Bonaventure (M) (11/25/2022) 18 (2-17) vs 5t. Bonaventure (M) (11/25/2022) 2 jacksonville (12/27/2022) 4 at Syracuse (12/03/2022) 4 sSyracuse (12/03/2022) 4 Lipscomb (11/18/2022) 4 Lipscomb (11/18/2022) 53 Southern Ind. (11/16/2022) vs St. Bonaventure (N) (11/25/2022 FIELD GOAL PERCENTAGE 3 PT FG MADE **3 PT FG ATTEMPTS 3 PT FG PERCENTAGE** FREE THROWS MADE Lipscomb (11/18/2022) Jacksonville (12/27/2022) at Syracuse (01/14/2023) Syracuse (12/03/2022) 4 FREE THROW ATTEMPTS 4 Lipscomb (11/18/2022) (7-14) at North Carolina (01/07/2023) (5-10) at Boston College (01/03/2023) (2-4) jacksonville (12/27/2022) FREE THROW PERCENTAGE .500 .500 .500 REBOUNDS 24 25 Lipscomb (11/18/2022) Bostoni College (01/21/2022) vs Georgia (N) (12/18/2022) vs St. Bonaventure (N) (11/25 Florida St. (01/17/2023) 25 ASSISTS 6 10 Fiorida St. (01/1/12023) at Boston College (01/03/2023) Marquette (12/11/2022) Miami (FL) (12/30/2022) at Florida St. (12/21/2022) Michigan St. (11/30/2022) 10 STEALS 2 2 2 Florida St. (01/17/2023) Boston College (01/21/2023) at North Carolina (01/07/2023) at Boston College (01/03/2023) BLOCKED SHOTS 1 Radford (11/10/2022) Florida St. (01/17/2023) at Syracuse (01/14/2023) at Boston College (01/03/2023) TURNOVERS 5 5 Bowling Green (11/22/2022) 👝 LIVESTATS

| | JPPONE | N'T' I | LOWS |
|-----------------------|--------|---------|-------------------------------------|
| Opponent - Game Lows | | | |
| POINTS | 43 | | Jacksonville (12/27/2022) |
| | 52 | | Michigan St. (11/30/2022) |
| | 62 | | Syracuse (12/03/2022) |
| | 63 | | vs St. Bonaventure (N) (11/25/2022) |
| | 65 | | Lipscomb (11/18/2022) |
| FIELD GOALS MADE | 17 | | Jacksonville (12/27/2022) |
| | 21 | | Michigan St. (11/30/2022) |
| FIELD GOAL ATTEMPTS | 49 | | Jacksonville (12/27/2022) |
| | 51 | | Boston College (01/21/2023) |
| FIELD GOAL PERCENTAGE | .347 | (17-49) | Jacksonville (12/27/2022) |
| | .389 | (21-54) | Michigan St. (11/30/2022) |
| 3 PT FG MADE | 2 | | at Boston College (01/03/2023) |
| | 3 | | Syracuse (12/03/2022) |
| 3 PT FG ATTEMPTS | 12 | | at Boston College (01/03/2023) |
| | 12 | | Michigan St. (11/30/2022) |
| 3 PT FG PERCENTAGE | .167 | (3-18) | Syracuse (12/03/2022) |
| | .167 | (2-12) | at Boston College (01/03/2023) |
| FREE THROWS MADE | 1 | | Lipscomb (11/18/2022) |
| | 3 | | Syracuse (12/03/2022) |
| FREE THROW ATTEMPTS | 1 | | Lipscomb (11/18/2022) |
| | 4 | | Syracuse (12/03/2022) |
| FREE THROW PERCENTAGE | .579 | (11-19) | at North Carolina (01/07/2023) |
| | .632 | (12-19) | at Boston College (01/03/2023) |
| REBOUNDS | 24 | | Youngstown St. (11/13/2022) |
| | 29 | | at Florida St. (12/21/2022) |
| | 29 | | Michigan St. (11/30/2022) |

| | 29 | at Florida St. (12/21/2022) |
|---------------|----|--------------------------------|
| | 29 | Michigan St. (11/30/2022) |
| | 29 | Radford (11/10/2022) |
| ASSISTS | 6 | Jacksonville (12/27/2022) |
| | 8 | Michigan St. (11/30/2022) |
| | 8 | Bowling Green (11/22/2022) |
| STEALS | 0 | Florida St. (01/17/2023) |
| | 1 | at Syracuse (01/14/2023) |
| | 1 | at Boston College (01/03/2023) |
| BLOCKED SHOTS | 0 | Syracuse (12/03/2022) |
| | 0 | Southern Ind. (11/16/2022) |
| TURNOVERS | 3 | Marquette (12/11/2022) |
| | 4 | Syracuse (12/03/2022) |
| FOULS | 9 | at Florida St. (12/21/2022) |
| | 9 | Syracuse (12/03/2022) |

NOTRE DAME INDIVIDUAL HIGHS

| POINTS | 29 | | Nate Laszewski vs Boston College (01/21/2023) |
|------------------------------------|-------|---------|---|
| | 28 | | Nate Laszewski vs Radford (11/10/2022) |
| | 24 | | Dane Goodwin vs Lipscomb (11/18/2022) |
| | 23 | | Cormac Ryan vs Michigan St. (11/30/2022) |
| | 23 | | JJ Starling vs Bowling Green (11/22/2022) |
| FIELD GOALS MADE | 10 | | JJ Starling vs Bowling Green (11/22/2022) |
| | 9 | | Dane Goodwin vs Lipscomb (11/18/2022) |
| | 9 | | Dane Goodwin vs Youngstown St. (11/13/2022) |
| FIELD GOAL ATTEMPTS | 17 | | Marcus Hammond vs Florida St. (01/17/2023) |
| | 15 | | Nate Laszewski vs Marquette (12/11/2022) |
| FIELD GOAL PERCENTAGE (min 5 made) | .909 | (10-11) | JJ Starling vs Bowling Green (11/22/2022) |
| | .857 | (6-7) | Cormac Ryan vs Boston U. (12/07/2022) |
| 3 PT FG MADE | 7 | | Nate Laszewski vs Boston College (01/21/2023) |
| | 6 | | Cormac Ryan vs Michigan St. (11/30/2022) |
| | 6 | | Dane Goodwin vs Lipscomb (11/18/2022) |
| 3 PT FG ATTEMPTS | 12 | | Marcus Hammond vs Florida St. (01/17/2023) |
| | 9 | | Nate Laszewski vs Boston College (01/21/2023) |
| | 9 | | Dane Goodwin at Syracuse (01/14/2023) |
| | 9 | | Trey Wertz vs Syracuse (12/03/2022) |
| | 9 | | Trey Wertz vs Southern Ind. (11/16/2022) |
| 3 PT FG PERCENTAGE (min 2 made) | 1.000 | (4-4) | Cormac Ryan vs Boston U. (12/07/2022) |
| | .857 | (6-7) | Cormac Ryan vs Michigan St. (11/30/2022) |
| FREE THROWS MADE | 12 | | Nate Laszewski vs Radford (11/10/2022) |
| | 7 | | Cormac Ryan vs Southern Ind. (11/16/2022) |
| FREE THROW ATTEMPTS | 15 | | Nate Laszewski vs Radford (11/10/2022) |
| | 8 | | Cormac Ryan vs Southern Ind. (11/16/2022) |
| FREE THROW PERCENTAGE (min 3 made) | 1.000 | (6-6) | Nate Laszewski vs Boston College (01/21/2023) |
| | 1.000 | (6-6) | JJ Starling vs Boston U. (12/07/2022) |
| | 1.000 | (6-6) | Nate Laszewski vs Bowling Green (11/22/2022) |
| | 1.000 | (6-6) | Cormac Ryan vs Youngstown St. (11/13/2022) |
| | 1.000 | (6-6) | Dane Goodwin vs Radford (11/10/2022) |
| | 1.000 | (4-4) | Trey Wertz vs Florida St. (01/17/2023) |
| | 1.000 | (4-4) | JJ Starling at Florida St. (12/21/2022) |
| | 1.000 | (4-4) | Nate Laszewski vs Lipscomb (11/18/2022) |
| | 1.000 | (3-3) | Nate Laszewski vs Youngstown St. (11/13/2022) |
| REBOUNDS | 13 | | Ven-Allen Lubin vs St. Bonaventure (N) (11/25/2022) |
| | 12 | | Dane Goodwin vs Georgia Tech (01/10/2023) |
| | 12 | | Nate Laszewski vs Radford (11/10/2022) |
| ASSISTS | 7 | | Trey Wertz vs Michigan St. (11/30/2022) |
| | 6 | | Dane Goodwin at Syracuse (01/14/2023) |
| | 6 | | Trey Wertz vs St. Bonaventure (N) (11/25/2022) |
| | 6 | | Trey Wertz vs Bowling Green (11/22/2022) |
| STEALS | 4 | | Dane Goodwin vs Boston College (01/21/2023) |
| | 4 | | Cormac Ryan vs Boston U. (12/07/2022) |

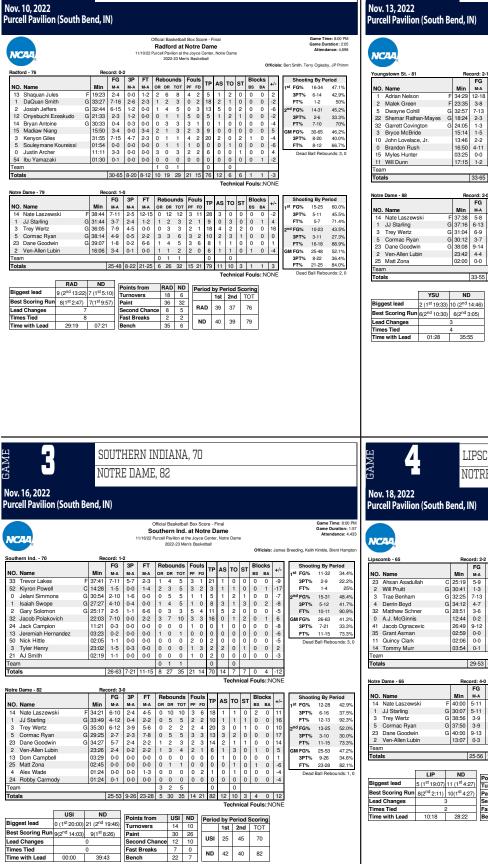
OPPONENT INDIVIDUAL HIGHS

| Opponent - Individual Game Highs | | | |
|------------------------------------|-------|-------|--|
| POINTS | 29 | | Quinten Post vs Boston College (01/21/2023) |
| | 27 | | Adrian Nelson vs Youngstown St. (11/13/2022) |
| | 25 | | Kam Jones vs Marquette (12/11/2022) |
| | 22 | | Jesse Edwards vs Syracuse (12/03/2022) |
| | 21 | | Armando Bacot at North Carolina (01/07/2023) |
| | 21 | | Nijel Pack vs Miami (FL) (12/30/2022) |
| | 21 | | Trevor Lakes vs Southern Ind. (11/16/2022) |
| FIELD GOALS MADE | 12 | | Adrian Nelson vs Youngstown St. (11/13/2022) |
| | 10 | | Quinten Post vs Boston College (01/21/2023) |
| | 10 | | Kam Jones vs Marquette (12/11/2022) |
| | 10 | | Jesse Edwards vs Syracuse (12/03/2022) |
| FIELD GOAL ATTEMPTS | 20 | | Kam Jones vs Marquette (12/11/2022) |
| | 18 | | Joseph Girard III vs Syracuse (12/03/2022) |
| | 18 | | Adrian Nelson vs Youngstown St. (11/13/2022) |
| FIELD GOAL PERCENTAGE (min 5 made) | 1.000 | (9-9) | Braelen Bridges vs Georgia (N) (12/18/2022) |
| | 1.000 | (6-6) | Matthew-Alexander Moncrieffe vs Georgia (N) (12/18/2022) |
| 3 PT FG MADE | 5 | | Chris Bell at Syracuse (01/14/2023) |
| | 5 | | Nijel Pack vs Miami (FL) (12/30/2022) |
| | 5 | | Ethan Brittain-Watts vs Boston U. (12/07/2022) |
| | 5 | | Trevor Lakes vs Southern Ind. (11/16/2022) |
| 3 PT FG ATTEMPTS | 12 | | Kam Jones vs Marquette (12/11/2022) |
| | 10 | | Ethan Brittain-Watts vs Boston U. (12/07/2022) |
| | 10 | | Joseph Girard III vs Syracuse (12/03/2022) |
| 3 PT FG PERCENTAGE (min 2 made) | 1.000 | (2-2) | Anthony Morales vs Boston U. (12/07/2022) |
| | .800 | (4-5) | Quinten Post vs Boston College (01/21/2023) |
| FREE THROWS MADE | 8 | | Jalen Warley vs Florida St. (01/17/2023) |
| | 8 | | Judah Mintz at Syracuse (01/14/2023) |
| FREE THROW ATTEMPTS | 10 | | Jalen Warley vs Florida St. (01/17/2023) |
| | 10 | | Judah Mintz at Syracuse (01/14/2023) |
| FREE THROW PERCENTAGE (min 3 made) | 1.000 | (7-7) | Isaiah Wong vs Miami (FL) (12/30/2022) |
| | 1.000 | (6-6) | Olivier-Maxence Prosper vs Marquette (12/11/2022) |
| | 1.000 | (6-6) | Gary Solomon vs Southern Ind. (11/16/2022) |
| | 1.000 | (5-5) | Quinten Post vs Boston College (01/21/2023) |
| | 1.000 | (5-5) | Caleb Mills vs Florida St. (01/17/2023) |
| | 1.000 | (5-5) | Jabri Abdur-Rahim vs Georgia (N) (12/18/2022) |
| | 1.000 | (4-4) | Makai Ashton-Langford vs Boston College (01/21/2023) |
| | 1.000 | (4-4) | Darin Green Jr. vs Florida St. (01/17/2023) |
| | 1.000 | (4-4) | Gyasi Powell vs Jacksonville (12/27/2022) |
| | 1.000 | (4-4) | Caleb Mills at Florida St. (12/21/2022) |
| | 1.000 | (4-4) | Justin Hill vs Georgia (N) (12/18/2022) |
| | 1.000 | (4-4) | A.J. Hoggard vs Michigan St. (11/30/2022) |
| | 1.000 | (4-4) | Kyrell Luc vs St. Bonaventure (N) (11/25/2022) |
| | 1.000 | (4-4) | Samari Curtis vs Bowling Green (11/22/2022) |
| | 1.000 | (3-3) | Caleb Love at North Carolina (01/07/2023) |
| | 1.000 | (3-3) | Rashaun Agee vs Bowling Green (11/22/2022) |
| REBOUNDS | 18 | | Oso Ighodaro vs Marquette (12/11/2022) |
| | 16 | | Matthew Cleveland vs Florida St. (01/17/2023) |
| | 16 | | Jesse Edwards vs Syracuse (12/03/2022) |
| ASSISTS | 9 | | Judah Mintz at Syracuse (01/14/2023) |
| | 8 | | DeMarr Langford Jr. at Boston College (01/03/2023) |

| Notre Dame - Individual Game H | lighs | |
|--------------------------------|-------|--|
| BLOCKED SHOTS | 3 | Ven-Allen Lubin vs Boston U. (12/07/2022) |
| | 2 | Cormac Ryan at Syracuse (01/14/2023) |
| | 2 | Cormac Ryan vs Georgia Tech (01/10/2023) |
| | 2 | Ven-Allen Lubin vs Miami (FL) (12/30/2022) |
| | 2 | Nate Laszewski at Florida St. (12/21/2022) |
| | 2 | Ven-Allen Lubin vs Georgia (N) (12/18/2022) |
| | 2 | JJ Starling vs Marquette (12/11/2022) |
| | 2 | Dane Goodwin vs Boston U. (12/07/2022) |
| | 2 | JJ Starling vs Michigan St. (11/30/2022) |
| | 2 | Dane Goodwin vs Bowling Green (11/22/2022) |
| | 2 | Nate Laszewski vs Lipscomb (11/18/2022) |
| | 2 | Nate Laszewski vs Southern Ind. (11/16/2022) |
| | 2 | Ven-Allen Lubin vs Youngstown St. (11/13/2022) |
| TURNOVERS | 5 | Trey Wertz vs Miami (FL) (12/30/2022) |
| | 4 | JJ Starling vs Georgia Tech (01/10/2023) |
| | 4 | Dane Goodwin vs Miami (FL) (12/30/2022) |
| | 4 | JJ Starling vs Georgia (N) (12/18/2022) |
| | 4 | Trey Wertz vs Syracuse (12/03/2022) |
| FOULS | 5 | Dom Campbell at North Carolina (01/07/2023) |
| | 5 | Dane Goodwin vs Georgia (N) (12/18/2022) |

| Opponent - Individual Game H | lighs | |
|------------------------------|-------|--|
| STEALS | 3 | DeMarr Langford Jr. vs Boston College (01/21/2023) |
| | 3 | Miles Kelly vs Georgia Tech (01/10/2023) |
| | 3 | RJ Davis at North Carolina (01/07/2023) |
| | 3 | Nijel Pack vs Miami (FL) (12/30/2022) |
| | 3 | Kevion Nolan vs Jacksonville (12/27/2022) |
| | 3 | Terry Roberts vs Georgia (N) (12/18/2022) |
| | 3 | Judah Mintz vs Syracuse (12/03/2022) |
| | 3 | Isaiah Swope vs Southern Ind. (11/16/2022) |
| BLOCKED SHOTS | 4 | Jesse Edwards at Syracuse (01/14/2023) |
| | 4 | Ja'von Franklin vs Georgia Tech (01/10/2023) |
| TURNOVERS | 5 | Samari Curtis vs Bowling Green (11/22/2022) |
| | 4 | Quinten Post vs Boston College (01/21/2023) |
| | 4 | Deivon Smith vs Georgia Tech (01/10/2023) |
| | 4 | Miles Kelly vs Georgia Tech (01/10/2023) |
| | 4 | Braelen Bridges vs Georgia (N) (12/18/2022) |
| | 4 | Nevin Zink vs Boston U. (12/07/2022) |
| FOULS | 5 | Jaeden Zackery vs Boston College (01/21/2023) |
| | 5 | Barry Evans vs St. Bonaventure (N) (11/25/2022) |
| | 5 | Gary Solomon vs Southern Ind. (11/16/2022) |
| | 5 | Onyebuchi Ezeakudo vs Radford (11/10/2022) |

29



ND 42 40

GAME

GAME

Times Tied

Time with Lead 00:00 39:43

RADFORD, 76

(RV) NOTRE DAME, 79

2 YOUNGSTOWN ST, 81 (RV) NOTRE DAME, 88

Nov. 13, 2022 Purcell Pavilion (South Bend, IN)

GAME

| Game Time: 8:00 PM Game Duration: 2:05 Attendance: 4,698 Officials: Bert Smith, Terry Oglesby, JP Primm | Official Basketball Box Score - Final Game Time: 4:00 PM, Youngstown St. et Notre Dame 11/1322 Pueel Brokina the Juyce octreh, Notre Dame 11/1322 Pueel Brokina the Juyce octreh, Notre Dame 2022 23 Mer's Basketball Officials: Ted Valentine, Lee Cassel, Lamar Simpson |
|--|---|
| Socks +/- Shooting By Period 1 ¹¹ FO% 16.34 47.1% 0 2 1 FO% 16.42 0 0 6 1 FT% 1.42 20% 0 0 6 1 FT% 1.24 20% 0 0 6 1 1.45 50% 1.63 4.71.9% 0 0 6 1 1.45 50% 1.64 1.45 50% 0 0 5 GM 60% 1.46 4.62% 1.45 50% 0 0 6 1.7% 8.20 40.0% 1.42 1.45 1.42 1.42 1.43 1.42 1.43 1.42 1.43 1.42 1.43 1.43 1.43 1.43 1.43 1.43 1.43 1.43 1.43 1.43 1.43 1.43 1.43 1.43 1.43 1.43 1.43 1.43 1.43 1.44 1.44 | Voungstown SL - 81 Record: 2-1 No. Name Ni F Ma Ma Ma Ma No. Normania TP F Rebounds Fouls TP AS TO ST BioCks H 1 Adrian Nalson F S429 12 41 13 7 10 2 7 1 0 0 0 1 1 8 8.0 7 7 10 2 1 1 8.0 7 10 0 0 0 1 1 8 4 2 1 7 1 0 |
| Shooting By Period is n.4 1 F0% 1 1.525 0 1.4 1 1.4 1 1.4 1 1.655 0 0.0 0 0.0 0 0.0 0 0.4 Moreos 2.4.8 9PT% 2.1.7.2% 9PT% 2.2.1% 9PT% 2.2.1% 9PT% 2.2.1% 9PT% 2.2.3.4.4% FT% 1.6.18 8.0.5% 2.4.8 9PT% 2.2.3.6.4% FT% 2.1.5 0.04 Moreos 0.04 Moreos 0.13 3 0.68 Ball Rebounds: 2.0 | Note Dame - 88 Record: 20 NO. Name Nin Max Max No. Note Dame - 81 FG 3P FT Rebounds FU ST Biocks ++ 14 Nate Laszewski F 37:38 5-8 1-1 3-3 1 9 10 2 6 14 0 1 2 0 1 2 0 1 0 5 5 37:16 6:13 34 2 1 3 2 2 0 0 1 5 5 6 37:16 6:13 34 2 1 3 2 1 1 2 0 0 0 1 6 7 7 5 6 33:3 0 0 1 2 2 0 |
| | Best Scoring Run (62 ^{ord} 10.30) (62 ^{ord} 30.50) (62 ^{ord} 30.50) Paint 48 44 Lead Changes 3 5 Fast Breaks 6 4 VSU 36 45 81 Times Tied 4 4 Fast Breaks 6 4 ND 43 45 88 |
| | LIPSCOME, 65 NOTRE DAME, 66 |
| | Nov. 18, 2022 Purcell Pavilion (South Bend, IN) |
| Game Time: 8:00 PM Game Duration: 1:57 Attendance: 4,433 Officials: James Breeding, Keih Kimble, Brent Hampton | Official Basketball Box Score - Final Game Time: 7:00 PM Lipscomb al Notro Dame Game Dame: 7:00 PM 11/1822 Varied Filescherk, Netre Dame Attendame: 5:552 2022-23 Morts Basketbal Officials: Roopes Avers, BI Covington Jr, Mat Potter |
| Blocks +/ Shooting By Period B8 BA -/ -/ -/ 0 0 -0 -/ -/ 0 0 1 -17 -/ -/ 0 0 1 -17 -/ -/ -/ 0 0 -0 - -/ -/ -/ -/ 0 0 0 -6 -/ -/ -/ -/ 0 0 -6 -/ -/ -/ -/ -/ 0 0 -6 -/ -/ -/ -/ -/ 0 0 -6 -/ -/ -/ -/ -/ 0 0 -5 -/ -/ -/ -/ -/ 0 0 -3 -/ -/ -/ -/ -/ 0 0 -3 -/ -/ -/ -/ -/ < | Lipscomb - 65 Record 2-2 Shooting B / Fill Shoo |
| BioCks +/- 85 0.0 0 0.1 0 0.1 0 0.1 0 0.1 0 0.1 0 0.1 0 0.1 0 0.1 0 0.1 0 0.1 0 0.1 0 0.1 0 0.1 0 0.1 0 0.1 10 5 GM Fork 1.25 OB 0.1 10 4 0 0.4 0 0.4 0 0.4 0 0.4 0 0.4 0 0.4 0 0.4 0 0.4 0 0.4 0 0.4 0 0.4 0 0.4 0 0.4 0 <th>Note Record: 4.0 No. Name Min M.A 3.P TI Rebounds Fouls TP AS TO ST Blocks 4 14 Nate Assex F 40.0 0.0 0.0 1 0.0 0.1 0.0 0.1 0.0 0.1 0.0 0.1 0.0 0.1 0.0 0.1 0.0 0.1 0.0</th> | Note Record: 4.0 No. Name Min M.A 3.P TI Rebounds Fouls TP AS TO ST Blocks 4 14 Nate Assex F 40.0 0.0 0.0 1 0.0 0.1 0.0 0.1 0.0 0.1 0.0 0.1 0.0 0.1 0.0 0.1 0.0 0.1 0.0 |
| TOT 70 82 | |

30

2022-23 NOTRE DAME MEN'S BASKETBALL

| ov. 22, 2022 ιrcell Pavilion (Soι | uth Bend IN) | | S Arena (Elmont, NY) | | | |
|--|--|--|---|--|--|--|
| | Official Basketball Box Score - Final Bowling Green at Notre Dame 11/2222 Purcel Pavino the Joyce Centre, Nore Dame | Game Time: 6:30 PM Game Duration: 2:07 Attendance: 4,863 | | Official Basketball Box Score - Final Notre Dame at St. Bonaventure 11/2522 UBS Arena, Emont | Game Time: 4:00 Game Duration: 1 Attendance: 5,1 | |
| Bowling Green - 66 | 2022-23 Men's Basketball Offic Record: 2-3 | cials: Ron Groover, Clarence Armstrong, Isaac Barnett | tre Dame - 51 | 2022-23 Men's Basketball | : Lamar Simpson , Ron Tyburski, Greg Eva | |
| NO. Name 14 Sam Towns | Min M-A M-A M-A OR DR TOT PF FD TO ST BS F 19:08 4-6 1-2 0-0 1 3 4 1 0 9 0 0 0 0 | 0 -12 3PT% 4-10 40.0% | 0. Name 4 Nate Laszewski F | FG 3P FT Rebounds Fouls PF As TO ST Blocks F 36:39 3-7 0-3 5-6 2 6 8 3 4 11 0 3 0 0 0 0 | +/- -11 Shooting By Period 1 st FG% 9-29 31.0% 3PT% 2-8 25.0% | |
| 2 Leon Ayers III 3 Kaden Metheny 13 Chandler Turner | G 32:28 6-14 0-2 1-2 1 2 3 2 1 13 2 0 0 0 G 29:21 2-6 2-4 0-0 0 1 1 2 0 6 3 1 2 0 0 0 G 29:21 2-6 2-4 0-0 0 1 1 2 0 6 3 1 2 0 G 29:57 3-6 1-3 0-0 0 4 4 2 1 7 2 1 0 0 | 1 -8 2 nd FG% 10-30 33.3% 0 -6 3PT% 2-11 18.2% | 3 Trey Wertz G | 3 33:16 3 -13 0 3 1 -3 0 1 1 2 2 7 0 1 1 1 0 3 35:49 1-9 0-4 3-4 0 2 2 2 3 5 6 1 1 0 0 3 35:49 1-9 0-4 3-4 0 2 2 2 3 5 6 1 1 0 0 3 34:26 4-8 1-3 0-0 1 3 4 3 2 9 0 3 0 0 1 | -11 FT% 0-1 0% -6 2 nd FG% 10-26 38.5% -15 3PT% 0-9 0.0% | |
| 15 Samari Curtis 5 Rashaun Agee 1 Brenton Mills | G 35:25 4.9 2.4 4.4 0 3 3 1 1 3 14 1 5 1 0 20:52 5-12 0.2 3.3 1 8 9 1 2 13 0 0 0 3 3 09:43 0.2 0.1 0.0 0 2 2 3 0 0 0 1 0 0 0 | 1 -4 GM FG% 26-60 43.3% | 3 Dane Goodwin G 2 Ven-Allen Lubin | 3 34:15 3-12 1-4 2-2 1 1 2 0 2 9 0 0 1 0 1 24:27 5-6 0-0 0-0 3 10 13 2 1 10 0 1 2 1 0 | -15 FT% 11-14 78.6% -1 GM FG% 19-55 34.5% | |
| 12 Isaac Elsasser 4 Willie Lightfoot 10 Anthony McComb II | 10:20 0-1 0-1 0-0 0 1 1 0 <th< td=""><td>0 -13 F1% 8-9 88.9% 0 -6 Dead Ball Rebounds: 1, 0 Te: 0 -1</td><td>5 Matt Zona 4 Alex Wade am</td><td>00:41 0-0 0-0 0-0 <th< td=""><td>-1 3PT% 2-17 11.8% 0 FT% 11-15 73.3% Dead Ball Rebounds: 2,</td></th<></td></th<> | 0 -13 F1% 8-9 88.9% 0 -6 Dead Ball Rebounds: 1, 0 Te: 0 -1 | 5 Matt Zona 4 Alex Wade am | 00:41 0-0 0-0 0-0 0 <th< td=""><td>-1 3PT% 2-17 11.8% 0 FT% 11-15 73.3% Dead Ball Rebounds: 2,</td></th<> | -1 3PT% 2-17 11.8% 0 FT% 11-15 73.3% Dead Ball Rebounds: 2, | |
| 33 Jackson Watson Team Totals | 01:12 1-1 0-0 0-0 0 0 0 0 0 2 0 0 0 0 0 0 0 0 0 0 | 0 -1 To | bals Bonaventure - 63 | 19-55 2-17 11-15 9 23 32 12 14 51 6 9 5 2 2 2 Technical Fouls::NO Record: 4-2 | | |
| lotre Dame - 82 | Technical Fo Record: 5-0 | uls::NONE | O. Name | FG 3P FT Rebounds Fouls TP AS TO ST Blocks Min M-A M-A OR DR TO PF FD TP AS TO ST Blocks | +/- Shooting By Period 1 st FG% 12-26 46.2% | |
| NO. Name 14 Nate Laszewski | Min MA MA MA OR DR TO PF FD TP AS TO ST B F 38:01 6-10 4-6 6-6 0 3 3 0 4 22 3 1 0 0 | s BA +/- 1 st FG% 14-30 46.7% 2 0 0 17 3PT% 5-14 35.7% 32 | 2 Yann Farell F 2 Chad Venning F | F 16:53 3-5 0-1 0-0 1 0 1 5 0 6 0 2 1 0 0 F 30:56 3-9 2-7 3-4 4 10 14 3 4 11 2 1 0 0 0 F 36:50 7-12 0-0 0-0 4 7 11 3 1 14 2 0 1 2 0 | 11 3PT% 5-10 50.0% 11 FT% 2-2 100% 13 2 nd FG% 10-28 35.7% | |
| 1 JJ Starling 3 Trey Wertz 5 Cormac Ryan | G 32:44 10:11 1:1 2:4 0 6 6 2 2 3 1 2 3 1 G 36:00 2:8 1:5 0:0 0 3 3 2 2 5 6 1 2 0 G 38:42 3:9 0:4 2:2 0 6 6 2 1 8 1 0 0 1 | 0 1 21 2nd FG% 17-26 65.4% 5 0 16 3PT% 2.6 33.3% 4 | 5 Daryl Banks III G 4 Moses Flowers | 3 40:00 2-8 2-5 2-2 0 3 3 2 3 8 3 3 0 0 0 | 12 3PT% 5-14 35.7% 12 FT% 7-8 87.5% 1 GM FG% 22-54 40.7% | |
| 23 Dane Goodwin 2 Ven-Allen Lubin 13 Dom Campbell | G 37.36 4-9 1.3 2-2 0 6 6 6 2 2 11 1 0 2 2 6 16:10 6-9 0.1 0.0 1 3 4 0 1 12 2 0 0 0 00:47 0.0 0.0 1-2 0 0 0 0 1 1 0 0 0 0 | 2 0 11 FT% 4-6 66.7% 11 0 1 -5 GM FG% 31-56 55.4% 35 | 1 Anouar Mellouk 5 Anquan Hill am | 23:07 2-6 1-4 0-0 0 0 0 0 5 2 1 1 0 1 03:10 0-0 0-0 0 0 0 0 1 0 | -1 3PT% 10-24 41.7% 1 FT% 9-10 90.0% Dead Ball Rebounds: 1, | |
| Feam Fotals | 2 1 3 0 1 1 31-56 7-20 13-16 3 28 31 8 13 82 16 5 7 4 | FT% 13-16 81.3% | tals | 22-54 10-24 9-10 9 29 38 14 12 63 15 11 3 2 2 Technical Fouls::NO | 12 | |
| | Technical Fo G ND Points from BG ND 19:42) 18 (2 nd 0:25) Turnovers 4 13 1st 2nd TC | ing | UND ggest lead 0 (1 st 20:00) est Scoring Run 4(1 st 6:31) | Turnovers 0 0 Ist Zha 101 | | |
| Best Scoring Run 7(2 nd Lead Changes | 10:55) 17(2 nd 0:25) Paint 34 44 BG 40 26 60 11 Second Chance 9 5 BG 40 26 60 | 6 Lea | ad Changes 0 mes Tied 0 | Second Chance 9 UND 20 31 51 D Fast Breaks 0 6 SBU 31 23 63 | | |
| Times Tied Time with Lead 03: | 6 Fast Breaks 9 11 :40 33:29 Bench 17 13 | ~ | ne with Lead 00:00 ne Notes:MVP: Chad Venning (St. Bonav | 39:23 Bench 10 8 | | |
| 7 | #20/20 MICHIGAN ST, 52 | | 0 | SYRACUSE. 62 | | |
| | #20/20 MICHIGAN ST, 52 NOTRE DAME, 70 | BAME | 8 | SYRACUSE, 62 NOTRE DAME, 61 | | |
| ov. 30, 2022 | NOTRE DAME, 70 | Dec | c. 3, 2022 rccell Pavilion (South B | NOTRE DAME, 61 | | |
| ov. 30, 2022 rcell Pavilion (Sou | NOTRE DAME, 70 Ith Bend, IN) Citicial Basketball Box Score - Final Michigan St. at Notro Dame 110022 Protel Pavion at the Joyce Center, New Came | Game Time: 9:15 PM Game Duration: 1:46 Attendance: 7:85 | c. 3, 2022 rcell Pavilion (South B | NOTRE DAME, 61 Send, IN) Concil Basketball Box Score - Final Syracuse at Notro Dame 1200/22 Prior Havin at the Joyce Center, Note Dame | Game Time: 12:00 P Game Duration : 13 Attondance: 30 | |
| ov. 30, 2022 rcell Pavilion (Sou | NOTRE DAME, 70 hth Bend, IN) Official Basketball Box Score - Final Michigan St. at Notre Dame 110022 Purcel Pavilon at the Joyce Cetter, Note Dame 2022 23 Meris Basketball Record: 5-3 | Game Time: 915 PM Game Duration: 1.46 Attendance: 7.054 Officials: Ted Valentine, Lee Casel, Tony Henderson | c. 3, 2022 | NOTRE DAME, 61 Send, IN) Official Basketball Box Score - Final Syracuse at Notre Dame 12/03/22 Puncel Pavilon at the Joyce Center, Note Dame 2022/23 Merrs Basketball | Game Duration: 1:5 Attendance: 5,70 fficials: Roger Ayers, Pat Driscoll, AJ Des | |
| ov. 30, 2022 rcell Pavilion (Sou chigan St 52 O. Name O. Joey Hauser | NOTRE DAME, 70 Official Basketball Box Score - Final Michigan St. at Notro Dame 13022 Part Phylor at the Score - Final 2022 23 Merits Basketball Record: 5-3 Record: 5-3 Final Rebounds Min Record: 5-3 Final Rebounds Foils T P A To ST Final Score 5-3 0 0 7 7 1 1 0 1 | Game Time: 9:15 PM Game Duration: 1:46 Attendance: 7:85 Der Pur Officials: Ted Valentine, Lee Cassel, Torry Henderson Syna Blocks es as 4/- 0 0 - 20 Shooting By Period 14 ¹⁴ FG% 10:27 - 37.0% 3PT% 2-7.28.6% No | c. 3, 2022 ccell Pavilion (South B cupe - 62 . Name | NOTRE DAME, 61 Send, IN) Control Basketball Box Score - Final Syracuse at Notro Dame 120022 Prior Branch Control Terr 2022-23 Merris Basketball Record: 4-4 (1-0) Record: 4-4 (1-0) Min HA MA HA OR DA TOT FF F0 TP AS TO ST Biockas Noted 1-2 0, 100,0 0,0 0,0 0,0 0,0 0,0 0,0 0,0 0, | Game Duration: 1:5 | |
| Av. 30, 2022 rccell Pavilion (Sour cata) thigan St 52 D. Name 0 Joey Hauser 2 Mady Sissoko Hiere Brooks | NOTRE DAME, 70 Ith Bend, IN) Glicial Basketball Box Score - Final Michigan SL at Notre Dame 11/2022 rule Havian at the Joyce Certer. Note Dame 2022 31 Werts Basketball Record: 5-3 Min K-4 Med. Med. Or. DH. Tork Foils The Start Med. Tork F 53546 513 10 0 7 7 12 1 1 1 C 2220 2-5 0 0 2 8 2 1 4 1 1 0 1 | Game Time: 9:15 PM Game Duration: 1.46 Attendance: 7.864 Dec Pur Officials: Ted Valentine, Lee Cassel, Tony Henderson Syrac Blocks Shooting By Period Syrac Blocks 27 92.6% NO. 0 1-61 27" PK 2-2 20.6% NO. 0 1 12 2" PF% 2-2 13.1 | c. 3, 2022 cell Pavilion (South B cuse - 62 . Name Chris Beil F Benny Williams F Jesse Edwards C | NOTRE DAME, 61 Send, IN) Official Basketball Box Score - Final Syracuse at Notro Dame 2022 20 Morts Basketball 2022 20 Morts Basketball 2020 20 Morts B | Game Duration: 15 Attendance: 5.70 fficials: Roger Ayers, Pat Driscol, AJ Des •/- 6 1 14F FG% 15.30 50.0% 3PT% 3.10 30.0% prM FG% 13.28 46.4% | |
| ov. 30, 2022 rccell Pavilion (Sou cell Pavilion (Sou cell Pavilion (Sou chigan St 52 0. Name 2. Mady Sissoko 1. Pierre Brooks 2. Tyson Walker 1. A.J. Hoggard 0. Jaxon Kohler | NOTRE DAME, 70 atth Bend, IN) Official Basketball Box Score - Final Michigan SS. et Nord Demo Discrete Types of the Joys Center. Nore Demo Score + Final Min Min Min Min Final State Hourde Box Boyes Center. Nore Demo Correct + S* Final State Hourde State Boyes Center. Nore Demo C 2220 2-5 0.0 C 24240 2-5 0.0 C 24240 1-3 24 C 24340 1-4 3.4 C 24341 1-4 2.4 C 24341 1-4 2.4 C 23230 2-5 0.4 C 23243 1.4 C 23243 | Shooting By Period Biooks Shooting By Period Priod Syrat Blocks +/- Shooting By Period Syrat Biocks +/- Strong By Period Syrat 0 0 -20 PT% 2-2 100% 0 1 +12 SPT% 2-2 100% 13 2 1 +6 SPT% 2-5 40.0% 3 0 1 +21 SPT% 2-5 40.0% 3 0 1 +12 SPT% 2-5 40.0% 3 0 1 50 Int 2-7 8.6% 3 3 | c. 3, 2022 ccell Pavilion (South B cuse - 62 Name Chris Bell F Beny Williams F Jesse Edwards C Judah Mintz G Joseph Girard III G Jusein Taylor | NOTRE DAME, 61 Send, IN) Official Basketball Box Score - Final Syracuse at Notro Dame 2022 20 Morts Basketball 2022 20 Morts Basketball 2020 20 Morts B | Gene Duration: 15 Attendance: 570 #1 FGvis 15-30 5001mg By Period 4 ¹ FGvis 15-30 977% 3-10 977% 3-10 977% 3-10 977% 3-22 977% 3-22 977% 0-80 977% 0-80 977% 0-80 977% 0-80 977% 2-8-58 978 2-8-58 | |
| Av. 30, 2022 rcell Pavilion (Sour cell Pavilion (Sour cell Pavilion (Sour cell Pavilion (Sour cell Piero Jacob Hauser Jacob Hauser 2 Mady Sisoko Piero Brooks 2 Tyson Walter 1 A.J. Hoggard Jacob Whitens 5 Tre Holloman 5 Carson Cooper | NOTRE DAME, 70 th Bend, IN) Official Baskeball Box Score - Final Michigan SL: at Nord Para Diagram of the Mark Score - Final Michigan SL: at Nord Para Diagram of the Mark Score - Final Michigan SL: at Nord Para Diagram of the Mark Score - Final Michigan SL: at Nord Para Diagram of the Mark Score - Final Michigan SL: at Nord Para Diagram of the Mark Score - Final Michigan SL: at Nord Para Ter State Score - Final Michigan SL: at Nord Para Ter State Score - Final Michigan SL: at Nord Para Score - Final Michigan SL: at Nord Para Score - Final Michigan SL: at Nord Para Fouls Ter State Score - Final Michigan SL: at Nord Para Score - Final Michigan SL: at Nord Para Score - Final Michigan SL: at Nord Para Score - Final Michigan SL: at No | Game Time: 815 PU Game Duration: 1.66 Attendance: 2.054 Deck Pur Officials: Ted Valentine, Lee Cassel, Tony Henderson 0 100 0 100 0 977 0 97 0 97 | c. 3, 2022 cell Pavilion (South B cuse - 62 . Name Chris Bell F Jesse Edwards C Juseh Girard III G Juseh Girard III G Justin Taylor John Bol Ajak Symir Torrence m | MOTRE DAME, 61 Send, IN) Official Baskeball Box Score - Fical Syracuse of Notro Dame 2022-23 Morts Baskeball 2022-23 Morts Baskeball 2020-2020 Mo | Game Duration: 1:3 Mitedame: 5.70 Mitedame: 5.70 <th cols<="" td=""></th> | |
| An | MOTRE DAME, 70 th Bend, IN) Official Baskeball Box Score - Final Michigan SL: at Nord Demo Diagram of the Mark Score - Final Michigan SL: at Nord Demo Diagram of the Mark Score - Final Michigan SL: at Nord Demo Diagram of the Mark Score - Final Michigan SL: at Nord Demo Diagram of the Mark Score - Final Michigan SL: at Nord Demo Ter State Score - Final Michigan SL: at Nord Demo Nord Score - Final Michigan SL: at Nord Demo Ter State Score - Final Michigan SL: at Nord Demo Score - Final Michigan SL: at Nord Demo Score - Final Michigan< | Sime Time: 9:15 Ph Game Time: 9:15 Ph Game Duration: 1:46 Attendance: 7:554 Der Officialis: Ted Valentine, Lee Cassel, Tony Henderson Syrat Syrat Blocks 0 0 0 c6 0 0 1 1:2 0 1 1:2 1 1:16 0 0 5 c5 0 0 0 c6 0 0 0 c8 0 0 0 0 c8 0 0 0 c8 0 0 0 c8 0 0 0 0 c8 0 0 0 0 c8 0 0 0 0 0 0 0 0 0 0 0 0 0 0 0 0 0 0 0 | c. 3, 2022 cell Pavilion (South B cuse - 62 . Name Chris Bell F Jesse Edwards C Juseh Girard III G Juseh Girard III G Justin Taylor John Bol Ajak Symir Torrence m | MOTRE DAME, 61 Send, IN) Official Basketball Box Score - Final Syncures at Notro Dame Colspan="2">Surgeneense Notro Dame Colspan="2">Colspan="2">Surgeneense Notro Dame Colspan="2">Colspan="2" Colspan="2" | Game Duration: 1: 3 Attendance: 5.70 Hitclaka: Roger Ayers, Pat Driscol, AJ Des Miclaka: Roger Ayers, Pat Driscol, AJ Des Miclaka: Roger Ayers, Pat Driscol, AJ Des March Ayers, Pat Driscol, AJ Des | |
| ov. 30, 2022 rcell Pavilion (Sou cell Pavilion (Sou cell pavilion (Sou cell pavilion (Sou cell pavilion (Sou pavilion (Sou Jaxon Kohler Ja Jason Whitens Jason Whitens Jas | NOTRE DAME, 70 Ith Bend, IN) Citical Basketail Box Score - Final Michigan SS. et Nord Score - Strat Michigan SS. et Nord Score - Strat Michigan SC. et Nord Score - Strat Citical Basketail Box Score - Strat Min Fai Ange Nord Score - Strat Record: ST Strate Type Strate Score ST Score Strate | Game Time: 815 Pti Game Duration: 1.65 Attendance: 2.05 Der Pur Game Time: 815 Pti Game Duration: 1.65 Main Science Main Science Officialis: Ted Valentine, Lee Cassel, Tony Henderson Syration Syration Syration Blocks 44 FT% 22 100% SPT% 22 200% Since 0 0 6 11 SPT% 22 20 Since Since 0 1 21 216 SPT% 22 20 Since Since 0 1 5 SPT% 22 20 Since Since Since 0 0 2 164 Since 21.45 Since Since 0 0 6 10.0 % Dead Ball Rebounds: 3.0 Total Total 0 16 Since Since Since Notice Notice 0 16 Since Since Since Notice Notice | c. 3, 2022 cell Pavilion (South B 2000 cuse - 62 Chris Bell F Benry Williams F Jesse Edwards C Judah Mintz G Joseph Girard III G Judah Ajak Symir Torrence m als Deame - 61 . Name | MOTRE DAME, 61 Send, IN) Deficie Baskeball Box Score - Final Syracuse at Notro Dame Data Structure Structure Structure Data Structure Structure Structure 2022 20 Merrs Baskeball Min Ma Ma for On TOT Provise Structure Structure Structure Structure Structure Structure Min Ma Ma Structure Structure <td>Gene Duration: 1: 3 Attendance: 5.77 Hicialse: Rogor Ayers, Pat Driscol, AJ Des 1 Shooting By Period 1⁴¹ 1⁴² 97% 3.10 9.00% 1 9.00% 9.0% 1 9.0% 1 9.0% 1 9.0% 1 9.0% 1 9.0% 1 9.0% 1 9.0% 1 9.0% 9.0% 9.0% 9.0% 9.0% 9.0% 9.0% 1 1 1 1 1 1 1 1 1 1 1 1 1 1</td> | Gene Duration: 1: 3 Attendance: 5.77 Hicialse: Rogor Ayers, Pat Driscol, AJ Des 1 Shooting By Period 1 ⁴¹ 1 ⁴² 97% 3.10 9.00% 1 9.00% 9.0% 1 9.0% 1 9.0% 1 9.0% 1 9.0% 1 9.0% 1 9.0% 1 9.0% 1 9.0% 9.0% 9.0% 9.0% 9.0% 9.0% 9.0% 1 1 1 1 1 1 1 1 1 1 1 1 1 1 | |
| by, 30, 2022 rcell Pavilion (Sour cligan St 52 C. Name 10 Joey Hauser 22 Mady Sissako 11 Jaure Brooks 23 Tyson Walker 11 AJ. Hoggard 0 Jaxon Kohier 13 Jason Whitens 15 Carson Cooper 14 Davis Smith baam btals tre Dame - 70 O. Name 14 Nate Laszewski | NOTRE DAME, 70 Ith Bend, IN) Chical Basebal Box Score - Final Michigan SL at Notro Dama Michigan SL at Notro Dama Becord: 5-3 For 344 pt For 344 pt For 344 pt For 344 pt G 382 pt Fr For 344 pt G 382 pt For 344 pt For 334 pt G 383 pt For 344 pt For 345 pt G 384 pt 13 pt Por 34 pt 1 pt G 384 pt 13 pt 1 pt 1 pt 2 pt 1 pt G 384 pt 1 pt 1 pt 0 pt 0 pt 1 pt 1 pt 2 pt 1 pt G 2844 pt 1 pt 1 pt 0 pt 1 pt 1 pt 2 pt 1 pt G 382 pt 1 pt 2 pt 1 pt 2 pt 1 pt 2 pt 1 pt G 383 pt 1 pt 2 pt 1 pt 2 pt 1 pt 2 pt 1 pt 1 pt 2 pt 0 pt 0 pt 1 pt 1 pt 1 pt | Same Time: 9:15 PM Game Time: 9:15 PM Game Duration: 1:46 Attendance: 7:854 Der Pur Officials: Ted Valentine, Lee Casset, Tary Hendeson Syrat BioCks 4/- 0 Shooting By Period 3PT%, 2:7 Syrat 0 1-62 Shooting By Period 3PT%, 2:7 Syrat 0 1-62 Shooting By Period 3PT%, 2:7 Shooting By Period 31 0 1-121 Shooting By Period 3PT%, 2:7 Shooting By Period 31 0 1-62 Shooting By Period 3PT%, 4:54 38,9% 3PT%, 4:42 33 0 0 6 Dead Ball Rebounds: 3,0 Teat 2 3-18 Shooting By Period 3PT%, 4:59 Note Blocks 4/- 3PT%, 5:29 36,15% 13 | c. 3, 2022 ccell Pavilion (South Bi course - 62 Name Chris Bell F Beny Willams F Jesse Edwards C Joseph Girard III G Joseph Girard III G Jasting G Trey Wertz G | MOTRE DAME, 61 Send, IN) Official Baskebail Box Score - Final Space at More Dama Display Official Baskebail Box Score - Final Space at More Dama Display Other State Display Mini Final Reform of the final state No No No No No No No Mini Final Atting Reform of the final state No No No No No No No No No No No Mini Final Atting No | Game Duration: 1: 3 Attendance: 5.70 fitelate: Roger Ayers, Pat Driscol, AJ Des fitelate: Roger Ayers, Pat Driscol, AJ Des 1*1< FGN*: 15-30 | |
| ov. 30, 2022 ircell Pavilion (Sour cell Pavilion (Sour cell Pavilion (Sour cell Pavilion (Sour cell Pavilion (Sour cell Pierre Brooks 2 Mady Sisoko 1 Pierre Brooks 2 Mady Sisoko 2 Tyson Walker 2 Tyson Walker 2 Tyson Walker 3 Jason Whitens 5 Tre Hollomman 1 AJ Staring 3 Trey Wentz 5 Cormac Ryan | NOTRE DAME, 70 Ith Bend, IN) Click Basketal Box Score - Frat Michigas Let Norge - Frat | Biocks 4/- 0 Shooting By Period 1* Prov. Syrac Biocks 4/- 0 Shooting By Period 1* Shooting By Period 1* Syrac Syrac Biocks 4/- 0 Shooting By Period 1* Shooting By Period 1* Syrac Syrac Biocks 4/- 1 Shooting By Period 1* Syrac Syrac Syrac Biocks 4/- 1 Shooting By Period 1* Syrac Syrac Syrac 0 1 -12 Syrac 2- 5 40.0% 3 0 1 -12 Syrac 2- 5 40.0% 3 0 0 - 5 Syrac 3- 6 10.0% 3 0 0 - 6 Syrac 3- 16 10.0% 10 0 1- 8 Shooting By Period 3- 18 10 10 0 1- 18 Shooting By Period 5- 13 5- 14 13 0 1- 18 Shooting By Period 5- 13 5- 14 13 < | c. 3, 2022 ccell Pavilion (South B 2020 ccuse - 62 . Name Chris Bell F Benry Willams F Jesse Edwards C Johen Bol Ajak Symir Torrence m John Bol Ajak Symir Torrence m als 2 Dame - 61 . Name Trey Wertz G Cormac Flyan G Dane Goodwin G Ven-Allen Lubin | MOTRE DAME, 61 Send, IN) Control Baskeball Box Score - Final Syncurese Notro Dame Diverse Statution Diverse Statuti | Game Duration: 1: 3 Mitodate: Roger Ayers. Pat Driscot. Al Destantantante: 7: 7: 7: 7: 7: 7: 7: 7: 7: 7: 7: 7: 7: | |
| by, 30, 2022 rccell Pavilion (Sour course of the second second course of the second second second course of the second second second course of the second second second second the second second second second second second the second seco | NOTRE DAME, 70 Ith Bend, IN) Chical Basebal Box Score - Final Michigan St. at Notro Dama Michigan St. at Notro Dama Becord: 5-3 Fair Score - State Becord: 5-3 State Frither Fair Score - State Becord: 5-3 Fair Score - State State Frither State Frither State Frither State Frither State Frither Frither State Frither Frither Frither State Frither Frither Frither Frither Gassa Frither Frither Frither Frither Gassa Frither Frither Frither Frither State State State State State Gassa Frither Frither Frither Frither Gassa Frither Frither Frither Frither Frither Hathe | Game Time 8:15 Pt Game Dustion: 1:04 Attendance: 1:04 Attendance: 1:04 Attendance: 1:04 Attendance: 1:04 Attendance: 1:04 DOTicula:: Ted Valentine, Lee Cassel, Tony Henderscr Biocks 0 0 0;0 0 1 :221 2 1 0;1 0 0 0;4 0 0 0;2 0 0 0;4 0 0;4 0 0;4 0 0;5 0 0;5 | c. 3, 2022 ccell Pavilion (South B cuse - 62 Chris Bell F Benry Willams F Jesse Edwards C Joseph Girard III G Joseph Girard III G Gorace Galante G Dane Goodwin G Ven-Allen Lubin G Marcus Hammond m | MOTRE DAME, 61 Send, IN) Control of the second | Gene Duration: 1: 5 Mitodate: Sngor Ayers. Pat Driscot. AI Des- titedate: Sngor Ayers. Pat Driscot. AI Des- service 1: 5: 5: 5: 5: 5: 5: 5: 5: 5: 5: 5: 5: 5: | |
| by, 30, 2022 rcell Pavilion (Sou cell Pavilion (Sou cell as t-se 0. Jacon Kohler 1. Pierre Brooks 2. Tyson Walker 1. A.J. Hoggard 0. Jacon Kohler 1. J. Stating 3. Trey Wetz 5. Cormac Ryan 3. Trey Wetz 5. Cormac Ryan 5. | NOTRE DAME, 70 thend, IN Characteria Chara | Shooting By Period 0 Shooting By Period 3PT% 6-6 Syra 0 0 6 2 3 16 0 0 6 2 3 18 0 0 6 2 1 16 0 6 100.0% 1 12 17 2 1 16 0 0 6 0 1 22 1 16 04 0 1 21 1 16 04 0 1 21 1 16 05 0 0 6 0 16 100.0% 0 18 PT% 6-6 100.0% 0 18 PT% 5-13 6.15% 1 13 37% 1.23 1 13 37% 1.23 1 19 9 11 32 | c. 3, 2022 ccell Pavilion (South B cuse - 62 . Name Chris Bell F Benry Williams F Jesse Edwards C Joseph Girard III G John Bol Ajak Symir Torrence m als . Name Asta Laszewski F Nate Laszewski F J Starling G Trey Wertz G Cormac Fyan G Dane Goodwin G Ver-Allen Lubin Marcus Hammond m als | NUTRE DAME, 61 Send, IN Chical Basketball Box Score - Final Syncures at More Detroined 2023 Participation at More Detroined To an anomalian control of the control of the sendence of the sendence 2023 Meric Basketball Box Score - Final Control of the control of the sendence of the sendence 2023 Meric Basketball Box Score - Final Control of the sendence of the sendence of the sendence 2023 Meric Basketball Box Score - Final Control of the sendence of the sendence of the sendence 2023 Meric Basketball Box Score - Final Control of the sendence of the sendence of the sendence 2023 Meric Basketball Box Score - Final Control of the sendence of the sendence of the sendence 2023 Meric Basketball Box Score - Final 2159 14 0-1 040 0 0 0 0 0 0 2 1 0 0 1 0 0 0 0 2150 14 0-1 040 0 0 5 5 4 4 0 20 1 0 2 0 1 0 1 2150 14 0-0 040 0 0 0 0 0 0 2 4 4 0 0 0 0 0 2151 24 1 0 0 0 0 0 0 0 0 0 0 0 0 0 0 215 1 24 1 0 0 0 0 0 0 0 0 0 0 0 0 0 215 1 24 1 0 0 0 0 0 0 0 0 0 0 0 0 0 0 215 1 24 1 0 0 0 0 0 0 0 0 0 0 0 0 0 0 0 0 215 1 24 2 0 1 0 0 0 0 0 0 0 0 0 0 0 0 215 1 24 2 0 0 0 1 1 0 1 0 0 0 215 1 24 2 0 0 0 1 1 1 1 0 7 1 0 1 1 0 0 215 29 0 0 0 1 2 3 2 1 0 1 1 0 0 0 0 0 0 215 29 0 0 0 1 2 3 2 1 0 1 1 0 0 0 0 0 0 215 29 0 0 0 1 2 3 2 1 0 1 1 0 0 0 0 0 0 215 29 0 0 0 1 2 3 2 1 0 1 1 0 0 0 0 0 0 215 29 0 0 0 1 2 3 2 1 0 1 1 0 0 0 0 0 0 215 29 0 0 0 1 2 3 2 1 0 1 1 0 0 0 0 0 0 215 29 0 0 0 1 2 3 2 1 0 1 1 0 0 0 0 0 0 215 29 0 0 0 1 2 3 2 1 0 1 1 0 0 0 0 0 0 0 215 29 0 0 0 1 2 3 2 1 0 1 0 0 0 0 0 0 0 215 29 0 0 0 1 2 3 2 1 0 1 0 0 0 0 0 0 0 215 29 0 0 0 1 2 3 2 1 0 1 0 0 0 0 0 0 0 215 29 0 0 0 1 2 3 2 1 0 1 0 0 0 0 0 0 0 215 29 0 0 0 1 2 3 2 1 0 1 0 0 0 0 0 0 0 215 29 0 0 0 1 2 3 2 1 0 1 0 0 0 0 0 0 0 215 29 0 0 0 1 2 3 2 1 0 1 0 0 0 0 0 0 0 215 29 0 0 0 1 2 3 2 1 0 1 0 0 0 0 0 0 0 0 215 29 0 0 0 1 2 3 2 1 0 1 0 0 0 0 0 0 0 0 215 29 0 0 0 1 2 3 2 1 0 1 0 0 0 0 0 0 0 0 0 0 215 29 0 0 0 1 2 2 2 1 3 6 0 0 0 1 0 0 0 0 0 0 215 29 0 0 0 1 2 2 2 1 3 6 0 0 0 0 | Game Duration: 1: 5 Miterialme: 5:70 Dead Ball Rebounds: 1: 1 Miterialme: 5:70 Shooting By Period #1 | |
| by, 30, 2022 rcell Pavilion (Sour clique St. 52 C. Name 10 Joey Hauser 22 Mady Sissoko 1 AJ. Hoggard 10 Joey Hauser 23 Jason Whitens 24 Tyson Walker 1 AJ. Hoggard 0 Jaxon Kohier 33 Jason Whitens 5 Carson Cooper 4 Davis Smith 35 Carson Cooper 4 Davis Smith 35 Carson Cooper 4 Davis Smith 35 Tret Holoman 5 Carson Cooper 4 Davis Smith 30 Jason Whitens 5 Carson Cooper 4 Davis Smith 3 Jason Whitens 5 Carson Cooper 4 Davis Smith 5 Carson | NOTRE DAME, 70 Ith Bend, IN) Chical Basebal Box Score - Final Michigan St. at Notro Dama Michigan St. at Notro Dama Michigan St. at Notro Dama Michigan St. at Notro Dama Record: 5-3 Final Min Max Min Max Min Max Min Max Min Max Min Min Max Min Min <td>Biocks 4/- 0 Shooting By Period 30 Shooting By Period 31 Syra 2 1 -16 -17% 2.2 100% 0 1 -12 2¹⁰ 6.6 0.0 0.0 -6 0.0 -6 0.0 -77 2.8% 1.4 0.0 0.0 -6 0.0 -6 0.0 -6 0.0 -6 0.0 -77 2.8% 0.0 0.0 0.0 -77 2.9% 1.4 0.0% 1.3 1.4 0.0 1.4 2.2 1.0% 0.0 0.0 -77 2.8% 0.0 0.0 1.4 1.27 0.0% 1.3 1.1 1.4 0.0% 1.1 1.4 0.0 1.1 1.2 3.3% 2.0 0.6 1.4 1.4 0.0 1.4 1.1 1.1 1.1 1.1 1.1 1.1 1.1 1.1 1.1 1.1 1.1 1.1 1.2 1.2 1.4 1.2 1.2 1.4</td> <td>c. 3, 2022 ccell Pavilion (South Bi ccuse - 62 Name Chris Bell F F Jesse Edwards C Joseph Girard III G Joseph G Gorma C Nyan Marcus Hammond G Marcus Hammond G Marcus Hammond J Marcus Hammond J</td> <td>NOTRE DAME, 61 Send, IN) Chical Baskebail Box Score - Final Syacuse at Mort Dama Syacuse at Mort Dama Strand Provide at the Jopa Center, Nore Dama Control Control Strand Provide at the Jopa Center, Nore Dama Control Control Strand Provide at the Jopa Center, Nore Dama Nore of the Strand Provide at the Jopa Center, Nore Dama Strand Provide Attern Jopa Center, Nore Dama Nore of the Strand Provide Attern Jopa Center, Nore Dama Strand Provide Attern Jopa Center, Nore Dama Nore of the Strand Provide Attern Jopa Center, Nore Dama Strand Provide Attern Jopa Center, Nore Dama Nore of the Strand Provide Attern Jopa Center, Nore Dama Strand Provide Attern Jopa Center, Nore Dama Strand Provide Attern Jopa Center, Nore Dama Strand Provide Attern Jopa Center, Nore Dama Strand Provide Attern Jopa Center, Nore Dama Strand Provide Attern Jopa Center, Nore Dama Strand Provide Attern Jopa Center, Nore Dama Strand Provide Attern Jopa Center, Nore Dama Strand Provide Attern Jopa Center, Nore Dama Strand Provide Attern Jopa Center, Nore Dama Strand Provide Attern Jopa Center, Nore Dama Strand Provide Attern Jopa Center, Nore Dama Strand Provide Attern Jopa Center, Nore Dama Strand Provide Attern Strand Strand</td> <td>Game Duration: 1: 5 Miterialme: 5:70 Dead Ball Rebounds: 1: 1 Miterialme: 5:70 Shooting By Period #1 Shooting By Period #1 Shooting By Period #1 Shooting By Period #1 Shooting By Period #1</td> | Biocks 4/- 0 Shooting By Period 30 Shooting By Period 31 Syra 2 1 -16 -17% 2.2 100% 0 1 -12 2 ¹⁰ 6.6 0.0 0.0 -6 0.0 -6 0.0 -77 2.8% 1.4 0.0 0.0 -6 0.0 -6 0.0 -6 0.0 -6 0.0 -77 2.8% 0.0 0.0 0.0 -77 2.9% 1.4 0.0% 1.3 1.4 0.0 1.4 2.2 1.0% 0.0 0.0 -77 2.8% 0.0 0.0 1.4 1.27 0.0% 1.3 1.1 1.4 0.0% 1.1 1.4 0.0 1.1 1.2 3.3% 2.0 0.6 1.4 1.4 0.0 1.4 1.1 1.1 1.1 1.1 1.1 1.1 1.1 1.1 1.1 1.1 1.1 1.1 1.2 1.2 1.4 1.2 1.2 1.4 | c. 3, 2022 ccell Pavilion (South Bi ccuse - 62 Name Chris Bell F F Jesse Edwards C Joseph Girard III G Joseph G Gorma C Nyan Marcus Hammond G Marcus Hammond G Marcus Hammond J Marcus Hammond J | NOTRE DAME, 61 Send, IN) Chical Baskebail Box Score - Final Syacuse at Mort Dama Syacuse at Mort Dama Strand Provide at the Jopa Center, Nore Dama Control Control Strand Provide at the Jopa Center, Nore Dama Control Control Strand Provide at the Jopa Center, Nore Dama Nore of the Strand Provide at the Jopa Center, Nore Dama Strand Provide Attern Jopa Center, Nore Dama Nore of the Strand Provide Attern Jopa Center, Nore Dama Strand Provide Attern Jopa Center, Nore Dama Nore of the Strand Provide Attern Jopa Center, Nore Dama Strand Provide Attern Jopa Center, Nore Dama Nore of the Strand Provide Attern Jopa Center, Nore Dama Strand Provide Attern Jopa Center, Nore Dama Strand Provide Attern Jopa Center, Nore Dama Strand Provide Attern Jopa Center, Nore Dama Strand Provide Attern Jopa Center, Nore Dama Strand Provide Attern Jopa Center, Nore Dama Strand Provide Attern Jopa Center, Nore Dama Strand Provide Attern Jopa Center, Nore Dama Strand Provide Attern Jopa Center, Nore Dama Strand Provide Attern Jopa Center, Nore Dama Strand Provide Attern Jopa Center, Nore Dama Strand Provide Attern Jopa Center, Nore Dama Strand Provide Attern Jopa Center, Nore Dama Strand Provide Attern Strand Strand | Game Duration: 1: 5 Miterialme: 5:70 Dead Ball Rebounds: 1: 1 Miterialme: 5:70 Shooting By Period #1 | |
| by, 30, 2022 ircell Pavilion (Sour cell pavilion (Sour cell pavilion (Sour cell pavilion (Sour cell pavilion (Sour cell parts - 52 May Sisoko 1 Pierre Brooks 2 Mady Sisoko 2 Mady Sisoko 1 Pierre Brooks 2 Mady Sisoko 1 Pierre Brooks 2 Mady Sisoko 1 AJ, Hoggard 0 Javon Koholer 3 Jason Whitens 5 Tre Holloman 5 Cormac Ryan 3 Dane Goodwin 2 Ven-Alien Lubin 5 Cormac Ryan 3 Dane Goodwin 2 Ven-Alien Lubin 5 Cormac Ryan 3 Dane Sour 5 Cormac Ryan 5 C | NOTRE DAME, 70 Ith Bend, IN) Chical Basketball Box Score - Frail Michigan SL at Norge Carter, Norge | Standing By Period Attractance: 7,854 Syration Attractance: 7,854 Officialis: Ted Valentine, Lee Cassel, Tany Henderson Syration Biocks: Ted Valentine, Lee Cassel, Tany Henderson Syration D 0 0 clope Strobing By Period Note D 1 1:2 2nd FG% 11:27 40.7% Strobing By Period D 0 0 clope Strobing By Period Target GG% 11:25 44.0% D 0 1 64 Strobing By Period Strobing By Period So 0 18 Strobing By Period Strobing By Period Sa 118 Strobing By Period Strobing By Period D 0 18 Strobing By Period Strobing By Period Sa 118 Strobing By Period Strobing By Period D 0 18 Strobing By Period Strobing By Period Sa 118 Strobing By Period Strobing By Period Sa 2 18 Dead Ball Rebounds: 0, 1 Target | c. 3, 2022 ccell Pavilion (South Br ccuse - 62 Name Chris Bell F Benny Williams F Jesse Edwards C Joseph Grard III G Joseph G Grand Ryan G Grand Ryan G Joseph G Grand Ryan G Joseph G SYR Syr S Syr S | NUTRE DAME, 61 Send, IN Chical Basketball Box Score - Final Syncures at North Corner Data Score and Score - Final Corner of the Sco | Game Duration: 1: 5 Miterialme: 5:70 Dead Ball Rebounds: 1: 1 Miterialme: 5:70 Shooting By Period #1 | |

6

ST. BONAVENTURE, 63

NOTRE DAME, 51

GAME

BOWLING GREEN, 66 NOTRE DAME, 82

Nov. 22, 2022 Purcell Pavilion (South Bend, IN)

5

GAME

9 GAME

BOSTON, 75 NOTRE DAME, 81

Dec. 7, 2022 Purcell Pavilion (South Bend, IN)

| | | | | | | | | | ketball U. at | | | | | | | | | | | | | ne: 7:00 F ation: 1: |
|-------------------------------|---|-------------|--|---|--|--|-----------------------|-----------------------|----------------------------|-----------------------|------------------|--------------------------|------------------|-----------------------|------------------|-----------------------|------------------|-----------------------|--|------------------------------------|------------------------------------|--|
| | | | | | | | | | | | | | | | | | | | | | Attend | ance: 4,9 |
| VC | 244 | | | | 1. | 2/07/22 Pt | | | 23 Mer | | | | NOTE | Dame | 2 | | | | | | | |
| | | | | | | | | | | | | | | | | | Officia | Is: Ber | t Smith, Brei | nt Hamp | ton, Je | na Rene |
| loste | on U 75 | | Re | ord: 5- | 5 | | | | | | | | | | | | | | | | | |
| | | | | FG | 3P | FT | Re | bou | inds | Fo | uls | ΤР | AS | то | ст | Blo | cks | +/- | Sho | oting | By Pe | riod |
| NO. | Name | | Min | M-A | M-A | M-A | OR | DR | тот | PF | FD | IP | AS | 10 | 51 | BS | BA | +/- | 1 st FG? | 6 11 | -31 | 35.59 |
| 3 | Malcolm Chimezie | F | 14:00 | 1-4 | 0-0 | 0-0 | 3 | 5 | 8 | 1 | 0 | 2 | 1 | 0 | 0 | 0 | 0 | -16 | 3PT | % 4 | -13 | 30.89 |
| 5 | Walter Whyte | F | 30:31 | 4-12 | 2-6 | 3-4 | 2 | 3 | 5 | 3 | 2 | 13 | 1 | 1 | 1 | 0 | 1 | -3 | FT% | 5 3 | -4 | 759 |
| 35 | Fletcher Tynen | F | 27:01 | 1-5 | 0-1 | 3-4 | 1 | 3 | 4 | 3 | 3 | 5 | 3 | 3 | 0 | 0 | 1 | -8 | 2nd FG9 | 6 15 | -28 | 53.69 |
| 0 | Ethan Brittain-Watts | G | 33:21 | 6-14 | 5-10 | 2-2 | 0 | 2 | 2 | 3 | 3 | 19 | 3 | 0 | 1 | 0 | 2 | -8 | 3PT | % 8 | -16 | 50.09 |
| 15 | Jonas Harper | G | 28:10 | 1-6 | 1-5 | 1-2 | 0 | 0 | 0 | 3 | 2 | 4 | 0 | 2 | 1 | 0 | 0 | -7 | FT% | 8 | -12 | 66.79 |
| 22 | Anthony Morales | | 14:26 | 3-3 | 2-2 | 0-0 | 1 | 2 | 3 | 1 | 1 | 8 | 2 | 0 | 1 | 0 | 0 | -6 | GM EGS | 6 26 | -59 | 44 19 |
| 24 | Miles Brewster | | 13:53 | 2-2 | 0-0 | 1-2 | 0 | 4 | 4 | 3 | 1 | 5 | 3 | 1 | 1 | 1 | 0 | -4 | 3PT | % 12 | -29 | 41.49 |
| 25 | Nevin Zink | | 25:51 | 6-8 | 0-0 | 1-2 | 2 | 2 | 4 | 2 | 3 | 13 | 2 | 4 | 0 | 0 | 1 | 11 | FT% | | -16 | 68.89 |
| 14 | Nic Nobili | | 03:57 | 0-1 | 0-1 | 0-0 | 0 | 1 | 1 | 0 | 0 | 0 | 0 | 0 | 0 | 0 | 1 | 2 | De | ad Ball | Rebo | unds:2 |
| 2 | Caelan Jones | | 08:50 | 2-4 | 2-4 | 0-0 | 0 | 1 | 1 | 0 | 1 | 6 | 0 | 0 | 0 | 1 | 0 | 9 | | | | |
| Fear | n | | | | | | 1 | 2 | 3 | | | 0 | | 0 | | | | | | | | |
| Fota | ls | | | 26-59 | 12-29 | 11-16 | 10 | 25 | 35 | 19 | 16 | 75 | 15 | 11 | 5 | 2 | 6 | -6 | | | | |
| | | | | | | | | | | | | | Te | chn | ical | Foul | s: N | ONE | | | | |
| lotre | Dame - 81 | | Re | ord: 7- | 2 | | | | | | | | | | | | | | | | | |
| | | | | FG | 3P | FT | Re | bou | nds | Fo | uls | | | | | Blo | cks | | Sho | oting | By Pe | riod |
| | | | | | M-A | M-A | OR | DR | тот | PF | FD | TP | AS | то | ST | BS | BA | +/- | 1 st FG? | 6 13 | -28 | 46.4% |
| NO. | Name | | Min | M-A | M-A | | | | | | | | | | | | | | | | | 50.0% |
| NO. 14 | Name Nate Laszewski | F | Min 26:29 | M-A 4-5 | м-я 0-1 | 1-1 | 0 | 9 | 9 | 2 | 4 | 9 | 2 | 2 | 0 | 0 | 0 | 14 | 3PT | % 5 | -10 | |
| | | F | | | | | - | 9 0 | - | | 4 | 9 15 | 2 | 2 | 0 0 | 0 | 0 | 14 6 | 3PT FT% | | -10 i-5 | |
| 14 | Nate Laszewski | | 26:29 | 4-5 | 0-1 | 1-1 | 0 | | 9 | 2 | | · · | - | | - | - | | | | 5 | | 1009 |
| 14 1 | Nate Laszewski JJ Starling | G | 26:29 34:33 | 4-5 4-11 | 0-1 1-3 | 1-1 6-6 | 0 | 0 | 9 | 2 2 | 2 | 15 | 2 | 0 | 0 | 0 | 0 | 6 | FT% | 6 13 | -5 | 1009 |
| 14 1 3 | Nate Laszewski JJ Starling Trey Wertz | G G G | 26:29 34:33 36:20 | 4-5 4-11 6-12 | 0-1 1-3 3-6 | 1-1 6-6 1-1 | 0 0 0 | 0 | 9 0 2 | 2 2 2 | 2 | 15 16 | 2 4 | 0 0 | 0 | 0 | 0 | 6 4 | FT% 2 nd FG% | 6 13 % 4 | i-5 I-25 | 1009 52.09 57.19 |
| 14 1 3 5 | Nate Laszewski JJ Starling Trey Wertz Cormac Ryan | G G G | 26:29 34:33 36:20 31:26 | 4-5 4-11 6-12 6-7 | 0-1 1-3 3-6 4-4 | 1-1 6-6 1-1 5-6 | 0 0 0 2 | 0 2 3 | 9 0 2 5 | 2 2 2 4 | 2 1 4 | 15 16 21 | 2 4 3 | 0 0 1 | 0 1 4 | 0 0 1 | 0 1 0 | 6 4 9 | FT% 2 nd FG% 3PT | 6 13 % 4 6 15 | i-5 i-25 i-7 | 1009 52.09 57.19 78.99 |
| 14 1 3 5 23 | Nate Laszewski JJ Starling Trey Wertz Cormac Ryan Dane Goodwin | G G G | 26:29 34:33 36:20 31:26 37:22 | 4-5 4-11 6-12 6-7 2-10 | 0-1 1-3 3-6 4-4 1-3 | 1-1 6-6 1-1 5-6 4-6 | 0 0 0 2 0 | 0 2 3 5 | 9 0 2 5 5 | 2 2 4 3 | 2 1 4 4 | 15 16 21 9 | 2 4 3 1 | 0 0 1 | 0 1 4 1 | 0 0 1 2 | 0 1 0 0 | 6 4 9 2 | FT% 2 nd FG% 3PT FT% | 6 13 % 4 5 15 6 26 | i-5 i-25 i-7 i-19 | 1009 52.09 57.19 78.99 49.19 |
| 14 1 3 5 23 10 | Nate Laszewski JJ Starling Trey Wertz Cormac Ryan Dane Goodwin Marcus Hammond Ven-Allen Lubin | G G G | 26:29 34:33 36:20 31:26 37:22 15:34 | 4-5 4-11 6-12 6-7 2-10 1-4 | 0-1 1-3 3-6 4-4 1-3 0-0 | 1-1 6-6 1-1 5-6 4-6 0-0 | 0 0 2 0 0 | 0 2 3 5 1 | 9 0 2 5 5 1 | 2 2 4 3 0 | 2 1 4 4 | 15 16 21 9 2 | 2 4 3 1 | 0 0 1 1 2 | 0 1 4 1 | 0 0 1 2 0 | 0 1 0 0 | 6 4 9 2 0 | FT% 2 nd FG% 3PT FT% GM FG% | 6 13 % 4 5 15 6 26 % 9 | i-5 i-25 i-7 i-19 i-53 | 100% 52.0% 57.1% 78.9% 49.1% 52.9% 83.3% |

| | | | | | | | Tech | nical F | -ouls::N |
|------------------|---------------------------|----------------------------|---------------|-----|----|--------|----------------|---------|----------|
| | BOS | ND | Points from | BOS | ND | | | | |
| Biggest lead | 2 (2 nd 17:40) | 16 (2 nd 11:22) | Turnovers | 12 | 14 | Period | - ⁻ | | Scoring |
| Best Scoring Run | | | Paint | | | | 1st | 2nd | TOT |
| | 9(2*** 18:58) | 11(1** 7:24) | | 24 | 22 | BOS | 29 | 46 | 75 |
| Lead Changes | | 4 | Second Chance | | 14 | -00 | | | |
| Times Tied | | 0 | Fast Breaks | 5 | 11 | ND | 36 | 45 | 81 |
| Time with Lead | 01:17 | 37:12 | Bench | 32 | 11 | ND | 30 | 40 | 01 |



GAME

MARQUETTE, 79 NOTRE DAME, 64

Dec. 11, 2022 Purcell Pavilion (South Bend, IN)

| NC | YAA | | | | 1: | | Mar | que Il Pavi | tte a fon at f | t No | otre | Dar | ne | e Dam | e | Offi | icials: | Lee Ca | issel, James E | | dance: 7, |
|---|--|--|--|--|--|--|--|--|---|---|---|--|--|---|---|---|--|---|---|--|--|
| Aarqu | uette - 79 | | F | ecord: 8 | | | | | | | | | | | | | | | | | |
| | | | | FG | 3P | FT | | bou | | Fo | | ΤР | AS | то | ST | | ocks | +/- | | ing By P | |
| | . Name | | Min | M-A | M-A | M-A | | | TOT | | FD | | | | | BS | BA | | 1 st FG% | 14-30 | 46.7 |
| 12 | Olivier-Maxer | | F 29:0 | | 0-3 | 6-6 | 0 | 2 | 2 | 3 | 5 | 14 | 0 | 1 | 0 | 0 | 0 | 16 | 3PT% | 2-9 | 22.2 |
| | Oso Ighodaro | | F 32:4 | | 0-0 | 2-4 | 7 | 11 | 18 | 1 | 3 | 16 | 3 | 0 | 1 | 0 | 1 | 15 | FT% | 4-8 | 50 |
| 1 | Kam Jones | | G 35:0 | | 4-12 | 1-1 | 2 | 4 | 6 | 0 | 1 | 25 | 2 | 0 | 0 | 1 | 1 | 16 | 2 nd FG% | 18-37 | 48.6 |
| 4 | Stevie Mitche | | G 18:4 | | 0-0 | 0-1 | 0 | 0 | 0 | 2 | 2 | 6 | 0 | 0 | 0 | 0 | 0 | 4 | 3PT% | 4-14 | 28.6 |
| 11 | Tyler Kolek | | G 35:0 | | 1-3 | 0-0 | 1 | 3 | 4 | 1 | | 11 | 6 | 1 | 1 | 0 | 0 | 15 | FT% | 5-5 | 100 |
| | David Joplin | | 17:2 | | 1-2 | 0-0 | 1 | | 2 | 3 | 0 | 5 | 0 | 1 | 1 | 1 | 0 | 11 | GM FG% | 32-67 | 47.8 |
| 5 | Chase Ross | | 14:4 | | 0-1 | 0-0 | 0 | 1 | 1 | 0 | 0 | 0 | 0 | 0 | 0 | 0 | 0 | 5 | 3PT% | 6-23 | 26.1 |
| 22 | Sean Jones | | 08:3 | | 0-1 | 0-0 | 0 | 0 | 0 | 1 | 0 | 2 | 2 | 0 | 0 | 0 | 1 | -2 | FT% | 9-13 | 69.2 |
| 21 | | | 03:2 | | 0-1 | 0-1 | 1 | 1 | 2 | 0 | 1 | 0 | 0 | 0 | 0 | 1 | 0 | -4 | Dear | Ball Reb | ounds: |
| | Caleb Kozins | | 01:0 | | 0-0 | 0-0 | 0 | 0 | 0 | 0 | 0 | 0 | 0 | 0 | 0 | 0 | 0 | -1 | | | |
| 40 | | e | 01:0 | | 0-0 | 0-0 | 0 | 1 | 1 | 0 | 0 | 0 | 0 | 0 | 0 | 0 | 0 | 0 | | | |
| 41 | Jonah Lucas | | 01:0 | | 0-0 | 0-0 | 0 | 0 | 0 | 0 | 0 | 0 | 0 | 0 | 0 | 0 | 0 | 0 | | | |
| 42 | Michael Kenn | nedy | 01:0 | | 0-0 | 0-0 | 0 | 0 | 0 | 1 | 0 | 0 | 0 | 0 | 0 | 0 | 0 | 0 | | | |
| | RJ Walson | | 01:0 | 0-1 | 0-0 | 0-0 | 0 | 0 | 0 | 0 | 0 | 0 | 0 | 0 | 0 | 0 | 1 | 0 | | | |
| 51 | | | 00 | | | | | | | | | | | | | | | | | | |
| Tear | m | | 0.10 | | | | 3 | 2 | 5 | | | 0 | | 0 | | | | | | | |
| Tear Tota | m | | | 32-67 | 6-23 | 9-13 | 3 15 | 2 26 | 5 41 | 12 | 16 | 0 79 | 13 Te | 3 | 3 ical | 3 Foul | 4 I s: :N | 15 ONE | | | |
| Tear Tota Iotre | n als • Dame - 64 | | F | ecord: 7- | 3 3P | FT | 15 Re | 26 ebou | 41 Inds | Fo | uls | 79 | Т | 3 echn | ical | Foul | ls::N | ONE | | ing By P | |
| Tear Tota Notre | n IIS Dame - 64 Name | | F | ecord: 7- FG M-A | 3 3P M-A | FT M-A | 15 Re OR | 26 ebou | 41 Inds TOT | Fo | uls FD | 79 TP | AS | 3 echn TO | ical ST | Blo BS | IS::N cks BA | ONE +/- | 1 st FG% | 10-28 | 35.7 |
| Tear Tota Notre NO. 14 | m Is Dame - 64 Name Nate Laszews | | F Min 5 32:3 | ecord: 7- FG M-A 7-15 | 3 3P M-A 3-7 | FT M-A 3-4 | 15 Re OR 3 | 26 ebou DR 4 | 41 inds TOT 7 | Fo PF | uls FD 5 | 79 79 20 | AS 0 | 3 echn TO 0 | st 0 | Foul Blo BS 0 | CKS BA | +/- -17 | 1 st FG% 3PT% | 10-28 4-12 | 35.7 33.3 |
| Tear Tota Notre NO. 14 | m als Dame - 64 Name Nate Laszews JJ Starling | (| F Min F 32:3 3 32:3 | FG M-A 7-15 4-12 | 3 3P M-A 3-7 2-3 | FT M-A 3-4 2-4 | 15 0R 3 2 | 26 bou DR 4 2 | 41 Inds TOT 7 4 | Fo PF 1 | uls FD 5 2 | 79 79 20 12 | AS 0 | 3 echn TO 0 2 | st 0 | Blo BS 0 2 | cks BA 0 1 | +/- -17 -13 | 1 st FG% 3PT% FT% | 10-28 | 35.7 33.3 |
| Tota Tota NO. 14 1 3 | m als Dame - 64 Name Nate Laszews JJ Starling Trey Wertz | (| F Min 5 32:3 3 32:34 3 29:29 | FG M-A 7-15 4-12 5 2-6 | 3 M-A 3-7 2-3 2-5 | FT M-A 3-4 2-4 1-2 | 15 0R 3 2 0 | 26 DR 4 2 3 | 41 Inds TOT 7 4 3 | Fo PF 1 1 2 | uls FD 5 2 3 | 79 79 20 12 7 | AS 0 1 3 | 3 echn TO 2 2 | ical ST 0 0 | Blo BS 0 2 0 | IS::N ICKS BA 0 1 1 | +/- -17 -13 -14 | 1 st FG% 3PT% | 10-28 4-12 | 35.7 33.3 62.5 |
| NO. 14 3 5 | m als Dame - 64 Name Nate Laszews JJ Starling Trey Wertz Cormac Ryar | ((1 (| F 32:3 3 32:3 3 29:20 3 25:5 | FG M-A 7-15 4-12 5 2-6 2-5 | 3 M-A 3-7 2-3 2-5 1-4 | FT M-A 3-4 2-4 1-2 2-2 | 15 0R 3 2 0 0 | 26 DR 4 2 3 3 | 41 Inds TOT 7 4 3 3 | Fo PF 1 1 2 3 | uls FD 5 2 3 1 | 79 79 20 12 7 7 | AS 0 1 3 2 | 3 echn 0 2 2 1 | ical ST 0 0 0 0 | Blo BS 0 2 0 0 | Cks BA 0 1 1 0 | +/- -17 -13 -14 -13 | 1 st FG% 3PT% FT% | 10-28 4-12 5-8 | 35.7 33.3 62.5 48.1 |
| Notre NO. 14 1 3 5 23 | m als Dame - 64 Name Nate Laszews JJ Starling Trey Wertz Cormac Ryar Dane Goodwi | 0 0 1 0 in 0 | F Min 5 32:3 3 33:3 3 33:3 3 3 33:3 3 3 3 | ecord: 7- FG M-A 7-15 4-12 6 2-6 2-5 3-8 | 3 3P M-A 3-7 2-3 2-5 1-4 0-2 | FT M-A 3-4 2-4 1-2 2-2 0-0 | 15 0R 3 2 0 0 0 | 26 DR 4 2 3 3 2 | 41 Inds TOT 7 4 3 3 2 | Fo PF 1 1 2 3 3 | uls FD 5 2 3 1 | 79 79 20 12 7 7 6 | AS 0 1 3 2 4 | 3 echn 0 2 2 1 2 | ical ST 0 0 0 0 0 | Blo BS 0 2 0 0 0 | Is::N BA 0 1 1 0 1 | +/- -17 -13 -14 -13 -16 | 1 st FG% 3PT% FT% 2 nd FG% | 10-28 4-12 5-8 13-27 | 35.7 33.3 62.5 48.1 46.2 |
| NO. 14 1 3 5 23 2 | m Dame - 64 Name Nate Laszews JJ Starling Trey Wertz Cormac Ryam Dane Goodwi Ven-Allen Lub | n (in (sin | F 32:3 32:3 32:3 32:3 32:3 32:3 32:3 32: | ecord: 7- FG M-A 7-15 4-12 2-6 2-6 3-8 2-3 | 3 3P M-A 3-7 2-3 2-5 1-4 0-2 0-0 | FT M-A 3-4 2-4 1-2 2-2 0-0 0-0 | 15 0R 3 2 0 0 0 2 | 26 DR 4 2 3 3 2 2 | 41 Inds TOT 7 4 3 3 2 4 | Fo PF 1 2 3 3 4 | uls FD 5 2 3 1 1 0 | 79 79 20 12 7 7 6 4 | To AS 0 1 3 2 4 0 | 3 echn 0 2 2 1 2 0 | ical ST 0 0 0 0 0 1 | Blo BS 0 2 0 0 0 1 | cks BA 0 1 1 0 1 0 | +/- -17 -13 -14 -13 -16 -3 | 1 st FG% 3PT% FT% 2 nd FG% 3PT% | 10-28 4-12 5-8 13-27 6-13 | 35.7 33.3 62.5 48.1 46.2 75 |
| Tear Tota NO. 14 1 3 5 23 2 10 | m Dame - 64 Name Nate Laszews JJ Starling Trey Wertz Cormac Ryar Dane Goodwi Ven-Allen Lub Marcus Hamr | n (in (sin | F 32:3 32:3 32:3 29:2 32:5 32:5 32:5 32:5 32:5 32:5 32:5 32 | ecord: 7- FG M-A 7-15 4-12 2-6 2-5 3-8 2-3 3-5 | 3 3P M-A 3-7 2-3 2-5 1-4 0-2 0-0 2-3 | FT M-A 3-4 2-4 1-2 2-2 0-0 0-0 0-0 0-0 | 15 0R 3 2 0 0 0 2 1 | 26 DR 4 2 3 2 2 3 | 41 Inds TOT 7 4 3 3 2 4 4 4 | Fo PF 1 2 3 3 4 2 | uls FD 5 2 3 1 1 0 0 | 79 79 20 12 7 7 6 4 8 | AS 0 1 3 2 4 0 3 | 3 echn 0 2 2 1 2 1 2 0 1 | ical ST 0 0 0 0 0 1 0 | Blo BS 0 2 0 0 0 0 1 0 | Cks BA 0 1 1 0 1 0 0 | +/- -17 -13 -14 -13 -16 -3 -1 | 1 st FG% 3PT% FT% 2 nd FG% 3PT% FT% GM FG% 3PT% | 10-28 4-12 5-8 13-27 6-13 3-4 23-55 10-25 | 35.7 33.3 62.5 48.1 46.2 75 41.8 40.0 |
| Tear Tota No. 14 1 3 5 23 2 10 25 | m als Dame - 64 Nate Laszews JJ Starling Trey Wertz Cormac Ryar Dane Goodwi Ven-Allen Lub Marcus Hamr Matt Zona | n () in () sin mond | F 32:3 32:34 29:20 25:54 36:55 36:55 15:37 23:55 01:37 | FG M-A 7-15 4-12 2-6 2-5 3-8 2-3 3-5 0-1 | 3 3P M-A 3-7 2-3 2-5 1-4 0-2 0-0 2-3 0-1 | FT M-A 3-4 2-4 1-2 2-2 0-0 0-0 0-0 0-0 0-0 | 15 0R 0 3 2 0 0 0 0 2 1 0 | 26 DR 4 2 3 3 2 2 3 0 | 41 inds TOT 7 4 3 2 4 4 4 0 | Fo PF 1 2 3 3 4 2 0 | uls FD 5 2 3 1 1 0 0 0 | 79 79 20 12 7 7 6 4 8 0 | AS 0 1 3 2 4 0 3 0 | 3 echn 0 2 2 1 2 1 2 0 1 0 | ical ST 0 0 0 0 0 1 0 0 | Blo BS 0 2 0 0 0 0 1 0 0 0 | Cks BA 0 1 1 0 1 0 0 0 0 | +/- -17 -13 -14 -13 -16 -3 -1 2 | 1 st FG% 3PT% FT% 2 nd FG% 3PT% FT% GM FG% | 10-28 4-12 5-8 13-27 6-13 3-4 23-55 | 35.7 33.3 62.5 48.1 46.2 75 41.8 40.0 |
| Tear Tota NO. 14 1 3 5 23 2 10 25 13 | m als Dame - 64 Name Nate Laszews JJ Starling Trey Wertz Cormac Ryam Dane Goodwi Ven-Allen Lub Marcus Hamr Matt Zona Dom Campbe | n () in () bin mond | F 32:3 3 32:3 3 29:20 3 25:5 3 36:59 15:31 23:55 01:31 01:0 | ecord: 7- FG M-A 7-15 4-12 2-6 2-5 3-8 2-3 3-5 0-1 0-0 | 3 M-A 3-7 2-3 2-5 1-4 0-2 0-0 2-3 0-1 0-0 | FT M-A 3-4 2-4 1-2 2-2 0-0 0-0 0-0 0-0 0-0 0-0 0-0 | 15 Re OR 3 2 0 0 0 2 1 0 0 0 0 0 0 0 0 0 0 0 0 0 | 26 bou pr 4 2 3 3 2 2 3 0 1 | 41 TOT 7 4 3 2 4 4 4 0 1 | Fo PF 1 1 2 3 3 4 2 0 0 | uls FD 5 2 3 1 1 0 0 0 0 | 79 79 20 12 7 7 6 4 8 0 0 | AS 0 1 3 2 4 0 3 0 0 0 | 3 echn 0 2 2 1 2 1 2 0 1 0 0 0 | ical ST 0 0 0 0 0 0 1 0 0 0 0 | Blo B 0 2 0 0 0 1 0 1 0 1 0 1 | cks BA 0 1 1 0 1 0 0 0 0 0 0 0 | +/- -17 -13 -14 -13 -16 -3 -1 2 0 | 1 st FG% 3PT% FT% 2 nd FG% 3PT% FT% GM FG% 3PT% FT% | 10-28 4-12 5-8 13-27 6-13 3-4 23-55 10-25 | 35.7 33.3 62.5 48.1 46.2 75 41.8 40.0 66.7 |
| Tear Tota NO. 14 1 3 5 23 2 10 25 13 12 | m als Dame - 64 Name Nate Laszews JJ Starling Trey Wertz Cormac Ryan Dame Goodwi Ven-Allen Lub Marcus Hamr Matt Zona Dom Campbe Tony Sanders | n () in () bin mond | F 32:3 32:34 29:20 25:54 36:55 36:55 15:37 23:55 01:37 | ecord: 7- FG M-A 7-15 4-12 2-6 2-5 3-8 2-3 3-5 0-1 0-0 | 3 3P M-A 3-7 2-3 2-5 1-4 0-2 0-0 2-3 0-1 | FT M-A 3-4 2-4 1-2 2-2 0-0 0-0 0-0 0-0 0-0 | 15 Re OR 3 2 0 0 0 2 1 0 0 0 0 0 0 0 0 0 0 0 0 0 | 26 DR 4 2 3 3 2 2 3 0 1 0 | 41 inds TOT 7 4 3 3 2 4 4 4 0 1 0 | Fo PF 1 2 3 3 4 2 0 | uls FD 5 2 3 1 1 0 0 0 | 79 79 20 12 7 7 6 4 8 0 0 0 | AS 0 1 3 2 4 0 3 0 | 3 echn 0 2 2 1 2 2 1 2 0 1 0 0 0 0 0 0 | ical ST 0 0 0 0 0 1 0 0 | Blo BS 0 2 0 0 0 0 1 0 0 0 | Cks BA 0 1 1 0 1 0 0 0 0 | +/- -17 -13 -14 -13 -16 -3 -1 2 | 1 st FG% 3PT% FT% 2 nd FG% 3PT% FT% GM FG% 3PT% FT% | 10-28 4-12 5-8 13-27 6-13 3-4 23-55 10-25 8-12 | 35.7 33.3 62.5 48.1 46.2 75 41.8 40.0 66.7 |
| Tear Tota NO. 14 1 3 5 23 2 10 25 13 | m als Dame - 64 Name Nate Laszews JJ Starling Trey Wertz Cormac Ryan Dame Goodwi Ven-Allen Lub Marcus Hamr Matt Zona Dom Campbe Tony Sanders | n () in () bin mond | F 32:3 3 32:3 3 29:20 3 25:5 3 36:59 15:31 23:55 01:31 01:0 | ecord: 7- FG M-A 7-15 4-12 2-6 2-5 3-8 2-3 3-5 0-1 0-0 | 3 M-A 3-7 2-3 2-5 1-4 0-2 0-0 2-3 0-1 0-0 | FT M-A 3-4 2-4 1-2 2-2 0-0 0-0 0-0 0-0 0-0 0-0 0-0 | 15 Re OR 3 2 0 0 0 2 1 0 0 0 0 0 0 0 0 0 0 0 0 0 | 26 bou pr 4 2 3 3 2 2 3 0 1 | 41 TOT 7 4 3 2 4 4 4 0 1 | Fo PF 1 1 2 3 3 4 2 0 0 | uls FD 5 2 3 1 1 0 0 0 0 | 79 79 20 12 7 7 6 4 8 0 0 | AS 0 1 3 2 4 0 3 0 0 0 | 3 echn 0 2 2 1 2 0 1 0 0 0 | ical ST 0 0 0 0 0 0 1 0 0 0 0 | Blo B 0 2 0 0 0 1 0 1 0 1 0 1 | cks BA 0 1 1 0 1 0 0 0 0 0 0 0 | +/- -17 -13 -14 -13 -16 -3 -1 2 0 | 1 st FG% 3PT% FT% 2 nd FG% 3PT% FT% GM FG% 3PT% FT% | 10-28 4-12 5-8 13-27 6-13 3-4 23-55 10-25 8-12 | 35.7 33.3 62.5 48.1 46.2 75 41.8 40.0 66.7 |
| Tear Tota NO. 14 1 3 5 23 2 10 25 13 12 | m Dame - 64 Name Nate Laszews JJ Starling Trey Wertz Cormac Ryar Dane Goodwi Ven-Allen Lub Marcus Hamr Matt Zona Dom Campbe Tony Sanders n | n () in () bin mond | F 32:3 3 32:3 3 29:20 3 25:5 3 36:59 15:31 23:55 01:31 01:0 | ecord: 7- FG M-A 7-15 4-12 2-6 2-5 3-8 2-3 3-5 0-1 0-0 | 3 M-A 3-7 2-3 2-5 1-4 0-2 0-0 2-3 0-1 0-0 | FT M-A 3-4 2-4 1-2 2-2 0-0 0-0 0-0 0-0 0-0 0-0 0-0 0-0 | 15 Re OR 3 2 0 0 0 2 1 0 0 0 0 0 0 0 0 0 0 0 0 0 | 26 DR 4 2 3 3 2 2 3 0 1 0 | 41 inds TOT 7 4 3 3 2 4 4 4 0 1 0 | Fo PF 1 1 2 3 3 4 2 0 0 | uls FD 5 2 3 1 1 0 0 0 0 | 79 79 20 12 7 7 6 4 8 0 0 0 | AS 0 1 3 2 4 0 3 0 0 0 | 3 echn 0 2 2 1 2 2 1 2 0 1 0 0 0 0 0 0 | ical ST 0 0 0 0 0 0 1 0 0 0 0 | Blo B 0 2 0 0 0 1 0 1 0 1 0 1 | cks BA 0 1 1 0 1 0 0 0 0 0 0 0 | +/- -17 -13 -14 -13 -16 -3 -1 2 0 | 1 st FG% 3PT% FT% 2 nd FG% 3PT% FT% GM FG% 3PT% FT% | 10-28 4-12 5-8 13-27 6-13 3-4 23-55 10-25 8-12 | 35.7 33.3 62.5 48.1 46.2 75 41.8 40.0 66.7 |
| Tear Tota Notre 14 1 3 5 23 2 10 25 13 12 Tear | m Dame - 64 Name Nate Laszews JJ Starling Trey Wertz Cormac Ryar Dane Goodwi Ven-Allen Lub Marcus Hamr Matt Zona Dom Campbe Tony Sanders n | n () in () bin mond | F 32:3 3 32:3 3 29:20 3 25:5 3 36:59 15:31 23:55 01:31 01:0 | ecord: 7- FG M-A 7-15 2-5 3-8 2-3 3-5 0-1 0-0 0-0 | 3 M-A 3-7 2-3 2-5 1-4 0-2 0-0 2-3 0-1 0-0 0-0 0-0 | FT M-A 3-4 2-4 1-2 2-2 0-0 0-0 0-0 0-0 0-0 0-0 0-0 0-0 | 15 Re 0R 3 2 0 0 0 2 1 0 0 0 1 1 | 26 bou DR 4 2 3 3 2 2 3 0 1 0 3 3 | 41 inds TOT 7 4 3 3 2 4 4 4 0 1 0 4 | Fo PF 1 1 2 3 3 4 2 0 0 0 0 | uls FD 5 2 3 1 1 0 0 0 0 0 | 79 79 20 12 7 7 6 4 8 0 0 0 0 | AS 0 1 3 2 4 0 3 0 0 0 0 13 | 3 echn 0 2 2 1 2 2 1 2 0 1 0 0 0 0 2 10 | ST 0 0 0 0 0 0 0 0 0 0 0 1 0 0 0 0 1 | Blo BS 0 2 0 0 0 1 0 1 0 1 0 4 | IS::N CKS BA 0 1 1 0 1 0 0 0 0 0 0 0 0 3 | +/- -17 -13 -14 -13 -16 -3 -1 2 0 0 | 1 st FG% 3PT% FT% 2 nd FG% 3PT% FT% GM FG% 3PT% FT% | 10-28 4-12 5-8 13-27 6-13 3-4 23-55 10-25 8-12 | 35.7 33.3 62.5 48.1 46.2 75 41.8 40.0 66.7 |
| Tear Tota No. 14 1 3 5 23 2 10 25 13 12 Tear Tota | m Is Dame - 64 Name J.J Starling Trey Wertz Cormac Ryar Dame Goodbw Ven-Allen Lub Marcus Hamm Marcus Hamm Marcu | (n (in (in (in (mond ell s Jr. MARQ | F Min 5 32:3 3 32:3 3 3 32:3 3 3 3 3 3 3 3 3 3 3 3 3 3 3 3 3 3 3 | ecord: 7- FG M-A 7-15 4-12 2-6 2-5 3-5 0-1 0-0 0-0 23-55 D | 3 M-A 3-7 2-3 2-5 1-4 0-2 0-0 2-3 0-1 0-0 0-0 0-0 | FT M-A 3-4 2-4 1-2 2-2 2-2 0-0 0-0 0-0 0-0 0-0 0-0 0-0 0 | 15 Re 0R 3 2 0 0 0 2 1 0 0 0 1 1 | 26 DR 4 2 3 3 2 2 3 0 1 0 3 23 | 41 inds TOT 7 4 3 3 2 4 4 4 0 1 0 4 | Fo PF 1 1 2 3 3 4 2 0 0 0 0 | uls FD 5 2 3 1 1 0 0 0 0 0 12 | 79 79 20 12 7 7 6 4 8 0 0 0 0 64 | AS 0 1 3 2 4 0 3 0 0 0 13 To | 3 echn 0 2 2 1 2 0 1 0 0 0 0 2 10 0 0 0 2 10 0 0 0 | ical ST 0 0 0 0 0 0 0 0 0 0 0 0 1 0 0 0 1 1 0 0 0 1 0 0 0 1 0 0 0 1 0 | Blo BS 0 2 0 0 0 1 0 1 0 1 0 4 Foul | Is::N BA 0 1 1 0 1 0 0 0 0 0 0 0 0 0 0 1 5 ::N | +/- -17 -13 -14 -13 -16 -3 -1 2 0 0 | 1 st FG% 3PT% FT% 2 nd FG% 3PT% FT% GM FG% 3PT% FT% | 10-28 4-12 5-8 13-27 6-13 3-4 23-55 10-25 8-12 | 35.7 33.3 62.5 48.1 46.2 75 41.8 40.0 66.7 |
| Tear Tota No. 14 1 3 5 23 2 10 25 13 12 Tear Tota | m Dame - 64 Name Nate Laszews JJ Starling Trey Wertz Cormac Ryar Dane Goodwi Ven-Allen Lub Marcus Hamr Matt Zona Dom Campbe Tony Sanders n | ((in (bin (mond ell s Jr. | F Min 5 32:3 3 32:3 3 3 32:3 3 3 3 3 3 3 3 3 3 3 3 3 3 3 3 3 3 3 | ecord: 7- FG M-A 7-15 4-12 2-6 2-5 3-5 0-1 0-0 0-0 23-55 D | 3 3-7 2-3 2-5 1-4 0-2 0-0 2-3 0-1 0-0 0-0 10-25 | FT M-A 3-4 1-2 2-2 2-2 0-0 0-0 0-0 0-0 0-0 0-0 0-0 8-12 | 15 Re 0R 3 2 0 0 0 2 1 0 0 0 1 1 | 26 DR 4 2 3 3 2 2 3 0 1 0 3 2 3 0 1 0 3 2 3 0 1 0 3 2 3 0 1 1 0 8 3 2 3 0 1 1 1 1 1 1 1 1 1 1 1 1 1 1 1 1 1 1 | 41 inds TOT 7 4 3 2 4 4 0 1 0 4 32 | Fo PF 1 1 2 3 3 4 2 0 0 0 16 | uls FD 5 2 3 1 1 0 0 0 0 0 12 | 79 79 20 12 7 7 6 4 8 0 0 0 0 64 | AS 0 1 3 2 4 0 3 0 0 0 0 13 | 3 echn 0 2 2 1 2 0 1 0 0 0 2 10 0 0 0 2 10 echn 7 Per | ical ST 0 0 0 0 0 0 0 0 0 0 0 0 0 0 0 0 0 0 | Foul BIO BS 0 2 0 0 0 0 1 0 0 1 0 1 0 4 Foul Score | IS::N BA 0 1 1 0 0 0 0 0 0 0 0 0 0 0 0 0 0 0 0 | +/- -17 -13 -14 -13 -16 -3 -1 2 0 0 | 1 st FG% 3PT% FT% 2 nd FG% 3PT% FT% GM FG% 3PT% FT% | 10-28 4-12 5-8 13-27 6-13 3-4 23-55 10-25 8-12 | 35.7 33.3 62.5 48.1 46.2 75 41.8 40.0 66.7 |
| Tear Tota NO. 14 1 3 5 23 2 10 25 13 12 Tear Tota Bigg | m Is Dame - 64 Name J.J Starling Trey Wertz Cormac Ryar Dame Goodbw Ven-Allen Lub Marcus Hamm Marcus Hamm Marcu | (n (in ()))))))))))))))))))))))))))))))))))) | F Min 5 32:3 3 32:3 3 3 32:3 3 3 3 3 3 3 3 3 3 3 3 3 3 3 3 3 3 3 | ecord: 7- FG M-A 7-15 4-12 2-6 2-5 2-5 3-5 0-1 0-0 23-55 D 12:25) | 3 3P M-A 3-7 2-3 2-5 1-4 0-2 0-0 2-3 0-1 0-0 0-0 10-25 Points | FT M-A 3-4 1-2 2-2 2-2 0-0 0-0 0-0 0-0 0-0 0-0 0-0 8-12 | 15 Re 0R 3 2 0 0 0 2 1 0 0 0 1 1 | 26 DR 4 2 3 3 2 2 3 0 1 0 3 23 MAA | 41 inds Tot 7 4 3 2 4 4 0 1 0 4 32 RQ | Fo PF 1 1 2 3 3 4 2 0 0 0 0 0 1 6 | uls FD 5 2 3 1 1 0 0 0 0 0 12 | 79 79 20 12 7 7 6 4 8 0 0 0 0 0 64 8 Peric | AS 0 1 3 2 4 0 3 0 0 0 13 To od by | 3 echn 0 2 2 1 2 0 1 0 0 0 2 10 2 10 echn 10 echn 10 10 10 10 10 10 10 10 10 10 10 10 10 | ST 0 0 0 0 0 1 0 0 0 0 0 0 1 0 0 0 0 1 0 0 0 1 0 0 0 0 1 0 0 0 0 0 1 0 | Foul BIO BS 0 2 0 0 0 0 1 0 0 1 0 1 0 4 Foul Score I Tri | IS::N CKS BA 0 1 1 0 1 0 0 0 0 0 0 0 0 0 0 0 0 0 | +/- -17 -13 -14 -13 -16 -3 -1 2 0 0 | 1 st FG% 3PT% FT% 2 nd FG% 3PT% FT% GM FG% 3PT% FT% | 10-28 4-12 5-8 13-27 6-13 3-4 23-55 10-25 8-12 | 35.7 33.3 62.5 48.1 46.2 75 41.8 40.0 66.7 |
| Tear Tota NO. 14 1 3 23 2 5 13 25 13 12 25 13 12 12 Tear Tota Bigg Best | m is Dame - 64 Name Nate Laszews JJ Stating Trey Wertz Cormac Ryar Dame Goodwi Ven-Allen Lub Marcus Hamr Mart Dan Dom Campbe Tomy Sanders m is set lead | (n (in (in (in (in (in (s Jr. MARQ 20 (2 nd 2:57) | F Min 5 32:3 3 32:3 3 29:21 3 25:55 3 6:53 23:53 01:32 01:01 00:22 3 (1 st) 8(2 nd) 8(2 nd) | ecord: 7- FG M-A 7-15 4-12 2-6 2-5 2-5 3-5 0-1 0-0 23-55 D 12:25) | 3 3P M-A 3-7 2-3 2-5 1-4 0-2 2-3 0-1 0-0 0-0 10-25 Points Turno | FT M-A 3-4 2-4 1-2 2-2 0-0 0-0 0-0 0-0 0-0 0-0 0-0 0-0 0 | 15 0R 0 0 0 0 0 0 0 0 0 0 0 0 0 | 26 DR 4 2 3 3 2 2 3 0 1 0 3 23 MAA | 41 TOT 7 4 3 2 4 4 0 1 0 4 32 RQ 0 | Fo PF 1 1 2 3 3 4 2 0 0 0 0 0 16 ND 7 | uls FD 5 2 3 1 1 0 0 0 0 0 12 | 79 79 20 12 7 7 6 4 8 0 0 0 0 64 | AS 0 1 3 2 4 0 3 0 0 0 13 To od by | 3 echn 0 2 2 1 2 0 1 0 0 0 2 10 0 0 0 2 10 echn 7 Per | ical ST 0 0 0 0 0 0 0 0 0 0 0 0 0 0 0 0 0 0 | Foul BIO BS 0 2 0 0 0 0 1 0 0 1 0 1 0 4 Foul Score I Tri | IS::N BA 0 1 1 0 0 0 0 0 0 0 0 0 0 0 0 0 0 0 0 | +/- -17 -13 -14 -13 -16 -3 -1 2 0 0 | 1 st FG% 3PT% FT% 2 nd FG% 3PT% FT% GM FG% 3PT% FT% | 10-28 4-12 5-8 13-27 6-13 3-4 23-55 10-25 8-12 | 35.7 33.3 62.5 48.1 46.2 75 41.8 40.0 66.7 |
| NO. 14 14 1 23 2 10 25 13 12 Tear Tota Bigg Best Leac | m Is Dame - 64 Nate Laszewi J Starling Trey Wertz Cormac Ryar Dane Goodwi Ven - Allen Lut Marcus Ham Matz Zona Dom Campbe Tony Sanders m Is Section Sanders m Is Section Sanders Matz Loba Sanders Matz Loba Sanders Matz Loba Sanders | () () () () () () () () () () | Min 32:3 32:3 32:3 32:3 32:3 32:3 32:3 32:3 32:3 32:3 33:13 01:00 00:22 N 3 (1 st) 8(2 nd) | ecord: 7- FG M-A 7-15 4-12 2-6 2-5 2-5 3-5 0-1 0-0 23-55 D 12:25) | 3 3P M-A 3-7 2-3 2-5 1-4 0-2 2-3 2-5 1-4 0-2 0-0 0-0 0-0 0-0 10-25 Points Turno Paint | FT M-A 3-4 2-4 1-2 2-2 0-0 0-0 0-0 0-0 0-0 0-0 0-0 0-0 0 | 15 0R 0 0 0 0 0 0 0 0 0 0 0 0 0 | 26 26 DR 4 2 3 2 3 2 2 3 0 1 0 3 23 MAA 5 5 2 2 | 41 TOT 7 4 3 2 4 4 0 1 0 4 32 RQ 0 60 | Fo PF 1 1 2 3 3 4 2 0 0 0 0 0 1 16 ND 7 22 | uls FD 5 2 3 1 1 0 0 0 0 0 12 | 79 79 20 12 7 7 6 4 8 0 0 0 0 0 64 8 Peric | AS 0 1 3 2 4 0 3 0 0 0 13 T od by RQ | 3 echn 0 2 2 1 2 0 1 0 0 0 2 10 2 10 echn 10 echn 10 10 10 10 10 10 10 10 10 10 10 10 10 | ST 0 0 0 0 0 1 0 0 0 0 0 0 1 0 0 0 0 1 0 0 0 1 0 0 0 0 1 0 0 0 0 0 1 0 | Foul BIO BS 0 2 0 0 0 1 0 0 1 0 4 Foul Score I T | IS::N CKS BA 0 1 1 0 1 0 0 0 0 0 0 0 0 0 0 0 0 0 | +/- -17 -13 -14 -13 -16 -3 -1 2 0 0 | 1 st FG% 3PT% FT% 2 nd FG% 3PT% FT% GM FG% 3PT% FT% | 10-28 4-12 5-8 13-27 6-13 3-4 23-55 10-25 8-12 | 35.7 33.3 62.5 48.1 46.2 75 41.8 40.0 66.7 |

| | | M | מייח | רים | AMI | | Ω | | | | | | | | | | ш | | | 1 | NOT | יחדי | лл | M | . 70 |) | |
|---|---|--|---|--|--|---|--|--|--|---|--|--|--|---|---|---|---|---|---|--|--|--|--|---|--|--|---|
| | | INI | UIR | с и | AM | 5, 0 | 6 | | | | | | | | | | jame | | | 1 | IUV. | ΓL | IJА | | i, /G | 1 | |
| | | GF | CORC | ATF | 77 | | | | | | | | | | | | Ρi | E 7. | | F | LOF | חזג | AS | TA' | TE ' | 73 | |
| | | | 10110 | 5111 | , , , | | | | | | | | | | | | ن | | | - | | | 110 | , | т <u>ш</u> , | /0 | |
| ec. 18, 2022 | | | | | | | | | | | | | | | | | | 21, 2022 | | | | | | | | | |
| ate Farm Aren | a (Atlant | a, GA) | | | | | | | | | | | | | | | Dona | ld L Tuck | er Center | (Talla | hass | ee, | FL) | | | | |
| | | | | | 0 | tficial E | asketbal | Box Sci | ore - F | inal | | | | | | ime: 5:31 PN | | | | | | | | Of | ficial Ba | asketb | |
| | | | | | | | e Dam | | | | | | | | | uration: 1:47 dance: 3,087 | | | | | | | | | otre Da | | |
| NCAA | | | | | | | 2 State Fa 22-23 Mer | | | ta | | | | | | | NC | 744 | | | | | | 12/21/ | 22 Donal 2022-2 | | |
| | | | | | | | | | | | | | Officials: Ter | y Oglesby, Ton | y Greene, | Ron Groover | | | | | | | | | | | |
| lotre Dame - 62 | | Rec | FG | 4 3P | FT | Rebo | undo | Fouls | | _ | - | DI | ocks | Chast | ng By P | and and | Notre | Dame - 72 | | _ | Record: | | | FT | Rebou | ndo | |
| NO. Name | | Min | M-A | M-A | | | | PF FD | TP | AS | TO S | T BS | | 1 st FG% | 14-27 | 51.9% | NO. | Name | | Mi | | | | | RDR | | |
| 14 Nate Laszews | ki F | 33:47 | 7-10 | 4-7 | 2-2 | 0 4 | 4 | 3 6 | 20 | 2 | 1 | 1 1 | 0 -12 | 3PT% | 7-13 | 53.8% | 14 | Nate Laszer | vski | F 34:0 | 03 5- | 7 2 | 2-4 (| 0-0 |) 6 | 6 | |
| 1 JJ Starling | G | | 6-14 | 2-5 | | 0 3 | | 2 1 | 14 | 1 | | 2 0 | 2 -11 | FT% | 1-1 | 100% | 1 | JJ Starling | | G 32:2 | | | 2-3 4 | 4-4 (| 3 | 3 | |
| 3 Trey Wertz | G | | 2-5 | 1-3 | | 0 2 | | 22 | 6 | | | 3 0 | 0 -8 | 2 nd FG% | 9-27 | 33.3% | | Trey Wertz | | G 30:0 | | | | 1-2 (| | 2 | |
| 5 Cormac Ryan | 0 | | 5-9 | 3-5 | | 1 5 | | 1 2 | 15 | | | 1 0 | 0 -14 | 3PT% | 4-10 | 40.0% | | Cormac Ry | | G 37: | | | | 2-3 (| | 6 | |
| 23 Dane Goodwin 2 Ven-Allen Lubi | | | 1-7 | 1-2 | | 1 2 | | 5 0 | 3 | | | 0 0 | 0 -6 | FT% | 4-5 | 80% | | Dane Good | | G 37:0 | | | | 0-0 | | 3 | |
| 2 Ven-Allen Lubi 10 Marcus Hamm | | 18:02 | 1-5 1-3 | 0-1 | | 2 2 | | 2 0 2 0 | 2 | | | 0 2 | 0 -18 | GM FG% | 23-54 | 42.6% | | Ven-Allen Li Marcus Har | | 17:0 | | | | 0-0 4 0-0 0 | | 6 | |
| 13 Dom Campbel | | 02:32 | 0-1 | 0-0 | | 0 0 | | 2 0 | 2 | | | 0 0 | 0 -1 | 3PT% FT% | 11-23 5-6 | 47.8% 83.3% | Tear | | nmona | 113 | 20 20 | 5 1 | 1-3 (| J=0 (| - | 1 | |
| 25 Matt Zona | | 01:32 | 0-0 | 0-0 | | 0 0 | | 0 0 | 0 | 0 | | 0 0 | 0 2 | | | ounds: 0. 0 | Tota | | | | 28- | 55 9 | -19 7 | | | 28 | |
| Team | | | | | 1 | 1 0 | | | 0 | - | 0 | | · | Deud | Dunnico | 001103.0,0 | 1018 | 113 | | | 20 | 55 5 | -13 | -5 | / 20 | 20 | |
| Totals | | | 23-54 | 11-2 | 3 5-6 | 5 20 |) 25 | 18 11 | 62 | 12 | 15 | 7 4 | 3 -15 | | | | Florid | da State - 73 | | | Record: | | (0.1) | | | | |
| | | | | | | | | | | | | | | | | | FIORIC | | | | | | | | | | |
| | | | | | | | | | | Τe | chnie | cal Fo | IS::NONE | | | | | | | | | | | FT | Rebo | unds | |
| ìeorgia - 77 | | Rec | ord: 8-3 | 3 | | | | | | Te | chnie | cal Fo | uls::NONE | | | | NO. | Name | | Mir | FC | G 3 | P | FT M-A | Reboi OR DR | | |
| | | | FG | 3P | FT | | ounds | Fouls | ТР | 1 | | ет В | ocks | | ing By P | | 3 | Cameron Co | | Mir F 31:0 | FC n м-л)5 8-1 | G 3 A M- 13 0- | P I-A I | M-A 2-2 | OR DR | 7 TOT | |
| NO. Name | inder | Min | FG M-A | 3P M-A | M-A | OR E | R TOT | PF FD | | AS | то | ST B | locks BA +/- | 1 st FG% | 15-30 | 50.0% | 3 1 | Cameron Co Jalen Warle | | Mir F 31:0 G 33:4 | FC м-Л 05 8-1 42 4-5 | 3 3 A M 13 0- 5 0- | P +A 1 +2 2 | M-A 2-2 1-1 | OR DR 2 5 2 1 | 7 TOT 7 3 | |
| NO. Name 12 Matthew-Alexa Moncrieffe | F | Min 29:07 | FG M-A 6-6 | 3P M-A 0-0 | м-а 3-4 | OR E | ов тот 3 4 | PF FD 2 4 | 15 | AS 2 | TO | ST B 8 | locks s BA +/- 0 8 | | | | 3 1 4 | Cameron Co | / | Mir F 31:0 | FC M-J 05 8-1 42 4-5 16 6-1 | 3 3 A M- 13 0- 5 0- 13 2- | P +A 1 +2 : +0 -7 - | M-A 2-2 | OR DR | 7 7 3 2 | |
| NO. Name 12 Matthew-Alexa Moncrieffe 23 Braelen Bridge | s C | Min 29:07 18:13 | FG M-A 6-6 9-9 | 3P M-A 0-0 0-0 | M-A 3-4 0-1 | OR [| оя тот 3 4 5 6 | PF FD 2 4 1 2 | 15 18 | AS 2 | TO | ST B 2 0 0 0 | юска в ва +/- 0 8 0 12 | 1 st FG% 3PT% | 15-30 2-8 | 50.0% 25.0% | 3 1 4 22 | Cameron Co Jalen Warley Caleb Mills | / Jr. | Mir F 31:0 G 33:4 G 38:4 | FC M-J 05 8-1 42 4-5 16 6-1 32 3-1 | G 3 A M 13 0- 5 0- 13 2- 11 2- | ⊷2 : ⊷2 : ⊷7 . ⊷8 0 | M-A 2-2 1-1 4-4 | OR DR 2 5 2 1 0 2 | 7 3 2 3 | |
| NO. Name 12 Matthew-Alexa Moncrieffe 23 Braelen Bridge 0 Terry Roberts | s C | Min 29:07 18:13 27:53 | FG M-A 6-6 9-9 4-10 | 3P M-A 0-0 2-4 | M-A 3-4 0-1 0-0 | OR E 1 1 0 | OR TOT 3 4 5 6 1 1 | PF FD 2 4 1 2 1 0 | 15 18 10 | AS 2 1 5 | TO 2 4 3 | ST B B 2 0 3 1 | 0 8 0 12 1 22 | 1 st FG% 3PT% FT% | 15-30 2-8 9-11 | 50.0% 25.0% 81.8% | 3 1 4 22 35 | Cameron Co Jalen Warler Caleb Mills Darin Green | / Jr. weland | Min F 31:0 G 33:4 G 38:4 G 38:3 | FC M-J D5 8-1 42 4-5 16 6-1 32 3-1 34 6-1 | G 3 A M 13 0- 5 0- 13 2- 11 2- 14 3- 0 0- | +A +2 : +0 - +7 - +8 (+4 - +0 | M-A 2-2 1-1 4-4 0-0 | OR DR 2 5 2 1 0 2 0 3 | 7 3 2 3 0 12 | |
| NO. Name 12 Matthew-Alexa Moncrieffe 23 Braelen Bridge 0 Terry Roberts 3 Kario Oquendo | s () 0 () | Min 29:07 18:13 27:53 22:09 | FG M-A 6-6 9-9 4-10 1-6 | 3P M-A 0-0 2-4 0-2 | M-A 3-4 0-1 0-0 5-6 | OR E 1 1 0 | OR TOT 3 4 5 6 1 1 1 2 | PF FD 2 4 1 2 1 0 0 4 | 15 18 10 7 | AS 2 1 5 0 | TO 2 4 3 1 | ST B 8 2 0 0 0 3 1 0 0 | locks BA +/- 0 8 0 12 1 22 0 -7 | 1 st FG% 3PT% FT% 2 nd FG% 3PT% FT% | 15-30 2-8 9-11 12-24 2-9 10-11 | 50.0% 25.0% 81.8% 50.0% 22.2% 90.9% | 3 1 4 22 35 0 5 | Cameron Co Jalen Warle Caleb Mills Darin Green Matthew Cle Chandler Ja De'Ante Gre | / Jr. iveland ckson | Min F 31:0 G 33:4 G 38:3 G 38:3 G 34:3 06:1 06:4 | FG M-J 05 8-1 12 4-5 16 6-1 32 3-1 34 6-1 18 0-0 18 0-0 | G 3 A M- 13 0- 5 0- 13 2- 11 2- 14 3- 0 0- 0 0- 0 0- | HA I HA I H2 : H0 · H0 · | M-A 2-2 1-1 4-4 0-0 4-5 0-0 0-0 | OR DR 2 5 2 1 0 2 0 3 2 10 0 0 0 0 0 0 | 7 3 2 3 0 12 0 | |
| NO. Name 12 Matthew-Alexa Moncrieffe 23 Braelen Bridge 0 Terry Roberts 3 Kario Oquendo 13 Mardrez McBr | s C G ide C | Min 29:07 18:13 27:53 22:09 14:37 | FG M-A 6-6 9-9 4-10 1-6 0-4 | 3P M-A 0-0 2-4 0-2 0-2 | M-A 3-4 0-1 0-0 5-6 0-0 | OR E 1 0 1 0 | OR TOT 3 4 5 6 1 1 1 2 | PF FD 2 4 1 2 1 0 0 4 0 0 | 15 18 10 7 0 | AS 2 1 5 0 1 | TO 2 4 3 1 0 | ST B B 2 0 0 0 3 1 0 0 0 0 0 0 | locks +/- 0 8 0 12 1 22 0 -7 1 -5 | 1 st FG% 3PT% FT% 2 nd FG% 3PT% FT% GM FG% | 15-30 2-8 9-11 12-24 2-9 10-11 27-54 | 50.0% 25.0% 81.8% 50.0% 22.2% 90.9% 50.0% | 3 1 4 22 35 0 5 12 | Cameron Co Jalen Warle Caleb Mills Darin Green Matthew Cle Chandler Ja De'Ante Gree Tom House | / Jr. weland ckson en | Min F 31:0 G 33:4 G 38:4 G 38:3 G 34:3 06:1 06:4 08:0 | FC M-J 05 8-1 12 4-5 16 6-1 32 3-1 34 6-1 18 0-0 18 0-0 18 0-0 | G S A M- I3 0- I3 2- I3 2- I1 2- I4 3- 0 0- 0 0- 11 0- | P A -2 -7 -7 -4 -0 -0 -0 -0 -1 | M-A 2-2 1-1 4-4 0-0 4-5 0-0 0-0 1-2 | OR DR 2 5 2 1 0 2 0 3 2 10 0 0 0 0 0 0 0 0 | 7 3 2 3 0 12 0 0 0 | |
| NO. Name 12 Matthew-Alexa Moncrieffe 23 Braelen Bridge 0 Terry Roberts 3 Kario Oquendo | s C G ide C | Min 29:07 18:13 27:53 22:09 | FG M-A 6-6 9-9 4-10 1-6 | 3P M-A 0-0 2-4 0-2 | M-A 3-4 0-1 0-0 5-6 | 0R E 1 0 1 0 0 0 | OR TOT 3 4 5 6 1 1 1 2 1 1 | PF FD 2 4 1 2 1 0 0 4 | 15 18 10 7 | AS 2 1 5 0 | TO 2 4 3 1 0 0 | ST B 8 2 0 0 0 3 1 0 0 | locks +/- 0 8 0 12 1 22 0 -7 1 -5 0 -4 | 1 st FG% 3PT% FT% 2 nd FG% 3PT% FT% GM FG% 3PT% | 15-30 2-8 9-11 12-24 2-9 10-11 27-54 4-17 | 50.0% 25.0% 81.8% 50.0% 22.2% 90.9% 50.0% 23.5% | 3 1 4 22 35 0 5 12 51 | Cameron Ce Jalen Warle Caleb Mills Darin Green Matthew Cle Chandler Ja De'Ante Gre Tom House Sola Adebis | / Jr. weland ckson en | Min F 31:0 G 33:4 G 38:3 G 38:3 G 34:3 06:1 06:4 | FC M-J 05 8-1 12 4-5 16 6-1 32 3-1 34 6-1 18 0-0 18 0-0 18 0-0 | G S A M- I3 0- I3 2- I3 2- I1 2- I4 3- 0 0- 0 0- 11 0- | P A -2 -7 -7 -4 -0 -0 -0 -0 -1 | M-A 2-2 1-1 4-4 0-0 4-5 0-0 0-0 | OR DR 2 5 2 1 0 2 0 3 2 10 0 0 0 0 0 0 | 7 3 2 3 0 12 0 0 0 0 0 | |
| NO. Name 12 Matthew-Alexa Moncrieffe 23 Braelen Bridge 0 Terry Roberts 3 Kario Oquendc 13 Mardrez McBr 5 Frank Anselem | ide G | Min 29:07 18:13 27:53 22:09 14:37 13:00 | FG M-A 6-6 9-9 4-10 1-6 0-4 0-0 | 3P M-A 0-0 2-4 0-2 0-2 0-2 0-0 | M-A 3-4 0-1 0-0 5-6 0-0 0-0 | 0R E 1 1 0 1 0 0 0 | OR TOT 3 4 5 6 1 1 1 2 1 1 1 1 1 1 | PF FD 2 4 1 2 1 0 0 4 0 0 0 0 | 15 18 10 7 0 0 | AS 2 1 5 0 1 0 | TO 2 4 3 1 0 0 1 | ST B 2 0 0 0 3 1 0 0 0 0 0 0 0 2 | locks +/- 0 8 0 12 1 22 0 -7 1 -5 0 -4 0 2 | 1 st FG% 3PT% FT% 2 nd FG% 3PT% FT% GM FG% 3PT% FT% | 15-30 2-8 9-11 12-24 2-9 10-11 27-54 4-17 19-22 | 50.0% 25.0% 81.8% 50.0% 22.2% 90.9% 50.0% 23.5% 86.4% | 3 1 4 22 35 0 5 12 51 Tear | Cameron Cc Jalen Warley Caleb Mills Darin Green Matthew Cle Chandler Ja De'Ante Gre Tom House Sola Adebis m | / Jr. weland ckson en | Min F 31:0 G 33:4 G 38:4 G 38:3 G 34:3 06:1 06:4 08:0 | FC M-J D5 8-1 42 4-5 46 6-1 32 3-1 34 6-1 88 0-0 48 0-0 08 0-1 07 0-0 | G S S A M M 13 0 5 13 2 1 13 2 1 14 3 0 0 0 0 11 0 0 0 0 0 0 0 0 | P +A +2 +0 -7 -8 -4 -0 -0 -0 -1 +0 +0 -0 -1 +0 -0 -1 -0 -1 -0 -1 -1 -1 -1 -1 -1 -1 -1 -1 -1 | M-A 2-2 1-1 4-4 0-0 4-5 0-0 0-0 1-2 0-0 | OR DR 2 5 2 1 0 2 0 3 2 10 0 0 0 0 0 0 0 0 0 0 1 1 | 7 3 2 3 2 3 12 0 12 0 0 0 0 0 0 2 | |
| NO. Name 12 Matthew-Alexa Moncrieffe 23 Braelen Bridge 0 Terry Roberts 3 Kario Oquendc 13 Mardrez McBr 5 Frank Anselen 11 Justin Hill 1 Jabri Abdur-Re 2 KyeRon Lindsa | F s C c c c c c c c c c c c c c c c c c c c | Min 29:07 18:13 27:53 22:09 14:37 13:00 18:55 25:23 09:45 | FG M-A 6-6 9-9 4-10 1-6 0-4 0-0 2-3 3-8 2-4 | 3P M-A 0-0 2-4 0-2 0-2 0-2 0-0 1-2 1-4 0-0 | M-A 3-4 0-1 0-0 5-6 0-0 0-0 4-4 5-5 0-0 | OR 1 1 0 1 0 0 0 3 2 | NR TOT 3 4 5 6 1 1 1 2 1 1 3 3 8 11 1 3 | PF FD 2 4 1 2 1 2 1 0 0 4 0 0 1 3 3 3 0 0 | 15 18 10 7 0 9 12 4 | AS 2 1 5 0 1 0 4 1 0 4 1 0 | TO 2 4 3 1 0 0 1 1 1 0 | ST B B 2 0 0 0 3 1 0 0 0 0 0 0 0 0 0 2 1 0 0 0 1 0 | locks +/- 0 8 0 12 1 22 0 -7 1 -5 0 -4 0 2 1 20 | 1 st FG% 3PT% FT% 2 nd FG% 3PT% FT% GM FG% 3PT% FT% | 15-30 2-8 9-11 12-24 2-9 10-11 27-54 4-17 19-22 | 50.0% 25.0% 81.8% 50.0% 22.2% 90.9% 50.0% 23.5% | 3 1 4 22 35 0 5 12 51 | Cameron Cc Jalen Warley Caleb Mills Darin Green Matthew Cle Chandler Ja De'Ante Gre Tom House Sola Adebis m | / Jr. weland ckson en | Min F 31:0 G 33:4 G 38:4 G 38:3 G 34:3 06:1 06:4 08:0 | FC M-J D5 8-1 42 4-5 46 6-1 32 3-1 34 6-1 88 0-0 48 0-0 08 0-1 07 0-0 | G S A M- I3 0- I3 2- I3 2- I1 2- I4 3- 0 0- 0 0- 11 0- | P +A +2 +0 -7 -8 -4 -0 -0 -0 -1 +0 +0 -0 -1 +0 -0 -1 -0 -1 -0 -1 -1 -1 -1 -1 -1 -1 -1 -1 -1 | M-A 2-2 1-1 4-4 0-0 4-5 0-0 0-0 1-2 | OR DR 2 5 2 1 0 2 0 3 2 10 0 0 0 0 0 0 0 0 | 7 3 2 3 2 3 0 12 0 0 0 0 0 0 0 2 | |
| NO. Name 12 Matthew-Alexa Monorieffe 23 Braelen Bridge 0 Terry Roberts 3 Kario Oquendo 13 Mardrez McBr 5 Frank Anselen 11 Justin Hill 1 Jabri Abdur-Ra 2 KyeRon Lindsa 4 Jusaun Holt | F s C c c c c c c c c c c c c c c c c c c c | Min 29:07 18:13 27:53 22:09 14:37 13:00 18:55 25:23 09:45 14:23 | FG M·A 6-6 9-9 4-10 1-6 0-4 0-0 2-3 3-8 2-4 0-3 | 3P M-A 0-0 2-4 0-2 0-2 0-0 1-2 1-4 0-0 0-2 | M-A 3-4 0-1 0-0 5-6 0-0 0-0 4-4 5-5 0-0 0-0 | OR 1 1 0 1 0 0 0 3 2 0 | NR TOT 3 4 5 6 1 1 1 2 1 1 3 3 8 11 1 3 2 2 | PF FD 2 4 1 2 1 0 0 4 0 0 1 3 3 3 0 0 2 1 | 15 18 10 7 0 0 9 12 4 0 | AS 2 1 5 0 1 0 4 1 0 0 0 | TO 2 4 3 1 0 0 1 1 0 0 0 | ST 8 8 2 0 0 0 3 1 0 0 0 0 0 0 2 1 0 0 0 1 0 0 0 0 0 0 0 0 0 0 0 0 0 0 0 | locks +/- 0 8 0 12 1 22 0 -7 1 -5 0 -4 0 2 1 20 1 8 0 15 | 1 st FG% 3PT% FT% 2 nd FG% 3PT% FT% GM FG% 3PT% FT% | 15-30 2-8 9-11 12-24 2-9 10-11 27-54 4-17 19-22 | 50.0% 25.0% 81.8% 50.0% 22.2% 90.9% 50.0% 23.5% 86.4% | 3 1 4 22 35 0 5 12 51 Tear | Cameron Cc Jalen Warley Caleb Mills Darin Green Matthew Cle Chandler Ja De'Ante Gre Tom House Sola Adebis m | / Jr. iveland ckson en | Min G 33:4 G 38:4 G 38:3 G 34:3 06:1 06:4 08:0 02:0 | FC M-J D5 8-1 42 4-5 46 6-1 32 3-1 34 6-1 88 0-0 18 0-0 18 0-0 18 0-1 07 0-0 27-5 | G S S A M M 13 0 5 13 2 1 13 2 1 14 3 0 0 0 0 11 0 0 0 0 0 0 0 0 | P +A +2 +0 -7 -8 -4 -0 -0 -0 -1 +0 +0 -0 -1 +0 -0 -1 -0 -1 -0 -1 -1 -1 -1 -1 -1 -1 -1 -1 -1 | M-A 2-2 1-1 4-4 0-0 4-5 0-0 0-0 1-2 0-0 | OR DR 2 5 2 1 0 2 0 3 2 10 0 0 0 0 0 0 0 0 0 0 1 1 | 7 3 2 3 2 3 12 0 12 0 0 0 0 0 0 2 | |
| NO. Name 12 Matthew-Alexa Moncrieffe 23 Braelen Bridge 0 Terry Roberts 3 Kario Quendc 13 Mardrez McBr 5 Frank Anselem 11 Justin Hill 1 Jabri Abdur-Re 2 KyeRon Linds: 4 Jusaun Holt 15 Jaliyn Ingram | F s C c c c c c c c c c c c c c c c c c c c | Min 29:07 18:13 27:53 22:09 14:37 13:00 18:55 25:23 09:45 | FG M-A 6-6 9-9 4-10 1-6 0-4 0-0 2-3 3-8 2-4 | 3P M-A 0-0 2-4 0-2 0-2 0-2 0-0 1-2 1-4 0-0 | M-A 3-4 0-1 0-0 5-6 0-0 0-0 4-4 5-5 0-0 | OR 1 1 0 1 0 0 0 3 2 0 0 | NR TOT 3 4 5 6 1 1 1 2 1 1 3 3 8 11 1 3 2 2 1 1 | PF FD 2 4 1 2 1 2 1 0 0 4 0 0 1 3 3 3 0 0 | 15 18 10 7 0 9 12 4 0 2 | AS 2 1 5 0 1 0 4 1 0 4 1 0 | TO 2 4 3 1 0 0 1 1 0 0 1 1 0 0 1 | ST B B 2 0 0 0 3 1 0 0 0 0 0 0 0 0 0 2 1 0 0 0 1 0 | locks +/- 0 8 0 12 1 22 0 -7 1 -5 0 -4 0 2 1 20 1 8 0 15 | 1 st FG% 3PT% FT% 2 nd FG% 3PT% FT% GM FG% 3PT% FT% | 15-30 2-8 9-11 12-24 2-9 10-11 27-54 4-17 19-22 | 50.0% 25.0% 81.8% 50.0% 22.2% 90.9% 50.0% 23.5% 86.4% | 3 1 4 22 35 0 5 12 51 Tear Tota | Cameron Co Jalen Warley Caleb Mills Darin Greem Matthew Cle Chandler Ja De'Ante Gre Tom House Sola Adebis m | / Jr. vveland ckson en ND | Min F 31:0 G 33:4 G 38:3 G 34:3 06:1 06:4 08:0 02:0 | FC M-J 5 8-1 42 4-5 46 6-1 32 3-1 34 6-1 18 0-0 18 0-0 18 0-0 18 0-0 18 0-1 18 0-1 | 3 3 A M- 13 0- 5 0- 13 2- 14 3- 0 0- 14 3- 0 0- 1 0- 0 0- 57 7-: | P +A +2 +0 -7 -8 -4 -0 -0 -0 -1 +0 +0 -0 -1 +0 -0 -1 -0 -1 -0 -1 -1 -1 -1 -1 -1 -1 -1 -1 -1 | M-A 2-2 1-1 4-4 0-0 4-5 0-0 0-0 1-2 0-0 2-14 | OR DR 2 5 2 1 0 2 0 3 2 10 0 0 0 0 0 0 0 0 0 0 1 1 | a ton 7 3 2 3 2 3 3 0 12 0 0 0 0 0 0 0 0 0 0 2 2 9 | |
| NO. Name 12 Matthew-Alexa 23 Braelen Bridge 0 Terry Roberts 3 Kario Oquenda 13 Mardrez MoBr 5 Frank Anselen 11 Justin Hill 1 Jabri Abdur-Re 2 KyeRon Linds: 4 Jusaun Holt 15 Jailyn Ingram Team | F s C c c c c c c c c c c c c c c c c c c c | Min 29:07 18:13 27:53 22:09 14:37 13:00 18:55 25:23 09:45 14:23 09:45 14:23 06:35 | FG M-A 6-6 9-9 4-10 1-6 0-4 0-0 2-3 3-8 2-4 0-3 0-1 | 3P M-A 0-0 2-4 0-2 0-2 0-2 0-0 1-2 1-4 0-0 0-2 0-1 | M-A 3-4 0-1 0-0 5-6 0-0 0-0 4-4 5-5 0-0 0-0 0-0 2-2 | OR 1 1 0 1 0 0 0 3 2 0 0 0 0 | NR TOT 3 4 5 6 1 1 1 2 1 1 3 3 8 11 1 3 2 2 1 1 0 0 | PF FD 2 4 1 2 1 0 0 4 0 0 1 3 3 3 0 0 2 1 | 15 18 10 7 0 9 12 4 0 2 0 | AS 2 1 5 0 1 0 4 1 0 0 0 0 | TO 2 4 3 1 0 0 1 1 1 0 0 1 1 | ST B B 2 0 0 0 3 1 0 0 0 0 0 0 0 0 1 0 0 0 1 0 0 0 1 0 | locks +/- 0 8 0 122 1 22 0 -7 1 -5 0 -4 0 2 1 20 1 8 0 15 0 4 | 1 st FG% 3PT% FT% 2 nd FG% 3PT% FT% GM FG% 3PT% FT% | 15-30 2-8 9-11 12-24 2-9 10-11 27-54 4-17 19-22 | 50.0% 25.0% 81.8% 50.0% 22.2% 90.9% 50.0% 23.5% 86.4% | 3 1 4 22 35 0 5 12 51 Tear Tota | Cameron Cc Jalen Warley Caleb Mills Darin Green Matthew Cle Chandler Ja De'Ante Gre Tom House Sola Adebis m | / Jr. vveland ckson en ND 11 (1 st 10:4 | Min F 31:0 G 33:4 G 38:3 G 34:3 06:1 06:4 08:0 02:0 F H) 8 (2 ⁿ | n FC n M-J 5 8-1 42 4-5 46 6-1 32 3-1 34 6-1 88 0-0 18 0-0 19 0-0 1000000000000000000000000000000000 | 3 3 A M 13 0- 5 0- 13 2- 14 3- 14 3- 0 0- 1 0- 0 0- 57 7-: | P +A 1 +2 : +0 - -7 - -8 1 -8 1 -8 1 -0 1 | M-A 2-2 1-1 4-4 0-0 4-5 0-0 0-0 1-2 0-0 2-14 | OR DR 2 5 2 1 0 2 0 3 2 10 0 0 0 0 0 0 0 0 1 1 7 22 | a ton 7 3 2 3 3 0 12 0 0 0 0 0 0 0 0 0 0 2 2 29 | |
| NO. Name 12 Matthew-Alexa 23 Braelen Bridge 0 Terry Roberts 3 Kario Oquenda 13 Mardrez MoBr 5 Frank Anselen 11 Justin Hill 1 Jabri Abdur-R: 2 KyeRon Linds: 4 Jusaun Holt 15 Jailyn Ingram Team | F s C c c c c c c c c c c c c c c c c c c c | Min 29:07 18:13 27:53 22:09 14:37 13:00 18:55 25:23 09:45 14:23 09:45 14:23 06:35 | FG M·A 6-6 9-9 4-10 1-6 0-4 0-0 2-3 3-8 2-4 0-3 | 3P M-A 0-0 2-4 0-2 0-2 0-0 1-2 1-4 0-0 0-2 | M-A 3-4 0-1 0-0 5-6 0-0 0-0 4-4 5-5 0-0 0-0 0-0 2-2 | OR 1 1 0 1 0 0 0 3 2 0 0 | NR TOT 3 4 5 6 1 1 1 2 1 1 3 3 8 11 1 3 2 2 1 1 0 0 | PF FD 2 4 1 2 1 0 0 4 0 0 1 3 3 3 0 0 2 1 | 15 18 10 7 0 9 12 4 0 2 0 | AS 2 1 5 0 1 0 4 1 0 0 0 0 1 14 | TO 2 4 3 1 0 0 1 1 1 0 0 1 1 1 1 1 1 | ST B 2 0 0 0 3 1 0 0 0 0 0 0 0 0 0 0 1 0 0 0 1 0 0 0 1 0 0 0 8 3 | locks +/- 0 8 0 12 1 22 0 -7 1 -5 0 -7 1 2 1 20 1 20 1 20 1 8 0 15 0 4 4 15 | 1 st FG% 3PT% FT% 2 nd FG% 3PT% FT% GM FG% 3PT% FT% | 15-30 2-8 9-11 12-24 2-9 10-11 27-54 4-17 19-22 | 50.0% 25.0% 81.8% 50.0% 22.2% 90.9% 50.0% 23.5% 86.4% | 3 1 4 22 35 0 5 12 51 Tear Tota Bigg | Cameron Co Jalen Warley Caleb Mills Darin Greem Matthew Cle Chandler Ja De'Ante Gre Tom House Sola Adebis m | / Jr. vveland ckson en <u>ND</u> 11 (1 st 10:4 | Min F 31:0 G 33:4 G 38:3 G 34:3 06:1 06:4 08:0 02:0 F H) 8 (2 ⁿ | FC n M-J 5 8-1 2 4-5 46 6-1 32 3-1 34 6-1 8 0-0 8 0-1 07 0-0 27-5 SU | 3 3 A M 13 0- 5 0- 13 2- 14 3- 14 3- 0 0- 1 0- 0 0- 57 7-: | IP I I-2 : I-0 : I-3 : I-4 I I-7 : I-8 I I-4 I I-7 : I-4 I I-0 I I-0 I I-1 I I-0 I I-1 I I-0 I I-1 I I-1 I I-1 I I-1 I I-1 I I-22 I III IIIIIIIIIIIIIIIIIIIIIIIIIIIIIIIIIIII | M-A 2-2 1-1 4-4 0-0 4-5 0-0 0-0 1-2 0-0 2-14 | OR DR 2 5 2 1 0 2 0 3 2 10 0 0 0 0 0 0 0 0 1 1 7 22 | R TOT 7 3 2 2 3 2 3 2 3 2 3 3 12 3 0 12 0 0 0 0 2 29 ID F 7 | |
| NO. Name 12 Matthew-Alexa 23 Braelen Bridge 0 Terry Roberts 3 Kario Oquenda 13 Mardrez MoBr 5 Frank Anselen 11 Justin Hill 1 Jabri Abdur-Re 2 KyeRon Linds: 4 Jusaun Holt 15 Jailyn Ingram Team | s C G ide C ihim ahim | Min 29:07 18:13 27:53 22:09 14:37 13:00 18:55 25:23 09:45 14:23 06:35 | FG M-A 6-6 9-9 4-10 1-6 0-4 0-0 2-3 3-8 2-4 0-3 0-1 27-54 | 3P M-A 0-0 2-4 0-2 0-2 0-2 0-0 1-2 1-4 0-0 0-2 0-1 | M-A 3-4 0-1 0-0 5-6 0-0 0-0 4-4 5-5 0-0 0-0 0-0 2-2 | OR 1 1 0 1 0 0 0 3 2 0 0 0 0 | NR TOT 3 4 5 6 1 1 1 2 1 1 3 3 8 11 1 3 2 2 1 1 0 0 | PF FD 2 4 1 2 1 0 0 4 0 0 1 3 3 3 0 0 2 1 | 15 18 10 7 0 9 12 4 0 2 0 | AS 2 1 5 0 1 0 4 1 0 0 0 0 1 14 | TO 2 4 3 1 0 0 1 1 1 0 0 1 1 1 1 1 | ST B 2 0 0 0 3 1 0 0 0 0 0 0 0 0 0 0 1 0 0 0 1 0 0 0 1 0 0 0 8 3 | locks +/- 0 8 0 122 1 22 0 -7 1 -5 0 -4 0 2 1 20 1 8 0 15 0 4 | 1 st FG% 3PT% FT% 2 nd FG% 3PT% FT% GM FG% 3PT% FT% | 15-30 2-8 9-11 12-24 2-9 10-11 27-54 4-17 19-22 | 50.0% 25.0% 81.8% 50.0% 22.2% 90.9% 50.0% 23.5% 86.4% | 3 1 4 22 35 0 5 12 51 Tear Tota Bigg Best | Cameron Cd Jalen Warley Caleb Mills Darin Green Matthew Cle Chandier Ja De'Ante Gre Tom House Sola Adebis m Is gest lead I Scoring Ru d Changes | / Jr. vveland ckson en ND 11 (1 st 10:4 | Min F 31:0 G 33:4 G 38:3 G 34:3 06:1 06:4 08:0 02:0 7 7 1) 8 (2 ⁰ 1) 8(1 st 12 | n FC n M-J 5 8-1 42 4-5 46 6-1 32 3-1 34 6-1 88 0-0 18 0-0 19 0-0 1000000000000000000000000000000000 | 3 3 3 A M M 13 0 0 13 2: 1 13 2: 1 14 3: 0 0 0: 0: 0 0: 0: 11 0: 0: 57 7.4 Point Paint Sect | ip i -2 : -0 : -3 : -4 : -0 : :-1 : :-0 : :-1 : :-1 : | M-A 2-2 1-1 1-1 4-4 0-0 4-5 0-0 0-0 1-2 0-0 2-14 2-14 rom srs | OR DR 2 5 2 1 0 2 0 3 2 10 0 0 0 0 0 0 0 0 1 1 7 22 0 3 0 0 1 1 7 22 0 3 100 4 | R TOT 7 3 2 3 3 12 3 12 0 12 0 0 0 0 2 29 1D F 7 34 4 1 | |
| NO. Name 12 Matthew-Alexa Moncrieffe 23 Braelen Bridge 0 Terry Roberts 3 Kario Oquendd 13 Mardrez McBr 5 Frank Anselern 11 Justin Hill 1 Jabri Abdur-Ra 2 KyeRon Lindsz 4 Jussaun Holt 15 Jailyn Ingram Tetals | s C G de C h him ay ND | Min 29:07 18:13 27:53 22:09 14:37 13:00 18:55 25:23 09:45 14:23 09:45 14:23 06:35 | FG M-A 6-6 9-9 4-10 1-6 0-4 0-0 2-3 3-8 2-4 0-3 0-1 27-54 | 3P M-A 0-0 2-4 0-2 0-2 0-2 0-0 1-2 1-4 0-0 0-2 0-1 4-17 | M-A 3-4 0-1 0-0 5-6 0-0 0-0 4-4 5-5 0-0 0-0 0-0 2-2 | OR 1 1 1 0 1 0 0 0 3 2 0 0 0 8 2 0 0 0 8 2 | NR TOT 3 4 5 6 1 1 1 2 1 1 3 3 8 11 1 3 2 2 1 1 0 0 | PF FD 2 4 1 2 1 0 0 4 0 0 1 3 3 3 0 0 2 1 1 1 1 1 | 15 18 10 7 0 9 9 12 4 0 2 0 77 | AS 2 1 5 0 1 0 4 1 0 0 0 0 1 4 1 5 0 1 5 0 1 5 0 1 0 4 1 5 0 1 5 0 1 5 0 1 5 0 1 5 0 1 5 0 1 5 0 1 5 5 1 5 5 5 5 | TO 2 4 3 1 0 0 1 1 1 0 0 1 1 1 1 4 cchnic | ST B 2 0 0 0 3 1 0 0 0 0 0 1 0 0 1 0 0 0 1 0 0 0 1 0 0 0 1 0 0 0 1 0 0 0 1 0 0 0 0 0 0 0 0 0 0 0 0 0 0 0 0 0 0 0 0 0 0 0 0 0 0 0 0 0 0 0 0 0 0 0 | locks +/- 0 8 0 12 1 -22 0 -7 1 -5 0 -4 0 2 1 20 1 20 1 20 1 8 0 15 0 4 15 15 4 15 | 1 st FG% 3PT% FT% 2 nd FG% 3PT% FT% GM FG% 3PT% FT% | 15-30 2-8 9-11 12-24 2-9 10-11 27-54 4-17 19-22 | 50.0% 25.0% 81.8% 50.0% 22.2% 90.9% 50.0% 23.5% 86.4% | 3 1 4 22 35 0 5 12 51 Tear Tota Bigg Best Leac Time | Cameron Cd Jalen Warle Caleb Mills Darin Green Matthew Clc Chandler Ja De'Ante Gre Tom House Sola Adebis m Is gest lead Is Scoring Ru d Changes es Tied | / Jr. weland ckson en 11 (1 st 10:4 n 11(1 st 12:2 | Min F 31:0 G 33:4 G 38:3 G 38:3 O6:1 06:4 08:0 02:0 7 F H) 8 (2 ⁰ 1) 8(1 st 12 2 | FC M-J5 8-1 12 4-5 16 6-1 12 4-5 16 6-1 12 4-5 12 4-5 | 3 3 3 A M M 13 0 0 55 0 13 2- 11 2- 2- 13 0 0 0 0 0 0 0 11 0 0 0 57 7.4 7.4 Point Point <td colspa="</td"><td>IP I I-A I I-2 2 I-0 I I-2 1 I-4 I I-0 I I-1 I I-0 I I-1 I I-1 I</td><td>M-A 2-2 1-1 1-1 4-4 0-0 4-5 0-0 0-0 1-2 0-0 2-14 2-14 rom srs</td><td>OR DR 2 5 2 1 0 2 0 3 2 10 0 0 0 0 0 0 0 0 0 0 1 1 7 22 NI 7 34 7 34 8</td><td>R TOT 7 3 2 2 0 12 0 0 2 29 ID F 7 34 4 8</td></td> | <td>IP I I-A I I-2 2 I-0 I I-2 1 I-4 I I-0 I I-1 I I-0 I I-1 I I-1 I</td> <td>M-A 2-2 1-1 1-1 4-4 0-0 4-5 0-0 0-0 1-2 0-0 2-14 2-14 rom srs</td> <td>OR DR 2 5 2 1 0 2 0 3 2 10 0 0 0 0 0 0 0 0 0 0 1 1 7 22 NI 7 34 7 34 8</td> <td>R TOT 7 3 2 2 0 12 0 0 2 29 ID F 7 34 4 8</td> | IP I I-A I I-2 2 I-0 I I-2 1 I-4 I I-0 I I-1 I I-0 I I-1 I I-1 I | M-A 2-2 1-1 1-1 4-4 0-0 4-5 0-0 0-0 1-2 0-0 2-14 2-14 rom srs | OR DR 2 5 2 1 0 2 0 3 2 10 0 0 0 0 0 0 0 0 0 0 1 1 7 22 NI 7 34 7 34 8 | R TOT 7 3 2 2 0 12 0 0 2 29 ID F 7 34 4 8 |
| NO. Name 12 Matthew-Alexa Moncrieffe 23 Braelen Bridge 0 Terry Roberts 3 Kario Oquendo 13 Mardrez McBr 5 Frank Anselern 11 Justin Hill 1 Jabin Abdu-Ra 2 KyeRon Lindsa 4 Jusaun Hot 15 Jailyn Ingram Team Totals | s C G ide C ihim ahim | Min 29:07 18:13 27:53 22:09 14:37 13:00 18:55 25:23 09:45 14:23 09:45 14:23 06:35 | FG M-A 6-6 9-9 4-10 1-6 0-4 0-4 0-0 2-3 3-8 2-4 0-3 0-1 27-54 | 3P M-A 0-0 2-4 0-2 0-2 0-2 0-0 1-2 1-4 0-0 0-2 0-1 4-17 | M-A 3-4 0-1 0-0 5-6 0-0 0-0 4-4 5-5 0-0 0-0 2-2 19-22 s from | OR 1 1 0 1 0 0 3 2 0 0 0 8 2 0 1 0 0 8 2 | NR TOT 3 4 5 6 1 1 1 2 1 1 3 3 8 11 1 3 2 2 1 1 0 0 27 35 | PF FD 2 4 1 2 1 0 0 4 0 0 1 3 3 3 0 2 1 1 11 18 | 15 18 10 7 0 9 9 12 4 0 2 0 77 | AS 2 1 5 0 1 0 4 1 0 0 0 0 1 4 1 1 0 0 0 0 0 1 4 1 5 0 0 1 0 4 1 1 0 1 0 4 1 1 0 0 1 0 0 1 0 0 1 0 0 1 0 0 1 0 | TO 2 4 3 1 0 0 1 1 0 0 1 1 1 0 0 1 1 1 0 0 1 1 1 0 0 1 1 1 0 0 0 1 1 1 0 0 0 1 1 0 0 0 1 1 0 0 0 1 1 0 0 0 1 1 0 0 0 1 1 0 0 0 1 1 0 0 0 1 1 0 0 0 1 1 0 0 0 1 1 0 0 0 1 1 0 0 0 0 1 1 0 0 0 0 1 1 0 0 0 0 1 1 1 0 0 0 0 0 1 1 1 0 0 0 0 0 0 0 0 0 0 0 0 0 | ST B B 2 0 0 3 1 0 0 0 0 0 0 2 1 0 0 0 0 1 0 0 0 0 1 0 0 0 1 0 0 0 1 0 0 0 5 5 5 5 5 5 5 5 5 5 5 5 5 5 5 5 5 | locks +/- 0 8 0 12 1 22 0 -7 1 -5 0 -4 0 2 1 20 1 20 1 20 1 20 1 20 1 20 1 20 1 20 1 20 1 20 1 20 1 20 1 20 1 20 4 15 uls::NONE ng | 1 st FG% 3PT% FT% 2 nd FG% 3PT% FT% GM FG% 3PT% FT% | 15-30 2-8 9-11 12-24 2-9 10-11 27-54 4-17 19-22 | 50.0% 25.0% 81.8% 50.0% 22.2% 90.9% 50.0% 23.5% 86.4% | 3 1 4 22 35 0 5 12 51 Tear Tota Bigg Best Leac Time | Cameron Cd Jalen Warley Caleb Mills Darin Green Matthew Cle Chandier Ja De'Ante Gre Tom House Sola Adebis m Is gest lead I Scoring Ru d Changes | / Jr. vveland ckson en ND 11 (1 st 10:4 | Min F 31:0 G 33:4 G 38:3 G 38:3 O6:1 06:4 08:0 02:0 7 F H) 8 (2 ⁰ 1) 8(1 st 12 2 | n FC n M-J 5 8-1 42 4-5 46 6-1 32 3-1 34 6-1 88 0-0 18 0-0 19 0-0 1000000000000000000000000000000000 | 3 3 3 A M M 13 0 0 55 0 13 2- 11 2- 2- 13 0 0 0 0 0 0 0 11 0 0 0 57 7.4 7.4 Point Point <td colspa="</td"><td>ip i -2 : -0 : -3 : -4 : -0 : :-1 : :-0 : :-1 : :-1 :</td><td>M-A 2-2 1-1 1-1 4-4 0-0 4-5 0-0 0-0 1-2 0-0 2-14 2-14 rom srs</td><td>OR DR 2 5 2 1 0 2 0 3 2 10 0 0 0 0 0 0 0 0 1 1 7 22 0 3 0 0 1 1 7 22 0 3 100 4</td><td>R TOT 7 3 2 2 0 12 0 0 2 29 ID F 7 34 4 8</td></td> | <td>ip i -2 : -0 : -3 : -4 : -0 : :-1 : :-0 : :-1 : :-1 :</td> <td>M-A 2-2 1-1 1-1 4-4 0-0 4-5 0-0 0-0 1-2 0-0 2-14 2-14 rom srs</td> <td>OR DR 2 5 2 1 0 2 0 3 2 10 0 0 0 0 0 0 0 0 1 1 7 22 0 3 0 0 1 1 7 22 0 3 100 4</td> <td>R TOT 7 3 2 2 0 12 0 0 2 29 ID F 7 34 4 8</td> | ip i -2 : -0 : -3 : -4 : -0 : :-1 : :-0 : :-1 : :-1 : | M-A 2-2 1-1 1-1 4-4 0-0 4-5 0-0 0-0 1-2 0-0 2-14 2-14 rom srs | OR DR 2 5 2 1 0 2 0 3 2 10 0 0 0 0 0 0 0 0 1 1 7 22 0 3 0 0 1 1 7 22 0 3 100 4 | R TOT 7 3 2 2 0 12 0 0 2 29 ID F 7 34 4 8 |
| NO. Name 12 Matthew-Alexe: Moncrieffe 23 Braden Bridge 0 Terry Roberts 3 Karlo Oquendo 13 Mardroz McBr 5 Frank Anselen 1 Justin Hill 1 Justin Hill 1 Justin Hill 2 Kyr&Ron Links: 4 Jusaun Holt 15 Jailyn Ingram Team Totals Biggest lead Best Scoring Run | s C G de C h him ay ND | Min 29:07 18:13 27:53 22:09 14:37 13:00 18:55 25:23 09:45 14:23 09:45 14:23 06:35 | FG M-A 6-6 9-9 4-10 1-6 0-4 0-4 0-0 2-3 3-8 2-4 0-3 0-1 27-54 27-54 | 3P M-A 0-0 2-4 0-2 0-2 0-2 0-2 0-2 0-2 1-2 1-4 0-0 0-2 0-1 1-2 1-4 0-0 0-2 0-1 1-2 1-4 7 0-0 0-2 9-0-1 0-2 9-0 1-2 9-2 9-2 9-2 9-2 9-2 9-2 9-2 9-2 9-2 9 | M-A 3-4 0-1 0-0 5-6 0-0 0-0 4-4 5-5 0-0 0-0 2-2 19-22 s from | OR 1 1 0 1 0 0 3 2 0 0 0 8 2 0 0 0 8 2 0 1 0 0 1 0 1 0 1 0 1 0 1 0 0 1 0 0 1 0 1 0 0 1 0 1 0 0 1 0 0 1 0 0 1 1 1 1 1 1 1 1 1 1 1 1 1 1 1 1 1 1 1 1 | NR TOT 3 4 5 6 1 1 1 1 1 1 1 1 3 3 8 11 1 3 2 2 1 1 0 0 27 35 ND UC 177 1 22 4 | PF FD 2 4 1 2 1 2 1 2 1 0 0 4 0 0 1 3 3 3 0 0 2 1 1 1 1 1 | 15 18 10 7 0 9 9 12 4 0 2 2 0 12 4 0 2 77 | AS 2 1 5 0 1 0 4 1 0 0 0 0 1 4 1 5 0 1 5 0 1 0 4 1 5 0 1 0 0 0 0 0 1 5 0 0 1 1 5 0 0 1 5 0 0 1 5 0 0 1 5 5 0 0 1 5 5 0 0 1 5 5 5 5 | TO 2 4 3 1 0 0 1 1 1 0 0 1 1 1 1 4 cchnic 2nc | ST B B B B B C <thc< th=""> C <thc< th=""> <thc< th=""></thc<></thc<></thc<> | locks +/- 0 8 0 122 1 22 0 -7 1 -5 0 -4 0 1 21 22 1 20 1 -7 1 -5 0 -4 0 15 0 4 15 -14 -13::NONE | 1 st FG% 3PT% FT% 2 nd FG% 3PT% FT% GM FG% 3PT% FT% | 15-30 2-8 9-11 12-24 2-9 10-11 27-54 4-17 19-22 | 50.0% 25.0% 81.8% 50.0% 22.2% 90.9% 50.0% 23.5% 86.4% | 3 1 4 22 35 0 5 12 51 Tear Tota Bigg Best Leac Time | Cameron Cd Jalen Warle Caleb Mills Darin Green Matthew Clc Chandler Ja De'Ante Gre Tom House Sola Adebis m Is gest lead Is Scoring Ru d Changes es Tied | / Jr. weland ckson en 11 (1 st 10:4 n 11(1 st 12:2 | Min F 31:0 G 33:4 G 38:3 G 38:3 O6:1 06:4 08:0 02:0 7 F H) 8 (2 ⁰ 1) 8(1 st 12 2 | FC M-J5 8-1 12 4-5 16 6-1 12 4-5 16 6-1 12 4-5 12 4-5 | 3 3 3 A M M 13 0 0 55 0 13 2- 11 2- 2- 13 0 0 0 0 0 0 0 11 0 0 0 57 7.4 7.4 Point Point <td colspa="</td"><td>IP I I-A I I-2 2 I-0 I I-2 1 I-4 I I-0 I I-1 I I-0 I I-1 I I-1 I</td><td>M-A 2-2 1-1 1-1 4-4 0-0 4-5 0-0 0-0 1-2 0-0 2-14 2-14 rom srs</td><td>OR DR 2 5 2 1 0 2 0 3 2 10 0 0 0 0 0 0 0 0 0 0 1 1 7 22 NI 7 34 7 34 8</td><td>R TOT 7 3 2 2 0 12 0 0 2 29 ID F 7 34 4 8</td></td> | <td>IP I I-A I I-2 2 I-0 I I-2 1 I-4 I I-0 I I-1 I I-0 I I-1 I I-1 I</td> <td>M-A 2-2 1-1 1-1 4-4 0-0 4-5 0-0 0-0 1-2 0-0 2-14 2-14 rom srs</td> <td>OR DR 2 5 2 1 0 2 0 3 2 10 0 0 0 0 0 0 0 0 0 0 1 1 7 22 NI 7 34 7 34 8</td> <td>R TOT 7 3 2 2 0 12 0 0 2 29 ID F 7 34 4 8</td> | IP I I-A I I-2 2 I-0 I I-2 1 I-4 I I-0 I I-1 I I-0 I I-1 I I-1 I | M-A 2-2 1-1 1-1 4-4 0-0 4-5 0-0 0-0 1-2 0-0 2-14 2-14 rom srs | OR DR 2 5 2 1 0 2 0 3 2 10 0 0 0 0 0 0 0 0 0 0 1 1 7 22 NI 7 34 7 34 8 | R TOT 7 3 2 2 0 12 0 0 2 29 ID F 7 34 4 8 |
| NO. Name 12 Mathew-Alexx Monorieffe 23 Braden Bridge 0 Tarry Roberts 0 Karlo Quende 13 Mardrez McBr 13 Mardrez McBr 14 Justin Hill 14 Justin Hill 15 Jallyn Ingram Tetals Biggest lead Best Scoring Run Lead Changes | F C C C C C C C C C C C C C C C C C C C | Min 2 9:07 1 18:13 2 7:53 2 2:09 1 4:37 1 3:00 1 8:55 2 5:23 0 9:45 1 4:23 0 6:35 UGA 18 (2 nd 1 11(2 nd 4 | FG M-A 6-6 9-9 4-10 1-6 0-4 0-0 2-3 3-8 2-4 0-3 0-1 27-54 27-54 | 3P M-A 0-0 2-4 0-2 0-2 0-2 0-2 0-2 1-2 1-4 0-0 0-2 0-1 1-2 1-4 1-4 1-4 1-7 Points Turno Paint Secon | M-A 3-4 0-1 0-0 5-6 0-0 0-0 4-4 5-5 0-0 0-0 2-2 19-22 s from overs | 0 R I 1 1 0 1 0 0 3 2 0 0 0 8 2 0 0 0 8 2 0 0 0 0 1 0 0 0 0 0 0 0 0 0 0 0 0 0 | NR TOT 3 4 5 6 1 1 1 2 1 1 3 3 8 11 1 3 2 2 1 1 0 0 27 35 ND UC 17 1 22 4 5 1 | PF FD 2 4 1 2 1 0 0 4 0 0 0 0 1 3 3 3 0 0 2 1 1 1 11 18 33 3 11 18 34 P4 7 0 1 1 | 15 18 10 7 0 9 9 12 4 0 2 0 77 | AS 2 1 5 0 1 0 4 1 0 0 0 0 1 4 1 1 0 0 0 0 0 1 4 1 5 0 0 1 0 4 1 1 0 1 0 4 1 1 0 0 1 0 0 1 0 0 1 0 0 1 0 0 1 0 | TO 2 4 3 1 0 0 1 1 0 0 1 1 1 0 0 1 1 1 0 0 1 1 1 0 0 1 1 1 0 0 0 1 1 1 0 0 0 1 1 0 0 0 1 1 0 0 0 1 1 0 0 0 1 1 0 0 0 1 1 0 0 0 1 1 0 0 0 1 1 0 0 0 1 1 0 0 0 1 1 0 0 0 1 1 0 0 0 0 1 1 0 0 0 0 1 1 0 0 0 0 1 1 1 0 0 0 0 0 1 1 1 0 0 0 0 0 0 0 0 0 0 0 0 0 | ST B B B B B C <thc< th=""> C <thc< th=""> <thc< th=""></thc<></thc<></thc<> | locks +/- 0 8 0 122 1 22 0 -7 1 -5 0 -4 0 1 21 22 1 20 1 -7 1 -5 0 -4 0 15 0 4 15 -14 -13::NONE | 1 st FG% 3PT% FT% 2 nd FG% 3PT% FT% GM FG% 3PT% FT% | 15-30 2-8 9-11 12-24 2-9 10-11 27-54 4-17 19-22 | 50.0% 25.0% 81.8% 50.0% 22.2% 90.9% 50.0% 23.5% 86.4% | 3 1 4 22 35 0 5 12 51 Tear Tota Bigg Best Leac Time | Cameron Cd Jalen Warle Caleb Mills Darin Green Matthew Clc Chandler Ja De'Ante Gre Tom House Sola Adebis m Is gest lead Is Scoring Ru d Changes es Tied | / Jr. weland ckson en 11 (1 st 10:4 n 11(1 st 12:2 | Min F 31:0 G 33:4 G 38:3 G 38:3 O6:1 06:4 08:0 02:0 7 F H) 8 (2 ⁰ 1) 8(1 st 12 2 | FC M-J5 8-1 12 4-5 16 6-1 12 4-5 16 6-1 12 4-5 12 4-5 | 3 3 3 A M M 13 0 0 55 0 13 2- 11 2- 2- 13 0 0 0 0 0 0 0 11 0 0 0 57 7.4 7.4 Point Point <td colspa="</td"><td>IP I I-A I I-2 2 I-0 I I-2 1 I-4 I I-0 I I-1 I I-0 I I-1 I I-1 I</td><td>M-A 2-2 1-1 1-1 4-4 0-0 4-5 0-0 0-0 1-2 0-0 2-14 2-14 rom srs</td><td>OR DR 2 5 2 1 0 2 0 3 2 10 0 0 0 0 0 0 0 0 0 0 1 1 7 22 NI 7 34 7 34 8</td><td>R TOT 7 3 2 2 0 12 0 0 2 29 ID F 7 34 4 8</td></td> | <td>IP I I-A I I-2 2 I-0 I I-2 1 I-4 I I-0 I I-1 I I-0 I I-1 I I-1 I</td> <td>M-A 2-2 1-1 1-1 4-4 0-0 4-5 0-0 0-0 1-2 0-0 2-14 2-14 rom srs</td> <td>OR DR 2 5 2 1 0 2 0 3 2 10 0 0 0 0 0 0 0 0 0 0 1 1 7 22 NI 7 34 7 34 8</td> <td>R TOT 7 3 2 2 0 12 0 0 2 29 ID F 7 34 4 8</td> | IP I I-A I I-2 2 I-0 I I-2 1 I-4 I I-0 I I-1 I I-0 I I-1 I I-1 I | M-A 2-2 1-1 1-1 4-4 0-0 4-5 0-0 0-0 1-2 0-0 2-14 2-14 rom srs | OR DR 2 5 2 1 0 2 0 3 2 10 0 0 0 0 0 0 0 0 0 0 1 1 7 22 NI 7 34 7 34 8 | R TOT 7 3 2 2 0 12 0 0 2 29 ID F 7 34 4 8 |
| 12 Mathew-Nexs Moncrieffe 23 Bracken Bridge 0 Terry Roberts 3 Kario Oquend 3 Mardrez McBr 5 Frank Anselen 11 Jabri Abdur-Re 2 KyeRon Linds 4 Jusaun Holt 15 Jailyn Ingram Team Totals Biggest lead Best Scoring Run | F S C C C C O C C ide C I ahim ay S I (1 st 14:17) S (1 st 14:17) 7(2 nd 7:43) S | Min 2 9:07 1 18:13 2 7:53 2 2:09 1 4:37 1 3:00 1 8:55 2 5:23 0 9:45 1 4:23 0 6:35 UGA 18 (2 nd 1 11(2 nd 4 | FG M-A 6-6 9-9 4-10 1-6 0-4 0-0 2-3 3-8 2-4 0-3 0-1 27-54 1 1 1 1 1 1 1 1 1 1 1 1 1 | 3P M-A 0-0 2-4 0-2 0-2 0-2 0-2 0-2 1-2 1-4 0-0 0-2 0-1 1-2 1-4 1-4 1-4 1-7 Points Turno Paint Secon | M-A 3-4 0-1 0-0 5-6 0-0 0-0 4-4 5-5 0-0 0-0 2-2 19-22 s from wers a from b from b fr | 0 R I 1 1 0 1 0 0 3 2 0 0 0 8 2 0 0 0 8 2 0 0 0 0 1 0 0 0 0 0 0 0 0 0 0 0 0 0 | NR TOT 3 4 5 6 1 1 1 1 1 1 1 1 3 3 8 11 1 3 2 2 1 1 0 0 27 35 ND UC 177 1 22 4 | PF FD 2 4 1 2 1 1 0 0 0 0 0 0 1 3 3 3 0 0 2 1 11 11 11 11 | 15 18 10 7 0 9 9 12 4 0 2 2 0 12 4 0 2 77 | AS 2 1 5 0 1 0 4 1 0 0 0 0 1 4 1 5 0 1 5 0 1 0 4 1 5 0 1 0 0 0 0 0 1 1 5 0 0 1 1 5 0 0 1 1 5 0 0 1 1 5 5 0 1 1 5 5 0 0 1 1 5 5 5 1 1 5 5 5 5 | TO 2 4 3 1 0 0 1 1 1 0 0 1 1 1 1 4 cchnic 2nc | ST B B S 2 0 0 0 0 3 1 0 0 0 0 0 0 0 0 0 0 0 0 0 0 0 0 0 0 0 0 0 0 0 1 0 0 0 0 8 3 3 3 3 Scorid TC 6 6 | locks +/- 0 8 0 1 1 22 0 -7 1 -5 0 4 0 2 1 20 1 20 1 20 1 20 1 20 1 20 1 20 1 20 | 1 st FG% 3PT% FT% 2 nd FG% 3PT% FT% GM FG% 3PT% FT% | 15-30 2-8 9-11 12-24 2-9 10-11 27-54 4-17 19-22 | 50.0% 25.0% 81.8% 50.0% 22.2% 90.9% 50.0% 23.5% 86.4% | 3 1 4 22 35 0 5 12 51 Tear Tota Bigg Best Leac Time | Cameron Cd Jalen Warle Caleb Mills Darin Green Matthew Clc Chandler Ja De'Ante Gre Tom House Sola Adebis m Is gest lead Is Scoring Ru d Changes es Tied | / Jr. weland ckson en 11 (1 st 10:4 n 11(1 st 12:2 | Min F 31:0 G 33:4 G 38:3 G 38:3 O6:1 06:4 08:0 02:0 7 F H) 8 (2 ⁰ 1) 8(1 st 12 2 | FC M-J5 8-1 12 4-5 16 6-1 12 4-5 16 6-1 12 4-5 12 4-5 | 3 3 3 A M M 13 0 0 55 0 13 2- 11 2- 2- 13 0 0 0 0 0 0 0 11 0 0 0 57 7.4 7.4 Point Point <td colspa="</td"><td>IP I I-A I I-2 2 I-0 I I-2 1 I-4 I I-0 I I-1 I I-0 I I-1 I I-1 I</td><td>M-A 2-2 1-1 1-1 4-4 0-0 4-5 0-0 0-0 1-2 0-0 2-14 2-14 rom srs</td><td>OR DR 2 5 2 1 0 2 0 3 2 10 0 0 0 0 0 0 0 0 0 0 1 1 7 22 NI 7 34 7 34 8</td><td>R TOT 7 3 2 3 0 12 0 0 0 0 2 29 ID F 7 34 4 8</td></td> | <td>IP I I-A I I-2 2 I-0 I I-2 1 I-4 I I-0 I I-1 I I-0 I I-1 I I-1 I</td> <td>M-A 2-2 1-1 1-1 4-4 0-0 4-5 0-0 0-0 1-2 0-0 2-14 2-14 rom srs</td> <td>OR DR 2 5 2 1 0 2 0 3 2 10 0 0 0 0 0 0 0 0 0 0 1 1 7 22 NI 7 34 7 34 8</td> <td>R TOT 7 3 2 3 0 12 0 0 0 0 2 29 ID F 7 34 4 8</td> | IP I I-A I I-2 2 I-0 I I-2 1 I-4 I I-0 I I-1 I I-0 I I-1 I I-1 I | M-A 2-2 1-1 1-1 4-4 0-0 4-5 0-0 0-0 1-2 0-0 2-14 2-14 rom srs | OR DR 2 5 2 1 0 2 0 3 2 10 0 0 0 0 0 0 0 0 0 0 1 1 7 22 NI 7 34 7 34 8 | R TOT 7 3 2 3 0 12 0 0 0 0 2 29 ID F 7 34 4 8 |

| | 21,2022 | | | | | | | | | | | | | | | | | | | | | |
|-------|--------------------|--------|----------|-----------|---------------|-----|--------|--------|----------|-------|-------|-----------------|-------|------|-------|----------|----------|-------|-------------------|-----------|-------------------|-------------|
| ona | ald L Tucker Cente | er (I | allah | assee | 9, FL, | | | | | | | | | | | | | | | | | |
| | | | | | | | Offici | ial Bo | isketha | II Br | 1X Sc | are - P | Final | | | | | | | | Game Tir | ne: 8:30 P |
| | | | | | | | | | ame a | | | | | | | | | | | | Game Du | ration: 1:5 |
| 1 | 244) | | | | | | | | ld L. Tu | | | | | | | | | | | | Attend | ance: 6,39 |
| 11 | | | | | | | | | 23 ACC | | | | | | | | | | | | | |
| _ | | | - | | | | | | | | | | | | | 01 | fficials | : Ted | Valentine, | , Lee Ca | assell, Tony | Henderso |
| lotre | Dame - 72 | _ | Reu | FG | 5 (0-2) 3P | FT | D- | bou | ada | Ec | uls | | | | | DI- | cks | | | `h = = '' | na Du C | al a d |
| | . Name | | Min | M-A | M-A | M-A | | DR | | | FD | TP | AS | то | ST | BIO | BA | +/- | 1st F | | ng By Pe 15-29 | 51.7% |
| | | _ | | | M-A 2-4 | | | | - | | | 40 | _ | | | | | | | | | |
| 14 | Huio Euozononi | F | 34:03 | 5-7 | | 0-0 | 0 | 6 | 6 | 4 | 3 | 12 | 2 | 0 | 0 | 2 | 0 | -4 | | SPT% | 5-12 | 41.7% |
| 1 | JJ Starling | G | 32:20 | 7-11 | 2-3 | 4-4 | 0 | 3 | 3 | 0 | 3 | 20 | 0 | 2 | 2 | 0 | 0 | 0 | | | 4-5 | 80% |
| 3 | Trey Wertz | G | 30:04 | 4-9 | 1-2 | 1-2 | 0 | 2 | 2 | 2 | 1 | 10 | 4 | 2 | 0 | 0 | 1 | 1 | 2 nd F | | 13-26 | 50.0% |
| 5 | Cormac Ryan | G | 37:31 | 6-13 | 3-6 | 2-3 | 0 | 6 | 6 | 1 | 1 | 17 | 2 | 1 | 0 | 0 | 0 | 1 | - | BPT% | 4-7 | 57.1% |
| 23 | Dane Goodwin | G | 37:00 | 1-4 | 0-1 | 0-0 | 0 | 3 | 3 | 1 | 0 | 2 | 2 | 0 | 0 | 0 | 0 | -6 | | FT% | 3-4 | 75% |
| 2 | Ven-Allen Lubin | | 17:06 | 3-6 | 0-0 | 0-0 | 4 | 2 | 6 | 0 | 0 | 6 | 1 | 1 | 0 | 0 | 0 | 4 | GM F | | 28-55 | 50.9% |
| 10 | | | 11:56 | 2-5 | 1-3 | 0-0 | 0 | 1 | 1 | 1 | 1 | 5 | 1 | 1 | 0 | 0 | 0 | -1 | | BPT% | 9-19 | 47.4% |
| Tear | | _ | | | | | 1 | 0 | 1 | | | 0 | | 0 | | | _ | _ | F | FT% | 7-9 | 77.8% |
| Tota | als | | | 28-55 | 9-19 | 7-9 | 5 | 23 | 28 | 9 | 9 | 72 | 12 | 7 | 2 | 2 | 1 | -1 | 1 | Dead | Ball Rebo | unds: 2, 1 |
| | | | | | | | | | | | | | Т | echn | nical | Fou | ls::N | ONE | | | | |
| lori | da State - 73 | | Rec | cord: 4-1 | 0 (2-1) | | | _ | | | | | | | | | | | | | | |
| | | | | FG | 3P | FT | R | ebo | unds | F | ouls | тр | AS | то | OT | Blo | cks | | S | Shooti | ing By Pe | riod |
| NO. | . Name | | Min | M-A | M-A | M-A | OF | R DR | тот | PF | FFD | 1 ^{1P} | AS | 10 | Sſ | BS | BA | +/- | 1 st F | •G% | 14-32 | 43.8% |
| 3 | Cameron Corhen | F | 31:05 | 8-13 | 0-2 | 2-2 | 2 | 5 | 7 | 1 | 2 | 18 | 2 | 0 | 0 | 0 | 0 | 1 | 3 | BPT% | 4-12 | 33.3% |
| 1 | Jalen Warley | G | 33:42 | 4-5 | 0-0 | 1-1 | 2 | 1 | 3 | 1 | 1 | 9 | 5 | 1 | 2 | 0 | 0 | 12 | F | FT% | 6-6 | 100% |
| 4 | Caleb Mills | G | 38:46 | 6-13 | 2-7 | 4-4 | 0 | 2 | 2 | 1 | 2 | 18 | 3 | 1 | 1 | 0 | 1 | 6 | 2 nd F | G% | 13-25 | 52.0% |
| 22 | Darin Green Jr. | G | 38:32 | 3-11 | 2-8 | 0-0 | 0 | 3 | 3 | 2 | 0 | 8 | 1 | 0 | 1 | 1 | 0 | 2 | - | 3PT% | 3-10 | 30.0% |
| 35 | Matthew Cleveland | G | 34:34 | 6-14 | 3-4 | 4-5 | 2 | 10 | 12 | 1 | 3 | 19 | 3 | 1 | 1 | 0 | 1 | -1 | | FT% | 6-8 | 75% |
| 0 | Chandler Jackson | | 06:18 | 0-0 | 0-0 | 0-0 | 0 | | 0 | 0 | | 0 | 0 | 0 | 0 | 0 | 0 | -11 | GM F | | 27-57 | 47.4% |
| 5 | De'Ante Green | | 06:48 | 0-0 | 0-0 | 0-0 | 0 | 0 | 0 | 1 | 0 | 0 | 0 | 2 | 0 | 0 | 0 | -4 | | BPT% | 7-22 | 31.8% |
| 12 | Tom House | | 08:08 | 0-1 | 0-1 | 1-2 | 0 | 0 | 0 | 1 | 1 | 1 | 1 | 0 | 0 | 0 | 0 | -4 | | FT% | 12-14 | 85.7% |
| 51 | Sola Adebisi | | 02:07 | 0-0 | 0-0 | 0-0 | 0 | 0 | 0 | 1 | 0 | 0 | 0 | 0 | 0 | 0 | 0 | 4 | 1 | Dead | Ball Rebo | |
| Top | | _ | <u> </u> | <u> </u> | | | 1 | 1 | 2 | ÷ | ŕ | 0 | 1 | 0 | + - | <u> </u> | <u> </u> | - | 1 | Deau | | |

 1
 1
 2
 0
 0

 27-57
 7-22
 12-14
 7
 22
 29
 9
 9
 73
 15
 5
 5
 1
 2
 1

| | ND | FSU | Points from | ND | FSU | | | | |
|------------------|----------------------------|--------------------------|---------------|----|-----|-------|--------|---------|---------|
| Biggest lead | 11 (1 st 10:41) | (Ano bio) o | | ND | | Perio | d by P | eriod S | Scoring |
| 55 | | | | 7 | 8 | | 1st | 2nd | TOT |
| Best Scoring Run | 11(1st 12:21) | 8(1 st 16:49) | Paint | 34 | 36 | | | | 70 |
| Lead Changes | 12 | | Second Chance | 4 | 8 | ND | 39 | 33 | 72 |
| Times Tied | 2 | | Fast Breaks | 8 | 6 | FSU | 38 | 35 | 73 |
| Time with Lead | 14:07 | 24:32 | Bench | 11 | 1 | F50 | 38 | 30 | 73 |

EAME 13

JACKSONVILLE, 43

NOTRE DAME, 59

Dec. 27, 2022 Purcell Pavilion (South Bend, IN)

| Nome In FG 3P FT Rebounds Fouls TP As TO ST Blocks H 15 OsynOsito F 12 1 0 | Access Definition Definition< | nd 28.6% 33.3% 09.9% 16.7% 83.3% 34.7% 28.7% 33.3% ds: 1, 0 nd 29.0% 12.5% 50% 50% 55.6% 50% 45.5% |
|--|---|---|
| | Beckerson Percent: 74 ND. Name Nin FG PF Resourds Percent: 74 Storing T < | nd 28.6% 33.3% 09.9% 16.7% 83.3% 34.7% 28.7% 33.3% ds: 1, 0 nd 29.0% 12.5% 50% 50% 55.6% 50% 45.5% |
| | Nome Nim For Second of the price For brown of the price Blocks are the price Statular are the pric Statular are the price Statu | 29.6% 33.3% 40.9% 16.7% 83.3% 34.7% 26.7% 83.3% ds: 1,0 |
| | NO. Name No. No | 29.6% 33.3% 40.9% 16.7% 83.3% 34.7% 26.7% 83.3% ds: 1,0 |
| | 3 Kevion Nolan G 3653 34 26 1/2 1 8 9 1 </td <td>0% 40.9% 16.7% 33.3% 34.7% 26.7% 33.3% ds: 1, 0 od 29.0% 12.5% 50% 51.6% 45.5% 50%</td> | 0% 40.9% 16.7% 33.3% 34.7% 26.7% 33.3% ds: 1, 0 od 29.0% 12.5% 50% 51.6% 45.5% 50% |
| | 10 G 34.35 4.9 0.2 4.4 0.2 2 1 1 1 3 0 0 1.4 1 3 0 0 0 1.4 1 3 0 0 0 1.4 1 3 0 <td>40.9% 16.7% 83.3% 26.7% 83.3% ds:1,0 od 29.0% 12.5% 50% 51.6% 45.5% 50%</td> | 40.9% 16.7% 83.3% 26.7% 83.3% ds:1,0 od 29.0% 12.5% 50% 51.6% 45.5% 50% |
| | 11 Jordan Davis G 37.44 3.8 1.2 0.00 7 2 2 0 0 1 1.4 1.4 0.00 Darlus Cook G 0.24 0.0 0 0 0 0 0 0 1 0 0 1 0 0 1 0 0 1 0 0 1 0 0 1 0 0 1 0 0 1 0 0 1 0 0 1 0 0 1 0 0 1 0 | 16.7% 83.3% 34.7% 83.3% ds:1,0 0 29.0% 12.5% 50% 51.6% 45.5% 50% 50.6% |
| | 0 0 mar Payne 253 5.6 0.0 0.0 1 8 9 3 1 10 0.2 1 2 0 6 6 2 Dyan O'Hean 3 242 27 14 0 0 2 5 7 1 0 5 0 0 0 0 0 0 0 0 0 0 0 0 0 0 0 0 0 | 34.7% 26.7% 83.3% ds:1,0 ds:1,0 29.0% 50.% 50.% 51.6% 45.5% 50% 45.5% 50% |
| | 2 Dylan O'Hearn 34.29 2.7 1.4 0.0 2 7 1 0 0 2 0 1 0 1 0 1 0 1 0 1 0 1 0 1 0 1 0 1 0 <td>26.7% 83.3% ids: 1, 0 29.0% 52.0% 51.6% 45.5% 50% 45.5%</td> | 26.7% 83.3% ids: 1, 0 29.0% 52.0% 51.6% 45.5% 50% 45.5% |
| | Bit Deams 0529 0.2 0.0 0.1 1 0 | 83.3% ids: 1, 0 29.0% 12.5% 50% 51.6% 45.5% 50% 40.3% |
| | 22 Jaken Nesmith 0625 0.0 0.0 | od 29.0% 50% 51.6% 45.5% 50% 40.3% |
| | 14 Gason Brown 0138 0.1 0.1 0.0 | 29.0% 12.5% 50% 51.6% 45.5% 50% 40.3% |
| | Bain I | 29.0% 12.5% 50% 51.6% 45.5% 50% 40.3% |
| | otals 17.49 4 + 15 5 + 6 33 39 11 8 43 6 17 5 4 4 16 otals Technical Pouls: NCNE bite Dame - 59 Record: 8-5 OK. Name Min MG 39 FT Rebounds Fouls TP AS TO ST Blocks +/ FG% 93 2 1 3 16 2 0 1 0 1 0 1 0 7 1 5 5 0 2 1 1 3 0 1 | 29.0% 12.5% 50% 51.6% 45.5% 50% 40.3% |
| | Shooting By Period Technical Fouls:NONE Out Name Min Max Oracle and transmission Form Stress | 29.0% 12.5% 50% 51.6% 45.5% 50% 40.3% |
| | Min FG 3P FT Rebounds Foi TP AS TO ST Blocks +/+ St St Blocks +/+ Foi TA Max Max Max Nax Nax <td>29.0% 12.5% 50% 51.6% 45.5% 50% 40.3%</td> | 29.0% 12.5% 50% 51.6% 45.5% 50% 40.3% |
| | 14 National Laszewski F 32:06 2:5 0.3 1:1 0 7 7 1 5 0 2 1 <t< td=""><td>12.5% 50% 51.6% 45.5% 50% 40.3%</td></t<> | 12.5% 50% 51.6% 45.5% 50% 40.3% |
| | 3 Trey Wortz G 2 750 3.7 0.3 0.0 0.3 3.0 1.6 2.0 1.0 4.0 2 2 0.1 1.0 1.0 0.0 0.2 1.0 1.0 1.0 0.0 0.0 1.0 1.0 0.0 0.0 1.0 1.0 0.0 0.0 1.0 1.0 0.0 0.0 1.0 1.0 0.0 0.0 1.0 1.0 0.0 | 51.6% 45.5% 50% 40.3% |
| | 5 Cormac Ryan G 3148 2.9 1.6 1.1 1 1 1 1 1 0 0 5 2 2 1.6 1 1 1 1 0 0 5 2 2 1.6 1 1 1 1 0 0 5 2 2 2 1.6 1 | 45.5% 50% 40.3% |
| 21 Decodation 0 29.49 1 2 1 2 1 2 1 2 1 2 1 2 1 2 1 2 1 2 1 2 1 | 23 Dara Coodwin G 2946 5+12 2.5 0 1 1 1 2 1 2 1 2 1 2 1 2 1 2 1 2 1 2 1 2 1 | 50% 40.3% |
| | 2 Var-Allen Lubin 1542 14 0.0 0.0 0 3 3 1 0 1 <td>40.3%</td> | 40.3% |
| 10 A adv Vade Hammond 1 adv 1 b 1 b <td< td=""><td>10 Marcus Hammond 24:19 6-11 3.7 1 15 3 0 1 0 19 Image: Stress of the s</td><td></td></td<> | 10 Marcus Hammond 24:19 6-11 3.7 1 15 3 0 1 0 19 Image: Stress of the s | |
| | 12 Tory Sanders Jr. 01.38 0-0 0-0 0 <td></td> | |
| a) Book Composition 0) (a) (a) (a) (b) (a) (a) (a) (b) (a) (a) (b) (a) (a) (b) (a) (a) (a) (a) (a) (a) (a) (a) (a) (a | 13 Dom Campbell 0138 0.0 0.0 0.2 2 0.0 | |
| | 24 Robby Carmody (1)38 0 | us: U, U |
| and international state and internationa | JU ND I 2 3 0 0 0 - otals 25-62 7.27 2.4 6 32 6 11 59 13 7 7 7 4 16 Technical Fouls::NONE jggest lead 7 (1 ⁴¹ 11:4) 9(2 rd 8.46) Paints from JU ND Period by Period Scoring add Changes 7 5 17 1st 2nd TOT Second Chance 4 6 7 yu 19 24 43 | |
| Data Definition Definite forefinite <thdefinition< th=""> <thdefini< td=""><td>Ju ND Points from JU ND iggest lead 7 (1⁴11:14) 16 (2rd 1.51) Points from JU ND rest Scoring Run 7(1⁴¹11:14) 16 (2rd 1.51) Points from JU ND ead Changes 7 Second Change 4 6 7 14 16 mes Teed 5 77 4 4 16 16 16</td><td></td></thdefini<></thdefinition<> | Ju ND Points from JU ND iggest lead 7 (1 ⁴ 11:14) 16 (2 rd 1.51) Points from JU ND rest Scoring Run 7(1 ⁴¹ 11:14) 16 (2 rd 1.51) Points from JU ND ead Changes 7 Second Change 4 6 7 14 16 mes Teed 5 77 4 4 16 16 16 | |
| Instrument Trendmet Pouls Trendmet Pouls Trendmet Pouls iggest lead 1/11114/16 (20°4/16) 1/11 | JU ND Period by Period Scoring iggest lead 7 (1 ^{eff} 11:14) 16 (2 ^{eff} 151) Turnovers 5 17 1st 2nd TOT est Scoring Run 7(1 ^{eff} 11:14) 9(2 ^{eff} 3:51) Particle 20 34 JU 19 24 43 ead Changes 7 Second Chance 4 6 7 U 19 24 43 mes Ted 5 Fast Breaks 2 7 U 19 24 43 | |
| | iggest lead 7 (1 ⁶⁷ 11:14) 16 (2 rd 1.5) Points from JU ND Period by Period Scoring rest Scoring Run 7(1 ⁶⁷ 11:14) 16 (2 rd 1.5) Turnovers 5 1st 2nd TOT ead Changes 7 Second Chance 4 6 JU 19 24 43 mes Tied 5 Fast Breaks 2 7 U 19 20 60 70 | |
| eff Storing Fun (11:11) (1) (12:0) (12:0) (12:0) (12:0) (12:0) (12:0) eff Storing Fun (11:11) (12:0) (12:0) (12:0) (12:0) (12:0) (12:0) eff Storing Fun (11:11) (12:0) (12:0) (12:0) (12:0) (12:0) eff Storing Fun (11:11) (12:0) (12:0) (12:0) (12:0) (12:0) eff Storing Fun (11:11) (12:0) (12:0) (12:0) (12:0) (12:0) eff Storing Fun (11:11) (12:0) (12:0) (12:0) (12:0) (12:0) eff Storing Fun (11:11) (12:0) (12:0) (12:0) (12:0) (12:0) (12:0) (12:0) eff Storing Fun (11:11) (12:0) (12:0) (12:0) (12:0) (12:0) (12:0) (12:0) (12:0) (12:0) (12:0) (12:0) (12:0) (12:0) (12:0) eff Storing Fun (11:11) (12:0) | est Scoring Run 7(1 st 11:14) 9(2 rd 8.46) Patrice 20 94 Beend Changes 7 Second Chance 4 6 JU 19 24 43 Imes Tied 5 Fast Breaks 2 7 Un 0 0 70 | |
| and chance is in the state is i | ead Changes 7 Second Chance 4 6 JU 19 24 43 imes Tied 5 Fast Breaks 2 7 ND co co | |
| Image There 5 5 7 <th7< th=""> <th7< td=""><td>imes Tied 5 Fast Breaks 2 7 IID of 00 50</td><td></td></th7<></th7<> | imes Tied 5 Fast Breaks 2 7 IID of 00 50 | |
| Image with Load 1350 21.47 March 15 10 March 21 35 29 1350 NOTRE DAME, 63 BOSTON COLLEGE, 70 Description Description <thdescription< th=""> Description <</thdescription<> | | |
| <section-header><section-header><section-header><section-header></section-header></section-header></section-header></section-header> | | |
| <section-header><section-header><section-header><text><text><text><text><text><text></text></text></text></text></text></text></section-header></section-header></section-header> | | |
| | NUTRE DAME, 03 | |
| | | |
| Image: Product of the second | DOION COLLEGE, /U | |
| Note of the standard Hull, Mass.) Other a base bar box score - final generalization of the standard Hull, Mass.) Control to the the standard Hull, Mass.) Control to the standard Hull, Mass.) Control to the the standard Hull, Mass.) Control to the standard Hull, Mass.) Control to the the standard Hull, Mass.) Control to the standard Hull, Mass.) | | |
| <section-header><section-header><text><text><text><text></text></text></text></text></section-header></section-header> | | |
| <text><text><text><text></text></text></text></text> | nte Forum (Chestnut Hill, Mass.) | |
| <text><text><text></text></text></text> | Alfalal Daglowill Part Acces Fluct Part | 7:00 PM |
| Notational production of the state of th | Notre Dame at Boston College Game Duratio | on: 1:57 |
| | 01/03/23 Silvio O. Conte Forum, Chestnut Hill @BCMBB | |
| Name Min Ko SV FU A Ko FOU FU Ko SV ST Blocks + + + + A Ko Ko FU FU Ka TO ST Blocks + + FU A No 0 < | | Jssinger |
| Name Num Num <td>FG 3P FT Rebounds Fouls TP AS TO ST Blocks</td> <td></td> | FG 3P FT Rebounds Fouls TP AS TO ST Blocks | |
| 1 JJ Staring 3 Trey Wort G 28:57 61:41 3:6 1:6 2:0 1 0 3:-2 2 75% 3:-2 2 75% 3:-2 2 1:0 1:1 1:0 1:0 3:-2 2 9:7% 3:4 75% 2 75% 3:0 1:0 1:1 1:0 1: | IC. Name Min M-A M-A M-A OR DR TOT PF FD BS BA 1 st FG% 15-31 4 | |
| 3 Tory Workz G 35 20 2.5 0-0 0 1 3 1 6 2 0 1 0 <td></td> <td></td> | | |
| 5 Cormac Ryan G 34:10 5-11 1-6 0-0 2 3 5 0 1 1 0 </td <td></td> <td></td> | | |
| 23 Dane Goodwin G 34.50 6-12 3-5 1-2 0 1 1 1 0 <t< td=""><td>5 Cormac Ryan G 34:10 5-11 1-6 0-0 2 3 5 0 2 11 0 1 1 0 0 -5 3PT% 5-16 3</td><td></td></t<> | 5 Cormac Ryan G 34:10 5-11 1-6 0-0 2 3 5 0 2 11 0 1 1 0 0 -5 3PT% 5-16 3 | |
| 10 Marcus Hammond 21:38 2.5 1.2 0.0 0 1 2 1 1 0 | 23 Dane Goodwin G 34:50 6-12 3-5 1-2 2 4 6 2 4 16 2 0 1 0 0 -5 FT% 2-6 3: | |
| Bit Matrix Dana OS-27 1-2 0 0 0 1 2 1 2 0 0 0 1 2 1 2 0 0 0 1 1 2 1 2 1 2 1 1 2 1 2 1 1 2 1 1 2 1 1 2 1 1 2 1 1 2 1 1 2 1 1 2 1 1 2 1 1 2 1 1 2 1 1 2 1 1 1 2 1 | | |
| Bam O 0 2 0 | 25 Matt Zona 09:27 1-2 0-0 0-0 0 1 1 2 1 2 0 0 0 0 0 -12 FT% 5-10 50 | |
| Technical Fouls::NONE Name Min Record: 6-7 (2.2) Technical Fouls::NONE Technin Action Foul:: Technical Fouls::NONE | eam 0 2 2 0 0 Dead Ball Rebound | |
| Name Min FG Bebounds Four per po TP As TO Storage Period Storage | Technical Fouls::NONE | |
| Name Min M-a Ma | EC 2D ET Behounde Foule Blocke Shooting By Perior | d |
| Non-Aligbe F 2428 5.8 0.2 5.6 2 7 1 3 1 1 2 0 | IO. Name Min M-A M-A M-A OR DR TOT PF FD IP AS IO SI BS BA +/- 1st FG% 15-25 6 | 60.0% |
| 3 Jasdan Zaskary ⊆ 38.44 7.10 1.2 3.5 1 3 4 3 4 3 4 8 3 1 0 0 0 0 7 5 DoMar Langlord Jr. G 38.58 16 0 0 2.2 1 6 7 0 2 4 8 1 0 0 0 0 0 7 11 Makal Asthon-Langlord G 32.58 146 0.0 2.2 1 0 7 12 Quinten Post 24.42 5 9 0.1 0.0 2 7 9 0 3 10 1 1 0 2 0 17 24 CJ Penha 0.853 1-2 0.1 12 2 0 0 1 1 2 3 0 1 0 1 1 0 2 0 17 15 Mason Madsan 15:10 2-4 0.2 0.0 0 2 2 1 0 4 2 0 0 0 0 0 3 15 Devin McGlockton 06:17 1-2 0 0 0 0 3 2 2 1 0 4 2 0 0 0 0 0 3 12 Devin McGlockton 06:17 1-2 0 0 0 0 3 3 0 2 1 0 0 0 0 0 0 3 aam 1 1 0 2 0 1 0 0 0 0 0 0 3 3 12 Devin McGlockton 06:17 12 0 0 0 0 0 0 3 3 0 2 0 0 0 0 0 0 0 0 0 | | |
| 5 DeMar Langford Jr. G 3558 1.6 0 2 4 8 1 0 0 8 PT%. 1.8 T2.9% 11 Macia Alshon-Langford Jr. G3558 1.6 7. 0 2 4 8 1 0 0 0 8 12 Quinten Poet 2442 5 0 1 2 12 2 1 1 1 2 2 2 0 1 3 827% 18 12.9% 42 G4 D1 0 2 7 9 0 10 1 1 2 0 1 1 80.2% 45 Maon Madean 15:10 2.4 0.2 00 | | |
| 11 Makai Ashton-Langloof G 32:11 51:21 1:4 1:2 0 1 2 2 0 1 1 3 12 Outrien Pool 65:33 1:2 0:1 0 2 9 0 1 1 0 2 0 0 1 1 0 1 0 0 0 0 0 24 CJ Pernha 0:53 1:2 0:1 1:2 0 | 5 DeMarr Langford Jr. G 35:58 1-6 0-0 2-2 1 6 7 0 2 4 8 1 0 0 0 8 3PT% 1-8 12 | |
| 24 CJ Penha 06:53 1:2 0:1 1:2 0 0 1 2 1 0 0 1 0 | 11 Makai Ashton-Langford G 32:11 5-12 1-4 1-2 0 1 1 2 2 12 2 2 0 1 1 3 FT% 9-13 6 | 69.2% |
| MS Masch 15:0 2.4 0.2 0.0 0.2 2 1 0.4 2 0 0 0.3 EFTS 12.19 B3.2% 2 Davin McGlockton 06:17 1.2 0.0 0.0 0.2 2 1 0.0 0 0.0 0.3 ETTS 12.19 83.2% Deals 0.0 | | |
| Devin McGlockton 06:17 1.2 0.0 0.0 3 3 3 2 0 0 0 3 3 0 0 0 0 3 3 0 0 0 0 0 3 3 0 0 0 0 0 0 3 3 0 0 0 0 0 3 3 0 0 0 0 0 3 3 0 0 0 0 0 3 3 1 1 1 1 3 1 1 1 1 1 3 1 7 Teaching the field 1 2 2 1 3 1 7 Teaching the field 1 1 3 1 7 7 Teaching the field 1 1 3 1 7 7 7 7 7 7 7 7 7 7 7 7 7 7 | | |
| BC Points from ND BC 10(2 rd 17:53) 7(2 rd 0/20) | 21 Devin McGlockton 06:17 1-2 0-0 0-0 0 3 3 3 0 2 0 0 0 0 0 3 Dead Ball Rebound | |
| ND BC Period Second Period Second iggest lead 10 (2 rd 17:53) 7 (2 rd 02:0) Turnovers 6 1 | eam 1 3 4 0 0 | |
| ND BC iggest lead 10 (2 rd 17:53) 7 (2 rd 0.20) Points from ND BC est Scoring Run 7(1 rd 17:06) 10(2 rd 0.20) Paint 24 38 sead Changes 1 Fest Breaks 5 8 | | |
| iggest lead 10 (2 rd 17:5) 7 (2 rd 0.20) Turnovers 6 4 est Scoring Run 7 (1 st 17:06) 10 (2 rd 0.20) Paint 24 38 ead Changes 1 Second Change 4 7 ND 38 25 63 imes Tied 1 Fast Breaks 5 8 PC 24 98 70 | Technical Fouls::NONE | |
| Jest Scoring Run 7(1 st 17.06) 10(2 ^{sd} 0.20) Paint 24 38 ad Changes 1 Fast Breaks 5 7 imes Tied 1 Fast Breaks 7 8 7 | | |
| ead Changes 1 Second Chance 4 7 ND 38 25 63 imes Tied 1 Fast Breaks 5 8 pc 24 96 70 | ND BC Points from ND BC liggest lead 10 (2 nd 17:53) 7 (2 nd 0.20) Turnovers 6 4 11st 2nd TOT | |
| | ND BC Points from ND BC Points from ND BC Turnovers 6 4 Paint 24 38 | |
| nne mnirean 3/.13 VI.43 Belloli 6 19 | ND BC iggest lead 10 (2 rd 17:53) 7 (2 ^{rdv} 0.20) Turnovers 6 ead Changes 1 Second Changes 1 | |
| | ND BC Siggest lead 10 (2 rd 17:53) 7 (2 rd 0.20) Turnovers 6 Best Scoring Run 7(1 rd 17:06) 10(2 rd 0.20) Paint 24 Second Changes 1 Fast Breaks 5 Pend by Period Scoring ND 38 Second Chance 4 Fast Breaks 5 | |
| | ND BC Siggest lead 10 (2 rd 17:53) 7 (2 rd 0.20) Turnovers 6 Best Scoring Run 7(1 rd 17:06) 10(2 rd 0.20) Paint 24 Second Changes 1 Fast Breaks 5 Pend by Period Scoring ND 38 Second Chance 4 Fast Breaks 5 | |
| | ND BC Siggest lead 10 (2 rd 17:53) 7 (2 rd 0.20) Turnovers 6 Best Scoring Run 7(1 rd 17:06) 10(2 rd 0.20) Paint 24 Second Changes 1 Fast Breaks 5 Pend by Period Scoring ND 38 Second Chance 4 Fast Breaks 5 | |

#14/16 MIAMI, 76 NOTRE DAME, 65

Dec. 30, 2022 Purcell Pavilion (South Bend, IN)

GAME

| | | | | | | urcell Pavi | | | Center | , 1400.6 | Dame | | | | | | | Att | ciida | |
|---|---|---|--|--|--|---|--|--|---|---|--|---|---|---|---|--|---|---|--|--|
| VCAA . | | | | | | 2022 | 2-23 Me | n's Bask | etball | | | Offici | ials: R | on Gro | over, | Claren | ce Arms | trong, 1 | Tony | Henders |
| liami (FL) - 76 | | | FG | 3P | FT | Rebo | | Foul | TP | AS | то | ST | Bloc | | +/- | | Shooti | | | |
| NO. Name 15 Norchad Omie | ar f | Min 29:39 | M-A 8-11 | M-A 0-0 | M-A 2-4 | OR DR 3 4 | тот 7 | PF F | D | AS 0 | 0 | 2 | BS 3 | BA | +/- | | FG% 3PT% | 12-2 | - | 46.2% 33.3% |
| 2 Isaiah Wong | er i C | | 8-11 4-11 | 0-0 0-4 | 2-4 7-7 | 3 4 | 4 | 3 2 | | 0 | 0 2 | 2 | 3 0 | | 14 13 | | 3PT% FT% | 3-9 6-10 | | 33.3% 60% |
| 11 Jordan Miller | C | 34:28 | 4-9 | 0-1 | 4-8 | 4 4 | 8 | 3 5 | 5 12 | 2 | 2 | 2 | 0 | 1 1 | 10 | ~ | FG% | 17-3 | 1 | 54.8% |
| 24 Nijel Pack | 0 | | 8-13 | 5-8 | 0-0 | 0 3 | 3 | 3 1 | | 0 | 1 | 4 | 0 | | 14 -2 | | 3PT% | 2-8 | | 25.0% |
| 55 Wooga Poplar 0 AJ Casev | 6 | 19:03 | 2-5 0-0 | 0-1 | 0-0 | 0 2 | 2 | 0 0 | | 1 | 0 | 0 | 0 | | -2 | | FT% | 7-10 29-5 | | 70% |
| 4 Bensley Josep | bh | 23:23 | 1-6 | 0-3 | 0-0 | 0 1 | 1 | 0 0 | | 0 | 2 | 0 | 0 | | 2 | | 3PT% | 29-5 | | 29.4% |
| 1 Anthony Walk | er | 05:32 | 1-1 | 0-0 | 0-1 | 1 1 | 2 | 1 2 | 2 | 0 | 0 | 0 | 0 | 0 | 1 | | FT% | 13-2 | 0 | 65.0% |
| 5 Harlond Bever | ly | 10:52 | 1-1 | 0-0 | 0-0 | 0 1 | 1 | 0 0 | | 4 | 1 | 2 | 0 | 0 | 6 | | Dead | Ball R | ebou | inds:3,0 |
| Feam Fotals | | | 29-57 | 5-17 | 13-20 | 0 1 9 23 | 1 | 11 1 | 0 5 76 | 10 | 0 9 | 11 | 3 | 4 | 11 | | | | | |
| otais | | | 29-57 | 5-17 | 13-20 | 9 23 | 32 | 111 1 | 5 76 | | | | | 4 :::NO | | | | | | |
| otre Dame - 65 | | Re | cord: 8- | | | | | | | | | | | | | | | | | |
| | | | FG | 3P | | Rebour | | Fouls | ΤР | AS | то | STL | Bloc | | -/- | | Shooti | | | |
| NO. Name 14 Nate Laszews | ski | Min 31:54 | M-A 3-8 | M-A 2-5 | | 2 7 | | PF FD 2 3 | 9 | 1 | 1 | | | BA ' | -8 | | FG% 3PT% | 13-2 4-10 | | 48.1% 40.0% |
| 1 JJ Starling | (| | 1-6 | 0-0 | | 0 0 | | 2 2 | 2 | 1 | | | | | 13 | | FT% | 4-5 | | 80% |
| 3 Trey Wertz | 0 | | 6-9 | 3-5 | | 03 | | 4 0 | 15 | 2 | | | | | 14 | 2 nd | FG% | 12-2 | 9 | 41.4% |
| 5 Cormac Ryan | | | 2-10 | 2-8 | | 0 9 | | 2 2 | 8 | 5 | | | | | 2 | | 3PT% | 5-14 | | 35.7% |
| Dane Goodwii Ven-Allen Lub | | a 30:20 18:46 | 7-11 2-4 | 0-1 | | 1 1 2 0 | | 0 0 2 1 | 14 5 | 2 | | | | | 14 ·2 | | FT% FG% | 2-2 25-5 | | 100% |
| 10 Marcus Hamr | | 27:32 | 4-8 | 2-5 | 2-2 | 1 1 | 2 | 12 | 12 | 0 | 2 | | 0 | 0 - | 8 | | 3PT% | 25-5 9-24 | | 37.5% |
| 13 Dom Campbe | 4 | 03:41 | 0-0 | 0-0 | | 1 0 | | 21 | 0 | 0 | | 0 | 0 | 0 | 2 | | FT% | 6-7 | | 85.7% |
| eam fotals | | | 25-56 | 9-24 | | 1 2 8 23 | 3 | 15 11 | 0 65 | 11 | 1 | 2 | 4 | 3 - | 11 | | Dead | Ball R | ebou | inds: 1, 0 |
| vidið | | | 20-06 | 3-24 | 0-7 | u 23 | 31 | 10 11 | CO | | | _ | | 3 ::NO | | | | | | |
| 1 | MIA | ND | | ala t | | | | a | | | | | | | - | | | | | |
| Biggest lead | 14 (2 nd 5:59) | 3 (1 st 0: | | oints urnov | | 25 | 7 | Pe | riod I | | | | | | | | | | | |
| Best Scoring Run | 9(2 nd 8:28) | 8(1 st 5: | | aint | | 42 | 30 | 11- | | 1st | 2nd | | OT | | | | | | | |
| ead Changes | 4 | | S | econd | I Chan | ce 9 | 10 | | IIA | 33 | 43 | 7 | 76 | | | | | | | |
| Times Tied | 3 | | | ast Br | eaks | 10 | 0 | - 1 | ID | 34 | 31 | e | 65 | | | | | | | |
| ime with Lead | 34:53 | 02:43 | | ench | | 6 | 17 | | | | | 1 | | | | | | | | |
| | | | | | | | | | | | | | | | | | | | | |
| | | | | | | | | | | | | | | | | | | | | |
| | | | | | | | | | | | | | | | | | | | | |
| | | | | | | | | | | | | | | | | | | | | |
| | | | | | | | | | | | | | | | | | | | | |
| | | | | | | | | | | | | | | | | | | | | |
| | | | | | | | | | | | | | | | | | | | | |
| | | | | | | | | | | | | | | | | | | | | |
| | | | | | | | | | | | | | | | | | | | | |
| | | | | | | | | | | | | | | | | | | | | |
| | | | | | | | _ | _ | _ | | | | | | _ | | | | _ | |
| | | | | | | | | | | | | | | | | | | | | |
| | | N | מיתח | רק | <u>እ</u> እለ፣ | E 64 | | | | | | | | | | | | | | |
| 1 | | N | OTR | E D. | AMI | E, 64 | : | | | | | | | | | | | | | |
| 1[| | | | | | | | 1 | | | | | | | | | | | | |
| 16 | } | | | | | E, 64 LIN <i>i</i> | | 1 | | | | | | | | | | | | |
| 16 | | | | | | | | 1 | | | | | | | | | | | | |
| | | N | ORTI | H C. | | | | 1 | | | | | | | | | | | | |
| | enter (Ch | N | ORTI | H C. | | | | 1 | | | | | | | | | | | | |
| | enter (Ch | N | ORTI | H C. | | | | 1 | | | | | | | | | | | | |
| | enter (Ch | N | ORTI | H C. | ARO | LINA Micial Bas | A, 8 | Box Se | | | | | | | | | | | | : 11:30 A |
| an É. Smith C | enter (Ch | N | ORTI | H C. | ARO | LINA Micial Bas | A, 8 sketbal ne at | Box Se | Car | olina | | | | | | | | Game | Dura | : 11:30 A ation: 1:5 ce: 21,75 |
| an É. Smith C | enter (Ch | N | ORTI | H C. | ARO | Micial Bas tre Dar 01/07/23 | A, 8 sketbal ne at Smith C | Box Se | hapel H | olina | 1 | | | | | | | Game Atter | Dura | ation: 1:5 ce: 21,75 |
| an É. Smith C | enter (Ch | N(| DRTI | H C. | ARO | Micial Bas tre Dar 01/07/23 | A, 8 sketbal ne at Smith C | I Box So North | hapel H | olina | 1 | | | Officia | als: T | ed Vale | | Game Atter | Dura | tion: 1:5 |
| an É. Smith C | enter (Ch | NC apel F | DRTI Hill, N | H C. | ARO No | Micial Bas tre Dar 01/07/23 2022 | A, 8 sketbal me at Smith C -23 Mer | I Box Se North Center, C 1's Bask | hapel H etball | olina 1 | | | Bloc | s. | | | ntine, A. Shooti | Game Atter Desai | Dura ndan Cha | ition: 1:5 ce: 21,75 nce Moor |
| an É. Smith C | | N(apel H Rec Min | Cord: 84 | H C. (C) 3P M-A | ARO No | Micial Bas tre Dar 01/07/23 2022 Rebour or Dr | A, 8 sketbal ne at Smith C -23 Mer | Box So North Center, C 1's Bask Fouls PF FD | TP | AS | то | ST | Bloci BS E | KS BA + | ./- | : 1 st | ntine, A Shooti FG% | Game Atter J Desai ng By 12-3 | Dura ndan Cha Per | tion: 1:5 ce: 21,75 nce Moor iod 38.7% |
| an É. Smith C vcaa otre Dame - 64 VO. Name 14 Nate Laszews | ki F | N(apel H Rec <u>Min</u> 33:59 | Cord: 84 FG M-A 7-10 | H C. (C) 3P M-A 1-1 | ARO No FT M-A 2-3 | Micial Bas tre Dar 01/07/23 2022 Rebout or Dr 2 6 | A, 8 sketbal ne at Smith C -23 Mer nds TOT 8 | Fouls PF FD 2 3 | TP | AS 0 | TO 5 | бт _в | Bloci BS E | ks 3A + 0 -1 | ./ - 16 | 1 st | ntine, A Shooti FG% 3PT% | Game Atter J Desai ng By 12-3 4-8 | Dura ndan Cha Per | tion: 1:5 ce: 21,75 nce Moor iod 38.7% 50.0% |
| otre Dame - 64 HO. Name 14 Nate Laszews 1 JJ Starling | ki F G | Rec <u>Min</u> 33:59 30:02 | Cord: 84 | H C. (C) 3P M-A | ARO No FT M-A 2-3 | Micial Bas tre Dar 01/07/23 2022 Rebour or Dr | A, 8 sketbal ne at Smith C -23 Mer | Fouls PF FD 2 3 1 2 | TP 17 10 | AS 0 3 | TO 5 | 0 2 | Block BS E 0 | KS BA + 0 -1 3 -1 | -/- 16 17 | 1 st | ntine, A Shooti FG% 3PT% FT% | Game Atter J Desai ng By 12-3 4-8 0-3 | Dura ndan Cha Per | tion: 1:5 ce: 21,75 nce Moor iod 38.7% |
| an E. Smith C Control Dame - 64 CO. Name 1 JJ Starling 5 Cormac Ryan 1 Marcus Hamn | ki F G nond G | Rec Min 33:59 30:02 27:58 25:23 | Cord: 84 FG M-A 7-10 4-10 3-12 2-8 | H C. (C) 3 (0-5) 3P M-A 1-1 1-4 2-5 2-4 | ARO No FT <u>M-A</u> 2-3 1-3 0-0 1-4 | LINA official Base tre Dan 01/07/23 2022 Rebound OR DR 2 6 1 1 1 0 0 | A, B sketbal me at Smith C -23 Mer a 3 6 0 | Fouls PF FD 2 3 1 2 2 0 1 3 | TP 17 10 8 7 | AS 0 3 2 3 | TO 5 1 2 2 1 | 5T 0 2 1 1 | Block BS E 0 0 1 0 | ks 3A + 0 -1 3 -1 0 -1 2 -1 | -/- 16 17 11 | 1 st | ntine, A Shooti FG% 3PT% | Game Atter J Desai ng By 12-3 4-8 | Dura ndan Cha Per 1 | tion: 1.5 ce: 21,75 nce Moor iod 38.7% 50.0% 0% |
| An E. Smith C VCD2 bre Dame - 64 CO. Name 1 JJ Starling 5 Cormac Ryan 10 Marcus Hamn 2 Dane Goodwir | ki F G nond G | Rec Min 33:59 30:02 27:58 25:23 36:38 | Cord: 84 FG M-A 7-10 4-10 3-12 2-8 5-10 | H C. (C) 3 (0-5) 3 (0- | ARO No FT 1-3 0-0 1-4 0-0 | Image: Construction of the second s | A, B sketbal me at Smith C -23 Mer 8 3 6 0 7 | Box So North Center, C PF FD 2 3 1 2 2 0 1 3 3 3 | TP 17 10 8 7 10 | AS 0 3 2 3 1 | TO 5 1 2 2 1 0 | 5T 0 2 1 1 0 | Bloci BS E 0 1 0 0 | ks BA 0 -1 3 -1 0 -1 2 -1 1 -1 | -/- 16 17 11 12 10 | 1 st | ntine, A FG% 3PT% FT% FG% 3PT% FT% | Game Atter J Desai 12-3 4-8 0-3 13-2 3-10 7-11 | Dura ndan , Cha Per 1 | tion: 1:5 ce: 21,75 nce Moor iod 38.7% 50.0% 0% 44.8% 30.0% 63.6% |
| ore Dame - 64 CON Name 1 JJ Starling 1 S Starling 2 Dane Goodwir 3 Tray Wertz | ki F G nond G | Rec Min 33:59 30:02 27:58 25:23 36:38 29:28 | Cord: 84 FG MA 7-10 3-12 2-6 | H C. 3 (0-5) 3P M-A 1-1 1-4 2-5 2-4 0-1 1-3 | FT No PT No PT No PT No PT No PT No PT No PT No PT No PT No PT No PT No PT No PT No PT PT PT PT PT PT PT PT PT PT PT PT PT | LINA dificial Base 01/07/23 2022 Rebound 01/07/23 2022 Rebound 01/07/23 2022 1 2 1 2 0 7 1 | A, 8 sketbal ne at Smith 0 -23 Mer 8 3 6 0 7 3 | Box Sk North Center, C 71's Basik PF FD 2 1 2 1 3 3 1 | TP 17 10 8 7 10 7 | AS 0 3 2 3 1 2 | TO 1 2 2 1 0 1 | 5T E | Block BS E 0 0 1 0 0 0 | ks BA 0 -1 3 -1 0 -1 2 -1 1 -1 0 -1 | -/- 16 17 11 12 10 | 1 st 2 nd | ntine, A FG% 3PT% FG% 3PT% FG% FF% FG% | Game Atter J Desai 12-3 4-8 0-3 13-2 3-10 7-11 25-6 | Dura ndan Cha Per 1 | tion: 1:5 ce: 21,75 nce Moor iod 38.7% 50.0% 44.8% 30.0% 63.6% 41.7% |
| an E. Smith C vcne bre Dame - 64 VC. Name 14 Nate Laszews 1 JJ Starling 5 Cormac Ryan 10 Marcus Ryan 20 Dane Goodwir 3 Trey Wetz 25 Matt Zona | ki F G nond G n G | Rec Min 33:59 30:02 27:58 25:23 36:38 29:28 06:21 | Cord: 84 FG MA 7-10 4-10 3-12 2-8 5-10 2-6 1-1 | 3 (0-5) 3 (0-5) 3 P M-A 1-1 1-4 2-5 2-4 0-1 1-3 0-0 | ARO No FT <u>M-A</u> 2-3 1-3 0-0 1-4 0-0 2-2 0-0 | Image: Construction of the second s | A, B sketbal ne at Smith G -23 Mer Nor 8 3 6 0 7 7 3 0 | Box Sc North Center, C 12 2 1 2 1 3 3 1 1 | TP 117 10 8 7 10 7 2 | AS 0 3 2 3 1 | TO 2 2 1 0 1 1 1 | 5T 1 2 1 1 0 0 0 | Bloci BS E 0 1 0 0 0 0 0 | ks BA 0 -1 3 -1 0 -1 2 -1 1 -1 0 -1 0 -1 0 -1 0 -1 | -/- 16 17 11 12 10 | 1 st 2 nd | ntine, A FG% 3PT% FT% FG% 3PT% FT% | Game Atter J Desai 12-3 4-8 0-3 13-2 3-10 7-11 | Dura ndan , Cha Per 1 9 0 | tion: 1:5 ce: 21,75 nce Moor iod 38.7% 50.0% 0% 44.8% 30.0% 63.6% |
| an È. Smith C Stre Dame - 64 40. Name 1 J. Starling 1 Granze Hann 2 Dane Goodwir 3 Trey Wetz 2 Matt Zona 13 Dom Campbe 5 Matt Zona 13 Dom Campbe | ki F G G n G n G II Jr. | Rec Rec Min 33:59 30:02 27:58 29:28 06:21 07:11 01:30 | Hill, N FG MA 7-10 4-10 2-8 5-10 2-8 5-10 2-6 1-1 1-3 0-0 | 3 (0-5) 3 P M-A 1-1 1-4 2-5 2-4 0-1 1-3 0-0 0-0 0-0 | FT No 1-3 0-0 1-4 0-0 1-2 0-0 1-2 0-0 | Micial Bas tre Dar 2 6 1 2 1 5 0 0 0 7 1 1 0 0 0 0 1 1 0 0 0 1 1 1 0 0 0 1 0 1 | A, B sketbal me at Smith C 23 Mer 8 3 6 0 7 3 0 2 0 | Box Sc North Prouise PF FD 2 3 1 2 2 0 1 3 3 1 1 1 1 0 5 2 0 0 | Can hapel H stball 17 10 7 10 7 10 7 10 7 10 7 10 7 10 7 10 7 10 7 10 7 10 7 10 7 10 7 | AS 0 3 2 3 1 2 0 0 0 0 0 | TO 2 2 1 0 1 1 0 1 0 0 0 | 5T 2 1 1 0 0 0 0 0 0 | Block BS E 0 1 0 0 0 0 0 0 0 0 0 | KS + BA + 0 -1 3 -1 0 -1 2 -1 1 -1 0 -1 -1 0 -1 -1 -1 -1 -1 -1 -1 -1 -1 -1 | -/- 16 17 11 12 10 10 8 2 0 | 1 st 2 nd | ntine, A FG% 3PT% FG% 3PT% FG% 3PT% FG% 3PT% FT% | Game Atter J Desai 12-3 4-8 0-3 13-2 3-10 7-11 25-6 7-18 7-14 | Dura ndan , Cha Per 1 9 0 | tion: 1:5 ce: 21,75 nce Moor iod 38.7% 50.0% 44.8% 30.0% 63.6% 41.7% 38.9% |
| an E. Smith C work and the second se | ki F G G n G n G II Jr. | Rec Min 33:59 27:58 25:23 36:38 29:28 | Cord: 8-4 FG MA 7-10 4-10 3-12 2-8 5-10 2-6 1-1 1-3 | 3 (0-5) 3P M-A 1-1 1.4 2-5 2-4 0-1 1.3 0-0 0-0 | ARO No No FT MA 2-3 1-3 0-0 1-4 0-0 1-2 | Micial Base Tre Dar 01/07/23 2022 Rebound 01 07/23 2022 01 2 1 2 1 5 0 0 7 1 2 0 0 7 1 2 0 0 7 1 1 0 0 0 0 0 0 0 1 1 1 1 0 0 0 0 | A, B sketbal me at Smith C 23 Mer 8 3 6 0 7 3 3 0 2 0 0 | Box So North Center, C Tris Basic PF P0 2 3 3 1 1 1 1 1 1 1 1 | Carne Carne hapel H habel H 17 10 8 7 10 7 2 3 0 0 0 0 | AS 0 3 2 3 1 2 0 0 | TO \$ 1 2 2 1 0 1 1 0 1 0 0 0 0 0 | 5T 2 1 1 0 0 0 0 0 0 | Block BS E 0 1 0 0 0 0 0 0 0 0 0 | KS + BA + 0 -1 3 -1 0 -1 2 -1 1 -1 0 -1 | -/- 16 17 11 12 10 10 8 2 | 1 st 2 nd | ntine, A FG% 3PT% FG% 3PT% FG% 3PT% FG% 3PT% FT% | Game Atter J Desai 12-3 4-8 0-3 13-2 3-10 7-11 25-6 7-18 7-14 | Dura ndan , Cha Per 1 9 0 | tion: 1:5 ce: 21,75 nce Moor 38.7% 50.0% 0% 44.8% 30.0% 63.6% 41.7% 38.9% 50.0% |
| An E. Smith C COLOR Anter Dame - 64 CO. Name 1 JJ Starling 5 Cormac Hann 10 Marcus Hann 10 Marcus Hann 10 Marcus Hann 21 Dam Couching 25 Matt Zona 3 Tray Wertz 25 Matt Zona 12 Tony Sanders 24 Robby Carmo eam | ki F G G n G n G II Jr. | Rec Rec Min 33:59 30:02 27:58 29:28 06:21 07:11 01:30 | Coord: 84 FG M-A 7-10 4-10 3-12 2-8 5-10 2-6 1-1 1-3 0-0 0-0 | H C 3 (0-5) 3P M-A 1-1 1-4 2-5 2-4 0-1 1-3 0-0 0-0 0-0 0-0 | FT No No No No No No No No No No No No No N | Hicial Bas tre Dar 2022 Rebound 01.072 2022 Rebound 01.0 1.5 0.0 0.0 1.1 2.0 0.0 0.0 1.1 0.0 0.0 1.1 1.0 0.0 0 | A, 8 sketbal me at Smith C -23 Mer *23 Mer *3 6 0 7 7 3 6 0 7 2 0 0 0 3 | Box Sx North Denter, C 2 3 3 1 1 0 0 0 | Car hapel H tabal TP 17 10 7 10 7 3 0 0 0 0 | AS 0 3 2 3 1 2 0 0 0 0 0 0 | TO 5 1 2 2 1 0 1 1 0 0 0 0 0 0 | 5T 0 2 1 1 0 0 0 0 1 1 | Block BS E 0 1 0 0 0 0 0 0 0 0 0 | ks AA + 0 -1 3 -1 0 -1 2 -1 1 -1 0 | /- 16 17 11 12 10 10 8 2 0 1 | 1 st 2 nd | ntine, A FG% 3PT% FG% 3PT% FG% 3PT% FG% 3PT% FT% | Game Atter J Desai 12-3 4-8 0-3 13-2 3-10 7-11 25-6 7-18 7-14 | Dura ndan , Cha Per 1 9 0 | tion: 1:5 ce: 21,75 nce Moor 38.7% 50.0% 0% 44.8% 30.0% 63.6% 41.7% 38.9% 50.0% |
| An E. Smith C COLOR Correct Dame - 64 HO. Name HA Nate Laszews J JS Starling 5 Cormac Ryan 10 Marcus Hann 10 Marcus Hann 20 Dane Goodwi 3 Trey Wertz 25 Matt Zona 3 Tory Wertz 25 Matt Zona 3 Dom Campbel 12 Tory Sanders 24 Robby Carmo eam | ki F G G n G n G II Jr. | Rec Rec Min 33:59 30:02 27:58 29:28 06:21 07:11 01:30 | Hill, N FG MA 7-10 4-10 2-8 5-10 2-8 5-10 2-6 1-1 1-3 0-0 | H C 3 (0-5) 3P M-A 1-1 1-4 2-5 2-4 0-1 1-3 0-0 0-0 0-0 0-0 | FT No No No No No No No No No No No No No N | Historial Base Witcial Base Vitre Dar 2022 Rebounder 2 6 1 2 6 1 2 0 0 1 0 1 2 7 | A, 8 sketbal me at Smith C -23 Mer *23 Mer *3 6 0 7 7 3 6 0 7 3 0 2 0 0 3 3 2 | Box Sc North Center, C 2 3 3 3 1 1 1 2 2 0 1 3 3 3 1 1 1 0 5 2 0 0 0 0 0 0 0 0 0 16 14 | Car hapel H tetbal 7 10 7 2 3 0 0 0 0 64 | AS 0 3 2 3 1 2 0 0 0 0 0 0 11 | TO \$ 1 2 2 1 0 1 1 0 0 0 8 | 5 E | Block BBS E 0 0 1 0 0 0 0 0 0 0 0 1 | ks + 0 -1 3 -1 0 -1 2 -1 1 -1 0 -1 | /- 16 17 11 12 10 10 8 2 0 1 | 1 st 2 nd | ntine, A FG% 3PT% FG% 3PT% FG% 3PT% FG% 3PT% FT% | Game Atter J Desai 12-3 4-8 0-3 13-2 3-10 7-11 25-6 7-18 7-14 | Dura ndan , Cha Per 1 9 0 | tion: 1:5 ce: 21,75 nce Moor 38.7% 50.0% 0% 44.8% 30.0% 63.6% 41.7% 38.9% 50.0% |
| An E. Smith C Control Control Control Control Anter Dame - 64 Control Contr | ki F G G n G n G II Jr. | Rec Min 33:59 30:02 27:58 36:38 29:28 06:21 07:11 01:30 01:30 | Coord: 84 FG M-A 7-10 4-10 3-12 2-8 5-10 2-6 1-1 1-3 0-0 0-0 | (C) 3 (0-5) 3 P M-A 1-1 1-4 2-5 2-4 0-1 1-3 0-0 0-0 0-0 0-0 0-0 0-0 7-18 | FT No No No No No No No No No No No No No N | Historial Base Witcial Base Vitre Dar 2022 Rebounder 2 6 1 2 6 1 2 0 0 1 0 1 2 7 | A, 8 sketbal me at Smith C -23 Mer *23 Mer *3 6 0 7 3 6 0 7 3 0 2 0 0 3 3 2 | Box Sx North Denter, C 2 3 3 1 1 0 0 0 | Car hapel H tetbal 7 10 7 2 3 0 0 0 0 64 | AS 0 3 2 3 1 2 0 0 0 0 0 0 11 | TO \$ 1 2 2 1 0 1 1 0 0 0 8 | 5 E | Block BBS E 0 0 1 0 0 0 0 0 0 0 0 1 | ks + 0 -1 3 -1 0 -1 2 -1 1 -1 0 -1 | /- 16 17 11 12 10 10 8 2 0 1 | 1 st 2 nd | ntine, A FG% 3PT% FG% 3PT% FG% 3PT% FG% 3PT% FT% | Game Atter J Desai 12-3 4-8 0-3 13-2 3-10 7-11 25-6 7-18 7-14 | Dura ndan , Cha Per 1 9 0 | tion: 1:5 ce: 21,75 nce Moor 38.7% 50.0% 0% 44.8% 30.0% 63.6% 41.7% 38.9% 50.0% |
| An E. Smith C Control Control | ki F G G n G n G I I Jr. | Ree 8 8 8 8 8 8 8 8 9 2 7 5 8 9 2 7 5 8 9 2 7 5 8 9 2 7 5 8 9 2 7 5 9 1 1 1 1 1 1 1 1 1 1 1 1 1 | Hill, N FG FG FG FG FG FG FG FG | (C) 3 (0-5) 3 P M-A 1-1 1-4 2-5 2-4 0-1 1-3 0-0 0-0 0-0 0-0 0-0 0-0 7-18 | FT MAA No No FT MAA 2-3 1-3 0-0 1-4 0-0 0-0 0-0 0-0 0-0 7-14 | High High <th< td=""><td>A, B sketbal me at Smith C 223 Mer nds 7 3 6 0 7 3 0 2 0 0 3 3 2 0 0 3 3 2 1 1 1 1 1 1 1 1 1 1 1 1 1</td><td>Box Sc North benter, C 1 2 3 3 3 1 1 0 0 0 0 16 14 Foulls</td><td>TP 177 10 8 7 10 7 2 3 0 0 0 6 4 8 5 5 7 7 7 7 2 3 0 0 0 0 6 4</td><td>AS 0 3 2 3 1 2 0 0 0 0 0 0 0 11 1 1 1</td><td>TO \$ 1 2 2 1 0 1 1 0 0 0 0 8</td><td>51 1 2 1 1 1 0 0 0 0 0 0 0 1 5 Cam</td><td>Block BS E 0 0 1 0 0 0 0 0 0 0 0 0 1 1 Block Block</td><td>ks -1 0 -1 3 -1 2 -1 2 -1 0 -1 1 -1 1<td>-/- 16 17 11 12 10 10 8 2 0 1 17 17 10 10 10 11 12 10 10 11 12 10 10 11 12 10 11 12 10 11 12 10 11 12 10 11 12 10 11 12 10 11 12 10 11 12 10 11 12 10 11 12 10 11 12 10 11 12 10 10 11 12 10 10 10 10 10 10 10 10 10 10</td><td>1st 2nd GM ;</td><td>ntine, A Shooti FG% 3PT% FG% 3PT% FG% 3PT% FG% 3PT% Dead</td><td>Game Atter J Desai 12-3 4-8 0-3 13-2 3-10 7-11 25-6 7-18 7-14 Ball Re</td><td>Per 1 9 0 2 2 2 2 2 2 2 2 2 2 2 2 2 2 2 2 2 2</td><td>tion: 1.5.2000 tiod tiod 44.8% 0.0% 63.6% 44.7% 38.9% 50.0% 0,0% 1,7% 38.9% 50.0% 1,7% 1</td></td></th<> | A, B sketbal me at Smith C 223 Mer nds 7 3 6 0 7 3 0 2 0 0 3 3 2 0 0 3 3 2 1 1 1 1 1 1 1 1 1 1 1 1 1 | Box Sc North benter, C 1 2 3 3 3 1 1 0 0 0 0 16 14 Foulls | TP 177 10 8 7 10 7 2 3 0 0 0 6 4 8 5 5 7 7 7 7 2 3 0 0 0 0 6 4 | AS 0 3 2 3 1 2 0 0 0 0 0 0 0 11 1 1 1 | TO \$ 1 2 2 1 0 1 1 0 0 0 0 8 | 51 1 2 1 1 1 0 0 0 0 0 0 0 1 5 Cam | Block BS E 0 0 1 0 0 0 0 0 0 0 0 0 1 1 Block Block | ks -1 0 -1 3 -1 2 -1 2 -1 0 -1 1 -1 1 <td>-/- 16 17 11 12 10 10 8 2 0 1 17 17 10 10 10 11 12 10 10 11 12 10 10 11 12 10 11 12 10 11 12 10 11 12 10 11 12 10 11 12 10 11 12 10 11 12 10 11 12 10 11 12 10 11 12 10 11 12 10 10 11 12 10 10 10 10 10 10 10 10 10 10</td> <td>1st 2nd GM ;</td> <td>ntine, A Shooti FG% 3PT% FG% 3PT% FG% 3PT% FG% 3PT% Dead</td> <td>Game Atter J Desai 12-3 4-8 0-3 13-2 3-10 7-11 25-6 7-18 7-14 Ball Re</td> <td>Per 1 9 0 2 2 2 2 2 2 2 2 2 2 2 2 2 2 2 2 2 2</td> <td>tion: 1.5.2000 tiod tiod 44.8% 0.0% 63.6% 44.7% 38.9% 50.0% 0,0% 1,7% 38.9% 50.0% 1,7% 1</td> | -/- 16 17 11 12 10 10 8 2 0 1 17 17 10 10 10 11 12 10 10 11 12 10 10 11 12 10 11 12 10 11 12 10 11 12 10 11 12 10 11 12 10 11 12 10 11 12 10 11 12 10 11 12 10 11 12 10 11 12 10 10 11 12 10 10 10 10 10 10 10 10 10 10 | 1 st 2 nd GM ; | ntine, A Shooti FG% 3PT% FG% 3PT% FG% 3PT% FG% 3PT% Dead | Game Atter J Desai 12-3 4-8 0-3 13-2 3-10 7-11 25-6 7-18 7-14 Ball Re | Per 1 9 0 2 2 2 2 2 2 2 2 2 2 2 2 2 2 2 2 2 2 | tion: 1.5.2000 tiod tiod 44.8% 0.0% 63.6% 44.7% 38.9% 50.0% 0,0% 1,7% 38.9% 50.0% 1,7% 1 |
| an È. Smith C COLOR Alter Dame - 64 40. Name 1 J. Starling 5 Cormac Hann 1 Marcus Hann 10 Marcus Hann 10 Marcus Hann 10 Marcus Hann 10 Marcus Hann 10 Marcus Hann 12 Tony Sanders 12 Tony Sanders 13 Dom Campbel 12 Tony Sanders 14 Name | ki F C cond C n C II Jr. dy | Rec Rec Min 33:59 27:58 29:28 06:21 01:30 01:30 01:30 Rec Min | Cord: 8-8 FG 4:11, N 4:10 3-12 5-10 2-6 1-1 1-3 0-0 0-0 2-5-60 2-5-60 2-5-60 0-0 0-0 0-0 0-0 0-0 0-0 0-0 0-0 0-0 | н С 3 (0-5) 3 (0-5 | FT M-A P-C No FT M-A FT M-A | Hickal Base tre Dar 01/07/23 2002 Rebould 01 01 2 1 2 1 2 1 2 1 2 0 0 1 2 1 2 0 0 0 0 1 2 7 25 Tec 0 0 0 0 0 0 1 2 7 25 Tec | A, B sketbal me at Smith G 223 Meri 8 3 6 0 7 7 3 6 0 7 7 3 6 0 7 7 3 2 0 0 0 3 3 2 2 0 0 0 3 3 2 2 0 0 0 3 3 2 3 2 | Box Sc North Content, C Fouls PF PI 2 3 3 1 1 5 2 0 0 0 16 14 Fouls PF | TP 17 10 7 0 0 0 64 s:Rya | AS 0 3 2 3 1 2 0 0 0 0 0 0 11 1 1 1 2 0 0 0 0 0 0 | TO \$ 1 2 2 1 0 1 1 0 0 0 8 4 7.21 | 51 e 0 2 1 1 1 0 0 0 0 0 0 0 1 5 Cam | Block BBS E 0 0 1 0 0 0 0 0 0 0 0 0 0 0 0 0 0 0 0 | ks -1 0 -1 3 -1 2 -1 2 -1 1 -1 0 -1 1 -1 1 -1 1 -1 1 -1 1 -1 1 -1 1 <td>-/- 16 17 11 12 10 10 8 2 0 1 17 17 17 </td> <td>2nd 3 GM 1 1 1 1 1 1</td> <td>ntine, A Shooti FG% 3PT% FG% 3PT% FG% 3PT% Dead</td> <td>Game Atter J Desai J Desai 12-3 4-8 0-3 13-2 3-10 7-11 25-6 7-18 7-14 8all Ro 7-18 8all Ro</td> <td>Per 2</td> <td>tion: 1:5: 1:5: 1:5: 1:5: 1:5: 1:5: 1:5: 1:</td> | -/- 16 17 11 12 10 10 8 2 0 1 17 17 17 | 2 nd 3 GM 1 1 1 1 1 1 | ntine, A Shooti FG% 3PT% FG% 3PT% FG% 3PT% Dead | Game Atter J Desai J Desai 12-3 4-8 0-3 13-2 3-10 7-11 25-6 7-18 7-14 8all Ro 7-18 8all Ro | Per 2 | tion: 1:5: 1:5: 1:5: 1:5: 1:5: 1:5: 1:5: 1: |
| an È. Smith C vorue bre Dame - 64 10. Name 1 JJ Starling 5 Cormac Ryan 10 Marcus Hann 23 Dane Goodwi 3 Trey Wertz 25 Mati Zona 3 Dom Campbel 12 Tony Sanders 24 Robby Carbo cam otals borth Carolina - 81 40. Name 5 Armando Bacc | ki F G nond C n C Jr. Jr. Jr. Jr. | Rece Min 33:59 30:02 27:58 29:28 06:21 07:11 01:30 01:30 Rec Min 31:21 | Hill, N 5000 | 3 (0-5) 3 (| FT No PT No PT No PT No PT No PT No PT No PT No PT No PT No PT No PT No PT No PT No PT PT PT PT PT PT PT PT PT PT PT PT PT | Hicial Base 01/07/22 Rebounder 01/07/22 Rebounder 01/07/22 1 2 1 2 1 2 1 2 1 2 1 2 1 2 0 0 1 2 2 1 2 2 1 2 1 2 2 2 3 2 2 2 2 2 2 3 3 3 4 5 5 6 | A, B sketbal me at Smith G :23 Mes 3 6 0 7 3 6 0 7 3 0 2 0 0 3 3 2 0 0 3 3 2 2 13 | Box Sx North Zenter, C 1's Bask PF FOUIS 1 2 3 1 1 0 0 0 0 16 14 Fouls PF FO 10 15 2 0 0 0 16 14 Fouls PF FO | TP 17 10 7 0 0 0 0 0 0 0 0 0 64 s:Rya | AS 0 3 2 3 1 2 0 0 0 0 0 0 0 11 1 1 1 8 8 4 | TO \$ 1 2 2 1 0 1 1 0 0 0 8 4 7.21 TO 2 | 51 e 2 1 1 1 0 0 0 0 0 0 0 1 5 Cam 5 0 0 | Block BS E 0 0 1 0 0 0 0 0 0 0 0 0 0 0 0 0 0 0 0 | ks + 3a + 00 -1 33 -1 00 -1 11 -1 00 -1 00 -1 00 -1 00 -1 00 -1 00 -1 00 -1 0 -1 0 -1 0 -1 | -/- 16 17 11 12 10 8 2 0 1 17 17 17 17 9 | 1 st 2 nd GM 1 st | ntine, A Shooti FG% SPT% FG% SPT% FG% Dead Shooti FG% Shooti | Game Atter J Desai 12-3 4-8 0-3 13-2 3-10 7-11 25-6 7-18 7-14 Ball Ro Ball Ro 16-3 5-10 | Per 2 | tion: 1:5: 1:5: 1:5: 1:5: 1:5: 1:5: 1:5: 1: |
| an È. Smith C Construction All Nate Laszews J JS Starling 5 Cormac Hann 1 Marcus Hann 1 Marcus Hann 1 Marcus Hann 1 Marcus Hann 2 Dane Goodwi 2 Tory Sanders 24 Robby Carmo eam Cotals Construction C | ki F C Coond C a C II Jr. dy | Rec Min 33:59 30:02 27:58 36:38 25:23 36:38 25:23 36:38 25:23 36:38 25:23 36:38 25:23 36:38 25:23 36:38 25:23 36:38 25:23 36:38 25:23 36:38 25:23 36:38 25:23 36:38 25:23 36:38 25:23 36:38 25:23 36:38 25:23 36:38 25:23 36:38 25:23 36:38 25:23 36:38 25:23 36:38 25:25 36:38 36:25 36:38 36:25 36:38 36:38 36:39 36:38 36:39 | Hill, N Fill, N Fil | H C 3 (0-5) 3P M-A 2-5 2-4 0-1 1-3 0-0 0-0 0-0 7-18 3P M-A 0-1 0-1 | С С No Ко Ко Ко Ко Ко Ко Ко Ко Ко Ко | Micial Base micial Base tre Dar 01.07/22 2 6 0 0 1 2 6 0 0 0 1 2 5 7 25 Tec 0 0 0 0 1 2 7 25 Tec 0 0 0 1 2 6 0 3 | A, B sketbal me at Smith G 223 Meri 8 3 6 0 7 7 3 6 0 7 7 3 6 0 7 7 3 2 0 0 0 3 3 2 2 0 0 0 3 3 2 2 0 0 0 3 3 2 3 2 | Box Sx North Conter, C 2 3 3 3 1 1 0 0 0 16 14 Fouls Fouls Image: State S | TP 17 10 7 10 7 30 0 64 5 7 23 0 64 5 7 23 30 0 64 3 5 7 23 30 10 23 30 10 23 30 10 10 10 10 10 10 10 10 10 10 10 10 10 11 12 12 13 | AS 0 3 2 3 1 2 0 0 0 0 0 0 11 1 1 1 2 0 0 0 0 0 0 | TO \$ 1 2 2 1 0 1 1 0 0 0 8 4 7.21 | 51 e 2 1 1 1 0 0 0 0 0 0 0 1 5 Cam 5 0 0 | Block BBS E 0 0 1 0 0 0 0 0 0 0 0 0 0 0 0 0 0 0 0 | ks + 3A + 00 -1 01 -1 01 -1 01 -1 00 -1 00 -1 00 -1 00 -1 00 -1 00 -1 00 -1 00 -1 00 -1 00 -1 00 0 | -/- 16 17 11 12 10 8 2 0 1 17 :21 +/- 9 7 | 1 st 2 nd GM 1 st 1 st | ntine, A Shooti FG% 3PT% FG% 3PT% FG% 3PT% Dead | Game Atter J Desai J Desai 12-3 4-8 0-3 13-2 3-10 7-11 25-6 7-18 7-14 8all Ro 7-18 8all Ro | Per 2 0 0 0 0 0 0 0 0 0 0 0 0 0 | tion: 1:5: 1:5: 1:5: 1:5: 1:5: 1:5: 1:5: 1: |
| an È. Smith C Contro Dame - 64 CON Name 1 JJ Starling 5 Cormac Ryan 1 JJ Starling 5 Cormac Ryan 10 Marcus Harl 10 Marcus Harl 25 Matt Zona 3 Trey Wertz 25 Matt Zona 10 Dom Campbel 12 Tony Sanders 24 Robby Carmo eam Cotals | ki F G nond C n C Jr. Jr. Jr. Jr. | Rece Min 33:59 25:23 30:02 25:28 29:28 06:21 01:30 0 0 0 0 0 0 0 0 0 0 0 0 0 | Cord: 84 FG MA 5-10 2-6 0-0 25-60 25-60 25-60 25-60 25-60 25-60 25-60 25-60 6-6-6 | 3 (0-5) 3 (| FT No PT No PT No PT No PT No PT No PT No PT No PT No PT No PT No PT No PT No PT No PT PT PT PT PT PT PT PT PT PT PT PT PT | Hicial Bas tre Dar 010723 2 6 1 2 00 0 1 2 6 7 0 0 1 2 6 7 0 3 6 0 3 0 0 | A, B sketbal me at Smith C 23 Met TOT 8 3 6 0 7 3 6 0 7 3 0 2 0 0 3 3 2 0 0 3 3 2 1 3 1 3 1 3 1 3 1 3 1 3 1 3 1 3 1 3 1 3 1 3 1 3 1 3 1 3 1 3 1 1 1 1 1 1 1 1 1 1 1 1 1 | Box St Norther, C Ye Bask Fouls PF 2 3 3 3 1 0 0 0 0 16 14 Fouls PF 2 3 | TP 17 10 7 10 7 30 0 64 s:Ryz | AS 0 3 2 3 1 2 0 0 0 0 0 0 11 AS 4 4 4 | TO 8 1 2 1 1 0 1 1 0 0 0 0 8 1 1 0 0 0 0 8 1 2 2 1 1 0 0 0 0 0 2 1 1 0 0 0 1 1 1 0 0 0 0 0 0 0 0 0 0 0 0 0 | ST E 0 2 1 1 1 0 0 0 0 0 0 0 0 0 0 0 5 Cam ST 0 0 2 | Block BS E 0 0 1 0 0 0 0 0 0 0 0 0 0 0 0 0 | ks + 0 -1 3 -1 2 -1 1 -1 0 -1 0 -1 0 -1 0 -1 0 -1 0 -1 0 -1 0 -1 0 -1 2 nd 7 -1 ks -1 0 -1 0 -1 0 -1 0 -1 | -/- 16 17 11 12 10 8 2 0 1 17 17 17 17 9 | 2 nd 1 st 1 st 1 st 2 nd | ntine, A. Shooti FG% 3PT% FG% 3PT% FG% 3PT% Dead Shooti FG% 3PT% FT% | Game Attent J Destai 12-3 4-8 0-3 13-2 3-10 7-11 25-6 7-11 25-6 7-14 7-14 Ball Ro Ball Ro 16-3 5-10 4-9 | Per 2 3 | tion: 1:5: 1.5: 1.5: 1.5: 1.5: 1.5: 1.5: 1.5 |
| an È. Smith C vorue bre Dame - 64 10. Name 14. Nate Laszews 1 JJ Starling 25 Gorma Flyan 10. Marcus Hamn 26 Jana Goodwi 27 Tory Sanders 24. Roby Campbel 25 Armando Bacc 64 15 Armando Bacc 5 Armando Bacc 5 Armando Bacc 5 Armando Bacc 5 Armando Bacc 5 Armando Bacc 5 Armando Bacc 1 Leaky Black 2 Caleb Love 4 RJ Davis | ki F G G nond C 1 C II J.r. dy | Rec Rec Min 33.59 27.58 36.38 29.28 25.23 36.38 29.28 36.38 29.28 36.38 29.28 36.38 29.28 36.21 07.11 01.30 0 | Hill, N | НС 3 (0-5) 3 (0-5) | FT MAA 2-3 0-0 1-4 0-0 0-0 0-0 0-0 0-0 0-0 0-0 0-0 0-0 0 | Hildeal Base Micial Base ter Dar ter Dar 01.0723 2022 Rebounder 01.0723 202 1 2 1 2 1 2 0 1 0 1 0 1 0 1 0 1 0 | A, a sketbal Smith C -23 Mer nds TOT 8 3 6 0 0 2 0 0 3 3 2 0 0 0 3 3 2 0 0 0 3 3 2 0 0 1 3 5 5 5 5 5 5 5 5 5 5 5 5 5 | Box Sk North PF FD 2 3 3 3 1 1 5 2 0 0 0 0 16 14 Foulls Foulls PF FD PD 2 2 0 0 0 0 0 16 14 Foulls PF 2 7 2 2 3 2 | TP 177 10 7 10 7 3 0 64 s:Rya 5 7 10 7 2 3 0 64 5 7 10 10 7 2 3 0 10 64 13 | AS 0 3 2 3 1 2 0 0 0 0 0 0 11 1 1 1 2 0 0 0 0 0 0 | TO \$ 1 2 1 1 0 1 1 0 0 0 0 8 1 2 2 0 1 1 1 1 1 1 1 1 1 1 1 1 1 1 1 1 | ST 0 2 1 1 1 0 0 0 0 0 0 0 0 0 1 5 Cam ST 0 0 2 2 3 | Bloc BS E 0 0 0 0 0 0 0 0 0 0 0 0 0 | ks + 0 -1 3 -1 2 -1 1 -1 0 -1 0 -1 0 -1 0 -1 0 -1 0 -1 0 -1 0 -1 0 -1 0 0 0 1 1 1 0 1 | -/- 16 17 11 12 10 10 8 2 0 1 17 12 17 17 13 17 14 | 2 nd 3 1 st 1 st 2 nd 1 st | ntine, A Shooti FG% 3PT% FG% 3PT% FG% 3PT% FG% 3PT% FG% 3PT% FG% 3PT% | Game Atter 12-3 12-3 12-2 12-3 13-2 3-10 7-11 25-6 7-12 7-11 7-14 7-14 7-14 8all Ro 16-3 5-10 4-9 16-3 5-10 4-9 15-3 3-9 7-10 | Per 2) | tion: 1.5.175 iod 38.7% 50.0% 0% 44.8% 30.0% 63.6% 64.17% 38.9% 50.0% 0.0% 0.0% 1.17% 50.0% 50.0% 50.0% 50.0% 50.0% 50.0% 50.0% 50.0% 70% 70% 70% |
| an È. Smith C Core Dame - 64 Core Dame - 64 | ki F G Onond C II Jr. Jr. dy Dt F G C C C C C | Rec Min 33:59 30:02 27:58 30:32 27:58 25:23 36:38 06:21 07:11 07:11 07:11 07:10 01:30 00 00 00 00 00 00 00 00 00 00 00 00 0 | Cord: 84 FGA 7-10 4-10 3-12 2-8 5-10 2-5-60 2-5-60 2-5-60 2-5-60 2-5-60 2-5-60 2-7 6-16 5-11 4-5 | НС) 3(0-5) 3Р М-А 1-1 1-4 1-4 1-4 1-4 2-5 2-4 0-0 0-0 0-0 0-0 0-0 0-0 0-0 0 | FT MAA 2-3 1-3 0-0 1-4 0-0 0-0 0-0 7-14 FT MAA 3-7 1-4 9-7 1-4 1-1 1-1 | Hicial Bas tre Dar 010723 2022 Rebounder 010723 202 Rebounder 1 2 1 2 1 2 1 2 0 0 1 2 7 2 7 2 8 0 1 2 7 2 8 9 1 2 1 2 1 2 1 1 1 1 1 1 1 1 1 1 1 1 2 | A, 8 sketbal main Control (1) sketbal main C | Box Sc Nortiti Fouls PF 2 2 2 2 2 2 2 2 2 3 3 3 1 1 0 0 0 0 16 14 PF 2 2 2 < | TP 177 10 7 10 7 3 0 0 64 5 7 2 3 0 0 64 5 7 2 3 0 0 44 13 11 | AS 0 3 2 3 1 2 0 0 0 0 0 0 0 0 0 0 1 1 1 1 2 0 0 0 0 | TO \$ 1 2 2 1 0 1 1 0 0 0 0 8 1 2 2 0 1 1 0 0 0 0 1 1 0 0 0 0 1 1 0 0 0 0 | ST 1 0 2 1 1 0 0 0 0 0 0 5 0 0 2 3 0 | Bloc BS E 0 0 1 0 0 0 0 0 0 0 0 0 0 0 0 0 | ks + 0 -1 3 -1 2 -1 1 -1 0 -1 0 -1 0 -1 0 -1 0 -1 0 -1 0 -1 0 -1 0 -1 0 -1 0 0 0 1 0 1 0 1 0 1 | -/- 16 17 11 12 10 8 2 0 1 17 :21 -/- 9 7 13 17 14 13 | 1 st 2 nd 1 st 1 st 1 st 2 nd | ntine, A Bhooti FG% SPT% FG% 3PT% FG% 3PT% Dead Shooti FG% 3PT% FG% 3PT% FG% SPT% FG% | Game Atter 12-3 12-3 13-2 3-10 7-11 25-6 7-18 7-14 7-14 8all Ro 16-3 5-10 4-9 16-3 5-10 4-9 15-3 9 7-10 31-6 | Per 2) 5 | tion: 1.5.5% iod 38.7% 50.0% 0% 44.8% 30.0% 63.6% 50.0% 50.0% 50.0% 50.0% 50.0% 50.0% 44.7% 47.7% |
| an È. Smith C vone Dane - 64 VO. Name 1 JJ Starling 2 Dane Godwin 3 Trey Wertz 5 Gorma Charas 5 Gorma Charas 2 Dane Godwin 3 Trey Wertz 25 Matt Zona 1 Dom Campbel 2 Tory Sanders 4 Robby Carmo 6 Armando Bact 5 Armando Bact 5 Armando Bact 5 Armando Bact 5 Armando Bact 5 Armando Bact 1 Leaky Black 4 Cabb Lovis 1 Leaky Black 4 Cabb Lovis 14 Duff Johnson 14 Duff Johnson 14 Duff Johnson | ki F G G nond G I Jr. G dy S S C G G G G G | Rec 8 8 8 8 8 8 8 8 8 8 8 8 8 | Hill, N FG FG FG FG FG FG FG FG FG FG | (C) (C) (C) (C) (C) (C) (C) (C) | FT M-A 2-3 1-3 0-0 2-2 0-0 0-0 7-14 FT M-A 3-7 1-4 0-0 7-14 FT M-A 2-7 1-4 0-0 1-2 0-0 0-0 1-2 0-0 0-0 1-2 0-0 1-4 1-2 0-0 1-4 1-2 0-0 1-4 1-2 1-2 1-3 1-3 0-0 1-4 1-2 1-2 1-2 1-2 1-2 1-2 1-2 1-2 1-2 1-2 | History Tech 01/07/22 2022 01/07/22 2022 01/07/22 2022 01/07/22 2022 01/07/22 2022 01/07/22 2022 01/07/22 2022 01/07/22 2022 01/07/22 2 0 0 0 0 0 0 0 0 0 0 0 0 0 0 0 0 0 0 0 0 0 0 0 0 0 0 0 0 0 3 0 3 0 3 0 3 0 3 0 3 0 3 0 3 0 3 0 3 | A, B aketbal me at Smith C 2-23 Meri Tor 7 3 6 0 0 2 0 0 3 32 1 3 5 6 1 | Box St North Fouls Fouls St Towner, C St St </td <td>TP 177 17 10 7 2 3 0 0 0 64 5 TP 21 3 0 0 64 18 131 17 7 2 3 0 0 0 0 17 10 17 10 17 10 17 10 17 10 17 10 10 17 10 10 17 10 10 17 10 10 10 10 10 10 10 10 10 10</td> <td>AS 0 3 2 3 1 2 0 0 0 0 0 0 0 0 0 0 0 0 0</td> <td>TO 5 1 2 1 0 1 1 0 0 0 0 8 4 7.21 TO 2 2 0 1 1 0 0 0 0 0 0 0 0 0 0 0 0 0</td> <td>ST I 0 2 1 1 0 0 0 0 0 0 5 </td> <td>Bloc BS E 0 0 0 0 0 0 0 0 0 0 0 0 0</td> <td>ks + 0 -1 3 -1 2 -1 1 1 0 -1 0 -1 0 -1 0 -1 0 -1 0 -1 0 -1 0 -1 0 -1 0 1 0 1 0 1 0 1 0 1 0 1 0 1 0 1 0 1</td> <td>-/- 16 17 11 12 10 10 8 2 0 1 17 13 17 14 13 5</td> <td>2nd 1st 1st 1st 2nd 2nd 1st 1st</td> <td>ntine, A Shooti FG% SPT% FG% SPT% FG% SPT% FG% SPT% FG% SPT% FG% SPT% SPT% SPT%</td> <td>Game Atter 1 Desai 12-3 4-8 0-3 13-2 3-10 7-11 25-6 7-14 25-6 7-14 25-6 7-14 8ail Ro 16-3 5-10 4-9 16-3 5-10 4-9 15-3 3-9 7-10 31-6 8-15</td> <td>Per 2 3 3 3</td> <td>tion: 155 iod 38.7% 0% 0% 0% 0% 44.8% 30.0% 0% 44.8% 50.0% 0% 41.7% 38.9% 50.0% 0% 44.4% 44.5% 33.3% 70% 44.4%</td> | TP 177 17 10 7 2 3 0 0 0 64 5 TP 21 3 0 0 64 18 131 17 7 2 3 0 0 0 0 17 10 17 10 17 10 17 10 17 10 17 10 10 17 10 10 17 10 10 17 10 10 10 10 10 10 10 10 10 10 | AS 0 3 2 3 1 2 0 0 0 0 0 0 0 0 0 0 0 0 0 | TO 5 1 2 1 0 1 1 0 0 0 0 8 4 7.21 TO 2 2 0 1 1 0 0 0 0 0 0 0 0 0 0 0 0 0 | ST I 0 2 1 1 0 0 0 0 0 0 5 | Bloc BS E 0 0 0 0 0 0 0 0 0 0 0 0 0 | ks + 0 -1 3 -1 2 -1 1 1 0 -1 0 -1 0 -1 0 -1 0 -1 0 -1 0 -1 0 -1 0 -1 0 1 0 1 0 1 0 1 0 1 0 1 0 1 0 1 0 1 | -/- 16 17 11 12 10 10 8 2 0 1 17 13 17 14 13 5 | 2 nd 1 st 1 st 1 st 2 nd 2 nd 1 st 1 st | ntine, A Shooti FG% SPT% FG% SPT% FG% SPT% FG% SPT% FG% SPT% FG% SPT% SPT% SPT% | Game Atter 1 Desai 12-3 4-8 0-3 13-2 3-10 7-11 25-6 7-14 25-6 7-14 25-6 7-14 8ail Ro 16-3 5-10 4-9 16-3 5-10 4-9 15-3 3-9 7-10 31-6 8-15 | Per 2 3 3 3 | tion: 155 iod 38.7% 0% 0% 0% 0% 44.8% 30.0% 0% 44.8% 50.0% 0% 41.7% 38.9% 50.0% 0% 44.4% 44.5% 33.3% 70% 44.4% |
| an E. Smith C otre Dame - 64 VO. Name 14 Nate Laszews 1 JJ Starling 5 Cormac Ryan 20 Dame Starling 5 Cormac Ryan 10 Marcus Hann 20 Dan Campbel 12 Tony Sanders 24 Roby Carmo Catals oth Carolina - 81 VO. Name 5 Armando Bacc 0 Seth Trimble 1 Leaky Black 2 Cateb Love 4 RJ Davis 1 Jalein Washing | ki F G G nond G I Jr. G dy S S C G G G G G | Rec Min 33:59 30:02 25:23 36:38 29:28 36:38 29:28 06:21 07:11 01:30 06:21 07:13 01:30 06:21 07:31 01:30 06:21 07:31 01:30 06:21 07:31 06:21 07:35 06:37 00:35 | Cord: 84 FGA 7-10 4-10 3-12 2-8 5-10 2-5-60 2-5-60 2-5-60 2-5-60 2-5-60 2-5-60 2-7 6-16 5-11 4-5 | НС) 30-5) 3Р М-А 1-1 1-4 1-4 1-4 1-4 2-5 2-4 0-0 0-0 0-0 0-0 0-0 0-0 0-0 0 | FT MAA 2-3 1-3 0-0 1-4 0-0 0-0 0-0 7-14 FT MAA 3-7 1-4 9-7 1-4 1-1 1-1 | Hicial Bas tre Dar 010723 2022 Rebounder 010723 202 Rebounder 1 2 1 2 1 2 1 2 0 0 1 2 7 2 7 2 8 0 1 2 7 2 8 9 1 2 1 2 1 2 1 1 1 1 1 1 1 1 1 1 1 1 2 | A, 8 sketbal main Control (1) sketbal main C | Box Sc Nortiti Fouls PF 2 2 2 2 2 2 2 2 2 3 3 3 1 1 0 0 0 0 16 14 PF 2 2 2 < | TP 177 17 10 7 10 7 10 7 10 7 2 3 0 0 0 64 5 TP 2 3 0 0 64 5 TP 2 3 0 0 0 64 17 10 8 7 10 8 7 10 8 7 10 8 7 10 8 7 10 8 7 10 8 7 10 8 7 10 8 7 10 8 7 10 8 7 10 8 7 10 8 7 10 8 7 10 8 8 7 10 8 8 7 10 8 8 8 8 8 8 8 8 8 8 8 8 8 | AS 0 3 2 3 1 2 0 0 0 0 0 0 0 0 0 0 1 1 1 1 2 0 0 0 0 | TO \$ 1 2 2 1 0 1 1 0 0 0 0 8 1 2 2 0 1 1 0 0 0 0 1 1 0 0 0 0 1 1 0 0 0 0 | ST I 0 2 1 1 0 0 0 0 0 0 5 | Bloc BS E 0 0 1 0 0 0 0 0 0 0 0 0 0 0 0 0 | ks + 0 -1 3 -1 2 -1 1 -1 0 -1 0 -1 0 -1 0 -1 0 -1 0 -1 0 -1 0 0 0 1 1 1 0 1 0 1 0 1 0 1 0 1 0 1 0 1 | -/- 16 17 11 12 10 8 2 0 1 17 :21 -/- 9 7 13 17 14 13 | 2 nd 1 st 1 st 1 st 2 nd 2 nd 1 st 1 st | ntine, A Shootii FG% FG% FF% FG% BPT% FG% BPT% FG% SPT% FG% SPT% FG% SPT% FG% SPT% FG% SPT% FG% SPT% FG% SPT% FG% SPT% FG% | Game Atter 1 Desai 12-3 4-8 0-3 13-2 7-11 25-6 7-11 25-6 7-11 25-6 7-11 25-6 7-11 8all R Ball R 16-3 5-10 4-9 15-3 3-9 7-10 31-6 8-19 31-9 3-19 3-10 3-10 3-10 3-10 3-10 3-10 3-10 3-10 | Per 2 3 9 9 9 9 9 | tion: 1.5.5% iod 38.7% 50.0% 0% 44.8% 30.0% 63.6% 50.0% 50.0% 50.0% 50.0% 50.0% 50.0% 44.7% 47.7% |
| an E. Smith C Correct Dame - 64 Control Dame - 64 | ki F G nond G I Jr. G G G G G G G G G G G G G G G G G G G | Min 33:59 30:02 27:58 25:23 36:38 25:23 36:38 25:23 36:32 22:40 36:13 22:40 36:13 22:40 36:13 22:40 36:13 20:347 | Cord: 84 FG M-A 7-10 3-12 2-8 5-10 2-6 0-0 2-5-60 2-5-60 2-5-60 2-5-60 2-5-60 2-5-60 2-5-60 2-5-60 2-5-60 2-5-60 2-7 5-11 4-5 2-2 2-7 6-16 5-11 4-5 2-2 2-7 6-11 6-11 2-2 2-7 6-11 2-2 2-7 6-11 2-2 2-7 6-11 2-2 2-7 6-11 2-2 2-7 6-11 2-2 2-7 6-11 2-2 2-7 7-12 2-7 7-12 2-7 7-12 2-7 7-12 2-7 7-12 2-7 7-12 2-7 7-12 7-12 | (C) 3 (0-5) 3 P M-A 2-5 3 P M-A 0-1 1-3 3 P M-A 0-0 0-0 0-0 0-0 0-0 0-0 0-0 0 | FT MA 2-3 1-3 1-3 1-3 0-0 1-4 0-0 0-0 0-0 0-0 0-0 0-0 0-0 0-0 0-0 0 | Helad Base 01/07/23 2022 01/07/23 2022 01/07/23 2 01/07/23 2 01/07/23 2 01/07/23 2 01/07/23 2 01/07/23 2 01/07/23 2 01/07/23 1 01/07/23 0 01/07/23 0 01/07/23 0 01/07/23 0 01/07/23 0 01/07/23 0 | A, 8 sketbal meat Smith G '23 Met '3 6 0 7 3 6 0 7 3 0 0 3 3 2 thnica 1 3 7 3 5 6 1 3 0 0 | Box Sk North PF FDuls 2 3 3 3 3 1 1 1 0 0 0 0 16 14 14 Foulls FPF FI PF FI 2 2 2 2 2 2 2 2 2 1 1 1 0 0 | TP 17 10 7 10 7 10 64 5 7 2 3 0 64 13 14 13 14 13 14 13 14 13 11 7 2 0 0 0 0 13 14 13 11 7 2 0 0 | AS 0 3 2 3 1 2 0 0 0 0 0 0 11 4 4 4 3 2 5 1 0 0 0 0 0 0 0 0 0 0 0 0 0 | TO S 1 2 1 0 0 1 1 0 0 0 0 0 0 0 0 0 0 0 0 0 0 0 0 0 0 1 0 0 1 0 0 2 0 0 0 0 0 0 | 0 0 2 1 1 0 0 0 0 0 0 0 0 0 5 | Block BS E 0 0 1 0 0 0 0 0 0 0 0 0 0 0 0 0 | ks + sa - | -/- 16 17 11 12 10 10 8 2 0 1 17 :21 -/- 9 7 13 17 14 13 5 7 2 -1 | 2 nd 1 st 1 st 1 st 2 nd 2 nd 1 st 1 st | ntine, A Shootii FG% FG% FF% FG% BPT% FG% BPT% FG% SPT% FG% SPT% FG% SPT% FG% SPT% FG% SPT% FG% SPT% FG% SPT% FG% SPT% FG% | Game Atter 1 Desai 12-3 4-8 0-3 13-2 7-11 25-6 7-11 25-6 7-11 25-6 7-11 25-6 7-11 8all R Ball R 16-3 5-10 4-9 15-3 3-9 7-10 31-6 8-19 31-9 3-19 3-10 3-10 3-10 3-10 3-10 3-10 3-10 3-10 | Per 2 3 9 9 9 9 9 | tion: 15 15 tiod 38.7% 50.0% 0% 50.0% 0% 63.6% 63.6% 63.6% 63.6% 63.6% 63.6% 50.0% 50. |
| an E. Smith C vore Dare - 64 VO. Name 1 JJ Starling 2 Dare Advector 3 Dare Goodwi 3 Tarey Wetz 2 Matt Zona 13 Dare Goodwi 3 Tarey Wetz 2 Matt Zona 14 Polit Zona 15 Armando Bacc 5 Armando Bacc 5 Armando Bacc 5 Armando Bacc 5 Armando Bacc 5 Armando Bacc 5 Armando Bacc 1 Leaky Black 4 Roby | ki F G nond G I Jr. G G G G G G G G G G G G G G G G G G G | Rec Min 33:59 30:02 25:23 36:38 29:28 36:38 29:28 06:21 07:11 01:30 06:21 07:13 01:30 06:21 07:31 01:30 06:21 07:31 01:30 06:21 07:31 06:21 07:35 06:37 00:35 | HILL, N FG MA FG MA 7-10 2-6 1-1 1-3 0-0 0-0 0-0 0-0 0-0 0-0 0-0 0 | (C) 3 (0-5) 3 (0-5) | FT MA 2-3 1-3 0-0 1-2 2-3 1-3 0-0 1-2 0-0 0-0 0-0 0-0 0-0 0-0 0-0 0-0 0-0 0 | Helal Bas tre Dar 22 6 1 2 6 1 7 | A, 8 sketbal meat Smith G *23 Met * ********************************** | Box SX Fouls PF FD 3 1 2 3 3 1 1 2 0 0 16 14 Fouls Fouls Fouls 7 < | TP 17 10 7 10 7 10 64 s:Ryz 112 3 0 0 64 13 14 18 131 7 2 3 10 10 10 10 10 10 110 111 12 13 14 15 164 181 111 7 2 10 11 12 13 14 15 16 17 10 111 111 12 13 14 | AS 0 3 2 3 1 2 0 0 0 0 0 0 0 0 0 0 0 0 0 | TO S 1 2 1 0 1 0 0 0 0 0 0 0 0 0 0 0 0 0 0 0 0 0 0 0 0 1 1 0 0 0 0 0 0 0 0 0 0 0 0 0 0 0 0 0 | ST 0 0 2 1 1 0 0 0 0 0 0 0 0 0 0 0 0 2 3 0 0 0 0 0 0 0 0 0 0 0 0 0 0 | Block BS E 0 0 1 0 0 0 0 0 0 0 0 0 0 0 0 0 | ks + sa - | -/- 16 17 11 12 10 10 8 2 0 1 17 13 17 14 13 5 7 2 | 2 nd 1 st 1 st 1 st 2 nd 2 nd 1 st 1 st | ntine, A Shootii FG% FG% FF% FG% BPT% FG% BPT% FG% SPT% FG% SPT% FG% SPT% FG% SPT% FG% SPT% FG% SPT% FG% SPT% FG% SPT% FG% | Game Atter 1 Desai 12-3 4-8 0-3 13-2 7-11 25-6 7-11 25-6 7-11 25-6 7-11 25-6 7-11 8all R Ball R 16-3 5-10 4-9 15-3 3-9 7-10 31-6 8-19 31-9 3-19 3-10 3-10 3-10 3-10 3-10 3-10 3-10 3-10 | Per 2 3 9 9 9 9 9 | tion: 15 15 tiod 38.7% 50.0% 0% 50.0% 0% 63.6% 63.6% 63.6% 63.6% 63.6% 63.6% 50.0% 50. |
| an E. Smith C voice Dame - 64 voice Da | ki F G nond G I Jr. G G G G G G G G G G G G G G G G G G G | Rec Min 33:59 27:58 29:28 36:38 29:28 36:38 22:40 36:13 20:130 20:130 20:14 20:150 2 | FG M-A 7-10 3-12 2-8 5-10 2-6 1-1 1-3 2-7 6-16 5-11 4-5 2-6 1-1 1-3 2-7 6-16 5-11 4-5 2-7 1-2 2-7 1-2 2-7 1-2 1-2 1-2 1-2 1-2 1-2 1-2 1-2 1-2 1-1 0-0 1-2 | (C) 3 (0-5) 3 PA M-A 1-1 1-4 2-5 (3-2) 3 PA 0-0 0-0 0-0 7-18 3 PA 0-0 0-0 0-0 7-18 3 PA 0-0 0-0 0-0 0-0 0-0 0-1 0-0 0-1 0-0 0-1 0-0 0-1 0-0 0-0 | А.RO No No FT MAA 2-3 1-3 0-0 1-2 0-0 0-0 0-0 0-0 0-0 0-0 0-0 0-0 0-0 0 | High High <th< td=""><td>A, B sketbal me at Smith C -23 Mer B 3 C 0 0 0 3 3 2 0 0 0 3 3 2 0 0 0 3 3 2 0 0 0 3 3 2 0 0 0 3 3 2 0 0 0 3 3 2 0 0 0 3 3 2 0 0 0 1 3 3 5 6 6 0 0 0 1 3 1 5 7 5 7</td><td>Box Sk Nortit Conter, C 2 3 2 2 3 3 3 3 3 3 1 1 0 0 0 0 16 14 Foul PF PI 2 3 1 1 0 <</td><td>TP 17 10 7 10 7 10 64 s:Ryz 64 13 4 18 13 117 2 0 0 0 0 0 0 110 7 2 3 0 0 0 0 0 0 0 0 0 0 0 0 0 0 0 0 0 0 0 0 0 0</td><td>AS 0 3 2 3 1 2 0 0 0 0 0 0 0 0 0 0 0 0 0</td><td>TO S 1 2 2 1 0 1 1 0 0 0 8 0 0 0 8 0 1 1 0 0 8 0 1 0 2 0 1 1 0 2 0 0 0 0 0 0 0 0</td><td>ST 0 0 2 1 1 0 0 0 0 0 0 0 0 0 0 0 0 0 0 0 0 2 2 3 0 0 0 0 0 0 0 0 0 0 0 0 0</td><td>Block BS E 0 0 1 0 0 0 0 0 0 0 0 0 0 0 0 0</td><td>ks + 3A + 00 -1 30 -1 22 -1 12 -1 00 -1 00 -1 00 -1 00 -1 00 -1 00 -1 00 -1 00 -1 00 -1 00 -1 00 1 00 1 00 -1 00 -1 00 -1 00 -1 00 -1 00 -1 00 -1 00 -1 00 -1 00 -1 00 -1 00 -1 00 -1</td><td>-/- 16 17 11 12 10 10 8 2 0 1 17 12 10 10 8 2 0 1 17 12 10 10 8 2 0 1 17 13 15 7 2 1 1 12 10 10 10 10 10 10 10 10 10 10</td><td>2nd 1st 1st 1st 2nd 2nd 1st 1st</td><td>ntine, A Shootii FG% FG% FF% FG% BPT% FG% BPT% FG% SPT% FG% SPT% FG% SPT% FG% SPT% FG% SPT% FG% SPT% FG% SPT% FG% SPT% FG%</td><td>Game Atter 1 Desai 12-3 4-8 0-3 13-2 7-11 25-6 7-11 25-6 7-11 25-6 7-11 25-6 7-11 8all R Ball R 16-3 5-10 4-9 15-3 3-9 7-10 31-6 8-19 31-9 3-19 3-19 5-3 2 5-10 5-3 5-10 5-10 5-10 5-10 5-10 5-10 5-10 5-10</td><td>Per 2 3 9 9 9 9 9</td><td>tion: 15 15 tiod 38.7% 50.0% 0% 50.0% 0% 63.6% 63.6% 63.6% 63.6% 63.6% 63.6% 50.0% 50.</td></th<> | A, B sketbal me at Smith C -23 Mer B 3 C 0 0 0 3 3 2 0 0 0 3 3 2 0 0 0 3 3 2 0 0 0 3 3 2 0 0 0 3 3 2 0 0 0 3 3 2 0 0 0 3 3 2 0 0 0 1 3 3 5 6 6 0 0 0 1 3 1 5 7 5 7 | Box Sk Nortit Conter, C 2 3 2 2 3 3 3 3 3 3 1 1 0 0 0 0 16 14 Foul PF PI 2 3 1 1 0 < | TP 17 10 7 10 7 10 64 s:Ryz 64 13 4 18 13 117 2 0 0 0 0 0 0 110 7 2 3 0 0 0 0 0 0 0 0 0 0 0 0 0 0 0 0 0 0 0 0 0 0 | AS 0 3 2 3 1 2 0 0 0 0 0 0 0 0 0 0 0 0 0 | TO S 1 2 2 1 0 1 1 0 0 0 8 0 0 0 8 0 1 1 0 0 8 0 1 0 2 0 1 1 0 2 0 0 0 0 0 0 0 0 | ST 0 0 2 1 1 0 0 0 0 0 0 0 0 0 0 0 0 0 0 0 0 2 2 3 0 0 0 0 0 0 0 0 0 0 0 0 0 | Block BS E 0 0 1 0 0 0 0 0 0 0 0 0 0 0 0 0 | ks + 3A + 00 -1 30 -1 22 -1 12 -1 00 -1 00 -1 00 -1 00 -1 00 -1 00 -1 00 -1 00 -1 00 -1 00 -1 00 1 00 1 00 -1 00 -1 00 -1 00 -1 00 -1 00 -1 00 -1 00 -1 00 -1 00 -1 00 -1 00 -1 00 -1 | -/- 16 17 11 12 10 10 8 2 0 1 17 12 10 10 8 2 0 1 17 12 10 10 8 2 0 1 17 13 15 7 2 1 1 12 10 10 10 10 10 10 10 10 10 10 | 2 nd 1 st 1 st 1 st 2 nd 2 nd 1 st 1 st | ntine, A Shootii FG% FG% FF% FG% BPT% FG% BPT% FG% SPT% FG% SPT% FG% SPT% FG% SPT% FG% SPT% FG% SPT% FG% SPT% FG% SPT% FG% | Game Atter 1 Desai 12-3 4-8 0-3 13-2 7-11 25-6 7-11 25-6 7-11 25-6 7-11 25-6 7-11 8all R Ball R 16-3 5-10 4-9 15-3 3-9 7-10 31-6 8-19 31-9 3-19 3-19 5-3 2 5-10 5-3 5-10 5-10 5-10 5-10 5-10 5-10 5-10 5-10 | Per 2 3 9 9 9 9 9 | tion: 15 15 tiod 38.7% 50.0% 0% 50.0% 0% 63.6% 63.6% 63.6% 63.6% 63.6% 63.6% 50.0% 50. |
| an È. Smith C VCCQ bre Dame - 64 14 Nate Laszews 14 Nate Laszews 15 Cormac Ryan 25 Cormac Ryan 26 Dame - 64 10 Marcus Hanno 27 Dame Control 26 Tony Sanders 27 Nov Sanders 28 Nothy Carmo eam 20 Dame - 64 28 Nothy Carmo eam 20 Dame - 64 29 Dame - 64 20 Dame - 64 20 Dame - 64 20 Dame - 64 20 Dame - 64 21 Dony Sanders 24 Robby Carmo eam 20 Dame - 64 21 Dony Sanders 24 Robby Carmo eam 20 Dame - 64 21 Dony Sanders 24 Robby Carmo 24 Robby Carmo 25 Janer My Black 2 Calab Love 4 Robby Carmo 10 Jalen Washing 22 Justin McKoy 3 Dontrez Styleg 24 Tyley Nickel 26 Dame - 64 27 Dame - 64 27 Dame - 64 27 Dame - 64 28 Dame - 64 28 Dame - 64 29 Dame - 64 20 Dame - 74 20 Dame - | ki F G nond G I Jr. G G G G G G G G G G G G G G G G G G G | Rec Min 33:59 27:58 29:28 36:38 29:28 36:38 22:40 36:13 20:130 20:130 20:14 20:150 2 | Cord: 84 FG M-A 7-10 3-12 2-8 5-10 2-6 0-0 2-5-60 2-5-60 2-5-60 2-5-60 2-5-60 2-5-60 2-5-60 2-5-60 2-5-60 2-5-60 2-7 5-11 4-5 2-2 2-7 6-16 5-11 4-5 2-2 2-7 6-11 6-11 2-2 2-7 6-11 2-2 2-7 6-11 2-2 2-7 6-11 2-2 2-7 6-11 2-2 2-7 6-11 2-2 2-7 6-11 2-2 2-7 7-12 2-7 7-12 2-7 7-12 2-7 7-12 2-7 7-12 2-7 7-12 2-7 7-12 7-12 | (C) 3 (0-5) 3 PA M-A 1-1 1-4 2-5 (3-2) 3 PA 0-0 0-0 0-0 7-18 3 PA 0-0 0-0 0-0 7-18 3 PA 0-0 0-0 0-0 0-0 0-0 0-1 0-0 0-1 0-0 0-1 0-0 0-1 0-0 0-0 | FT MA 2-3 1-3 1-3 1-3 0-0 1-4 0-0 0-0 0-0 0-0 0-0 0-0 0-0 0-0 0-0 0 | Helal Bas tre Dar 22 6 1 2 6 1 7 | A, B sketbal me at Smith C -23 Mer 8 3 6 0 7 3 6 0 0 2 0 0 3 32 | Box Sk North PF 2 3 3 3 1 1 0 0 0 0 1 1 1 1 1 1 1 2 2 2 2 2 2 2 1 1 1 1 1 1 1 1 1 1 1 1 1 | TP 17 10 7 10 7 10 7 10 64 5 7 10 64 13 14 18 13 11 7 2 0 0 0 13 14 18 13 11 7 2 0 2 0 2 0 2 0 2 0 2 0 2 11 12 13 14 | AS 0 3 2 3 1 2 0 0 0 0 0 0 0 0 0 0 0 0 0 | TO S 1 2 2 1 0 0 1 1 0 0 8 0 3 0 3 0 2 0 1 1 0 2 0 1 1 0 2 0 1 1 0 0 0 0 0 0 0 0 0 0 0 0 0 0 0 0 | ST 0 0 2 1 1 0 0 0 0 0 0 0 0 0 0 1 0 5 0 0 0 2 2 3 0 0 0 0 0 0 0 0 0 0 0 0 0 0 0 | Block BS F 0 0 0 0 0 0 0 0 0 0 0 0 0 0 0 0 0 0 0 | ks + 3A + 3BA + 00 -1 30 -1 22 -1 1 -1 00 -1 00 -1 00 -1 00 -1 00 -1 00 -1 00 -1 00 -1 00 -1 00 1 00 1 00 -1 00 -1 00 -1 00 -1 00 -1 00 -1 00 -1 00 -1 00 -1 00 -1 00 -1 00 -1 00 -1 00 -1 00 -1 00 -1 00 -1 | -/- 16 17 11 12 10 10 8 2 0 1 17 12 10 10 8 2 0 1 17 12 10 10 8 2 0 1 17 13 17 13 17 13 17 13 17 13 17 13 17 13 17 13 17 17 17 17 17 17 17 17 17 17 | 2 nd 1 st 1 st 1 st 2 nd 2 nd 1 st 1 st | ntine, A Shootii FG% FG% FF% FG% BPT% FG% BPT% FG% SPT% FG% SPT% FG% SPT% FG% SPT% FG% SPT% FG% SPT% FG% SPT% FG% SPT% FG% | Game Atter 1 Desai 12-3 4-8 0-3 13-2 7-11 25-6 7-11 25-6 7-11 25-6 7-11 25-6 7-11 8all R Ball R 16-3 5-10 4-9 15-3 3-9 7-10 31-6 8-19 31-9 3-19 3-19 5-3 2 5-10 5-3 5-10 5-10 5-10 5-10 5-10 5-10 5-10 5-10 | Per 2 3 9 9 9 9 9 | tion: 15 15 tiod 38.7% 50.0% 0% 50.0% 0% 63.6% 63.6% 63.6% 63.6% 50.0% 50. |
| an E. Smith C voice Dame - 64 voice Da | ki F G nond G I Jr. G G G G G G G G G G G G G G G G G G G | Min 33:59 36:37 27:58 30:02 27:58 06:21 07:11 01:30 01:30 23:03 23:03 24:04 77:11 01:30 01:30 06:22 03:47 01:30 | нии, N нии, | C) 3 (0-5) 3 P M-A 1-1 1-4 2-5 2-4 0-0 0-0 0-0 0-0 0-0 0-0 0-0 0 | ARO No No FT 2-3 1-3 1-3 1-3 0-0 0-0 0-0 0-0 7-14 FT MA 3-7 1-2 0-0 0-0 0-0 0-0 0-0 0-0 1-2 0-0 0-0 0-0 0-0 1-2 0-0 0-0 0-0 1-2 0-0 0-0 0-0 0-0 1-2 1-3 1-3 1-3 0 0-0 0-0 0-0 1-2 1-2 0-0 0-0 0-0 0-0 1-2 1-2 0-0 0-0 0-0 1-2 1-2 0-0 0-0 0-0 0-0 1-2 1-2 0-0 0-0 0-0 1-2 1-2 0-0 0-0 0-0 1-2 1-2 0-0 0-0 0-0 1-2 1-2 1-2 0-0 0-0 0-0 1-2 1-2 0-0 0-0 0-0 1-2 1-2 0-0 0-0 1-2 1-2 0-0 0-0 1-2 1-2 0-0 0-0 1-2 1-2 1-2 0-0 0-0 0-0 1-2 1-2 0-0 0-0 0-0 1-2 1-2 0-0 0-0 1-2 1-2 0-0 0-0 0-0 1-14 1-2 0-0 0-0 0-0 0-0 1-2 1-2 0-0 0-0 0-0 1-2 1-2 0-0 0-0 0-0 1-2 1-2 1-2 0-0 0-0 0-0 1-2 1-2 1-2 0-0 0-0 0-0 1-2 1-2 1-2 1-1 1-2 0-0 0-0 1-1 1-2 0-0 0-0 1-2 1-2 1-2 1-2 0-0 0-0 1-2 1-2 1-2 0-0 0-0 1-2 1-2 1-2 1-2 1-2 0-0 0-0 1-2 1-2 1-2 1-2 1-2 1-2 1-2 1-2 1-2 1-2 | Image: Construction of the construction of | A, a sketbal me at | Box Sd North Fouls PF 2 2 2 3 3 1 1 2 0 0 0 0 0 0 0 0 0 0 0 0 0 0 0 16 14 Fouls Frequencies 2 2 2 2 2 2 2 2 2 2 1 1 0 0 0 0 0 115 | TP 177 10 8 7 10 8 7 10 8 7 10 8 7 10 8 7 10 8 7 10 8 7 10 0 0 64 8 7 10 0 0 64 8 7 10 0 0 64 11 7 10 0 0 0 64 11 7 10 0 0 0 0 64 11 7 10 0 0 0 0 64 11 11 10 10 10 10 10 10 10 10 | AS 0 3 2 3 1 2 0 0 0 0 0 11 2 0 0 0 0 0 0 0 0 0 0 0 0 0 | TO S 1 2 2 1 0 1 1 0 0 0 8 3 d ¹ 7.21 1 7 2 0 1 1 0 0 2 0 1 0 0 0 0 0 0 0 0 0 0 0 0 0 0 0 0 0 0 0 0 0 0 | ST 0 0 2 1 1 0 0 0 0 0 0 0 0 0 0 0 0 0 0 0 0 2 3 0 0 | Block BBS 0 0 1 0 0 0 0 0 0 0 0 0 0 0 0 0 | ks + 3A + 00 -1 10 -1 12 -1 12 -1 1 -1 00 -1 00 -1 00 -1 00 -1 00 -1 00 -1 00 -1 00 -1 00 -1 00 1 00 1 00 -1 00 -1 00 -1 00 -1 00 -1 00 -1 00 -1 00 -1 00 -1 10 1 11 1 2 ^{nd7} | -/- 16 17 11 12 10 10 8 2 0 1 17 12 10 10 8 2 0 1 17 12 10 10 8 2 0 1 17 13 17 13 17 13 17 13 17 13 17 13 17 13 17 13 17 17 17 17 17 17 17 17 17 17 | 2 nd 1 st 1 st 1 st 2 nd 2 nd 1 st 1 st | ntine, A Shootii FG% FG% FF% FG% BPT% FG% BPT% FG% SPT% FG% SPT% FG% SPT% FG% SPT% FG% SPT% FG% SPT% FG% SPT% FG% SPT% FG% | Game Atter 1 Desai 12-3 4-8 0-3 13-2 7-11 25-6 7-11 25-6 7-11 25-6 7-11 25-6 7-11 8all R Ball R 16-3 5-10 4-9 15-3 3-9 7-10 31-6 8-19 31-9 3-19 3-19 5-3 2 5-10 5-3 5-10 5-10 5-10 5-10 5-10 5-10 5-10 5-10 | Per 2 3 9 9 9 9 9 | tion: 15 15 tiod 38.7% 50.0% 0% 50.0% 0% 63.6% 63.6% 63.6% 63.6% 50.0% 50. |
| an E. Smith C voice Dame - 64 voice Da | ki F C Concernent dy Jr. dy to C C C C C C C C C C C C C C C C C C | Rec Rec Min 33:59 30:02 27:58 25:23 36:38 29:28 29:28 30:02 27:58 29:28 30:02 27:58 29:28 30:39 20:02 27:58 29:28 30:59 30:59 20:22 27:58 29:28 30:59 30:59 20:22 27:58 30:59 3 | Cord: 84 FG 7-10 2-6 5-10 2-6 0-0 2-5-60 2-5-60 2-5-60 2-5-60 2-5-60 2-5-60 2-5-60 2-5-60 2-5-60 2-5-60 2-5-60 2-2-7 2-2-2-2- | (C) 3 (0-5) 3 (0-5) | ARO No No No No No No No No No No No No No | Micial Bata Micial Bata Micia | A, 8 sketbal me at smith 0 s | Box SX Norti Fouls PF FO 3 3 1 1 2 2 3 3 3 3 1 1 1 1 0 0 0 0 16 14 PF FI 2 2 2 2 2 2 2 2 2 2 2 2 2 2 2 2 1 1 0 0 0 0 1 1 1 0 0 0 0 0 0 0 0 0 1 1 1 1 1 1 | TP 17 10 7 10 7 10 7 10 64 5 7 10 64 13 14 18 13 11 7 2 0 0 0 13 14 18 13 11 7 2 0 2 0 2 0 2 0 2 0 2 0 2 11 12 13 14 | AS 0 3 2 3 1 2 0 0 0 0 0 11 12 0 0 0 0 0 11 13 12 0 0 0 0 0 0 11 13 12 0 0 0 0 0 0 0 0 0 0 0 0 0 | TO 9 1 2 2 1 0 0 1 1 1 0 0 8 exal For 0 | ST I 0 2 1 1 0 2 1 1 0 0 0 0 0 0 0 0 5 Carm 5 0 0 2 2 3 0 0 <td>Block BS 0 0 1 0 0 0 0 0 0 0 0 0 0 0 0 0</td> <td>ks + 3A + 00 -1 10 -1 12 -1 12 -1 1 -1 00 -1 00 -1 00 -1 00 -1 00 -1 00 -1 00 -1 00 -1 00 -1 00 1 00 1 00 -1 00 -1 00 -1 00 -1 00 -1 00 -1 00 -1 00 -1 00 -1 10 1 11 1 2^{nd7}</td> <td>-/- 16 17 11 12 10 10 8 2 0 1 17 12 10 10 8 2 0 1 17 12 10 10 8 2 0 1 17 13 17 13 17 13 17 13 17 13 17 13 17 13 17 13 17 17 17 17 17 17 17 17 17 17</td> <td>2nd 1st 1st 1st 2nd 2nd 1st 1st</td> <td>ntine, A Shootii FG% FG% FF% FG% BPT% FG% BPT% FG% SPT% FG% SPT% FG% SPT% FG% SPT% FG% SPT% FG% SPT% FG% SPT% FG% SPT% FG%</td> <td>Game Atter 1 Desai 12-3 4-8 0-3 13-2 7-11 25-6 7-11 25-6 7-11 25-6 7-11 25-6 7-11 8all R Ball R 16-3 5-10 4-9 15-3 3-9 7-10 31-6 8-19 31-9 3-19 3-19 5-3 2 5-10 5-3 5-10 5-10 5-10 5-10 5-10 5-10 5-10 5-10</td> <td>Per 2 3 9 9 9 9 9</td> <td>tion: 15 15 tiod 38.7% 50.0% 0% 50.0% 0% 63.6% 63.6% 63.6% 63.6% 50.0% 50.</td> | Block BS 0 0 1 0 0 0 0 0 0 0 0 0 0 0 0 0 | ks + 3A + 00 -1 10 -1 12 -1 12 -1 1 -1 00 -1 00 -1 00 -1 00 -1 00 -1 00 -1 00 -1 00 -1 00 -1 00 1 00 1 00 -1 00 -1 00 -1 00 -1 00 -1 00 -1 00 -1 00 -1 00 -1 10 1 11 1 2 ^{nd7} | -/- 16 17 11 12 10 10 8 2 0 1 17 12 10 10 8 2 0 1 17 12 10 10 8 2 0 1 17 13 17 13 17 13 17 13 17 13 17 13 17 13 17 13 17 17 17 17 17 17 17 17 17 17 | 2 nd 1 st 1 st 1 st 2 nd 2 nd 1 st 1 st | ntine, A Shootii FG% FG% FF% FG% BPT% FG% BPT% FG% SPT% FG% SPT% FG% SPT% FG% SPT% FG% SPT% FG% SPT% FG% SPT% FG% SPT% FG% | Game Atter 1 Desai 12-3 4-8 0-3 13-2 7-11 25-6 7-11 25-6 7-11 25-6 7-11 25-6 7-11 8all R Ball R 16-3 5-10 4-9 15-3 3-9 7-10 31-6 8-19 31-9 3-19 3-19 5-3 2 5-10 5-3 5-10 5-10 5-10 5-10 5-10 5-10 5-10 5-10 | Per 2 3 9 9 9 9 9 | tion: 15 15 tiod 38.7% 50.0% 0% 50.0% 0% 63.6% 63.6% 63.6% 63.6% 50.0% 50. |
| an E. Smith C Control Dame - 64 NO. Name 14 Nate Laszews 1 JJ Starling 5 Cormac Ryan 10 Marcus Hann 10 Marcus Hann 21 Dan Goodwi 23 Tray Wertz 25 Matt Zona 3 Tray Wertz 25 Matt Zona 3 Tray Wertz 24 Robby Carmo Cambo Composition 4 Robby Carmo Carno 5 Armando Bacc 0 Seth Trimble 5 Carleb Love 4 Rub Javis 1 Davis Macco 20 Johnson 11 D'Marco Dunn 13 Jalen Washing 22 Justin McKog 3 Dontroz Styles 4 Tyler Nickel Carleb Love 4 Rub Javis 10 Jalen Washing 20 Justin McKog 10 Jane Name 10 Jalen Washing 20 Justin McKog 10 Johnson 11 D'Marco Dunn 10 Jalen Washing 20 Justin McKog 10 Johnson 10 Jalen Washing 21 Justin McKog 10 Johnson 10 Jalen Washing 21 Justin McKog 21 Justin 21 Just | ki F C Conord C II Jr. Jr. dy Dr. C C C C C C C C C C C C C C C C C C C | Rec Rec Min 33:59 30:02 27:58 27:58 27:58 22:29:28 06:21 01:30 01:30 Rec Min 01:30 Rec 05:21 01:30 0 0 0 0 0 0 0 0 0 0 0 0 0 | Hill, N FG FG MA 7-100 2-6 0-0 2-5-60 0-0 2-7 2-7 6-16 0-0 0-0 1-2 2-7 3-1-65 2-2 2-2 2-2 3-1-65 1-2 2-2 3-1-65 1-2 1-2 1-2 1-2 1-2 1-2 1-2 1-2 | С) 3 (0-5) 3 Р м-А 2-4 0-1 1-1 1-4 2-5 3 Р м-А 0-0 0-0 0-0 0-0 0-0 0-0 0-0 0 | ARO No No No No No No No No No No No No No | Rebound 01.0723 2 6 1 2 1 2 1 2 1 2 1 0 0 1 2 6 7 25 0 0 0 0 1 2 6 7 25 4 0 0 1 2 1 0 0 1 1 0 1 1 0 1 1 0 1 1 1 1 1 1 1 | A, B aketbal me at me at smith C smith C s | Box SX Norti Fouls PF FO 3 3 1 1 1 1 1 1 1 1 1 1 1 1 1 1 1 2 2 0 0 0 16 14 Fouls PF FI 2 2 2 2 2 2 2 2 2 2 2 2 2 1 1 0 0 0 0 0 0 0 0 1 1 1 1 1 1 0 0 0 0 1 1 1 1 14 <td>TP 177 177 177 177 177 177 177 17</td> <td>AS 0 3 2 3 1 2 0 0 0 0 0 11 2 0 0 0 0 0 0 11 2 0 0 0 0 0 0 0 0 0 0 0 0 0</td> <td>TO 5 1 2 1 0 0 1 1 0 0 0 8 0 1 1 0 0 8 0 1 1 0 0 2 0 1 1 0 0 2 0 1 0 2 0 1 0 0 0 0 0 0 0 0 0 0 0 0 0 0 0 0 0 0 0 0 0 0 0 0 0 0 0 0 0 0 0 0 0 0 0</td> <td>ST I</td> <td>Block BS E 0 0 1 0 0 0 0 0 0 0 0 0 0 0 0 0</td> <td>ks + 3A + 00 -1 10 -1 12 -1 12 -1 1 -1 00 -1 00 -1 00 -1 00 -1 00 -1 00 -1 00 -1 00 -1 00 -1 00 1 00 1 00 -1 00 -1 00 -1 00 -1 00 -1 00 -1 00 -1 00 -1 00 -1 10 1 11 1 2^{nd7}</td> <td>-/- 16 17 11 12 10 10 8 2 0 1 17 12 10 10 8 2 0 1 17 12 10 10 8 2 0 1 17 13 17 13 17 13 17 13 17 13 17 13 17 13 17 13 17 17 17 17 17 17 17 17 17 17</td> <td>2nd 1st 1st 1st 2nd 2nd 1st 1st</td> <td>ntine, A Shootii FG% FG% FF% FG% BPT% FG% BPT% FG% SPT% FG% SPT% FG% SPT% FG% SPT% FG% SPT% FG% SPT% FG% SPT% FG% SPT% FG%</td> <td>Game Atter 1 Desai 12-3 4-8 0-3 13-2 7-11 25-6 7-11 25-6 7-11 25-6 7-11 25-6 7-11 8all R Ball R 16-3 5-10 4-9 15-3 3-9 7-10 31-6 8-19 31-9 3-19 3-19 5-3 2 5-10 5-3 5-10 5-10 5-10 5-10 5-10 5-10 5-10 5-10</td> <td>Per 2 3 9 9 9 9 9</td> <td>tion: 15 15 tiod 38.7% 50.0% 0% 50.0% 0% 63.6% 63.6% 63.6% 63.6% 50.0% 50.</td> | TP 177 177 177 177 177 177 177 17 | AS 0 3 2 3 1 2 0 0 0 0 0 11 2 0 0 0 0 0 0 11 2 0 0 0 0 0 0 0 0 0 0 0 0 0 | TO 5 1 2 1 0 0 1 1 0 0 0 8 0 1 1 0 0 8 0 1 1 0 0 2 0 1 1 0 0 2 0 1 0 2 0 1 0 0 0 0 0 0 0 0 0 0 0 0 0 0 0 0 0 0 0 0 0 0 0 0 0 0 0 0 0 0 0 0 0 0 0 | ST I | Block BS E 0 0 1 0 0 0 0 0 0 0 0 0 0 0 0 0 | ks + 3A + 00 -1 10 -1 12 -1 12 -1 1 -1 00 -1 00 -1 00 -1 00 -1 00 -1 00 -1 00 -1 00 -1 00 -1 00 1 00 1 00 -1 00 -1 00 -1 00 -1 00 -1 00 -1 00 -1 00 -1 00 -1 10 1 11 1 2 ^{nd7} | -/- 16 17 11 12 10 10 8 2 0 1 17 12 10 10 8 2 0 1 17 12 10 10 8 2 0 1 17 13 17 13 17 13 17 13 17 13 17 13 17 13 17 13 17 17 17 17 17 17 17 17 17 17 | 2 nd 1 st 1 st 1 st 2 nd 2 nd 1 st 1 st | ntine, A Shootii FG% FG% FF% FG% BPT% FG% BPT% FG% SPT% FG% SPT% FG% SPT% FG% SPT% FG% SPT% FG% SPT% FG% SPT% FG% SPT% FG% | Game Atter 1 Desai 12-3 4-8 0-3 13-2 7-11 25-6 7-11 25-6 7-11 25-6 7-11 25-6 7-11 8all R Ball R 16-3 5-10 4-9 15-3 3-9 7-10 31-6 8-19 31-9 3-19 3-19 5-3 2 5-10 5-3 5-10 5-10 5-10 5-10 5-10 5-10 5-10 5-10 | Per 2 3 9 9 9 9 9 | tion: 15 15 tiod 38.7% 50.0% 0% 50.0% 0% 63.6% 63.6% 63.6% 63.6% 50.0% 50. |
| 5 Comma Fiyan 10 Marcus Hamm 21 Dane Gookin 25 Matt Zona 25 Matt Zona 26 Matt Zona 27 Tory Sanders 24 Roby Carmo eam orth Carolina - 81 WO. Name 5 Armando Bacc 0 Seth Trimble 1 Leaky Black 2 Caleb Love 4 Rol Davis 1 Davis 1 Davis 1 Davis 1 Jalen Washing 22 Justin McKog 3 Dontra: Style 24 Tyler Nickel eam otals 10 Jalen Washing 20 Justin McKog 20 Justin McKog 20 Justin McKog 20 Justin McKog 20 Justin McKog 20 Justin McKog 21 Tyler Nickel eam 0 Totals | ki F C Concernent dy Jr. dy to C C C C C C C C C C C C C C C C C C | Rec Rec Min 33:59 30:02 27:58 25:23 36:38 29:28 29:28 30:02 27:58 29:28 30:02 27:58 29:28 30:39 20:02 27:58 29:28 30:59 30:59 20:22 27:58 29:28 30:59 30:59 20:22 27:58 30:59 3 | RT1 HIII, N | (C) 3 (0-5) 3 (0-5) | ARO No No No No No No No No No No No No No | Rebound OR 0.07/23 2002 2002 Rebound 0.07/23 2002 2002 Rebound 0.07/23 To 0 0 0 1 2 Rebound 0 0 0 1 2 Rebound 0 0 0 0 0 1 2 Rebound 0 0 0 1 2 1 0 0 0 1 0 0 0 1 0 0 0 1 0 0 0 1 2 1 3 2 2 | A, B sketbal me at Smith C 2:23 Meri Tor 8 3 6 0 7 3 0 0 2 0 0 3 2 0 0 3 2 0 0 0 3 2 0 0 0 3 2 0 0 0 1 3 3 5 6 0 0 1 3 3 5 6 0 0 0 0 1 3 3 5 6 0 0 0 0 0 0 0 0 0 0 0 0 0 | Box Sx Fouls PF FD 3 3 1 1 2 2 3 1 1 1 5 0 0 0 16 14 Fouls PF 2 2 2 1 1 1 2 2 2 2 2 2 2 2 2 1 1 1 0 0 0 0 0 0 1 1 1 1 0 0 0 0 0 0 0 0 15 1 | TP 117 10 8 7 10 8 7 10 8 7 10 8 7 10 8 7 10 8 7 10 8 7 10 0 0 64 8 7 10 0 0 64 8 7 10 0 0 64 117 10 8 7 10 0 0 0 64 117 10 8 7 10 0 0 0 64 117 10 10 10 10 10 10 10 10 10 10 | AS 0 3 2 3 1 2 0 0 0 0 0 11 12 0 0 0 0 0 11 13 12 0 0 0 0 0 0 11 13 12 0 0 0 0 0 0 0 0 0 0 0 0 0 | TO 9 1 2 2 1 0 0 1 1 1 0 0 8 exal For 0 | ST I | Block BS 0 0 1 0 0 0 0 0 0 0 0 0 0 0 0 0 | ks + 3A + 00 -1 10 -1 12 -1 12 -1 1 -1 00 -1 00 -1 00 -1 00 -1 00 -1 00 -1 00 -1 00 -1 00 -1 00 1 00 1 00 -1 00 -1 00 -1 00 -1 00 -1 00 -1 00 -1 00 -1 00 -1 10 1 11 1 2 ^{nd7} | -/- 16 17 11 12 10 10 8 2 0 1 17 12 10 10 8 2 0 1 17 12 10 10 8 2 0 1 17 13 17 13 17 13 17 13 17 13 17 13 17 13 17 13 17 17 17 17 17 17 17 17 17 17 | 2 nd 1 st 1 st 1 st 2 nd 2 nd 1 st 1 st | ntine, A Shootii FG% FG% FF% FG% BPT% FG% BPT% FG% SPT% FG% SPT% FG% SPT% FG% SPT% FG% SPT% FG% SPT% FG% SPT% FG% SPT% FG% | Game Atter 1 Desai 12-3 4-8 0-3 13-2 7-11 25-6 7-11 25-6 7-11 25-6 7-11 25-6 7-11 8all R Ball R 16-3 5-10 4-9 15-3 3-9 7-10 31-6 8-19 31-9 3-19 3-19 5-3 2 5-10 5-3 5-10 5-10 5-10 5-10 5-10 5-10 5-10 5-10 | Per 2 3 9 9 9 9 9 | tion: 15 15 tiod 38.7% 50.0% 0% 50.0% 0% 63.6% 63.6% 63.6% 63.6% 50.0% 50. |
| an E. Smith C vore Dame - 64 vore Dame - 64 | ki F G Conond C I J. J. Sot F G C C C C C C C C C C C C C C C C C C | Rec Rec Min 33:59 30:02 27:58 27:58 27:58 22:29:28 06:21 01:30 01:30 Rec Min 01:30 Rec 05:21 01:30 0 0 0 0 0 0 0 0 0 0 0 0 0 | Cord: 8-8 FG MA 5-10 25-60 25-60 25-60 0-0 0-0 0-0 0-0 0-0 0-0 0-0 | (C) 3 (0-5) 3 (0-5) | FT NAA 2-3 1-3 1-3 1-3 1-3 1-3 1-3 1-3 1-3 1-3 1 | Rebound OR 0.07/23 2002 2002 Rebound 0.07/23 2002 2002 Rebound 0.07/23 To 0 0 0 1 2 Rebound 0 0 0 1 2 Rebound 0 0 0 0 0 1 2 Rebound 0 0 0 1 2 1 0 0 0 1 0 0 0 1 0 0 0 1 0 0 0 1 2 1 3 2 2 | A, A asketbal me at smith C asketbal me at smith C asketbal me at smith C asketbal as | Box Sx North Fouls S 7 2 3 3 3 1 1 2 0 0 0 0 16 14 Foruls 2 2 2 2 2 2 2 2 2 2 2 2 2 2 2 1 1 0 0 0 0 0 0 16 14 1 1 0 0 0 0 0 0 0 0 0 0 15 1 14 1 15 1 15 1 | TP 177 177 177 177 177 177 177 17 | AS 0 3 2 3 1 2 0 0 0 0 0 11 2 0 0 0 0 0 0 11 2 0 0 0 0 0 0 0 0 0 0 0 0 0 | TO 5 1 2 1 0 0 1 1 0 0 0 8 0 1 1 0 0 8 0 1 1 0 0 2 0 1 1 0 0 2 0 1 0 2 0 1 0 0 0 0 0 0 0 0 0 0 0 0 0 0 0 0 0 0 0 0 0 0 0 0 0 0 0 0 0 0 0 0 0 0 0 | ST 0 0 2 1 1 0 0 1 1 0 0 | Block BS E 0 0 1 0 0 0 0 0 0 0 0 0 0 0 0 0 | ks + 3A + 00 -1 10 -1 12 -1 12 -1 1 -1 00 -1 00 -1 00 -1 00 -1 00 -1 00 -1 00 -1 00 -1 00 -1 00 1 00 1 00 -1 00 -1 00 -1 00 -1 00 -1 00 -1 00 -1 00 -1 00 -1 10 1 11 1 2 ^{nd7} | -/- 16 17 11 12 10 10 8 2 0 1 17 12 10 10 8 2 0 1 17 12 10 10 8 2 0 1 17 13 17 13 17 13 17 13 17 13 17 13 17 13 17 13 17 17 17 17 17 17 17 17 17 17 | 2 nd 1 st 1 st 1 st 2 nd 2 nd 1 st 1 st | ntine, A Shootii FG% FG% FF% FG% BPT% FG% BPT% FG% SPT% FG% SPT% FG% SPT% FG% SPT% FG% SPT% FG% SPT% FG% SPT% FG% SPT% FG% | Game Atter 1 Desai 12-3 4-8 0-3 13-2 7-11 25-6 7-11 25-6 7-11 25-6 7-11 25-6 7-11 8all R Ball R 16-3 5-10 4-9 15-3 3-9 7-10 31-6 8-19 31-9 3-19 3-19 5-3 2 5-10 5-3 5-10 5-10 5-10 5-10 5-10 5-10 5-10 5-10 | Per 2 3 9 9 9 9 9 | tion: 15:17 iod iod 38.7% 50.0% 0% 0% 0% 0% 63.6% 63.6% 63.6% 63.6% 63.6% 63.6% 0% 50.0% 5 |

GEORGIA TECH, 72 NOTRE DAME, 73 (OT)

Jan. 10, 2023 Purcell Pavilion (South Bend, IN)

17

GAME

| | | | | | | | eorg | ia T Pavi | ketbal Fech ion at t -23 Me | at I he Jo | Notr | e Di | ame | | | licials | : Clare | ence Ar | mstrong, John G | | ance: 4, |
|--|---|--------|--|---|---|---|--|---|---|---|--|---|---|---|--|---|---|---------------------------------------|--|---|---|
| ieorg | jia Tech - 72 | | Re | FG | 8 (1-5) 3P | FT | De | hou | nds | Fo | ule | | | | | Blo | cks | | Shooti | na By Pe | ariod |
| NO. | Name | | Min | M-A | M-A | M-A | | | тот | PF | | TP | AS | то | ST | BS | BA | +/- | 1 st FG% | 12-32 | 37.5 |
| 4 | Ja'von Franklin | F | 44:57 | 5-7 | 0-0 | 2-4 | 6 | 6 | 12 | 1 | 3 | 12 | 3 | 0 | 1 | 4 | 0 | 2 | 3PT% | 4-15 | 26.7 |
| 24 | Rodney Howard | C | 13:02 | 1-3 | 0-0 | 0-0 | 2 | 1 | 3 | 2 | 0 | 2 | 0 | 1 | 1 | 0 | 0 | -12 | FT% | 1-2 | 50 |
| 0 | Lance Terry | G | 34:55 | 1-9 | 0-4 | 2-2 | 0 | 2 | 2 | 3 | 3 | 4 | 1 | 0 | 1 | 0 | 3 | -13 | 2nd FG% | 13-27 | 48.1 |
| 3 | Dallan "Deebo" Coleman | G | 27:11 | 2-8 | 0-6 | 2-2 | 0 | 4 | 4 | 2 | 3 | 6 | 1 | 1 | 0 | 0 | 0 | -3 | 3PT% | 3-9 | 33.3 |
| 13 | Miles Kelly | G | 39:06 | 3-10 | 3-7 | 2-2 | 1 | 2 | 3 | 2 | 1 | 11 | 1 | 4 | 3 | 0 | 0 | 2 | FT% | 7-8 | 87.5 |
| 5 | Deivon Smith | | 36:10 | 7-12 | 2-4 | 0-0 | 2 | 8 | 10 | 4 | 4 | 16 | 7 | 4 | 0 | 1 | 2 | 7 | :OTFG% | 2-7 | 28.6 |
| 11 | Tristan Maxwell | | 11:01 | 1-5 | 1-3 | 0-0 | 0 | 2 | 2 | 2 | 0 | 3 | 0 | 1 | 0 | 0 | 0 | 11 | 3PT% | 1-3 | 33.3 |
| | | | 18:38 | 7-12 | 2-3 | 2-2 | 0 | 2 | 2 | 2 | 1 | 18 | 1 | 0 | 1 | 0 | 1 | 1 | FT% | 2-2 | 100 |
| 1 | Kyle Sturdivant | | 18:38 | 7-12 | 2-3 | | | | | | | | | | | | | | | | |
| 1 Tean | , | | 18:38 | 7-12 | 2-3 | 2.2 | 3 | 2 | 4 | 2 | | 0 | | 3 | | ÷ | | | GM FG% | 27-66 | 40.9 |
| | n | | 18:38 | | 8-27 | 10-12 | | _ | _ | | 15 | | 14 | | 7 | 5 | 6 | -1 | GM FG% 3PT% | | |
| Tean | n | | 10:38 | | | | 3 | 1 | 4 | | | 0 | | 3 14 | 7 ical | 5 | | -1 ONE | | 27-66 | 29.6 |
| Tean Tota | n Is | | | 27-66 | 8-27 | | 3 | 1 | 4 | | | 0 | | 3 14 | 7 ical | 5 | | | 3PT% FT% | 27-66 8-27 | 29.6° 83.3 |
| Tean Tota | n | | | 27-66 cord: 9- | 8-27 | 10-12 | 3 14 | 1 28 | 4 | 18 | 15 | 0 | | 3 14 | 7 ical | 5 Fou | ls::N | | 3PT% FT% Dead | 27-66 8-27 10-12 Ball Rebo | 29.69 83.39 bunds: 1 |
| Tean Tota Iotre | n Is Dame - 73 | | Re | 27-66 cord: 9- | 8-27 8 (1-5) 3P | 10-12 FT | 3 14 Re | 1 28 | 4 42 inds | 18 Fo | 15 uls | 0 | Te | 3 14 | | 5 Fou Blo | ls::N | | 3PT% FT% Dead Shooti | 27-66 8-27 10-12 Ball Rebo | 29.6 83.3 ounds: 1 |
| Tean Tota Iotre NO. | n Is Dame - 73 Name | E | Re | 27-66 cord: 9- FG M-A | 8-27 8 (1-5) 3P M-A | 10-12 FT M-A | 3 14 Re OR | 1 28 bou | 4 | 18 Fo | 15 Uls FD | 0 72 TP | Te | 3 14 echn | ST | 5 Fou Blo BS | Cks BA | ONE +/- | 3PT% FT% Dead Shooti 1 st FG% | 27-66 8-27 10-12 Ball Rebo ng By Pe 9-25 | 29.6' 83.3' bunds: 1 eriod 36.0' |
| Tean Tota Iotre NO. 14 | n Is Dame - 73 Name Nate Laszewski | F | Re Min 41:41 | 27-66 cord: 9- FG M-A 4-8 | 8-27 8 (1-5) 3P M-A 1-4 | 10-12 FT M-A 5-6 | 3 14 0R 0 | 1 28 bou DR 7 | 4 42 nds TOT 7 | 18 Fo PF 3 | 15 uls FD 6 | 0 72 TP 14 | Te AS 1 | 3 14 echn TO 2 | ST 2 | 5 Fou Blo BS 1 | cks BA | ONE +/- -2 | 3PT% FT% Dead Shooti 1 st FG% 3PT% | 27-66 8-27 10-12 Ball Rebo ng By Pe 9-25 4-9 | 29.6' 83.3' ounds: 1 eriod 36.0' 44.4' |
| Tean Tota lotre NO. 14 3 | n Is Dame - 73 Name Nate Laszewski Trey Wertz | G | Re Min 41:41 36:31 | 27-66 FG M-A 4-8 2-7 | 8-27 8 (1-5) 3P M-A 1-4 2-4 | 10-12 FT M-A 5-6 0-2 | 3 14 0 0 0 | 1 28 bou DR 7 4 | 4 42 100 100 7 4 | 18 Fo PF 3 3 | 15 15 FD 6 1 | 0 72 14 6 | AS 1 3 | 3 14 echn 2 0 | ST | 5 Fou Blo BS 1 1 | cks BA 1 0 | +/- -2 7 | 3PT% FT% Dead Shooti 1 st FG% 3PT% FT% | 27-66 8-27 10-12 Ball Rebo 9-25 4-9 8-12 | 29.6' 83.3' ounds: 1 ariod 36.0' 44.4' 66.7' |
| NO. 14 5 | n Is Dame - 73 Name Nate Laszewski Trey Wertz Cormac Ryan | G | Re Min 41:41 36:31 39:39 | 27-66 FG M-A 4-8 2-7 5-12 | 8-27 8 (1-5) 3P M-A 1-4 2-4 1-4 | 10-12 FT M-A 5-6 0-2 0-0 | 3 14 0R 0 1 | 1 28 bou DR 7 4 1 | 4 42 1005 107 7 4 2 | 18 PF 3 3 1 | 15 uls FD 6 | 0 72 14 6 11 | AS 1 3 3 | 3 14 echn 2 0 1 | ST 2 1 2 | 5 Fou Blo BS 1 1 2 | cks BA 1 0 2 | +/- -2 7 7 | 3PT% FT% Dead Shooti 1 st FG% 3PT% FT% 2 nd FG% | 27-66 8-27 10-12 Ball Rebo 9-25 4-9 8-12 14-30 | 29.6' 83.3' bunds: 1 ariod 36.0' 44.4' 66.7' 46.7' |
| NO. 14 3 10 | n Is Dame - 73 Name Nate Laszewski Trey Wertz Cormac Ryan Marcus Hammond | G G | Re Min 41:41 36:31 39:39 19:55 | 27-66 FG M-A 4-8 2-7 5-12 2-6 | 8-27 8 (1-5) 3P M-A 1-4 2-4 1-4 2-5 | 10-12 FT M-A 5-6 0-2 0-0 1-1 | 3 14 0R 0 0 1 0 | 1 28 bou DR 7 4 1 0 | 4 42 100 100 7 4 2 0 | 18 Fo PF 3 1 1 | 15 FD 6 1 2 | 0 72 14 6 11 7 | AS 1 3 0 | 3 14 echn 2 0 1 2 | ST 2 1 2 0 | 5 Fou Blo BS 1 1 | cks BA 1 0 | +/- -2 7 -14 | 3PT% FT% Dead Shooti 1 st FG% 3PT% FT% 2 nd FG% 3PT% | 27-66 8-27 10-12 Ball Rebo 9-25 4-9 8-12 14-30 3-13 | 29.6' 83.3' bunds: 1 ariod 36.0' 44.4' 66.7' 46.7' 23.1' |
| NO. 14 3 10 | n Is Dame - 73 Name Nate Laszewski Trey Wertz Cormac Ryan Marcus Hammond Dane Goodwin | G | Re Min 41:41 36:31 39:39 | 27-66 FG M-A 4-8 2-7 5-12 | 8-27 8 (1-5) 3P M-A 1-4 2-4 1-4 2-5 1-3 | 10-12 FT M-A 5-6 0-2 0-0 | 3 14 0R 0 1 | 1 28 bou DR 7 4 1 | 4 42 1005 107 7 4 2 | 18 PF 3 3 1 | 15 ID ID ID ID ID ID ID ID ID ID ID ID ID | 0 72 14 6 11 | AS 1 3 3 | 3 14 echn 2 0 1 | ST 2 1 2 | 5 Fou BIO BS 1 1 2 1 | cks BA 1 0 2 0 | +/- -2 7 -14 -3 | 3PT% FT% Dead Shooti 1 st FG% 3PT% FT% 2 nd FG% 3PT% FT% | 27-66 8-27 10-12 Ball Rebo 9-25 4-9 8-12 14-30 3-13 4-5 | 29.6' 83.3' ounds: 1 36.0' 44.4' 66.7' 46.7' 23.1' 80' |
| Tean Tota NO. 14 3 5 10 23 1 | n Is Dame - 73 Name Nate Laszewski Trey Wertz Cormac Ryan Marcus Hammond | G G | Re Min 41:41 36:31 39:39 19:55 41:34 | 27-66 FG M-A 4-8 2-7 5-12 2-6 6-11 | 8-27 8 (1-5) 3P M-A 1-4 2-4 1-4 2-5 | 10-12 FT M-A 5-6 0-2 0-0 1-1 6-7 | 3 14 0R 0 0 1 0 2 | 1 28 bou DR 7 4 1 0 10 | 4 42 100 12 | 18 F0 PF 3 3 1 1 2 | 15 FD 6 1 2 | 0 72 14 6 11 7 19 | AS 1 3 0 2 | 3 14 echn 2 0 1 2 3 | ST 2 1 2 0 | 5 Fou BS 1 1 2 1 | cks BA 1 0 2 0 | +/- -2 7 -14 | 3PT% FT% Dead Shooti 1 st FG% 3PT% FT% 2 nd FG% 3PT% FT% :0TFG% | 27-66 8-27 10-12 Ball Rebo 9-25 4-9 8-12 14-30 3-13 4-5 2-4 | 29.6' 83.3' bunds: 1 36.0' 44.4' 66.7' 46.7' 23.1' 80' 50.0' |
| NO. 14 3 5 10 23 1 25 | n Is Dame - 73 Nate Laszewski Trey Wertz Cormac Ryan Marcus Hammond Dane Goodwin JJ Starling Matt Zona | G G | Re 41:41 36:31 39:39 19:55 41:34 38:22 | 27-66 FG M-A 4-8 2-7 5-12 2-6 6-11 6-12 | 8-27 8 (1-5) 3P M-A 1-4 2-4 1-4 2-5 1-3 2-4 | 10-12 FT M-A 5-6 0-2 0-0 1-1 6-7 2-3 | 3 14 08 0 0 1 0 2 1 | 1 28 bou DR 7 4 1 0 10 2 | 4 42 100 12 3 | 18 Fo 9F 3 3 1 1 2 4 | 15 FD 6 1 2 1 5 3 | 0 72 14 6 11 7 19 16 | Te AS 1 3 3 0 2 3 | 3 14 echn 2 0 1 2 3 4 | ST 2 1 2 0 1 1 | 5 Fou BIO BS 1 1 2 1 1 2 1 0 | cks BA 1 0 2 0 1 0 | +/- -2 7 -14 -3 8 4 | 3PT% FT% Dead Shooti 1 st FG% 3PT% FT% 2 nd FG% 3PT% FT% | 27-66 8-27 10-12 Ball Rebo 9-25 4-9 8-12 14-30 3-13 4-5 | 29.6 83.3 ounds: 1 36.0 44.4 66.7 46.7 23.1 80 50.0 100.0 |
| Tean Tota NO. 14 3 5 10 23 1 | n Is Dame - 73 Name Nate Laszewski Trey Wertz Cormac Ryan Marcus Hammond Dane Goodwin JJ Starling Matt Zona Dom Campbell | G G | Re Min 41:41 36:31 39:39 19:55 41:34 38:22 03:11 | 27-66 FG M-A 4-8 2-7 5-12 2-6 6-11 6-12 0-0 | 8-27 8 (1-5) 3P M-A 1-4 2-4 1-4 2-5 1-3 2-4 0-0 | 10-12 FT M-A 5-6 0-2 0-0 1-1 6-7 2-3 0-0 | 3 14 0R 0 0 1 0 2 1 0 | 1 28 bou DR 7 4 1 0 10 2 0 | 4 42 100 12 3 0 | 18 Fo PF 3 3 1 1 2 4 1 | 15 FD 6 1 2 1 5 3 0 | 0 72 14 6 11 7 19 16 0 | AS 1 3 0 2 3 0 | 3 14 echn 2 0 1 2 3 4 1 | ST 2 1 2 0 1 1 0 | 5 Fou Blo BS 1 1 2 1 1 2 1 1 0 0 | cks BA 1 0 2 0 1 0 | +/- -2 7 -14 -3 8 | 3PT% FT% Dead Shooti 1 st FG% 3PT% 2 nd FG% 3PT% SPT% | 27-66 8-27 10-12 Ball Rebo 9-25 4-9 8-12 14-30 3-13 4-5 2-4 2-2 | 29.6' 83.3' ounds: 1 36.0' 44.4' 66.7' 46.7' 23.1' 80' 50.0' 100.0' 100.0' |
| Tean Tota NO. 14 3 5 10 23 1 25 13 | n S Dame - 73 Nate Laszewski Trey Wertz Cormac Ryan Marcus Hammond Dane Goodwin Ja Starfing Matt Zona Dom Campbell n | G G | Re Min 41:41 36:31 39:39 19:55 41:34 38:22 03:11 | 27-66 FG M-A 4-8 2-7 5-12 2-6 6-11 6-12 0-0 0-3 | 8-27 8 (1-5) 3P M-A 1-4 2-4 1-4 2-5 1-3 2-4 0-0 | 10-12 FT M-A 5-6 0-2 0-0 1-1 6-7 2-3 0-0 0-0 | 3 14 0 0 1 0 2 1 0 2 | 1 28 bou DR 7 4 1 0 10 2 0 1 | 4 42 100 12 3 0 3 | 18 Fo PF 3 3 1 1 2 4 1 | 15 FD 6 1 2 1 5 3 0 0 | 0 72 14 6 11 7 19 16 0 0 | AS 1 3 0 2 3 0 | 3 14 echn 2 0 1 2 3 4 1 0 | ST 2 1 2 0 1 1 0 | 5 Fou Blo BS 1 1 2 1 1 2 1 1 0 0 | cks BA 1 0 2 0 1 0 | +/- -2 7 -14 -3 8 4 | 3PT% FT% Dead Shooti 1 st FG% 3PT% FT% 2 nd FG% 3PT% FT% SPT% FT% | 27-66 8-27 10-12 Ball Rebo 9-25 4-9 8-12 14-30 3-13 4-5 2-4 2-2 2-2 | |

| | GI | ND | Points from | GT | ND | Do | dod k | | ind Cr | corina |
|------------------|--------------------------|---------------------------|---------------|----|----|----|-------|-----|--------|---------|
| Biggest lead | 7 (151 17:00) | 9 (2 nd 16:06) | | | | Fe | IUU L | уге | 100 30 | Joining |
| | 1 . 1 | - () | Turnovers | 17 | 18 | | 1st | 2nd | OT1 | TOT |
| Best Scoring Run | 8(2 nd 10:31) | 11(1 st 12:55) | Paint | 32 | 28 | | | | - | 70 |
| Lead Changes | 1 | 3 | Second Chance | 14 | 6 | GT | 29 | 36 | | 72 |
| Times Tied | 1 | 0 | Fast Breaks | 6 | 4 | NE | 30 | 35 | • | 73 |
| Time with Lead | 20:00 | 16:37 | Bench | 37 | 16 | NL | 30 | 35 | 8 | 73 |
| | | | • | | | | | | | |

18

GAME

Jan. 14, 2023 JMA Wireless Dome (Syracuse, NY)

| NC | ал | | | | | | | 23 JM | A Wirel -23 Me | iess E | Dome, | Syrad | | | | 0 | fficials | : Ron | Groover, Jeffre | | nce: 20 |
|---|--|---------------------------|--|--|--|---|--|---|--|--|--|--|---|---|---|--|---|--|--|--|---|
| lotre | Dame - 73 | | Re | cord: 9- | 9 (1-6) 3P | FT | - | bou | | Fo | | | | | | | | | | | |
| | Name | | Min | FG M-A | 3P M-A | H-A | | DR | | F0 PF | | ΤР | AS | то | ST | Blo | BA | +/- | 1 st FG% | ing By P 14-26 | sriod 53.8 |
| | Nate Laszewsk | d F | | 5-8 | M-A 3-5 | M-A | 2 | 8 | 10 | 4 | 2 | 14 | 3 | 0 | 0 | 1 | 0 | 1 | 1º FG% 3PT% | | 53.8 |
| | JJ Starling | G | | 3-10 | 0-3 | 0-0 | 0 | 0 | 0 | 4 | 1 | 6 | 2 | 0 | 0 | 0 | 1 | -7 | 5P1% | 3-4 | 50.0 |
| | Trey Wertz | G | | 4-9 | 4-8 | 0-0 | 1 | 6 | 7 | 1 | 0 | 12 | 4 | 1 | 0 | 0 | 1 | -6 | 2 nd FG% | 13-33 | 39.4 |
| | Cormac Ryan | G | | 1-6 | 1-5 | 0-0 | 0 | 2 | 2 | 4 | 1 | 3 | 3 | 0 | 1 | 2 | 2 | 3 | 2 ¹⁰ FG% 3PT% | | 39.4 |
| | Dane Goodwin | G | | 6-13 | 3-9 | 0-0 | 1 | 1 | 2 | 2 | 0 | 15 | 6 | 1 | 2 | 0 | 1 | -5 | SP1% | 1-1 | 31.6 |
| | | | 22:36 | 6-10 | 4-7 | 2-2 | 0 | 1 | 1 | 2 | 3 | 18 | 3 | 0 | 0 | 0 | 0 | -9 | GM EG% | 27-59 | 45.8 |
| | Marcus Hamm | | | 0.10 | | | | | | | | 5 | 0 | 1 | 0 | 0 | 1 | | GWIFG% | | |
| 10 | Marcus Hamm Ven-Allen Lubir | | 11.56 | 2.3 | 0.0 | 1.2 | | | | | | | | | | | | | 2010/ | | |
| 10 2 | Ven-Allen Lubir | | 11:56 | 2-3 | 0-0 | 1-2 | 1 | 2 | 3 | 2 | 3 | | 0 | | 0 | 0 | - | -2 | 3PT% FT% | 15-37 4-5 | |
| 10 2 Tearr Total | Ven-Allen Lubir n Is | | | 27-59 | 15-37 | | 1 3 8 | | 3 4 29 | 2 | | 5 0 73 | 21 | 2 | 3 | 3 | 6 1 1 s: :N | -5 | FT% | | 80.0 |
| 10 2 Tearr Total | Ven-Allen Lubir 1 | | | | 15-37 | | 3 | 1 21 | 4 | 19 | | 0 73 | 21 Te | 2 5 echn | 3 ical | 3 Foul | 6 | -5 DNE | FT% Dea | 4-5 | 80.0 ounds: (|
| 10 2 Team Total | Ven-Allen Lubir n Is | | | 27-59 cord: 12 | 15-37 | 7 4-5 | 3 8 Re | 1 21 | 4 29 unds | 19 Fc | 10 | 0 | 21 Te | 2 | 3 | 3 Foul | 6 s: :N | -5 | FT% Dea | 4-5 1 Ball Reb | |
| 10 2 Team Total Syracu | Ven-Allen Lubir 1 Is use - 78 | | Re | 27-59 cord: 12 FG | 15-37 2-6 (5-2) 3P | 7 4-5 FT | 3 8 Re | 1 21 ebou | 4 29 unds | 19 Fc | 10 | 0 73 | 21 Te | 2 5 echn | 3 ical | 3 Foul Blo | 6 Is::N | -5 DNE | FT% Dear Shoo | 4-5 d Ball Reb ting By P 14-31 | 80.0 ounds: 0 eriod 45.2 |
| 10 2 Team Total Syracu NO. 0 | Ven-Allen Lubir 1 Is use - 78 Name | F | Re Min 34:16 | 27-59 cord: 12 FG M-A | 15-37 2-6 (5-2) 3P M-A | 7 4-5 FT M-A | 3 8 Re OR | 1 21 ebou | 4 29 JINds TOT | 19 FC | 10 FD | 0 73 TP | 21 To | 2 5 echn | 3 ical ST | 3 Foul Blo BS | 6 Is::N ocks BA | -5 DNE +/- | FT% Dea Shoo 1 st FG% | 4-5 d Ball Reb ting By P 14-31 | 80.0 ounds: 0 eriod 45.2 38.5 |
| 10 2 Team Total Syracu NO. 0 13 | Ven-Allen Lubir n Is use - 78 Name Chris Bell | F | Re Min 34:16 10:52 | 27-59 cord: 12 FG M-A 6-9 | 15-37 2-6 (5-2) 3Р м-а 5-8 | 7 4-5 FT M-A 0-0 | 3 8 08 0 | 1 21 ebou 1 DR 3 3 | 4 29 unds тот 3 | 19 FC PF | 10 FD 0 | 0 73 TP 17 | 21 To AS 0 | 2 5 echn TO 0 | 3 ical ST 0 | 3 Foul Blo BS 0 | 6 Is::N DCks BA 0 | -5 DNE +/- 9 | FT% Dear Shoo 1 st FG% 3PT% | 4-5 d Ball Reb ting By P 14-31 5-13 | 80.0 ounds: 0 |
| 10 2 Team Total Syrace NO. 0 13 14 | Ven-Allen Lubir n Is use - 78 Name Chris Bell Benny Williams | F | Re Min 34:16 10:52 36:02 | 27-59 FG M-A 6-9 2-4 5-9 3-9 | 15-37 3P M-A 5-8 1-1 | 7 4-5 FT M-A 0-0 0-0 | 3 8 08 0 0 0 | 1 21 ebou 1 DR 3 3 | 4 29 Inds ToT 3 3 | 19 PF 1 0 | 10 FD 0 0 | 0 73 TP 17 5 13 14 | 21 To AS 0 1 | 2 5 echn TO 0 1 | 3 ical ST 0 0 | 3 Foul Blo BS 0 | 6 Is::No BA 0 0 | -5 DNE +/- 9 -6 | FT% Dear Shoo 1 st FG% 3PT% FT% | 4-5 d Ball Reb ting By P 14-31 5-13 3-3 14-23 | 80.0 ounds: 0 eriod 45.2 38.5 100 60.9 |
| 10 2 Tearr Total Syracu NO. 0 13 14 3 11 | Ven-Allen Lubir Is use - 78 Name Chris Bell Benny Williams Jesse Edwards Judah Mintz Joseph Girard | F F G G | Re Min 34:16 10:52 36:02 37:57 31:23 | 27-59 FG M-A 6-9 2-4 5-9 3-9 2-9 | 15-37 3P M-A 5-8 1-1 0-0 0-3 1-5 | FT M-A 0-0 0-0 3-4 8-10 2-2 | 3 8 08 0 0 0 0 4 0 0 | 1 21 bot 3 3 11 0 2 | 4 29 Inds ToT 3 3 15 0 2 | 19 PF 1 0 3 2 0 | 10 FD 0 5 9 1 | 0 73 TP 17 5 13 14 7 | 21 To AS 0 1 4 8 4 | 2 5 echn 0 1 2 1 2 | 3 ical ST 0 0 | 3 Foul BS 0 0 4 0 0 | 6 0 0 0 0 1 0 2 | -5 DNE +/- 9 -6 2 | FT% Dear Shoo 1 st FG% 3PT% FT% 2 nd FG% | 4-5 d Ball Reb ting By P 14-31 5-13 3-3 14-23 | 80.0 ounds: 0 45.2 38.5 100 60.9 50.0 |
| 10 2 Team Total Syracu NO. 0 13 14 3 11 1 1 | Ven-Allen Lubir h Is use - 78 Name Chris Bell Benny Williams Jesse Edwards Judah Mintz Joseph Girard I Malig Brown | F F G G | Re 34:16 10:52 36:02 37:57 31:23 29:08 | 27-59 FG M-A 6-9 2-4 5-9 3-9 2-9 7-8 | 15-37 3P M-A 5-8 1-1 0-0 0-3 1-5 0-0 | FT M-A 0-0 0-0 3-4 8-10 2-2 1-2 | 3 8 0R 0 0 0 4 0 0 3 | 1 21 b DR 3 3 11 0 2 3 | 4 29 Inds TOT 3 3 15 0 2 6 | 19 FC PF 1 0 3 2 0 2 | 10 FD 0 0 5 9 1 3 | 0 73 TP 17 5 13 14 7 15 | 21 To AS 0 1 4 8 | 2 5 echn 0 1 2 1 2 0 | 3 ical ST 0 0 0 0 0 1 | 3 Foul BS 0 0 4 0 2 | 6 ls::N BA 0 0 1 0 2 0 | -5 DNE +/- 9 -6 2 6 -1 11 | FT% Dear Shoo 1 st FG% 3PT% FT% 2 nd FG% 3PT% | 4-5 d Ball Reb 14-31 5-13 3-3 14-23 3-6 | 80.0 bunds: 0 45.2 38.5 100 60.9 50.0 73.3 |
| 10 2 Team Total Syracu NO. 0 13 14 3 11 1 5 | Ven-Allen Lubir n Is use - 78 Name Chris Bell Benry Williams Jesse Edwards Judah Mintz Joseph Girard Malig Brown Justin Taylor | F F G G III G | Re 34:16 10:52 36:02 37:57 31:23 29:08 12:17 | 27-59 FG M-A 6-9 2-4 5-9 3-9 2-9 7-8 2-5 | 15-37 3P M-A 5-8 1-1 0-0 0-3 1-5 0-0 1-2 | FT M-A 0-0 0-0 3-4 8-10 2-2 1-2 0-0 | 3 8 0R 0 0 0 4 0 0 3 0 | 1 21 B DR 3 3 11 0 2 3 2 | 4 29 Inds TOT 3 3 15 0 2 6 2 | 19 Fc PF 1 0 3 2 0 2 0 | 10 10 5 9 1 3 0 | 0 73 17 5 13 14 7 15 5 | 21 To AS 0 1 4 8 4 2 1 | 2 5 echn 0 1 2 1 2 0 0 | 3 ical 5T 0 0 0 0 0 0 0 1 0 | 3 Foul Blo BS 0 0 4 0 0 4 0 0 2 0 | 6 ls::N BA 0 0 1 0 2 0 0 | -5 DNE +/- 9 -6 2 6 -1 11 2 | FT% Dear Shoor 1 st FG% 3PT% FT% 2 nd FG% 3PT% FT% | 4-5 il Ball Reb 14-31 5-13 3-3 14-23 3-6 11-15 28-54 | 80.0 bunds: 0 45.2 38.5 100 60.9 50.0 73.3 51.9 42.1 |
| 10 2 Team Total Syrace NO. 0 13 14 3 11 1 5 10 | Ven-Allen Lubir h Is use - 78 Name Chris Bell Benny Williams Joseph Girard I Maliq Brown Justin Taylor Symir Torrence | F F G G III G | Re 34:16 10:52 36:02 37:57 31:23 29:08 12:17 04:07 | 27-59 cord: 12 FG M-A 6-9 2-4 5-9 3-9 2-9 7-8 2-5 0-0 | 15-37 3P M-A 5-8 1-1 0-0 0-3 1-5 0-0 1-2 0-0 | FT M-A 0-0 0-0 3-4 8-10 2-2 1-2 0-0 0-0 | 3 8 00 0 0 0 4 0 0 3 0 0 0 0 0 | 1 21 b DR 3 3 11 0 2 3 2 0 | 4 29 Inds ToT 3 15 0 2 6 2 0 | 19 Fc PF 1 0 3 2 0 2 0 1 | 10 FD 0 0 0 5 9 1 3 0 1 | 0 73 17 5 13 14 7 15 5 0 | 21 T AS 0 1 4 8 4 2 1 0 | 2 5 echn 0 1 2 1 2 0 0 0 0 0 0 | 3 ical ST 0 0 0 0 0 0 1 0 0 0 | 3 Foul Blo Bs 0 0 4 0 0 2 0 0 0 | 6 bcks BA 0 0 1 0 2 0 0 0 0 0 | -5 DNE +/- 9 -6 2 6 -1 11 2 -1 | FT% Dear Shoo 1 st FG% 3PT% FT% 2 nd FG% 3PT% FT% GM FG% | 4-5 il Ball Reb 14-31 5-13 3-3 14-23 3-6 11-15 28-54 | 80.0 ounds: 0 eriod 45.2 38.5 100 |
| 10 2 Team Total Syracu NO. 0 13 14 3 11 1 5 10 55 | Ven-Allen Lubir h Is Use - 78 Name Chris Bell Benny Williams Josep Girard I Malig Brown Justin Taylor Malig Rown Justin Taylor Malig Torrence Mounir Hima | F F G G III G | Re 34:16 10:52 36:02 37:57 31:23 29:08 12:17 | 27-59 FG M-A 6-9 2-4 5-9 3-9 2-9 7-8 2-5 | 15-37 3P M-A 5-8 1-1 0-0 0-3 1-5 0-0 1-2 | FT M-A 0-0 0-0 3-4 8-10 2-2 1-2 0-0 | 3 8 0 0 0 0 0 4 0 0 3 0 0 1 | 1 21 B DR 3 3 11 0 2 3 2 | 4 29 unds ToT 3 3 15 0 2 6 2 0 1 | 19 Fc PF 1 0 3 2 0 2 0 | 10 10 5 9 1 3 0 | 0 73 17 17 5 13 14 7 15 5 0 2 | 21 To AS 0 1 4 8 4 2 1 | 2 5 echn 0 1 2 1 2 0 0 0 0 0 0 0 0 | 3 ical 5T 0 0 0 0 0 0 0 1 0 | 3 Foul Blo BS 0 0 4 0 0 4 0 0 2 0 | 6 ls::N BA 0 0 1 0 2 0 0 | -5 DNE +/- 9 -6 2 6 -1 11 2 | FT% Dear Shoo 1 st FG% 3PT% FT% 2 nd FG% 3PT% FT% GM FG% 3PT% FT% | 4-5 d Ball Reb 14-31 5-13 3-3 14-23 3-6 11-15 28-54 8-19 | 80.0 ounds: 0 45.2 38.5 100 60.9 50.0 73.3 51.9 42.1 77.8 |
| 10 2 Team Total Syrace NO. 0 13 14 3 11 1 5 10 | Ven-Allen Lubir h Is Name Chris Bell Benny Williams Jesse Edwards Judah Mintz Joseph Girard Joseph Girard Maliq Brown Justin Taylor Symir Torrence Mounir Hima n | F F G G III G | Re 34:16 10:52 36:02 37:57 31:23 29:08 12:17 04:07 | 27-59 cord: 12 FG M-A 6-9 2-4 5-9 3-9 2-9 7-8 2-5 0-0 | 15-37 3P M-A 5-8 1-1 0-0 0-3 1-5 0-0 1-2 0-0 0-0 0-0 | FT M-A 0-0 0-0 3-4 8-10 2-2 1-2 0-0 0-0 0-0 0-0 | 3 8 0R 0 0 0 4 0 0 3 0 0 1 1 | 1 21 b DR 3 3 11 0 2 3 2 0 0 0 1 | 4 29 Inds ToT 3 15 0 2 6 2 0 | 19 Fc PF 1 0 2 0 2 0 1 1 | 10 FD 0 0 0 5 9 1 3 0 1 | 0 73 17 5 13 14 7 15 5 0 | 21 T AS 0 1 4 8 4 2 1 0 | 2 5 echn 0 1 2 1 2 0 0 0 0 0 0 | 3 ical ST 0 0 0 0 0 0 1 0 0 0 | 3 Foul Blo Bs 0 0 4 0 0 2 0 0 0 | 6 bcks BA 0 0 1 0 2 0 0 0 0 0 | -5 DNE +/- 9 -6 2 6 -1 11 2 -1 | FT% Dear Shoo 1 st FG% 3PT% FT% 2 nd FG% 3PT% FT% GM FG% 3PT% FT% | 4-5 d Ball Reb 14-31 5-13 3-3 14-23 3-6 11-15 28-54 8-19 14-18 | 80.0 ounds: 0 45.2 38.5 100 60.9 50.0 73.3 51.9 42.1 77.8 |

| | ND | SYR | | | | | | | |
|------------------|----------------------------|--------------------------|---------------|----|-----|--------|------|---------|---------|
| | | - | Points from | ND | SYR | Period | by P | eriod S | scoring |
| Biggest lead | 12 (2 nd 12:54) | 5 (2 nd 0:20) | Turnovers | 5 | 7 | | 1st | 2nd | TOT |
| Best Scoring Run | 6(1st 12:56) | 7(2nd 7:36) | Paint | 20 | 36 | | | | |
| Lead Changes | 11 | | Second Chance | 8 | 16 | ND | 40 | 33 | 73 |
| Times Tied | 8 | | Fast Breaks | 5 | 4 | SYB | 36 | 42 | 78 |
| Time with Lead | 26:19 | 07:13 | Bench | 23 | 22 | STR | 30 | 42 | /8 |
| | | | | | | | | | |

NOTRE DAME, 73

SYRACUSE, 78

| 10 | | F | LOR | IDA | ST, | 84 | 1 | | | | | | | | | | | | | | | ME | | | | |
|-----------------------------------|----------------------------|----------------------|------------|--------------|--------------|----------------|--------|--------|----------|-------|-------|------|------|-----|------|--------|----------|-----|----------------|-------------------|--|-------|------------|-----------------------------|------------------------|---|
| 1 | | N | OTR | ΕD | AMI | Ξ, 7 | 71 | | | | | | | | | | | | | | | GAME | | | | |
| an. 17, 2023 urcell Pavilion | (South B | end, I | N) | | | | | | | | | | | | | | | | | | | Pu | | 21, 2023 Il Pavilion | (South | B |
| NCAA | | | | | | Flor Purcel | ida S | St. at | t Not | | ame | | Dame | | 0.00 | ciale- | Bart Srr | -ah | Bill Covingtor | Game Du Attend | me: 7:00 PM iration: 2:02 lance: 6,216 | 2 | NC | аа | | |
| Florida St 84 | | Re | cord: 6 | -13 (4-4 | 4) | | | | | | | | | | 0 | | Duri Un | | Dir Oovingioi | | 9 110113309 | | Bosto | n College - 84 | | |
| | | | FG | 3P | FT | Re | ebou | nds | Fou | IIS T | | IS 1 | то | ST | Blo | ocks | | ΙT | Shootin | ng By Pe | eriod | 1 1 | | | | _ |
| NO. Name | | Min | M-A | M-A | M-A | OR | DR | тот | PF | FD | P 4 | 15 | 10 | 51 | BS | BA | +/- | 1 | st FG% | 14-31 | 45.2% | | NO. | Name | | |
| 3 Cameron Cor | | | 4-6 | 0-0 | 2-2 | 2 | 2 | 4 | | 1 1 | | | 1 | 0 | 1 | 0 | 14 | | 3PT% | 4-12 | 33.3% | | | Prince Aligbe | | |
| 1 Jalen Warley | G | | 4-6 | 1-2 | 8-10 | 1 | 3 | 4 | | 6 1 | | | 1 | 0 | 0 | 0 | 9 | | FT% | 7-8 | 87.5% | | | Quinten Post | | 1 |
| 4 Caleb Mills | G | | 3-6 | 0-1 | 5-5 | 1 | 4 | 5 | | 4 1 | | | 3 | 0 | 1 | 0 | 23 | 2 | nd FG% | 13-22 | 59.1% | | | Jaeden Zacke | | C |
| 22 Darin Green J | | | 6-13 | 4-8 | 4-4 | 0 | 2 | 2 | | 2 2 | | | 2 | 0 | 0 | 0 | 4 | | 3PT% | 3-6 | 50.0% | | | DeMarr Langf | | 0 |
| 35 Matthew Clev | | | 5-10 | 1-3 | 3-6 | 0 | 16 | 16 | | 3 1 | | | 2 | 0 | 3 | 0 | 9 | | FT% | 16-21 | 76.2% | | | Makai Ashton | | C |
| 5 De'Ante Gree | n | 05:14 | 0-0 | 0-0 | 1-2 | 0 | 0 | 0 | | 1 1 | | | 1 | 0 | 0 | 0 | 2 | C | GM FG% | 27-53 | 50.9% | | | T.J. Bickersta | | |
| 11 Baba Miller 0 Chandler Jacl | | 18:14 08:51 | 2-4 2-4 | 0-1 | 0-0 | 1 | 5 0 | 6 0 | | 1 4 | | | 1 | 0 | 0 | 0 | 2 | | 3PT% | 7-18 | 38.9% | | | Devin McGloo Mason Madse | | |
| 0 Chandler Jack 12 Tom House | kson | 02:32 | 0-2 | 0-2 | 0-0 | 0 | 0 | 0 | | 0 0 | | | 0 | 0 | 0 | 0 | -4 | L | FT% | 23-29 | 79.3% | | 45 Tean | | ari - | _ |
| 24 Naheem McL | and | 02:32 | 1-2 | 0-2 | 0-0 | 1 | 1 | 2 | | 0 2 | | | 0 | 0 | 1 | 0 | -4 | | Dead | Ball Rebo | ounds:4,0 | | | | | _ |
| Team | eou | 05.57 | 1-2 | 0.0 | 0.0 | 1 | 2 | 3 | U | 0 2 | | 0 | 1 | 0 | | 0 | -0 | | | | | | Tota | IS | | _ |
| Totals | | | 27-53 | 7-18 | 23-29 | | 35 | 42 | 13 | | | 14 | 12 | 0 | 6 | 0 | 13 | | | | | | | | | |
| Totala | | | 27-55 | 7-10 | 20-20 | , | 00 | 42 | 10 | 10 0 | | | | | | | ONE | | | | | N N | lotre | Dame - 72 | | _ |
| Notre Dame - 71 | | | cord: 9 | 10 /1 - | | | | | | | | rec | | Cai | rou | 151 | ONE | | | | | | | Name | | |
| Notre Dame - 71 | | ne | FG | 3P | FT | Po | bou | ade | Fou | le | | | | | Blo | ocks | | LΠ | Shooti | ng By Pe | ariod | | | Name Nate Laszews | dei . | - |
| NO. Name | | Min | M·A | M-A | M-A | | DR | | PF I | | A | ST | ю | ST | BS | BA | +/- | | st FG% | 11-31 | 35.5% | | | JJ Starling | anu - | c |
| 14 Nate Laszews | ski F | 26:32 | 2-5 | 1-3 | 2-2 | 0 | 3 | 3 | 4 | 4 7 | | 1 | 0 | 0 | 0 | 1 | -13 | Ľ | 3PT% | 3-12 | 25.0% | | | Cormac Ryan | | G |
| 1 JJ Starling | G | 30:20 | 5-12 | 1-3 | 1-2 | 0 | 1 | 1 | 2 | 1 13 | 2 (| 0 | 2 | 0 | 0 | 1 | -4 | | FT% | 4-6 | 66.7% | | | Marcus Hamr | | C |
| 3 Trey Wertz | G | 28:44 | 5-14 | 1-7 | 4-4 | 1 | 2 | 3 | 3 | 3 1 | 5 5 | 5 | 0 | 2 | 0 | 1 | -14 | 2 | nd FG% | 15-36 | 41.7% | | 23 | Dane Goodwi | n | 0 |
| 5 Cormac Ryar | n G | 30:49 | 2-7 | 0-4 | 2-4 | 2 | 4 | 6 | 3 | 3 6 | 1 | 2 | 1 | 2 | 0 | 0 | -3 | ١ſ | 3PT% | 6-20 | 30.0% | | 3 | Trey Wertz | | |
| 23 Dane Goodwi | n G | | | 1-3 | 0-0 | 4 | 4 | 8 | | 1 1 | | | 0 | 2 | 0 | 0 | -10 | | FT% | 6-8 | 75% | | | Ven-Allen Lub | in | |
| 10 Marcus Hami | mond | 29:51 | 7-17 | 5-12 | 0-0 | 0 | 2 | 2 | | 0 19 | э. | 1 | 0 | 1 | 0 | 2 | -18 | c | GM FG% | 26-67 | 38.8% | | 25 | Matt Zona | | |
| 2 Ven-Allen Lub | in | 13:03 | 0-1 | 0-0 | 1-2 | 1 | 2 | 3 | | 1 1 | (| | 1 | 0 | 0 | 1 | -5 | | 3PT% | 9-32 | 28.1% | | Tean | n | | |
| 25 Matt Zona | | 02:25 | 0-0 | 0-0 | 0-0 | 0 | 1 | 1 | 0 | 0 0 | | | 0 | 0 | 0 | 0 | 2 | | FT% | 10-14 | 71.4% | | Tota | ls | | |
| Team | | | | | | 0 | 2 | 2 | | C | | 1 | 0 | | | | | | Dead | Ball Rebo | ounds: 2, 0 | | - | | | _ |
| Totals | | | 26-67 | 9-32 | 10-14 | 8 | 21 | 29 | 18 | 13 7 | 1 1 | 0 | 4 | 7 | 0 | 6 | -13 | | | | | | | | BC | - |
| | | | | | | | | | | | | Tec | hni | cal | Fou | ls::N | ONE | | | | | - L 5 | Rigg | est lead | 14 (2 nd 14 | |
| | FSU | N | D | n : . | | | FOI | | | _ | | | | | | _ | | | | | | | | | | _ |
| Biggest lead | 24 (1 st 11:05) | 0 (1 st 2 | 00.00 | | ts from | | FSI | | ID | Perie | | | | | | | | | | | | | | Scoring Run | 15(2 nd 14 | |
| Best Scoring Run | 13(1 st 16:17) | | / | Turn | overs | | 10 | | 14 30 | | - | 1st | 2n | nd | то | Т | | | | | | | | Changes | | 1 |
| Lead Changes | 13(1**16:17) | . (| o:∠3) | | t Ind Cha | | | | 9 | FSL | J 1 | 39 | 4 | 5 | 84 | 1 | | | | | | | | s Tied | 07.50 | |
| Lead Changes Times Tied | | | | | Breaks | | 8 | | 9 7 | L | _ | | - | _ | | | | | | | | | Iime | with Lead | 27:56 | _ |
| | - | | 00 | | | • | 12 | | 20 | ND | | 29 | 4 | 2 | 71 | | | | | | | | | | | |
| Time with Lead | 39:36 | 00: | UU | Benc | n | | 12 | 2 | 20 | L | | | | | | | | | | | | | | | | |

BOSTON COLLEGE, 84 NOTRE DAME, 72

Bend, IN)

| | | | | | | | | | | etball | | | | | | | | | | | | me: 2:04 PM tration: 1:52 |
|---|---|---|------------------------------|---|--|--|---|--|--|---|--|--|---|---|---|---|--|---|--|---|--|---|
| | | | | | | | Bos | | | | | | | | | | | | | | | ance: 6.068 |
| N | - 212 | | | | | 01 | 1/21/23 Pu | | | n at th 3 Mer | | | | Notre | Dame | • | | | | | | |
| | | | | | | | | | 2022-1 | .5 INCI | 5 04 | SKOL | Again . | | | | | Officia | le- law | ie Luckie, A.J. E | arsi lam | al Spaarman |
| Bost | on College - 84 | | | Re | cord: 9 | -11 (3-6) | | | | | | | | | | | | onnen | | ine Louinie, red. L | reate, dens | oropourman |
| | - | | | | FG | 3P | FT | Re | bou | nds | Fo | uls | тр | | - | | Blo | cks | | Shooti | ng By Pe | eriod |
| NO | . Name | | | Min | M-A | M-A | M-A | OR | DR | тот | PF | FD | IP | AS | то | ST | BS | BA | +/- | 1 st FG% | 14-30 | 46.7% |
| 10 | Prince Aligbe | | F | 22:38 | 1-3 | 1-1 | 2-4 | 0 | 2 | 2 | 1 | 2 | 5 | 2 | 0 | 1 | 0 | 0 | 17 | 3PT% | 7-11 | 63.6% |
| 12 | Quinten Post | | F | 30:23 | 10-14 | 4-5 | 5-5 | 4 | 10 | 14 | 3 | 5 | 29 | 0 | 4 | 0 | 2 | 0 | 19 | FT% | 1-2 | 50% |
| 3 | Jaeden Zacke | ry | G | 30:52 | 1-3 | 0-1 | 2-2 | 0 | 4 | 4 | 5 | 1 | 4 | з | 2 | 1 | 0 | 1 | 7 | 2 nd FG% | 15-21 | 71.4% |
| 5 | DeMarr Langf | ord Jr. | G | 33:51 | 4-6 | 0-0 | 2-2 | 0 | 1 | 1 | 3 | 1 | 10 | 4 | 1 | 3 | 0 | 0 | 26 | 3PT% | 4-8 | 50.0% |
| 11 | Makai Ashton | -Langford | G | 35:11 | 6-14 | 4-8 | 4-4 | 0 | 2 | 2 | 1 | 5 | 20 | 7 | 1 | 1 | 1 | 0 | 18 | FT% | 14-15 | 93.3% |
| 1 | T.J. Bickersta | ff | | 17:22 | 3-3 | 0-0 | 0-0 | 0 | 3 | 3 | 2 | 0 | 6 | 1 | 3 | 1 | 0 | 0 | -5 | GM FG% | 29-51 | 56.9% |
| 21 | Devin McGloo | kton | | 09:37 | 1-2 | 0-0 | 0-0 | 0 | 1 | 1 | 1 | 0 | 2 | 1 | 0 | 0 | 0 | 0 | -7 | 3PT% | 11-19 | 57.9% |
| 45 | Mason Madse | en | | 20:06 | 3-6 | 2-4 | 0-0 | 0 | 2 | 2 | 4 | 0 | 8 | 2 | 1 | 1 | 0 | 0 | -15 | FT% | 15-17 | 88.2% |
| Tea | m | | | | | | | 0 | 1 | 1 | | | 0 | | 0 | | | | | Dead | Ball Rebo | ounds: 2, 0 |
| Tota | als | | | | 29-51 | 11-19 | 15-17 | 4 | 26 | 30 | 20 | 14 | 84 | 20 | 12 | 8 | 3 | 1 | 12 | | | |
| - | | | | | | | | | | | | | | Te | chn | ical | Fou | s: N | ONE | | | |
| | | | | | | | | | | | | | | | | | | | | | | |
| Notre | e Dame - 72 | | | Re | cord: 9 | -11 (1-8) | | | | | | | | | | | | | | | | |
| Notre | e Dame - 72 | | | Re | cord: 9 FG | -11 (1-8) 3P | FT | Re | bou | nds | Fo | uls | | | | | Blo | cks | | Shooti | ng By Pe | eriod |
| | Dame - 72 | | | Re | | | FT M-A | | bou DR | | Fo PF | | TP | AS | то | ST | Blo BS | CKS BA | +/- | Shooti 1 st FG% | ng By Pe 14-30 | eriod 46.7% |
| | . Name | ski | F | Min 38:47 | FG M-A 8-11 | 3P M-A 7-9 | M-A 6-6 | OR 0 | | тот 7 | PF 3 | FD 6 | 29 | 3 | 2 | 0 | | ва 1 | -8 | 1 st FG% 3PT% | 14-30 6-13 | 46.7% 46.2% |
| NO 14 1 | . Name Nate Laszews JJ Starling | | G | Min 38:47 25:39 | FG M-A 8-11 1-5 | 3P M-A 7-9 0-3 | M-A 6-6 1-2 | 0R 0 | DR 7 1 | тот 7 1 | PF 3 3 | FD 6 1 | 29 3 | 3 | 2 | 0 | BS 1 0 | ва 1 0 | -8 -19 | 1 st FG% | 14-30 | 46.7% |
| NO 14 | . Name Nate Laszews | 1 | G | Min 38:47 | FG M-A 8-11 | 3P M-A 7-9 | M-A 6-6 | OR 0 | DR 7 | тот 7 | PF 3 | FD 6 | 29 | 3 | 2 | 0 | BS 1 | ва 1 | -8 | 1 st FG% 3PT% | 14-30 6-13 | 46.7% 46.2% |
| NO 14 1 | Name Nate Laszews JJ Starling Cormac Ryan Marcus Hamr | nond | GGG | Min 38:47 25:39 29:04 31:48 | FG M-A 8-11 1-5 4-10 2-6 | 3P M-A 7-9 0-3 | M-A 6-6 1-2 2-4 2-4 | 0R 0 1 | DR 7 1 2 2 | тот 7 1 3 3 | PF 3 3 1 3 | FD 6 1 2 2 | 29 3 13 7 | 3 0 4 1 | 2 0 3 1 | 0 | BS 1 0 | BA 1 0 0 | -8 -19 -9 -8 | 1 st FG% 3PT% FT% | 14-30 6-13 1-2 | 46.7% 46.2% 50% |
| NO 14 1 5 | . Name Nate Laszews JJ Starling Cormac Ryan Marcus Hamr | nond | GGG | Min 38:47 25:39 29:04 | FG M-A 8-11 1-5 4-10 | 3P M-A 7-9 0-3 3-7 | M-A 6-6 1-2 2-4 | 0R 0 1 | DR 7 1 2 | тот 7 1 3 | PF 3 3 1 3 2 | FD 6 1 2 | 29 3 13 | 3 0 4 1 2 | 2 0 3 | 0 2 3 | BS 1 0 0 | BA 1 0 0 | -8 -19 -9 | 1 st FG% 3PT% FT% 2 nd FG% | 14-30 6-13 1-2 9-23 | 46.7% 46.2% 50% 39.1% |
| NO 14 1 5 10 | Name Nate Laszews JJ Starling Cormac Ryan Marcus Hamr | nond | G G G | Min 38:47 25:39 29:04 31:48 | FG M-A 8-11 1-5 4-10 2-6 | 3P M-A 7-9 0-3 3-7 1-4 | M-A 6-6 1-2 2-4 2-4 | 0R 0 1 | DR 7 1 2 2 | тот 7 1 3 3 | PF 3 3 1 3 | FD 6 1 2 2 | 29 3 13 7 | 3 0 4 1 | 2 0 3 1 | 0 2 3 1 | BS 1 0 0 | BA 1 0 0 | -8 -19 -9 -8 | 1 st FG% 3PT% FT% 2 nd FG% 3PT% | 14-30 6-13 1-2 9-23 6-18 | 46.7% 46.2% 50% 39.1% 33.3% |
| NO 14 1 5 10 23 3 2 | Name Nate Laszews JJ Starling Cormac Ryan Marcus Hamr Dane Goodwi Trey Wertz Ven-Allen Lub | nond | G G G G | Min 38:47 25:39 29:04 31:48 36:57 21:18 15:19 | FG M-A 8-11 1-5 4-10 2-6 5-13 0-3 3-5 | 3P M-A 7-9 0-3 3-7 1-4 1-6 0-2 0-0 | M-A 6-6 1-2 2-4 2-4 2-4 0-0 1-2 | 0R 0 1 1 1 0 4 | DR 7 1 2 2 4 | TOT 7 1 3 3 5 1 4 | PF 3 3 1 3 2 2 0 | FD 6 1 2 5 1 3 | 29 3 13 7 13 0 7 | 3 0 4 1 2 3 0 | 2 0 3 1 2 3 1 | 0 2 3 1 4 0 0 | BS 1 0 0 0 0 0 0 | BA 1 0 0 1 0 0 1 0 | -8 -19 -9 -8 -5 -12 2 | 1 st FG% 3PT% FT% 2 nd FG% 3PT% FT% | 14-30 6-13 1-2 9-23 6-18 13-20 | 46.7% 46.2% 50% 39.1% 33.3% 65% |
| NO 14 1 5 10 23 3 2 | . Name Nate Laszews JJ Starling Cormac Ryan Marcus Hamr Dane Goodwii Trey Wertz | nond | G G G G | Min 38:47 25:39 29:04 31:48 36:57 21:18 | FG M-A 8-11 1-5 4-10 2-6 5-13 0-3 | 3P M-A 7-9 0-3 3-7 1-4 1-6 0-2 | M-A 6-6 1-2 2-4 2-4 2-4 2-4 0-0 | 0R 0 1 1 1 0 | DR 7 1 2 2 4 1 | TOT 7 1 3 3 5 1 | PF 3 3 1 3 2 2 | FD 6 1 2 2 5 1 | 29 3 13 7 13 0 | 3 0 4 1 2 3 | 2 0 3 1 2 3 | 0 2 3 1 4 0 | BS 1 0 0 0 0 0 | BA 1 0 0 1 0 0 | -8 -19 -9 -8 -5 -12 | 1 st FG% 3PT% FT% 2 nd FG% 3PT% FT% GM FG% | 14-30 6-13 1-2 9-23 6-18 13-20 23-53 | 46.7% 46.2% 50% 39.1% 33.3% 65% 43.4% |
| NO 14 1 5 10 23 3 2 | . Name Nate Laszews JJ Starling Cormac Ryam Marcus Hamr Dane Goodwin Trey Wertz Ven-Allen Lub Matt Zona | nond | G G G G | Min 38:47 25:39 29:04 31:48 36:57 21:18 15:19 | FG M-A 8-11 1-5 4-10 2-6 5-13 0-3 3-5 | 3P M-A 7-9 0-3 3-7 1-4 1-6 0-2 0-0 | M-A 6-6 1-2 2-4 2-4 2-4 0-0 1-2 | 0R 0 1 1 1 0 4 | DR 7 1 2 2 4 1 0 | TOT 7 1 3 3 5 1 4 | PF 3 3 1 3 2 2 0 | FD 6 1 2 5 1 3 | 29 3 13 7 13 0 7 | 3 0 4 1 2 3 0 | 2 0 3 1 2 3 1 | 0 2 3 1 4 0 0 | BS 1 0 0 0 0 0 0 | BA 1 0 0 1 0 0 1 0 | -8 -19 -9 -8 -5 -12 2 | 1 st FG% 3PT% FT% 2 nd FG% 3PT% FT% GM FG% 3PT% FT% | 14-30 6-13 1-2 9-23 6-18 13-20 23-53 12-31 14-22 | 46.7% 46.2% 50% 39.1% 33.3% 65% 43.4% 38.7% |
| NO. 14 1 5 10 23 3 2 25 | Name Nate Laszews JJ Starling Cormac Ryan Marcus Hamr Dane Goodwit Trey Wertz Ven-Allen Lub Matt Zona m | nond | G G G G | Min 38:47 25:39 29:04 31:48 36:57 21:18 15:19 | FG M-A 8-11 1-5 4-10 2-6 5-13 0-3 3-5 | 3P M-A 7-9 0-3 3-7 1-4 1-6 0-2 0-0 | M-A 6-6 1-2 2-4 2-4 2-4 0-0 1-2 | OR 0 1 1 1 0 4 0 | DR 7 1 2 2 4 1 0 1 | TOT 7 1 3 3 5 1 4 1 | PF 3 3 1 3 2 2 0 | FD 6 1 2 2 5 1 3 0 | 29 3 13 7 13 0 7 0 7 0 | 3 0 4 1 2 3 0 | 2 0 3 1 2 3 1 0 | 0 2 3 1 4 0 0 | BS 1 0 0 0 0 0 0 | BA 1 0 0 1 0 0 1 0 | -8 -19 -9 -8 -5 -12 2 | 1 st FG% 3PT% FT% 2 nd FG% 3PT% FT% GM FG% 3PT% FT% | 14-30 6-13 1-2 9-23 6-18 13-20 23-53 12-31 14-22 | 46.7% 46.2% 50% 39.1% 33.3% 65% 43.4% 38.7% 63.6% |
| NO 14 1 5 10 23 3 2 25 Tea | Name Nate Laszews JJ Starling Cormac Ryan Marcus Hamr Dane Goodwit Trey Wertz Ven-Allen Lub Matt Zona m | nond | G G G G | Min 38:47 25:39 29:04 31:48 36:57 21:18 15:19 | FG M-A 8-11 1-5 4-10 2-6 5-13 0-3 3-5 0-0 | 3P M-A 7-9 0-3 3-7 1-4 1-6 0-2 0-0 0-0 0-0 | M-A 6-6 1-2 2-4 2-4 2-4 2-4 0-0 1-2 0-0 | OR 0 1 1 1 0 4 0 0 | DR 7 1 2 2 4 1 0 1 0 | TOT 7 1 3 3 5 1 4 1 0 | PF 3 3 1 3 2 2 0 0 | FD 6 1 2 2 5 1 3 0 | 29 3 13 7 13 0 7 0 7 0 | 3 0 4 1 2 3 0 0 13 | 2 0 3 1 2 3 1 0 0 12 | 0 2 3 1 4 0 0 0 | BS 1 0 0 0 0 0 0 0 | BA 1 0 0 1 0 1 0 1 0 3 | -8 -19 -9 -8 -5 -12 2 -1 | 1 st FG% 3PT% FT% 2 nd FG% 3PT% FT% GM FG% 3PT% FT% | 14-30 6-13 1-2 9-23 6-18 13-20 23-53 12-31 14-22 | 46.7% 46.2% 50% 39.1% 33.3% 65% 43.4% 38.7% 63.6% |
| NO 14 1 5 10 23 3 2 25 Tea | Name Nate Laszews JJ Starling Cormac Ryan Marcus Hamr Dane Goodwit Trey Wertz Ven-Allen Lub Matt Zona m | nond | G G G G | Min 38:47 25:39 29:04 31:48 36:57 21:18 15:19 | FG M-A 8-11 1-5 4-10 2-6 5-13 0-3 3-5 0-0 23-53 | 3P M-A 7-9 0-3 3-7 1-4 1-6 0-2 0-0 0-0 0-0 12-31 | M-A 6-6 1-2 2-4 2-4 2-4 2-4 0-0 1-2 0-0 14-22 | OR 0 1 1 1 0 4 0 0 | DR 7 1 2 2 4 1 0 1 0 1 8 | TOT 7 1 3 5 1 4 1 0 25 | PF 3 3 1 3 2 2 0 0 0 | FD 6 1 2 2 5 1 3 0 20 | 29 3 13 7 13 0 7 0 0 7 0 0 72 | 3 0 4 1 2 3 0 0 0 13 | 2 0 3 1 2 3 1 2 3 1 0 0 12 chn | 0 2 3 1 4 0 0 0 0 | BS 1 0 0 0 0 0 0 0 0 0 0 1 Fou | BA 1 0 1 0 1 0 1 0 3 Is::N | -8 -19 -9 -8 -5 -12 2 -1 -12 | 1 st FG% 3PT% FT% 2 nd FG% 3PT% FT% GM FG% 3PT% FT% | 14-30 6-13 1-2 9-23 6-18 13-20 23-53 12-31 14-22 | 46.7% 46.2% 50% 39.1% 33.3% 65% 43.4% 38.7% 63.6% |
| NO. 14 1 5 10 23 3 2 25 Tea Tota | Name Nate Laszews JJ Starling Cormac Ryan Marcus Hamr Dane Goodwit Trey Wertz Ven-Allen Lub Matt Zona m | nond n in BC | G G G G | Min 38:47 25:39 29:04 31:48 36:57 21:18 15:19 01:08 NI | FG M-A 8-11 1-5 4-10 2-6 5-13 0-3 3-5 0-0 23-53 23-53 | 3P M-A 7-9 0-3 3-7 1-4 1-6 0-2 0-0 0-0 0-0 12-31 Points | M-A 6-6 1-2 2-4 2-4 2-4 2-4 0-0 1-2 0-0 1-2 0-0 14-22 | OR 0 1 1 1 0 4 0 0 | DR 7 1 2 4 1 0 1 0 1 8 0 8 C | TOT 7 1 3 5 1 4 1 0 25 | PF 3 3 1 3 2 2 0 0 0 1 4 | FD 6 1 2 2 5 1 3 0 20 | 29 3 13 7 13 0 7 0 0 7 0 0 72 | 3 0 4 1 2 3 0 0 13 Te | 2 0 3 1 2 3 1 2 3 1 0 0 12 0 12 echn | 0 2 3 1 4 0 0 0 0 10 ical | BS 1 0 0 0 0 0 0 0 0 1 Fou | BA 1 0 0 1 0 1 0 1 0 1 0 1 0 1 0 1 0 1 0 1 0 0 1 0 0 1 0 0 1 0 0 1 0 0 1 0 0 0 1 0 0 0 1 0 0 0 1 0 0 0 1 0 0 0 0 1 0 0 0 0 1 0 0 0 0 0 0 1 0 0 0 0 0 0 0 0 0 0 0 0 0 | -8 -19 -9 -8 -5 -12 2 -1 -12 | 1 st FG% 3PT% FT% 2 nd FG% 3PT% FT% GM FG% 3PT% FT% | 14-30 6-13 1-2 9-23 6-18 13-20 23-53 12-31 14-22 | 46.7% 46.2% 50% 39.1% 33.3% 65% 43.4% 38.7% 63.6% |
| NO 14 1 5 10 23 3 2 25 Tea Tota | Name Nate Laszews JJ Starling Cormac Ryan Marcus Hamr Dane Goodwin Trey Wertz Ven-Allen Lub Matt Zona m als | nond n in BC 14 (2 nd 14:5 | G G G G 55) | Min 38:47 25:39 29:04 31:48 36:57 21:18 15:19 01:08 NI 9 (1 st) | FG M-A 8-11 1-5 4-10 2-6 5-13 0-3 3-5 0-0 23-53 23-53 0-0 | 3P M-A 7-9 0-3 3-7 1-4 1-6 0-2 0-0 0-0 12-31 12-31 Points Turnov | M-A 6-6 1-2 2-4 2-4 2-4 2-4 0-0 1-2 0-0 1-2 0-0 14-22 | OR 0 1 1 1 0 4 0 0 | DR 7 1 2 2 4 1 0 1 0 1 8 | TOT 7 1 3 3 5 1 4 1 0 25 NI | PF 3 3 1 3 2 2 0 0 0 14 | FD 6 1 2 2 5 1 3 0 20 Per | 29 3 13 7 13 0 7 0 0 72 72 | 3 0 4 1 2 3 0 0 0 13 Te by P | 2 0 3 1 2 3 1 0 0 12 2 nchn 2nc | 0 2 3 1 4 0 0 0 10 ical | BS 1 0 0 0 0 0 0 0 0 0 0 0 0 0 | BA 1 0 0 1 0 1 0 1 0 1 0 1 0 1 0 1 0 1 0 1 0 0 1 0 0 1 0 0 1 0 0 1 0 0 1 0 0 0 1 0 0 0 1 0 0 0 1 0 0 0 1 0 0 0 0 1 0 0 0 0 1 0 0 0 0 0 0 1 0 0 0 0 0 0 0 0 0 0 0 0 0 | -8 -19 -9 -8 -5 -12 2 -1 -12 | 1 st FG% 3PT% FT% 2 nd FG% 3PT% FT% GM FG% 3PT% FT% | 14-30 6-13 1-2 9-23 6-18 13-20 23-53 12-31 14-22 | 46.7% 46.2% 50% 39.1% 33.3% 65% 43.4% 38.7% 63.6% |
| NO 14 1 5 10 23 2 25 Tea Tota Bigg | Name Nate Laszews JJ Starling Cormac Ryan Marcus Hamr Dane Goodwi Trey Wertz Ven-Alien Lub Matt Zona m als gest lead | nond n in BC | G G G G 55) | Min 38:47 25:39 29:04 31:48 36:57 21:18 15:19 01:08 NI | FG M-A 8-11 1-5 4-10 2-6 5-13 0-3 3-5 0-0 23-53 23-53 0-0 | 3P M-A 7-9 0-3 3-7 1-4 1-6 0-2 0-0 0-0 12-31 12-31 Points Turnov Paint | M-A 6-6 1-2 2-4 2-4 2-4 2-4 0-0 1-2 0-0 1-2 0-0 14-22 | 0R 0 1 1 1 1 0 4 0 0 7 | DR 7 1 2 2 4 1 0 1 0 1 8 0 18 8 C 11 | TOT 7 1 3 5 1 4 1 0 25 | PF 3 3 1 3 2 2 0 0 0 14 2 2 3 3 2 2 0 0 0 1 4 2 2 0 0 0 0 1 4 4 4 4 4 4 4 4 4 4 4 4 4 | FD 6 1 2 2 5 1 3 0 20 | 29 3 13 7 13 0 7 0 0 72 72 | 3 0 4 1 2 3 0 0 13 Te | 2 0 3 1 2 3 1 2 3 1 0 0 12 0 12 echn | 0 2 3 1 4 0 0 0 10 ical | BS 1 0 0 0 0 0 0 0 0 1 Fou | BA 1 0 0 1 0 1 0 1 0 1 0 1 0 1 0 1 0 1 0 1 0 0 1 0 0 1 0 0 1 0 0 1 0 0 1 0 0 0 1 0 0 0 1 0 0 0 1 0 0 0 1 0 0 0 0 1 0 0 0 0 1 0 0 0 0 0 1 0 0 0 0 0 0 0 0 0 0 0 0 0 | -8 -19 -9 -8 -5 -12 2 -1 -12 | 1 st FG% 3PT% FT% 2 nd FG% 3PT% FT% GM FG% 3PT% FT% | 14-30 6-13 1-2 9-23 6-18 13-20 23-53 12-31 14-22 | 46.7% 46.2% 50% 39.1% 33.3% 65% 43.4% 38.7% 63.6% |
| NO. 14 1 5 10 23 2 25 Tea Tota Bigg Bes Lea | Name Nate Laszews JJ Starling Cormac Ryan Marcus Hamr Dane Goodwi Trey Wertz Ven-Allen Lub Matt Zona m als gest lead t Scoring Run | nond n in BC 14 (2 nd 14:5 | G G G G G 55) | Min 38:47 25:39 29:04 31:48 36:57 21:18 15:19 01:08 NI 9 (1 st) | FG M-A 8-11 1-5 4-10 2-6 5-13 0-3 3-5 0-0 23-53 23-53 20 5:12) 3:52) | 3P M-A 7-9 0-3 3-7 1-4 1-6 0-2 0-0 0-0 12-31 12-31 Points Turnov Paint | M-A 6-6 1-2 2-4 2-4 2-4 2-4 0-0 1-2 0-0 1-2 0-0 14-22 from vers | 0R 0 1 1 1 1 0 4 0 0 7 | DR 7 1 2 2 4 1 0 1 0 1 8 0 18 8 0 18 11 28 | TOT 7 1 3 5 1 4 1 0 25 NI 12 16 | PF 3 3 1 3 2 0 0 14 2 5 5 | FD 6 1 2 2 5 1 3 0 20 20 | 29 3 13 7 13 0 7 0 0 7 2 7 2 | 3 0 4 1 2 3 0 0 0 13 Te by P | 2 0 3 1 2 3 1 0 0 12 2 nchn 2nc | 0 2 3 1 4 0 0 0 0 10 10 10 10 10 10 | BS 1 0 0 0 0 0 0 0 0 0 0 0 0 0 | BA 1 0 0 1 0 1 0 1 0 1 0 1 0 1 0 1 0 1 0 1 0 0 1 0 0 1 0 0 1 0 0 1 0 0 1 0 0 0 1 0 0 0 1 0 0 0 1 0 0 0 1 0 0 0 0 1 0 0 0 0 1 0 0 0 0 0 1 0 0 0 0 0 0 0 0 0 0 0 0 0 | -8 -19 -9 -8 -5 -12 2 -1 -12 | 1 st FG% 3PT% FT% 2 nd FG% 3PT% FT% GM FG% 3PT% FT% | 14-30 6-13 1-2 9-23 6-18 13-20 23-53 12-31 14-22 | 46.7% 46.2% 50% 39.1% 33.3% 65% 43.4% 38.7% 63.6% |

NOTRE DAME GAME BY GAME COMPARISON

| | | | | Total | | 3-Pointe | ers | Free thr | ows | | Rebo | ounds | | | | | | | | |
|--------------------|------------|-------|-----|----------|------|----------|------|----------|------|-----|------|-------|------|-----|-----|-----|-----|-----|------|------|
| Opponent | Date | Score | | FG-FGA | РСТ | 3FG-3FGA | РСТ | FT-FTA | РСТ | OFF | DEF | тот | AVG | PF | A | то | BLK | STL | PTS | AVG |
| Radford | 11/10/2022 | 79-76 | W | 25-48 | .521 | 8-22 | .364 | 21-25 | .840 | 6 | 26 | 32 | 32.0 | 15 | 11 | 10 | 1 | 3 | 79 | 79.0 |
| Youngstown St. | 11/13/2022 | 88-81 | W | 33-55 | .600 | 8-15 | .533 | 14-15 | .933 | 7 | 25 | 32 | 32.0 | 11 | 11 | 14 | 3 | 4 | 88 | 83.5 |
| Southern Ind. | 11/16/2022 | 82-70 | W | 25-53 | .472 | 9-26 | .346 | 23-28 | .821 | 5 | 30 | 35 | 33.0 | 14 | 12 | 10 | 4 | 3 | 82 | 83.0 |
| Lipscomb | 11/18/2022 | 66-65 | W | 25-56 | .446 | 12-30 | .400 | 4-5 | .800 | 5 | 19 | 24 | 30.8 | 6 | 11 | 7 | 3 | 5 | 66 | 78.8 |
| Bowling Green | 11/22/2022 | 82-66 | W | 31-56 | .554 | 7-20 | .350 | 13-16 | .813 | 3 | 28 | 31 | 30.8 | 8 | 16 | 5 | 4 | 7 | 82 | 79.4 |
| vs St. Bonaventure | 11/25/2022 | 51-63 | L | 19-55 | .345 | 2-17 | .118 | 11-15 | .733 | 9 | 23 | 32 | 31.0 | 12 | 6 | 9 | 2 | 5 | 51 | 74.7 |
| Michigan St. | 11/30/2022 | 70-52 | W | 27-54 | .500 | 11-26 | .423 | 5-8 | .625 | 4 | 26 | 30 | 30.9 | 12 | 13 | 6 | 3 | 2 | 70 | 74.0 |
| Syracuse | 12/03/2022 | 61-62 | L | 23-60 | .383 | 11-33 | .333 | 4-5 | .800 | 12 | 25 | 37 | 31.6 | 6 | 15 | 10 | 3 | 4 | 61 | 72.4 |
| Boston U. | 12/07/2022 | 81-75 | W | 26-53 | .491 | 9-17 | .529 | 20-24 | .833 | 5 | 26 | 31 | 31.6 | 16 | 13 | 8 | 6 | 8 | 81 | 73.3 |
| Marquette | 12/11/2022 | 64-79 | L | 23-55 | .418 | 10-25 | .400 | 8-12 | .667 | 9 | 23 | 32 | 31.6 | 16 | 13 | 10 | 4 | 1 | 64 | 72.4 |
| vs Georgia | 12/18/2022 | 62-77 | L | 23-54 | .426 | 11-23 | .478 | 5-6 | .833 | 5 | 20 | 25 | 31.0 | 18 | 12 | 15 | 4 | 7 | 62 | 71.5 |
| at Florida St. | 12/21/2022 | 72-73 | L | 28-55 | .509 | 9-19 | .474 | 7-9 | .778 | 5 | 23 | 28 | 30.8 | 9 | 12 | 7 | 2 | 2 | 72 | 71.5 |
| Jacksonville | 12/27/2022 | 59-43 | W | 25-62 | .403 | 7-27 | .259 | 2-4 | .500 | 6 | 26 | 32 | 30.8 | 8 | 13 | 7 | 4 | 7 | 59 | 70.5 |
| Miami (FL) | 12/30/2022 | 65-76 | L | 25-56 | .446 | 9-24 | .375 | 6-7 | .857 | 8 | 23 | 31 | 30.9 | 15 | 11 | 17 | 4 | 2 | 65 | 70.1 |
| at Boston College | 01/03/2023 | 63-70 | L | 24-60 | .400 | 10-29 | .345 | 5-10 | .500 | 6 | 22 | 28 | 30.7 | 17 | 10 | 5 | 1 | 5 | 63 | 69.7 |
| at North Carolina | 01/07/2023 | 64-81 | L | 25-60 | .417 | 7-18 | .389 | 7-14 | .500 | 7 | 25 | 32 | 30.8 | 16 | 11 | 8 | 1 | 5 | 64 | 69.3 |
| Georgia Tech | 01/10/2023 | 73-72 | Wot | 25-59 | .424 | 9-24 | .375 | 14-19 | .737 | 7 | 26 | 33 | 30.9 | 15 | 12 | 14 | 6 | 7 | 73 | 69.5 |
| at Syracuse | 01/14/2023 | 73-78 | L | 27-59 | .458 | 15-38 | .395 | 4-5 | .800 | 8 | 21 | 29 | 30.8 | 19 | 21 | 5 | 3 | 3 | 73 | 69.7 |
| Florida St. | 01/17/2023 | 71-84 | L | 26-67 | .388 | 9-32 | .281 | 10-14 | .714 | 8 | 21 | 29 | 30.7 | 18 | 10 | 4 | 0 | 7 | 71 | 69.8 |
| Boston College | 01/21/2023 | 72-84 | L | 23-53 | .434 | 12-31 | .387 | 14-22 | .636 | 7 | 18 | 25 | 30.4 | 14 | 13 | 12 | 1 | 10 | 72 | 69.9 |
| Total | | 1398 | | 508-1130 | .450 | 185-496 | .373 | 197-263 | .749 | 132 | 476 | 608 | 30.4 | 265 | 246 | 183 | 59 | 97 | 1398 | 69.9 |
| Opponents | | 1427 | | 543-1159 | .469 | 133-388 | .343 | 208-272 | .765 | 165 | 528 | 693 | 34.7 | 278 | 275 | 183 | 59 | 100 | 1427 | 71.4 |

Notre Dame Averages

| | Games Played | Points/ game | FG Pct | 3FG Pct | FT Pct | Rebounds/ game | Assists/ game | Turnovers/ game | Assist/Turnover ratio | Steals/ game | Blocks/ game |
|---|-----------------|-----------------|--------|------------|--------|-------------------|------------------|--------------------|--------------------------|-----------------|-----------------|
| ſ | 20 | 69.9 | 45.0 | 37.3 | 74.9 | 30.4 | 12.3 | 9.2 | 1.3 | 4.9 | 3.0 |

OPPONENT GAME BY GAME COMPARISON

| | | | | Total | | 3-Pointe | ers | Free th | rows | | Rebo | ounds | | | | | | | | |
|--------------------|------------|-------|-----|----------|------|----------|------|---------|-------|-----|------|-------|------|-----|-----|-----|-----|-----|------|------|
| Opponent | Date | Score | | FG-FGA | РСТ | 3FG-3FGA | РСТ | FT-FTA | РСТ | OFF | DEF | тот | AVG | PF | A | то | BLK | STL | PTS | AVG |
| Radford | 11/10/2022 | 79-76 | W | 30-65 | .462 | 8-20 | .400 | 8-12 | .667 | 10 | 19 | 29 | 29.0 | 21 | 12 | 6 | 1 | 6 | 76 | 76.0 |
| Youngstown St. | 11/13/2022 | 88-81 | W | 33-65 | .508 | 7-22 | .318 | 8-10 | .800 | 8 | 16 | 24 | 26.5 | 17 | 14 | 9 | 4 | 6 | 81 | 78.5 |
| Southern Ind. | 11/16/2022 | 82-70 | W | 26-63 | .413 | 7-21 | .333 | 11-15 | .733 | 8 | 27 | 35 | 29.3 | 21 | 14 | 7 | 0 | 7 | 70 | 75.7 |
| Lipscomb | 11/18/2022 | 66-65 | W | 29-53 | .547 | 6-13 | .462 | 1-1 | 1.000 | 5 | 27 | 32 | 30.0 | 10 | 13 | 10 | 2 | 3 | 65 | 73.0 |
| Bowling Green | 11/22/2022 | 82-66 | W | 26-60 | .433 | 6-21 | .286 | 8-9 | .889 | 6 | 24 | 30 | 30.0 | 13 | 8 | 8 | 3 | 3 | 66 | 71.6 |
| vs St. Bonaventure | 11/25/2022 | 51-63 | L | 22-54 | .407 | 10-24 | .417 | 9-10 | .900 | 9 | 29 | 38 | 31.3 | 14 | 15 | 11 | 2 | 3 | 63 | 70.2 |
| Michigan St. | 11/30/2022 | 70-52 | W | 21-54 | .389 | 4-12 | .333 | 6-6 | 1.000 | 3 | 26 | 29 | 31.0 | 12 | 8 | 8 | 2 | 4 | 52 | 67.6 |
| Syracuse | 12/03/2022 | 61-62 | L | 28-58 | .483 | 3-18 | .167 | 3-4 | .750 | 5 | 25 | 30 | 30.9 | 9 | 14 | 4 | 0 | 7 | 62 | 66.9 |
| Boston U. | 12/07/2022 | 81-75 | W | 26-59 | .441 | 12-29 | .414 | 11-16 | .688 | 10 | 25 | 35 | 31.3 | 19 | 15 | 11 | 2 | 5 | 75 | 67.8 |
| Marquette | 12/11/2022 | 64-79 | L | 32-67 | .478 | 6-23 | .261 | 9-13 | .692 | 15 | 26 | 41 | 32.3 | 12 | 13 | 3 | 3 | 3 | 79 | 68.9 |
| vs Georgia | 12/18/2022 | 62-77 | L | 27-54 | .500 | 4-17 | .235 | 19-22 | .864 | 8 | 27 | 35 | 32.5 | 11 | 14 | 14 | 3 | 8 | 77 | 69.6 |
| at Florida St. | 12/21/2022 | 72-73 | L | 27-57 | .474 | 7-22 | .318 | 12-14 | .857 | 7 | 22 | 29 | 32.3 | 9 | 15 | 5 | 1 | 5 | 73 | 69.9 |
| Jacksonville | 12/27/2022 | 59-43 | W | 17-49 | .347 | 4-15 | .267 | 5-6 | .833 | 6 | 33 | 39 | 32.8 | 11 | 6 | 17 | 4 | 5 | 43 | 67.8 |
| Miami (FL) | 12/30/2022 | 65-76 | L | 29-57 | .509 | 5-17 | .294 | 13-20 | .650 | 9 | 23 | 32 | 32.7 | 11 | 10 | 9 | 3 | 11 | 76 | 68.4 |
| at Boston College | 01/03/2023 | 63-70 | L | 28-54 | .519 | 2-12 | .167 | 12-19 | .632 | 8 | 33 | 41 | 33.3 | 12 | 17 | 9 | 3 | 1 | 70 | 68.5 |
| at North Carolina | 01/07/2023 | 64-81 | L | 31-65 | .477 | 8-19 | .421 | 11-19 | .579 | 13 | 32 | 45 | 34.0 | 15 | 19 | 8 | 6 | 7 | 81 | 69.3 |
| Georgia Tech | 01/10/2023 | 73-72 | Wot | 27-66 | .409 | 8-27 | .296 | 10-12 | .833 | 14 | 28 | 42 | 34.5 | 18 | 14 | 14 | 5 | 7 | 72 | 69.5 |
| at Syracuse | 01/14/2023 | 73-78 | L | 28-55 | .509 | 8-19 | .421 | 14-18 | .778 | 10 | 25 | 35 | 34.5 | 10 | 20 | 6 | 6 | 1 | 78 | 69.9 |
| Florida St. | 01/17/2023 | 71-84 | L | 27-53 | .509 | 7-18 | .389 | 23-29 | .793 | 7 | 35 | 42 | 34.9 | 13 | 14 | 12 | 6 | 0 | 84 | 70.7 |
| Boston College | 01/21/2023 | 72-84 | L | 29-51 | .569 | 11-19 | .579 | 15-17 | .882 | 4 | 26 | 30 | 34.7 | 20 | 20 | 12 | 3 | 8 | 84 | 71.4 |
| Total | | 1427 | | 543-1159 | .469 | 133-388 | .343 | 208-272 | .765 | 165 | 528 | 693 | 34.7 | 278 | 275 | 183 | 59 | 100 | 1427 | 71.4 |
| Notre Dame | | 1398 | | 508-1130 | .450 | 185-496 | .373 | 197-263 | .749 | 132 | 476 | 608 | 30.4 | 265 | 246 | 183 | 59 | 97 | 1398 | 69.9 |

Opponents Averages

| Games Played | Points/ game | FG Pct | 3FG Pct | FT Pct | Rebounds/ game | Assists/ game | Turnovers/ game | Assist/Turnover ratio | Steals/ game | Blocks/ game |
|-----------------|-----------------|--------|------------|--------|-------------------|------------------|--------------------|--------------------------|-----------------|-----------------|
| 20 | 71.4 | 46.9 | 34.3 | 76.5 | 34.7 | 13.8 | 9.2 | 1.5 | 5.0 | 3.0 |



2022-23 Notre Dame Men's Basketball Combined Team Statistics All games

Page 1/1 as of Jan 21, 2023

| Game Records | | | | | Score by Periods | | | | |
|----------------|---------|------|------|---------|------------------|-----|-----|----|------|
| Record | Overall | Home | Away | Neutral | Team | 1st | 2nd | ОТ | тот |
| ALL GAMES | 9-11 | 9-5 | 0-4 | 0-2 | Notre Dame | 688 | 702 | 8 | 1398 |
| CONFERENCE | 1-8 | 1-4 | 0-4 | 0-0 | Notre Dame | | | 0 | |
| NON-CONFERENCE | 8-3 | 8-1 | 0-0 | 0-2 | Opponents | 662 | 758 | 7 | 1427 |

| Геа | m Box Score | | | | | | | | | | | | | | | | | | | | | |
|-----|-------------------|-------|--------|------|----------|------|----------|------|---------|------|-----|------|-------|------|-----|----|-----|-----|-----|-----|------|------|
| N - | Diawan | | | | Tota | l | 3-Poir | nt | F-Thr | bw | | Rebo | ounds | ; | | | | | | | | |
| NO. | Player | GP-GS | MIN | AVG | FG-FGA | FG% | 3FG-3FGA | 3FG% | FT-FTA | FT% | OFF | DEF | тот | AVG | PF | DQ | Α | то | BLK | STL | PTS | AVG |
| 14 | LASZEWSKI, Nate | 20-20 | 700:14 | 35.0 | 93-171 | .544 | 36-85 | .424 | 60-68 | .882 | 16 | 134 | 150 | 7.5 | 47 | 0 | 32 | 24 | 13 | 6 | 282 | 14.1 |
| 23 | GOODWIN, Dane | 20-20 | 727:29 | 36.4 | 94-207 | .454 | 29-72 | .403 | 27-33 | .818 | 21 | 78 | 99 | 5.0 | 40 | 1 | 42 | 21 | 6 | 18 | 244 | 12.2 |
| 1 | STARLING, JJ | 20-19 | 624:55 | 31.2 | 92-219 | .420 | 23-72 | .319 | 28-46 | .609 | 10 | 44 | 54 | 2.7 | 39 | 0 | 26 | 30 | 7 | 18 | 235 | 11.8 |
| 5 | RYAN, Cormac | 20-20 | 666:24 | 33.3 | 75-182 | .412 | 37-102 | .363 | 36-45 | .800 | 17 | 69 | 86 | 4.3 | 42 | 0 | 46 | 29 | 10 | 23 | 223 | 11.2 |
| 3 | WERTZ, Trey | 20-18 | 655:01 | 32.8 | 67-167 | .401 | 35-100 | .350 | 22-29 | .759 | 5 | 51 | 56 | 2.8 | 41 | 0 | 69 | 32 | 3 | 19 | 191 | 9.6 |
| 10 | HAMMOND, Marcus | 13-3 | 287:40 | 22.1 | 40-94 | .426 | 24-56 | .429 | 9-15 | .600 | 4 | 20 | 24 | 1.8 | 20 | 0 | 20 | 14 | 4 | 6 | 113 | 8.7 |
| 2 | LUBIN, Ven-Allen | 18-0 | 294:29 | 16.4 | 43-76 | .566 | 1-8 | .125 | 12-20 | .600 | 31 | 46 | 77 | 4.3 | 24 | 0 | 9 | 16 | 14 | 6 | 99 | 5.5 |
| 25 | ZONA, Matt | 11-0 | 32:44 | 3.0 | 3-5 | .600 | 0-1 | .000 | 0-0 | .000 | 1 | 4 | 5 | 0.5 | 4 | 0 | 1 | 3 | 1 | 0 | 6 | 0.5 |
| 13 | CAMPBELL, Dom | 8-0 | 24:26 | 3.1 | 1-7 | .143 | 0-0 | .000 | 2-4 | .500 | 4 | 5 | 9 | 1.1 | 8 | 1 | 1 | 0 | 1 | 0 | 4 | 0.5 |
| 4 | WADE, Alex | 3-0 | 03:29 | 1.2 | 0-1 | .000 | 0-0 | .000 | 1-3 | .333 | 0 | 0 | 0 | 0.0 | 0 | 0 | 0 | 1 | 0 | 0 | 1 | 0.3 |
| 12 | SANDERS JR., Tony | 3-0 | 03:36 | 1.2 | 0-0 | .000 | 0-0 | .000 | 0-0 | .000 | 0 | 0 | 0 | 0.0 | 0 | 0 | 0 | 1 | 0 | 0 | 0 | 0.0 |
| 24 | CARMODY, Robby | 3-0 | 04:32 | 1.5 | 0-1 | .000 | 0-0 | .000 | 0-0 | .000 | 0 | 0 | 0 | 0.0 | 0 | 0 | 0 | 0 | 0 | 1 | 0 | 0.0 |
| Теа | am | | | | | | | | | | 23 | 25 | 48 | | | | | 12 | | | | |
| To | tal | 20 | 4025 | | 508-1130 | .450 | 185-496 | .373 | 197-263 | .749 | 132 | 476 | 608 | 30.4 | 265 | 2 | 246 | 183 | 59 | 97 | 1398 | 69.9 |
| Op | ponents | 20 | 4025 | | 543-1159 | .469 | 133-388 | .343 | 208-272 | .765 | 165 | 528 | 693 | 34.7 | 278 | 4 | 275 | 183 | 59 | 100 | 1427 | 71.4 |

Team Statistics

| | ND | OPP |
|------------------------|----------|----------|
| Scoring | 1398 | 1427 |
| Points per game | 69.9 | 71.4 |
| Scoring margin | -1.5 | - |
| Field goals-att | 508-1130 | 543-1159 |
| Field goal pct | .450 | .469 |
| 3 point fg-att | 185-496 | 133-388 |
| 3-point FG pct | .373 | .343 |
| 3-pt FG made per game | 9.3 | 6.7 |
| Free throws-att | 197-263 | 208-272 |
| Free throw pct | .749 | .765 |
| F-Throws made per game | 9.9 | 10.4 |
| Rebounds | 608 | 693 |
| Rebounds per game | 30.4 | 34.7 |
| Rebounding margin | -4.3 | - |
| Assists | 246 | 275 |
| Assists per game | 12.3 | 13.8 |
| Turnovers | 183 | 183 |
| Turnovers per game | 9.2 | 9.2 |
| Turnover margin | 0.0 | - |
| Assist/turnover ratio | 1.3 | 1.5 |
| Steals | 97 | 100 |
| Steals per game | 4.9 | 5.0 |
| Blocks | 59 | 59 |
| Blocks per game | 3.0 | 3.0 |
| Winning streak | 0 | - |
| Home win streak | 0 | - |
| Attendance | 80168 | 53004 |
| Home games-Avg/Game | 14-5726 | 4-13251 |
| Neutral site-Avg/Game | - | 2-4133 |

| Date | Opponent | | Score | Att. |
|------------|--------------------|-----|-------|-------|
| 11/10/2022 | Radford | W | 79-76 | 4698 |
| 11/13/2022 | Youngstown St. | W | 88-81 | 4940 |
| 11/16/2022 | Southern Ind. | W | 82-70 | 4433 |
| 11/18/2022 | Lipscomb | w | 66-65 | 6552 |
| 11/22/2022 | Bowling Green | w | 82-66 | 4863 |
| 11/25/2022 | vs St. Bonaventure | L | 51-63 | 5178 |
| 11/30/2022 | Michigan St. | W | 70-52 | 7854 |
| 12/03/2022 | Syracuse | L | 61-62 | 5702 |
| 12/07/2022 | Boston U. | w | 81-75 | 4986 |
| 12/11/2022 | Marquette | L | 64-79 | 7098 |
| 12/18/2022 | vs Georgia | L | 62-77 | 3087 |
| 12/21/2022 | at Florida St. | L | 72-73 | 6394 |
| 12/27/2022 | Jacksonville | w | 59-43 | 6151 |
| 12/30/2022 | Miami (FL) | L | 65-76 | 6105 |
| 01/03/2023 | at Boston College | L | 63-70 | 4194 |
| 01/07/2023 | at North Carolina | L | 64-81 | 21750 |
| 01/10/2023 | Georgia Tech | Wot | 73-72 | 4502 |
| 01/14/2023 | at Syracuse | L | 73-78 | 20666 |
| 01/17/2023 | Florida St. | L | 71-84 | 6216 |
| 01/21/2023 | Boston College | L | 72-84 | 6068 |



2022-23 Notre Dame Men's Basketball **Combined Team Statistics** In Conference games

Page 1/1 as of Jan 21, 2023

| Game Records | | | | Score by Periods | | | | | |
|----------------|---------|------|------|------------------|------------|-----|-----|----|-----|
| Record | Overall | Home | Away | Neutral | Team | 1st | 2nd | ОТ | тот |
| ALL GAMES | 1-8 | 1-4 | 0-4 | 0-0 | | 308 | 298 | 0 | 614 |
| CONFERENCE | 1-8 | 1-4 | 0-4 | 0-0 | Notre Dame | | | 0 | |
| NON-CONFERENCE | 0-0 | 0-0 | 0-0 | 0-0 | Opponents | 321 | 352 | 7 | 680 |

Team Box Score Total 3-Point **F-Throw** Rebounds No. Player PF DQ A TO BLK STL PTS AVG GP-GS MIN AVG FG-FGA FG% 3FG-3FGA 3FG% FT-FTA FT% OFF DEF TOT AVG 23 GOODWIN, Dane 54 9-9 330:01 36.7 47-98 .480 12-33 .364 10-14 .714 15 39 6.0 17 0 21 10 1 11 116 12.9 9-9 311:26 34.6 7 14 LASZEWSKI, Nate 17 11 4 110 12.2 37-70 .529 17-39 .436 19-21 .905 56 63 7.0 27 0 6 1 STARLING, JJ 9-8 260:42 29.0 36-89 .404 10-32 .313 10-18 .556 2 13 19 0 12 11 1 9 92 10.2 15 1.7 5 RYAN, Cormac 24 12 9-9 295:45 32.9 .359 17-53 .615 0 91 33-92 .321 8-13 7 35 42 4.7 14 7 11 10.1 10 HAMMOND, Marcus 9-3 209:25 23.3 29-71 .408 19-46 .413 9-14 .643 3 11 14 1.6 15 0 13 8 2 4 86 9.6 3 WERTZ, Trey 9-7 281:59 31.3 27-75 .360 16-45 .356 7-10 .700 4 23 27 3.0 21 0 26 16 2 4 77 8.6 2 LUBIN, Ven-Allen 7-0 95:11 13.6 14-25 .560 0-0 .000 7-13 .538 17 10 27 3.9 5 0 2 6 2 1 35 5.0 13 CAMPBELL, Dom 3-0 14:59 5.0 1-6 .167 0-0 .000 1-2 .500 4 2 6 2.0 7 1 0 0 0 0 3 1.0 25 ZONA, Matt 5-0 22:32 4.5 2-3 .667 0-0 .000 0-0 .000 0 3 3 0.6 4 0 0 2 0 0 4 0.8 12 SANDERS JR., Tony 0 1-0 01:30 1.5 0-0 .000 0-0 .000 0-0 .000 0 0 0 0.0 0 0 0 0 0 0 0.0 24 CARMODY, Robby 1-0 01:30 1.5 0-0 .000 0-0 .000 0-0 .000 0 0 0 0.0 0 0 0 0 0 1 0 0.0 Team 12 9 21 6 .676 Total 1825 226-529 .427 91-248 71-105 68 204 272 30.2 129 1 115 82 21 45 614 68.2 9 .367 77 249 326 36.2 117 1 143 79 33 47 680 75.6 9 1825 59-171 .345 113-152 .743 Opponents 254-516 .492

Team Statistics

Team Results

| | ND | OPP |
|------------------------|---------|---------|
| Scoring | 614 | 680 |
| Points per game | 68.2 | 75.6 |
| Scoring margin | -7.3 | - |
| Field goals-att | 226-529 | 254-516 |
| Field goal pct | .427 | .492 |
| 3 point fg-att | 91-248 | 59-171 |
| 3-point FG pct | .367 | .345 |
| 3-pt FG made per game | 10.1 | 6.6 |
| Free throws-att | 71-105 | 113-152 |
| Free throw pct | .676 | .743 |
| F-Throws made per game | 7.9 | 12.6 |
| Rebounds | 272 | 326 |
| Rebounds per game | 30.2 | 36.2 |
| Rebounding margin | -6.0 | - |
| Assists | 115 | 143 |
| Assists per game | 12.8 | 15.9 |
| Turnovers | 82 | 79 |
| Turnovers per game | 9.1 | 8.8 |
| Turnover margin | -0.3 | - |
| Assist/turnover ratio | 1.4 | 1.8 |
| Steals | 45 | 47 |
| Steals per game | 5.0 | 5.2 |
| Blocks | 21 | 33 |
| Blocks per game | 2.3 | 3.7 |
| Winning streak | 0 | - |
| Home win streak | 0 | - |
| Attendance | 28593 | 53004 |
| Home games-Avg/Game | 5-5719 | 4-13251 |
| Neutral site-Avg/Game | - | 0-0 |

| eam Results | | | | |
|-------------|-------------------|-----|-------|-------|
| Date | Opponent | | Score | Att. |
| 12/03/2022 | Syracuse | L | 61-62 | 5702 |
| 12/21/2022 | at Florida St. | L | 72-73 | 6394 |
| 12/30/2022 | Miami (FL) | L | 65-76 | 6105 |
| 01/03/2023 | at Boston College | L | 63-70 | 4194 |
| 01/07/2023 | at North Carolina | L | 64-81 | 21750 |
| 01/10/2023 | Georgia Tech | Wot | 73-72 | 4502 |
| 01/14/2023 | at Syracuse | L | 73-78 | 20666 |
| 01/17/2023 | Florida St. | L | 71-84 | 6216 |
| 01/21/2023 | Boston College | L | 72-84 | 6068 |



2022-23 Notre Dame Men's Basketball Combined Team Statistics Won games

Page 1/1 as of Jan 11, 2023

| Game Records | | | | | Score by Periods | | | | |
|----------------|---------|------|------|---------|------------------|-----|-----|----|-----|
| Record | Overall | Home | Away | Neutral | Team | 1st | 2nd | ОТ | тот |
| ALL GAMES | 9-0 | 9-0 | 0-0 | 0-0 | | 325 | 347 | 0 | 680 |
| CONFERENCE | 1-0 | 1-0 | 0-0 | 0-0 | Notre Dame | | - | 8 | |
| NON-CONFERENCE | 8-0 | 8-0 | 0-0 | 0-0 | Opponents | 264 | 329 | 7 | 600 |

| Теа | m Box Score | | | | | | | | | | | | | | | | | | | | | |
|-----|-------------------|-------|--------|------|---------|-------|----------|------|---------|------|-----|-----|-------|------|-----|----|-----|----|-----|-----|-----|------|
| No | Player | | | | Tota | al | 3-Poi | nt | F-Thre | w | | Reb | ounds | 5 | | | | | | | | |
| NO. | Flayer | GP-GS | MIN | AVG | FG-FGA | FG% | 3FG-3FGA | 3FG% | FT-FTA | FT% | OFF | DEF | тот | AVG | PF | DQ | Α | то | BLK | STL | PTS | AVG |
| 14 | LASZEWSKI, Nate | 9-9 | 327:31 | 36.4 | 43-77 | .558 | 13-33 | .394 | 36-41 | .878 | 4 | 71 | 75 | 8.3 | 16 | 0 | 14 | 11 | 7 | 3 | 135 | 15.0 |
| 23 | GOODWIN, Dane | 9-9 | 334:16 | 37.1 | 46-93 | .495 | 16-34 | .471 | 21-24 | .875 | 6 | 44 | 50 | 5.6 | 17 | 0 | 15 | 10 | 6 | 7 | 129 | 14.3 |
| 1 | STARLING, JJ | 9-8 | 300:57 | 33.4 | 49-103 | .476 | 11-33 | .333 | 17-24 | .708 | 7 | 27 | 34 | 3.8 | 19 | 0 | 15 | 16 | 3 | 7 | 126 | 14.0 |
| 5 | RYAN, Cormac | 9-9 | 317:17 | 35.3 | 36-80 | .450 | 16-41 | .390 | 24-27 | .889 | 9 | 24 | 33 | 3.7 | 22 | 0 | 19 | 12 | 5 | 13 | 112 | 12.4 |
| 3 | WERTZ, Trey | 9-9 | 316:41 | 35.2 | 37-79 | .468 | 18-47 | .383 | 10-14 | .714 | 1 | 25 | 26 | 2.9 | 17 | 0 | 36 | 10 | 2 | 12 | 102 | 11.3 |
| 10 | HAMMOND, Marcus | 3-1 | 59:48 | 19.9 | 9-21 | .429 | 5-12 | .417 | 1-2 | .500 | 0 | 4 | 4 | 1.3 | 2 | 0 | 4 | 4 | 2 | 2 | 24 | 8.0 |
| 2 | LUBIN, Ven-Allen | 8-0 | 141:12 | 17.7 | 21-37 | .568 | 1-7 | .143 | 5-7 | .714 | 7 | 22 | 29 | 3.6 | 11 | 0 | 7 | 9 | 8 | 2 | 48 | 6.0 |
| 25 | ZONA, Matt | 4-0 | 09:34 | 2.4 | 1-1 | 1.000 | 0-0 | .000 | 0-0 | .000 | 1 | 1 | 2 | 0.5 | 1 | 0 | 1 | 2 | 1 | 0 | 2 | 0.5 |
| 4 | WADE, Alex | 2-0 | 03:02 | 1.5 | 0-1 | .000 | 0-0 | .000 | 1-3 | .333 | 0 | 0 | 0 | 0.0 | 0 | 0 | 0 | 1 | 0 | 0 | 1 | 0.5 |
| 13 | CAMPBELL, Dom | 4-0 | 10:01 | 2.5 | 0-3 | .000 | 0-0 | .000 | 1-2 | .500 | 2 | 3 | 5 | 1.3 | 0 | 0 | 1 | 0 | 0 | 0 | 1 | 0.3 |
| 12 | SANDERS JR., Tony | 1-0 | 01:38 | 1.6 | 0-0 | .000 | 0-0 | .000 | 0-0 | .000 | 0 | 0 | 0 | 0.0 | 0 | 0 | 0 | 1 | 0 | 0 | 0 | 0.0 |
| 24 | CARMODY, Robby | 2-0 | 03:02 | 1.5 | 0-1 | .000 | 0-0 | .000 | 0-0 | .000 | 0 | 0 | 0 | 0.0 | 0 | 0 | 0 | 0 | 0 | 0 | 0 | 0.0 |
| Теа | m | | | | | | | | | | 11 | 11 | 22 | | | | | 5 | | | | |
| Tot | al | 9 | 1825 | | 242-496 | .488 | 80-207 | .386 | 116-144 | .806 | 48 | 232 | 280 | 31.1 | 105 | 0 | 112 | 81 | 34 | 46 | 680 | 75.6 |
| Op | ponents | 9 | 1825 | | 235-534 | .440 | 62-180 | .344 | 68-87 | .782 | 70 | 225 | 295 | 32.8 | 142 | 2 | 104 | 90 | 23 | 46 | 600 | 66.7 |

| | ND | OPP |
|------------------------|---------|---------|
| Scoring | 680 | 600 |
| Points per game | 75.6 | 66.7 |
| Scoring margin | +8.9 | - |
| Field goals-att | 242-496 | 235-534 |
| Field goal pct | .488 | .440 |
| 3 point fg-att | 80-207 | 62-180 |
| 3-point FG pct | .386 | .344 |
| 3-pt FG made per game | 8.9 | 6.9 |
| Free throws-att | 116-144 | 68-87 |
| Free throw pct | .806 | .782 |
| F-Throws made per game | 12.9 | 7.6 |
| Rebounds | 280 | 295 |
| Rebounds per game | 31.1 | 32.8 |
| Rebounding margin | -1.7 | - |
| Assists | 112 | 104 |
| Assists per game | 12.4 | 11.6 |
| Turnovers | 81 | 90 |
| Turnovers per game | 9.0 | 10.0 |
| Turnover margin | +1.0 | - |
| Assist/turnover ratio | 1.4 | 1.2 |
| Steals | 46 | 46 |
| Steals per game | 5.1 | 5.1 |
| Blocks | 34 | 23 |
| Blocks per game | 3.8 | 2.6 |
| Winning streak | 9 | - |
| Home win streak | 9 | - |
| Attendance | 48979 | 0 |
| Home games-Avg/Game | 9-5442 | 0-0 |
| Neutral site-Avg/Game | - | 0-0 |

| Date | Opponent | | Score | Att |
|------------|----------------|-----|-------|------|
| 11/10/2022 | Radford | W | 79-76 | 4698 |
| 11/13/2022 | Youngstown St. | w | 88-81 | 4940 |
| 11/16/2022 | Southern Ind. | w | 82-70 | 4433 |
| 11/18/2022 | Lipscomb | w | 66-65 | 6552 |
| 11/22/2022 | Bowling Green | w | 82-66 | 4863 |
| 11/30/2022 | Michigan St. | w | 70-52 | 7854 |
| 12/07/2022 | Boston U. | w | 81-75 | 4986 |
| 12/27/2022 | Jacksonville | w | 59-43 | 6151 |
| 01/10/2023 | Georgia Tech | Wot | 73-72 | 4502 |



2022-23 Notre Dame Men's Basketball Combined Team Statistics Lost games

Page 1/1 as of Jan 21, 2023

| Game Records | | | | | Score by Periods | | | | |
|----------------|---------|------|------|---------|------------------|-----|-----|----|-----|
| Record | Overall | Home | Away | Neutral | Team | 1st | 2nd | ОТ | тот |
| ALL GAMES | 0-11 | 0-5 | 0-4 | 0-2 | | 363 | 355 | 0 | 718 |
| CONFERENCE | 0-8 | 0-4 | 0-4 | 0-0 | Notre Dame | | | 0 | - |
| NON-CONFERENCE | 0-3 | 0-1 | 0-0 | 0-2 | Opponents | 398 | 429 | 0 | 827 |

Team Box Score

| | Disver | | | | Tota | l 🗌 | 3-Poir | nt | F-Thro | w | | Reb | ounds | 5 | | | | | | | | |
|-----|-------------------|-------|--------|------|---------|------|----------|------|---------|------|-----|-----|-------|------|-----|----|-----|-----|-----|-----|-----|------|
| NO. | Player | GP-GS | MIN | AVG | FG-FGA | FG% | 3FG-3FGA | 3FG% | FT-FTA | FT% | OFF | DEF | тот | AVG | PF | DQ | Α | то | BLK | STL | PTS | AVG |
| 14 | LASZEWSKI, Nate | 11-11 | 372:42 | 33.9 | 50-94 | .532 | 23-52 | .442 | 24-27 | .889 | 12 | 63 | 75 | 6.8 | 31 | 0 | 18 | 13 | 6 | 3 | 147 | 13.4 |
| 23 | GOODWIN, Dane | 11-11 | 393:13 | 35.7 | 48-114 | .421 | 13-38 | .342 | 6-9 | .667 | 15 | 34 | 49 | 4.5 | 23 | 1 | 27 | 11 | 0 | 11 | 115 | 10.5 |
| 5 | RYAN, Cormac | 11-11 | 349:07 | 31.7 | 39-102 | .382 | 21-61 | .344 | 12-18 | .667 | 8 | 45 | 53 | 4.8 | 20 | 0 | 27 | 17 | 5 | 10 | 111 | 10.1 |
| 1 | STARLING, JJ | 11-11 | 323:59 | 29.5 | 43-116 | .371 | 12-39 | .308 | 11-22 | .500 | 3 | 17 | 20 | 1.8 | 20 | 0 | 11 | 14 | 4 | 11 | 109 | 9.9 |
| 10 | HAMMOND, Marcus | 10-2 | 227:52 | 22.8 | 31-73 | .425 | 19-44 | .432 | 8-13 | .615 | 4 | 16 | 20 | 2.0 | 18 | 0 | 16 | 10 | 2 | 4 | 89 | 8.9 |
| 3 | WERTZ, Trey | 11-9 | 338:19 | 30.8 | 30-88 | .341 | 17-53 | .321 | 12-15 | .800 | 4 | 26 | 30 | 2.7 | 24 | 0 | 33 | 22 | 1 | 7 | 89 | 8.1 |
| 2 | LUBIN, Ven-Allen | 10-0 | 153:17 | 15.3 | 22-39 | .564 | 0-1 | .000 | 7-13 | .538 | 24 | 24 | 48 | 4.8 | 13 | 0 | 2 | 7 | 6 | 4 | 51 | 5.1 |
| 13 | CAMPBELL, Dom | 4-0 | 14:25 | 3.6 | 1-4 | .250 | 0-0 | .000 | 1-2 | .500 | 2 | 2 | 4 | 1.0 | 8 | 1 | 0 | 0 | 1 | 0 | 3 | 0.8 |
| 25 | ZONA, Matt | 7-0 | 23:11 | 3.3 | 2-4 | .500 | 0-1 | .000 | 0-0 | .000 | 0 | 3 | 3 | 0.4 | 3 | 0 | 0 | 1 | 0 | 0 | 4 | 0.6 |
| 12 | SANDERS JR., Tony | 2-0 | 01:58 | 1.0 | 0-0 | .000 | 0-0 | .000 | 0-0 | .000 | 0 | 0 | 0 | 0.0 | 0 | 0 | 0 | 0 | 0 | 0 | 0 | 0.0 |
| 4 | WADE, Alex | 1-0 | 00:27 | 0.5 | 0-0 | .000 | 0-0 | .000 | 0-0 | .000 | 0 | 0 | 0 | 0.0 | 0 | 0 | 0 | 0 | 0 | 0 | 0 | 0.0 |
| 24 | CARMODY, Robby | 1-0 | 01:30 | 1.5 | 0-0 | .000 | 0-0 | .000 | 0-0 | .000 | 0 | 0 | 0 | 0.0 | 0 | 0 | 0 | 0 | 0 | 1 | 0 | 0.0 |
| Теа | im | | | | | | | | | | 12 | 14 | 26 | | | | | 7 | | | | |
| Tot | al | 11 | 2200 | | 266-634 | .420 | 105-289 | .363 | 81-119 | .681 | 84 | 244 | 328 | 29.8 | 160 | 2 | 134 | 102 | 25 | 51 | 718 | 65.3 |
| Op | ponents | 11 | 2200 | | 308-625 | .493 | 71-208 | .341 | 140-185 | .757 | 95 | 303 | 398 | 36.2 | 136 | 2 | 171 | 93 | 36 | 54 | 827 | 75.2 |

Team Statistics

Team Results

| | ND | OPP |
|------------------------|---------|---------|
| Scoring | 718 | 827 |
| Points per game | 65.3 | 75.2 |
| Scoring margin | -9.9 | - |
| Field goals-att | 266-634 | 308-625 |
| Field goal pct | .420 | .493 |
| 3 point fg-att | 105-289 | 71-208 |
| 3-point FG pct | .363 | .341 |
| 3-pt FG made per game | 9.5 | 6.5 |
| Free throws-att | 81-119 | 140-185 |
| Free throw pct | .681 | .757 |
| F-Throws made per game | 7.4 | 12.7 |
| Rebounds | 328 | 398 |
| Rebounds per game | 29.8 | 36.2 |
| Rebounding margin | -6.4 | - |
| Assists | 134 | 171 |
| Assists per game | 12.2 | 15.5 |
| Turnovers | 102 | 93 |
| Turnovers per game | 9.3 | 8.5 |
| Turnover margin | -0.8 | - |
| Assist/turnover ratio | 1.3 | 1.8 |
| Steals | 51 | 54 |
| Steals per game | 4.6 | 4.9 |
| Blocks | 25 | 36 |
| Blocks per game | 2.3 | 3.3 |
| Winning streak | 0 | - |
| Home win streak | 0 | - |
| Attendance | 31189 | 53004 |
| Home games-Avg/Game | 5-6238 | 4-13251 |
| Neutral site-Avg/Game | - | 2-4133 |

| leam Results | | | | |
|--------------|--------------------|---|-------|-------|
| Date | Opponent | | Score | Att. |
| 11/25/2022 | vs St. Bonaventure | L | 51-63 | 5178 |
| 12/03/2022 | Syracuse | L | 61-62 | 5702 |
| 12/11/2022 | Marquette | L | 64-79 | 7098 |
| 12/18/2022 | vs Georgia | L | 62-77 | 3087 |
| 12/21/2022 | at Florida St. | L | 72-73 | 6394 |
| 12/30/2022 | Miami (FL) | L | 65-76 | 6105 |
| 01/03/2023 | at Boston College | L | 63-70 | 4194 |
| 01/07/2023 | at North Carolina | L | 64-81 | 21750 |
| 01/14/2023 | at Syracuse | L | 73-78 | 20666 |
| 01/17/2023 | Florida St. | L | 71-84 | 6216 |
| 01/21/2023 | Boston College | L | 72-84 | 6068 |

TV/RADIO ROSTER



#1 JJ Starling Fr. // G // 6-4 Baldwinsville, NY La Lumiere

#10 Marcus Hammond

Gr. // G // 6-4

Cardozo/Niagara

Queens, NY



#2 Ven-Allen Lubin Fr. // F // 6-8 Orlando, FL **Orlando Christian Prep**



#3 Trey Wertz Gr. // G // 6-5 Charlotte, NC Providence Day/Santa Clara



#4 Alex Wade So. // G // 6-0 San Diego, CA Cathedral Catholic

Gr. // F // 6-10

Northfield Mount Herman

Jupiter, FL



#5 Cormac Ryan Gr. // G // 6-5 New York, NY Milton Academy/Stanford



#20 J.R. Konieczny So. // G // 6-7 South Bend, IN St. Joseph





#13 Dom Campbell Fr. // F // 6-9 Scarborough, ME Phillips Exeter Academy











Jr. // G // 6-7 Miami, FL **Gulliver Prep**



Glenn & Stacey Murphy Head Coach 23rd Overall Season at ND 28th Season as Head Coach



#25 Matt Zona Jr. // F // 6-9 Blauvelt, NY **Bergen Catholic**



#23 Dane Goodwin Gr. // G // 6-6 Upper Arlington, OH Upper Arlington



Ryan Greer Development & Recruiting Coordinator 1st Season



Pat Rogers Director of Ops 2nd Season 5th year at ND



Hamlet Tibbs Assistant Coach 1st Season





Gr. // G // 6-4

Mars, PA

Mars Area

Assistant Coach 2nd Season at ND



Anthony Solomon Associate Head Coach 13th Season at ND