

NOTRE DAME

FIGHTING IRISH MEDIA

Primary Men's Basketball Contact

Josh Bates
@Josh13Bates

jbates2@nd.edu 574-310-9954

MEN'S BASKETBALL

GAME 22

LOUISVILLE (2-18, 0-9)

Date	Opponent	TV	Time/Result
11/10	Radford	ACCN	W, 79-76
11/13	Youngstown State	RSN	W, 88-81
11/16	Southern Indiana+	ACCN	W, 82-70
11/18	Lipscomb	ACCNX	W, 66-65
11/22	Bowling Green+	ACCN	W, 82-66
11/25	vs St. Bonaventure+ (Elmon, NY)	ESPN+	L, 63-51
11/30	#20/20 Michigan State	ESPN2	W, 70-52
12/3	Syracuse*	ESPN2	L, 62-61
12/7	Boston	ACCNX	W, 81-75
12/11	Marquette	ESPN2	L, 79-64
12/18	vs Georgia (Atlanta)	ESPN2	L, 77-62
12/21	@ Florida State*	ACCN	L, 73-72
12/27	Jacksonville	ACCN	W, 59-43
12/30	#14/16 Miami*	ACCN	L, 76-65
1/3	@ Boston College*	ACCN	L, 70-63
1/7	@ North Carolina*	ESPN2	L, 81-64
1/10	Georgia Tech*	ACCN	W, 73-72 (OT)
1/14	@ Syracuse*	ACCN	L, 78-73
1/17	Florida State*	ESPNU	L, 84-71
1/21	Boston College*	RSN	L, 84-72
1/24	@ NC State*	ACCN	L, 85-82
1/28	Louisville*	ESPN/2	Noon
2/4	Wake Forest*	RSN	1 pm
2/8	@ Georgia Tech*	RSN	7 pm
2/11	Virginia Tech*	RSN	2 pm
2/14	@ Duke*	ESPN/2	7 pm
2/18	@ Virginia*	ESPN/2/U	Noon
2/22	North Carolina*	ESPN/2	9 pm
2/25	@ Wake Forest*	ACCN	7 pm
3/1	Pitt*	ESPN/2/U	7 pm
3/4	@ Clemson*	ACCN	8 pm
3/7-11	ACC Tournament (Greensboro, NC)	TBD	TBD

+	- 600	IIdIII	CIGSSIC	
4	A 41	4:-1		

^{* -} Atlantic Coast Conference game

GAME INFO			
Saturday, Jan. 28 12 pm ET	South Bend, IN Purcell Pavilion		
ESPN2	Doug Sherman, Cory Alexander, Angel Gray		
Notre Dame Radio Network	Tony Simeone		
Statbroadcast			
@NDMBB #Golrish			

THE SERIES				
vs UL	ND trails 17-27	Last: W, 63-57, at home, on 2/9/2022	Streak: W2	
at Home	ND leads, 10-8	Last: Same	Streak: W1	

THE COACHES				
	Head Coach	At School	Overall	
ND	Mike Brey	481-271 (23rd year)	580-323 (28th year)	
UL	Kenny Payne	2-18 (1st year)	Same	

	BY THE NUMBERS
5,849	combined career points on the 2022-23 squad entering the year – most ever in Brey Era to start a season
1,022	career points for Cormac Ryan
903	career games coached for Mike Brey
148	three-pointers made over last 15 games -> leads all P5 schools since Nov. 30
147	games played for Dane Goodwin – program record
29	points vs BC on Jan. 21 - a career high for Laszewski - tied his career high in made threes (7)
26-13	all-time overtime record for Coach Brey at Notre Dame
23	years for Brey at the helm of the program. Brey will step away at the conclusion of the season
13.8	ppg for Hammond over the last 4 games
13.6	ppg in the year 2023 for Dane Goodwin
13	NCAA Tournament appearances for Coach Brey – his 15 NCAA victories are tied for the most in program history
12.0	ppg for Starling – ranks 3rd amongst ACC freshmen
9.2	made three-pointers per game – leads the ACC
9	straight games in double figures for Goodwin - longest active streak on the team
8th	in the country in least fouls per game - 13.5
6	graduate students on the roster - most of any Power-5 team
4th	in the country in least amount of turnovers per game - 9.3
T-3rd	for most 1,000-point scorers of and D-I program

^{# -} ACC Tournament (Greensboro, N.C.)

^{! -} NCAA Championship

	NOTRE DAME ROSTER					
<u>No.</u>	<u>Name</u>	<u>Position</u>	<u>Height</u>	<u>Year</u>	<u>Hometown</u>	Previous School
1	JJ Starling	G	6-4	Fr.	Baldwinsville, NY	La Lumiere
2	Ven-Allen Lubin	F	6-8	Fr.	Orlando, FL	Orlando Christian Prep
3	Trey Wertz	G	6-5	Gr.	Charlotte, NC	Providence Day / Santa Clara
4	Alex Wade	G	6-0	So.	San Diego, CA	Cathedral Catholic
5	Cormac Ryan	G	6-5	Gr.	New York, NY	Milton Academy / Stanford
10	Marcus Hammond	G	6-4	Gr.	Queens, NY	Cardozo / Niagara
12	Tony Sanders Jr.	G	6-7	Jr.	Miami, FL	Gulliver Prep
13	Dom Campbell	F	6-9	Fr.	Scarborough, ME	Phillips Exeter Academy
14	Nate Laszewski	F	6-10	Gr.	Jupiter, FL	Northfield Mount Herman
20	J.R. Konieczny	G	6-7	So.	South Bend, IN	St. Joseph
23	Dane Goodwin	G	6-6	Gr.	Upper Arlington, OH	Upper Arlington
24	Robby Carmody	G	6-4	Gr.	Mars, PA	Mars Area
25	Matt Zona	F	6-9	Jr.	Blauvelt, NY	Bergen Catholic

Glenn & Stacey Murphyl Head Coach	Mike Brey	George Washington '82	23rd year
Associate Head Coach	Anthony Solomon	Virginia '87	13th year
Assistant Coach	Antoni Wyche	Notre Dame '99	2nd year
Assistant Coach	Hamlet Tibbs	West Virginia '07	1st year
Director of Operations	Pat Rogers	Notre Dame '10	2nd year
Development of Basketball Operations	Ryan Greer	Northwestern'22	1st year
Sport Administrator	Jim Fraleigh		

PRONUNCIATION

Robby Carmody - Car-muh-dee Nixon Dorvilien - Door-VILL-ee-an J.R. Konieczny - ko-NEZZ-knee Nate Laszewski - La-SHEH-skee Ven-Allen Lubin — Lew-bin Antoni Wyche - An-TONE-ee Why-shh

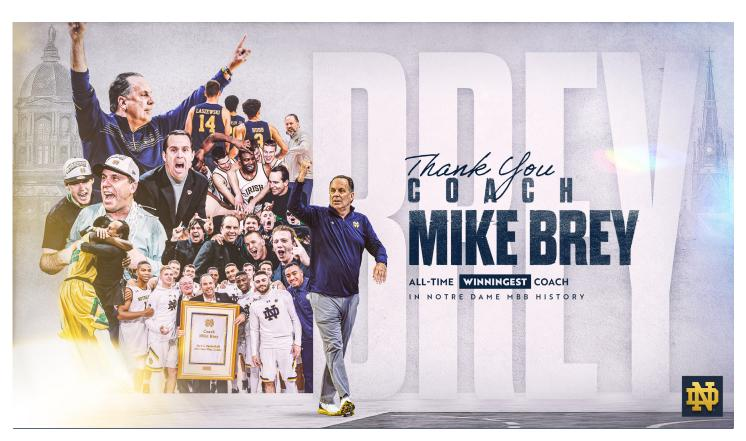
ACC Tournament

ACC Tournament Championships

TEAM INFORMATION

Atlantic Coast Conference Home Arena (Capacity) Purcell Pavilion (9,149) Starters Returning/Lost 2/3 Total Returning/Lost 8/4 Newcomers 4 First Season 1897 Full Seasons 119 All-Time Record 1,948-1080-2 (.640) NCAA Appearances/Record 37 / 41-42 (.494) First/Last NCAA Appearance 1953 / 2022 ACC Member 2013-14 - present ACC Regular Season 87-89 (.494) 11-7 (.611)

1 - 2015



NOTRE DAME AC	C STATS
Team Stats	All Games (Rk)
Scoring Offense	70.5 (10)
Scoring Defense	72.0 (11)
Scoring Margin	-1.5 (11)
FT Percentage	.754 (4)
FG Percentage	.453 (8)
FG Pct. Defense	.465 (14)
3-FG Percentage	.375 (2)
3-FG Pct. Defense	.341 (10)
Rebounding Offense	30.9 (15)
Rebounding Defense	34.5 (11)
Rebounding Margin	-3.6 (15)
Blocked Shots	2.9 (13)
Assists	12.3 (13)
Steals	4.7 (15)
Turnover Margin	-0.6 (13)
Assist/TO Ratio	1.3 (6)
Offensive Rebounds	6.7 (15)
Defensive Rebounds	24.2 (11)
3-FG Made	9.2 (1)

INDIV	IDUAL A	CC STAT	S
Individual Leaders	Stat	ACC (Rk)	All (Rk)
Laszewski	0.1		7.0 (0)
	Reb		7.3 (8)
	FT%		.861 (2)
	D-Reb		6.7 (6)
	Min		34.8 (8)
Goodwin			264(2)
	Min		36.1 (2)
Ryan	3PT FG		2.0 (14)
•••			
Wertz			
	A/TO Ratio		1.89 (11)

BREY TO STEP DOWN AFTER 23 SEASONS

The University of Notre Dame announced on Jan. 19 that Glenn and Stacey Murphy Head Men's Basketball Coach Mike Brey will step away from the program at the conclusion of the 2022-23 season.

"Mike (Brey) and I have talked often in recent years about a future transition in the program's leadership and during our most recent conversation we reached the mutual conclusion that the end of this season represented the right time," said University Vice President and James E. Rohr Director of Athletics Jack Swarbrick.

"That Mike (Brey) is the winningest coach in the 119year history of Notre Dame men's basketball speaks to his skill as a teacher of the game. His even greater legacy, however, lies in his achievements as an educator and mentor of the young men who played for him. In that sense, he represents this University as well as any coach I have worked with during my time at Notre Dame. And for that reason, I look forward to working with Mike to define his future role within Notre Dame Athletics."

"For over two decades Mike Brey's program has maintained the highest integrity, graduated its student athletes and achieved tremendous success on the court," said Rev. John I. Jenkins, C.S.C., president of the University of Notre Dame. "Despite the many pressures of his sport, he remained at heart a teacher of young men, helping them play at the highest level while growing into adults and preparing for success beyond basketball."

Brey has compiled 481 victories with the Irish, which ranks sixth among active NCAA coaches at their current Division-I schools. Career wise, Brey has achieved a 580-321 (.644) record spanning 28 years at Notre Dame and Delaware. Both his career wins and career games coached rank among the top-20 in active head coaches in Division-I and he's produced 16 20-win seasons at the helm.

Brey has always loved playing at home in front of the Notre Dame students and Irish faithful, and his record backs up that sentiment. Under Brey's guidance, the Irish have gone 314-76 (.805) inside Purcell Pavilion, which ranks as the 15th-most home wins in the country since 2000.

"It has been a great run for me and our program over the past two decades, but it is time for a new voice to lead this group into the future," said Brey. "I want to thank our student-athletes, assistant coaches and support staff who have played such a key role in the culture we have created."

"From Fr. Malloy hiring me, to Fr. Jenkins' guidance and Jack's (Swarbrick) friendship, I leave this place with immense gratitude to the University and I'm proud of everything we've accomplished together. I look forward to working with Jack in any role that can help the Notre

ACC 2022-23			
	Team	ACC Record	Overall Record
	Clemson	9-1	17-4
	Virginia	7-2	15-3
	Miami	7-3	16-4
	North Carolina	7-3	15-6
	Pitt	7-3	14-7
	NC State	6-4	16-5
	Wake Forest	6-4	14-7
	Syracuse	6-4	13-8
	Duke	5-4	14-6
	Florida St	5-5	7-14
	Boston College	4-6	111
	Virginia Tech	2-7	12-8
	Notre Dame	1-9	9-12
	Georgia Tech	1-9	8-12
	Louisville	0-9	2-18

ACC F	ACC PLAYERS OF THE WEEK		
Nov. 15	Nate Laszewski, ND		
Nov. 21	Reece Beekman, Virginia		
Nov. 28	Jarkel Joiner, NC State		
Dec. 5	Justyn Mutts, Virginia Tech		
Dec. 12	Isaiah Wong, Miami		
Dec. 19	Armando Bacot, UNC		
Dec. 27	Isaiah Wong, Miami Blake Hinson, Pitt		
Jan. 2	Hunter Tyson, Clemson Jamarius Burton, Pitt		
Jan. 9	Armando Bacot, UNC		
Jan. 16	Andrew Carr, Wake Forest		
Jan. 23	Armando Bacot, UNC		

ROOKIES OF THE WEEK
Kyle Filipowski, Duke
Judah Mintz, Syracuse
Judah Mintz, Syracuse
Cam Corhen, FSU
Judah Mintz, Syracuse
Mike James, Louisville
Kyle Filipowski, Duke
Kyle Filipowski, Duke

Dame family."

Brey-led Irish squads have reached the NCAA Tournament 13 times, earning 15 victories along the way which ties for the most in program history. Furthermore, Notre Dame was the only school in the nation to earn back-to-back Elite Eight runs in the 2015 and 2016 season.

Brey has also achieved enormous conference success and recognition over the past two decades. A three-time BIG EAST Coach of the Year (2007, 2008, 2011), he finished his tenure in the BIG EAST as the league's fourth all-time winningest coach with 146 wins (now tied for fifth).

Most notably he went 27-7 in 2011 with a perfect 17-0 record at home. As a result he was named the 2011 A.P. Coach of the Year, USBWA Henry Iba Coach of the Year and Basketball Times Coach of the Year.

It didn't take long after joining in the ACC in 2013 for Brey and the Irish to make an impression. In 2015, Notre Dame produced a program record 32-6 and defeated Miami, Duke and North Carolina in Greensboro to claim the 2015 ACC Tournament championship. Since, the Irish made an ACC Tournament semifinal appearance in 2016 and title-game appearance in 2017.

Brey has coached six All-Americans, three conference players of the year, 26 different all-conference selections and two Academic All-Americans. In addition, seven student-athletes fulfilled their dreams of being drafted into the NBA under his watch.

ND vs LOUISVILLE

Less than 2 weeks away from the 10-year anniversary of the famous 5-overtime game between Notre Dame and Louisville, which saw the Irish emerge victorious via the score of 104-101. It'll be a much different story on Saturday with both teams desparate and hungry for an ACC win.

Notre Dame trails the overall series 17-27, but are up at home at 10-8. The two sides last met in South Bend on Feb. 9 of last year, with the Irish taking 63-57. Dane Goodwin recorded a 16-point outing.

THREAT FROM THREE

Notre Dame's offense may struggle from time to time, but you can't argue with the team's three-point shooting ability. The Irish rank 1st in the ACC in made three-pointers per game and 2nd in three-point shooting percentage. They are averaging 9.2 threes per game, which would rank 4th all-time in program history - the program record is 9.7 set by the 19-20 squad. That number ranks 25th in the country. They are converting 37.5 percent from beyond the arc, which checks in 37th nationally.

Over the last 15 games in particular, Notre Dame has knocked down 148 three-pointers (9.9 per game) which leads all Power-Five schools since Nov. 30 and ranks ninth overall.

23 IN '23

Goodwin has found his offensive rhythm and is Notre Dame's best player right now with 9 straight games in double figures. He's amassed 121 points in the last 9 games, averaging 13.4 ppg. He is 49-of-101 (.485) from the field in that stretch.

In 2023 (7 games), Goodwin is averaging 13.6 ppg. Plus, he's also been more active on the glass in 2023 grabbing 45 boards over the last 7 games aka 6.4 rpg.

He had a season high 6 assists to go with his 15 points at Syracuse on Jan. 14. A game prior vs Georgia Tech, he produced a team high 19 points and a career best 12 rebounds. Goodwin connected on a big three in the overtime period to help seal the win.

"THAT WAS MARCUS HAMMOND"

Marcus Hammond is starting to get in a groove as of late and be that guy that Coach Brey thought he could be for the Irish.

Three double-digit scoring performances in the last 4 games. He led the team in scoring in two of them (Syracuse + BC, Jan. 14-17) --> had back-to-back games with a season high in made threes (4+5). Hammond is averaging 13.8 ppg over said 4-game span.

Hammond is also coming off his first double-double of the season, and 5th of his career, with 11 points and 10 rebounds at NC State.

GAMES GETTING AWAY

The Irish have now had three ACC games in which they've garnered double-digit leads, only to succumb to the opponent's rally. Coach Brey has emphasized that this group has to learn, and quickly, how to close out games, especially on the road.

Largest Leads Given Out in Loss This Season

12 at Syracuse (12:54 in 2H), 1/14/23 11 at Florida State (10:41 in 1H), 12/21/22 10 at Boston College (17:53 in 2H), 1/3/23

And what's tough specifically about the Syracuse and Boston College losses was that Notre Dame led for almost the entire game in both. Take this stat - in those two games, Notre Dame led for a combined 63:38 out of the 80 minutes. More on that below

THE ABILITY TO RALLY BUT NOT CLOSE

The game at NC State on Jan. 24 was a rollercoaster and intriguing one. The Irish went down 11 points in the

first half, then rallied to go up 7 and take a halftime lead. They then went down 9 points in the 2nd half to rally to cut it to one before falling 85-82. It marked their highest points total on the road this season.

Much in the same in the losses to Florida State and Boston College the week prior. Against FSU, the Irish twice found themselves down 24 and twice rallied to cut it to a two-possession game, but just couldn't get over that final hump. Against BC, the Irish rallied down 14 points to take a lead in the 2nd half, but ultimately ran into an Eagles team that shot 71.4 percent in the 2nd half to close out the 84-72 win.

A DIFFERENCE OF A FEW POSSESSIONS

A difference in a few possessions - one in each of the following games - Syracuse x2, Florida State, Boston College, NC State.

1st game vs. Syracuse - Down five, with under 1:20 to play, Cormac Ryan and Marcus Hammond recorded back-to-back three-point plays to go up 61-60, but the Orange answered with 14 seconds on the clock. Notre Dame couldn't connect on the buzzer-beater, falling 62-61.

Florida State - With six seconds remaining on the clock down one, Notre Dame ran a great in-bounds play to Wertz but his next pass to an open and sprinting Cormac Ryan was thrown just a tad too high/long as the Seminoles tracked it down and escaped with a 73-72 win. The Irish were on a 6-0 run with two big defensive stands in the final minute before the final play of the game.

Boston College - The Irish led for the first 37:19 of the game but Boston College closed on a 17-4 run to take it 70-63. Notre Dame led 59-53 with 4 minutes remaining. When BC took its first lead at 1:43, 62-61, Notre Dame went 0-3 on its next three possessions.

2nd game at Syracuse - Irish led for a majority, 26:19 in fact, leading as much as 12 points with 12:54 to play. However, the Orange ultimately closed the game on a 24-10 scoring run, stealing the victory from the Irish in the closing minutes. The Irish, who made a season high 15 three-pointers in the contest, suddenly went cold, missing 8 of their last 9 three-pointer attempts.

At NC State - trailing just 73-76 with 1:51 remaining, the Irish recorded an 0-for-4 stretch from the field to see the gap grow to 7 points before falling 82-85.

THE POSITIVES OUT OF SYRACUSE

Offensively, that was one of ND's best games of the season. They converted a season best 15 three-pointers. In fact, they recorded a stretch in which they made 11 of 16 three attempts. But as much as three-ball giveth, the three-ball taketh, as one has to wonder if they

Day of the Week		Miscellaneous	
Sunday	1-2	Vs. top-25	
Monday		Vs. top-10	
Tuesday	3-3	When ranked higher	
Wednesday	3-1	When ranked lower	
Thursday	1-0	Both unranked	
Friday	1-2	In overtime games	
Saturday	0-4		
		Margin of Victory	
Time of Game		1-5 points	
Day games (before 6 pm local time)	1-7	6-10 points	
Night games (6 pm or later local time)	8-5	11-15 points	
		16-20 points	
Location		21+ points	
Home games	9-5		
Road games	0-5	Month	
Neutral site	0-2	November	
		December	
Halftime Score		January	
Leading at the half	9-5	February	
Tied at the half	0-1	March	
Trailing at the half	0-6	April	
		-	
Individual Scoring			
Two or fewer double-figure scorers	0-2	-	
Three double-figure scorers	5-6		
Four double-figure scorers	2-3		
Five or more double-figure scorers	2-1	_	
Dohaunding mayain		-	
Rebounding margin	4.2	-	
More rebounds than opponent	4-2	Statistic	
Same number of rebounds	1.0	Statistic	Nat'
	1-0	- Statistic	Nat'l
	1-0 4-10	-	
Fewer rebounds than opponent		A/TO Ratio	44
Fewer rebounds than opponent Field goal shooting	4-10	A/TO Ratio Fouls/Game	44 8
Fewer rebounds than opponent Field goal shooting Shot higher percentage than opponent		A/TO Ratio	44
Field goal shooting Shot higher percentage than opponent Shot same percentage as opponent	4-10 8-2	A/TO Ratio Fouls/Game	44 8
Field goal shooting Shot higher percentage than opponent Shot same percentage as opponent Shot lower percentage than opponent	4-10 8-2 1-10	A/TO Ratio Fouls/Game FT%	44 8 38
Field goal shooting Shot higher percentage than opponent Shot same percentage as opponent Shot lower percentage than opponent Shot 45% or better	8-2 1-10 6-3	A/TO Ratio Fouls/Game FT% 3PT FG% 3PT Made/Game	44 8 38 37 25
Fewer rebounds than opponent Field goal shooting Shot higher percentage than opponent Shot same percentage as opponent Shot lower percentage than opponent Shot 45% or better Shoot less than 45%	8-2 1-10 6-3 3-9	A/TO Ratio Fouls/Game FT% 3PT FG%	44 8 38 37
Field goal shooting Shot higher percentage than opponent Shot same percentage as opponent Shot lower percentage than opponent Shot lower better Shoot less than 45%	8-2 1-10 6-3	A/TO Ratio Fouls/Game FT% 3PT FG% 3PT Made/Game	44 8 38 37 25
Fewer rebounds than opponent Field goal shooting Shot higher percentage than opponent Shot same percentage as opponent Shot lower percentage than opponent Shot 45% or better Shoot less than 45% Hold opponent under 40%	8-2 1-10 6-3 3-9	A/TO Ratio Fouls/Game FT% 3PT FG% 3PT Made/Game Turnovers/Game	44 8 38 37 25 4
Field goal shooting Shot higher percentage than opponent Shot same percentage as opponent Shot lower percentage than opponent Shot 145% or better Shoot less than 45% Hold opponent under 40%	8-2 1-10 6-3 3-9	A/TO Ratio Fouls/Game FT% 3PT FG% 3PT Made/Game	44 8 38 37 25 4
Fewer rebounds than opponent Field goal shooting Shot higher percentage than opponent Shot same percentage as opponent Shot lower percentage than opponent Shot 45% or better Shoot less than 45% Hold opponent under 40% Free-throw margin Make more free-throws than opponent	8-2 1-10 6-3 3-9 2-0	A/TO Ratio Fouls/Game FT% 3PT FG% 3PT Made/Game Turnovers/Game	44 8 38 37 25 4
Field goal shooting Shot higher percentage than opponent Shot same percentage as opponent Shot lower percentage than opponent Shot 45% or better Shoot less than 45% Hold opponent under 40% Free-throw margin Make more free-throws than opponent Make same number of free-throws	8-2 1-10 6-3 3-9 2-0	A/TO Ratio Fouls/Game FT% 3PT FG% 3PT Made/Game Turnovers/Game	44 8 38 37 25 4
Field goal shooting Shot higher percentage than opponent Shot same percentage as opponent Shot lower percentage than opponent Shot 45% or better Shoot less than 45% Hold opponent under 40% Free-throw margin Make more free-throws than opponent Make same number of free-throws	8-2 1-10 6-3 3-9 2-0	A/TO Ratio Fouls/Game FT% 3PT FG% 3PT Made/Game Turnovers/Game	44 8 38 37 25 4 Playe
Field goal shooting Shot higher percentage than opponent Shot same percentage as opponent Shot lower percentage than opponent Shot 45% or better Shoot less than 45% Hold opponent under 40% Free-throw margin Make more free-throws than opponent Make same number of free-throws Make fewer free-throws than opponent	8-2 1-10 6-3 3-9 2-0	A/TO Ratio Fouls/Game FT% 3PT FG% 3PT Made/Game Turnovers/Game Statistic Def Reb/Game	44 8 38 37 25 4 Play:
Field goal shooting Shot higher percentage than opponent Shot same percentage as opponent Shot lower percentage than opponent Shot 45% or better Shoot less than 45% Hold opponent under 40% Free-throw margin Make more free-throws than opponent Make same number of free-throws Make fewer free-throws than opponent	8-2 1-10 6-3 3-9 2-0 7-2	A/TO Ratio Fouls/Game FT% 3PT FG% 3PT Made/Game Turnovers/Game Statistic Def Reb/Game FT%	44 8 38 37 25 4 Play:
Field goal shooting Shot higher percentage than opponent Shot same percentage as opponent Shot lower percentage than opponent Shot 16% or better Shoot less than 45% Hold opponent under 40% Free-throw margin Make more free-throws than opponent Make same number of free-throws Make fewer free-throws than opponent Turnovers Commit fewer turnovers	8-2 1-10 6-3 3-9 2-0 7-2 2-10	A/TO Ratio Fouls/Game FT% 3PT FG% 3PT Made/Game Turnovers/Game Statistic Def Reb/Game FT%	44 8 38 37 25 4 Play:
Field goal shooting Shot higher percentage than opponent Shot same percentage as opponent Shot lower percentage than opponent Shot lower percentage than opponent Shot less than 45% Hold opponent under 40% Free-throw margin Make more free-throws than opponent Make same number of free-throws Make fewer free-throws than opponent Turnovers Commit fewer turnovers Commit same number of turnovers	8-2 1-10 6-3 3-9 2-0 7-2	A/TO Ratio Fouls/Game FT% 3PT FG% 3PT Made/Game Turnovers/Game Statistic Def Reb/Game FT%	44 8 38 37 25 4 Play:
Field goal shooting Shot higher percentage than opponent Shot same percentage as opponent Shot lower percentage than opponent Shot lower percentage than opponent Shot less than 45% Hold opponent under 40% Free-throw margin Make more free-throws than opponent Make same number of free-throws Make fewer free-throws than opponent Turnovers Commit fewer turnovers Commit same number of turnovers	8-2 1-10 6-3 3-9 2-0 7-2 2-10 5-4 1-2	A/TO Ratio Fouls/Game FT% 3PT FG% 3PT Made/Game Turnovers/Game Statistic Def Reb/Game FT%	44 8 38 37 25 4 Play:
Field goal shooting Shot higher percentage than opponent Shot same percentage as opponent Shot lower percentage than opponent Shot 45% or better Shoot less than 45% Hold opponent under 40% Free-throw margin Make more free-throws than opponent Make same number of free-throws Make fewer free-throws than opponent Turnovers Commit fewer turnovers Commit more turnovers Commit more turnovers Uniform Combinations	8-2 1-10 6-3 3-9 2-0 7-2 2-10 5-4 1-2	A/TO Ratio Fouls/Game FT% 3PT FG% 3PT Made/Game Turnovers/Game Statistic Def Reb/Game FT%	44 8 38 37 25 4 Play:
Field goal shooting Shot higher percentage than opponent Shot same percentage as opponent Shot lower percentage than opponent Shot 45% or better Shoot less than 45% Hold opponent under 40% Free-throw margin Make more free-throws than opponent Make same number of free-throws Make fewer free-throws than opponent Turnovers Commit fewer turnovers Commit more turnovers Commit more turnovers Uniform Combinations	8-2 1-10 6-3 3-9 2-0 7-2 2-10 5-4 1-2	A/TO Ratio Fouls/Game FT% 3PT FG% 3PT Made/Game Turnovers/Game Statistic Def Reb/Game FT%	44 8 38 37 25 4 Play:
Field goal shooting Shot higher percentage than opponent Shot same percentage as opponent Shot lower percentage than opponent Shot lower percentage than opponent Shot less than 45% Hold opponent under 40% Free-throw margin Make more free-throws than opponent Make same number of free-throws Make fewer free-throws than opponent Turnovers Commit fewer turnovers Commit same number of turnovers Commit more turnovers	8-2 1-10 6-3 3-9 2-0 7-2 2-10 5-4 1-2 3-6	A/TO Ratio Fouls/Game FT% 3PT FG% 3PT Made/Game Turnovers/Game Statistic Def Reb/Game FT%	44 8 38 37 25 4 Player Nate I
Field goal shooting Shot higher percentage than opponent Shot same percentage as opponent Shot 45% or better Shoot less than 45% Hold opponent under 40% Free-throw margin Make more free-throws than opponent Make same number of free-throws Make fewer free-throws than opponent Turnovers Commit fewer turnovers Commit more turnovers Commit more turnovers Uniform Combinations White jerseys with gold	4-10 8-2 1-10 6-3 3-9 2-0 7-2 2-10 5-4 1-2 3-6	A/TO Ratio Fouls/Game FT% 3PT FG% 3PT Made/Game Turnovers/Game Statistic Def Reb/Game FT%	8 38 37 25

Miscellaneous	
Vs. top-25	1-1
√s. top-10	
When ranked higher	
When ranked lower	1-1
Both unranked	8-11
n overtime games	1-0
Margin of Victory	
1-5 points	3-4
5-10 points	2-1
11-15 points	1-6
16-20 points	3-1
21+ points	
Month	
November	6-1
December	2-5
lanuary	1-6
- ebruary	
Varch	

NCAA NATIONAL RANKINGS					
Statistic	Nat'l Rank	Conf Rank	Value	National Leader	Value
A/TO Ratio	44	6	1.30	Virginia	1.78
Fouls/Game	8	1	13.5	Butler	12.9
FT%	38	4	.754	Villanova	.832
3PT FG%	37	2	.375	Utah St	.421
3PT Made/Game	25	1	9.2	Cornell	11.7
Turnovers/Game	4	2	9.4	Penn St	8.7
Statistic	Player	Nat'l	Value	National Leader	Value
		Rank			
Def Reb/Game	Nate Laszewski	36	6.5		
FT%	Nate Lasewski	56	.861		
Minutes/Game	Dane Goodwin	22	36:04		

	GAME BY GAME STARTING LINEUPS						
DATE	<u>OPPONENT</u>	LINEUP					RECORD
11/10	Radford	Wertz	Starling	Ryan	Goodwin	Laszewski	1-0
11/13	Youngstown St	Wertz	Starling	Ryan	Goodwin	Laszweski	2-0
11/16	Southern Indiana	Wertz	Starling	Ryan	Goodwin	Laszewski	3-0
11/18	Lipscomb	Wertz	Starling	Ryan	Goodwin	Laszewski	4-0
11/22	Bowling Green	Wertz	Starling	Ryan	Goodwin	Laszewski	5-0
11/25	St Bonaventure	Wertz	Starling	Ryan	Goodwin	Laszewski	5-1
11/30	Michigan St	Wertz	Starling	Ryan	Goodwin	Laszewski	6-1
12/3	Syracuse	Wertz	Starling	Ryan	Goodwin	Laszewski	6-2
12/7	Boston U	Wertz	Starling	Ryan	Goodwin	Laszewski	7-2
12/11	Marquette	Wertz	Starling	Ryan	Goodwin	Laszewski	7-3
12/18	Georgia	Wertz	Starling	Ryan	Goodwin	Laszewski	7-4
12/21	Florida St	Wertz	Starling	Ryan	Goodwin	Laszewski	7-5
12/27	Jacksonville	Wertz	Starling	Ryan	Goodwin	Laszewski	8-5
12/30	Miami	Wertz	Starling	Ryan	Goodwin	Laszewski	8-6
1/3	Boston College	Wertz	Starling	Ryan	Goodwin	Laszewski	8-7
1/7	North Carolina	Hammond	Starling	Ryan	Goodwin	Laszewski	0-1
1/10	Georgia Tech	Wertz	Hammond	Ryan	Goodwin	Laszewski	1-0
1/14	Syracuse	Wertz	Starling	Ryan	Goodwin	Laszewski	8-8
1/17	Florida State	Wertz	Starling	Ryan	Goodwin	Laszewski	8-9
1/21	Boston College	Hammond	Starling	Ryan	Goodwin	Laszewski	0-2
1/24	NC State	Hammond	Starling	Ryan	Goodwin	Laszewski	0-3

Season/Career Start Totals

scason/ career start rotals					
Player	2022-23	Career	Streak		
Goodwin	21	85			
Laszewski	21	79			
Ryan	21	76			
Wertz	18	32			
Starling	20	20	4		
Hammond	4	89	2		

Record When Starting

Player	2022-23	ND Career
Goodwin	9-12	
Laszewski	9-12	
Ryan	9-12	
Wertz	9-9	
Starling	8-12	8-12
Hammond	1-3	1-3

could have gotten a few more - for the Irish missed on 8 of their last 9 three attempts of the game.

Next, the Irish dished out a season high 21 assists on 27 made baskets. Plus, they didn't turn the ball over, only committing five in the game.

Four different Irish had at least three treys - Laszewski, Wertz, Hammond and Goodwin.

VOCAL LEADER - RYAN

A three-time captain, Ryan used his voice and his leadership ability to rally the Irish in a huddle down seven with 2:30 to go against Georgia Tech on Jan. 10.

"C-Mac's huddle," said Brey. "Coach didn't need to say anything. The guys react to him. He was unbelievable. Cormac wants it so bad. He's invested so much."

Notre Dame then closed regulation on a 9-2 run to tie the game at 65-all to force overtime, where they ultimately won it 73-72.

"Cormac kind of lit a fire under us and I think that certainly helped," Goodwin said. "He just kind of got into us. It happens. That's what a veteran leader should do. I think we responded well and I think we responded how we should have."

BREY IN OVERTIME

Coach Brey and the Irish have been a force in overtime games the past couple of years. With the 73-72 OT victory over Georgia Tech on Jan. 10, the Irish have now won four straight overtime games and five of their last six - which dates back to Toledo on Jan. 21, 2019.

Overall, Brey is 26-13 in overtime, with a .667 winning percentage. Or how about this stat - he's 23-6 in his last 29 OT games. A full list can be found in his bio in the notes.

WINS VS LOSSES

The stats that stick out:

- Points ND is averaging 75.6 ppg in wins versus 66.7 in losses. Defensively, allowing 66 in wins vs. 76.0 in losses.
- FG% shooting 48.8 percent in wins vs. 42.7 percent in losses
- FT Made ND is averaging 12.9 makes in wins vs. 8.2 in losses. In fact, in losses, opponents have made more free throws (163) than Notre Dame has even attempted (140).

NOTRE NOTABLES

The Irish currently rank in the top-10 in two statistical categories. Their highest ranking - 4th in turnovers per

game, only surrendering 9.4 per game. Penn State leads there with 8.8.

They rank 8th in least amount of fouls per game with 13.5. That has been a Coach Brey staple for awhile. In the last 12 years, Notre Dame has only failed to finish among the top 10 in least amount of personal fouls committed just once. They have also led the country in least amount of personal fouls five times.

Next, they rank 25th in made three-pointers per game, averaging 9.2. That number leads the ACC.

STAR(LING) FRESHMAN

All the talk about the grad school vets but there's a freshmen named JJ Starling looking to make a name for himself in the collegiate landscape.

Starling, who was ranked 18th by ESPN and was the highest ranked ND recruit since at least 2007 (when ESPN recruiting database began), is off to a solid start - averaging 12.0 ppg. In fact, if the season ended today, JJ's 12.0 ppg would rank 10th all-time at ND for a freshmen.

He ranks 3rd in scoring amongst ACC freshmen. The top two spots belong to Duke's Kyle Filipowski and Syracuse's Judah Mintz. All-in-all, they're the only 3 ACC freshmen in double figures.

BREY ERA - STILL TOPS IN A/TO RATIO

Since 2000-01 (first year of the Mike Brey era), Notre Dame has led the NCAA in assist/turnover ratio (1.44).

In his now 23 years patrolling the sidelines, Coach Brey's teams have developed certain tenets they can be counted on to display — take care of the ball, defend without fouling, shot making and free throw percentage. Those traits are reflected in Notre Dame's statistical rankings, compared to all NCAA teams and the ACC, since the Brey era began. See the table below.

NCAA Statistical Ranking Since 2000-01	ACC Rank	Statistic	ND Number
1	1	Assist/Turnover Ratio	1.44
1	1	Least Amount Of Fouls Per Game	14.9
3	1	Least Amount Of Turnovers Per Game	10.9
6	2	Assists Per Game	15.7
9	1	Free Throw Percentage	.733
9	2	Assists Per Field Goals Made	.602

10	1	Three Point Field	8.2
		Goals Made Per	
		Game	

IRISH CLIMBING 1,000-POINT SCOREERS LIST

With the additions of Dane Goodwin and Nate Laszewski to Notre Dame's 1,000-point scorers club, the lrish program total bumped to 67. Notre Dame is now in a three-way tie alongside Duke and Villanova for producing the most 1000-point scorers of any program. Louisville sits in second with 69 and UNC the top spot with 79.

Of those 67, 26 of those players having been recruited by Mike Brey and exhausted their eligibility (or turned professional early).

School	All-Time 1,000 Point Scorers
North Carolina	79
Louisville	69
NOTRE DAME	67
Duke	67
Villanova	67
Syracuse	65
Kansas	65
Kentucky	60
Ohio St	60

NOTRE DAME CAREER GAMES PLAYED

Rank	Player	Year	Number		
1.	Dane Goodwin	2018-present	147		
2.	Nate Laszewski	2018-present	146		
3.	Rex Pflueger	2015-20	141		
4.	Pat Connaughton	2011-15	139		
5.	Steve Vasturia	2013-17	137		

	NOTRE DAME CAREER 3FGM LEADERBOARD				
Rank	Player	Year	Number		
5.	Pat Connaughton	2011-15	268		
6.	David Graves	1998-02	259		
7.	Ryan Hoover	1992-96	248		
8.	T.J. Gibbs	2016-20	241		
9.	Chris Quinn	2002-05	239		
10.	Prentiss Hubb	2018-22	236		
11.	V.J. Beachem	2013-17	228		
12.	Dane Goodwin	2018-22	216		
	Nate Laszewski	2018-22	214		
14.	Matt Farrell	2014-18	191		

Leading Scorer - season		
Nate Laszewski	6	
Dane Goodwin	5	
JJ Starling	3	
Marcus Hammond	3	
Cormac Ryan	3	
Trey Wertz	2	

Leading Rebounder

Nate Laszewski	13	
Dane Goodwin	5	
Cormac Ryan	4	
Ven-Allen Lubin	2	
JJ Starling	2	
Marcus Hammond	1	

Leader in Assists

Trey Wertz	11	
Cormac Ryan	7	
Dane Goodwin	6	
Marcus Hammond	4	
JJ Starling	3	
Nate Laszewski	2	

20-Point Scoring Games

Opponents	11	
Notre Dame	12	
Nate Laszewski	5	
Cormac Ryan	2	
Dane Goodwin	2	
JJ Starling	2	
Trey Wertz	1	

30-Point Scoring Games

Opponents	0
Notre Dame	0

Tip-Offs Controlled

Opponents	13	_
Notre Dame	8	
Nate Laszewski	8-21	Τ

First Score

Opponents	15	
Notre Dame	6	
JJ Starling	3	
Nate Laszewski	2	
Cormac Ryan	1	

Runs of 10 or Better

Opponents	6
Notre Dame	8

Largest Halftime Lead

18, vs #20 Michigan St, 11/30/22

Largest Halftime Deficit

13 at North Carolina, 1/7/23

Largest Lead

23 vs #20 Michigan St (1:08 in 2H), 11/30/22

Largest Deficit

24 vs Florida State (11:05 in 1H), 1/17/23

Largest Deficit Overcome to Win

9 vs Radford (10:23 in 2H), 11/10/22

Largest Lead Given Out in Loss

12 at Syracuse (12:54 in 2H), 1/14/23 11 at Florida State (10:41 in 1H), 12/21/22 10 at Boston College (17:53 in 2H), 1/3/23

Most Consecutive Points

17 vs Bowling Green, 11/22/22

Most Consecutive Points (Opponent)

15 vs Boston College, 1/21/23

Double-Figure Points

Player	2022-23	Career	
JJ Starling	15	15	
Dane Goodwin	15	88	
Nate Laszewski	13	66	
Cormac Ryan	12	48	
Trey Wertz	8	54	
Marcus Hammond	5	72	
Ven-Allen Lubin	4	4	

Double-Figure Rebounds

Player	2022-23	Career	
Nate Laszewski	4	15	
Ven-Allen Lubin	1	1	
Dane Goodwin	1	5	
Marcus Hammond	1	6	

5-5-5 Games

(aka "Stat Sheet Stuffers")

Player	2022-23	Career	
Cormac Ryan	1	1	

Double-Doubles

Player	2022-23	Career	
Nate Laszewski	4	13	
Ven-Allen Lubin	1	1	
Dane Goodwin	1	5	
Marcus Hammond	1	5	

Season Point Totals

Date	Opp.	OffT0	Paint	2ndCh	FBreak	Bench
11/10	Radford	6 / 18	32 / 36	5/8	2/2	6/35
11/13	Youngstown St	11 / 16	44 / 48	6 / 11	4/6	9/20
11/16	Southern Ind	10 / 14	26/30	10 / 12	0/7	7/22
11/18	Lipscomb	13 / 5	22 / 42	6/4	0/0	0 / 19
11/22	Bowling Green	13 / 4	44/34	5/9	11/9	13 / 17
11/25	St Bonaventure	8/8	30 / 18	9/9	0/6	10/8
11/30	Michigan St	10/6	26 / 26	0/6	5/4	4/6
12/3	Syracuse	6 / 13	18 / 34	17 / 8	0/4	16 / 7
12/7	Boston	14 / 12	22 / 24	14 / 6	11/5	11/32
12/11	Marquette	7 / 10	22 / 50	7 / 22	2/2	12 / 7
12/18	Georgia	17 / 17	22 / 40	5 / 11	10 / 14	4 / 27
12/21	Florida St	7/8	34/36	4/8	8/6	11 / 1
12/27	Jacksonville	17 / 5	34 / 20	6/4	7/2	19 / 15
12/30	Miami	7 / 25	30 / 42	10/9	0 / 10	17 / 6
1/3	Boston College	6/4	24 / 38	4/7	5/8	8 / 19
1/7	North Carolina	12 / 13	26 / 36	9 / 12	4/9	12 / 22
1/10	Georgia Tech	18 / 17	28 / 32	6 / 14	4/6	16 / 37
1/14	Syracuse	5/7	20 / 36	8 / 16	5/4	23 / 22
1/17	Florida St	14 / 10	30 / 28	9/4	7/8	20 / 12
1/21	Boston College	12 / 11	16 / 28	7 / 10	5 / 10	7 / 16
1/24	NC State	0 / 18	34 / 40	7 / 10	9 / 18	16 / 15

* Notre Dame is listed first in each column

Points Off Turnovers

	Total	Average	
Notre Dame	209	10.0	
Opponents	253	12.0	

Points in the Paint

	Total	Average	
Notre Dame	584	27.8	
Opponents	718	34.7	

Second Chance Points

	Total	Average	
Notre Dame	154	7.3	
Opponents	200	9.5	

Fast Break Points

	Total	Average
Notre Dame	98	4.7
Opponents	140	6.7

Bench Scoring

	Total	Average	
Notre Dame	241	11.5	
Opponents	369	17.6	



MIKE BREY

GLENN & STACEY MURHPY HEAD COACH
23RD SEASON AT NOTRE DAME
28TH OVERALL AS HEAD COACH

BREY BIO

"He is so normal, he is abnormal," ESPN analyst Seth Greenberg often says about Glenn and Stacey Murphy Head Men's Basketball Coach Mike Brey. Perennially voted as one of the most likeable and easy-to-work-with coaches in college basketball, Brey's accomplishments — both on and off the court — are anything but normal.

Entering his 23rd year on the Notre Dame sidelines for the 2022-23 season, Brey is the all-time winningest men's basketball coach in school history while becoming the only Irish head coach to reach 400 victories under the Golden Dome.

Brey has accumulated 481 wins at Notre Dame and 580 in his career. His 481 ND victories ranks sixth among NCAA active coaches for wins at current Division I school. Overall, his 580 career wins ranks 17th among active Division I head coaches.

Brey has led the Irish through the program's most sustained period of excellence since his hiring in July 2000. Under his leadership, Notre Dame has competed in the postseason 18 of 21 seasons with 13 NCAA tournament berths, three Sweet 16 trips, two Elite Eight appearances and a 2015 ACC Championship.

The Irish have sustained a lot of success over the last decade. Notre Dame was the only school in the nation to make back-to-back appearances in the NCAA Championship Elite Eight at the end of the 2015 and 2016 seasons, claimed an Atlantic Coast Conference title in 2015 and has made two ACC title game appearances since joining the league at the start of the 2013-14 season.

Brey is coming off a big year in which the 2021-22 squad put Notre Dame back in the spotlight, finishing 2nd in the ACC with a 15-5 mark and earning an at-large bid to the NCAA Tournament. With two victories in the Big Dance, Brey now boasts 15 for his career at Notre Dame, which ties Digger Phelps for the most. Brey also recruited his first one-and-done in Blake Wesley, who was drafted in the first round of the 2022 NBA Draft. The recruiting momentum continued with landing the 15th best class in the country and the program's highest-ranked recruit ever in JJ Starling.

Brey was named head coach at Notre Dame on July 14, 2000. In his first season with the Irish, he led the team to the 2001 BIG EAST West Division championship and quickly established his program as one of the best in the BIG EAST.

Notre Dame finished in the top five of the final BIG EAST conference standings eight times in 13 seasons, advancing to the conference tournament semifinals six times. Brey finished his time in the BIG EAST Conference fourth on the all-time wins list (he is currently tied for fifth).

Notre Dame moved to the Atlantic Coast Conference for the 2013-14 season and after a single season of adjustment, Brey quickly established that the Irish were ready to compete in the best basketball conference in the nation.

The 2014-15 team compiled a program-best 32-6 overall record, eventually advancing to the NCAA Elite Eight. It was on 'Tobacco Road,' however, that the Irish announced their presence to the new league by defeating Miami (FL), Duke and North Carolina in the Greensboro Coliseum to claim the 2015 ACC Championship.

Since that first 2015 ACC crown, Notre Dame appeared in the conference tournament final (2017) and semifinal (2016) to further reinforce its position as a yearly contender.

In 2011, Brey was the recipient of both the Associated Press and the Henry Iba/USBWA National Coach of the Year award after leading the Irish to a 27-7 record, perfect 17-0 record at home and finishing second in the BIG EAST. Brey also was named the BIG EAST Coach of the Year in 2007 and 2008.

Before arriving at Notre Dame, Brey was the head basketball coach at the University of Delaware, where he compiled a 99-52 mark from 1995-2000 and won America East Co-Coach of the Year honors in 1998.

Leading into his time at Delaware, he was an assistant coach at Duke University. During his eight years at Duke, the Blue Devils advanced to the Final Four six times and won back-to-back national championships in 1991 and 1992.



Prior to entering the collegiate ranks, Brey played for and coached with legendary high school coach Morgan Wootten at DeMatha High School. He played two years at DeMatha, helping the Stags to a 55-9 record. After his graduation from George Washington, Brey spent five seasons as an assistant coach at his high school alma mater, helping DeMatha compile a 139-22 record, four league titles and a No. 1 ranking by USA Today in 1984.

Brey serves on the Coaches vs. Cancer National Council and has helped raise over three million dollars for the organization. He also has partnered with the American Heart Association to create the Men of Heart initiative, raising funds and awareness for men's heart health. Brey is on the National Advisory Board of the Positive Coaching Alliance. He has also been inducted into the University of Delaware and the George Washington University Athletics Halls of Fame.

In 2019-20, Brey assumed the presidency of the National Association of Basketball Coaches.

AN ATHLETIC FAMILY

Brey was a standout guard in his collegiate playing days, competing for three seasons at Northwestern Louisiana State (now Northwestern State) from 1977-80. He led the team in assists and steals all three years and still ranks among the top 10 in career assists at Northwestern State. He played his final collegiate season at George Washington in 1980-81 after sitting out the 1979-80 season as a transfer. He averaged 5.0 points and 4.8 rebounds per game for the Colonials, serving as team captain and eventually earning the team's Most Valuable Player Award.

Brey comes from an athletic family of educators. His late father, Paul, was a high school athletics director in Maryland while his mother, the late Betty Mullen, was the women's swimming coach at George Washington.

Betty was perhaps the family's most accomplished athlete, as she attended Purdue University and swam for the AAU team in West Lafayette, Indiana. For a time, she held a world record in the butterfly events and competed for the United States at the 1956 Olympics in Melbourne, Australia. Betty's brother, Jack Mullen, played guard at Duke University and was a member of the school's first ACC championship team in 1950.

Brey's mother passed away on March 21, 2015, hours before Notre Dame defeated Butler 67-64 in overtime of the NCAA Tournament in Pittsburgh. He coached the game that night as a tribute to his mother and the inspiration she provided to him throughout his career, with the Irish team only learning of his mother's passing after the conclusion of the game. Brey's father, Paul, passed away on Dec. 20, 2015.

Brey's younger sister, Brenda, swam competitively at LSU and is a physical education teacher in the Rockville, Maryland, area. His younger brother, Shane, was a high school standout at Walter Johnson High School in Bethesda, Maryland.

Born March 22, 1959, Brey is a 1982 graduate of George Washington with a degree in physical education. He has two children — Kyle and Callie — a granddaughter, Olivia Marie, and two grandsons, Jude and Wes. Kyle was a tight end and fullback for the University of Buffalo from 2006-09, then moved into the coaching ranks as a quality control coach at Kansas, Youngstown State and Ohio State. He is currently the head football coach of the Varsity Team at IMG Academy in Bradenton, Florida.

MIKE BREY, GLENN AND STACEY MURPHY HEAD MEN'S BASKETBALL COACH

22nd Season at ND | George Washington '82 | Career Record: 580-323 | ND Record: 481-271

IN OVERTIME

HONORS AND AWARDS

- 2011 AP, Henry Iba, Basketball Times, CollegeInsider.com National Coach of the Year
- 2007, 2008 & 2011 BIG EAST Coach of the Year
- 2008 Inaugural Skip Prosser Award
- 2006 University of Notre Dame Honorary Monogram
- George Washington and Delaware Athletics Hall of Fame

TEAM ACCOMPLISHMENTS

- 2015 ACC Champions
- 2015 & 2016 NCAA Elite Eight
- 15 NCAA Championship Appearances (13 at Notre Dame)
- 21 Postseason Appearances Notre Dame: 13 NCAA, 5 NIT | Delaware: 2 NCAA, 1 NIT
- 3 Conference Players of the Year

NCAA STATISTICAL SINGLE-SEASON CHAMPION

2008	Assists	18.4
2009	Assist/Turnover	1.75
2009	Fewest Turnovers	9.53
2012	Fewest Personal Fouls	13.82
2017	Free Throw %	80.0
2018	Fewest Personal Fouls	13.06
2019	Fewest Personal Fouls	13.80
2020	Fewest Personal Fouls	12.4
2020	Assist/Turnover	1.68
2020	Fewest Total Fouls	394

IN GAMES DECIDED BY ...

1 point	24-21
2 points	16-23
3 points	28-27
4 points	23-16
5 points	21-18
6 points	22-15
7 points	28-21
8 points	22-16
9 points	18-8
10 points	23-12
11-15 points	83-81
16-20 points	49-23
21-30 points	66-14
31-40 points	42-1
41-50 points	14-1
50+points	1-0
Total	481-271

Team	Date	W/L	ND	Орр	OTs
at Georgetown	2/9/02	W	116	111	4
at Boston College	1/25/03	W	101	96	1
Georgetown	2/1/03	W	93	92	2
at Pittsburgh	1/4/06	L	97	100	2
Georgetown	1/24/06	L	82	85	2
at Louisville	2/4/06	L	86	89	1
at Connecticut	2/21/06	L	74	75	1
at Michigan	3/20/06	L	84	87	2
Providence	1/31/08	W	81	74	1
at Louisville	1/12/09	L	73	87	1
at Louisville	2/17/10	L	89	91	2
at Marquette	3/6/10	W	63	60	1
vs. Georgia	11/25/10	W	89	83	2
Louisville	2/9/11	W	89	79	1
vs. Louisville	3/11/11	L	77	83	1
at Louisville	1/7/12	W	67	65	2
at Villanova	2/18/12	W	74	70	1
vs. USF	3/8/12	W	57	53	1
vs. Saint Joseph's	11/16/12	L	70	79	1
at DePaul	2/2/13	W	79	71	1
Louisville	2/9/13	W	104	101	5
DePaul	2/13/13	W	82	78	1
Canisius	12/29/13	W	87	81	1
Boston College	2/1/14	W	76	73	1
Clemson	2/11/14	W	68	64	2
Pittsburgh	3/1/14	L	81	85	1
Michigan State	12/3/14	W	79	78	1
Georgia Tech	1/3/15	W	83	76	2
at NC State	1/25/15	W	81	78	1
vs. Butler	3/21/15	W	67	64	1
vs. Duke	3/10/16	W	84	79	1
at Pittsburgh	12/31/16	W	78	77	1
vs. Indiana	12/16/17	L	77	80	1
Louisville	1/16/18	L	78	82	2
Toledo	1/21/19	W	64	62	1
at Virginia	2/11/20	L	49	50	1
at Georgia Tech	1/8/22	W	72	68	1
Boston College	2/16/22	W	99	95	1
vs. Rutgers	3/16/22	W	89	87	2
Georgia Tech	1/10/23	W	73	72	1
Total		26-13	.667		

MIKE BREY YEAR-BY-YEAR AT NOTRE DAME - QF - Quarterfinals | SF - Semifinals | F - Finalist | C - Champion

Year	Conference	Overall	Home	Away	Neutral	Conference	Ranked Teams	As Ranked Team	Conf. Finish	Conference Tournament	Post Season
2000-01	Big East	20-10	12-4	6-4	2-2	11-5	4-2	16-10	1st - West	0-1 - QF	NCAA: 1-1 - 2nd Round
2001-02	Big East	22-11	9-4	8-4	5-3	10-6	3-6	0-0	2nd - West	1-1 - SF	NCAA: 1-1 - 2nd Round
2002-03	Big East	24-10	14-2	4-5	6-3	10-6	5-6	16-9	t-3rd - West	0-1 - QF	NCAA: 2-1 - Sweet 16
2003-04	Big East	19-13	11-7	6-5	2-1	9-7	2-7	2-2	7th	1-1 - QF	NIT: 2-1 - QF
2004-05	Big East	17-12	13-5	4-6	0-1	9-7	2-5	3-1	6th	0-1	NIT: 0-1
2005-06	Big East	16-14	12-5	4-7	0-2	6-10	1-7	0-0	t-11th	0-1	NIT: 1-1 - 2nd Round
2006-07	Big East	24-8	18-0	3-5	3-3	11-5	3-2	15-7	4th	1-1 - SF	NCAA: 0-1
2007-08	Big East	25-8	17-0	5-4	3-4	14-4	2-6	10-4	t-2nd	0-1 - QF	NCAA: 1-1 - 2nd Round
2008-09	Big East	21-15	15-3	3-8	3-4	8-10	3-9	12-8	t-9th	1-1 - QF	NIT: 3-1 - SF
2009-10	Big East	23-12	17-3	3-6	3-3	10-8	4-4	2-1	t-7th	2-1 - SF	NCAA: 0-1
2010-11	Big East	27-7	17-0	5-4	5-3	14-4	8-3	19-6	2nd	1-1 - SF	NCAA: 1-1 - 2nd Round
2011-12	Big East	22-12	16-1	5-5	1-6	13-5	5-5	5-3	3rd	1-1 - SF	NCAA: 0-1
2012-13	Big East	25-10	17-2	4-5	4-3	11-7	5-4	19-10	t-5th	2-1 - SF	NCAA: 0-1
2013-14	ACC	15-17	13-6	1-9	1-2	6-12	1-5	2-1	t-11th	0-1	-
2014-15	ACC	32-6	17-2	7-2	8-2	14-4	8-3	24-5	3rd	3-0 - C	NCAA: 3-1 - Elite Eight
2015-16	ACC	24-12	14-2	5-5	5-5	11-7	4-6	6-5	4th	1-1 - SF	NCAA: 3-1 - Elite Eight
2016-17	ACC	26-10	16-2	5-4	5-4	12-6	4-11	18-10	t-2nd	2-1 - F	NCAA: 1-1 - 2nd Round
2017-18	ACC	21-15	11-6	5-7	5-2	8-10	1-6	8-5	10th	2-1 - QF	NIT: 1-1 - 2nd Round
2018-19	ACC	14-19	11-8	1-9	2-2	3-15	0-9	0-0	15th	1-1 - 2nd Round	-
2019-20	ACC	20-12	15-4	4-7	1-1	10-10	0-2	0-0	7th	1-0	N/A
2020-21	ACC	11-15	6-5	4-8	1-2	7-11	1-7	0-0	11th	1-1	-
2021-22	ACC	24-11	14-1	7-5	3-5	15-5	1-2	0-0	2nd	0-1 - QF	NCAA: 2-1 - Second Round
2022-23	ACC	9-11	9-5	0-5	0-2	1-9	1-1				
Totals		481-271 (.640)	314-76 (.801)	99-127 (.438)	68-66 (.508)	ACC: 87-89 (.494)	70-113 (.383)	177-87 (.661)		ACC: 11-7 (.611)	NCAA: 15-13 (.536)

NOTRE DAME MEN'S BASKETBALL COACHING HISTORY

Coach	Wins	Losses	Ties	%	Games	NCAA App	NCAA Ws	Seasons	Seasons Coached
MIKE BREY	481	271	0	.640	752	13	15	23	2000-01 — current
Digger Phelps	393	197	0	.666	590	14	15	20	1971-72 — 1990-91
George E. Keogan	332	100	1	.767	433	0	0	20	1923-24 — 1942-43
John Jordan	199	131	0	.603	330	6	8	13	1951-52 — 1963-64
John Dee	116	80	0	.592	196	4	2	7	1964-65 — 1970-71
John MacLeod	106	124	0	.461	230	0	0	8	1991-92 —1998-99
Moose Krause	87	48	0	.644	135	0	0	6	1943-44, 1946-47 — 1950-51
Bertram Maris	78	20	0	.780	98	0	0	5	1907-08 1911-12
Jesse Harper	46	30	0	.605	76	0	0	6	1913-14 — 1918-19

NCAA ACTIVE COACHING WINS AT CURRENT DIVISION I SCHOOL

as of Oct. 31, 2022

	Wins	Coach	School
1.	997	Jim Boeheim	Syracuse
2.	662	Greg Kampe	Oakland
3.	662	Tom Izzo	Michigan State
4.	654	Mark Few	Gonzaga
5.	545	Bill Self	Kansas
6.	472	MIKE BREY	Notre Dame

NCAA DIVISION I ACTIVE COACHING WINS

as of Oct. 31, 2022

	Wins	Coach	School
1.	997	Jim Boeheim	Syracuse
2.	914	Bob Huggins	Akron, Cincinnati, Kansas State, West Virginia
3.	814	Cliff Ellis	Coastal Carolina, Clemson, Auburn, South Alabama
4.	766	John Calipari	Kentucky, Massachusetts, Memphis
5.	752	Bill Self	Illinois (78), Kansas, Oral Roberts (55), Tulsa (74)
6.	749	Rick Barnes	Clemson, George Mason, Providence, Tennessee , Texas
7.	708	Dana Altman	Creighton, Kansas State, Marshall, Oregon
8.	693	Kelvin Sampson	Houston, Indiana, Oklahoma, Washington State, Montana Tech
9.	691	Jim Larranaga	American International, Bowling Green, George Mason, Miami (FL)
10.	683	Rick Pitino	Hawaii (2), Boston U (91), Providence (42), Kentucky (209), Louisville (293), Iona
11.	662	Tom Izzo	Michigan State
	662	Greg Kampe	Oakland
13.	654	Mark Few	Gonzaga
14.	634	Steve Alford	Manchester, Iowa, Missouri State, New Mexico, UCLA, Nevada
15.	626	Bruce Pearl	Southern Indiana, Milwaukee, Tennessee, Auburn
16.	595	Leonard Hamilton	Florida State, Miami (FL), Oklahoma State
17.	571	MIKE BREY	Delaware, Notre Dame

NCAA DIVISION I ACTIVE GAMES COACHED

as of Jan. 8, 2023

	Games	Coach	School
1.	1440	Jim Boeheim	Syracuse
2.	1372	Cliff Ellis	Coastal Carolina
3.	1330	Bob Huggins	West Virginia
4.	1186	Jim Larranaga	Miami (FL)
5.	1185	Greg Kampe	Oakland
6.	1164	Rick Barnes	Tennessee
7.	1094	Dana Altman	Oregon
8.	1063	Leonard Hamilton	Florida State
9.	1056	Kelvin Sampson	Houston
10.	1022	John Calipari	Kentucky
11.	1007	Bill Self	Kansas
12.	990	Steve Alford	Nevada
13.	982	Rick Pitino	lona
14.	993	Ron Cottrell	Houston Baptist
15.	954	Jeff Jones	Old Dominion
16.	948	Tom Izzo	Michigan State
17.	921	Bill Herrion	New Hampshire
18.	908	Herb Sendek	Santa Clara
19.	904	Greg McDermott	Creighton
20.	898	MIKE BREY	Notre Dame



JJ STARLING

6-4 // FRESHMAN // GUARD

BALDWINSVILLE, NY

LA LUMIERE

1

2022-23 UPDATE

- Played in all 21 games, with 20 starts, averaging 31.5 minutes for the Irish.
- He's the first McDonald's All-American at Notre Dame since Demetrius Jackson arrived in 2013. In addition, he was the first McDonald's All-American to start right away for Notre Dame since Torin Francis in 2002.
- Ranked 18th by ESPN and was the highest ranked ND recruit since at least 2007 (when ESPN recruiting database began). That spot wwas previously held by Demetrius Jackson, who was ranked No. 24 in 2013.
- 3rd on the team in scoring with his 12.0 ppg. That number ranks 3rd amongst ACC freshmen, with the top two spots belonging to Duke's Kyle Filipowski and Syracuse's Judah Mintz. They are the only 3 ACC freshmen in double figures.
- · Amongst's all Power-Five freshmen, JJ's ppg ranks 13th.
- If season ended today, JJ's 12.0 ppg would rank 10th all-time at ND for a freshmen.
- Another stong 2nd half outing, this time at NC State on Jan. 24 Scored 12 of his 18 points in the 2nd. Rounded out the stat sheet with 7 boards and 3 assists. Had the best plus/minus at +7.
- With 5 minutes left vs Georgia Tech on Jan. 10, Starling scored 6 of the team's final 11 points to help force overtime and the eventual win. Starling finished with 16 points.
- Scored all 11 of his points in the 2nd half vs. Jacksonville on Jan. 27. Also grabbed a season high 8 rebounds.
- "JJ is getting better," Brey said. "And more comfortable, in a good rhythm. He's improved defensively. He's moving the ball and playing. I'm excited about where he's at. He has just been really good. When he can square his shoulders and we get some cutters and we move and he can turn a corner, we don't have anybody like that. He's the guy."
- Did what he could in Florida State matchup on Dec. 21 recording his 2nd 20-point performance of the season. Starling went on a 6-0 run to end the game to pull the Irish within one and give them an opportunity to win the game with 6 seconds left.
- Helped bring home the Michigan State win on Nov. 30, scoring 9 of his 14 points in the 2nd half.
- Took over the Bowling Green game on Nov. 22 pouring in 23 points on a near-perfect 10-for-11 shooting night. He joins Torin Francis (10-11 vs Arizona on 3/27/2003) as the only other freshman in ND history to make at least 10 field goals while only missing one from the floor.
- 17-point breakout performance vs Youngstown State on Nov. 13. Starling went clutch mode, making back-to-back treys under the two-minute mark to help clinch the win.

SEASON BESTS

23 (vs Bowling Green, 11/22/22) Rehs: 8 (vs Jacksonville, 12/27/22) 10 (vs Bowling Green, 11/22/22) FGM: FGA: 14, 4x (last at NC State, 1/24/23) 3, 2x (last at BC, 1/3/23) 3FGM: 7 (vs Michigan St, 11/30/22) 3FGA: FTM: 6 (vs Boston, 12/7/22) FTA: 6 (vs Boston, 12/7/22) Ast: 3, 5x (last at NC State, 1/24/23) Blk: 2, 2x (last vs Marquette, 12/11/22) Stl: 3 (vs Bowling Green, 11/22/22)

38 (vs Georgia Tech, 1/10/23)

CAREER BESTS

23 (vs Bowling Green, 11/22/22) Pts: Rehs: 8 (vs Jacksonville, 12/27/22) 10 (vs Bowling Green, 11/22/22) FGM: 14, 4x (last at NC State, 1/24/23) FGA. 3, 2x (last at BC, 1/3/23) 3FGM: 3FGA: 7 (vs Michigan St, 11/30/22) 2, 4x (last vs Michigan St, 11/30/22) FTM: FTA: 4 (vs Bowling Green, 11/22/22) Ast: 3, 5x (last at NC State, 1/24/23) Blk: 2, 2x (last vs Marquette, 12/11/22) Stl: 3 (vs Bowling Green, 11/22/22) 38 (vs Georgia Tech, 1/10/23)

<u>SEASON</u>		CAREER
15	Double-Figure Scoring	15
2	20+ Points	2

Date	Opponent	GS	MIN	FG-A	3P-A	FT-A	RB	PF	Α	TO	ST	BL	PTS
11/10	Radford	*	32	3-7	2-4	1-2	1-2-3	2	0	3	0	0	9
11/13	Youngstown St	*	37	6-13	3-4	2-3	1-3-4	2	1	2	0	0	17
11/16	Southern Indiana	*	34	4-12	0-4	2-2	0-5-5	2	1	1	1	0	10
11/18	Lipscomb	*	30	5-11	1-3	0-0	0-1-1	2	0	1	1	0	11
11/22	Bowling Green	*	33	10-11	1-1	2-4	0-6-6	2	3	2	3	1	23
11/25	vs St Bonaventure	*	33	3-13	0-3	1-3	0-1-1	2	0	1	1	1	7
11/30	Michigan St	*	32	6-14	0-7	2-3	1-3-4	1	2	0	1	2	14
12/3	Syracuse	*	28	3-9	1-6	0-0	0-1-1	1	1	0	1	0	7
12/7	Boston	*	35	4-11	1-3	6-6	0-0-0	2	2	0	0	0	15
12/11	Marquette	*	33	4-12	2-3	2-4	2-2-4	1	1	2	0	2	12
12/18	vs Georgia	*	36	6-14	2-5	0-0	0-3-3	2	1	4	2	0	14
12/21	@ Florida St	*	32	7-11	2-3	4-4	0-3-3	0	0	2	2	0	20
12/27	Jacksonville	*	30	5-12	1-3	0-1	3-5-8	2	3	3	0	0	11
12/30	Miami	*	20	1-6	0-0	0-0	0-0-0	2	1	1	0	1	2
1/3	@ BC	*	29	6-14	3-6	1-4	0-3-3	2	2	0	1	0	16
1/7	@ UNC	*	30	4-10	1-4	1-3	1-2-3	1	3	2	2	0	10
1/10	Georgia Tech		38	6-12	2-4	2-3	1-2-3	4	3	4	1	0	16
1/14	@ Syracuse	*	27	3-10	0-3	0-0	0-0-0	4	2	0	0	0	6
1/17	Florida St	*	30	5-12	1-3	1-2	0-1-1	2	0	2	0	0	12
1/21	BC	*	26	1-5	0-3	1-2	0-1-1	3	0	0	2	0	3
1/24	@ NC St	*	37	7-14	0-2	4-4	0-7-7	1	3	3	0	0	18
1/28	Louisville												
2/4	Wake Forest												
2/8	@ GT												
2/11	VT												
2/14	@ Duke												
2/18	@ Virginia												
2/22	UNC												
2/25	@ Wake Forest												
3/1	Pitt												
3/4	@ Clemson												

STARLING'S OVERALL CAREER STATISTICS

SEASON TEAM	GP-GS MIN/AVG	FG-FGA FG%	3FG-3FGA 3FG%			VG PF-FO A	TO BLK STL P	TS AVG
2022-23 ND	21-20 662/31.5	99-233 .425	23-74 .311	32-50 .640	10 51 61	2.9 40-0 29	33 7 18 2	253 12.0
TOTAL	21-20 662/31.5	99-233 .425	23-74 .311	32-50 .640	10 51 61 2	2.9 40-0 29	33 7 18 2	53 12.0

24, 2x (last vs St Bonaventure, 11/25/22)



VEN-ALLEN LUBIN

6-8 // FRESHMAN // FORWARD

ORLANDO, FL

ORLANDO CHRISTIAN PREP

SEASON BESTS

Pts: 12 (vs Bowling Green, 11/22/22) Pts: 12 (vs Bowling Green, 11/22/22) 13 (vs St Bonaventure, 11/25/22) 13 (vs St Bonaventure, 11/25/22) FGM: 6 (vs Bowling Green, 11/22/22) FGM: 6 (vs Bowling Green, 11/22/22) 9 (vs Bowling Green, 11/22/22) 9 (vs Bowling Green, 11/22/22) 3FGM: 1 (vs Youngstown St, 11/13/22) 3FGM: 1 (vs Youngstown St, 11/13/22) 3FGA: 2, 2x (last vs Lipscomb, 11/18/22) 3FGA: 2, 2x (last vs Lipscomb, 11/18/22) FTM: 3 (vs Boston, 12/7/22) FTM: 3 (vs Boston, 12/7/22) FTA: 4 (vs Boston, 12/7/22) 4 (vs Boston, 12/7/22) 2 (vs Bowling Green, 11/22/22) 2 (vs Bowling Green, 11/22/22) 3 (vs Boston, 12/7/22) 3 (vs Boston, 12/7/22) Stl: 2 (vs St Bonaventure, 11/25/22) 2 (vs St Bonaventure, 11/25/22) Stl:

CAREER BESTS

SEASON		CAREER
4	Double-Figure Scoring	4
1	Double-Double	1

24, 2x (last vs St Bonaventure, 11/25/22)

	Opponent	GS		FG-A		FT-A	RB	PF	Α	TO	ST	BL	PT:
11/10	Radford		16	3-4	0-1	0-0	1-1-2	2	1	1	0	1	6
11/13	Youngstown St		24	4-4	1-1	0-0	2-2-4	1	1	3	0	2	9
11/16	Southern Indiana		23	2-4	0-2	2-2	1-3-4	2	1	3	0	1	6
11/18	Lipscomb		13	0-3	0-2	0-0	0-3-3	0	0	1	0	0	0
11/22	Bowling Green		16	6-9	0-1	0-0	1-3-4	0	2	0	0	0	12
11/25	vs St Bonaventure		24	5-6	0-0	0-0	3-10-13	2	0	1	2	1	10
11/30	Michigan St		15	2-5	0-0	0-1	1-3-4	2	1	1	0	0	4
12/3	Syracuse		18	4-6	0-0	2-3	4-4-8	0	1	0	0	0	10
12/7	Boston		18	3-4	0-0	3-4	1-4-5	3	0	0	1	3	9
12/11	Marquette		16	2-3	0-0	0-0	2-2-4	4	0	0	1	1	4
12/18	vs Georgia		18	1-5	0-1	0-0	2-2-4	2	0	0	0	2	2
12/21	@ Florida St		17	3-6	0-0	0-0	4-2-6	0	1	1	0	0	6
12/27	Jacksonville		16	1-4	0-0	0-0	0-3-3	1	1	0	1	1	2
12/30	Miami		19	2-4	0-0	1-2	2-0-2	2	0	2	1	2	5
1/3	@ BC		1	0-0	0-0	1-2	1-0-1	1	0	0	0	0	1
1/7	@ UNC		DNP										
1/10	Georgia Tech		DNP										
1/14	@ Syracuse		12	2-3	0-0	1-2	1-2-3	2	0	1	0	0	5
1/17	Florida St		13	0-1	0-0	1-2	1-2-3	0	0	1	0	0	1
1/21	BC		15	3-5	0-0	1-2	4-0-4	0	0	1	0	0	7
1/24	@ NC St		22	4-8	0-0	2-2	1-4-5	2	0	1	0	2	10
1/28	Louisville												
2/4	Wake Forest												
2/8	@ GT												
2/11	VT												
2/14	@ Duke												
2/18	@ Virginia												
2/22	UNC												
2/25	@ Wake Forest												
3/1	Pitt												
5/ I	@ Clemson												

2022-23 UPDATE

- Played in 19 games, averaging 16.7 minutes off the bench.
- Suffered a left ankle sprain at Boston College on Jan. 3 and missed the next 2 games. Returned at Syracuse on Jan. 14.
- Averaging 5.7 points and 4.3 rebounds.
- ND's best offensive rebound option team best 1.7 per game.
- Knocking down 56.0 percent from the floor overall, which leads the team. That would rank in top-10 all-time for a ND freshman if the season ended today. Top spot is Harold Swanagan's .645 in 98-99.
- If you look at the stat Points+Rebounds+Assists per 40 minutes Lubin's numbers would be comparable to Laszewski's and rank 2nd on team -- 25.3 to Nate's 26.4.
- Filled in admirably at NC State (Jan. 26) for a foul-riddled Laszewski, posting 10 points, 5 boards, 2 blocks.
- In 15 minutes of action vs BC on Jan. 21, Lubin grabbed 4 of the team's 7 offensive boards. Also supplied 7 points.
- Was subbed in for his defense with under a minute left in the Boston U game and it paid off, earning a pivotal block and rebound, then converting a free throw on the other end. He finished with nine points, 5 rebounds and a career best 3 blocks.
- First career double-double on Nov. 25 vs St. Bonaventure, posting 10 points and 13 rebounds.
- First double-digit performance against Bowling Green on Nov. 22. Lubin had 10 points at the half and finished with a career high of 12 on 6-of-9 shooting. Also dished out a career high 2 assists.
- Flashed his athletic prowess in game two vs Youngstown St on Nov. 13. Whether it was running down a Penguin player to record a big block, draining his first career three, or simply going 4-for-4 from the field

Prep:

Rivals 4 Star - 63rd overall, 8th power forward // 24/7 4 Star - 114th overall, 22nd power forward, 18th state // ESPN 4 star - 75th overall, 12th power forward, 14th state

Invited to the Pangos All-American and National Basketball Players Association Top 100 Camp in the summer of 2021

Helped lead Orlando Christian Prep to the 2020 Class 2A State Championship and was a first-team all-state selection by SourceHoops.com/Florida Association of Basketball Coaches

Ranked by Florida Hoops Report as the 10th-rated prospect in the state

The Rise League Most Valuable Player as a member of the Southeast Elite Grassroots Academy AAU team, coached by Anthony Ricks

Coached by Treig Burke at Orlando Christian Academy

Father, Lubenique and Mother, Carmee Francois, emigrated from Haiti to the United States when they were 17 years old

LUBIN'S OVERALL CAREER STATISTICS

SEASO	I TEAM	GP-GS	MIN/AVG	FG-FGA	FG%	3FG-3FGA	3FG%	FT-FTA	FT%	OFF	DEF TO	T AVG	PF-FO	Α	то в	LK ST	L PTS	AVG
2022-23	ND	19-0	317/16.7	47-84	.560	1-8	.125	14-22	.636	32	50 8	4.3	26-0	9	17	16 6	109	5.7
TOT	AL	19-0	317/16.7	47-84	.560	1-8	.125	14-22	.636	32	50 8	4.3	26-0	9	17	16 6	109	5.7



TREY WERTZ

6-5 // GRADUATE // GUARD

CHARLOTTE, NC

PROVIDENCE DAY / SANTA CLARA

2022-23 UPDATE

- Played all 21 games, with 19 starts, averaging 32.1 minutes.
- Averaging 9.4 ppg and a team best 3.3 apg.
- His 1.89 assist-to-turnover ratio ranks 11th in the ACC.
- Tied his season high in made threes with four and grabbed a season best 7 rebounds at Syracuse on Jan. 14, totaling 12 points.
- Only made 2 buckets against Georgia Tech on Jan. 10 but they were the 2 most clutch of the game. Wertz hit a three in the corner which tied the game at 65-all with 53 seconds left and sent the game to overtime. Then in OT, he hit a go-ahead three with 55 seconds left.
- 10 of Trey's last 16 made buckets have been threes.
- Led the team in scoring vs Miami on Dec. 30 with 15 points went 3-of-5 from three.
- Tied his career high of 3 steals vs Georgia on Dec. 18.
- Got back in double figures against Boston U on Dec. 7. In fact, he recorded a stretch in the 2nd half in which he made 12 of the team's next 16 points, recording three three-pointers in that stretch.
- Season high 7 assists, plus 8 points, in Michigan St win on Nov. 30.
- Recorded 3 straight games in double figures for the first time of his Irish career. It marked the 5th time over his collegiate career.
- Season high 20 points against Southern Indiana (11/16), including 12 in the 2nd half. It marked his 2nd highest scoring output in an Irish uniform, second to his 27 vs Purdeu back on Dec. 19, 2020.
- Wertz helped power the offense in the season-opening win over Radford. He had 10 points at the half and finished with 18. In fact, Wertz connected on three treys in a row from 8:22-6:51 in the second half.

SEASON BESTS

20 (vs Southern Indiana, 11/16/22) Pts: 7 (at Syracuse, 1/14/23) 7 (vs Radford, 11/10/22) Rehs: FGM: FGA:

14 (vs FSU, 1/17/23) 4, 2x (last at Syracuse, 1/14/23) 3FGM: 3FGA: 9, 2x (last vs Syracuse, 12/3/22) FTM: 5 (vs Southern Indiana, 11/16/22)

FTA: 6 (vs Southern Indiana, 11/16/22) Ast: 7 (vs Michigan St, 11/30/22) 1, 3x (last vs Georgia Tech, 1/10/23) Blk:

Stl: 3 (vs Georgia, 12/18/22) 39 (vs Lipscomb, 11/18/22)

CAREER BESTS

33 (vs Jackson State, 11/29/18) Pts: Rehs:

11 (vs Miss. Valley, 12/20/19) FGM:

FGA. 3FGM: 6 (vs Miss. Valley, 12/20/19) 3FGA:

11 (vs Jackson St, 11/29/18) FTM: FTA:

10, 2x

Ast: Blk: 1, 12x (last vs Georgia Tech, 1/10/23) Stl: 3, 6x (last vs Georgia, 12/18/22) 39 (vs Lipscomb, 11/18/22)

<u>SEASON</u>		CAREER
8	Double-Figure Scoring	54
1	20+ Point Games	8
0	30+ Point Games	1

Date	Opponent	GS	MIN	FG-A	3P-A	FT-A	RB	PF	Α	TO	ST	BL	PTS
11/10	Radford	*	36	7-9	4-5	0-0	0-3-3	2	4	2	2	0	18
11/13	Youngstown St	*	31	6-9	1-4	2-2	0-3-3	2	3	2	2	0	15
11/16	Southern Indiana	*	36	6-12	3-9	5-6	0-2-2	2	3	0	1	0	20
11/18	Lipscomb	*	39	3-9	2-7	0-1	1-1-2	2	4	2	1	0	8
11/22	Bowling Green	*	36	2-8	1-5	0-0	0-3-3	2	6	1	2	0	5
11/25	vs St Bonaventure	*	36	1-9	0-4	3-4	0-2-2	2	6	1	1	0	5
11/30	Michigan St	*	38	2-6	2-4	2-2	0-4-4	2	7	3	0	0	8
12/3	Syracuse	*	30	2-9	2-9	0-0	1-2-3	2	1	4	1	0	6
12/7	Boston	*	36	6-12	3-6	1-1	0-2-2	2	4	0	1	0	16
12/11	Marquette	*	30	2-6	2-5	1-2	0-3-3	2	3	2	0	0	7
12/18	vs Georgia	*	28	2-5	1-3	1-1	0-2-2	2	1	3	3	0	6
12/21	@ Florida St	*	30	4-9	1-2	1-2	0-2-2	2	4	2	0	0	10
12/27	Jacksonville	*	28	3-7	0-3	0-0	0-3-3	0	2	0	2	1	6
12/30	Miami	*	32	6-9	3-5	0-0	0-3-3	4	2	5	0	0	15
1/3	@ BC	*	35	2-9	2-5	0-0	0-1-1	3	2	0	0	1	6
1/7	@ UNC		29	2-6	1-3	2-2	1-2-3	1	2	1	0	0	7
1/10	Georgia Tech	*	37	2-7	2-4	0-2	0-4-4	3	3	0	1	1	6
1/14	@ Syracuse	*	38	4-9	4-8	0-0	1-6-7	1	4	1	0	0	12
1/17	Florida St	*	29	5-14	1-7	4-4	1-2-3	3	5	0	2	0	15
1/21	BC		21	0-3	0-2	0-0	0-1-1	2	3	3	0	0	0
1/24	@ NC St		18	1-2	0-1	4-4	0-3-3	0	1	5	1	0	6
1/28	Louisville												
2/4	Wake Forest												
2/8	@ GT												
2/11	VT												
2/14	@ Duke												
2/18	@ Virginia												
2/22	UNC												
2/25	@ Wake Forest												
2.14	Pitt												
3/1 3/4	@ Clemson												

WERTZ'S OVERALL CAREER STATISTICS

																				9
SEASON	TEAM	GP-GS	MIN/AVG	FG-FGA	FG%	3FG-3FGA	3FG%	FT-FTA	FT%	OFF	DEF	TOT	AVG	PF-FO	A	TO	BLK	STL	PTS	AVG
2018-19	SCU	31-29	1012/32.7	134-301	.445	39-123	.317	72-95	.758	12	79	91	2.9	93-6	146	118	3	28	379	12.2
2019-20	SCU	31-29	883/28.5	131-268	.489	50-125	.400	56-74	.757	12	95	107	3.5	85-0	122	78	4	28	368	11.9
2020-21	ND	21-14	553/26.3	59-146	.404	33-77	.429	23-28	.821	4	52	56	2.7	37-0	49	36	2	8	174	8.3
2021-22	ND	34-0	641/18.8	47-122	.385	26-66	.394	17-21	.810	2	58	60	1.8	47-1	69	33	0	13	137	4.0
2022-23	ND	21-18	673/32.1	68-169	.402	35-101	.347	26-33	.788	5	54	59	2.8	41-0	70	37	3	20	197	9.4
TOTAL FO	OR ND	76-32	1867/24.6	174-437	.398	94-244	.385	66-82	.805	11	164	175	2.3	125-1	188	106	5	41	508	6.7
TOTA	AL	138-90	3762/27.3	439-1006	.436	183-492	.372	194-251	.773	35	338	373	2.7	303-7	456	302	12	97	1255	9.1



ALEX WADE

4

6-0 // SOPHOMORE // GUARD

SAN DIEGO, CA

CATHEDRAL CATHOLIC

2022-23	UPDATE
---------	---------------

• Played in the final minute of the Southern Indiana win (11/16). Registered his first collegiate point via the free-throw line.

HIGH SCHOOL:

- The 2021 Western League Player of the Year, competing in a truncated senior season due to the COVID-19 pandemic. Previous winners of the award include Norman Powell, Bookie Ellis and Chibuzo Agbo.
- Finished his career as the all-time leader in assists in Cathedral Catholic history and top-five all-time in San Diego County, eventually scoring over 1,000 points in his career.
- Helped lead Central Catholic to a 68-59 victory over St. Augustine to claim the team's third consecutive Western League Championship (2019, 2020, 2021).
- Scored 12 points with 15 assists in his final game for Cathedral Catholic.
- Also hit a game-winning free-throw line jumper to defeat Mission Hills 56-54 on April 20, 2021.
- Served as a four-year varsity captain and started all four seasons at Cathedral Catholic.
- Played for Dream Vision on the AAU circuit, helping the team claim an AAU Division 1 National Championship.
- Also helped Dream Vision finish in the top gold division at the 17-under Adidas Gauntlet.
- A member of the San Diego Select, which captured the 2016 AAU Division I National Championship.

SEASOI	N BESTS	CAREE	R BESTS
Pts: Rebs:	1 (vs Southern Indiana, 11/16/22)	Pts: Rebs:	1 (vs Southern Indiana, 11/16/22)
FGM:		FGM:	
FGA:		FGA:	
3FGM:		3FGM:	
3FGA:		3FGA:	
FTM:	1 (vs Southern Indiana, 11/16/22)	FTM:	1 (vs Southern Indiana, 11/16/22)
FTA:	3 (vs Southern Indiana, 11/16/22)	FTA:	3 (vs Southern Indiana, 11/16/22)
Ast:		Ast:	
Blk:		Blk:	
Stl:		Stl:	
Min.		Min.	

<u>SEASON</u>		CAREER
0	Double-Figure Scoring	0

Date	Opponent	GS	MIN	FG-A	3P-A	FT-A	RB	PF	Α	TO	ST	BL	PTS
11/10	Radford		DNP										
11/13	Youngstown St		DNP										
1/16	Southern Indiana		1	0-0	0-0	1-3	0-0-0	0	0	1	0	0	1
11/18	Lipscomb		DNP										
11/22	Bowling Green		DNP										
11/25	vs St Bonaventure		DNP										
11/30	Michigan St		DNP										
12/3	Syracuse		DNP										
12/7	Boston		DNP										
12/11	Marquette		DNP										
12/18	vs Georgia		DNP										
12/21	@ Florida St		DNP										
12/27	Jacksonville		2	0-1	0-0	0-0	0-0-0	0	0	0	0	0	0
12/30	Miami		DNP										
1/3	@ BC		DNP										
1/7	@ UNC		DNP										
1/10	Georgia Tech		DNP										
1/14	@ Syracuse		DNP										
1/17	Florida St		DNP										
1/21	BC		DNP										
1/24	@ NC St		DNP										
1/28	Louisville												
2/4	Wake Forest												
2/8	@ GT												
2/11	VT												
2/14	@ Duke												
2/18	@ Virginia												
2/22	UNC												
2/25	@ Wake Forest												
3/1	Pitt												
3/4	@ Clemson												

WADE'S OVERALL CAREER STATISTICS

				Field G	Goals 3-Point F-Throws Rebounds									Scoring							
S	EASON	TEAM	GP-GS	MIN/AVG	FG-FGA	FG%	3FG-3FGA	3FG%	FT-FTA	FT%	OFF	DEF	тот	AVG	PF-FO	Α	то	BLK	STL	PTS	AVG
2	022-23	ND	3-0	3/1.2	0-1	.000	0-0	.000	1-3	.333	0	0	0	0.0	0-0	0	1	0	0	1	0.3
	TOTA	\L	3-0	3/1.2	0-1	.000	0-0	.000	1-3	.333	0	0	0	0.0	0-0	0	1	0	0	1	0.3



CORMAC RYAN

Ast:

6-5 // GRADUATE // GUARD

NEW YORK, NY

MILTON ACADEMY / STANFORD

SEASON BESTS CAREER BESTS

23 (vs Michigan St, 11/30/22) 29 (vs Alabama, 3/18/22) 9 (vs Miami, 12/30/22) 10 (vs Georgia Tech, 2/26/22)

8 (vs Michigan St, 11/30/22) FGM: 10, 2x

13 (at Florida St, 12/21/22) 3FGM: 6 (vs Michigan St, 11/30/22) 3FGM: 7 (vs Alabama, 3/18/22) 3FGA: 8, 2x (last vs Miami, 12/30/22) 3FGA: FTM: 7 (vs Southern Indiana, 11/16/22) FTM: 8 (vs Virginia Tech, 3/10/22)

8 (vs Southern Indiana, 11/16/22) 5 (vs Miami, 12/30/22) Ast:

40, 2x (last vs Georgia Tech, 1/10/23)

3 (vs Western Michigan, 12/20/21) 2, 2x (last at Syracuse, 1/14/23) 4 (vs Boston, 12/7/22) 4 (vs Boston, 12/7/22)

SEASON		CAREER
11	Double-Figure Scoring	47
2	20+ Point Games	5

<u>JEHJUN</u>	CAREEN
11Double-Figure Scoring	47
220+ Point Games	5
	·

2022-23 GAME-BY-GAME STATISTICS Date Opponent GS MIN FG-A FT-A 11/10 Radford 11/13 30 3-7 1-3 1-2-3 13 Youngstown St Southern Indiana 29 2-7 2-3 7-8 13 Lipscomb Bowling Green 3-9 2-2 11/25 vs St Bonaventure 34 4-8 1-3 0-0 11/30 Michigan St 40 8-11 6-7 1-2 12/3 Syracuse 35 5-11 4-8 0-0 12/7 31 6-7 4-4 2-3-5 21 Boston 5-6 12/11 Marquette 26 2-5 1-4 2-2 15 12/18 vs Georgia 33 5-9 3-5 2-3 1-5-6 12/21 @ Florida St 38 6-13 0-6-6 17 3-6 2-3 32 12/27 Jacksonville 2-9 1-6 1-1 0-0-0 12/30 Miami 35 2-10 2-8 2-2 0-9-9 1/3 34 11 @ BC 5-11 0-0 2-3-5 1-6 1/7 @ UNC 28 3-12 2-5 0-0 1-5-6 1/10 40 Georgia Tech 0-0 1-1-2 11 5-12 1-4 1/14 26 1-5 0-0 @ Syracuse 1-6 0-2-2 3 0 3 1/17 Florida St 31 2-7 6 0-42-4 2-4-6 2 0 1/21 BC 29 4-10 3-7 2-4 1-2-3 3 0 13 @ NC St 1/24 37 6-8 5-6 2-2 0-4-4 1/28 Louisville Wake Forest 2/4 2/8 @ GT VT 2/11 2/14 @ Duke 2/18 @ Virginia

2022-23 UPDATE

- 2022-23 Team Captain, 3x Team Captain
- Two-Time ACC Academic Honor Roll
- Started all 20 games, averaging 33.3 minutes.
- Averaging a career best 11.2 ppg.
- Ryan is 206 points away from 1,000 in his ND career. Overall in his career he crossed the 1,000 point mark in the Boston College game on Jan. 21.
- 14 three-pointers away from 200 in his career.
- Vocal leader of the team -- Down 7 with 2:30 to play against Georgia Tech on Jan. 10, Ryan led the huddle with the team that inspired the comeback. "C-Mac's huddle," said Brey. "Coach didn't need to say anything. The guys react to him. He was unbelievable. Cormac wants it so bad. He's invested so much.'
- "Cormac kind of lit a fire under us and I think that certainly helped," Goodwin said. "He just kind of got into us. It happens. That's what a veteran leader should do. I think we responded well and I think we responded how we should have."
- Shots weren't falling against Miami on Dec. 30, but got it done in other areas with season highs in rebounds (9) and assists (5).
- Led the team in scoring with 21 points in the win over Boston U on Dec. 7 converted 5 critical free throws with under three min remaining.
- Scoremac unleased on Michigan St (Nov. 30) Had one of the best halves of basketball you could ask for - going 5-for-5 from deep, 7-for-8 overall, to score 20 of the team's 42 halftime points. Ryan finished 6-for-6 from deep to tally a season high 23 points.
- Scored 10 points in the 79-76 season-opening win over Radford and delivered on the game-winning basket. Down one with 9.5 seconds on the clock, Ryan drove the lane and converted.
- Since joining the starting lineup back on Feb. 9, 2022, Ryan has averaged 11.9 ppg (382 points over 32 games - extending into/counting this season's games)

RYAN'S OVERALL CAREER STATISTICS

2/22 HNC

2/25

3/1

3/4

@ Wake Forest

@ Clemson

	THIN O VINITED CHILDING																			
SEASON	TEAM	GP-GS	MIN/AVG	FG-FGA	FG%	3FG-3FGA	3FG%	FT-FTA	FT%	OFF	DEF	TOT	AVG	PF-FO	Α	TO	BLK	STL	PTS	AVG
2018-19	Stan	24-17	685/28.5	66-198	.333	49-155	.316	28-38	.737	8	75	83	3.5	60-0	45	38	4	24	209	8.7
2020-21	ND	25-16	737/29.5	84-217	.387	43-125	.344	37-45	.822	22	89	111	4.4	47-0	63	42	9	26	248	9.9
2021-22	ND	35-22	1048/30.0	108-238	.454	57-140	.407	50-62	.806	24	143	167	4.8	68-0	65	38	7	31	323	9.2
2022-23	ND	21-21	703/33.5	81-190	.426	42-108	.389	38-47	.809	17	73	90	4.3	46-0	48	30	10	23	242	11.5
TOTAL FO	OR ND	81-59	2488/30.7	273-645	.423	142-373	.381	125-154	.812	63	305	368	4.5	161-0	176	110	26	80	813	10.0
TOTA	ΔL	105-76	3173/30.2	339-843	.402	191-528	.362	153-192	.797	71	380	451	4.3	221-0	221	148	30	104	1022	9.7

36 (at Quinnipiac, 1/10/20)

12 (vs Monmouth, 2/16/20) 14 (at Quinnipiac, 1/10/20)

22, 2x



MARCUS HAMMOND

6-4 // GRADUATE // GUARD

QUEENS, NY

CARDOZO / NIAGARA

2022-23 UPDATE

- Was poised to be the starting PG but sprained his MCL during preseason. Made his Irish debut for the ACC opener on Dec. 3 vs Syracuse. Was able to remove the knee brace for Dec. 18 game vs Georgia.
- Played in 14 games, with 4 starts, averaging 23.2 minutes.
- Three double-digit scoring performances in the last 4 games. Led team in scoring in two of them (Syracuse + BC, Jan. 14-17) --> had back-to-back games with a season high in made threes (4+5).
- He also has compiled 101 points over the last 9 games, averaging 11.2 ppg.
- Another way to look at it averaging 13.8 ppg over the last 4 games.
- First double-double of the season, and 5th of his career, with 11 points and 10 rebounds at NC State.
- Tied his career high in made three-pointers with five, leading the team with 19 points vs FSU on Jan. 17.
- Hammond knocked down 4 threes to register 18 points at Syracuse on Jan. 14. He led the team in scoring and even flashed his fast-break prowess with a couple great drives in the 2nd half.
- The Hammond breakout game was Dec. 27 vs Jacksonville when he poured in a team best 15 points in the win. He shot 6-of-11 from the field and 3-of-7 from deep. "That was Marcus Hammond," said Coach Brey. "He's a scorer. He's really gifted. I think he was thinking too much. He's really gifted. Man, he's played a lot of basketball and I'm thrilled for him. He deserved that."
- Scored 10 of his 12 points in the 2nd half vs Miami, which included a four-point play which made it a one-possession game with 12 min remaining.
- Tallied 6 points and 3 assists in his debut vs Syracuse, which included what could have been the game-winning go-ahead and-one basket with less than 30 seconds left.
- Brey on Hammond "Marcus brings an elite and balanced skill set to our back court. He can handle it, shoot it and defend and knows how to play the game. Marcus will fit in perfectly with what we have coming back on the perimeter next season as we push for an ACC title and a deep run in the NCAA tournament."

Career Honors

Three-time All-Metro Atlantic Athletic Conference selection (two-time First Team selection)

At Niagara Last Season

2021-22 (Senior)

Eighth player in NU history to earn all-conference honors three or more times. Was a First-Team selection in 2021-22 // Led the Purple Eagles in scoring, averaging 18.1 ppg — also ranked second in the MAAC // Surpassed 1,000 career points in Niagara's 70-59 win over Colgate on Nov. 29. He finished his senior season with 1,422 career points

SEASON BESTS

CAREER BESTS 19 (vs FSU, 1/17/23) Pts: Pts: 10 (at NC State, 1/24/23) 7 (vs FSU, 1/17/23) Rehs: Rehs: FGM: FGM: 17 (vs FSU, 1/17/23) 5 (vs FSU, 1/17/23) FGA: FGA: 3FGM: 3FGM:

5, 3x (last vs FSU, 1/17/23) 12 (vs FSU, 1/17/23) 3FGA: 3FGA: 12 (vs FSU, 1/17/23) FTM: 3 (at NC State, 1/24/23) FTM: 9, 2x 5 (at NC State, 1/24/23) FTA:

FTA: 8, 2x Ast: 4 (at NC State, 1/24/23) Ast: 1, 4x (last vs Georgia Tech, 1/10/23) Blk: Blk: 1, 18x Stl: 1, 6x (last vs BC, 1/21/23) Stl: 37 (at NC State, 1/24/23) Min: 40

SEASON		CAREER
5	Double-Figure Scoring	72
0	20-Point Games	25
0		1
1	Double-Figure Rebounding	6
	Double-Doubles	

Date	Opponent	GS	MIN	FG-A	3P-A	FT-A	RB	PF	Α	TO	ST	BL	PTS
11/10	Radford		DNP										
11/13	Youngstown St		DNP										
11/16	Southern Indiana		DNP										
11/18	Lipscomb		DNP										
11/22	Bowling Green		DNP										
11/25	vs St Bonaventure		DNP										
11/30	Michigan St		DNP										
12/3	Syracuse		19	2-6	1-4	1-1	0-2-2	1	3	0	0	1	6
12/7	Boston		16	1-4	0-0	0-0	0-1-1	0	1	2	1	0	2
12/11	Marquette		24	3-5	2-3	0-0	1-3-4	2	3	1	0	0	8
12/18	vs Georgia		14	1-3	0-0	0-0	0-2-2	2	0	3	0	1	2
12/21	@ Florida St		12	2-5	1-3	0-0	0-1-1	1	1	1	0	0	5
12/27	Jacksonville		24	6-11	3-7	0-1	0-3-3	1	3	0	1	1	15
12/30	Miami		28	4-8	2-5	2-2	1-1-2	1	0	2	0	0	12
1/3	@ BC		22	2-5	1-2	0-0	1-2-3	3	1	1	1	0	5
1/7	@ UNC	*	25	2-8	2-4	1-4	0-0-0	1	3	1	1	0	7
1/10	Georgia Tech	*	20	2-6	2-5	1-1	0-0-0	1	0	2	0	1	7
1/14	@ Syracuse		23	6-10	4-7	2-2	0-1-1	2	3	0	0	0	18
1/17	Florida St		30	7-17	5-12	0-0	0-2-2	2	1	0	1	0	19
1/21	BC	*	32	2-6	1-4	2-4	1-2-3	3	1	1	1	0	7
1/24	@ NC St	*	37	4-7	0-1	3-5	4-6-10	3	4	1	0	0	11
1/28	Louisville												
2/4	Wake Forest												
2/8	@ GT												
2/11	VT												
2/14	@ Duke												
2/18	@ Virginia												
2/22	UNC												
2/25	@ Wake Forest												
3/1	Pitt												
3/4	@ Clemson												

HAMMOND'S OVERALL CAREER STATISTICS

SEASON	TEAM	GP-GS	MIN/AVG	FG-FGA	FG%	3FG-3FGA	3FG%	FT-FTA	FT%	OFF	DEF	TOT	AVG	PF-FO	Α	TO	BLK	STL	PTS	AVG
2018-19	Niag	32-4	623/19.5	59-123	.480	36-69	.522	32-38	.842	15	50	65	2.0	42-1	43	25	4	13	186	5.8
2019-20	Niag	32-32	992/31.0	166-377	.440	74-174	.425	53-66	.803	15	132	147	4.6	48-0	92	49	4	33	459	14.3
2020-21	Niag	20-20	692/34.6	83-247	.336	35-120	.292	52-68	.765	10	106	116	5.8	38-0	60	36	0	21	253	12.7
2021-22	Niag	29-29	988/34.1	174-405	.430	68-184	.370	108-130	.831	21	116	137	4.7	58-1	84	64	8	24	524	18.1
2022-23	ND	14-4	325/23.2	44-101	.436	24-57	.421	12-20	.600	8	26	34	2.4	23-0	24	15	4	6	124	8.9
TOTAL F	OR ND	14-4	325/23.2	44-101	.436	24-57	.421	12-20	.600	8	26	34	2.4	23-0	24	15	4	6	124	8.9
TOT	AL	127-89	3620/28.5	526-1253	.420	237-604	.392	257-322	.798	69	430	499	3.9	209-2	303	189	20	97	1546	12.2



TONY SANDERS JR.

6-7 // JUNIOR // GUARD

MIAMI, FL

GULLIVER PREP

SEASOI	N BESTS	CAREE	RBESTS
Pts:		Pts:	6 (vs UNC, 3/10/21)
Rebs:		Rebs:	3 (vs UNC, 3/10/21)
FGM:		FGM:	
FGA:		FGA:	
3FGM:		3FGM:	2 (vs UNC, 3/10/21)
3FGA:		3FGA:	
FTM:		FTM:	3 (vs Pitt, 3/5/22)
FTA:		FTA:	
Ast:		Ast:	
Blk:		Blk:	1 (vs UNC, 3/10/21)
Stl:		Stl:	1 (vs Virginia Tech, 1/27/21)
Min:	2, 2x (last at UNC, 1/7/23)	Min:	15 (vs Ohio St, 12/8/20)

SEASON		CAREER
0	Double-Figure Scoring	0

2022-23 GAME-BY-GAME STATISTICS Date Opponent GS MIN FG-A 3P-A FT-A RB PF A TO ST BL PTS 11/10 Radford

11/10	Huuroru	DIN										
11/13	Youngstown St	DNP										
11/16	Southern Indiana	DNP										
11/18	Lipscomb	DNP										
11/22	Bowling Green	DNP										
11/25	vs St Bonaventure	DNP										
11/30	Michigan St	DNP										
12/3	Syracuse	DNP										
12/7	Boston	DNP										
12/11	Marquette	DNP										
12/18	vs Georgia	DNP										
12/21	@ Florida St	DNP										
12/27	Jacksonville	2	0-0	0-0	0-0	0-0-0	0	0	1	0	0	0
12/30	Miami	DNP										
1/3	@ BC	DNP										
1/7	@ UNC	2	0-0	0-0	0-0	0-0-0	0	0	0	0	0	0
1/10	Georgia Tech	DNP										
1/14	@ Syracuse	DNP										
1/17	Florida St	DNP										

1/21 RC DNP 1/24 @ NC St DNP 1/28 Louisville

2/11 2/14 @ Duke @ Virginia 2/22

@ GT

Wake Forest

2/4

2/8

@ Wake Forest @ Clemson

2022-23 UPDATE

- Suffered an ankle injury and missed the first couple weeks of the season. Returned to full practices before the Marquette game.
- Saw his first action of the season in the final 2 minutes of the Jacksonville win on Dec. 27.

2021-22

Played six games averaging 2.7 minutes off the bench

Connected on a career high three free-throws against Pittsburgh on March 5

Also tallied three points via a trey in the Duke matchup on Jan. 31.

2020-21

Gave the Irish a spark off the bench against No. 20/19 Virginia Tech, getting a put-back score, grabbing two rebounds and getting his first career steal in 11 minutes of action.

After a focused effort in practice leading up to his first game back in his hometown of Miami, earned a start against the Hurricanes (1/24/21), playing the first 4:03 of the game and grabbing a rebound.

Played a key role off of Notre Dame's limited bench in the 2020 home opener with Detroit Mercy (12/6/20), connecting on his first two career field goals, a three pointer in the first half and a baseline jumper in the

HIGH SCHOOL

The No. 198 ranked prospect by 247Sports in the class of 2020.

Played for head coach Gary DeCesare at Gulliver Prep.

Averaged 20.6 points and 7.2 rebounds per game as a senior at Gulliver Prep and finished his career with 1,966 points and over 500 rebounds.

Helped lead Gulliver Prep to three Class 4A District 16 championships.

Competed for Game Elite on the AAU circuit.

Earned a nomination for the McDonald's All-America game during his senior season.

SANDERS JR OVERALL CAREER STATISTICS

SEASON	TEAM	GP-GS	MIN/AVG	FG-FGA		3FG-3FGA						TOT AVG	PF-FO	A TC	BLK	STL	PTS AVG
2020-21	ND	15-1	80/5.3	6-16	.375	3-6	.500	0-0	.000	5	4	9 0.6	9-0	0 7	1	1	15 1.0
2021-22	ND	6-0	16/2.7	1-3	.333	1-3	.333	3-4	.750	0	1	1 0.2	0-0	0 0	0	0	6 1.0
2022-23	ND	2-0	2/1.1	0-0	.000	0-0	.000	0-0	.000	0	0	0.0	0-0	0 1	0	0	0.0
TOTA	\L	23-1	98/4.3	7-19	.368	4-9	.444	3-4	.750	5	5	10 0.4	9-0	0 8	1	1	21 0.9



DOM CAMPBELL 13

6-9 // FRESHMAN // FORWARD

SCARBOROUGH, ME

PHILLIPS EXETER ACADEMY

CAREER BESTS SEASON BESTS 3 (at UNC, 1/7/23) 3 (at UNC, 1/7/23) Pts: Pts: 3 (vs Georgia Tech, 1/10/23) 3 (vs Georgia Tech, 1/10/23) Rebs: Rebs: FGM: 1 (at UNC, 1/7/23) FGM: 1 (at UNC, 1/7/23) 3, 2x (last vs Georgia Tech, 1/10/23) 3, 2x (last vs Georgia Tech, 1/10/23) FGA: FGA: 3FGM: 3FGM: 3FGA: 3FGA: FTM: 1, 2x (last at UNC, 1/7/23) FTM: 1, 2x (last at UNC, 1/7/23) FTA: 2, 2x (last at UNC, 1/7/23) 2, 2x (last at UNC, 1/7/23) Ast: 1 (vs Southern Indiana, 11/16/22) 1 (vs Southern Indiana, 11/16/22) 1 (vs Marquette, 12/11/22) 1 (vs Marquette, 12/11/22) 7 (at UNC, 1/7/23) 7 (at UNC, 1/7/23)

<u>SEASON</u>		<u>CAREER</u>
0	Double-Figure Scoring	0
0	Double-Figure Rebounding	0

Date	Opponent	GS	MIN	FG-A	3P-A	FT-A	RB	PF	Α	TO	ST	BL	Ρ
11/10	Radford		DNP										
11/13	Youngstown St		DNP										
11/16	Southern Indiana		3	0-0	0-0	0-0	0-0-0	0	1	0	0	0	
11/18	Lipscomb		DNP										
11/22	Bowling Green		1	0-0	0-0	1-2	0-0-0	0	0	0	0	0	
11/25	vs St Bonaventure		DNP										
11/30	Michigan St		DNP										
12/3	Syracuse		DNP										
12/7	Boston		DNP										
12/11	Marquette		1	0-0	0-0	0-0	0-1-1	0	0	0	0	1	
12/18	vs Georgia		3	0-1	0-0	0-0	0-0-0	1	0	0	0	0	
12/21	@ Florida St		DNP										
12/27	Jacksonville		2	0-0	0-0	0-0	0-2-2	0	0	0	0	0	
12/30	Miami		4	0-0	0-0	0-0	1-0-1	2	0	0	0	0	
1/3	@ BC		DNP										
1/7	@ UNC		7	1-3	0-0	1-2	1-1-2	5	0	0	0	0	
1/10	Georgia Tech		4	0-3	0-0	0-0	2-1-3	0	0	0	0	0	
1/14	@ Syracuse		DNP										
1/17	Florida St		DNP										
1/21	BC		DNP										
1/24	@ NC St		DNP										
1/28	Louisville												
2/4	Wake Forest												
2/8	@ GT												
2/11	VT												
2/14	@ Duke												
2/18	@ Virginia												
2/22	UNC												
2/25	@ Wake Forest												
3/1	Pitt												
3/4	@ Clemson												

2022-23 UPDATE:

- Played in 8 games, averaging 3.1 minutes off the bench.
- Saw his first minutes against Southern Indiana on Nov. 16, dishing out his first collegiate assist.
- Scored his first collegiate point against Bowling Green on Nov. 22.
- Was able to grab 2 boards in just 2 minutes of play vs Jacksonville on Dec. 27.
- Inserted in the 2nd half at North Carolina (Jan. 7) and gave the Irish a physical presence they had been lacking. Recorded 3 points and 2 rebounds before fouling out.
- A game later vs Georgia Tech on Jan. 10, Campbell grabbed a season high 3 boards.

Prep

Rivals 4 Star – 96th overall, 11th power forward

24/7 4 star - 120th overall, 17th power forward, 2nd state

Played three years at The Wynflete School in Portland, Maine, before enrolling at Phillips Exeter Academy in New Hampshire to repeat his junior year. Phillips Exeter did not compete in 2020-21 due to the coronavirus pandemic

Garnered accolades on the AAU circuit in the summer of 2021 as a member of the Middlesex Magic, earning second team honors on The Circuit awards by averaging 17.3 points and 9.0 rebounds during the event

Middlesex Magic, coached by Michael Crotty, also featured former Irish captain and NBA Champion Pat Connaughton and current senior guard Cormac Ryan

The third player from Maine to sign with the Irish under Mike Brey (Chris Markwood, Tom Knight)

CAMPBELL'S OVERALL CAREER STATISTICS

SEASON	TEAM	GP-GS	MIN/AVG	FG-FGA	FG%	3FG-3FGA	3FG%	FT-FTA	FT%	OFF I	DEF	TOT AVG	PF-FO	Α	то	BLK	STL	PTS	AVG
2022-23	ND	8-0	24/3.1	1-7	.143	0-0	.000	2-4	.500	4	5	9 1.1	8-1	1	0	1	0	4	0.5
TOTA	۱L	8-0	24/3.1	1-7	.143	0-0	.000	2-4	.500	4	5	9 1.1	8-1	1	0	1	0	4	0.5



NATE LASZEWSKI

6-10 // GRADUATE // FORWARD

JUPITER, FL

NORTHFIELD MOUNT HERMAN

SEASON BESTS

3FGA:

29 (vs BC, 1/21/23) Pts: 12 (vs Radford, 11/10/22) Rehs: FGM: 8 (vs BC, 1/21/23) 15 (vs Marquette, 12/11/22) FGA: 3FGM: 7 (vs BC, 1/21/23)

9 (vs BC, 1/21/23) FTM: 12 (vs Radford, 11/10/22) FTA: 15 (vs Radford, 11/10/22) Ast: 3, 6x (last vs BC, 1/21/23) 2, 3x (last at Florida St, 12/21/22)

Stl: 2 (vs Georgia Tech, 1/10/23) 42 (vs Georgia Tech, 1/10/23)

CAREER BESTS

29 (vs BC, 1/21/23) Pts: 16 (vs High Point, 11/16/21) Rehs: 9 (at UNC, 1/2/21) FGM: FGA: 3FGM: 7, 2x (last vs BC, 1/21/23) 3FGA: 12 (vs Radford, 11/10/22) FTM:

FTA: 15 (vs Radford, 11/10/22) Ast: 3, 9x (last vs BC, 1/21/23) Blk:

Stl: 3, 3x Min:

SEASON		CAREER
13	Double-Figure Scoring	66
4	Double-Figure Rebounding	15
	Double-Doubles	
5	20-Point Games	11

Date	Opponent	GS	MIN	FG-A	3P-A	FT-A	RB	PF	Α	TO	ST	BL	PT
11/10	Radford	*	39	7-11	2-5	12-15	0-12-12	3	3	0	0	0	28
11/13	Youngstown St	*	38	5-8	1-1	3-3	1-9-10	2	0	2	0	1	14
11/16	Southern Indiana	*	34	6-10	2-4	4-5	0-10-10	3	1	1	0	2	18
11/18	Lipscomb	*	40	5-11	2-5	4-4	2-7-9	0	2	1	0	2	16
11/22	Bowling Green	*	38	6-10	4-6	6-6	0-3-3	0	3	1	0	0	22
11/25	vs St Bonaventure	*	37	3-7	0-3	5-6	2-6-8	3	0	3	0	0	1
11/30	Michigan St	*	39	4-9	1-4	0-0	1-7-8	2	2	0	1	0	9
12/3	Syracuse	*	34	1-6	0-2	0-0	1-6-7	1	3	2	1	1	2
12/7	Boston	*	26	4-5	0-1	1-1	0-9-9	2	2	2	0	0	9
12/11	Marquette	*	33	7-15	3-7	3-4	3-4-7	1	0	0	0	0	20
12/18	vs Georgia	*	34	7-10	4-7	2-2	0-4-4	3	2	1	1	1	20
12/21	@ Florida St	*	34	5-7	2-4	0-0	0-6-6	4	2	0	0	2	12
12/27	Jacksonville	*	32	2-5	0-3	1-1	0-7-7	1	0	2	0	1	5
12/30	Miami	*	32	3-8	2-5	1-1	2-7-9	2	1	1	0	0	9
1/3	@ BC	*	35	2-7	0-5	2-2	0-6-6	4	3	3	1	0	6
1/7	@ UNC	*	34	7-10	1-1	2-3	2-6-8	2	0	1	0	0	17
1/10	Georgia Tech	*	42	4-8	1-4	5-6	0-7-7	3	1	2	2	1	14
1/14	@ Syracuse	*	36	5-8	3-5	1-1	2-8-10	4	3	0	0	1	14
1/17	Florida St	*	27	2-5	1-3	2-2	0-3-3	4	1	0	0	0	7
1/21	BC	*	39	8-11	7-9	6-6	0-7-7	3	3	2	0	1	29
1/24	@ NC St	*	19	2-7	1-6	2-4	1-3-4	4	0	2	0	0	7
1/28	Louisville												
2/4	Wake Forest												
2/8	@ GT												
2/11	VT												
2/14	@ Duke												
2/18	@ Virginia												
2/22	UNC												
2/25	@ Wake Forest												
3/1	Pitt												
3/4	@ Clemson												

2022-23 UPDATE

areer Honors

- 2022-23 Team Captain, 2x Team Captain
- ACC Player of the Week (Nov. 15, 2022)
- 2021-22 All-ACC Academic Team
- 2021 NABC District II All-District Team
- 2020-21 All-ACC Honorable Mention
- · Started all 21 games, averaging 34.3 minutes.
- Averaging a career best 13.8 ppg and a career high 7.3 rpg.
- Entered the year with six 20-point scoring games has 5 on the season.
- ACC individual rankings Laszewski ranks 8th in rebounds (7.3), 2nd in FT% (.861) and 6th in defensive rebounds (6.6).
- In fact his 6.5 defensive rebounds per game rank 36th in the country.
- Leads the team in effective FG% -- 63.8 percent. Leads team in PTS+REB+AST/Game --> 22.6.
- Was hitting threes all over the court on Jan. 21 vs BC. He tied his career high with 7 to record a career high of 29 points.
- Got his 4th double-double and first since Nov. 16 with 14 points and 10 rebounds at Syracuse on Jan. 14.
- Laszewski was clutch in the 73-72 overtime win over Georgia Tech on Jan. 10. With 23 seconds left down one, he stepped up to the free-throw line and hit both to give the Irish the lead and eventual victory.
- Scored a team high 17 points on 7-of-10 shooting at UNC on Jan. 7. He now has 86 points (17.2 ppg) against the Tar Heels in his five last games against them.
- Recorded 3 straight double-doubles to start the year and was one rebound shy against Lipscomb for making it 4-for-4.
- ACC Player of the Week (Nov. 15) after averaging 21 points and 11 rebounds in back-to-back wins over Radford and Youngstown St. Lazewski recorded back-to-back double-doubles.
- Tied his career high of 28 points, powering the Irish to a season-opening victory over Radford. He scored the first nine points of the game. Also scored 10 of the team's last 15 points. Nate also achieved a double-double with 12 rebounds

LASZEWSKI'S OVERALL CAREER STATISTICS

SEASON	TEAM	GP-GS	MIN/AVG	FG-FGA	FG%	3FG-3FGA	3FG%	FT-FTA	FT%	OFF	DEF	тот	AVG	PF-FO	Α	то	BLK	STL	PTS	AVG
2018-19	ND	33-7	626/19.0	74-189	.392	44-130	.338	36-50	.720	45	83	128	3.9	55-0	7	18	12	7	228	6.9
2019-20	ND	32-1	670/21.0	80-195	.410	40-129	.310	38-52	.731	24	124	148	4.6	44-0	16	19	10	7	238	7.4
2020-21	ND	26-25	811/31.2	119-202	.589	36-83	.434	71-100	.710	33	157	190	7.3	54-1	21	29	15	14	345	13.3
2021-22	ND	34-25	985/29.0	109-212	.514	57-125	.456	40-47	.851	24	198	222	6.5	72-0	26	37	18	17	315	9.3
2022-23	ND	21-21	719/34.3	95-178	.534	37-91	.407	62-72	.861	17	137	154	7.3	51-0	32	26	13	6	289	13.8
тот	AL	146-79	3811/26.1	477-976	.489	214-558	.384	247-321	.769	143	699	842	5.8	276-1	102	129	68	51	1415	9.7



J.R. 20

6-7 // SOPHOMORE // GUARD

SOUTH BEND, IN

ST. JOSEPH

SEASON BESTS	CAREER BESTS
Pts:	Pts: 4 (vs Georgia Tech, 2/26/22)
Rebs:	Rebs: 1 (vs Pitt, 3/5/22)
FGM:	FGM: 2 (vs Georgia Tech, 2/26/22)
FGA:	FGA:
3FGM:	3FGM: 1 (vs Pitt, 3/5/22)
3FGA:	3FGA:
FTM:	FTM:
FTA:	FTA:
Ast:	Ast:
Blk:	Blk: 1 (vs Duke, 1/31/22)
Stl:	Stl: 1, 3x
Min:	Min: 5, 2x

SEASON		CAREER
0	Double-Figure Scoring	0

2022-23 UPDATE

• Redshirting the 2022-23 season

2021-22

Played in seven games for the Irish, averaging 3.3 minutes off the bench.

Scored in four games, including a season high four points against Georgia Tech on Feb. 26.

Tallied his first collegiate three-pointer against Pittsburgh on March 5.

HIGH SCHOOL

2021 McDonald's All-America Game Nominee // 2021 Northern Indiana Conference Most Valuable Player // 2021 Associated Press Second Team All-State // 2021 Indiana All-Star Selection // 2020 IndyStar Third Team All-State // 2020 IndyStar Indiana Junior All-Star Team // 2020 Indiana Basketball Coaches Association // Subway "Supreme 15" Underclass Team // 2020 Northern Indiana Conference First-Team

Finished his career as the all-time leading scorer in St. Joseph High School and St. Joseph County history with 1,996 points, surpassing former St. Joseph stand out Chris Quinn (1993) who went on to play at Evansville.

Ended up fifth in Indiana Mr. Basketball voting in 2021.

Averaged 28.3 points, 7.7 rebonds, 3.5 assists and 2.4 steals as a senior (2020-21), leading St. Joseph High School to its first Indiana 3A Regional Title since 1993.

Broke St. Joseph's single-season scoring record of 648 points that stood for 49 years.

An ESPN.com four-star prospect, ranked 81st nationally, 25th small forward, 22nd in the region and fifth in the state.

Played for Mike Adams and the Indiana Elite on the AAU circuit.

Played for Mark Johnson at St. Joseph High School.

Joins classmate Blake Wesley as the first Northern Indiana Conference players to sign to play at Notre Dame since Demetrius Jackson (Marian) and Austin Torres (Penn) in 2012.

First St. Joseph basketball player on the Notre Dame roster since Pete Miller, who joined the Irish in 1993 as a walk on and eventually earned a scholarship and served as team captain his senior season.

KONIECZNY'S OVERALL CAREER STATISTICS

SEASON TEAM	GP-GS	MIN/AVG	FG-FGA	FG%	3FG-3FGA	3FG%	FT-FTA	FT%	OFF	DEF	тот	AVG	PF-FO	A	ТΟ	BLK	STL	PTS	AVG
2021-22 ND	7-0	23/3.3	5-6	.833	1-1	1.000	0-0	.000	0	1	1	0.1	4-0	1	2	1	3	11	1.6
TOTAL	7-0	23/3.3	5-6	.833	1-1	1.000	0-0	.000	0	1	1	0.1	4-0	1	2	1	3	11	1.6



DANE GOODWIN

23

SEASON BESTS

42 (vs Georgia Tech, 1/10/23)

6-6 // GRADUATE // GUARD

UPPER ARLINGTON, OH

UPPER ARLINGTON

24 (vs Lipscomb, 11/18/22) Pts: Pts: 27, 2x 12 (vs Georgia Tech, 1/10/23) Rehs: 12 (vs Georgia Tech, 1/10/23) Rehs: FGM: 9, 2x (last vs Lipscomb, 11/18/22) FGM: 10, 2x FGA: 14 (vs Youngstown St, 11/13/22) FGA: 6, 2x (last vs Lipscomb, 11/18/22) 3FGM: 6 (vs Lipscomb, 11/18/22) 3FGM: 3FGA: 9 (at Syracuse, 1/14/23) 3FGA: 6, 2x (last vs Georgia Tech, 1/10/23) FTM: FTM: 11 (vs Bellarmine, 12/23/20) FTA: 7 (vs Georgia Tech, 1/10/23) FTA: Ast: 6 (at Syracuse, 1/14/23) 6 (at Syracuse, 1/14/23) Ast: 2, 2x (last vs Boston, 12/7/22) 2, 2x (last vs Boston, 12/7/22) Stl: 4 (vs BC, 1/21/23) Stl: 4, 2x (last vs BC, 1/21/23)

CAREER BESTS

42, 2x (last vs Georgia Tech, 1/10/23)

SEASON		CAREER
15	Double-Figure Scoring	88
1	Double-Figure Rebounding	5
1	Double-Doubles	5
2	20-Point Games	10

Date	Opponent	GS	MIN	FG-A	3P-A	FT-A	RB	PF	Α	TO	ST	BL	PT
11/10	Radford	*	39	1-8	0-2	6-6	1-4-5	3	1	1	0	0	8
11/13	Youngstown St	*	38	9-14	1-2	1-1	1-6-7	1	3	3	0	0	20
11/16	Southern Indiana	*	34	5-7	2-4	2-2	1-2-3	2	2	1	1	0	14
11/18	Lipscomb	*	40	9-13	6-8	0-0	0-5-5	1	1	1	0	0	24
11/22	Bowling Green	*	38	4-9	1-3	2-2	0-6-6	2	1	0	2	2	11
11/25	vs St Bonaventure	*	34	3-12	1-4	2-2	1-1-2	0	0	0	1	0	9
11/30	Michigan St	*	36	5-9	2-4	0-0	0-5-5	2	1	0	0	1	12
12/3	Syracuse	*	36	6-13	3-4	1-1	4-5-9	1	3	0	0	0	16
12/7	Boston	*	37	2-10	1-3	4-6	0-5-5	3	1	1	1	2	9
12/11	Marquette	*	37	3-8	0-2	0-0	0-2-2	3	4	2	0	0	6
12/18	vs Georgia	*	34	1-7	1-2	0-0	1-2-3	5	4	2	0	0	3
12/21	@ Florida St	*	37	1-4	0-1	0-0	0-3-3	1	2	0	0	0	2
12/27	Jacksonville	*	30	5-12	2-5	0-0	1-1-2	1	3	0	2	0	12
12/30	Miami	*	30	7-11	0-1	0-0	1-1-2	0	2	4	1	0	14
1/3	@ BC	*	35	6-12	3-5	1-2	2-4-6	2	2	0	1	0	16
1/7	@ UNC	*	37	5-10	0-1	0-0	0-7-7	3	1	0	0	0	10
1/10	Georgia Tech	*	42	6-11	1-3	6-7	2-10-12	2	2	3	1	1	19
1/14	@ Syracuse	*	39	6-13	3-9	0-0	1-1-2	2	6	1	2	0	15
1/17	Florida St	*	38	5-11	1-3	0-0	4-4-8	4	1	0	2	0	11
1/21	BC	*	37	5-13	1-6	2-4	1-4-5	2	2	2	4	0	13
1/24	@ NC St	*	30	4-8	3-5	0-0	0-5-5	4	1	2	0	0	11
1/28	Louisville												
2/4	Wake Forest												
2/8	@ GT												
2/11	VT												
2/14	@ Duke												
2/18	@ Virginia												
2/22	UNC												
2/25	@ Wake Forest												
3/1	Pitt												
3/4	@ Clemson												

2022-23 UPDATE

Honors

- 2022-23 Team Captain, 2x Team Captain
- 2022 All-ACC Third Team
- 2022 NABC All-District 2 Second Team
- 2021-22 ACC Co-Player of the Week (12/27/21)
- Started all 21 games, averaging 36.1 minutes ranks 1st in the ACC.
- Played in his 142nd game against North Carolina on Jan. 7 breaking the all-time program record previously held by Rex Pfleuger. Now at 147 played in every game since arriving to campus.
- Connecting on 41.6 percent from deep, averaging 1.5 makes per game.
- Goodwin has found his offensive rhythm with 9 straight games in double figures. He's amassed 121 points in that span, averaging 13.4 ppg. He is 49-of-101 (.485) from the field in that stretch.
- In 2023 (7 games), Goodwin is averaging 13.6 ppg (95 points).
- He's also been more active on the glass in 2023 grabbing 45 boards over the last 7 games aka 6.4 rpg.
- Tied his career high of 4 steals to go with his 13 points vs BC on Jan. 21. He now has amassed 96 points in his last 6 games against Boston College (16.0 ppg). The first game vs BC earlier this season, Goodwin managed to score a team best 16 points.
- Season high 6 assists to go with his 15 points at Syracuse on Jan. 14.
- Team high 19 points and career best 12 rebounds in ACC win over Georgia Tech on Jan. 10. Goodwin connected on a big three in the overtime period.
- Carried the Irish to a 66-65 victory over Lipscomb, hitting the go-ahead three and game-winner with 14 seconds left. Goodwin tied his career high in made three-pointers, converting 6-of-8 from deep. He finished with 24 points on 9-of-13 shooting.
- Led the Irish in scoring with a 20-point performance in the 88-81 win over Youngstown St on Nov. 13. It was the 9th 20-point scoring effort of his career.

GOODWIN'S OVERALL CAREER STATISTICS

SEASON	TEAM	GP-GS	MIN/AVG	FG-FGA	FG%	3FG-3FGA	3FG%	FT-FTA	FT%	OFF	DEF	TOT	AVG	PF-FO	Α	TO	BLK	STL	PTS	AVG
2018-19	ND	33-9	813/24.6	70-186	.376	24-70	.343	47-61	.770	39	68	107	3.2	38-0	36	27	5	14	211	6.4
2019-20	ND	32-2	837/26.2	125-289	.433	52-138	.377	45-54	.833	27	96	123	3.8	37-0	42	26	5	13	347	10.8
2020-21	ND	26-19	867/33.4	110-255	.431	38-108	.352	50-58	.862	21	113	134	5.2	32-0	43	26	5	13	308	11.8
2021-22	ND	35-34	1170/33.4	177-351	.504	70-153	.458	51-62	.823	32	133	165	4.7	58-0	44	35	3	22	475	13.6
2022-23	ND	21-21	757/36.1	98-215	.456	32-77	.416	27-33	.818	21	83	104	5.0	44-1	43	23	6	18	255	12.1
ТОТ	AL	147-85	4445/30.2	580-1296	.448	216-546	.396	220-268	.821	140	493	633	4.3	209-1	208	137	24	80	1596	10.9



Honors • 2020 ACC Academic Honor Roll

ROBBY CARMODY

SEASON BESTS

6-3 // GRADUATE // GUARD

MARS, PA

MARS AREA

Pts:		Pts:	13 (vs Robert Morris, 11/9/19)
Rebs:		Rebs:	4 (vs UIC, 11/6/18)
FGM:		FGM:	4 (vs Robert Morris, 11/9/19)
FGA:	1 (vs Southern Indiana, 11/16/22)	FGA:	
3FGM:		3FGM:	1 (vs Radford, 11/14/18)
3FGA:		3FGA:	
FTM:		FTM:	5, 2x
FTA:		FTA:	
Ast:		Ast:	2 (vs Howard, 11/12/19)
Blk:		Blk:	1 (vs Robert Morris, 11/9/19)
Stl:	1 (at UNC, 1/7/23)	Stl:	4 (at UNC, 11/6/19)
Min:	2, 2x (last at UNC, 1/7/23)	Min:	22 (vs Howard, 11/12/19)

CAREER BESTS

<u>SEASON</u>	<u>CAREER</u>
0Double-Figure Scoring	0

0		Dou	ble-Figure	Scoring			•••••		-	CARE		
		2022-23 GA	ME-BY-	GAME	STAT	ISTIC	S					_
Date	Oppopent	GS MIN FG.	Δ 3P-A	FT-A	RR	PF	Δ	TO	ST	RI	PTS	

Carmody has battled back from numerous injuries over his Irish career. Below is a timeline:

2018-19

An MRI conducted on December 14, 2018, revealed a partial labrum tear in his left shoulder that required

• Played the final minute of the Southern Indiana win on Nov. 16. Then saw action in the final 2 minutes

2019-20

Underwent successful surgery on Monday, December 9, 2019, on his left ACL

of both the Jacksonville win on Dec. 27 and the UNC game on Jan. 7.

2020-21

Had a set back in his recovery from ACL surgery, suffering a broken knee cap in his surgically repaired knee in September. Underwent surgery to repair the fracture on September 23, 2020. Did not compete during the 2020-21 season.

2021-22

Made his first appearance in a game in over two years, checking in for the final six seconds of the victory over Pittsburgh (3/5/22). Continuing to rehab from his knee injuries, he still wasn't cleared for full basketball participation.

Date Opponent GS MIN FG-A 3P-A FT-A RB PF A TO ST BL PTS
11/13 Youngstown St DNP
11/16 Southern Indiana 1
11/18 Lipscomb DNP 11/22 Bowling Green DNP 11/25 vs St Bonaventure DNP 11/30 Michigan St DNP 12/3 Syracuse DNP
11/22 Bowling Green DNP 11/25 vs St Bonaventure DNP 11/30 Michigan St DNP 12/3 Syracuse DNP
11/25 vs St Bonaventure DNP 11/30 Michigan St DNP 12/3 Syracuse DNP
11/30 Michigan St DNP 12/3 Syracuse DNP
12/3 Syracuse DNP
_ · · · · · · · · · · · · · · · · · · ·
l 12/7 Boston DNP
12/11 Marquette DNP
12/18 vs Georgia DNP
12/21 @ Florida St DNP
12/27 Jacksonville
12/30 Miami DNP
1/3 @ BC DNP
1/7 @ UNC 2 0-0 0-0 0-0 0-0 0 0 1 0 0
1/10 Georgia Tech DNP
1/14 @ Syracuse DNP
1/17 Florida St DNP
1/21 BC DNP
1/24 @ NC St DNP
1/28 Louisville
2/4 Wake Forest
2/8 @ GT
2/11 VT
2/14 @ Duke
2/18 @ Virginia
2/22 UNC
2/25 @ Wake Forest
3/1 Pitt
3/4 @ Clemson

CARMODY'S OVERALL CAREER STATISTICS

SEASON	TEAM	GP-GS	MIN/AVG	FG-FGA	FG%	3FG-3FGA	3FG%	FT-FTA	FT%	OFF	DEF	тот	AVG	PF-FO	Α	то	BLK	STL	PTS	AVG
2018-19	ND	9-2	89/9.9	11-34	.324	1-11	.091	10-13	.769	9	6	15	1.7	11-0	2	11	1	4	33	3.7
2019-20	ND	7-0	96/13.8	13-26	.500	0-6	.000	12-17	.706	2	9	11	1.6	14-0	4	6	1	6	38	5.4
2021-22	ND	1-0	0/0.1	0-0	.000	0-0	.000	0-0	.000	0	0	0	0.0	0-0	0	0	0	0	0	0.0
2022-23	ND	2-0	3/1.5	0-1	.000	0-0	.000	0-0	.000	0	0	0	0.0	0-0	0	0	0	0	0	0.0
TOTA	AL	19-2	189/9.9	24-61	.393	1-17	.059	22-30	.733	11	15	26	1.4	25-0	6	17	2	10	71	3.7



MATT '

NA

6-9 // JUNIOR // FORWARD

BLAUVELT, NY

BERGEN CATHOLIC

2022-23 UPDATE

- Played 11 games, averaging 3.0 minutes off the bench.
- Saw his first minutes of the 2022-23 season against Youngstown St on Nov. 13. Recorded an assist in two minutes of action.
- Recorded his first block and rebound of the season in three minutes of action vs Southern Indiana (11/16).
- In the final 2 minutes of the Jacksonville win on Dec. 27, Zona got an O-board and putback for 2 points.
- Scored in 3 straight games from Dec. 27-Jan. 7, going 3-for-4.

2021-22

Played in eight games, averaging 2.3 minutes off the bench.

Scored a season-high three points against Western Michigan on Dec. 20.

Also tallied points against Duke on Jan. 31 and Pittsburgh on March 5.

Reeled in a season-high four rebounds vs Georgia Tech on Feb. 26.

2020-21

Focused effort in practice leading up to the game at Miami (1/24/21) earned him his first career start, pulling down two rebounds in the game's first four minutes.

Scored his first career field goal in the second half against No. 22/20 Ohio State (12/8/20), putting back an offensive rebound.

Made his Notre Dame debut at No. 13/12 Michigan State (11/28/20), hitting a free throw, blocking a shot and recording a steal in six minutes of action.

HIGH SCHOOL

The 64th-ranked center and 15th-ranked player in New Jersey by 247Sports // The 2019-20 North Jersey Basketball Player of the Year after leading Bergen Catholic to a 22-7 record, scoring 14.8 points per game with 11.4 rebounds and 2.5 blocks // Finished his career at Bergen Catholic by logging 1,237 points, second-most all-time in the boys basketball program // Named the New Jersey Scholar-Athlete of the Year in 2020 // Earned first-team all-Bergen County honors in 2018, 2019 and 2020 // Competed for NJ Shoreshots on the AAU circuit.

SEASON BESTS CAREER BESTS Pts: 2, 3x (last at UNC, 1/7/23) Pts: 3, 3x

FGA: 2,3x (last at UNC, 17/23) FGA: 2,3x (last vs BC, 1/21/23) Rebs: 5 (at UNC, 1/2/21) FGM: 1,5x (last at UNC, 1/7/23) FGA: 2 (at BC, 1/3/23) FGA:

2 (at BC, 1/3/23) FGA: 3FGM: 1 (vs Marquette, 12/11/22) 3FGA:

1 (vs Youngstown St, 11/13/22)

10 (at BC, 1/3/23)

3FGM:

3FGA:

FTM:

FTA:

Ast:

Blk:

Stl:

FTM: 2 (vs Duke, 1/31/22)

FTA: Ast: 1, 3x (last vs Youngstown St, 11/13/22)

1 (vs Southern Indiana, 11/16/22)

Blk: 1, 6x (last vs Southern Indiana, 11/16/22)

Stl: 1, 2x

: 1, 2x n: 18 (at UNC, 1/2/21)

SEASON		CAREER
0	Double-Figure Scoring	0
	Double-Figure Rebounds	
V		

goonent ord grigstown St hern Indiana omb ling Green Bonaventure igan St icuse on juette torgia orionville hi icuse licuse		DNP 2 3 DNP DNP DNP DNP DNP 2 DNP 2 DNP 2 DNP 6 3	0-0 0-0 0-0 1-1 1-2 1-1 0-0	0-0 0-0 0-0 0-1 0-0 0-0 0-0 0-0	0-0 0-0 0-0 0-0 0-0 0-0 0-0	0-0-0 0-1-1 0-0-0 0-0-0 1-0-1 0-1-1 0-0-0	PF 0 0 0 0 0 0 0 2 1	1 0 0 0 0	0 1 0 0 0	0 0 0 0 0 0	0 1 0 0 0	0 0 0 2 2
nern Indiana omb ing Green Bonaventure igan St cuse on juette corgia orida St conville in in the state of the		3 DNP DNP DNP DNP DNP 2 2 DNP 2 DNP 10 6 3	0-0 0-1 0-0 1-1 1-2 1-1	0-0 0-1 0-0 0-0 0-0	0-0 0-0 0-0 0-0	0-0-0 0-0-0 0-0-0 1-0-1	0 0 0 0 2	0 0 0	0 0	0 0 0	0 0	0 0 0 2
omb ing Green Bonaventure igan St icuse on juette eorgia orida St ionville ni icus idC ggia Tech racuse		DNP DNP DNP DNP DNP 2 2 DNP 2 DNP 10 6	0-1 0-0 1-1 1-2 1-1	0-1 0-0 0-0 0-0	0-0 0-0 0-0 0-0	0-0-0 0-0-0 1-0-1	0 0 0 2	0 0 0	0 0	0 0	0 0	0 0
ing Green Bonaventure igan St cuse on quette eorgia orida St conville ni c		DNP DNP DNP DNP DNP 2 2 DNP 2 DNP 10 6	0-0 1-1 1-2 1-1	0-0 0-0 0-0 0-0	0-0 0-0 0-0 0-0	0-0-0 1-0-1 0-1-1	0 0 2	0 0	0	0	0	2
Bonaventure igan St cuse on quette torgia orida St conville ni i C gia Tech racuse		DNP DNP DNP DNP 2 2 DNP 2 DNP 10 6	0-0 1-1 1-2 1-1	0-0 0-0 0-0 0-0	0-0 0-0 0-0 0-0	0-0-0 1-0-1 0-1-1	0 0 2	0 0	0	0	0	2
igan St cuse on quette corida St conville ni ci dC gia Tech gracuse		DNP DNP DNP 2 2 DNP 2 DNP 10 6	0-0 1-1 1-2 1-1	0-0 0-0 0-0 0-0	0-0 0-0 0-0 0-0	0-0-0 1-0-1 0-1-1	0 0 2	0 0	0	0	0	2
cuse on quette eorgia orida St conville ni i cust GC gia Tech racuse		DNP DNP 2 2 DNP 2 DNP 10 6	0-0 1-1 1-2 1-1	0-0 0-0 0-0 0-0	0-0 0-0 0-0 0-0	0-0-0 1-0-1 0-1-1	0 0 2	0 0	0	0	0	2
on quette eorgia orida St eonville ni : : : !C gia Tech racuse		DNP 2 DNP 2 DNP 10 6 3	0-0 1-1 1-2 1-1	0-0 0-0 0-0 0-0	0-0 0-0 0-0 0-0	0-0-0 1-0-1 0-1-1	0 0 2	0 0	0	0	0	2
juette eorgia orida St eonville ni : : !C gia Tech racuse		2 2 DNP 2 DNP 10 6	0-0 1-1 1-2 1-1	0-0 0-0 0-0 0-0	0-0 0-0 0-0 0-0	0-0-0 1-0-1 0-1-1	0 0 2	0 0	0	0	0	2
orgia orida St oonville ni : IC Gia Tech racuse		2 DNP 2 DNP 10 6 3	0-0 1-1 1-2 1-1	0-0 0-0 0-0 0-0	0-0 0-0 0-0 0-0	0-0-0 1-0-1 0-1-1	0 0 2	0 0	0	0	0	2
orida St sonville si si si Gia Tech racuse		DNP 2 DNP 10 6 3	1-1 1-2 1-1	0-0 0-0 0-0	0-0 0-0 0-0	1-0-1 0-1-1	0	0	0	0	0	2
onville ni lC gia Tech racuse		2 DNP 10 6 3	1-2 1-1	0-0 0-0	0-0 0-0	0-1-1	2	0		-	-	
ni : IC gia Tech racuse		DNP 10 6 3	1-2 1-1	0-0 0-0	0-0 0-0	0-1-1	2	0		-	-	
: IC gia Tech racuse		10 6 3	1-1	0-0	0-0		_	-	0	0	0	2
IC gia Tech racuse		6	1-1	0-0	0-0		_	-	0	0	0	2
gia Tech racuse		3				0-0-0	1					
racuse			0-0	0-0			- 1	0	1	0	0	2
				0-0	0-0	0-0-0	1	0	1	0	0	0
la St		DNP										
		2	0-0	0-0	0-0	0-1-1	0	0	0	0	0	0
		1	0-0	0-0	0-0	0-1-1	0	0	0	0	0	0
St		DNP										
e Forest												
ke												
ginia												
ake Forest												
emson												
r	sville e Forest T uke rginia	sville e Forest T uke rginia ake Forest	sville e Forest i uke rginia ake Forest	sville e Forest T uke rginia ake Forest	sville e Forest T uke rginia ake Forest	sville e Forest T uke rginia ake Forest	sville e Forest T uke rginia ake Forest	sville e Forest Tuske Irginia ake Forest	sville e Forest T uke rginia ake Forest	sville e Forest T uke rginia ake Forest	sville e Forest Tuske rginia ake Forest	sville e Forest Tuske rginia

ZONA'S OVERALL CAREER STATISTICS

SEASON	TEAM	GP-GS	MIN/AVG	FG-FGA	FG%	3FG-3FGA	3FG%	FT-FTA	FT%	OFF	DEF	TOT	AVG	PF-FO	Α	то	BLK	STL	PTS	AVG
2020-21	ND	15-1	75/5.0	5-20	.250	0-3	.000	3-6	.500	11	11	22	1.5	11-0	4	0	3	2	13	0.9
2021-22	ND	8-0	19/2.3	1-2	.500	0-0	.000	4-5	.800	1	6	7	0.9	2-0	0	1	3	1	6	8.0
2022-23	ND	11-0	33/3.0	3-5	.600	0-1	.000	0-0	.000	1	4	5	0.5	4-0	1	3	1	0	6	0.5
TOTA	AL.	34-1	127/3.7	9-27	.333	0-4	.000	7-11	.636	13	21	34	1.0	17-0	5	4	7	3	25	0.7

NUTRE DAME DECODED V				arrol 1	TARTE IN	OTRE DA						
NOTRE DAME RECORED A	Scor	re ∩	pponent	Date	Note	NOTRE DAME HA	υ	Oppon	nt	Date	Dlavor	Stat
1-Point win	73-7		rpponent s Georgia Tech (OT)	1/10/23	NOTE	5 double-figure so	nrers	Opponer at NC Sta		Date 1/24/23	Player JJ Starling	Stat 18
20-Point win	78-		ittsburgh	3/5/22		3 double-ligure sc	01612	at INC 3td	le	1/24/23	Cormac Ryan	19
Consecutive 20-Point wins	79-		Vake Forest	2/2/21							Marcus Hammond	11
consecutive 20 Forme Wills	84-		t Pittsburgh	1/30/21							Dane Goodwin	11
30-Point win	90-		eorgia Tech	2/26/22							Ven-Allen Lubin	10
30-Point ACC win	90-		eorgia Tech	2/26/22		6 double-figure sco	orers	Boston C	ollege (OT)	2/16/22	Dane Goodwin	23
40-Point win	92-4		eattle	11/16/16		o double figure set	JICI J	DOSIONIC	oliege (01)	2/10/22	Blake Wesley	18
50-Point win	107		orth Carolina A&T	12/4/16	&						Nate Laszewski	16
30-Point loss	59-	101 v:	s. North Carolina	3/10/21	#						Paul Atkinson Jr.	13
15-Point rally	93-8	89 at	t Duke	2/9/21							Prentiss Hubb	13
20-Point rally	71-6	65 v:	s. Virginia Tech (2nd half)	3/17/18	#						Cormac Ryan	12
last-second shot win	89-8	87 v:	s. Rutgers (Atkinson Jr. lay up, 1.4)) 3/16/22	\$	7 double-figure sco	rers &	North Car	olina A&T	12/4/16	V.J. Beachem	19
last-10-second win	79-	76 v:	s Radford (Ryan layup 9.5 sec)	11/10/22							Matt Ryan	17
overtime game	73-	72 v:	s Georgia Tech (OT)	1/10/23							Matt Farrell	15
multi-overtime game	89-8		s. Rutgers (20T)	3/16/22	\$						Steve Vasturia	13
overtime victory	73-		s Georgia Tech (OT)	1/10/23							T.J. Gibbs	12
5-game win streak			1/10/22 to present								Rex Pflueger	10
10-game win streak			1/26/14 through 1/5/15								Bonzie Colson	10
15-game win streak	-		2/31/53 through 3/9/54			4 players score 15	points	Ohio Sta	te	12/8/20	Prentiss Hubb	26
5–game loss streak	7		/16/19 through 3/12/19								Nate Laszewski	17
win over a ranked team	70-	52 #.	20/20 Michigan St	11/30/22							Dane Goodwin	16
											Cormac Ryan	15
NOTRE DAME SHOT						2 double-figure rel	oounders	Detroit N	Лercy	12/6/20	Nate Laszewski	11
	%	FGM-F0	GA Opponent	Date	Note						Dane Goodwin	10
55% on FGs	.554	31-56	Bowling Green	11/22/22		2 players with 10	or more assists	Chicago !	State	11/26/12	Eric Atkins	11
55% on FGs, consecutive games	.552	32-58	at Duke	2/9/21							Jerian Grant	10
	.593	32-64	at Georgia Tech	2/6/21		3 players with 5 or	more assists	Fairleigh	Dickinson	11/26/29		5
60% on FGs	.600	33-55	Youngstown State	11/13/22							Rex Pflueger	5
65% on FGs	.660	35-53	at Boston College	2/21/15							Prentiss Hubb	5
65% on FGs, first half	.667	18-27	Georgia Tech	2/26/22		2 players with dou	ıble-doubles	at NC Sta	ate	2/5/22	Paul Atkinson Jr.	15 pts, 10 reb
55% on 3FGs (10+ att)	.583		Pittsburgh	3/5/22							Dane Goodwin	12 pts, 10 reb
60% on 3FGs (10+ att)		10-16	vs. Alabama	3/18/22	\$	3 players with dou	ible-doubles	High Poir	nt	11/16/21	Paul Atkinson Jr.	19 pts, 11 reb
70% on 3FGs (10+ att)			at Florida State	1/18/17							Nate Laszewski	10 pts, 16 reb
90% on FTs (10+ att)		10-11	vs. Alabama	3/18/22	\$						Dane Goodwin	12 pts, 11 reb
100% on FTs (10+ att)		14-14	North Carolina A&T	12/4/16		2 players with 5 or	more 3FGM	at Syracı	JS6	1/30/21	Prentiss Hubb	5-7
100% on FTs	1.000	7-7	at Boston College	12/3/21							Cormac Ryan	5-6
NOTRE DAME						3 players with 3 or	more 3FGM	at Lousiv	/ille	1/22/22	Blake Wesley	3-4
	Pts	ND-Op	p Opponent	Date	Note						Prentiss Hubb	3-5
Scored 100 points	110	110-71	Detroit Mercy	12/10/19							Dane Goodwin	3-5
Scored 110 points	110	110-71	Detroit Mercy	12/10/19		2.20		1611		2/20/44	Trey Wertz	3-3
Scored 100 points on the road	103	103-84	at Providence	2/21/09		2 30-point scorers		Villanov	a	2/28/11	Ben Hansbrough	30
Scored 100 points at a neutral site	100	100-77	vs. Houston	3/12/78	\$	2.20		D It	C	11/22/22	Tim Abromaitis	30
Scored 100 points and lost	106	106-11	9 vs. Houston	3/20/71	\$	2 20-point scorers		Bowling	Green	11/22/22	Nate Laszewski	22
Allowed 100 points	101	59-101		3/10/21	#	2.20 point coorde		at Curaci	100	1/4/20	JJ Starling	23 28
Scored less than 50 points	40	40-50	at Virginia (OT)	2/11/20		3 20-point scorers		at Syracı	126	1/4/20	John Mooney	28
Allowed less than 40 points	39	82-39	Binghamton	11/14/14							Prentiss Hubb	
Allowed less than 50 points	43	59-43	Jacksonville	12/27/22		A player ejected		C+ Franc	ic Prooklyn	12/2/17	T.J. Gibbs	21 Flagrant 2 albox
	Stat	Md-Att	11	Date	Note	A player ejected			,	12/3/17	Bonzie Colson Mike Broy	Flagrant 2 elbov
Made 40 FGs	41	41-59	Detroit Mercy	12/10/19		A coach ejected		or. Ligilo	is Brooklyn	12/3/17	Mike Brey	
Made 10 or more 3FGs		15-37	at Syarcuse	1/14/23								
Made 15 or more 3FGs		15-37	at Syracuse	1/14/23		AN OPPOSING P	I AVEB HVD					
Made 15 or more 3FGs in consecutive games		20-39	Detroit Mercy	12/10/19		AUT OF LOSING F			Discour	0.		Data
J		15-39	UCLA	12/14/19		25	Stat		Player	Oppone NC Stat		Date 1/24/22
Made 10 3FGs in a half	.556		Miami (FL) First Half	2/23/20		25+ points	28		Jarkel Joiner	NC State		1/24/23
Made 20 3FGs		20-39	Detroit Mercy	12/10/19	&	30+ points	30		Olivier Sarr	at Wake		2/29/20
		6 36-38	UIC	11/6/18		35+ points	46 46		Jerome Robinson	Boston		2/6/18
Had 15 or more assists in 1st half	15		at Syracuse	2/20/21		40+ points	46		Jerome Robinson	Boston		2/6/18
Had 15 or more assists in 2nd half	16		Detroit Mercy	12/10/19		45+ points	46		Jerome Robinsoin	Boston		2/6/18
Had 20 or more assists	21		at Syracuse	1/14/23		50+ points	52 16		Marshon Brooks	Provide		2/23/11
Had 25 or more assists	26		at Syracuse	1/4/20		16 rebounds	16		Matthew Cleveland DeJuan Blair	Florida : Pittsbur		1/17/23 1/31/09
Had 30 or more assists	33		Detroit Mercy	12/10/19	&	20 rebounds	22 11 points, 1	1 reb	Yann Faarell	ritisdul	yıı	1/31/09
Had 15 offensive rebounds	19		High Point	11/16/21		2 players w/				St. Bona	aventure	11/25/22
Had 20 offensive rebounds	22		Marshall	11/15/19		double-double	14 points, 1		Chad Venning	Conno	ticut	2/21/06
Had 25 offensive rebounds	26		Louisville (2 OT)	1/16/18	&	a triple-double	18 pts, 10 re		Marcus Williams	Connec		
Had 45 total rebounds	54		High Point	11/16/21		20 pts, 10 reb	29 pts, 14 re		Quinten Post	Boston	-	1/21/23
Had 50 total rebounds	54		High Point	11/16/21		20 pts, 20 reb	23 pts, 22 re	ะม	DeJuan Blair Markell Johnson	Pittsbur		1/31/09
Doubled opponent rebound total	34/15	5	Bellarmine	12/23/20		10 assists	10		Markell Johnson	at NC St		2/3/18
	0		Bellarmine	12/23/20	&	10 blocks 10 steals	10 11		Hasheem Thabeet Mark Macon	Connec		1/5/08
Committed 5 turnovers or less	4		Florida State	1/17/23		IO 2(69)2	11		IVIDIN IVIDUUI	Temple		1/29/89
Committed 25 turnovers	26		at Villanova	2/8/00								
	17		Jacksonville	12/27/22								
			Toledo (OT)	11/21/2019								
Forced 15 turnovers Forced 20 turnovers	21		Torcao (OT)									
Forced 20 turnovers	30		New Hampshire	11/16/01								

LAST TIME A PLAYER ...

AN IRISH PLAYER HA	AD			
	Stat	Player	Opponent	Date
20 or more pts in a half	20 (1st)	Cormac Ryan	#20 Michigan St	11/30/22
20 or more pts in 1st half	20	Cormac Ryan	#20 Michigan St	11/30/22
20 or more pts in 2nd half	23	Prentiss Hubb	at Boston College	2/27/21
25-29 points	29	Nate Laszewski	Boston College	1/21/23
30-39 points	37	Matt Farrell	at Boston College	2/17/18
40-49 points	40	Luke Harangody	at Louisville	2/28/08
50+ points	52	Austin Carr	vs. TCU	3/13/71
15-19 rebounds	17	Paul Atkinson Jr.	Syracuse	2/23/22
20+ rebounds	20	John Mooney	Clemson	3/6/19
a double-double off the bench	16 pts, 10 reb	Nate Laszewski	at Miami	1/24/21
consecutive double-doubles	28 pts, 12 reb	Nate Laszewski	Radford	11/10/22
	14 pts, 10 reb		Youngstown St	11/13/22
	18 pts, 10 reb		Southern Indiana	11/16/22
guard double-double	e 11 pts, 10 reb	Marcus Hammond	at NC State	1/24/23
12 consecutive double-doubles	12	John Mooney	FDU, MD, BC, Det Mercy, UCLA, Indiana, AA&M, Syracuse, NC State, Lville, at GT, Syracuse	11/26/19 - 1/22/20
a triple-double	24 pts, 11 ast, 11 stls		New Hampshire	11/16/01
20 pts, 10 reb	28 pts, 12 reb	Nate Laszewski	Radford	11/10/22
25 pts, 15 reb	28 pts, 16 reb	John Mooney	Marshall	11/15/19
20 pts, 20 reb	25 pts, 20 reb	Troy Murphy	at Seton Hall	1/8/01
20 pts, 10 ast	22 pts, 10 ast	Matt Farrell	vs. Purdue	12/17/16
10+ assists	10	Prentiss Hubb	Syracuse	2/23/22
5-9 blocks	5	Juwan Durham	Alabama A&M	12/29/19
10+ blocks		Jordan Cornette	Belmont	11/17/02
5-9 steals	6	Rex Pflueger	Toledo (OT)	11/21/19
10+ steals 10+ offensive	11	Chris Thomas	New Hampshire	11/16/01
rebounds	11	Martinas Geben #	Louisville (20T)	1/13/16
6 3FGs 7 3FGs	See 7 7-9	Mata Lagranuski	Boston College	1/21/22
8 3FGs	8-15	Nate Laszewski Colin Falls	vs. Syracuse	1/21/23 3/8/07
9 3FGs	9-13	Tim Abromaitis	Villanova	2/28/11
10 3FGs	10-12	Matt Farrell	at Boston College	2/17/18
5 consecutive 3FGs				
without a miss 9 consecutive 3FGs	6 (went 6-6)	Cormac Ryan	#20 Michigan St	11/30/22
without a miss 2 consecutive 20-pt	9-9	Matt Farrell	at Boston College	2/17/18
games	20	Nate Laszewski	vs Georgia	12/18/22
3 consecutive 20-pt	20		Marquette	12/11/22
games	27	Bonzie Colson	Wake Forest	2/7/17
	33		Florida State	2/11/17
A concacution 20	20		at Boston College	2/14/17
4 consecutive 20-pt games	32	Ben Hansbrough (5)		2/23/11
	21		Seton Hall	2/26/11
	30		Villanova	2/28/11
	21		Connecticut	3/5/11
foulad out	5	Dom Camaball	Cincinnati	3/10/11
fouled out # school record; @ Pu	ourcell Pavilion record; 8	Dom Campbell conly triple-double in	at North Carolina school history	1/7/23

NOTRE I	AME HIG	HS	
Notre Dame - Game Highs			
POINTS	88		Youngstown St. (11/13/202
	82		at NC State (01/24/2023)
	82		Bowling Green (11/22/202)
	82		Southern Ind. (11/16/2022
	81		Boston U. (12/07/2022)
FIELD GOALS MADE	33		Youngstown St. (11/13/202
	31		Bowling Green (11/22/202)
FIELD GOAL ATTEMPTS	67		Florida St. (01/17/2023)
	62		Jacksonville (12/27/2022)
FIELD GOAL PERCENTAGE	.600	(33-55)	Youngstown St. (11/13/202
	.554	(31-56)	Bowling Green (11/22/202)
3 PT FG MADE	15		at Syracuse (01/14/2023)
	12		Boston College (01/21/202
	12		Lipscomb (11/18/2022)
3 PT FG ATTEMPTS	38		at Syracuse (01/14/2023)
	33		Syracuse (12/03/2022)
3 PT FG PERCENTAGE	.533	(8-15)	Youngstown St. (11/13/202
	.529	(9-17)	Boston U. (12/07/2022)
FREE THROWS MADE	23		Southern Ind. (11/16/2022
	21		Radford (11/10/2022)
FREE THROW ATTEMPTS	28		Southern Ind. (11/16/2022
	25		Radford (11/10/2022)
FREE THROW PERCENTAGE	.933	(14-15)	Youngstown St. (11/13/202
	.857	(6-7)	Miami (FL) (12/30/2022)
REBOUNDS	41		at NC State (01/24/2023)
	37		Syracuse (12/03/2022)
ASSISTS	21		at Syracuse (01/14/2023)
	16		Bowling Green (11/22/202)
STEALS	10		Boston College (01/21/202
	8		Boston U. (12/07/2022)
BLOCKED SHOTS	6		Georgia Tech (01/10/2023
	6		Boston U. (12/07/2022)
TURNOVERS	17		Miami (FL) (12/30/2022)
	15		at NC State (01/24/2023)
	15		vs Georgia (N) (12/18/2022
FOULS	19		at Syracuse (01/14/2023)
	18		at NC State (01/24/2023)
	18		Florida St. (01/17/2023)
	18		vs Georgia (N) (12/18/2022

Opponent - Game Highs			
POINTS	85		at NC State (01/24/2023)
	84		Boston College (01/21/2023)
	84		Florida St. (01/17/2023)
	81		at North Carolina (01/07/2023)
	81		Youngstown St. (11/13/2022)
FIELD GOALS MADE	33		Youngstown St. (11/13/2022)
	32		Marquette (12/11/2022)
FIELD GOAL ATTEMPTS	68		at NC State (01/24/2023)
	67		Marquette (12/11/2022)
FIELD GOAL PERCENTAGE	.569	(29-51)	Boston College (01/21/2023)
	.547	(29-53)	Lipscomb (11/18/2022)
3 PT FG MADE	12		Boston U. (12/07/2022)
	11		Boston College (01/21/2023)
3 PT FG ATTEMPTS	29		Boston U. (12/07/2022)
	27		Georgia Tech (01/10/2023)
3 PT FG PERCENTAGE	.579	(11-19)	Boston College (01/21/2023)
	.462		Lipscomb (11/18/2022)
FREE THROWS MADE	23		at NC State (01/24/2023)
	23		Florida St. (01/17/2023)
FREE THROW ATTEMPTS	29		Florida St. (01/17/2023)
	27		at NC State (01/24/2023)
FREE THROW PERCENTAGE	1.000	(6-6)	Michigan St. (11/30/2022)
	1.000	(1-1)	Lipscomb (11/18/2022)
REBOUNDS	45		at North Carolina (01/07/2023)
	42		Florida St. (01/17/2023)
	42		Georgia Tech (01/10/2023)
ASSISTS	20		Boston College (01/21/2023)
	20		at Syracuse (01/14/2023)
STEALS	11		Miami (FL) (12/30/2022)
	9		at NC State (01/24/2023)
BLOCKED SHOTS	6		Florida St. (01/17/2023)
	6		at Syracuse (01/14/2023)
	6		at North Carolina (01/07/2023)
TURNOVERS	17		Jacksonville (12/27/2022)
	14		Georgia Tech (01/10/2023)
	14		vs Georgia (N) (12/18/2022)
FOULS	21		Southern Ind. (11/16/2022)
	21		Radford (11/10/2022)

OPPONENT HIGHS

51 59 61 62 63 19 23 23 23 23 48 53 53 53 53 345 383	(19-55)	vs St. Bonaventure (N) (11/25/2022) Jacksonville (12/27/2022) Syracuse (12/03/2022) Syracuse (12/03/2022) ys Georgia (N) (12/18/2022) at Boston College (01/03/2023) vs St. Bonaventure (N) (11/25/2022) Boston College (01/21/2023) vs Georgia (N) (12/18/2022) Marquette (12/11/2022) Syracuse (12/03/2022) Radford (11/10/2022) Boston College (01/21/2023) Boston U. (12/07/2022) Boston U. (12/07/2022)
59 61 62 63 19 23 23 23 23 48 53 53 53 53 345 383 2 7		Jackson/ille (12/77/022) Syracuse (12/03/202) vs Georgia (N (12/18/2022) at Boston College (01/03/2023) vs St. Bonaventure (N) (11/25/022) Boston College (01/03/2023) vs Georgia (N) (12/18/2022) Marquette (12/11/2022) Syracuse (12/03/2022) Radford (11/10/2022) Boston College (01/21/2023) Boston College (01/21/2023) Boston O. (12/07/2022)
61 62 63 19 23 23 23 48 53 53 53 3,345 383 2		Syracuse (12/03/2022) at Boston College (01/03/2023) at Boston College (01/03/2023) vs St. Bonaventure (N) (11/15/2022) Boston College (01/21/2023) vs Georgia (N) (12/18/2022) Marquette (12/11/2022) Syracuse (12/03/2022) Radford (11/10/2022) Boston College (01/21/2023) Boston U. (12/07/2022)
62 63 19 23 23 23 23 48 53 53 53 345 383 2		vs Georgia (N) (12/18/0022) at Boston College (01/03/2023) vs St. Bonaventure (N) (11/25/022) Boston College (01/21/2023) vs Georgia (N) (12/18/2022) Marquette (12/11/2022) Syracuse (12/03/2022) Radford (11/10/2022) Boston College (01/21/2023) Boston U. (12/07/2022)
63 19 23 23 23 23 48 53 53 53 3.345 3.83 2		at Boston College (01/03/2023) vs St. Bonaventure (N) (11/125/2022) Boston College (01/21/2023) vs Georgia (N) (12/18/2022) Marquette (12/11/2022) Marquette (12/11/2022) Radford (11/10/2022) Boston College (01/21/2023) Boston U. (12/07/2022)
19 23 23 23 23 48 53 53 53 345 .383 2		s St. Bonaventure (N) (11/15/2022) Boston College (01/21/2023) vs Georgia (N) (12/18/2022) Marquette (12/11/2022) Syracuse (12/03/2022) Radford (11/10/2022) Boston College (01/21/2023) Boston U. (12/07/2022)
23 23 23 23 48 53 53 53 345 383 2 7		Boston College (0.1/21/2023) vs Georgia (N 1/21/8/2022) Marquette (1.2/11/2022) Syracuse (1.2/03/2022) Boston College (0.1/21/2023) Boston U. (1.2/07/2022)
23 23 23 48 53 53 53 .345 .383 2 7 7		vs Georgia (N) (12/18/2022) Marquette (12/11/2022) Syracuse (12/03/2022) Radford (11/10/2022) Boston College (01/21/2023) Boston U. (12/07/2022)
23 23 48 53 53 53 .345 .383 2 7 7		Marquette (12/11/2022) Syracuse (12/03/2022) Radford (11/10/2022) Boston College (01/21/2023) Boston U. (12/07/2022)
23 48 53 53 53 53 .345 .383 2 7		Syracuse (12/03/2022) Radford (11/10/2022) Boston College (01/21/2023) Boston U. (12/07/2022)
48 53 53 53 .345 .383 2 7 7		Radford (11/10/2022) Boston College (01/21/2023) Boston U. (12/07/2022)
53 53 53 .345 .383 2 7		Boston College (01/21/2023) Boston U. (12/07/2022)
53 53 .345 .383 2 7 7		Boston U. (12/07/2022)
53 53 .345 .383 2 7 7		Boston U. (12/07/2022)
53 .345 .383 2 7		
.345 .383 2 7 7		
.383 2 7 7		vs St. Bonaventure (N) (11/25/2022)
2 7 7	(23-60)	Syracuse (12/03/2022)
7 7	(23-00)	vs St. Bonaventure (N) (11/25/2022)
7		at North Carolina (01/07/2023)
		Jacksonville (12/27/2022)
7		Bowling Green (11/22/2022)
15		Youngstown St. (11/13/2022)
17		Boston U. (12/07/2022)
17		vs St. Bonaventure (N) (11/25/2022)
.118	(2-17)	vs St. Bonaventure (N) (11/25/2022)
.259	(7-27)	Jacksonville (12/27/2022)
2		Jacksonville (12/27/2022)
4		at Syracuse (01/14/2023)
4		Syracuse (12/03/2022)
4		Lipscomb (11/18/2022)
4		Jacksonville (12/27/2022)
5		at Syracuse (01/14/2023)
5		Syracuse (12/03/2022)
5		Lipscomb (11/18/2022)
	(7-14)	at North Carolina (01/07/2023)
		at Boston College (01/03/2023)
		Jacksonville (12/27/2022)
	(2-4)	Lipscomb (11/18/2022)
		Boston College (01/21/2023)
		vs Georgia (N) (12/18/2022)
		vs St. Bonaventure (N) (11/25/2022)
		Florida St. (01/17/2023)
		at Boston College (01/03/2023)
		at NC State (01/24/2023)
		Marquette (12/11/2022)
		Florida St. (01/17/2023)
1		Boston College (01/21/2023)
1		at North Carolina (01/07/2023)
1		at Boston College (01/03/2023)
1		Radford (11/10/2022)
4		Florida St. (01/17/2023)
5		at Syracuse (01/14/2023)
		at Boston College (01/03/2023)
		Bowling Green (11/22/2022)
6		Syracuse (12/03/2022)
	4 4 4 4 5 5 5 5 5 5 5 5 5 5 5 5 5 5 5 5	4 4 4 5 5 5 5 5 5 5 5 5 5 5 5 5 5 5 5 5

0	PPONEI	I TV	Lows
Opponent - Game Lows			
POINTS	43		Jacksonville (12/27/2022)
	52		Michigan St. (11/30/2022)
	62		Syracuse (12/03/2022)
	63		vs St. Bonaventure (N) (11/25/2022)
	65		Lipscomb (11/18/2022)
FIELD GOALS MADE	17		Jacksonville (12/27/2022)
	21		Michigan St. (11/30/2022)
FIELD GOAL ATTEMPTS	49		Jacksonville (12/27/2022)
	51		Boston College (01/21/2023)
FIELD GOAL PERCENTAGE	.347	(17-49)	Jacksonville (12/27/2022)
	.389	(21-54)	Michigan St. (11/30/2022)
3 PT FG MADE	2		at Boston College (01/03/2023)
	3		Syracuse (12/03/2022)
3 PT FG ATTEMPTS	12		at Boston College (01/03/2023)
	12		Michigan St. (11/30/2022)
3 PT FG PERCENTAGE	.167	(3-18)	Syracuse (12/03/2022)
	.167	(2-12)	at Boston College (01/03/2023)
FREE THROWS MADE	1		Lipscomb (11/18/2022)
	3		Syracuse (12/03/2022)
FREE THROW ATTEMPTS	1		Lipscomb (11/18/2022)
	4		Syracuse (12/03/2022)
FREE THROW PERCENTAGE	.579	(11-19)	
	.632	(12-19)	at Boston College (01/03/2023)
REBOUNDS	24		Youngstown St. (11/13/2022)
	29		at Florida St. (12/21/2022)
	29		Michigan St. (11/30/2022)
	29		Radford (11/10/2022)
ASSISTS	6		Jacksonville (12/27/2022)
	8		Michigan St. (11/30/2022)
	8		Bowling Green (11/22/2022)
STEALS	0		Florida St. (01/17/2023)
	1		at Syracuse (01/14/2023)
	1		at Boston College (01/03/2023)
BLOCKED SHOTS	0		Syracuse (12/03/2022)
	0		Southern Ind. (11/16/2022)
TURNOVERS	2		at NC State (01/24/2023)
	3		Marquette (12/11/2022)
FOULS	9		at Florida St. (12/21/2022)
	9		Syracuse (12/03/2022)

NOTRE DAME INDIVIDUAL HIGHS

POINTS	29		Nate Laszewski vs Boston College (01/21/2023)
	28		Nate Laszewski vs Radford (11/10/2022)
	24		Dane Goodwin vs Lipscomb (11/18/2022)
	23		Cormac Ryan vs Michigan St. (11/30/2022)
	23		JJ Starling vs Bowling Green (11/22/2022)
FIELD GOALS MADE	10		JJ Starling vs Bowling Green (11/22/2022)
	9		Dane Goodwin vs Lipscomb (11/18/2022)
	9		Dane Goodwin vs Youngstown St. (11/13/2022)
FIELD GOAL ATTEMPTS	17		Marcus Hammond vs Florida St. (01/17/2023)
	15		Nate Laszewski vs Marquette (12/11/2022)
FIELD GOAL PERCENTAGE (min 5 made)	.909	(10-11)	JJ Starling vs Bowling Green (11/22/2022)
	.857	(6-7)	Cormac Ryan vs Boston U. (12/07/2022)
3 PT FG MADE	7		Nate Laszewski vs Boston College (01/21/2023)
	6		Cormac Ryan vs Michigan St. (11/30/2022)
	6		Dane Goodwin vs Lipscomb (11/18/2022)
3 PT FG ATTEMPTS	12		Marcus Hammond vs Florida St. (01/17/2023)
	9		Nate Laszewski vs Boston College (01/21/2023)
	9		Dane Goodwin at Syracuse (01/14/2023)
	9		Trey Wertz vs Syracuse (12/03/2022)
	9		Trey Wertz vs Southern Ind. (11/16/2022)
PT FG PERCENTAGE (min 2 made)	1.000	(4-4)	Cormac Ryan vs Boston U. (12/07/2022)
	.857	(6-7)	Cormac Ryan vs Michigan St. (11/30/2022)
FREE THROWS MADE	12		Nate Laszewski vs Radford (11/10/2022)
	7		Cormac Ryan vs Southern Ind. (11/16/2022)
FREE THROW ATTEMPTS	15		Nate Laszewski vs Radford (11/10/2022)
	8		Cormac Ryan vs Southern Ind. (11/16/2022)
FREE THROW PERCENTAGE (min 3 made)	1.000	(6-6)	Nate Laszewski vs Boston College (01/21/2023)
	1.000	(6-6)	JJ Starling vs Boston U. (12/07/2022)
	1.000	(6-6)	Nate Laszewski vs Bowling Green (11/22/2022)
	1.000	(6-6)	Cormac Ryan vs Youngstown St. (11/13/2022)
	1.000	(6-6)	Dane Goodwin vs Radford (11/10/2022)
	1.000	(4-4)	Trey Wertz at NC State (01/24/2023)
	1.000	(4-4)	JJ Starling at NC State (01/24/2023)
	1.000	(4-4)	Trey Wertz vs Florida St. (01/17/2023)
	1.000	(4-4)	JJ Starling at Florida St. (12/21/2022)
	1.000	(4-4)	Nate Laszewski vs Lipscomb (11/18/2022)
	1.000	(3-3)	Nate Laszewski vs Youngstown St. (11/13/2022)
REBOUNDS	13		Ven-Allen Lubin vs St. Bonaventure (N) (11/25/2022)
	12		Dane Goodwin vs Georgia Tech (01/10/2023)
	12		Nate Laszewski vs Radford (11/10/2022)
ASSISTS	7		Trey Wertz vs Michigan St. (11/30/2022)
	6		Dane Goodwin at Syracuse (01/14/2023)
	6		Trey Wertz vs St. Bonaventure (N) (11/25/2022)
	6		Trey Wertz vs Bowling Green (11/22/2022)
STEALS	4		Dane Goodwin vs Boston College (01/21/2023)
	4		Cormac Ryan vs Boston U. (12/07/2022)

BLOCKED SHOTS	3	Ven-Allen Lubin vs Boston U. (12/07/2022)
	2	Ven-Allen Lubin at NC State (01/24/2023)
	2	Cormac Ryan at Syracuse (01/14/2023)
	2	Cormac Ryan vs Georgia Tech (01/10/2023)
	2	Ven-Allen Lubin vs Miami (FL) (12/30/2022)
	2	Nate Laszewski at Florida St. (12/21/2022)
	2	Ven-Allen Lubin vs Georgia (N) (12/18/2022)
	2	JJ Starling vs Marquette (12/11/2022)
	2	Dane Goodwin vs Boston U. (12/07/2022)
	2	JJ Starling vs Michigan St. (11/30/2022)
	2	Dane Goodwin vs Bowling Green (11/22/2022)
	2	Nate Laszewski vs Lipscomb (11/18/2022)
	2	Nate Laszewski vs Southern Ind. (11/16/2022)
	2	Ven-Allen Lubin vs Youngstown St. (11/13/2022)
TURNOVERS	5	Trey Wertz at NC State (01/24/2023)
	5	Trey Wertz vs Miami (FL) (12/30/2022)
OULS	5	Dom Campbell at North Carolina (01/07/2023)
	5	Dane Goodwin vs Georgia (N) (12/18/2022)

OPPONENT INDIVIDUAL HIGHS

Opponent - Individual Game Highs			
POINTS	29		Quinten Post vs Boston College (01/21/2023)
	28		Jarkel Joiner at NC State (01/24/2023)
	27		Adrian Nelson vs Youngstown St. (11/13/2022)
	25		Kam Jones vs Marquette (12/11/2022)
	22		Jesse Edwards vs Syracuse (12/03/2022)
FIELD GOALS MADE	12		Adrian Nelson vs Youngstown St. (11/13/2022)
	10		Quinten Post vs Boston College (01/21/2023)
	10		Kam Jones vs Marquette (12/11/2022)
	10		Jesse Edwards vs Syracuse (12/03/2022)
FIELD GOAL ATTEMPTS	20		Kam Jones vs Marquette (12/11/2022)
	18		Jarkel Joiner at NC State (01/24/2023)
	18		Joseph Girard III vs Syracuse (12/03/2022)
	18		Adrian Nelson vs Youngstown St. (11/13/2022)
FIELD GOAL PERCENTAGE (min 5 made)	1.000	(9-9)	Braelen Bridges vs Georgia (N) (12/18/2022)
	1.000	(6-6)	Matthew-Alexander Moncrieffe vs Georgia (N) (12/18/2022)
3 PT FG MADE	5		Chris Bell at Syracuse (01/14/2023)
	5		Nijel Pack vs Miami (FL) (12/30/2022)
	5		Ethan Brittain-Watts vs Boston U. (12/07/2022)
	5		Trevor Lakes vs Southern Ind. (11/16/2022)
3 PT FG ATTEMPTS	12		Kam Jones vs Marquette (12/11/2022)
	10		Ethan Brittain-Watts vs Boston U. (12/07/2022)
	10		Joseph Girard III vs Syracuse (12/03/2022)
3 PT FG PERCENTAGE (min 2 made)	1.000	(2-2)	Anthony Morales vs Boston U. (12/07/2022)
	.800	(4-5)	Quinten Post vs Boston College (01/21/2023)
FREE THROWS MADE	11		Terquavion Smith at NC State (01/24/2023)
	8		larkel loiner at NC State (01/24/2023)
	8		Jalen Warley vs Florida St. (01/17/2023)
	8		Judah Mintz at Syracuse (01/14/2023)
FREE THROW ATTEMPTS	13		Terguavion Smith at NC State (01/24/2023)
	10		Jalen Warley vs Florida St. (01/17/2023)
	10		Judah Mintz at Syracuse (01/14/2023)
FREE THROW PERCENTAGE (min 3 made)	1.000	(8-8)	Jarkel Joiner at NC State (01/24/2023)
THE THIRD I ENGLISHED (IIIII 5 IIIII 6)	1.000	(7-7)	Isaiah Wong vs Miami (FL) (12/30/2022)
	1.000	(6-6)	Olivier-Maxence Prosper vs Marquette (12/11/2022)
	1.000	(6-6)	Gary Solomon vs Southern Ind. (11/16/2022)
	1.000	(5-5)	Quinten Post vs Boston College (01/21/2023)
	1.000	(5-5)	Caleb Mills vs Florida St. (01/17/2023)
	1.000	(5-5)	Jabri Abdur-Rahim vs Georgia (N) (12/18/2022)
	1.000	(4-4)	Makai Ashton-Langford vs Boston College (01/21/2023)
	1.000	(4-4)	Darin Green Jr. vs Florida St. (01/17/2023)
	1.000	(4-4)	Gyasi Powell vs Jacksonville (12/27/2022)
	1.000	(4-4)	Caleb Mills at Florida St. (12/21/2022)
	1.000	(4-4)	Justin Hill vs Georgia (N) (12/18/2022)
	1.000	(4-4)	A.J. Hoggard vs Michigan St. (11/30/2022)
	1.000	(4-4)	Kyrell Luc vs St. Bonaventure (N) (11/25/2022)
	1.000	(4-4)	Samari Curtis vs Bowling Green (11/22/2022)
	1.000	(3-3)	Caleb Love at North Carolina (01/07/2023)
	1.000	(3-3)	Rashaun Agee vs Bowling Green (11/22/2022)
REBOUNDS	1.000	(5-5)	Oso Ighodaro vs Marquette (12/11/2022)
NEDOUIDS	16		Matthew Cleveland vs Florida St. (01/17/2023)
	16		lesse Edwards vs Syracuse (12/03/2022)
ASSISTS	9		Judah Mintz at Syracuse (01/14/2023)
Madiata	8		DeMarr Langford Jr. at Boston College (01/03/2023)

Opponent - Individual Game Highs		
STEALS	3	Terquavion Smith at NC State (01/24/2023)
	3	DeMarr Langford Jr. vs Boston College (01/21/2023)
	3	Miles Kelly vs Georgia Tech (01/10/2023)
	3	RJ Davis at North Carolina (01/07/2023)
	3	Nijel Pack vs Miami (FL) (12/30/2022)
	3	Kevion Nolan vs Jacksonville (12/27/2022)
	3	Terry Roberts vs Georgia (N) (12/18/2022)
	3	Judah Mintz vs Syracuse (12/03/2022)
	3	Isaiah Swope vs Southern Ind. (11/16/2022)
BLOCKED SHOTS	4	Jesse Edwards at Syracuse (01/14/2023)
	4	Ja'von Franklin vs Georgia Tech (01/10/2023)
TURNOVERS	5	Samari Curtis vs Bowling Green (11/22/2022)
	4	Quinten Post vs Boston College (01/21/2023)
	4	Deivon Smith vs Georgia Tech (01/10/2023)
	4	Miles Kelly vs Georgia Tech (01/10/2023)
	4	Braelen Bridges vs Georgia (N) (12/18/2022)
	4	Nevin Zink vs Boston U. (12/07/2022)
FOULS	5	Jaeden Zackery vs Boston College (01/21/2023)
	5	Barry Evans vs St. Bonaventure (N) (11/25/2022)
	5	Gary Solomon vs Southern Ind. (11/16/2022)
	5	Onyebuchi Ezeakudo vs Radford (11/10/2022)

FT%
d FG%
3PT%
FT%
u FG%
3PT%
FT%

NC44

GAME

Nov. 13, 2022

2

Purcell Pavilion (South Bend, IN)

Youngstown St. at Notre Dame

Officials: Ted Valentine, Lee Cassell, Lamar Simpson

Youn	ungstown St 81 Record: 2-1																	
				FG	3P	FT	Re	bou	ınds	Fo	uls	ΤP	AS	τ0	ОТ.	Blo	cks	
NO.	Name		Min	M-A	M-A	M-A	OR	DR	TOT	PF	FD	IP	AS	10	31	BS	BA	+/-
1	Adrian Nelson	F	34:29	12-18	2-4	1-1	3	7	10	2	1	27	1	0	0	2	0	-2
2	Malek Green	F	23:35	3-8	1-4	0-1	1	3	4	2	1	7	0	1	0	0	0	-10
5	Dwayne Cohill	G	32:57	7-13	1-2	3-4	0	0	0	2	4	18	6	2	0	1	1	3
22	Shemar Rathan-Mayes	G	18:24	2-3	0-1	0-0	0	0	0	1	0	4	3	0	1	0	0	2
32	Garrett Covington	G	24:05	1-3	1-3	2-2	0	2	2	1	2	5	2	1	1	0	0	-9
3	Bryce McBride		15:14	1-5	1-3	2-2	0	0	0	2	3	5	0	1	1	0	0	-7
10	John Lovelace, Jr.		13:46	2-2	0-0	0-0	1	0	1	3	0	4	0	2	1	0	0	-10
0	Brandon Rush		16:50	4-11	1-4	0-0	0	0	0	2	0	9	0	0	1	0	2	0
15	Myles Hunter		03:25	0-0	0-0	0-0	0	0	0	1	0	0	2	0	0	0	0	-2
11	Will Dunn		17:15	1-2	0-1	0-0	2	1	3	1	0	2	0	2	1	1	0	0
Tear	n						1	3	4			0		0				
Tota	ls			33-65	7-22	8-10	8	16	24	17	11	81	14	9	6	4	3	-7

YOUNGSTOWN ST, 81

(RV) NOTRE DAME, 88

52.9% 30.8% 100% 50.8% 31.8% 80.0% 2nd FG% 18-34 3PT% FT% 6M FG% 3PT% FT% 4-13 5-5 33-65 7-22 8-10

Notre	Dame - 88	Re	cord: 2-	0													
			FG	3P	FT	Re	bou	nds	Fo	uls	TP	40	то	от	Blo	cks	+/-
NO.	Name	Min	M-A	M-A	M-A	OR	DR	TOT	PF	FD	11-	AS	10	31	BS	BA	+/-
14	Nate Laszewski F	37:38	5-8	1-1	3-3	1	9	10	2	6	14	0	2	0	1	2	5
1	JJ Starling G	37:16	6-13	3-4	2-3	1	3	4	2	3	17	1	2	0	0	1	6
3	Trey Wertz G	31:04	6-9	1-4	2-2	0	3	3	2	1	15	3	2	2	0	0	10
5	Cormac Ryan G	30:12	3-7	1-3	6-6	1	2	3	3	4	13	2	1	2	0	0	-3
23	Dane Goodwin G	38:08	9-14	1-2	1-1	1	6	7	1	2	20	3	3	0	0	1	9
2	Ven-Allen Lubin	23:42	4-4	1-1	0-0	2	2	4	1	0	9	1	3	0	2	0	8
25	Matt Zona	02:00	0-0	0-0	0-0	0	0	0	0	1	0	1	0	0	0	0	0
Tear	n		•	•		1	0	1			0		1				
Tota	ls		33-55	8-15	14-15	7	25	32	11	17	88	11	14	4	3	4	7
												_					0115

3110011	ng by re	mou
1 st FG%	17-27	63.0%
3PT%	4-7	57.1%
FT%	5-6	83.3%
2 nd FG%	16-28	57.1%
3PT%	4-8	50.0%
FT%	9-9	100%
GM FG%	33-55	60.0%
3PT%	8-15	53.3%
FT%	14-15	93.3%
Dead	Ball Rebo	unds: 0, 0

YSU	ND				
2 (1st 19:33)	10 (2 nd 14:46)				
6(2 nd 10:30)	6(2 nd 3:05)				
	3				
	4				
01:28	35:55				
	2 (1 st 19:33) 6(2 nd 10:30)				

ints from	YSU	ND	Period	by Pe	eriod S	coring
irnovers	16	11		1st	2nd	TOT
int	48	44			45	
cond Chance	11	6	YSU	36	45	81
st Breaks	6	4	ND	43	45	88
ench	20	9	ND	43	45	88

Radford - 76 FG Shooting By Pet FG% 16-34 3PT% 6-14 FT% 1-2 ad FG% 14-31 3PT% 2-6 FT% 7-10 M FGW 20.66 47.1% 42.9% 50% 45.2% 33.3% 70% NO. Name NO. Name

13 Shaquan Jules
1 DaQuan Smith
2 Josiah Jeffers
12 Onyebuchi Ezeak
14 Bryan Antoine
15 Madiaw Niang
3 Kenyon Giles
5 Souleymane Kour
0 Justin Archer
54 Ibu Yamazaki F 19:23 G 33:27 G 32:44 G 21:33 G 30:33 15:50 31:55 01:54 11:11 M FG% 30-65 3PT% 8-20 FT% 8-12 30-65 8-20 8-12 10 19 29 21 15 76 12 6 6 1 Notre Dame - 79 | Recursi :1-0 | FG | 3P | FT | Min | M-A | M-A | M-A | G | 31:44 | 7-11 | 2-5 | 12-15 | 63:605 | 7-9 | 4-5 | 0-0 | 63:81:4 | 4-9 | 0-5 | 2-2 | 63:005 | 7-9 | 4-5 | 0-0 | 63:005 | 7-9 | 4-5 | 0-0 | 63:005 | 7-9 | 4-5 | 0-0 | 63:005 | 7-9 | 4-5 | 0-0 | 0-15 | 0-0 | 0-15 | 0-0 | 0-15 | 0-0 | 0-15 | 0-0 | 0-15 | 0-15 | 0-15 | 0-15 | 0-15 | 0-15 | 0-15 | 0-15 | 0-15 | 0-15 | 0-15 | 0-15 | 0-15 | 0-15 | 0-15 | 0-15 | 0-15 | 0-15 | 0-15 | 0-15 | 0-15 | 0-15 | 0-15 | 0-15 | 0-15 | 0-15 | 0-15 | 0-15 | 0-15 | 0-15 | 0-15 | 0-15 | 0-15 | 0-15 | 0-15 | 0-15 | 0-15 | 0-15 | 0-15 | 0-15 | 0-15 | 0-15 | 0-15 | 0-15 | 0-15 | 0-15 | 0-15 | 0-15 | 0-15 | 0-15 | 0-15 | 0-15 | 0-15 | 0-15 | 0-15 | 0-15 | 0-15 | 0-15 | 0-15 | 0-15 | 0-15 | 0-15 | 0-15 | 0-15 | 0-15 | 0-15 | 0-15 | 0-15 | 0-15 | 0-15 | 0-15 | 0-15 | 0-15 | 0-15 | 0-15 | 0-15 | 0-15 | 0-15 | 0-15 | 0-15 | 0-15 | 0-15 | 0-15 | 0-15 | 0-15 | 0-15 | 0-15 | 0-15 | 0-15 | 0-15 | 0-15 | 0-15 | 0-15 | 0-15 | 0-15 | 0-15 | 0-15 | 0-15 | 0-15 | 0-15 | 0-15 | 0-15 | 0-15 | 0-15 | 0-15 | 0-15 | 0-15 | 0-15 | 0-15 | 0-15 | 0-15 | 0-15 | 0-15 | 0-15 | 0-15 | 0-15 | 0-15 | 0-15 | 0-15 | 0-15 | 0-15 | 0-15 | 0-15 | 0-15 | 0-15 | 0-15 | 0-15 | 0-15 | 0-15 | 0-15 | 0-15 | 0-15 | 0-15 | 0-15 | 0-15 | 0-15 | 0-15 | 0-15 | 0-15 | 0-15 | 0-15 | 0-15 | 0-15 | 0-15 | 0-15 | 0-15 | 0-15 | 0-15 | 0-15 | 0-15 | 0-15 | 0-15 | 0-15 | 0-15 | 0-15 | 0-15 | 0-15 | 0-15 | 0-15 | 0-15 | 0-15 | 0-15 | 0-15 | 0-15 | 0-15 | 0-15 | 0-15 | 0-15 | 0-15 | 0-15 | 0-15 | 0-15 | 0-15 | 0-15 | 0-15 | 0-15 | 0-15 | 0-15 | 0-15 | 0-15 | 0-15 | 0-15 | 0-15 | 0-15 | 0-15 | 0-15 | 0-15 | 0-15 | 0-15 | 0-15 | 0-15 | 0-15 | 0-15 | 0-15 | 0-15 | 0-15 | 0-15 | 0-15 | 0-15 | 0-15 | 0-15 | 0-15 | 0-15 | 0-15 | 0-15 | 0-15 | 0-15 | 0-15 | 0-15 | 0-15 | 0-15 | 0-15 | 0-15 | 0-15 | 0-15 | 0-15 | 0-15 | 0-15 | 0-15 | 0-15 | 0-15 | 0-15 | 0-15 | 0-15 | 0-15 | 0-15 | 0-15 | 0-15 | 0-15 | 0-15 | 0-15 | 0-15 | 0-15 | 0-15 | 0-15 | 0-15 | 0-15 | 0-15 | 0-15 | 0-15 | 0-15 | 0-15 | 0-15 | 0-15 | 0-15 | 0-15 | 0-15 | 0-15 | 0-15 | 10 ST Blocks Bs Ba 3 3 0 0 0 0 0 3 3 0 0 1 4 2 2 2 0 0 2 3 1 0 0 0 1 1 0 0 0 1 1 0 1 Rebounds Fouls
OR DR TOT PF FD
0 12 12 3 11
1 2 3 2 1
0 3 3 2 1
3 3 6 3 2
1 4 5 3 6
1 1 2 2 0
0 1 1 FG% 15-25 3PT% 5-11 FT% 5-7 NO. Name 14 Nate Lasze 14 Nate Laszewski
1 JJ Starling
3 Trey Wertz
5 Cormac Ryan
23 Dane Goodwin
2 Ven-Allen Lubin

RAD ND 9 (2nd 13:22) 7 (1st 5:10 Best Scoring Run 8(1st 2:47) 7(1st 9:57) Lead Changes Times Tied Time with Lead 29:19

Points from	RAD	ND
Turnovers	18	6
Paint	36	32
Second Chance	8	5
Fast Breaks	2	2
Bench	35	6

25-48 8-22 21-25 6 26 32 15 21

ND	Period	by Pe	eriod S	coring
6		1st	2nd	TOT
32 5	RAD	39	37	76
6	ND	40	39	79

0 0 79 11 10 3 1 1 3

SOUTHERN INDIANA. 70 NOTRE DAME, 82 Nov. 16, 2022 Purcell Pavilion (South Bend, IN)

NC44 Southern Ind. - 70

NO. Name

33 Trevor Lakes
52 Kiyron Powell
0 Jelani Simmons
1 Isaiah Swope

2 Gary Solomon 32 Jacob Polakovich

32 Jacob Polakovich 24 Jack Campion 13 Jeremiah Hernandez 50 Nick Hittle 3 Tyler Henry 21 AJ Smith

Southern Ind. at Notre Dame cell Pavilion at the Joyce Cente 2022-23 Men's Basketball

5

AS TO ST

42.99 37.59 92.39

52.0% 30.0% 73.3% 47.2% 34.6%

NC44

Nov. 18, 2022

GAME

4

Purcell Pavilion (South Bend, IN)

Official Basketball Box Score - Fina **Lipscomb at Notre Dame**

3PT% FT% 22.2% 25% 48.4% 41.7% 90.9% 41.3% 33.3% 73.3% 15-31 3PT% FT% 5-12 10-11 26-63 7-21 11-15 M FG% 3PT%

Lipsc	omb - 65		Red	ord: 2-2	!	
				FG	3P	F
NO.	Name		Min	M-A	M-A	M-
23	Ahsan Asadullah	С	25:19	5-9	0-0	0-
2	Will Pruitt	G	30:41	1-3	0-0	0-
3	Trae Benham	G	32:25	7-13	4-7	1-
4	Derrin Boyd	G	34:12	4-7	1-1	0-
32	Matthew Schner	G	28:51	3-6	0-2	0-
0	A.J. McGinnis		12:44	0-2	0-1	0-
41	Jacob Ognacevic		26:49	9-12	1-1	0-
35	Grant Asman		02:59	0-0	0-0	0-
11	Quincy Clark		02:06	0-0	0-0	0-
14	Tommy Murr		03:54	0-1	0-1	0-
Tean	n					

g By Po 10-28 3-9 0-0 AS TO ST FG% 3PT% FT% 35.7% 33.3% 0% 76.0% 75.0% 100% 54.7% 46.2% PF F0
4 0
2 2
1 1 1
0 1
1 0
1 1
1 1
0 0
0 0 2 1 3 2 0 1 0 0 2 2 0 3 0 2 0 3 0 0 0 2 3 1 -4 5 -10 0 -4 3 4 5 5 8 1 3 0 1-1 1 4 0-0 0 5 0-0 2 6 0-0 0 1 0-0 0 3 0-0 0 0 0 0 1 nd FG% 19-25 1 0 0 1 0 0 3PT% 3-4 FT% 1-1 M FG% 29-53 3PT% 6-13 FT% 1-1 0 0 1 1 0 0 0 0 1

29-53 6-13 1-1 5 27 32 10 6 65 13 10 3 2 3 -1 Totals

LIPSCOMB, 65

NOTRE DAME, 66

lotre	Dame - 66	Re	cord: 4-0)																
			FG	3P	FT	Re	ebou	nds	Fo	uls	TP	AS	то	ет	Blo	cks	+/-	Shooti	ng By Pe	riod
NO.	Name	Min	M-A	M-A	M-A	OR	DR	TOT	PF	FD	11-	АЗ	10	31	BS	BA	+/-	1st FG%	12-31	38.7%
14	Nate Laszewski F	40:00	5-11	2-5	4-4	2	7	9	0	6	16	2	1	0	2	1	1	3PT%	5-20	25.0%
1	JJ Starling G	30:07	5-11	1-3	0-0	0	1	1	2	0	11	0	1	1	0	-1	-6	FT%	0-0	0%
3	Trey Wertz G	38:56	3-9	2-7	0-1	1	1	2	2	4	8	4	2	1	0	0	1	2 nd FG%	13-25	52.0%
5	Cormac Ryan G	37:50	3-9	1-5	0-0	2	1	3	1	0	7	4	1	3	1	0	-2	3PT%	7-10	70.0%
23	Dane Goodwin G	40:00	9-13	6-8	0-0	0	5	5	1	0	24	1	1	0	0	0	1	FT%	4-5	80%
2	Ven-Allen Lubin	13:07	0-3	0-2	0-0	0	3	3	0	0	0	0	1	0	0	0	10	GM FG%	25-56	44.6%
Tear	n					0	1	1			0		0					3PT%	12-30	40.0%
Tota	ls		25-56	12-30	4-5	5	19	24	6	10	66	11	7	5	3	2	1	FT%	4-5	80.0%
																		David	Dall Daka	

	LIP	ND				
Biggest lead	5 (1 st 19:07)	11 (1 st 4:27)				
Best Scoring Run	8(2 nd 2:11)	10(1 st 4:27)				
Lead Changes	8(2 nd 2:11) 10(1 st 4:27) 3					
Times Tied	2	2				
Time with Lead	10:18	28:22				

Points from	LIP	ND	Period by Period Scoring											
Turnovers	5	13		1st	2nd	TOT								
Paint	42	22	LIP	23	42	0.5								
Second Chance	4	6	LIP	23	42	65								
Fast Breaks	0	0	ND	29	37	66								
Bench	19	0	ND	29	3/	99								

Tota	ils			26-63	7-21	11-15	8	2/	35	21	14	70	14	/	/	0	4	-12			
													Te	chn	ical	Foul	s::N	ONE			
Notre	Dame - 82		Re	cord: 3-	0																
				FG	3P	FT	Re	bou	ınds	Fo	uls	TD	AS	Τ0	СТ	Blo	cks	+/-	Shooti	ng By Pe	eri
NO.	Name		Min	M-A	M-A	M-A	OR	DR	TOT	PF	FD	115	AS	10	31	BS	BA	+/-	1st FG%	12-28	
14	Nate Laszewski	F	34:21	6-10	2-4	4-5	0	10	10	3	6	18	1	1	0	2	0	11	3PT%	6-16	
1	JJ Starling	G	33:49	4-12	0-4	2-2	0	5	5	2	2	10	1	1	1	0	0	16	FT%	12-13	
3	Trey Wertz	G	35:30	6-12	3-9	5-6	0	2	2	2	4	20	3	0	1	0	0	10	2 nd FG%	13-25	
5	Cormac Ryan	G	29:25	2-7	2-3	7-8	0	5	5	3	3	13	3	2	0	0	0	17	3PT%	3-10	
23	Dane Goodwin	G	34:27	5-7	2-4	2-2	1	2	3	2	3	14	2	1	1	0	0	14	FT%	11-15	
2	Ven-Allen Lubin		23:26	2-4	0-2	2-2	1	3	4	2	1	6	1	3	0	1	0	5	GM FG%	25-53	
13	Dom Campbell		03:29	0-0	0-0	0-0	0	0	0	0	0	0	1	0	0	0	0	1	3PT%	9-26	
25	Matt Zona		02:45	0-0	0-0	0-0	0	1	1	0	0	0	0	1	0	1	0	-6	FT%	23-28	
4	Alex Wade		01:24	0-0	0-0	1-3	0	0	0	0	2	1	0	1	0	0	0	-4	Dead	Ball Rebo	our
24	Robby Carmody		01:24	0-1	0-0	0-0	0	0	0	0	0	0	0	0	0	0	0	-4			
Tear	n						3	2	5			0		0							
Tota	ls			25-53	9-26	23-28	5	30	35	14	21	82	12	10	3	4	0	12			

M-A 2-3 1-4 0-0 0-0 6-6

2-2 0-0 0-0 0-0 0-0 0-0

FG 3P

7-11 1-5 2-10 4-10 2-5 7-10 0-3 0-2 1-1 1-5 1-1 5-7 0-0 1-6 0-4 1-1 0-0 0-0 0-0 0-0 0-3 0-0

Min

G 30:54 G 27:27 G 25:17

22:03

11:21

	USI	ND
Biggest lead	0 (1st 20:00)	21 (2 nd 19:46)
Best Scoring Run	9(2 nd 14:03)	9(1 st 8:26)
Lead Changes		0
Times Tied		0
Time with Lead	00:00	39:43

Points from	USI	ND	Period	Period by Period Scoring												
Turnovers	14	10		1st	2nd	TOT										
Paint	30	26	USI	25	45	70										
Second Chance	12	10	USI	25	45	70										
Fast Breaks	7	0	ND	42	40	82										
Bench	22	7	ND	42	40	62										

31.09

25.0% 0% 38.5% 0.0% 78.6% 34.5% 11.8% 73.3%

46.2% 50.0% 100% 35.7% 35.7% 87.5% 40.7% 41.7% 90.0%

FG%

3PT% FT% 2-8 0-1

FT% 3PT% FT% iM FG% 3PT% FT% 0-1 10-26 0-9 11-14 19-55 2-17 11-15

FG% 3PT% FT% d FG%

3PT% 5-14 FT% 7-8 3M FG% 22-54 3PT% 10-24 FT% 9-10

| Shooting By Period | FG% | 12-26 | 46.3 | 3PT% | 5-10 | 50.0 | FT% | 2-2 | 100 | 4 | FG% | 10-28 | 35.3 |

Nov. 22, 2022 Purcell Pavilion (South Bend, IN)

МСДД Bowling Green - 66

NO. Name

14 Sam Towns
2 Leon Ayers III
3 Kaden Metheny
13 Chandler Turner
15 Samari Curls
5 Rashaun Agee
1 Brenton Mills
12 Isaac Elsasser
4 Willie Lightfoot
10 Anthony McComb III
3 Askson Watson
Team

Biggest lead

Lead Changes Times Tied Time with Lead

Tota

Bowling Green at Notre Dame

			Office	ais. rvi	an Gro	wei, C	arence A	mstrong, is	seac Daille
۸.	то	ст	Blo	cks	+/-		Shooti	ng By Pe	riod
АЗ	10	31	BS	BA	+/-	1 st	FG%	16-30	53.3%
0	0	0	0	0	-12		3PT%	4-10	40.0%
2	0	0	0	2	-11		FT%	4-5	80%
3	1	2	0	1	-8	2 ^{nc}	FG%	10-30	33.3%
2	1	0	0	0	-6		3PT%	2-11	18.2%
1	5	1	0	0	-9		FT%	4-4	100%
0	0	0	3	1	-4	GN	IFG%	26-60	43.3%
0	1	0	0	0	-9		3PT%	6-21	28.6%
0	0	0	0	0	-13		FT%	8-9	88.9%
0	0	0	0	0	-6		Dead	Ball Rebo	unds: 1, 0
0	0	0	0	0	-1				
0	0	0	0	0	-1				
	0								
٥									

8 8 3 3 4 -16

Notre	Dame - 82		Re	cord: 5-	0													
				FG	3P	FT	Rebounds F	Fo	uls	TD	AS	то	ет	Blocks		+/-		
NO.	Name		Min	M-A	M-A	M-A	OR	DR	TOT	PF	FD		73	.0	٥.	BS	BA	T /-
14	Nate Laszewski	F 3	38:01	6-10	4-6	6-6	0	3	3	0	4	22	3	1	0	0	0	17
1	JJ Starling	G 3	32:44	10-11	1-1	2-4	0	6	6	2	2	23	3	2	3	1	1	22
3	Trey Wertz	G 3	36:00	2-8	1-5	0-0	0	3	3	2	2	5	6	1	2	0	1	21
5	Cormac Ryan	G 3	38:42	3-9	0-4	2-2	0	6	6	2	1	8	1	0	0	1	0	16
23	Dane Goodwin	G 3	37:36	4-9	1-3	2-2	0	6	6	2	2	11	1	0	2	2	0	11
2	Ven-Allen Lubin	1	16:10	6-9	0-1	0-0	1	3	4	0	1	12	2	0	0	0	1	-5
13	Dom Campbell	(00:47	0-0	0-0	1-2	0	0	0	0	1	1	0	0	0	0	0	-2
Tear	n		2	1	3			0		1								
Tota	ls			31-56	7-20	13-16	3	28	31	8	13	82	16	5	7	4	3	16

26-60 6-21 8-9 6 24 30 13 8 66

FG M-A 4-6 6-14 2-6 3-6 4-9 5-12 0-2 0-1 1-3 0-0 1-1

19:08 32:28 29:21 29:57 35:25 20:52 09:43 10:20 10:22 01:12 01:12

2 (1st 19:42) 18 (2nd 0:25)

Best Scoring Run 7(2nd 10:55) 17(2nd 0:25)

Technical Fouls::NONE Points from Turnovers BG 40 26 ND 42

st FG% 3PT% FT% and FG% 3PT% FT% 3M FG% 3PT% FT% 5-14 9-10 17-26 2-6 4-6 31-56 7-20 13-16 35.7% 90% 65.4% 33.3% 66.7% 55.4% 35.0% 81.3% GAME ST. BONAVENTURE, 63 NOTRE DAME, 51 Nov. 25, 2022 UBS Arena (Elmont, NY) Official Basketball Box Score - Final

Notre Dame at St. Bonaventure

11/25/22 UBS Arena, Elmont
2022-23 Men's Basketball NC44 Notre Dame - 5 Rebounds Fouls
OR DR TOT PF FD NO. Name 14 Nate Laszewsk 14 Nate Laszewsk
1 JJ Starling
3 Trey Wertz
5 Cormac Ryan
23 Dane Goodwin
2 Ven-Allen Lubin
25 Matt Zona
4 Alex Wade 1 2 4 2 13 0 0 4 Alex Wade Totals Fecord: 4:

Min	FG
Min	M-A
F 16:53	3-5
F 30:56	3-9
F 36:50	7-12
G 40:00	4-13
G 40:00	2-8
23:07	2-6
03:10	0-0
09:04	1-1

0 Barry Evans
2 Yann Farell
32 Chad Venning
1 Kyrell Luc
5 Daryl Banks III
4 Moses Flowers
11 Anouar Mellouk 0-0 1 3-4 4 0-0 4 4-4 0 2-2 0 0-0 0 0-0 0 0-1 2-7 0-0 4-6 2-5 1-4 0-0 1 14 11 4 3 0 0 0 10 7 4 3 0 3 3 1 2 0 35 Anquan Hill 1-1 1-1 0-0 0 UND SBU 8 8 30 18 9 9 9 0 6 10 8 Biggest lead 0 (1st 20:00) 13 (1st 8:48) Turnovers Best Scoring Run 4(1st 6:31) 6(1st 13:54) Paint Second Chance HND 20 31 51 Lead Changes Times Tied 0
Time with Lead 00:00 39:23 Fast Breaks

GAME #20/20 MICHIGAN ST, 52 NOTRE DAME, 70 Nov. 30, 2022 Purcell Pavilion (South Bend, IN)

Michigan St. at Notre Dame NC44

28.69

100

40.7% 40.0% 100% 38.9% 33.3% 100.0%

55.29

61.5% 40% 44.0% 23.1% 8-13 2-5 2-5 11-25 3-13 3-3 27-54 11-26 1009

50.0% 42.3%

Be Le Tir Tir

10-27 2-7 2-2

11-27 2-5 4-4 21-54 4-12

3PT% FT%

Michigan St. FG M-A | 3P | FT | Rebounds | Fouls | NO. Name NO. Name

10 Joey Hauser
22 Mady Sissoko
1 Pierre Brooks
2 Tyson Walker
11 A.J. Hoggard
0 Jaxon Kohler
43 Jason Whitens
5 Tre Holloman
15 Carson Cooper BS BA
0 0
0 0
0 1
0 1
2 1
0 0
0 0
0 0
0 0 -20 -6 -12 -21 -16 -5 -2 6-13 0 1 0 2 3 1 0 G 22:20 G 28:49 G 36:32 G 32:18 07:18 13:52 2-5 1-4 4-13 5-13 1-2 0-0 1-2

22	Mady Sissoko	С	22:20	2-5	0-0	0-0	2	6	8	2	1	4	1	1	0	0	0	-6	FT%
-1	Pierre Brooks	G	28:49	1-4	1-3	0-0	0	3	3	1	2	3	0	0	0	0	1	-12	2 nd FG%
2	Tyson Walker	G	36:32	4-13	2-4	2-2	0	4	4	2	1	12	2	2	2	0	1	-21	3PT%
11	A.J. Hoggard	G	32:18	5-13	1-4	4-4	0	3	3	4	5	15	3	3	0	2	1	-16	FT%
0	Jaxon Kohler		07:18	1-2	0-0	0-0	0	1	1	1	1	2	0	1	0	0	0	-5	GM FG%
43	Jason Whitens		13:52	0-0	0-0	0-0	0	1	1	0	0	0	0	0	1	0	0	-2	3PT%
5	Tre Holloman		11:21	1-2	0-0	0-0	0	1	1	1	0	2	1	0	0	0	0	-6	FT%
15	Carson Cooper		08:31	1-2	0-0	0-0	0	0	0	1	1	2	0	0	0	0	0	-8	Dead B
14	Davis Smith		03:11	0-0	0-0	0-0	0	0	0	0	0	0	0	0	0	0	0	6	
Tear	m						1	0	1			0		1					
													-						
Tota	als			21-54	4-12	6-6	3	26	29	12	12	52	8	8	4	2	3	-18	
	als			21-54	4-12	6-6	3	26	29	12	12	52				_	-	-18 ONE	
Tota	Dame - 70		Rec	21-54 cord: 6-1		6-6	3	26	29	12	12	52				_	-		
Tota			Rec			6-6			29 nds		12 ouls		Т	echr	ical	Foul	-	ONE	Shootin
Tota			Red	ord: 6-1			Re	ebou		Fo			Т		ical	Foul	ls::N		
Tota	Dame - 70	F	Min	ord: 6-1	3P	FT	Re	ebou	nds	Fo	ouls		Т	echr	ical	Foul	s::N	ONE	Shootin
Notre NO.	Dame - 70	F G	Min 38:31	FG M-A	3P M-A	FT M-A	Re or	ebou	nds тот	Fo	ouls FD	TP	AS	TO	ical	Foul Blo	ls::N	+/-	Shootin
Notre NO.	Dame - 70 Name Nate Laszewski		Min 38:31	FG M-A 4-9	3P M-A 1-4	FT M-A 0-0	Re or	bou DR 7	nds тот 8	Fo	ouls FD 4	TP	AS 2	TO 0	ical	Blo BS	cks BA	+/- 18	Shootin 1st FG% 3PT%
Notre NO.	Dame - 70 Name Nate Laszewski JJ Starling	G	Min 38:31 32:03 38:26	FG M-A 4-9 6-14	3P M-A 1-4 0-7	FT M-A 0-0 2-3	Re or 1	DR 7	nds TOT 8 4	FC PF 2	ouls FD 4	TP 9 14	AS 2 2 2	TO 0 0	ST 1	Blo BS 0 2	ls::N	+/- 18 14	Shootin 1 st FG% 3PT% FT%
Notre NO. 14 1 3	Dame - 70 Name Nate Laszewski JJ Starling Trey Wertz	G G	Min 38:31 32:03 38:26	FG M-A 4-9 6-14 2-6	3P M-A 1-4 0-7 2-4	FT M-A 0-0 2-3 2-2	Re or 1 1	DR 7 3 4	nds TOT 8 4 4	FC PF 2 1 2	puls FD 4 2	TP 9 14 8	AS 2 2 7	TO 0 0 3	ST 1 1 0	Blo BS 0 2 0	ls::N	+/- 18 14 18	Shootin 1st FG% 3PT% FT% 2 nd FG%
Notre NO. 14 1 3 5	Dame - 70 Name Nate Laszewski JJ Starling Trey Wertz Cormac Ryan	G G	Min 38:31 32:03 38:26 40:00	FG M-A 4-9 6-14 2-6 8-11	3P M-A 1-4 0-7 2-4 6-7	FT M-A 0-0 2-3 2-2 1-2	Re OR 1 1 0 0	DR 7 3 4 3	nds TOT 8 4 4 3	FC PF 2 1 2	9 PD 4 2 1 2	9 14 8 23	AS 2 2 7	TO 0 0 3 2	ST 1 1 0 0	Blo BS 0 2 0	Is::N	+/- 18 14 18	Shootin 1 st FG% 3PT% FT% 2 nd FG% 3PT%

27-54 11-26 5-8 4 26 30 12 12 70 13 6 2 3 2 18

							Tec	chnica	I Fouls
	MSU	ND	Points from	MSU	ND				
Biggest lead	2 (1 st 18·15)	23 (1st 4:33)	Turnovers	6	10	Period	,		
		- (,	Turriovers	-			1st	2nd	TOT
Best Scoring Run	6(1 st 0:36)	10(1st 13:23)	Paint	26	26	MSU	24	28	52
Lead Changes		1	Second Chance	6	0	MSU	24	28	52
Times Tied		1	Fast Breaks	4	5	ND	42	28	70
Time with Lead	00:07	36:44	Bench	6	4	ND	42	26	70

GAME SYRACUSE, 62 • NOTRE DAME, 61 Dec. 3, 2022 Purcell Pavilion (South Bend, IN)

NC44

Syracuse at Notre Dame Purcell Pavilion at the Joyce Center, No

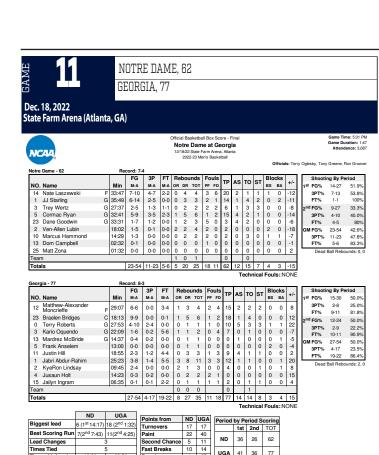
AS TO ST BIOCKS M-A OR DR TOT PF FD TP Shootii 1st FG% 3PT% FT% 2nd FG% 3PT% FT% GM FG% 3PT% FT% 50.0% 30.0% 100% NO. Name NO. Name

O Chris Bell
13 Benny Williams
14 Jesse Edwards
3 Judah Mintz
11 Joseph Girard III
5 Justin Taylor
2 John Bol Ajak
10 Symir Torrence
Team 15-30 Min MA
F 10:10 1-2
F 21:50 1-4
C 40:00 10:15
G 38:17 4-10
G 37:25 9-18
29:43 2-5
18:17 1-3
04:18 0-1 M-A M-A 0-1 0-0 0-1 0-0 0-0 2-2 0-3 1-2 2-10 0-0 1-3 0-0 0-0 0-0 0-0 0-0 0 2 0 0 5 9 0 2 0 5 0 4 0 0 3-10 2-2 2 0 14 2 5 4 0 1 0 3 0 0 0 0 2-2 13-28 0-8 1-2 28-58 3-18 3-4 46.4% 0.0% 50% 0 1 1 0 48.3% 16.7% 75.0% Totals 28-58 3-18 3-4 5 25 30 9 Technical Fouls: Girard III 2nd 8:18

Notre	Dame - 61		Red	ord: 6-2															_			
				FG	3P	FT	Re	bou	ınds	Fo	uls	ТР	۸.	то	ст	Blo	cks	+/-		Shootii	ng By Pe	riod
NO.	Name		Min	M-A	M-A	M-A	OR	DR	TOT	PF	FD	11-	AS	10	31	BS	BA	+/-	1 st	FG%	13-29	44.8%
14	Nate Laszewski	F	33:50	1-6	0-2	0-0	1	6	7	1	0	2	3	2	1	1	0	0		3PT%	8-18	44.4%
-1	JJ Starling	G	27:54	3-9	1-6	0-0	0	1	1	1	1	7	1	0	1	0	0	-4		FT%	1-2	50%
3	Trey Wertz	G	30:15	2-9	2-9	0-0	1	2	3	2	1	6	1	4	1	0	0	6	2 nd	FG%	10-31	32.3%
5	Cormac Ryan	G	35:10	5-11	4-8	0-0	0	3	3	0	1	14	3	2	1	1	0	-4		зрт%	3-15	20.0%
23	Dane Goodwin	G	35:49	6-13	3-4	1-1	4	5	9	1	1	16	3	0	0	0	0	-3		FT%	3-3	100%
2	Ven-Allen Lubin		18:16	4-6	0-0	2-3	4	4	8	0	2	10	1	0	0	0	0	-3	GM	FG%	23-60	38.3%
10	Marcus Hammond		18:46	2-6	1-4	1-1	0	2	2	1	3	6	3	0	0	1	0	3		3PT%	11-33	33.3%
Tear	n					•	2	2	4			0		2						FT%	4-5	80.0%
Tota	ls			23-60	11-33	4-5	12	25	37	6	9	61	15	10	4	3	0	-1		Dead	Ball Rebo	unds: 0, 0
							•						Te	echn	ical	Fou	s::N	ONE				

	01/10								
	SYR	UND	Points from	CVD	UND				
iggest lead	E (200d 2-20)	5 (1st 16:04)				Period	by Pe	erioa S	coring
	- \ -/	3 (1110.04)	Turnovers	13	6		1st	2nd	TOT
est Scoring Run	7(1st 6:20)	6(2 nd 0:29)	Paint	34	18				
ead Changes	1	2	Second Chance	8	17	SYR	35	27	62
mes Tied	1	2	Fast Breaks	4	0	UND	35	26	61
me with Lead	19:04	12:15	Bench	7	16	UND	33	20	61

10MARQUETTE, 79 GAME NOTRE DAME, 64 Dec. 11, 2022 Purcell Pavilion (South Bend, IN) Official Basketball Box Score - Final Marquette at Notre Dame Purceil Pavilion at the Joyce Center, Notre Da 2022-23 Men's Basketball NC44 FG Min M-A F 29:07 4-10 F 32:45 7-10 | Text | NO. Name 12 Olivier-Maxence Prosper 13 Oso Ighodaro 3PT% FT% ad FG% 3PT% FT% M FG% 3PT% FT% 22.2% 50% 48.6% 28.6% 100% 47.8% 26.1% 69.2% 2-9 4-8 4-8 18-37 4-14 5-5 32-67 6-23 9-13 1 Kam Jones
4 Stevie Mitchell
11 Tyler Kolek
23 David Joplin
5 Chase Ross
22 Sean Jones
21 Ben Gold
25 Caleb Kozinski
40 Keeyan Itejere
41 Jonah Lucas
42 Michael Kennedy
51 RJ Walson Kam Jones G 35:00 G 18:42 0 0 0 0 1 0 0 0 0 0 35:06 17:27 14:49 14:49 08:30 03:29 01:01 01:01 01:01 01:01 01:01 otre Dame - 64 Min M-A F 32:31 7-15 G 32:34 4-12 3P M-A 3-7 2-3 FT Rebounds
MAA OR DR TOT
3-4 3 4 7
2-4 2 2 4
1-2 0 3 3
2-2 0 3 3
2-2 0 0 2 2
0-0 2 2 4
0-0 1 3 4
0-0 0 0 0 0
0-0 0 1 1
0-0 0 0 0 0
1 3 4 ST Blocks BS BA 0 0 0 0 0 2 1 0 0 0 1 0 0 0 0 0 1 1 1 0 0 0 0 0 0 0 0 0 0 0 0 0 0 0 0 35.79 33.39 62.59 NO. Name 10-28 4-12 5-8 13-27 6-13 3-4 23-55 10-25 8-12 14 Nate Laszewski 1 JJ Starling 0 0 1 2 3 2 2 1 4 2 0 0 3 1 0 0 0 0 0 0 -17 -13 -14 -13 -16 -3 -1 2 0 3PT% FT% od FG% 3PT% FT% M FG% 3PT% FT% 20 12 7 7 6 4 8 0 0 1 JJ Starling 3 Trey Wertz 5 Cormac Ryan 23 Dane Goodwin 2 Ven-Allen Lubin 10 Marcus Hammond 25 Matt Zona 13 Dom Campbell 12 Tony Sanders Jr. Team G 32:34 G 29:26 G 25:54 G 36:59 15:37 23:53 01:37 01:01 00:28 2-6 2-5 3-8 2-3 3-5 0-1 0-0 0-0 2-5 1-4 0-2 0-0 2-3 0-1 0-0 0-0 2 3 3 1 3 1 4 0 2 0 0 0 0 0 48.1% 46.2% 75% 41.8% 40.0% 66.7% 23-55 10-25 8-12 9 23 32 16 12 64 13 10 1 4 3 -15 MARQ ND Biggest lead 20 (2nd 2:57) 3 (1st 12:25) Turnovers
Paint
Second Chance 10 7 50 22 22 7 Best Scoring Run 11(2nd 4:16) 8(2nd 10:41) 34 45 79 Fast Breaks Times Tied 2 2 Time with Lead 31:44 03:56



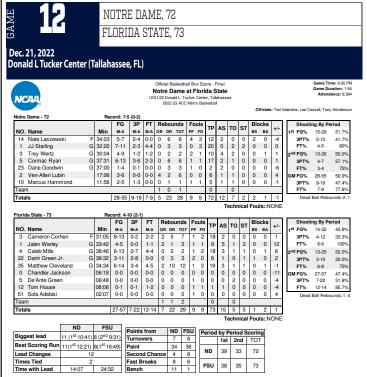
36

UGA 41

4 27

Time with Lead 12:30 23:50

Bench



13

JACKSONVILLE, 43 NOTRE DAME, 59

Dec. 27, 2022 Purcell Pavilion (South Bend, IN)

NC44

Jacksonville at Notre Dame
2 Purcell Pavilon at the Joves Center Motre Dame

Jacks	Oliville - 43		nec	2010: 7-4															
				FG	3P	FT	Re	bou	nds	Fo	uls	TP	•	то	от.	Blo	cks		lΓ
NO.	Name		Min	M-A	M-A	M-A	OR	DR	TOT	PF	FD	IP	AS	10	51	BS	BA	+/-	15
15	Osayi Osifo	F	13:51	0-1	0-0	0-0	0	4	4	4	0	0	0	3	0	1	1	-8	iΙ
3	Kevion Nolan	G	36:53	3-14	2-6	1-2	1	8	9	1	5	9	3	3	3	0	2	-8	i I
10	Gyasi Powell	G	34:35	4-9	0-2	4-4	0	2	2	1	2	12	1	3	0	0	0	-12	2 ^r
11	Jordan Davis	G	37:44	3-8	1-2	0-0	0	5	5	0	0	7	2	2	0	0	1	-14	i I
20	Jarius Cook	G	02:47	0-1	0-0	0-0	0	0	0	0	0	0	0	0	1	0	0	1	i I
0	Omar Payne		23:53	5-6	0-0	0-0	1	8	9	3	1	10	0	2	1	2	0	-6	G
2	Dylan O'Hearn		34:29	2-7	1-4	0-0	2	5	7	1	0	5	0	2	0	1	0	-18	i I
23	Sejr Deans		05:29	0-2	0-0	0-0	1	0	1	1	0	0	0	0	0	0	0	-8	i I
22	Jalen Nesmith		06:25	0-0	0-0	0-0	0	0	0	0	0	0	0	1	0	0	0	-3	i
1	Oumar Koureissi		02:16	0-0	0-0	0-0	0	0	0	0	0	0	0	0	0	0	0	-2	i
14	Carson Brown		01:38	0-1	0-1	0-0	0	0	0	0	0	0	0	0	0	0	0	-2	i
Tear	n		•	•		•	1	1	2			0		1					i
Tota	ls			17-49	4-15	5-6	6	33	39	11	8	43	6	17	5	4	4	-16	ĺ

Shooting By Period
1st FG% 8.27 29.6
3PT% 3-9 33.5
PT% 0-0 0.0
pnd FG% 9-22 40.5
3PT% 1-6 16.7
FT% 5-6 83.5
GM FG% 17-49 34.7
3PT% 4-15 26.7
FT% 5-6 83.8 0% 40.9% 16.7% 83.3% 34.7% 26.7% 83.3%

WOU C	Daille - 35		nec	coru. o-s														
				FG	3P	FT	Re	bou	ınds	Fo	uls	TP	AS	то.		Blo	cks	+/-
NO.	Name		Min	M-A	M-A	M-A	OR	DR	TOT	PF	FD	IP	AS	10	51	BS	BA	+/-
14	Nate Laszewski	F	32:06	2-5	0-3	1-1	0	7	7	1	5	5	0	2	0	1	0	12
1	JJ Starling	G	30:19	5-12	1-3	0-1	3	5	8	2	1	11	3	3	0	0	1	13
3	Trey Wertz	G	27:50	3-7	0-3	0-0	0	3	3	0	1	6	2	0	2	1	0	4
5	Cormac Ryan	G	31:48	2-9	1-6	1-1	0	0	0	2	1	6	1	1	1	0	0	5
23	Dane Goodwin	G	29:46	5-12	2-5	0-0	1	1	2	1	2	12	3	0	2	0	2	4
2	Ven-Allen Lubin		15:42	1-4	0-0	0-0	0	3	3	1	0	2	1	0	1	1	1	13
10	Marcus Hammond		24:19	6-11	3-7	0-1	0	3	3	1	1	15	3	0	1	1	0	19
4	Alex Wade		01:38	0-1	0-0	0-0	0	0	0	0	0	0	0	0	0	0	0	2
12	Tony Sanders Jr.		01:38	0-0	0-0	0-0	0	0	0	0	0	0	0	1	0	0	0	2
13	Dom Campbell		01:38	0-0	0-0	0-0	0	2	2	0	0	0	0	0	0	0	0	2
24	Robby Carmody		01:38	0-0	0-0	0-0	0	0	0	0	0	0	0	0	0	0	0	2
25	Matt Zona		01:38	1-1	0-0	0-0	1	0	-1	0	0	2	0	0	0	0	0	2
Tean	n						1	2	3			0		0				_
Tota	ls			25-62	7-27	2-4	6	26	32	8	11	59	13	7	7	4	4	16

,		Shooti	ng By Pe	riod
-	1 st i	G%	9-31	29.0%
2	1	BPT%	2-16	12.5%
3		-T%	1-2	50%
1	2 nd l	FG%	16-31	51.6%
5		3PT%	5-11	45.5%
1	1	FT%	1-2	50%
3	GMI	FG%	25-62	40.3%
9	;	3PT%	7-27	25.9%
2		FT%	2-4	50.0%
2	1	Dead	Ball Rebo	unds: 0, 0
>	l			

7 (1st 11:14) 16 (2nd 1:51) Best Scoring Run 7(1st 11:14) 9(2nd 8:46) Lead Changes 13:58 21:47 Time with Lead

oints from	JU	ND	Perio	d by F	eriod 9	Scoring
urnovers	5	17		1st	2nd	TOT
aint	20	34				
econd Chance	4	6	JU	19	24	43
ast Breaks	2	7	ND	21	38	59
ench	15	19	IND	21	30	39

#14/16 MIAMI, 76 NOTRE DAME, 65

Dec. 30, 2022 Purcell Pavilion (South Bend, IN)

NC44

GAME

Miami (FL) at Notre Dame

Miam	i (FL) - 76		Re	cord: 13	3-1 (4-0)															
				FG	3P	FT	Re	bou	nds	Fo	uls	1	AS			Blo	cks		Shoot	ing By Pe	eriod
NO.	Name		Min	M-A	M-A	M-A	OR	DR	TOT	PF	FD	IP	AS	10	51	BS	BA	+/-	1st FG%	12-26	46.29
15	Norchad Omier	F	29:39	8-11	0-0	2-4	3	4	7	3	2	18	0	0	2	3	0	14	3PT%	3-9	33.39
2	Isaiah Wong	G	35:57	4-11	0-4	7-7	1	3	4	1	5	15	3	2	1	0	1	13	FT%	6-10	609
11	Jordan Miller	G	34:28	4-9	0-1	4-8	4	4	8	3	5	12	2	2	2	0	1	10	2 nd FG%	17-31	54.89
24	Nijel Pack	G	30:45	8-13	5-8	0-0	0	3	3	3	1	21	0	1	4	0	0	14	3PT%	2-8	25.09
55	Wooga Poplar	G	19:03	2-5	0-1	0-0	0	2	2	0	0	4	1	0	0	0	2	-2	FT%	7-10	709
0	AJ Casey		10:21	0-0	0-0	0-0	0	3	3	0	0	0	0	1	0	0	0	-3	GM FG%	29-57	50.99
4	Bensley Joseph		23:23	1-6	0-3	0-0	0	1	1	0	0	2	0	2	0	0	0	2	3PT%	5-17	29.49
1	Anthony Walker		05:32	1-1	0-0	0-1	1	1	2	1	2	2	0	0	0	0	0	1	FT%	13-20	65.09
5	Harlond Beverly		10:52	1-1	0-0	0-0	0	1	1	0	0	2	4	1	2	0	0	6	Dead	Ball Rebo	ounds: 3.
Tear	n						0	1	1			0		0		•					
Tota	ıls			29-57	5-17	13-20	9	23	32	11	15	76	10	9	11	3	4	11			
													Τ.			F		ONIE			

ord: 9-6 (9-5)

FG 3P F Rebounds Fouls

MA MA MA 0-7 P 9 2 3

38 25 1-1 2 7 9 2 3

6-9 35 0-0 0 3 3 4 0

2-10 28 20 9 9 2 2 1

7-11 0-1 0-0 1 1 2 0 0

2-4 0-0 1-2 2 0 2 2 1

0-8 25 2 1 1 2 2 0 2 2

0-9 0-0 0 0 0 1 0 0 1

1 0 1 0 0 0 0 1 1 2 1

0-0 0 0 0 1 2 1

1 2 3 NO. Name

14 Nate Laszewski
1 JJ Starling
3 Trey Wertz
5 Cormac Ryan
23 Dane Goodwin
2 Ven-Allen Lubin
10 Marcus Hammond
13 Dom Campbell AS TO ST Blocks BS BA

1 1 1 0 0 1 1

1 1 0 0 1 1

2 5 0 0 0 0

5 1 0 1 0

2 4 1 0 1

0 2 1 2 0

0 2 0 0 0

0 0 0 0 FF% 3PT% FT% 3PT% 3PT% FT% M FG% 3PT% FT% 31:54 20:24 32:12 35:11 30:20 18:46 27:32 03:41 41.4% 35.7% 100% 44.6% 37.5%

	MIA	ND
Biggest lead	14 (2 nd 5:59)	3 (1 st 0:49)
Best Scoring Run	9(2 nd 8:28)	8(1st 5:36)
Lead Changes	4	
Times Tied	3	
Time with Lead	34:53	02:43

16

Jan. 7, 2023 Dean E. Smith Center (Chapel Hill, NC)

Points from	MIA	ND	Period	by P	eriod S	Scoring
Turnovers	25	7		1st	2nd	TOT
Paint	42	30		33		70
Second Chance	9	10	MIA	33	43	76
Fast Breaks	10	0	ND	34	31	65
Bench	6	17	ND	34	31	60

NOTRE DAME, 63

BOSTON COLLEGE, 70

Jan. 3, 2023 Conte Forum (Chestnut Hill, Mass.)

NC44

Shooting By Period

NC44

GAME

NOTRE DAME, 64

NORTH CAROLINA, 81

ng By Period

12-31 38.7%

4-8 50.0%

0-3 0%

13-29 44.8%

3-10 30.0%

7-11 63.6%

25-60 41.7%

7-18 38.9%

7-14 50.0%

50.09 50.09 44.49 45.59 33.39 709 47.79 42.19 57.99

			FG	35	FI	ne	DUU	IIus	FU	uis	TD	AS	TO	CT	DIU	CNS	+/-	31100	ing by F	illou
NO.	Name	Min	M-A	M-A	M-A	OR	DR	тот	PF	FD	1,5	MO	.0	31	BS	BA	+/-	1 st FG%	15-31	48.4%
14	Nate Laszewski F	34:54	2-7	0-5	2-2	0	6	6	4	1	6	3	3	1	0	0	-3	3PT%	5-13	38.5%
1	JJ Starling G	28:57	6-14	3-6	1-4	0	3	3	2	2	16	2	0	1	0	3	-2	FT%	3-4	75%
3	Trey Wertz G	35:20	2-9	2-5	0-0	0	1	1	3	1	6	2	0	0	1	0	1	2 nd FG%	9-29	31.0%
5	Cormac Ryan G	34:10	5-11	1-6	0-0	2	3	5	0	2	11	0	1	1	0	0	-5	3PT%	5-16	31.3%
23	Dane Goodwin G	34:50	6-12	3-5	1-2	2	4	6	2	4	16	2	0	1	0	0	-5	FT%	2-6	33.3%
2	Ven-Allen Lubin	00:44	0-0	0-0	1-2	1	0	1	1	1	1	0	0	0	0	0	0	GM FG%	24-60	40.0%
10	Marcus Hammond	21:38	2-5	1-2	0-0	1	2	3	3	0	5	1	1	1	0	0	-9	3PT%	10-29	34.5%
25	Matt Zona	09:27	1-2	0-0	0-0	0	1	1	2	1	2	0	0	0	0	0	-12	FT%	5-10	50.0%
Tear	n					0	2	2			0		0					Dea	Ball Rebo	ounds: 2, 0
Tota	lls		24-60	10-29	5-10	6	22	28	17	12	63	10	5	5	1	3	-7			
					•							Te	chn	ical	Fou	leN	ONE			

20310	n College - 70		ne	cord: 8-			_						_					_
				FG	3P	FT	Re	bou	ınds	Fo	uls	тр	AS	то	от	Blo	cks	+/-
NO.	Name		Min	M-A	M-A	M-A	OR	DR	TOT	PF	FD	11-	АЗ	10	31	BS	BA	+/
1	T.J. Bickerstaff	F	15:40	1-1	0-0	0-2	1	3	4	1	1	2	0	2	0	0	0	-10
10	Prince Aligbe	F	24:28	5-8	0-2	5-6	2	5	7	1	3	15	1	2	0	0	0	0
3	Jaeden Zackery	G	36:41	7-10	1-2	3-5	1	3	4	3	4	18	3	1	0	0	0	7
5	DeMarr Langford Jr.	G	35:58	1-6	0-0	2-2	1	6	7	0	2	4	8	1	0	0	0	8
11	Makai Ashton-Langford	32:11	5-12	1-4	1-2	0	1	1	2	2	12	2	2	0	1	1	3	
12	Quinten Post		24:42	5-9	0-1	0-0	2	7	9	0	3	10	1	1	0	2	0	17
24	CJ Penha		08:53	1-2	0-1	1-2	0	0	0	1	2	3	0	0	1	0	0	4
45	Mason Madsen		15:10	2-4	0-2	0-0	0	2	2	1	0	4	2	0	0	0	0	3
21	Devin McGlockton		06:17	1-2	0-0	0-0	0	3	3	3	0	2	0	0	0	0	0	3
Tear	n						1	3	4			0		0				
Tota	ls		28-54	2-12	12-19	8	33	41	12	17	70	17	9	1	3	1	7	

+/-	Shooti	ng By Pe	eriod
	1st FG%	15-25	60.0%
10	3PT%	1-4	25.0%
0	FT%	3-6	50%
7	2 nd FG%	13-29	44.8%
8	3PT%	1-8	12.5%
3	FT%	9-13	69.2%
17	GM FG%	28-54	51.9%
4	3PT%	2-12	16.7%
	FT%	12-19	63.2%
3	Dead	Ball Rebo	unds:3,0
7			

		ing by re	
1 st	FG%	15-25	60.0%
	3PT%	1-4	25.0%
	FT%	3-6	50%
2 nd	FG%	13-29	44.8%
	3PT%	1-8	12.5%
	FT%	9-13	69.2%
GM	FG%	28-54	51.9%
	3PT%	2-12	16.7%
	FT%	12-19	63.2%

	ND	BC		NID		_			
Biggest lead	10 (2 nd 17:53)	= cond o oos	Points from	ND	BC	Perio	d by F	Period S	Scoring
biggest lead	10 (2" 17:53)	7 (2110 0:20)	Turnovers	6	4		1st	2nd	TOT
Best Scoring Run	7(1 st 17:06)	10(2 nd 0:20)	Paint	24	38			-	
Lead Changes	1		Second Chance	4	7	ND	38	25	63
Times Tied	1		Fast Breaks	5	8	вс	34	36	70
Time with Lead	37:19	01:43	Bench	8	19	ВС	34	36	70

																	Offi	icials:	Ted '	Valentine, A.	J Desai, Ch	nance Mr
Notre	Dame - 64		Re	cord: 8-1	3 (0-5)																	
				FG	3P	FT	Re	bou	nds	Fo	uls	TP	•	то	ОТ.	Blo	cks	+/-		Shootii	ng By Pe	eriod
NO.	Name		Min	M-A	M-A	M-A	OR	DR	тот	PF	FD	IP	AS	10	51	BS	BA	+/-	1	st FG%	12-31	38.7
14	Nate Laszewski	F	33:59	7-10	1-1	2-3	2	6	8	2	3	17	0	1	0	0	0	-16		3PT%	4-8	50.0
1	JJ Starling	G	30:02	4-10	1-4	1-3	1	2	3	1	2	10	3	2	2	0	3	-17		FT%	0-3	0
5	Cormac Ryan	G	27:58	3-12	2-5	0-0	1	5	6	2	0	8	2	2	1	1	0	-11	2	nd FG%	13-29	44.8
10	Marcus Hammond	G	25:23	2-8	2-4	1-4	0	0	0	1	3	7	3	1	1	0	2	-12		3PT%	3-10	30.0
23	Dane Goodwin	G	36:38	5-10	0-1	0-0	0	7	7	3	3	10	1	0	0	0	1	-10		FT%	7-11	63.6
3	Trey Wertz		29:28	2-6	1-3	2-2	1	2	3	1	1	7	2	1	0	0	0	-10	G	M FG%	25-60	41.7
25	Matt Zona		06:21	1-1	0-0	0-0	0	0	0	1	0	2	0	1	0	0	0	-8		3PT%	7-18	38.9
13	Dom Campbell		07:11	1-3	0-0	1-2	1	1	2	5	2	3	0	0	0	0	0	-2		FT%	7-14	50.0
12	Tony Sanders Jr.		01:30	0-0	0-0	0-0	0	0	0	0	0	0	0	0	0	0	0	0	-	Dead	Ball Rebo	ounds: 3
24	Robby Carmody		01:30	0-0	0-0	0-0	0	0	0	0	0	0	0	0	1	0	0	1				
Tear	n			•			1	2	3			0		0								
Tota	ls			25-60	7-18	7-14	7	25	32	16	14	64	11	8	5	1	6	-17				
				•	•	•		Tec	hnic	al F	ouls	:Rv	an 2 ^r	1d7:2	1Ca	mnh	ell 2 ⁿⁱ	d7:21				
North	Carolina - 81		Re	cord: 11	-5 (3-2)						,										
				FG	3P	FT	R	ebou	ınds	Fe	ouls	ТР	AS	τ0	ST	Ble	ocks	+/-		Shooti	ng By Pe	eriod
NO.	Name		Min	M-A	M-A	M-A	OF	R DR	TOT	PF	FD	115	AS	110	31	BS	BA	+/-	1	st FG%	16-32	50.0
5	Armando Bacot	F	31:21	9-17	0-0	3-7	6	7	13	2	7	21	4	2	0	2	0	9		3PT%	5-10	50.0
0	Seth Trimble	G	23:03	1-2	0-1	1-4	0	3	3	2	2	3	4	2	0	2	0	7		FT%	4-9	44.4
1	Leaky Black	G	22:40	2-7	0-2	0-0	1	6	7	2	0	4	3	0	2	2	0	13	2	nd FG%	15-33	45.5
2	Caleb Love	G	36:07	6-16	3-6	3-3	0	3	3	3	2	18	2	1	2	0	- 1	17		3PT%	3-9	33.3
4	RJ Davis	G	36:13	5-11	2-4	1-2	0	5	5	2	- 1	13	5	1	3	0	0	14		FT%	7-10	70
14	Puff Johnson		22:08	4-5	2-3	1-1	2	4	6	2	- 1	11	1	0	0	0	0	13	G	M FG%	31-65	47.7
11	D'Marco Dunn		15:19	2-2	1-1	2-2	1	0	- 1	1	1	7	0	0	0	0	0	5	П	3PT%	8-19	42.1
13	Jalen Washington		06:22	1-2	0-0	0-0	1	2	3	1	0	2	0	2	0	0	0	7	П	FT%	11-19	57.9

NO.	Name		Min	M-A	M-A	M-A	OR	DR	TOT	PF	FD		-	-		BS	BA		1 st FG%	16-
5	Armando Bacot	F	31:21	9-17	0-0	3-7	6	7	13	2	7	21	4	2	0	2	0	9	3PT%	5-1
0	Seth Trimble	G	23:03	1-2	0-1	1-4	0	3	3	2	2	3	4	2	0	2	0	7	FT%	4-
1	Leaky Black	G	22:40	2-7	0-2	0-0	1	6	7	2	0	4	3	0	2	2	0	13	2 nd FG%	15-
2	Caleb Love	G	36:07	6-16	3-6	3-3	0	3	3	3	2	18	2	1	2	0	1	17	3PT%	3-
4	RJ Davis	G	36:13	5-11	2-4	1-2	0	5	5	2	1	13	5	1	3	0	0	14	FT%	7-1
14	Puff Johnson		22:08	4-5	2-3	1-1	2	4	6	2	1	11	1	0	0	0	0	13	GM FG%	31-
11	D'Marco Dunn		15:19	2-2	1-1	2-2	1	0	1	1	1	7	0	0	0	0	0	5	3PT%	8-1
13	Jalen Washington		06:22	1-2	0-0	0-0	1	2	3	1	0	2	0	2	0	0	0	7	FT%	11-
22	Justin McKoy		03:47	0-1	0-1	0-0	0	0	0	0	0	0	0	0	0	0	0	2	Dead	Ball F
3	Dontrez Styles		01:30	0-0	0-0	0-0	0	0	0	0	0	0	0	0	0	0	0	-1		
24	Tyler Nickel		01:30	1-2	0-1	0-0	1	0	1	0	0	2	0	0	0	0	0	-1		
Tear	n						1	2	3			0		0						
Tota	ls			31-65	8-19	11-19	13	32	45	15	14	81	19	8	7	6	1	17		
												Tec	hnic	al F	ouls	:Lov	e 2 ^{nc}	7:21		

	ND	UNC							
Diamontlead			Points from	ND	UNC	Period	by Po	eriod S	coring
Biggest lead	3 (1≈ 13:10)	18 (2 nd 1:33)	Turnovers	12	13		1st	2nd	TOT
Best Scoring Run	7(1 st 13:10)	9(1 st 8:05)	Paint	26	36	T			
Lead Changes		4	Second Chance	9	12	ND	28	36	64
Times Tied		2	Fast Breaks	4	9	UNC		40	81
Time with Lead	02:51	34:22	Bench	12	22	UNC	41	40	81

GEORGIA TECH, 72 NOTRE DAME, 73 (OT)

Jan. 10, 2023 Purcell Pavilion (South Bend, IN)

NC44

Georgia Tech at Notre Dame

Georg	jia Tech - 72		Red	cord: 8-	8 (1-5)																
				FG	3P	FT	Re	bou	ınds	Fo	uls	TD	AS	то	ет	Blo	cks	+/-	Shooti	ng By Pe	riod
NO.	Name		Min	M-A	M-A	M-A	OR	DR	TOT	PF	FD	11	AS	10	31	BS	BA	+/-	1st FG%	12-32	37.5%
4	Ja'von Franklin	F	44:57	5-7	0-0	2-4	6	6	12	1	3	12	3	0	1	4	0	2	3PT%	4-15	26.7%
24	Rodney Howard	С	13:02	1-3	0-0	0-0	2	1	3	2	0	2	0	1	1	0	0	-12	FT%	1-2	50%
0	Lance Terry	G	34:55	1-9	0-4	2-2	0	2	2	3	3	4	1	0	1	0	3	-13	2 nd FG%	13-27	48.1%
3	Dallan "Deebo" Coleman	G	27:11	2-8	0-6	2-2	0	4	4	2	3	6	1	1	0	0	0	-3	3PT%	3-9	33.3%
13	Miles Kelly	G	39:06	3-10	3-7	2-2	1	2	3	2	1	11	1	4	3	0	0	2	FT%	7-8	87.5%
5	Deivon Smith		36:10	7-12	2-4	0-0	2	8	10	4	4	16	7	4	0	1	2	7	:OTFG%	2-7	28.6%
11	Tristan Maxwell		11:01	1-5	1-3	0-0	0	2	2	2	0	3	0	1	0	0	0	11	3PT%	1-3	33.3%
1	Kyle Sturdivant		18:38	7-12	2-3	2-2	0	2	2	2	1	18	1	0	1	0	1	1	FT%	2-2	100%
Tear	n		-		•		3	1	4			0		3					GM FG%	27-66	40.9%
Tota	ls	10-12	14	28	42	18	15	72	14	14	7	5	6	-1	3PT%	8-27	29.6%				
									Tr	echn	ical	Fou	le::N	IONE	FT%	10-12	83.3%				
																			Dead	Ball Rebo	unds:1,

																		Deau	Dall Neur	Julius. 1, 0
Notre	Dame - 73	Re	cord: 9-	8 (1-5)																
			FG	3P	FT	Re	bou	nds	Fo	uls	TD	AS	то	от	Blo	cks	. /	Shooti	ng By Pe	eriod
NO.	Name	Min	M-A	M-A	M-A	OR	DR	TOT	PF	FD	IP	AS	10	51	BS	ВА	+/-	1st FG%	9-25	36.0%
14	Nate Laszewski F	41:41	4-8	1-4	5-6	0	7	7	3	6	14	1	2	2	1	1	-2	3PT%	4-9	44.4%
3	Trey Wertz G	36:31	2-7	2-4	0-2	0	4	4	3	1	6	3	0	1	1	0	7	FT%	8-12	66.7%
5	Cormac Ryan G	39:39	5-12	1-4	0-0	1	1	2	1	2	11	3	1	2	2	2	7	2 nd FG%	14-30	46.7%
10	Marcus Hammond G	19:55	2-6	2-5	1-1	0	0	0	1	1	7	0	2	0	1	0	-14	3PT%	3-13	23.1%
23	Dane Goodwin G	41:34	6-11	1-3	6-7	2	10	12	2	5	19	2	3	1	1	1	-3	FT%	4-5	80%
1	JJ Starling	38:22	6-12	2-4	2-3	1	2	3	4	3	16	3	4	1	0	0	8	:OTFG%	2-4	50.0%
25	Matt Zona	03:11	0-0	0-0	0-0	0	0	0	1	0	0	0	1	0	0	0	4	3PT%	2-2	100.0%
13	Dom Campbell	04:07	0-3	0-0	0-0	2	1	3	0	0	0	0	0	0	0	1	-2	FT%	2-2	100%
Tear	n					1	1	2			0		1					GM FG%	25-59	42.4%
Tota	ls		25-59	9-24	14-19	7	26	33	15	18	73	12	14	7	6	5	1	3PT%	9-24	37.5%
_						_			_			T	echn	ical	Fou	leN	ONE	FT%	14-19	73.7%

	GT	ND								
E			Points from	GT	ND	Peri	od b	v Per	iod S	corina
	,	9 (2 nd 16:06)	Turriovers	17	18		1st	2nd	OT1	TOT
Best Scoring Run	8(2 nd 10:31)	11(1 st 12:55)	Paint	32	28				-	70
Lead Changes	1	3	Second Chance	14	6	GT	29	36	/	72
Times Tied	1	0	Fast Breaks	6	4	ND	30	35	8	73
Time with Lead	20:00	16:37	Bench	37	16	ND	30	35	8	/3

NOTRE DAME, 73 SYRACUSE, 78

Jan. 14, 2023 JMA Wireless Dome (Syracuse, NY)

NC44

GAME

Official Basketball Box Score - Final Notre Dame at Syracuse 01/14/23 JMA Wireless Dome, Syracuse 2022-23 Men's Basketball

Notre	Dame - 73	Re	cord: 9-	9 (1-6)																	
			FG	3P	FT	Re	ebou	ınds	Fo	uls	TP	AS	то.		Blo	cks			Shootii	ng By Pe	riod
NO.	Name	Min	M-A	M-A	M-A	OR	DR	TOT	PF	FD	IP	AS	10	51	BS	BA	+/-	1 st	FG%	14-26	53.8%
14	Nate Laszewski	F 35:46	5-8	3-5	1-1	2	8	10	4	2	14	3	0	0	1	0	1		3PT%	9-18	50.0%
1	JJ Starling	3 26:44	3-10	0-3	0-0	0	0	0	4	1	6	2	0	0	0	1	-7		FT%	3-4	75%
3	Trey Wertz	38:07	4-9	4-8	0-0	1	6	7	1	0	12	4	1	0	0	1	-6	2 nd	FG%	13-33	39.4%
5	Cormac Ryan	3 26:13	1-6	1-5	0-0	0	2	2	4	1	3	3	0	1	2	2	3		3PT%	6-19	31.6%
23	Dane Goodwin	38:38	6-13	3-9	0-0	1	1	2	2	0	15	6	1	2	0	1	-5		FT%	1-1	100%
10	Marcus Hammond	22:36	6-10	4-7	2-2	0	1	1	2	3	18	3	0	0	0	0	-9	GN	FG%	27-59	45.8%
2	Ven-Allen Lubin	11:56	2-3	0-0	1-2	1	2	3	2	3	5	0	1	0	0	1	-2		3PT%	15-37	40.5%
Tear	n	•				3	1	4			0		2		•				FT%	4-5	80.0%
Tota	ls		27-59	15-37	4-5	8	21	29	19	10	73	21	5	3	3	6	-5		Dead	Ball Rebo	unds: 0, 0
														ical	Fou	s::N	ONE				

Syrac	use - 78	R	ecord: 12	2-6 (5-2)															
			FG	3P	FT	Re	ebou	ınds	Fo	uls	TP		то	ОТ	Blo	cks	+/-	Shooti	ng By Pe	erioc
NO.	Name	Min	M-A	M-A	M-A	OR	DR	TOT	PF	FD	IP	AS	10	51	BS	BA	+/-	1st FG%	14-31	4
0	Chris Bell	F 34:16	6-9	5-8	0-0	0	3	3	1	0	17	0	0	0	0	0	9	3PT%	5-13	38
13	Benny Williams	F 10:52	2-4	1-1	0-0	0	3	3	0	0	5	1	1	0	0	0	-6	FT%	3-3	- 1
14	Jesse Edwards	C 36:02	5-9	0-0	3-4	4	11	15	3	5	13	4	2	0	4	1	2	2 nd FG%	14-23	6
3	Judah Mintz	G 37:57	3-9	0-3	8-10	0	0	0	2	9	14	8	1	0	0	0	6	3PT%	3-6	5
11	Joseph Girard III	G 31:23	2-9	1-5	2-2	0	2	2	0	1	7	4	2	0	0	2	-1	FT%	11-15	7
1	Maliq Brown	29:08	7-8	0-0	1-2	3	3	6	2	3	15	2	0	1	2	0	11	GM FG%	28-54	5
5	Justin Taylor	12:17	2-5	1-2	0-0	0	2	2	0	0	5	1	0	0	0	0	2	3PT%	8-19	4
10	Symir Torrence	04:07	0-0	0-0	0-0	0	0	0	1	1	0	0	0	0	0	0	-1	FT%	14-18	7
55	Mounir Hima	03:58	1-1	0-0	0-0	1	0	1	1	0	2	1	0	0	0	0	3	Dead	Ball Rebo	ound
Tea	n					1	- 1	2			0		0							
Tota	ls		28-54	8-19	14-18	9	25	34	10	19	78	21	6	1	6	3	5			
												Te	chn	ical	Fou	s::N	ONE			

									i ouis
	ND	SYR	Points from	ND	SYR	Period	b D.	id C	
Biggest lead	12 (2 nd 12:54)	5 (2 nd 0:20)	Turnovers	5	7	Period	1st	2nd	TOT
Best Scoring Run	6(1st 12:56)	7(2 nd 7:36)	Paint	20	36				
Lead Changes	11		Second Chance	8	16	ND	40	33	73
Times Tied	8		Fast Breaks	5	4	SYR	36	42	78
Time with Lead	26:19	07:13	Bench	23	22	OTH	36	42	78

FLORIDA ST, 84

NOTRE DAME, 71

Jan. 17, 2023 Purcell Pavilion (South Bend, IN)

GT

Lead Changes
Times Tied
Time with Lead 20:00

Official Basketball Box Score - Final Florida St. at Notre Dame Purcell Pavilion at the Joyce Center, Notr 2022-23 Men's Basketball

45.2% 33.3% 87.5% 59.1% 50.0% 76.2% 50.9% 38.9% 79.3%

35.5% 25.0% 66.7% 41.7% 30.0% 75% 38.8% 28.1% 71.4%

Shooting By Pi
st FG% 11-31
3PT% 3-12
FT% 4-6
and FG% 15-36
3PT% 6-20
FT% 6-8
M FG% 26-67
3PT% 9-32
FT% 10-14
Dead Rall Reby

rio	da St 84		Re	cord: 6-	13 (4-4)													
				FG	3P	FT	Re	bou	nds	Fo	uls	ΤP	AS	то	от	Blo	cks	+/-	ıΙ
0.	. Name		Min	M-A	M-A	M-A	OR	DR	TOT	PF	FD	ir.	АЗ	10	31	BS	BA	+/-	ı
3	Cameron Corhen	F	29:09	4-6	0-0	2-2	2	2	4	3	1	10	1	1	0	1	0	14	ı
1	Jalen Warley	G	34:18	4-6	1-2	8-10	1	3	4	3	6	17	3	1	0	0	0	9	ı
4	Caleb Mills	G	23:14	3-6	0-1	5-5	1	4	5	2	4	11	3	3	0	1	0	23	ı
22	Darin Green Jr.	G	35:59	6-13	4-8	4-4	0	2	2	0	2	20	1	2	0	0	0	4	ı
15	Matthew Cleveland	G	36:52	5-10	1-3	3-6	0	16	16	1	3	14	5	2	0	3	0	9	ı
5	De'Ante Green		05:14	0-0	0-0	1-2	0	0	0	0	1	1	0	1	0	0	0	2	ı
1	Baba Miller		18:14	2-4	0-1	0-0	1	5	6	2	1	4	0	1	0	0	0	2	ı
0	Chandler Jackson		08:51	2-4	1-1	0-0	0	0	0	2	0	5	1	0	0	0	0	9	ı
2	Tom House		02:32	0-2	0-2	0-0	0	0	0	0	0	0	0	0	0	0	0	-4	1

				FG	3P	FT	Re	bou	ınds	Fo	uls					Blo	cks			Shootin	ng By Peri
NO.	Name		Min	M-A	M-A	M-A	OR	DR	тот	PF	FD	TP	AS	10	ST	BS	BA	+/-	1 st	FG%	14-31
3	Cameron Corhen	F	29:09	4-6	0-0	2-2	2	2	4	3	1	10	1	1	0	1	0	14		3PT%	4-12
1	Jalen Warley	G	34:18	4-6	1-2	8-10	1	3	4	3	6	17	3	1	0	0	0	9		FT%	7-8
4	Caleb Mills	G	23:14	3-6	0-1	5-5	1	4	5	2	4	11	3	3	0	1	0	23	2 nd	FG%	13-22
22	Darin Green Jr.	G	35:59	6-13	4-8	4-4	0	2	2	0	2	20	1	2	0	0	0	4		3PT%	3-6
35	Matthew Cleveland	G	36:52	5-10	1-3	3-6	0	16	16	1	3	14	5	2	0	3	0	9		FT%	16-21
5	De'Ante Green		05:14	0-0	0-0	1-2	0	0	0	0	1	1	0	1	0	0	0	2	GM	FG%	27-53
11	Baba Miller		18:14	2-4	0-1	0-0	1	5	6	2	1	4	0	1	0	0	0	2		3PT%	7-18
0	Chandler Jackson		08:51	2-4	1-1	0-0	0	0	0	2	0	5	1	0	0	0	0	9		FT%	23-29
12	Tom House		02:32	0-2	0-2	0-0	0	0	0	0	0	0	0	0	0	0	0	-4		Dead	Ball Rebour
24	Naheem McLeod		05:37	1-2	0-0	0-0	1	1	2	0	0	2	0	0	0	1	0	-3			
Tear	n						1	2	3			0		1		•					
Tota	ıls			27-53	7-18	23-29	7	35	42	13	18	84	14	12	0	6	0	13			
													Te	chn	ical	Foul	s::N	ONE			

				FG	3P	FT	Re	bou	ınds	Fo	uls	TP	40	то	ст	Blo	cks	+/-
NO.	Name		Min	M-A	M-A	M-A	OR	DR	TOT	PF	FD	11-	AS	10	31	BS	BA	+/-
14	Nate Laszewski	F	26:32	2-5	1-3	2-2	0	3	3	4	4	7	1	0	0	0	1	-13
1	JJ Starling	G	30:20	5-12	1-3	1-2	0	1	1	2	1	12	0	2	0	0	1	-4
3	Trey Wertz	G	28:44	5-14	1-7	4-4	1	2	3	3	3	15	5	0	2	0	1	-14
5	Cormac Ryan	G	30:49	2-7	0-4	2-4	2	4	6	3	3	6	2	1	2	0	0	-3
23	Dane Goodwin	G	38:16	5-11	1-3	0-0	4	4	8	4	1	11	1	0	2	0	0	-10
10	Marcus Hammond		29:51	7-17	5-12	0-0	0	2	2	2	0	19	1	0	1	0	2	-18
2	Ven-Allen Lubin		13:03	0-1	0-0	1-2	1	2	3	0	1	1	0	1	0	0	1	-5
25	Matt Zona		02:25	0-0	0-0	0-0	0	1	1	0	0	0	0	0	0	0	0	2
Tear	n						0	2	2			0		0				
Tota	ls			26-67	9-32	10-14	8	21	29	18	13	71	10	4	7	0	6	-13

	FSU	ND	Points 1
Biggest lead	24 (1 st 11:05)	0 (1 st 20:00)	Turnov
Best Scoring Run	13(1st 16:17)	10(2 nd 3:23)	Paint
Lead Changes	0		Second
Times Tied	0		Fast Br
Time with Lead	39:36	00:00	Bench

Points from	FSU	ND	Period	hı D	oriod C	corina
Turnovers	10	14	renou	1st	2nd	TOT
Paint	28	30	FSU	39	45	
Second Chance	4	9	FSU	39	45	84
Fast Breaks	8	7	ND	29	42	71
Bench	12	20	ND	29	42	/1

GAME

BOSTON COLLEGE, 84

NOTRE DAME, 72

Jan. 21, 2023 Purcell Pavilion (South Bend, IN)

NC44 Boston College - 84 Official Basketball Box Score - Final Boston College at Notre Dame 01/21/23 Purcell Pavilion at the Joyce Center, Notre Dar 2022-23 Men's Basketball

Officials: Jamie Luckie, A.J. Desai, Jemel Spearman Record: 9-11 (3-6)

				FG	3P	FT	Re	bou	ınds	Fo	uls	тп	۸.	то	от	Blo	cks	+/-		Shootii	ng By Pe	riod
NO.	Name		Min	M-A	M-A	M-A	OR	DR	TOT	PF	FD	11-	АЗ	10	31	BS	BA	+/-	1 st	FG%	14-30	46.7%
10	Prince Aligbe	F	22:38	1-3	1-1	2-4	0	2	2	1	2	5	2	0	1	0	0	17		3PT%	7-11	63.6%
12	Quinten Post	F	30:23	10-14	4-5	5-5	4	10	14	3	5	29	0	4	0	2	0	19		FT%	1-2	50%
3	Jaeden Zackery	G	30:52	1-3	0-1	2-2	0	4	4	5	1	4	3	2	1	0	1	7	2 nd	FG%	15-21	71.4%
5	DeMarr Langford Jr.	G	33:51	4-6	0-0	2-2	0	1	1	3	1	10	4	1	3	0	0	26		3PT%	4-8	50.0%
11	Makai Ashton-Langford	G	35:11	6-14	4-8	4-4	0	2	2	1	5	20	7	1	1	1	0	18		FT%	14-15	93.3%
1	T.J. Bickerstaff		17:22	3-3	0-0	0-0	0	3	3	2	0	6	1	3	1	0	0	-5	GM	FG%	29-51	56.9%
21	Devin McGlockton		09:37	1-2	0-0	0-0	0	1	1	1	0	2	1	0	0	0	0	-7		3PT%	11-19	57.9%
45	Mason Madsen		20:06	3-6	2-4	0-0	0	2	2	4	0	8	2	1	1	0	0	-15		FT%	15-17	88.2%
Tear	n						0	1	1			0		0						Dead	Ball Rebo	unds: 2, 0
Tota	ils			29-51	11-19	15-17	4	26	30	20	14	84	20	12	8	3	1	12				

	Re	cord: 9	-11 (1-8)	1															
		FG	3P	FT	Re	bou	nds	Fo	uls	TD	۸.	то	от	Blo	cks	.,	Shootii	ng By Pe	riod
	Min	M-A	M-A	M-A	OR	DR	TOT	PF	FD	11-	АЗ	10	31	BS	ВА	+/-	1st FG%	14-30	46.7%
F	38:47	8-11	7-9	6-6	0	7	7	3	6	29	3	2	0	1	1	-8	3PT%	6-13	46.2%
G	25:39	1-5	0-3	1-2	0	1	1	3	1	3	0	0	2	0	0	-19	FT%	1-2	50%
G	29:04	4-10	3-7	2-4	1	2	3	1	2	13	4	3	3	0	0	-9	2 nd FG%	9-23	39.1%
G	31:48	2-6	1-4	2-4	1	2	3	3	2	7	1	1	1	0	1	-8	3PT%	6-18	33.3%
G	36:57	5-13	1-6	2-4	1	4	5	2	5	13	2	2	4	0	0	-5	FT%	13-20	65%
	21:18	0-3	0-2	0-0	0	1	1	2	1	0	3	3	0	0	0	-12	GM FG%	23-53	43.4%
	15:19	3-5	0-0	1-2	4	0	4	0	3	7	0	1	0	0	1	2	3PT%	12-31	38.7%
	01:08	0-0	0-0	0-0	0	1	1	0	0	0	0	0	0	0	0	-1	FT%	14-22	63.6%
•					0	0	0			0		0					Dead	Ball Rebo	unds:5,
		23-53	12-31	14-22	7	18	25	14	20	72	13	12	10	1	3	-12			
	G G G	Min F 38:47 G 25:39 G 29:04 G 31:48 G 36:57 21:18 15:19 01:08	Min FG M-A F 38:47 8-11 G 25:39 1-5 G 29:04 4-10 G 31:48 G-3 35:57 5-13 21:18 0-3 15:19 3-5 01:08 0-0	Min FG 3P	Min MA MA MA FS 39P FT MA FS 347 8-11 7-9 6-6 G 25:39 1-5 0-3 1-2 G 29:04 4-10 3-7 2-4 G 31:48 2-6 1-4 2-4 E1:18 0-3 0-2 0-0 15:19 3-5 0-0 1-2 G 10:08 0-0 0-0 0-0	FG 39 FT R R R R R R R R R R R R R R R R R R	FG 3P FT Rebound Rebound	Min	FG 39 FT Rebounds Fo	FG 39 FT Rebounds Founds	FG 3P FT Rebounds Fouls Fo	F G 3P FT Rebounds Fouls TP AS Main Ma Ma Ma Ma Ma Ma Ma M	Fig. 3 Fig. 3 Fig. Rebounds Fouls TP AS TO	Min FG 3P FT Rebounds Fouls To ST	Min Max Max	F F F F F F F F F F	F F F F F F F F F F	Fig. Fig.	Min FG 3P FT Rebounds Fouls TP AS TO ST Blocks +/- 14 FOS FO

	BC	ND	Points from	ВС	ND				
Biggest lead	14 (2 nd 14:55)	9 (1 st 5:12)		11	12	Perio	a by i	erioa :	Scoring TOT
Best Scoring Run	15(2 nd 14:55)	8(1 st 8:52)	Paint	28	16	-			
Lead Changes	8		Second Chance	10	7	ВС	36	48	84
Times Tied	4		Fast Breaks	10	5	ND	35	37	72
Time with Lead	27:56	09:20	Bench	16	7	ND	35	3/	72

NC44

GAME

NOTRE DAME 82

Jan. 24, 2023 PNC Arena (Raleigh, NC)

RV/RV NC STATE, 85

Official Basketball Box Score - Final Georgia Tech at Notre Dame 01/10/23 Purcell Pavilon at the Joyce Center, Notre Dame 2022-23 Men's Basketball

Mo. Name	Georg	jia Tech - 72																	
NO. Name Min Max M					FG	3P	FT	Re	bou	nds	Fo	uls	тр	24	то	ет	Blo	cks	+/-
24 Rodney Howard C 13/02 13 02 03 04 02 02 03 04 05 05 05 05 05 05 05	NO.	Name		Min	M-A	M-A	M-A	OR	DR	TOT	PF	FD		73		٥.	BS	BA	T/-
0 Lance Tory G 3455 1-9 0.4 2.2 0 2 2 3 3 4 1 0 1 0 1 0 3 1 3 1 3 Dalan "Deeb" Coleman G 27:11 2-8 0.6 2-2 0 4 4 2 3 6 1 1 0 1 1 0 0 3 1 3 1 3 Dalan "Deeb" Coleman G 27:11 2-8 0.6 2-2 0 4 4 2 3 6 1 1 0 1 1 0 0 0 0 0 0 0 1 3 1 3 1 3 Dalan "Deeb" Coleman G 27:11 2-8 0.6 2 2 0 4 4 4 2 3 6 1 1 1 1 4 3 3 0 0 0 2 5 5 Devon Smith 38:10 7-12 2-4 0 0 2 8 10 4 4 16 7 4 10 1 2 0 1 2 0 1 1 1 1 1 1 1 1 1 1 1 1	4	Ja'von Franklin	F	44:57	5-7	0-0	2-4	6	6	12	1	3	12	3	0	1	4	0	2
3 Datan Deebo* Coleman G 27:11 2.8 0.6 2.2 0.4 4.8 2.3 6.6 1.1 0.0 0.0 0.1 1.3 Miles Kolp. 5 Deivon Smith 36:10 7-12 2.4 0.0 2.8 10.4 4.16 7.4 0.0 1.0 0.0 0.1 1.3 Miles Kolp. 5 Deivon Smith 36:10 7-12 2.4 0.0 2.8 10.4 4.16 7.4 0.0 1.0 0.0 0.1 1.1 Tristan Maxwell 11:01 1.5 1.3 0.0 0.2 2.2 2.0 1.1 16 1.0 0.0 0.1 0.1 1.1 Kyle Surudvant 13:08 7-12 2.8 2.2 0.2 2.2 0.1 18 15 1.0 0.1 0.1 0.1 1.1 Tristan Maxwell 13:08 7-12 2.8 2.2 0.2 2.2 1.1 18 15 1.3 0.0 0.1 0.1 0.1 1.1 Tristan Maxwell 13:08 7-12 2.8 1.2 1.2 1.2 1.2 1.2 1.2 1.2 1.2 1.2 1.2	24	Rodney Howard	С	13:02	1-3	0-0	0-0	2	1		2		2	0	1	1	0	0	-12
13 Mikes Kelly G 3906 3-10 3-7, 2-2 1 2 3 2 1 11 1 1 4 3 0 0 0 2 5 0 0 0 0 0 0 0 0 0 0 0 0 0 0 0	0	Lance Terry	G	34:55	1-9	0-4	2-2	0	2	2	3	3	4	1	0	1	0	3	-13
5 Delvon Smith 36:10 7-12 2.4 0.0 2.8 1.0 4.4 1.6 7, 4 0.1 2.2 1.1 Tristan Maxwell 11:01 1-5 1.3 0.0 0.0 2.2 2.2 2.0 1.8 1.0 1.0 0.0 0.0 0.1 1.1 Tristan Maxwell 11:01 1-5 1.3 0.0 0.0 2.2 2.2 2.1 1.8 1.0 0.0 0.0 0.1 1.1 Tristan Maxwell 18:38 7-12 2.3 2.2 0.2 2.2 2.1 1.8 1.0 0.1 0.1 0.1 1.1 Tristan 27:66 8-27 10-12 14 28 42 18:15 72 1-14 14 7.5 5.6 - Trechnical Fouls: NON-Tristan Maxwell Non Name Min	3	Dallan "Deebo" Coleman	G	27:11	2-8	0-6	2-2	0	4		2	3	6	1	1	0	0	0	-3
11 Tristan Maxwell 113.01 1 -5 1 -3 0 0 0 2 2 2 0 3 0 0 1 0 0 0 0 1 1 1 1 1 1 1 1 1 1 1	13	Miles Kelly	G	39:06	3-10	3-7	2-2	1	2	3	2	1	11	1	4	3	0	0	2
Kyle Sturdivart	5	Deivon Smith		36:10	7-12	2-4	0-0	2			4	4	16	7	4	0	1	2	7
Team 27-66 8-27 10-12 14 28 42 18 15 72 14 14 7 5 6 -	11	Tristan Maxwell		11:01	1-5	1-3	0-0	0		2	2	0	3	0	1	0	0	0	11
Totals	1	Kyle Sturdivant		18:38	7-12	2-3	2-2	0	2	2	2	1	18	1	0	1	0	1	1
Nor Part Pouls Pou	Tean	n						3	1	4			0		3				
NO. Name Foundary Fig.	_	ls			27-66	8-27	10-12	14	28	42	18	15	72	14	14	7	5	6	-1
Mo. Name		Dame - 73		Re	cord: 9-	8 (1-5)								Te	echn	ical	Fou	ls::N	ONE
3 Trey Wertz G 36:31 2-7 2-4 0-2 0 4 4 3 1 6 3 0 1 1 0 0 2 5 5 Cormac Ryan G 39:39 5-12 1 4 0-0 1 1 1 0 0 1 2 1 2 1 1 2 1 1 7 0 2 2 0 7 1 0 Marcus Hammond G 19:55 2-6 2-5 1-1 0 0 0 0 1 1 1 7 0 2 2 0 1 0 1 0 0 1 1 0 1 1 0 1 1 1 0 0 1 1 1 0 1 1 1 1 0 1		Dame - 73		Re			FT	Re	bou	nds	Fo	uls							
5 Cormac Flyan G 93/93 51/2 14 0,0 1 1 2 1 2 11 3 1 2 2 2 2 1 1 1 1 1	lotre				FG	3P							TP				Blo	cks	+/-
10 Marcus Hammond G 1955 2-6 2-5 1-1 0 0 0 0 1 1 7 0 2 0 1 0 1 0 1 2 2 2 3 10 3 4 0 1 1 0 1 2 2 3 10 3 4 0 1 1 0 1 2 2 3 10 3 4 0 1 1 0 1 2 2 3 10 3 4 0 1 1 0 1 2 2 3 10 3 4 1 0 1 0 1 2 2 3 1 1 1 7 0 1 2 0 1 1 0 1 1 1 1 1 1 1 1 1 1 1 1 1	lotre	Name	F	Min	FG M-A	3P M-A	M-A	OR	DR	тот	PF	FD	• •	AS	то	ST	Blo	cks BA	
23 Dane Goodwin G 41:34 6-11 1-3 6-7 2 10 12 2 5 19 2 3 1 1 1 1 1 2 1 1 1 3 1 3 1 2 1 2 1 2	NO.	Name Nate Laszewski	-	Min 41:41	FG M-A 4-8	3P M-A	M-A 5-6	OR 0	DR 7	тот	PF 3	FD 6	14	AS 1	TO	ST	Blo BS	cks BA	+/-
1. J. Starling 38.22 6-12 2-4 2-3 1 2 3 4 3 16 3 4 1 0 0 8 2 5 Matl Zona 25 Matl Zona 03.11 0-0 0 0 0 0 0 0 0 1 0 0 0 1 0 0 0 1 0 0 0 1 0 0 0 1 0 0 0 1 0 0 0 1 0 0 0 1 0 0 0 0 1 0 0 0 0 0 0 0 0 1 0	NO.	Name Nate Laszewski Trey Wertz	G	Min 41:41 36:31	FG M-A 4-8 2-7	3P M-A 1-4 2-4	M-A 5-6 0-2	0 0	7 4	тот 7 4	9F 3	6 1	14	AS 1 3	TO 2 0	ST 2	Blo BS	cks BA 1	+/-
25 Matt Zona 03:11 0-0 0	NO. 14 3 5	Name Nate Laszewski Trey Wertz Cormac Ryan	G	Min 41:41 36:31 39:39	FG M-A 4-8 2-7 5-12	3P M-A 1-4 2-4 1-4	M-A 5-6 0-2 0-0	0 0 1	7 4 1	7 4 2	3 3 1	6 1 2	14 6 11	1 3 3	TO 2 0 1	ST 2 1 2	Blo BS 1 1 2	cks BA 1 0 2	+/- -2 7
13 Dom Campbell 04:07 0-3 0-0 0-0 2 1 3 0 0 0 0 0 0 0 0 0 1 1 - Team 1 1 2 5 9 9-24 14:19 7 20 33 15:18 73 12 14 7 6 5 1	NO. 14 3 5	Name Nate Laszewski Trey Wertz Cormac Ryan Marcus Hammond Dane Goodwin	GGG	Min 41:41 36:31 39:39 19:55 41:34	FG M-A 4-8 2-7 5-12 2-6 6-11	3P M-A 1-4 2-4 1-4 2-5 1-3	M-A 5-6 0-2 0-0 1-1 6-7	0 0 1 0	7 4 1 0	7 4 2 0 12	9F 3 3 1 1 2	6 1 2 1 5	14 6 11 7	1 3 3 0 2	TO 2 0 1 2 3	ST 2 1 2 0	Blo BS 1 1 2	1 0 2	+/- -2 7
Team	NO. 14 3 5 10 23 1	Name Nate Laszewski Trey Wertz Cormac Ryan Marcus Hammond Dane Goodwin JJ Starling	GGG	Min 41:41 36:31 39:39 19:55 41:34 38:22	FG M-A 4-8 2-7 5-12 2-6 6-11 6-12	3P M-A 1-4 2-4 1-4 2-5 1-3 2-4	M-A 5-6 0-2 0-0 1-1 6-7 2-3	0 0 1 0 2	7 4 1 0 10 2	7 4 2 0 12 3	9F 3 3 1 1 2 4	6 1 2 1 5	14 6 11 7 19 16	1 3 3 0 2 3	TO 2 0 1 2 3 4	ST 2 1 2 0 1 1 1	Blo BS 1 1 2 1 1 0	1 0 2 0 1 0	+/- -2 7 7 -14 -3 8
Totals 25-59 9-24 14-19 7 26 33 15 18 73 12 14 7 6 5 1	NO. 14 3 5 10 23 1 25	Name Nate Laszewski Trey Wertz Cormac Ryan Marcus Hammond Dane Goodwin JJ Starling Matt Zona	GGG	Min 41:41 36:31 39:39 19:55 41:34 38:22 03:11	FG M-A 4-8 2-7 5-12 2-6 6-11 6-12 0-0	3P M-A 1-4 2-4 1-4 2-5 1-3 2-4 0-0	M-A 5-6 0-2 0-0 1-1 6-7 2-3 0-0	0 0 1 0 2	7 4 1 0 10 2	7 4 2 0 12 3 0	9F 3 3 1 1 2 4	6 1 2 1 5 3 0	14 6 11 7 19 16	1 3 3 0 2 3	TO 2 0 1 2 3 4	ST 2 1 2 0 1 1 1	Blo BS 1 1 2 1 1 0	1 0 2 0 1 0	+/- -2 7 7 -14 -3 8 4
	NO. 14 3 5 10 23 1 25	Name Nate Laszewski Trey Wertz Cormac Ryan Marcus Hammond Dane Goodwin JJ Starling Matt Zona	GGG	Min 41:41 36:31 39:39 19:55 41:34 38:22 03:11	FG M-A 4-8 2-7 5-12 2-6 6-11 6-12 0-0	3P M-A 1-4 2-4 1-4 2-5 1-3 2-4 0-0	M-A 5-6 0-2 0-0 1-1 6-7 2-3 0-0	OR 0 0 1 0 2 1 0	7 4 1 0 10 2 0	7 4 2 0 12 3 0 3	PF 3 3 1 1 2 4 1	6 1 2 1 5 3 0	14 6 11 7 19 16 0	1 3 0 2 3 0	TO 2 0 1 2 3 4 1	ST 2 1 2 0 1 1 0	Blo BS 1 1 2 1 1 0 0	1 0 2 0 1 0	+/2 7 7 -14 -3 8
	NO. 14 3 5 10 23 1 25 13	Name Nate Laszewski Trey Wertz Cormac Ryan Marcus Hammond Dane Goodwin JJ Starling Matl Zona Dom Campbell	GGG	Min 41:41 36:31 39:39 19:55 41:34 38:22 03:11	FG M-A 4-8 2-7 5-12 2-6 6-11 6-12 0-0 0-3	3P M-A 1-4 2-4 1-4 2-5 1-3 2-4 0-0 0-0	M-A 5-6 0-2 0-0 1-1 6-7 2-3 0-0	OR 0 0 1 0 2 1 0 2	7 4 1 0 10 2 0	7 4 2 0 12 3 0 3 2	PF 3 3 1 1 2 4 1	6 1 2 1 5 3 0	14 6 11 7 19 16 0	1 3 0 2 3 0	TO 2 0 1 2 3 4 1 0	ST 2 1 2 0 1 1 0	Blo BS 1 1 2 1 1 0 0	1 0 2 0 1 0	+/- -2 7 7 -14 -3 8 4
Technical Fouls::NON	NO. 14 3 5 10 23 1 25 13 Tean	Name Nate Laszewski Trey Wertz Cormac Ryan Marcus Hammond Dane Goodwin JJ Starling Matt Zona Dom Campbell	GGG	Min 41:41 36:31 39:39 19:55 41:34 38:22 03:11	FG M-A 4-8 2-7 5-12 2-6 6-11 6-12 0-0 0-3	3P M-A 1-4 2-4 1-4 2-5 1-3 2-4 0-0 0-0	M-A 5-6 0-2 0-0 1-1 6-7 2-3 0-0	OR 0 0 1 0 2 1 0 2 1	7 4 1 0 10 2 0 1	7 4 2 0 12 3 0 3 2	PF 3 3 1 1 2 4 1 0	6 1 2 1 5 3 0	14 6 11 7 19 16 0	1 3 3 0 2 3 0 0	TO 2 0 1 2 3 4 1 0 1	ST 2 1 2 0 1 1 0 0 0	Blo BS 1 1 2 1 1 0 0	1 0 2 0 1 0 0 1	+/- -2 7 7 -14 -3 8 4

Shooti	ng By Pe	riod
1 st FG%	12-32	37.5%
3PT%	4-15	26.7%
FT%	1-2	50%
2 nd FG%	13-27	48.1%
3PT%	3-9	33.3%
FT%	7-8	87.5%
:OTFG%	2-7	28.6%
3PT%	1-3	33.3%
FT%	2-2	100%
GM FG%	27-66	40.9%
3PT%	8-27	29.6%
FT%	10-12	83.3%

Shootii	ng By Pe	eriod
1 st FG%	12-32	37.5%
3PT%	4-15	26.7%
FT%	1-2	50%
2 nd FG%	13-27	48.1%
3PT%	3-9	33.3%
FT%	7-8	87.5%
:OTFG%	2-7	28.6%
3PT%	1-3	33.3%
FT%	2-2	100%
GM FG%	27-66	40.9%
3PT%	8-27	29.6%
FT%	10-12	83.3%
Dead	Ball Rebo	unds: 1,0

_	Shootii	ng By P	eriod
٠,	1st FG%	9-25	36.0%
2	3PT%	4-9	44.4%
1	FT%	8-12	66.7%
1	2 nd FG%	14-30	46.7%
4	3PT%	3-13	23.1%
3	FT%	4-5	80%
	:OTFG%	2-4	50.0%
	3PT%	2-2	100.0%
2	FT%	2-2	100%
	GM FG%	25-59	42.4%
	3PT%	9-24	37.5%
ΙE	FT%	14-19	73.7%

															Dea
9-	8 (1-5)														
	3P	FT	Re	bou	nds	Fo	uls	TP	AS	то	ST	Blo	cks	+/-	Shoo
	M-A	M-A	OR	DR	TOT	PF	FD	11-	АЗ	10	31	BS	BA	+/-	1st FG%
	1-4	5-6	0	7	7	3	6	14	1	2	2	1	1	-2	3PT ^q
	2-4	0-2	0	4	4	3	1	6	3	0	1	1	0	7	FT%
2	1-4	0-0	1	1	2	1	2	11	3	1	2	2	2	7	2 nd FG%
	2-5	1-1	0	0	0	1	1	7	0	2	0	1	0	-14	3PT ⁹
1	1-3	6-7	2	10	12	2	5	19	2	3	1	1	1	-3	FT%
2	2-4	2-3	1	2	3	4	3	16	3	4	1	0	0	8	:OTFG%
1	0-0	0-0	0	0	0	1	0	0	0	1	0	0	0	4	3PT
	0-0	0-0	2	1	3	0	0	0	0	0	0	0	1	-2	FT%
			1	1	2			0		1					GM FG%
9	9-24	14-19	7	26	33	15	18	73	12	14	7	6	5	1	3PT ^c
	•								Te	echn	ical	Fou	ls::N	ONE	FT%
															Dea
1	Point:	s from		GT	ГИ	D	Do	riod	bv F	Dorio	M C.	noris			
	Turno			17		8	Fe		t 2r						

	GT	ND			
			Points from	GT	П
Biggest lead	7 (1st 17:02)	9 (2 nd 16:06)	Turnovers	17	T
Best Scoring Run	8(2 nd 10:31)	11(1st 12:55)	Paint	32	Г
Lead Changes	1	13	Second Chance	e 14	Γ
Times Tied	1	0	Fast Breaks	6	Γ
Time with Lead	20:00	16:37	Bench	37	Г
					_

Points from	GΤ	ND	Peri	od b	y Per	iod So	coring
Turnovers	17	18		1st	2nd	OT1	TOT
Paint	32	28	GT			-	70
Second Chance	14	6	GI	29	36	/	72
Fast Breaks	6	4	ND	00	35	_	73
Bench	37	16	ND	30	35		/3

GAME Jan. 28, 2023 Purcell Pavilion (South Bend, IN)

NOTRE DAME GAME BY GAME COMPARISON

				Total		3-Pointe	ers	Free thi	างพร		Reho	ounds								
Opponent	Date	Score		FG-FGA		3FG-3FGA	PCT	FT-FTA	PCT	OFF	DEF		AVG	PF	Α	то	BLK	STL	PTS	AVG
Radford	11/10/2022	79-76	W	25-48	.521	8-22	.364	21-25	.840	6	26	32	32.0	15	11	10	1	3	79	79.0
Youngstown St.	11/13/2022	88-81	W	33-55	.600	8-15	.533	14-15	.933	7	25	32	32.0	11	11	14	3	4	88	83.5
Southern Ind.	11/16/2022	82-70	W	25-53	.472	9-26	.346	23-28	.821	5	30	35	33.0	14	12	10	4	3	82	83.0
Lipscomb	11/18/2022	66-65	W	25-56	.446	12-30	.400	4-5	.800	5	19	24	30.8	6	11	7	3	5	66	78.8
Bowling Green	11/22/2022	82-66	W	31-56	.554	7-20	.350	13-16	.813	3	28	31	30.8	8	16	5	4	7	82	79.4
vs St. Bonaventure	11/25/2022	51-63	L	19-55	.345	2-17	.118	11-15	.733	9	23	32	31.0	12	6	9	2	5	51	74.7
Michigan St.	11/30/2022	70-52	W	27-54	.500	11-26	.423	5-8	.625	4	26	30	30.9	12	13	6	3	2	70	74.0
Syracuse	12/03/2022	61-62	L	23-60	.383	11-33	.333	4-5	.800	12	25	37	31.6	6	15	10	3	4	61	72.4
Boston U.	12/07/2022	81-75	W	26-53	.491	9-17	.529	20-24	.833	5	26	31	31.6	16	13	8	6	8	81	73.3
Marquette	12/11/2022	64-79	L	23-55	.418	10-25	.400	8-12	.667	9	23	32	31.6	16	13	10	4	1	64	72.4
vs Georgia	12/18/2022	62-77	L	23-54	.426	11-23	.478	5-6	.833	5	20	25	31.0	18	12	15	4	7	62	71.5
at Florida St.	12/21/2022	72-73	L	28-55	.509	9-19	.474	7-9	.778	5	23	28	30.8	9	12	7	2	2	72	71.5
Jacksonville	12/27/2022	59-43	W	25-62	.403	7-27	.259	2-4	.500	6	26	32	30.8	8	13	7	4	7	59	70.5
Miami (FL)	12/30/2022	65-76	L	25-56	.446	9-24	.375	6-7	.857	8	23	31	30.9	15	11	17	4	2	65	70.1
at Boston College	01/03/2023	63-70	L	24-60	.400	10-29	.345	5-10	.500	6	22	28	30.7	17	10	5	1	5	63	69.7
at North Carolina	01/07/2023	64-81	L	25-60	.417	7-18	.389	7-14	.500	7	25	32	30.8	16	11	8	1	5	64	69.3
Georgia Tech	01/10/2023	73-72	Wot	25-59	.424	9-24	.375	14-19	.737	7	26	33	30.9	15	12	14	6	7	73	69.5
at Syracuse	01/14/2023	73-78	L	27-59	.458	15-38	.395	4-5	.800	8	21	29	30.8	19	21	5	3	3	73	69.7
Florida St.	01/17/2023	71-84	L	26-67	.388	9-32	.281	10-14	.714	8	21	29	30.7	18	10	4	0	7	71	69.8
Boston College	01/21/2023	72-84	L	23-53	.434	12-31	.387	14-22	.636	7	18	25	30.4	14	13	12	1	10	72	69.9
at NC State	01/24/2023	82-85	L	28-54	.519	9-21	.429	17-21	.810	8	33	41	30.9	18	11	15	2	1	82	70.5
Total		1480		536-1184	.453	194-517	.375	214-284	.754	140	509	649	30.9	283	257	198	61	98	1480	70.5
Opponents		1512		571-1227	.465	139-408	.341	231-299	.773	176	549	725	34.5	297	288	185	64	109	1512	72.0

Notre Dame Averages

Games Played	Points/ game	FG Pct	3FG Pct	FT Pct	Rebounds/ game	Assists/ game	Turnovers/ game	Assist/Turnover ratio	Steals/ game	Blocks/ game
21	70.5	45.3	37.5	75.4	30.9	12.2	9.4	1.3	4.7	2.9

OPPONENT GAME BY GAME COMPARISON

				Total		3-Point	ers	Free th	rows		Rebo	ounds								
Opponent	Date	Score		FG-FGA	PCT	3FG-3FGA	PCT	FT-FTA	PCT	OFF	DEF	тот	AVG	PF	Α	то	BLK	STL	PTS	AVG
Radford	11/10/2022	79-76	W	30-65	.462	8-20	.400	8-12	.667	10	19	29	29.0	21	12	6	1	6	76	76.0
Youngstown St.	11/13/2022	88-81	W	33-65	.508	7-22	.318	8-10	.800	8	16	24	26.5	17	14	9	4	6	81	78.5
Southern Ind.	11/16/2022	82-70	W	26-63	.413	7-21	.333	11-15	.733	8	27	35	29.3	21	14	7	0	7	70	75.7
Lipscomb	11/18/2022	66-65	W	29-53	.547	6-13	.462	1-1	1.000	5	27	32	30.0	10	13	10	2	3	65	73.0
Bowling Green	11/22/2022	82-66	W	26-60	.433	6-21	.286	8-9	.889	6	24	30	30.0	13	8	8	3	3	66	71.6
vs St. Bonaventure	11/25/2022	51-63	L	22-54	.407	10-24	.417	9-10	.900	9	29	38	31.3	14	15	11	2	3	63	70.2
Michigan St.	11/30/2022	70-52	W	21-54	.389	4-12	.333	6-6	1.000	3	26	29	31.0	12	8	8	2	4	52	67.6
Syracuse	12/03/2022	61-62	L	28-58	.483	3-18	.167	3-4	.750	5	25	30	30.9	9	14	4	0	7	62	66.9
Boston U.	12/07/2022	81-75	W	26-59	.441	12-29	.414	11-16	.688	10	25	35	31.3	19	15	11	2	5	75	67.8
Marquette	12/11/2022	64-79	L	32-67	.478	6-23	.261	9-13	.692	15	26	41	32.3	12	13	3	3	3	79	68.9
vs Georgia	12/18/2022	62-77	L	27-54	.500	4-17	.235	19-22	.864	8	27	35	32.5	11	14	14	3	8	77	69.6
at Florida St.	12/21/2022	72-73	L	27-57	.474	7-22	.318	12-14	.857	7	22	29	32.3	9	15	5	1	5	73	69.9
Jacksonville	12/27/2022	59-43	W	17-49	.347	4-15	.267	5-6	.833	6	33	39	32.8	11	6	17	4	5	43	67.8
Miami (FL)	12/30/2022	65-76	L	29-57	.509	5-17	.294	13-20	.650	9	23	32	32.7	11	10	9	3	11	76	68.4
at Boston College	01/03/2023	63-70	L	28-54	.519	2-12	.167	12-19	.632	8	33	41	33.3	12	17	9	3	1	70	68.5
at North Carolina	01/07/2023	64-81	L	31-65	.477	8-19	.421	11-19	.579	13	32	45	34.0	15	19	8	6	7	81	69.3
Georgia Tech	01/10/2023	73-72	Wot	27-66	.409	8-27	.296	10-12	.833	14	28	42	34.5	18	14	14	5	7	72	69.5
at Syracuse	01/14/2023	73-78	L	28-55	.509	8-19	.421	14-18	.778	10	25	35	34.5	10	20	6	6	1	78	69.9
Florida St.	01/17/2023	71-84	L	27-53	.509	7-18	.389	23-29	.793	7	35	42	34.9	13	14	12	6	0	84	70.7
Boston College	01/21/2023	72-84	L	29-51	.569	11-19	.579	15-17	.882	4	26	30	34.7	20	20	12	3	8	84	71.4
at NC State	01/24/2023	82-85	L	28-68	.412	6-20	.300	23-27	.852	11	21	32	34.5	19	13	2	5	9	85	72.0
Total		1512		571-1227	.465	139-408	.341	231-299	.773	176	549	725	34.5	297	288	185	64	109	1512	72.0
Notre Dame		1480		536-1184	.453	194-517	.375	214-284	.754	140	509	649	30.9	283	257	198	61	98	1480	70.5

Opponents Averages

Gan Play		Points/ game	FG Pct	3FG Pct	FT Pct	Rebounds/ game	Assists/ game	Turnovers/ game	Assist/Turnover ratio	Steals/ game	Blocks/ game
	21	72.0	46.5	34.1	77.3	34.5	13.7	8.8	1.6	5.2	3.0



2022-23 Notre Dame Men's Basketball Combined Team Statistics All games

Page 1/1 as of Jan 25, 2023

Game Records				
Record	Overall	Home	Away	Neutral
ALL GAMES	9-12	9-5	0-5	0-2
CONFERENCE	1-9	1-4	0-5	0-0
NON-CONFERENCE	8-3	8-1	0-0	0-2

Score by Periods				
Team	1st	2nd	ОТ	тот
Notre Dame	730	742	8	1480
Opponents	701	804	7	1512

Tanm		Score
ı c aııı	DUA	JUILE

NI.	Diaman				Tota	l	3-Poir	nt	F-Thro	ow		Rebo	unds	;								
NO.	Player	GP-GS	MIN	AVG	FG-FGA	FG%	3FG-3FGA	3FG%	FT-FTA	FT%	OFF	DEF	TOT	AVG	PF	DQ	Α	то	BLK	STL	PTS	AVG
14	LASZEWSKI, Nate	21-21	719:30	34.3	95-178	.534	37-91	.407	62-72	.861	17	137	154	7.3	51	0	32	26	13	6	289	13.8
23	GOODWIN, Dane	21-21	757:16	36.1	98-215	.456	32-77	.416	27-33	.818	21	83	104	5.0	44	1	43	23	6	18	255	12.1
1	STARLING, JJ	21-20	661:38	31.5	99-233	.425	23-74	.311	32-50	.640	10	51	61	2.9	40	0	29	33	7	18	253	12.0
5	RYAN, Cormac	21-21	702:56	33.5	81-190	.426	42-108	.389	38-47	.809	17	73	90	4.3	46	0	48	30	10	23	242	11.5
3	WERTZ, Trey	21-18	673:16	32.1	68-169	.402	35-101	.347	26-33	.788	5	54	59	2.8	41	0	70	37	3	20	197	9.4
10	HAMMOND, Marcus	14-4	324:53	23.2	44-101	.436	24-57	.421	12-20	.600	8	26	34	2.4	23	0	24	15	4	6	124	8.9
2	LUBIN, Ven-Allen	19-0	316:43	16.7	47-84	.560	1-8	.125	14-22	.636	32	50	82	4.3	26	0	9	17	16	6	109	5.7
25	ZONA, Matt	11-0	32:44	3.0	3-5	.600	0-1	.000	0-0	.000	1	4	5	0.5	4	0	1	3	1	0	6	0.5
13	CAMPBELL, Dom	8-0	24:26	3.1	1-7	.143	0-0	.000	2-4	.500	4	5	9	1.1	8	1	1	0	1	0	4	0.5
4	WADE, Alex	3-0	03:29	1.2	0-1	.000	0-0	.000	1-3	.333	0	0	0	0.0	0	0	0	1	0	0	1	0.3
12	SANDERS JR., Tony	3-0	03:36	1.2	0-0	.000	0-0	.000	0-0	.000	0	0	0	0.0	0	0	0	1	0	0	0	0.0
24	CARMODY, Robby	3-0	04:32	1.5	0-1	.000	0-0	.000	0-0	.000	0	0	0	0.0	0	0	0	0	0	1	0	0.0
Tea	am										25	26	51					12				
Tot	tal	21	4225		536-1184	.453	194-517	.375	214-284	.754	140	509	649	30.9	283	2	257	198	61	98	1480	70.5
Op	ponents	21	4225		571-1227	.465	139-408	.341	231-299	.773	176	549	725	34.5	297	4	288	185	64	109	1512	72.0

Team Statistics

	ND ND	OPF
Scoring	1480	1512
Points per game	70.5	72.0
Scoring margin	-1.5	-
Field goals-att	536-1184	571-1227
Field goal pct	.453	.465
3 point fg-att	194-517	139-408
3-point FG pct	.375	.341
3-pt FG made per game	9.2	6.6
Free throws-att	214-284	231-299
Free throw pct	.754	.773
F-Throws made per game	10.2	11.0
Rebounds	649	725
Rebounds per game	30.9	34.5
Rebounding margin	-3.6	-
Assists	257	288
Assists per game	12.2	13.7
Turnovers	198	185
Turnovers per game	9.4	8.8
Turnover margin	-0.6	-
Assist/turnover ratio	1.3	1.6
Steals	98	109
Steals per game	4.7	5.2
Blocks	61	64
Blocks per game	2.9	3.0
Winning streak	0	-
Home win streak	0	-
Attendance	80168	68148
Home games-Avg/Game	14-5726	5-13630
Neutral site-Avg/Game	-	2-4133

Team Results

Date	Opponent		Score	Att.
11/10/2022	Radford	w	79-76	4698
11/13/2022	Youngstown St.	w	88-81	4940
11/16/2022	Southern Ind.	w	82-70	4433
11/18/2022	Lipscomb	w	66-65	6552
11/22/2022	Bowling Green	w	82-66	4863
11/25/2022	vs St. Bonaventure	L	51-63	5178
11/30/2022	Michigan St.	w	70-52	7854
12/03/2022	Syracuse	L	61-62	5702
12/07/2022	Boston U.	l w	81-75	4986
12/11/2022	Marquette	L	64-79	7098
12/18/2022	vs Georgia	L	62-77	3087
12/21/2022	at Florida St.	L	72-73	6394
12/27/2022	Jacksonville	w	59-43	6151
12/30/2022	Miami (FL)	L	65-76	6105
01/03/2023	at Boston College	L	63-70	4194
01/07/2023	at North Carolina	L	64-81	21750
01/10/2023	Georgia Tech	Wot	73-72	4502
01/14/2023	at Syracuse	L	73-78	20666
01/17/2023	Florida St.	L	71-84	6216
01/21/2023	Boston College	L	72-84	6068
01/24/2023	at NC State	L	82-85	15144



2022-23 Notre Dame Men's Basketball Combined Team Statistics In Conference games

Page 1/1 as of Jan 25, 2023

Game Records					Score by Periods				
Record	Overall	Home	Away	Neutral	Team	1st	2nd	ОТ	тот
ALL GAMES	1-9	1-4	0-5	0-0	Notre Dame	350	338	0.	696
CONFERENCE	1-9	1-4	0-5	0-0				٥	
NON-CONFERENCE	0-0	0-0	0-0	0-0	Opponents	360	398	7	765

Team Box Score

N.	Diaman				Tota	I	3-Poii	nt	F-Thre	ow		Rebo	ounds	5								
NO.	Player	GP-GS	MIN	AVG	FG-FGA	FG%	3FG-3FGA	3FG%	FT-FTA	FT%	OFF	DEF	тот	AVG	PF	DQ	Α	то	BLK	STL	PTS	AVG
23	GOODWIN, Dane	10-10	359:48	36.0	51-106	.481	15-38	.395	10-14	.714	15	44	59	5.9	21	0	22	12	1	11	127	12.7
14	LASZEWSKI, Nate	10-10	330:42	33.1	39-77	.506	18-45	.400	21-25	.840	8	59	67	6.7	31	0	17	13	6	4	117	11.7
5	RYAN, Cormac	10-10	332:17	33.2	39-100	.390	22-59	.373	10-15	.667	7	39	46	4.6	18	0	26	13	7	11	110	11.0
1	STARLING, JJ	10-9	297:25	29.7	43-103	.417	10-34	.294	14-22	.636	2	20	22	2.2	20	0	15	14	1	9	110	11.0
10	HAMMOND, Marcus	10-4	246:38	24.7	33-78	.423	19-47	.404	12-19	.632	7	17	24	2.4	18	0	17	9	2	4	97	9.7
3	WERTZ, Trey	10-7	300:14	30.0	28-77	.364	16-46	.348	11-14	.786	4	26	30	3.0	21	0	27	21	2	5	83	8.3
2	LUBIN, Ven-Allen	8-0	117:25	14.7	18-33	.545	0-0	.000	9-15	.600	18	14	32	4.0	7	0	2	7	4	1	45	5.6
13	CAMPBELL, Dom	3-0	14:59	5.0	1-6	.167	0-0	.000	1-2	.500	4	2	6	2.0	7	1	0	0	0	0	3	1.0
25	ZONA, Matt	5-0	22:32	4.5	2-3	.667	0-0	.000	0-0	.000	0	3	3	0.6	4	0	0	2	0	0	4	0.8
12	SANDERS JR., Tony	1-0	01:30	1.5	0-0	.000	0-0	.000	0-0	.000	0	0	0	0.0	0	0	0	0	0	0	0	0.0
24	CARMODY, Robby	1-0	01:30	1.5	0-0	.000	0-0	.000	0-0	.000	0	0	0	0.0	0	0	0	0	0	1	0	0.0
Tea	im										11	13	24					6				
Tot	:al	10	2025		254-583	.436	100-269	.372	88-126	.698	76	237	313	31.3	147	1	126	97	23	46	696	69.6
Op	ponents	10	2025		282-584	.483	65-191	.340	136-179	.760	88	270	358	35.8	136	1	156	81	38	56	765	76.5

Team Statistics

	ND	OPF
Scoring	696	765
Points per game	69.6	76.5
Scoring margin	-6.9	-
Field goals-att	254-583	282-584
Field goal pct	.436	.483
3 point fg-att	100-269	65-191
3-point FG pct	.372	.340
3-pt FG made per game	10.0	6.5
Free throws-att	88-126	136-179
Free throw pct	.698	.760
F-Throws made per game	8.8	13.6
Rebounds	313	358
Rebounds per game	31.3	35.8
Rebounding margin	-4.5	-
Assists	126	156
Assists per game	12.6	15.6
Turnovers	97	81
Turnovers per game	9.7	8.1
Turnover margin	-1.6	-
Assist/turnover ratio	1.3	1.9
Steals	46	56
Steals per game	4.6	5.6
Blocks	23	38
Blocks per game	2.3	3.8
Winning streak	0	
Home win streak	0	-
Attendance	28593	68148
Home games-Avg/Game	5-5719	5-13630
Neutral site-Avg/Game	-	0-0

Team Results

i caiii itcsaits				
Date	Opponent		Score	Att.
12/03/2022	Syracuse	L	61-62	5702
12/21/2022	at Florida St.	L	72-73	6394
12/30/2022	Miami (FL)	L	65-76	6105
01/03/2023	at Boston College	L	63-70	4194
01/07/2023	at North Carolina	L	64-81	21750
01/10/2023	Georgia Tech	Wot	73-72	4502
01/14/2023	at Syracuse	L	73-78	20666
01/17/2023	Florida St.	L	71-84	6216
01/21/2023	Boston College	L	72-84	6068
01/24/2023	at NC State	L	82-85	15144



2022-23 Notre Dame Men's Basketball Combined Team Statistics Won games

Page 1/1 as of Jan 11, 2023

Game Records												
Record	Overall	Home	Away	Neutral								
ALL GAMES	9-0	9-0	0-0	0-0								
CONFERENCE	1-0	1-0	0-0	0-0								
NON-CONFERENCE	8-0	8-0	0-0	0-0								

1	Score by Periods				
	Team	1st	2nd	ОТ	тот
l	Notre Dame	325	347	8	680
	Opponents	264	329	7	600

Tea	m Box Score																					
N.	Player				Tota	al	3-Poi	nt	F-Thre	ow		Reb	ound	5								
NO.	Piayei	GP-GS	MIN	AVG	FG-FGA	FG%	3FG-3FGA	3FG%	FT-FTA	FT%	OFF	DEF	TOT	AVG	PF	DQ	Α	то	BLK	STL	PTS	AVG
14	LASZEWSKI, Nate	9-9	327:31	36.4	43-77	.558	13-33	.394	36-41	.878	4	71	75	8.3	16	0	14	11	7	3	135	15.0
23	GOODWIN, Dane	9-9	334:16	37.1	46-93	.495	16-34	.471	21-24	.875	6	44	50	5.6	17	0	15	10	6	7	129	14.3
1	STARLING, JJ	9-8	300:57	33.4	49-103	.476	11-33	.333	17-24	.708	7	27	34	3.8	19	0	15	16	3	7	126	14.0
5	RYAN, Cormac	9-9	317:17	35.3	36-80	.450	16-41	.390	24-27	.889	9	24	33	3.7	22	0	19	12	5	13	112	12.4
3	WERTZ, Trey	9-9	316:41	35.2	37-79	.468	18-47	.383	10-14	.714	1	25	26	2.9	17	0	36	10	2	12	102	11.3
10	HAMMOND, Marcus	3-1	59:48	19.9	9-21	.429	5-12	.417	1-2	.500	0	4	4	1.3	2	0	4	4	2	2	24	8.0
2	LUBIN, Ven-Allen	8-0	141:12	17.7	21-37	.568	1-7	.143	5-7	.714	7	22	29	3.6	11	0	7	9	8	2	48	6.0
25	ZONA, Matt	4-0	09:34	2.4	1-1	1.000	0-0	.000	0-0	.000	1	1	2	0.5	1	0	1	2	1	0	2	0.5
4	WADE, Alex	2-0	03:02	1.5	0-1	.000	0-0	.000	1-3	.333	0	0	0	0.0	0	0	0	1	0	0	1	0.5
13	CAMPBELL, Dom	4-0	10:01	2.5	0-3	.000	0-0	.000	1-2	.500	2	3	5	1.3	0	0	1	0	0	0	1	0.3
12	SANDERS JR., Tony	1-0	01:38	1.6	0-0	.000	0-0	.000	0-0	.000	0	0	0	0.0	0	0	0	1	0	0	0	0.0
24	CARMODY, Robby	2-0	03:02	1.5	0-1	.000	0-0	.000	0-0	.000	0	0	0	0.0	0	0	0	0	0	0	0	0.0
Tea	am										11	11	22					5				
To	tal	9	1825		242-496	.488	80-207	.386	116-144	.806	48	232	280	31.1	105	0	112	81	34	46	680	75.6
Op	ponents	9	1825		235-534	.440	62-180	.344	68-87	.782	70	225	295	32.8	142	2	104	90	23	46	600	66.7

Team Statistics

	ND	OPI
Scoring	680	600
Points per game	75.6	66.7
Scoring margin	+8.9	-
Field goals-att	242-496	235-534
Field goal pct	.488	.440
3 point fg-att	80-207	62-180
3-point FG pct	.386	.344
3-pt FG made per game	8.9	6.9
Free throws-att	116-144	68-87
Free throw pct	.806	.782
F-Throws made per game	12.9	7.6
Rebounds	280	295
Rebounds per game	31.1	32.8
Rebounding margin	-1.7	
Assists	112	104
Assists per game	12.4	11.6
Turnovers	81	90
Turnovers per game	9.0	10.0
Turnover margin	+1.0	-
Assist/turnover ratio	1.4	1.2
Steals	46	46
Steals per game	5.1	5.1
Blocks	34	23
Blocks per game	3.8	2.6
Winning streak	9	
Home win streak	9	
Attendance	48979	0
Home games-Avg/Game	9-5442	0-0
Neutral site-Avg/Game	-	0-0

Team Results

i cuiii itcauita				
Date	Opponent	Score	Att.	
11/10/2022	Radford	W	79-76	4698
11/13/2022	Youngstown St.	w	88-81	4940
11/16/2022	Southern Ind.	w	82-70	4433
11/18/2022	Lipscomb	W	66-65	6552
11/22/2022	Bowling Green	w	82-66	4863
11/30/2022	Michigan St.	w	70-52	7854
12/07/2022	Boston U.	w	81-75	4986
12/27/2022	Jacksonville	W	59-43	6151
01/10/2023	Georgia Tech	Wot	73-72	4502



2022-23 Notre Dame Men's Basketball Combined Team Statistics Lost games

Page 1/1 as of Jan 25, 2023

Game Records				
Record	Overall	Home	Away	Neutral
ALL GAMES	0-12	0-5	0-5	0-2
CONFERENCE	0-9	0-4	0-5	0-0
NON-CONFERENCE	0-3	0-1	0-0	0-2

Score by Periods				
Team	1st	2nd	ОТ	тот
Notre Dame	405	395	0	800
Opponents	437	475	0	912

Team Box Score																						
Na	Diaman				Total		3-Point		F-Throw		Rebounds											
NO.	Player	GP-GS	MIN	AVG	FG-FGA	FG%	3FG-3FGA	3FG%	FT-FTA	FT%	OFF	DEF	TOT	AVG	PF	DQ	Α	TO	BLK	STL	PTS	AVG
14	LASZEWSKI, Nate	12-12	391:58	32.7	52-101	.515	24-58	.414	26-31	.839	13	66	79	6.6	35	0	18	15	6	3	154	12.8
5	RYAN, Cormac	12-12	385:39	32.1	45-110	.409	26-67	.388	14-20	.700	8	49	57	4.8	24	0	29	18	5	10	130	10.8
1	STARLING, JJ	12-12	360:42	30.1	50-130	.385	12-41	.293	15-26	.577	3	24	27	2.3	21	0	14	17	4	11	127	10.6
23	GOODWIN, Dane	12-12	422:60	35.2	52-122	.426	16-43	.372	6-9	.667	15	39	54	4.5	27	1	28	13	0	11	126	10.5
10	HAMMOND, Marcus	11-3	265:05	24.1	35-80	.438	19-45	.422	11-18	.611	8	22	30	2.7	21	0	20	11	2	4	100	9.1
3	WERTZ, Trey	12-9	356:34	29.7	31-90	.344	17-54	.315	16-19	.842	4	29	33	2.8	24	0	34	27	1	8	95	7.9
2	LUBIN, Ven-Allen	11-0	175:31	16.0	26-47	.553	0-1	.000	9-15	.600	25	28	53	4.8	15	0	2	8	8	4	61	5.5
13	CAMPBELL, Dom	4-0	14:25	3.6	1-4	.250	0-0	.000	1-2	.500	2	2	4	1.0	8	1	0	0	1	0	3	0.8
25	ZONA, Matt	7-0	23:11	3.3	2-4	.500	0-1	.000	0-0	.000	0	3	3	0.4	3	0	0	1	0	0	4	0.6
12	SANDERS JR., Tony	2-0	01:58	1.0	0-0	.000	0-0	.000	0-0	.000	0	0	0	0.0	0	0	0	0	0	0	0	0.0
4	WADE, Alex	1-0	00:27	0.5	0-0	.000	0-0	.000	0-0	.000	0	0	0	0.0	0	0	0	0	0	0	0	0.0
24	CARMODY, Robby	1-0	01:30	1.5	0-0	.000	0-0	.000	0-0	.000	0	0	0	0.0	0	0	0	0	0	1	0	0.0
Tea	im										14	15	29					7				
Tot	:al	12	2400		294-688	.427	114-310	.368	98-140	.700	92	277	369	30.8	178	2	145	117	27	52	800	66.7
Op	ponents	12	2400		336-693	.485	77-228	.338	163-212	.769	106	324	430	35.8	155	2	184	95	41	63	912	76.0

Team Statistics ND OPP Scoring 800 912 Points per game 66.7 76.0 Scoring margin -9.3 Field goals-att 294-688 336-693 Field goal pct .427 .485 3 point fg-att 114-310 77-228 3-point FG pct .368 .338 3-pt FG made per game 9.5 6.4 Free throws-att 98-140 163-212 Free throw pct .700 .769 F-Throws made per game 8.2 13.6 Rebounds 369 430 Rebounds per game 30.8 35.8 Rebounding margin -5.1 Assists 145 184 Assists per game 12.1 15.3 117 95 Turnovers 9.8 7.9 Turnovers per game Turnover margin -1.8 Assist/turnover ratio 1.9 1.2 Steals 52 63 Steals per game 4.3 5.3 Blocks 27 41 Blocks per game 2.3 3.4 Winning streak 0

0

68148

2-4133

5-13630

31189

5-6238

Home win streak

Home games-Avg/Game

Neutral site-Avg/Game

Attendance

Team Results										
Date	Opponent	Score	Att.							
11/25/2022	vs St. Bonaventure	L	51-63	5178						
12/03/2022	Syracuse	L	61-62	5702						
12/11/2022	Marquette	L	64-79	7098						
12/18/2022	vs Georgia	L	62-77	3087						
12/21/2022	at Florida St.	L	72-73	6394						
12/30/2022	Miami (FL)	L	65-76	6105						
01/03/2023	at Boston College	L	63-70	4194						
01/07/2023	at North Carolina	L	64-81	21750						
01/14/2023	at Syracuse	L	73-78	20666						
01/17/2023	Florida St.	L	71-84	6216						
01/21/2023	Boston College	L	72-84	6068						
01/24/2023	at NC State	L	82-85	15144						

TV/RADIO ROSTER



#1 JJ Starling Fr. // G // 6-4 Baldwinsville, NY La Lumiere



#2 Ven-Allen Lubin Fr. // F // 6-8 Orlando, FL Orlando Christian Prep



#3 Trey Wertz Gr. // G // 6-5 Charlotte, NC Providence Day/Santa Clara



#4 Alex Wade So. // G // 6-0 San Diego, CA Cathedral Catholic



#5 Cormac Ryan Gr. // G // 6-5 New York, NY Milton Academy/Stanford



#10 Marcus Hammond Gr. // G // 6-4 Queens, NY Cardozo/Niagara



#12 Tony Sanders Jr Jr. // G // 6-7 Miami, FL Gulliver Prep



#13 Dom Campbell Fr. // F // 6-9 Scarborough, ME Phillips Exeter Academy



#14 Nate Laszewski Gr. // F // 6-10 Jupiter, FL Northfield Mount Herman



#20 J.R. Konieczny So. // G // 6-7 South Bend, IN St. Joseph



#23 Dane Goodwin Gr. // G // 6-6 Upper Arlington, OH Upper Arlington



#24 Robby Carmody Gr. // G // 6-4 Mars, PA Mars Area



#25 Matt Zona Jr. // F // 6-9 Blauvelt, NY Bergen Catholic



Glenn & Stacey Murphy Head Coach 23rd Overall Season at ND 28th Season as Head Coach



Anthony Solomon Associate Head Coach 13th Season at ND



Antoni Wyche Assistant Coach 2nd Season at ND



Hamlet Tibbs Assistant Coach 1st Season



Pat Rogers Director of Ops 2nd Season 5th year at ND



Ryan GreerDevelopment & Recruiting
Coordinator
1st Season