

NOTRE DAME

FIGHTING IRISH MEDIA

Primary Men's Basketball Contact

Josh Bates
@Josh13Bates

jbates2@nd.edu 574-310-9954

MEN'S BASKETBALL

GAME 26

(-/RV) DUKE (17-8, 8-6)

Date	Opponent	TV	Time/Resul
11/10	Radford	ACCN	W, 79-76
11/13	Youngstown State	RSN	W, 88-81
11/16	Southern Indiana+	ACCN	W, 82-70
11/18	Lipscomb	ACCNX	W, 66-65
11/22	Bowling Green+	ACCN	W, 82-66
11/25	vs St. Bonaventure+ (Elmon, NY)	ESPN+	L, 63-51
11/30	#20/20 Michigan State	ESPN2	W, 70-52
12/3	Syracuse*	ESPN2	L, 62-61
2/7	Boston	ACCNX	W, 81-75
12/11	Marquette	ESPN2	L, 79-64
12/18	vs Georgia (Atlanta)	ESPN2	L, 77-62
12/21	@ Florida State*	ACCN	L, 73-72
12/27	Jacksonville	ACCN	W, 59-43
12/30	#14/16 Miami*	ACCN	L, 76-65
1/3	@ Boston College*	ACCN	L, 70-63
1/7	@ North Carolina*	ESPN2	L, 81-64
1/10	Georgia Tech*	ACCN	W, 73-72 (OT)
1/14	@ Syracuse*	ACCN	L, 78-73
1/17	Florida State*	ESPNU	L, 84-71
1/21	Boston College*	RSN	L, 84-72
/24	@ NC State*	ACCN	L, 85-82
1/28	Louisville*	ESPN2	W, 76-62
2/4	Wake Forest*	RSN	L, 81-64
2/8	@ Georgia Tech*	RSN	L, 70-68
2/11	Virginia Tech*	RSN	L, 93-87
2/14	@ Duke*	ESPN	7 pm
2/18	@ Virginia*	ESPN/2/U	Noon
2/22	North Carolina*	ESPN/2	9 pm
2/25	@ Wake Forest*	ACCN	7 pm
3/1	Pitt*	ESPNU	7 pm
3/4	@ Clemson*	ACCN	8 pm
3/7-11	ACC Tournament (Greensboro, NC)	TBD	TBD

- + Gotham Člassic
- * Atlantic Coast Conference game
- # ACC Tournament (Greensboro, N.C.)
- ! NCAA Championship

GAME INFO			
Tuesday, Feb. 14 7 pm ET	Durham, NC Cameron Indoor		
ESPN	Rece Davis and Debbie Antonelli		
Notre Dame Radio Network	Tony Simeone		
Statbroadcast			
@NDMBB #Golrish			

		THE SERIES	
vs Duke	ND trails, 8-28	Last: L, 57-43, at ND, on 1/31/2022	Streak: L1
at Duke	ND trails, 2-9	Last: W, 93-89, on 2/9/2021	Streak: W1

	THI	E COACHES			
Head Coach At School Overall					
ND	Mike Brey	482-274 (23rd year)	581-326 (28th year)		
Duke Jon Scheyer 17-8 (1st year) Same					

	BY THE NUMBERS
5,849	combined career points on the 2022-23 squad entering the year - most ever in Brey Era to start a season
907	career games coached for Mike Brey
646	made three-pointers between ND's Big 3 - Ryan, Laszewski, Goodwin
151	games played for Dane Goodwin – program record
36.9%	from three - ranks 2nd in the ACC
33	points vs Virginia Tech on Feb. 11 for Nate Laszewski – a career high
26-13	all-time overtime record for Coach Brey at Notre Dame
24.3	ppg over the last 4 homes games for Nate Laszewski
23	years for Brey at the helm of the program. Brey will step away at the conclusion of the season
13	NCAA Tournament appearances for Coach Brey – his 15 NCAA victories are tied for the most in program history
11.8	ppg in the year 2023 for Dane Goodwin. His 6.6 rpg in 2023 leads the team
11.8	ppg for Starling – ranks 3rd amongst ACC freshmen
9.2	made three-pointers per game - 2nd in the ACC
7th	in the country in least fouls per game - 13.4
6-10	Brey record against Duke
6	graduate students on the roster - most of any Power-5 team
6	straight games in double figures for Ryan - career best
4	losses in ACC play in which they Irish had double-digit scoring leads
T-3rd	for most 1,000-point scorers of and D-I program
2	starts for Lubin – 2 straight games in double figures
1st	in the country in least amount of turnovers per game – 8.7

	NOTRE DAME ROSTER					
<u>No.</u>	<u>Name</u>	<u>Position</u>	<u>Height</u>	<u>Year</u>	<u>Hometown</u>	Previous School
1	JJ Starling	G	6-4	Fr.	Baldwinsville, NY	La Lumiere
2	Ven-Allen Lubin	F	6-8	Fr.	Orlando, FL	Orlando Christian Prep
3	Trey Wertz	G	6-5	Gr.	Charlotte, NC	Providence Day / Santa Clara
4	Alex Wade	G	6-0	So.	San Diego, CA	Cathedral Catholic
5	Cormac Ryan	G	6-5	Gr.	New York, NY	Milton Academy / Stanford
10	Marcus Hammond	G	6-4	Gr.	Queens, NY	Cardozo / Niagara
12	Tony Sanders Jr.	G	6-7	Jr.	Miami, FL	Gulliver Prep
13	Dom Campbell	F	6-9	Fr.	Scarborough, ME	Phillips Exeter Academy
14	Nate Laszewski	F	6-10	Gr.	Jupiter, FL	Northfield Mount Herman
20	J.R. Konieczny	G	6-7	So.	South Bend, IN	St. Joseph
23	Dane Goodwin	G	6-6	Gr.	Upper Arlington, OH	Upper Arlington
24	Robby Carmody	G	6-4	Gr.	Mars, PA	Mars Area
25	Matt Zona	F	6-9	Jr.	Blauvelt, NY	Bergen Catholic

Glenn & Stacey Murphyl Head Coach	Mike Brey	George Washington '82	23rd year
Associate Head Coach	Anthony Solomon	Virginia'87	13th year
Assistant Coach	Antoni Wyche	Notre Dame '99	2nd year
Assistant Coach	Hamlet Tibbs	West Virginia '07	1st year
Director of Operations	Pat Rogers	Notre Dame '10	2nd year
Development of Basketball Operations	Ryan Greer	Northwestern '22	1st year
Sport Administrator	Jim Fraleigh		

PRONUNCIATION

Robby Carmody – Car-muh-dee Nixon Dorvilien – Door-VILL-ee-an J.R. Konieczny – ko-NEZZ-knee Nate Laszewski – La-SHEH-skee Ven-Allen Lubin — Lew-bin Antoni Wyche – An-TONE-ee Why-shh

ACC Tournament

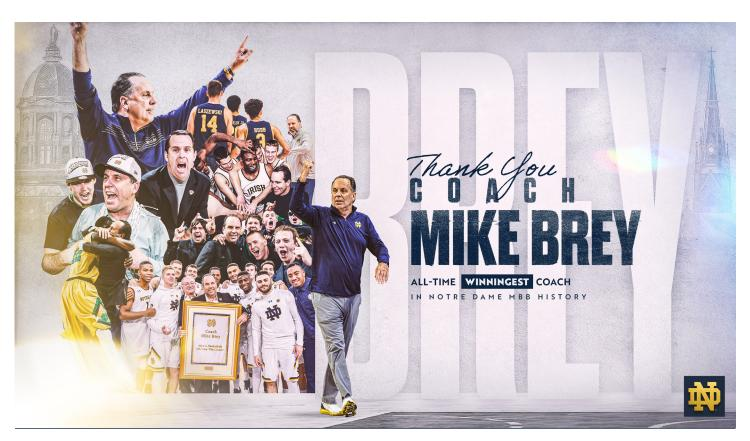
ACC Tournament Championships

TEAM INFORMATION

Atlantic Coast Conference Home Arena (Capacity) Purcell Pavilion (9,149) Starters Returning/Lost 2/3 Total Returning/Lost 8/4 Newcomers 4 First Season 1897 Full Seasons 119 All-Time Record 1,949-1083-2 (.637) NCAA Appearances/Record 37 / 41-42 (.494) First/Last NCAA Appearance 1953 / 2022 ACC Member 2013-14 - present ACC Regular Season 88-92 (.490)

11-7 (.611)

1 - 2015



NOTRE DAME AC	CC STATS
Team Stats	All Games (Rk)
Scoring Offense	71.0 (10)
Scoring Defense	72.7 (12)
Scoring Margin	-1.7 (11)
FT Percentage	.761 (5)
FG Percentage	.452 (7)
FG Pct. Defense	.471 (14)
3-FG Percentage	.369 (2)
3-FG Pct. Defense	.354 (12)
Rebounding Offense	30.8 (15)
Rebounding Defense	34.6 (11)
Rebounding Margin	-3.8 (14)
Blocked Shots	2.6 (14)
Assists	12.3 (14)
Steals	4.6 (15)
Turnover Margin	+0.3 (9)
Assist/TO Ratio	1.4 (3)
Offensive Rebounds	6.8 (15)
Defensive Rebounds	24.1 (10)
3-FG Made	9.2 (2)

INDIV	IDUAL AC	C STAT	S
Individual Leaders	Stat	ACC (Rk)	All (Rk)
Laszewski			
	Reb		7.0 (8)
	FT%		.862 (2)
	D-Reb		6.2 (7)
	Min		34.6 (8)
	3PT/Game		2.0 (14)
Goodwin			
	Min		35.7 (3)
_			
Ryan	207./5		20(44)
	3PT/Game		2.0 (14)
Wertz			
wertz	A /TO Datio		1.02 (10)
	A/TO Ratio		1.93 (10)
			+
			+

BREY TO STEP DOWN AFTER 23 SEASONS

The University of Notre Dame announced on Jan. 19 that Glenn and Stacey Murphy Head Men's Basketball Coach Mike Brey will step away from the program at the conclusion of the 2022-23 season.

"Mike (Brey) and I have talked often in recent years about a future transition in the program's leadership and during our most recent conversation we reached the mutual conclusion that the end of this season represented the right time," said University Vice President and James E. Rohr Director of Athletics Jack Swarbrick.

"That Mike (Brey) is the winningest coach in the 119year history of Notre Dame men's basketball speaks to his skill as a teacher of the game. His even greater legacy, however, lies in his achievements as an educator and mentor of the young men who played for him. In that sense, he represents this University as well as any coach I have worked with during my time at Notre Dame. And for that reason, I look forward to working with Mike to define his future role within Notre Dame Athletics."

"For over two decades Mike Brey's program has maintained the highest integrity, graduated its student athletes and achieved tremendous success on the court," said Rev. John I. Jenkins, C.S.C., president of the University of Notre Dame. "Despite the many pressures of his sport, he remained at heart a teacher of young men, helping them play at the highest level while growing into adults and preparing for success beyond basketball."

Brey has compiled 481 victories with the Irish, which ranks sixth among active NCAA coaches at their current Division-I schools. Career wise, Brey has achieved a 580-321 (.644) record spanning 28 years at Notre Dame and Delaware. Both his career wins and career games coached rank among the top-20 in active head coaches in Division-I and he's produced 16 20-win seasons at the helm.

Brey has always loved playing at home in front of the Notre Dame students and Irish faithful, and his record backs up that sentiment. Under Brey's guidance, the Irish have gone 314-76 (.805) inside Purcell Pavilion, which ranks as the 15th-most home wins in the country since 2000.

"It has been a great run for me and our program over the past two decades, but it is time for a new voice to lead this group into the future," said Brey. "I want to thank our student-athletes, assistant coaches and support staff who have played such a key role in the culture we have created."

"From Fr. Malloy hiring me, to Fr. Jenkins' guidance and Jack's (Swarbrick) friendship, I leave this place with immense gratitude to the University and I'm proud of everything we've accomplished together. I look forward to working with Jack in any role that can help the Notre

ACC 2022-23					
Team	ACC Record	Overall Record			
Virginia	11-3	19-4			
Pitt	11-3	18-7			
Miami	11-4	20-5			
Clemson	10-4	18-7			
NC State	10-5	20-6			
Wake Forest	9-6	17-9			
Duke	8-6	17-8			
North Carolina	8-6	16-9			
Syracuse	8-6	15-10			
Boston College	6-9	12-14			
Florida St	6-9	8-18			
Virginia Tech	5-9	15-10			
Notre Dame	2-12	10-15			
Georgia Tech	2-13	9-16			
Louisville	1-13	3-22			

ACC F	LAYERS OF THE WEEK		
Nov. 15	Nate Laszewski, ND		
Nov. 21	Reece Beekman, Virginia		
Nov. 28	Jarkel Joiner, NC State		
Dec. 5	Justyn Mutts, VT		
Dec. 12	Isaiah Wong, Miami		
Dec. 19	Armando Bacot, UNC		
Dec. 27	Isaiah Wong, Miami Blake Hinson, Pitt		
Jan. 2	Hunter Tyson, Clemson Jamarius Burton, Pitt		
Jan. 9	Armando Bacot, UNC		
Jan. 16	Andrew Carr, Wake Forest		
Jan. 23	Armando Bacot, UNC		
Jan. 30	Grant Basile, VT		
Feb. 6	Jeremy Roach, Duke Nijel Pack, Miami		

ACC	ROOKIES OF THE WEEK
Nov. 15	Kyle Filipowski, Duke
Nov. 21	Kyle Filipowski, Duke
Nov. 28	Kyle Filipowski, Duke
Dec. 5	Kyle Filipowski, Duke
Dec. 12	Judah Mintz, Syracuse
Dec. 19	Judah Mintz, Syracuse
Dec. 27	Cam Corhen, FSU
Jan. 2	Judah Mintz, Syracuse
Jan. 9	Mike James, Louisville
Jan. 16	Kyle Filipowski, Duke
Jan. 23	Kyle Filipowski, Duke
Jan. 30	Kyle Filipowski, Duke
Feb. 6	Dereck Lively II, Duke

Dame family."

Brey-led Irish squads have reached the NCAA Tournament 13 times, earning 15 victories along the way which ties for the most in program history. Furthermore, Notre Dame was the only school in the nation to earn back-to-back Elite Eight runs in the 2015 and 2016 season.

Brey has also achieved enormous conference success and recognition over the past two decades. A three-time BIG EAST Coach of the Year (2007, 2008, 2011), he finished his tenure in the BIG EAST as the league's fourth all-time winningest coach with 146 wins (now tied for fifth).

Most notably he went 27-7 in 2011 with a perfect 17-0 record at home. As a result he was named the 2011 A.P. Coach of the Year, USBWA Henry Iba Coach of the Year and Basketball Times Coach of the Year.

It didn't take long after joining in the ACC in 2013 for Brey and the Irish to make an impression. In 2015, Notre Dame produced a program record 32-6 and defeated Miami, Duke and North Carolina in Greensboro to claim the 2015 ACC Tournament championship. Since, the Irish made an ACC Tournament semifinal appearance in 2016 and title-game appearance in 2017.

Brey has coached six All-Americans, three conference players of the year, 26 different all-conference selections and two Academic All-Americans. In addition, seven student-athletes fulfilled their dreams of being drafted into the NBA under his watch.

BREY VS DUKE

Irish are 8-28 all-time against the Blue Devils but own a fair better mark in the Brey Era with a 6-10 record. In fact, the last time the Irish visited Cameron Indoor, they walked out with a 93-89 victory. Important to note that occurred back on Feb. 9, 2021, with no fans in the building. Regardless, it marked their first win there since 2016. If Notre Dame were to win on Tuesday, it would mark the first time in the series they have won two straight in Durham.

There was one player in particular that played well the last time the Irish were in Durham - Cormac Ryan. The guard out of New York City scored 28 points on 10-of-16 shooting, which included four threes.

Brey on coming back to Durham one last time: "That decision, that Mike hired me as a high school coach (36) years ago, it opened up everything for me," said Brey, who was 28 years old when he arrived at Duke. "The move that I made to Durham set me up for the rest of my career.

"Anytime we were able to beat them, especially when

Mike was there, it gave our program great credibility," he said. "To win one in there when the place was rocking was unbelievable. That's one of the greats. You talk about the things you remember in your career here, that was awesome."

TAKEAWAYS FROM VT GAME

Can't deny that the offense was clicking due to a combined 50-point effort from Laszewski and Ryan. In fact, the 87 points were the second most points the Irish have scored all season, second to their 88 points against Youngstown State.

Laszewski went off for a career high 33 points on 12-of-17 shooting, including a 6-for-9 mark from three-point range. He also grabbed a team best eight rebounds. It marked the first Irish 30-point performance since Matt Farrell dropped 37 points at Boston College on Feb. 17, 2018. The 33 points also lands him in a tie for 15th place in Brey-Era single-game point totals.

Nate entered the year with six 20-point scoring games and he now has 6 on the season.

With that said, the problem continues to be defensive lapses in the second half. Virginia Tech recorded a stretch in which they made 14-of-16 from the field, pounding the ball down low. They finished with 42 points in the paint.

NATE THRIVING IN PURCELL

Home sweet home is a phrase because you just tend to play better in the friendly confines of your own arena. And this certainly holds true for Laszewski as of late.

Check this stat out - Over the last 4 home games - 97 points (24.3 ppg), 27 rebounds, 32-of-52 FG, 18-of-31 3PT.

MILESTONE HERE

All it will take is one basket on Tuesday night for Laszewski to secure over 1,500 points in his ND career. He currently ranks 18th all-time in program history and 6th in the Brey-Era in scoring.

Another stat worth noting - Laszewski is already 8 threes away from achieving a new career best for a single season. Plus, he's 23 threes away from 250 in his career

2 STARTS - 2 GAMES IN DOUBLE FIGURES

Freshman Ven-Allen Lubin has made 2 consecutive starts and has rewarded the Irish for it with 2 games in double figures. He scored a career high 13 points at Georgia Tech, then followed that up with 11 points vs Virginia Tech. So in those 2 starts: 24 points on 11-of-15 shooting, plus 12 rebounds.

One could argue that Lubin could have had even larger

numbers in both those games if it weren't for limited minutes due to foul trouble in both.

THREAT FROM THREE

Notre Dame's offense may struggle from time to time, but you can't argue with the team's three-point shooting ability. The Irish rank 2nd in the ACC in made three-pointers per game and 26th in the country, converting 9.2 per game. They also rank 2nd in three-point shooting percentage (.369). Their 9.2 threes per game would rank 4th all-time in program history - the program record is 9.7 set by the 19-20 squad.

CAREER HIGH STREAK

Cormac Ryan is currently riding a career best six-game double-digit scoring streak. He's totaled 85 points in that span (14.2 ppg). What's great to see about this stretch is that he's done it in different ways: had 2 games in which he made five three-pointers. One game in which he went 6-for-6 from the line. Another in which he made all twos and went 5-for-13.

Ryan is averaging a career best 11.8 ppg. He's also 1 three-pointer away from 200 in his career.

23 IN '23

Goodwin recently ended his best offensive stretch of the season - 10 straight games in double figures from Dec. 27-Jan. 28. He amassed 131 points in that span, averaging 13.1 ppg. It marked the 2nd time of his collegiate career reaching a double-digit scoring streak mark - his career best is 20 from the 21-22 season.

In 2023 (11 games), Goodwin is averaging 11.8 ppg (130 points) - which ranks 2nd on the team behind Laszewski for that time span. He's also been more active on the glass in 2023 grabbing 73 boards aka 6.6 rpg - that number leads the team.

FEBRUARY GROOVE

Speaking of Goodwin, the man thrives in the month of February. Starting in 2021 (so over last 3 seasons), Goodwin is averaging 12.1 ppg in the month of February. He scored 112 points over 8 games in 2021. Then 81 points in 7 games in 2022. He has 25 through three games in 2023.

<u>"THAT WAS MARCUS HAMMOND"</u>

Marcus Hammond has been one of ND's most consistent players as of late and be that guy that Coach Brey thought he could be for the Irish.

Five double-digit scoring performances in the last 8 games. He led the team in scoring in two of them (Syracuse + BC, Jan. 14-17) --> had back-to-back games with a season high in made threes (4+5). Hammond is averaging 11.5 ppg over said 8-game span (92 points).

Hammond recently produced his first double-double of

Day of the Week	
Sunday	1-2
Monday	
Tuesday	3-3
Wednesday	3-2
Thursday	1-0
Friday	1-2
Saturday	1-6
Time of Game	
Day games (before 6 pm local time)	2-9
Night games (6 pm or later local time)	8-6
Location	
Home games	10-7
Road games	0-6
Neutral site	0-2
Halftime Score	
Leading at the half	10-5
Tied at the half	0-1
Trailing at the half	0-9
Individual Scoring	
Two or fewer double-figure scorers	0-2
Three double-figure scorers	5-8
Four double-figure scorers	3-3
Five or more double-figure scorers	2-2
Rebounding margin	
	4.2
More rebounds than opponent Same number of rebounds	4-2 1-0
Fewer rebounds than opponent	5-13
rewer rebounds than opponent	5-15
Field goal shooting	
Shot higher percentage than opponent	8-2
Shot same percentage as opponent	
Shot lower percentage than opponent	1-14
Shot 45% or better	7-4
Shoot less than 45%	3-11
Hold opponent under 40%	2-0
Free-throw margin	
Make more free-throws than opponent	8-3
Make same number of free-throws	
Make fewer free-throws than opponent	2-12
Turnovers	
Commit fewer turnovers	5-7
Commit same number of turnovers	1-2
Commit more turnovers	3-7
Uniform Combinations	
White jerseys with gold	5-2
Green Jerseys	0-1
,	5-4
White jerseys with navy trim	J T

		Miscellaneous	
	1-2	Vs. top-25	1-1
		Vs. top-10	
	3-3	When ranked higher	
	3-2	When ranked lower	1-1
1-	-0	Both unranked	9-14
	1-2	In overtime games	1-0
	1-6		
		Margin of Victory	
		1–5 points	3-5
	2-9	6-10 points	2-2
	8-6	11-15 points	2-6
		16-20 points	3-2
		21+ points	
	10-7		
	0-6	Month	
	0-2	November	6-1
_		December	2-5
		January	2-6
	10-5	February	0-3
	0-1	March	
()-9	April	

NCAA NATIONAL RANKINGS					
Statistic	Nat'l Rank	Conf Rank	Value	National Leader	Value
A/TO Ratio	23	3	1.41	Virginia	1.79
Fouls/Game	7	1	13.6	Creighton	12.7
FT%	29	5	.761	Villanova	.819
3PT FG%	43	2	.369	Utah St	.411
3PT Made/Game	26	2	9.2	Chattanooga	11.3
Turnovers/Game	1	1	8.7		
Caralini	Diamon	N-4/I	V-l	N-4III	Veloc
Statistic	Player	Nat'l Rank	Value	National Leader	Value
Def Reb/Game	Nate Laszewski	54	6.2		
FT%	Nate Lasewski	49	.862		
Minutes/Game	Dane Goodwin	40	35:40		

	G <i>A</i>	ME BY	SAME ST	ARTIN	G LINEU	PS	
DATE	<u>OPPONENT</u>	LINEUP					RECORD
11/10	Radford	Wertz	Starling	Ryan	Goodwin	Laszewski	1-0
11/13	Youngstown St	Wertz	Starling	Ryan	Goodwin	Laszweski	2-0
11/16	Southern Indiana	Wertz	Starling	Ryan	Goodwin	Laszewski	3-0
11/18	Lipscomb	Wertz	Starling	Ryan	Goodwin	Laszewski	4-0
11/22	Bowling Green	Wertz	Starling	Ryan	Goodwin	Laszewski	5-0
11/25	St Bonaventure	Wertz	Starling	Ryan	Goodwin	Laszewski	5-1
11/30	Michigan St	Wertz	Starling	Ryan	Goodwin	Laszewski	6-1
12/3	Syracuse	Wertz	Starling	Ryan	Goodwin	Laszewski	6-2
12/7	Boston U	Wertz	Starling	Ryan	Goodwin	Laszewski	7-2
12/11	Marquette	Wertz	Starling	Ryan	Goodwin	Laszewski	7-3
12/18	Georgia	Wertz	Starling	Ryan	Goodwin	Laszewski	7-4
12/21	Florida St	Wertz	Starling	Ryan	Goodwin	Laszewski	7-5
12/27	Jacksonville	Wertz	Starling	Ryan	Goodwin	Laszewski	8-5
12/30	Miami	Wertz	Starling	Ryan	Goodwin	Laszewski	8-6
1/3	Boston College	Wertz	Starling	Ryan	Goodwin	Laszewski	8-7
1/7	North Carolina	Hammond	Starling	Ryan	Goodwin	Laszewski	0-1
1/10	Georgia Tech	Wertz	Hammond	Ryan	Goodwin	Laszewski	1-0
1/14	Syracuse	Wertz	Starling	Ryan	Goodwin	Laszewski	8-8
1/17	Florida State	Wertz	Starling	Ryan	Goodwin	Laszewski	8-9
1/21	Boston College	Hammond	Starling	Ryan	Goodwin	Laszewski	0-2
1/24	NC State	Hammond	Starling	Ryan	Goodwin	Laszewski	0-3
1/28	Louisville	Hammond	Starling	Ryan	Goodwin	Laszewski	1-3
2/4	Wake Forest	Hammond	Starling	Ryan	Goodwin	Laszewski	1-4
2/8	Georgia Tech	Hammond	Lubin	Ryan	Goodwin	Laszewski	0-1
2/11	Virginia Tech	Hammond	Lubin	Ryan	Goodwin	Laszewski	0-2

Season/Career Start Totals

Scuson, curcur start rotals				
Player	2022-23	Career	Streak	
Goodwin	25	89		
Laszewski	25	83		
Ryan	25	80		
Wertz	18	32		
Starling	22	22		
Hammond	8	93	6	
Lubin	2	2	2	

Record When Starting

Player	2022-23	ND Career
Goodwin	10-15	
Laszewski	10-15	
Ryan	10-15	
Wertz	9-9	
Starling	9-13	9-13
Hammond	2-6	2-6
Lubin	0-2	0-2

the season, and 5th of his career, with 11 points and 10 rebounds at NC State.

JJ STEPS UP

Freshman JJ Starling showed up and showed out with a game high 22 points, helping lift the Irish to the 76-62 victory over Louisville.

Starling had 16 points at the half and ultimately finished one shy of his season high of 23. The New York native was 9-of-16 from the field and grabbed six boards as well.

GAMES GETTING AWAY

The Irish have now had 4 ACC games in which they've garnered double-digit leads, only to succumb to the opponent's rally.

Largest Leads Given Out in Loss This Season

12 vs Wake Forest (12:45 in 1H), 2/4/23 12 at Syracuse (12:54 in 2H), 1/14/23 11 at Florida State (10:41 in 1H), 12/21/22 10 at Boston College (17:53 in 2H), 1/3/23

And what's tough specifically about the Syracuse and Boston College losses was that Notre Dame led for almost the entire game in both. Take this stat - in those two games, Notre Dame led for a combined 63:38 out of the 80 minutes.

Recently against Wake Forest on Feb. 4 - the Irish held Demon Deacons scoreless for an 8-minute stretch in the first half, only to garner a 16-4 lead out of it. It was a one-point game at the half with ND down 27-26, before giving up 54 points in the 2nd half.

THE ABILITY TO RALLY BUT NOT CLOSE

The game at NC State on Jan. 24 was a rollercoaster and intriguing one. The Irish went down 11 points in the first half, then rallied to go up 7 and take a halftime lead. They then went down 9 points in the 2nd half to rally to cut it to one before falling 85-82. It marked their highest points total on the road this season.

Much in the same in the losses to Florida State and Boston College the week prior. Against FSU, the Irish twice found themselves down 24 and twice rallied to cut it to a two-possession game, but just couldn't get over that final hump. Against BC, the Irish rallied down 14 points to take a lead in the 2nd half, but ultimately ran into an Eagles team that shot 71.4 percent in the 2nd half to close out the 84-72 win.

A DIFFERENCE OF A FEW POSSESSIONS

A difference in a few possessions - one in each of the following games - Syracuse x2, Florida State, Boston College, NC State and at Georgia Tech.

1st game vs. Syracuse - Down five, with under 1:20 to play, Cormac Ryan and Marcus Hammond recorded

back-to-back three-point plays to go up 61-60, but the Orange answered with 14 seconds on the clock. Notre Dame couldn't connect on the buzzer-beater, falling 62-61.

Florida State - With six seconds remaining on the clock down one, Notre Dame ran a great in-bounds play to Wertz but his next pass to an open and sprinting Cormac Ryan was thrown just a tad too high/long as the Seminoles tracked it down and escaped with a 73-72 win. The Irish were on a 6-0 run with two big defensive stands in the final minute before the final play of the game.

Boston College - The Irish led for the first 37:19 of the game but Boston College closed on a 17-4 run to take it 70-63. Notre Dame led 59-53 with 4 minutes remaining. When BC took its first lead at 1:43, 62-61, Notre Dame went 0-3 on its next three possessions.

2nd game at Syracuse - Irish led for a majority, 26:19 in fact, leading as much as 12 points with 12:54 to play. However, the Orange ultimately closed the game on a 24-10 scoring run, stealing the victory from the Irish in the closing minutes. The Irish, who made a season high 15 three-pointers in the contest, suddenly went cold, missing 8 of their last 9 three-pointer attempts.

At NC State - trailing just 73-76 with 1:51 remaining, the Irish recorded an 0-for-4 stretch from the field to see the gap grow to 7 points before falling 82-85.

At Georgia Tech - With exactly 8 minutes remaining, the Irish were up 60-54 but didn't make another field goal until 2:44. Regardless, the game was tied at 68-all with two minutes left and the Irish missed four shots in that final timeframe. Meanwhile, a missed box-out on the defensive end allowed Georgia Tech to have the put-back tip-in at the buzzer.

VOCAL LEADER - RYAN

A three-time captain, Ryan used his voice and his leadership ability to rally the Irish in a huddle down seven with 2:30 to go against Georgia Tech on Jan. 10.

"C-Mac's huddle," said Brey. "Coach didn't need to say anything. The guys react to him. He was unbelievable. Cormac wants it so bad. He's invested so much."

Notre Dame then closed regulation on a 9-2 run to tie the game at 65-all to force overtime, where they ultimately won it 73-72.

"Cormac kind of lit a fire under us and I think that certainly helped," Goodwin said. "He just kind of got into us. It happens. That's what a veteran leader should do. I think we responded well and I think we responded how we should have."

BREY IN OVERTIME

Coach Brey and the Irish have been a force in overtime games the past couple of years. With the 73-72 OT victory over Georgia Tech on Jan. 10, the Irish have now won four straight overtime games and five of their last six - which dates back to Toledo on Jan. 21, 2019.

Overall, Brey is 26-13 in overtime, with a .667 winning percentage. Or how about this stat - he's 23-6 in his last 29 OT games. A full list can be found in his bio in the notes.

WINS VS LOSSES

The stats that stick out:

- Points ND is averaging 75.6 ppg in wins versus 67.9 in losses. Defensively, allowing 66 in wins vs. 77.1 in losses.
- FT Made ND is averaging 12.4 makes in wins vs. 8.3 in losses. In fact, in losses, opponents have made more free throws (200) than Notre Dame has even attempted (172).

NOTRE NOTABLES

The Irish currently rank in the top-10 in two statistical categories. Their highest ranking - 1st in turnovers per game, only surrendering 8.7 per game.

They rank 7th in least amount of fouls per game with 13.6. That has been a Coach Brey staple for awhile. In the last 12 years, Notre Dame has only failed to finish among the top 10 in least amount of personal fouls committed just once. They have also led the country in least amount of personal fouls five times.

Next, they rank 23rd in A/TO Ratio - 1.31, 26th in made threes/game - 9.2 and 29th in FT% - .761.

BREY ERA - STILL TOPS IN A/TO RATIO

Since 2000-01 (first year of the Mike Brey era), Notre Dame has led the NCAA in assist/turnover ratio (1.44).

In his now 23 years patrolling the sidelines, Coach Brey's teams have developed certain tenets they can be counted on to display — take care of the ball, defend without fouling, shot making and free throw percentage. Those traits are reflected in Notre Dame's statistical rankings, compared to all NCAA teams and the ACC, since the Brey era began. See the table below.

NCAA Statistical Ranking Since 2000-01	ACC Rank	Statistic	ND Number
1	1	Assist/Turnover Ratio	1.44
1	1	Least Amount Of Fouls Per Game	14.9

3	1	Least Amount Of Turnovers Per Game	10.9
6	2	Assists Per Game	15.7
9	1	Free Throw Percentage	.733
9	2	Assists Per Field Goals Made	.602
10	1	Three Point Field Goals Made Per Game	8.2

IRISH CLIMBING 1.000-POINT SCOREERS LIST

With the additions of Dane Goodwin and Nate Laszewski to Notre Dame's 1,000-point scorers club, the lrish program total bumped to 67. Notre Dame is now in a three-way tie alongside Duke and Villanova for producing the most 1000-point scorers of any program. Louisville sits in second with 69 and UNC the top spot with 79.

Of those 67, 26 of those players having been recruited by Mike Brey and exhausted their eligibility (or turned professional early).

School	All-Time 1,000 Point Scorers
North Carolina	79
Louisville	69
NOTRE DAME	67
Duke	67
Villanova	67
Syracuse	65
Kansas	65
Kentucky	60
Ohio St	60

Leading Scorer - season		
9		
5		
4		
3		
3		
2		
	9 5 4 3 3	

Leading Rebounder

-		
Nate Laszewski	15	
Dane Goodwin	7	
Cormac Ryan	4	
Ven-Allen Lubin	3	
JJ Starling	2	
Marcus Hammond	1	

Leader in Assists

Trey Wertz	12	
Cormac Ryan	8	
Dane Goodwin	7	
Marcus Hammond	5	
JJ Starling	3	
Nate Laszewski	2	

20-Point Scoring Games

Opponents	13	
Notre Dame	14	
Nate Laszewski	6	
JJ Starling	3	
Cormac Ryan	2	
Dane Goodwin	2	
Trey Wertz	1	

30-Point Scoring Games

Opponents	1	
Notre Dame	1	
Nate Laszewski	1	_

Tip-Offs Controlled

Opponents	17	
Notre Dame	8	
Nate Laszewski	8-24	

First Score

Opponents	16	
Notre Dame	9	
Nate Laszewski	4	
JJ Starling	3	
Cormac Ryan	1	
Ven-Allen Lubin	1	

Runs of 10 or Better

Manis of 10 of Dec	C1	
Opponents	8	
Notre Dame	11	

Largest Halftime Lead

22, vs Louisville, 1/28/23

Largest Halftime Deficit

13 at North Carolina, 1/7/23

Largest Lead

30 vs Louisville (17:12 in 2H), 1/28/23

Largest Deficit

24 vs Florida State (11:05 in 1H), 1/17/23

Largest Deficit Overcome to Win

9 vs Radford (10:23 in 2H), 11/10/22

Largest Lead Given Out in Loss

12 vs Wake Forest (12:45 in 1H), 2/4/23 12 at Syracuse (12:54 in 2H), 1/14/23 11 at Florida State (10:41 in 1H), 12/21/22 10 at Boston College (17:53 in 2H), 1/3/23

Most Consecutive Points

17 vs Bowling Green, 11/22/22

Most Consecutive Points (Opponent)

15 vs Boston College, 1/21/23

Double-Figure Points

Player	2022-23	Career	
Nate Laszewski	18	70	
Dane Goodwin	17	90	
JJ Starling	16	16	
Cormac Ryan	16	52	
Trey Wertz	8	54	
Marcus Hammond	7	74	
Ven-Allen Lubin	6	6	

Double-Figure Rebounds

2022-23	Career	
4	15	
2	6	
1	1	
1	6	
	2022-23 4 2 1 1	2022-23 Career 4 15 2 6 1 1 1 6

5-5-5 Games

(aka "Stat Sheet Stuffers")

Player	2022-23	Career
Cormac Ryan	1	1

Double-Doubles

Player	2022-23	Career	
Nate Laszewski	4	13	
Dane Goodwin	2	6	
Ven-Allen Lubin	1	1	
Marcus Hammond	1	5	

Season Point Totals

Date	Opp.	OffT0	Paint	2ndCh	FBreak	Bench
11/10	Radford	6 / 18	32 / 36	5/8	2/2	6/35
11/13	Youngstown St	11 / 16	44 / 48	6 / 11	4/6	9 / 20
11/16	Southern Ind	10 / 14	26 / 30	10 / 12	0/7	7/22
11/18	Lipscomb	13 / 5	22 / 42	6/4	0/0	0 / 19
11/22	Bowling Green	13 / 4	44/34	5/9	11/9	13 / 17
11/25	St Bonaventure	8/8	30 / 18	9/9	0/6	10/8
11/30	Michigan St	10 / 6	26 / 26	0/6	5/4	4/6
12/3	Syracuse	6 / 13	18 / 34	17 / 8	0/4	16 / 7
12/7	Boston	14 / 12	22 / 24	14/6	11/5	11/32
12/11	Marquette	7 / 10	22 / 50	7 / 22	2/2	12 / 7
12/18	Georgia	17 / 17	22 / 40	5 / 11	10 / 14	4 / 27
12/21	Florida St	7/8	34/36	4/8	8/6	11 / 1
12/27	Jacksonville	17 / 5	34 / 20	6/4	7/2	19 / 15
12/30	Miami	7 / 25	30 / 42	10/9	0 / 10	17 / 6
1/3	Boston College	6/4	24 / 38	4/7	5/8	8 / 19
1/7	North Carolina	12 / 13	26 / 36	9 / 12	4/9	12 / 22
1/10	Georgia Tech	18 / 17	28 / 32	6 / 14	4/6	16 / 37
1/14	Syracuse	5/7	20 / 36	8 / 16	5/4	23 / 22
1/17	Florida St	14 / 10	30 / 28	9/4	7/8	20 / 12
1/21	Boston College	12 / 11	16 / 28	7 / 10	5 / 10	7 / 16
1/24	NC State	0 / 18	34 / 40	7 / 10	9 / 18	16 / 15
1/28	Louisville	16 / 4	32 / 30	5/7	10/9	8/23
2/4	Wake Forest	14 / 8	40 / 28	6/3	8/3	10 / 18
2/8	Georgia Tech	9/5	26 / 34	8/6	8/7	2/8
2/11	Virginia Tech	8/7	32 / 42	11 / 8	0/0	12/9

Points Off Turnovers

	Total	Average	
Notre Dame	256	10.2	
Opponents	277	11.1	

Points in the Paint

	Total	Average	
Notre Dame	714	28.6	
Opponents	852	34.1	

Second Chance Points

	Total	Average	
Notre Dame	184	7.4	
Opponents	224	9.0	

Fast Break Points

	Total	Average
Notre Dame	124	5.0
Opponents	159	6.4

Bench Scoring

	•		
	Total	Average	
Notre Dame	273	10.9	
Opponents	427	171	

^{*} Notre Dame is listed first in each column



MIKE BREY

GLENN & STACEY MURHPY HEAD COACH
23RD SEASON AT NOTRE DAME
28TH OVERALL AS HEAD COACH

BREY BIO

"He is so normal, he is abnormal," ESPN analyst Seth Greenberg often says about Glenn and Stacey Murphy Head Men's Basketball Coach Mike Brey. Perennially voted as one of the most likeable and easy-to-work-with coaches in college basketball, Brey's accomplishments — both on and off the court — are anything but normal.

Entering his 23rd year on the Notre Dame sidelines for the 2022-23 season, Brey is the all-time winningest men's basketball coach in school history while becoming the only Irish head coach to reach 400 victories under the Golden Dome.

Brey has accumulated 481 wins at Notre Dame and 580 in his career. His 481 ND victories ranks sixth among NCAA active coaches for wins at current Division I school. Overall, his 580 career wins ranks 17th among active Division I head coaches.

Brey has led the Irish through the program's most sustained period of excellence since his hiring in July 2000. Under his leadership, Notre Dame has competed in the postseason 18 of 21 seasons with 13 NCAA tournament berths, three Sweet 16 trips, two Elite Eight appearances and a 2015 ACC Championship.

The Irish have sustained a lot of success over the last decade. Notre Dame was the only school in the nation to make back-to-back appearances in the NCAA Championship Elite Eight at the end of the 2015 and 2016 seasons, claimed an Atlantic Coast Conference title in 2015 and has made two ACC title game appearances since joining the league at the start of the 2013-14 season.

Brey is coming off a big year in which the 2021-22 squad put Notre Dame back in the spotlight, finishing 2nd in the ACC with a 15-5 mark and earning an at-large bid to the NCAA Tournament. With two victories in the Big Dance, Brey now boasts 15 for his career at Notre Dame, which ties Digger Phelps for the most. Brey also recruited his first one-and-done in Blake Wesley, who was drafted in the first round of the 2022 NBA Draft. The recruiting momentum continued with landing the 15th best class in the country and the program's highest-ranked recruit ever in JJ Starling.

Brey was named head coach at Notre Dame on July 14, 2000. In his first season with the Irish, he led the team to the 2001 BIG EAST West Division championship and quickly established his program as one of the best in the BIG EAST.

Notre Dame finished in the top five of the final BIG EAST conference standings eight times in 13 seasons, advancing to the conference tournament semifinals six times. Brey finished his time in the BIG EAST Conference fourth on the all-time wins list (he is currently tied for fifth).

Notre Dame moved to the Atlantic Coast Conference for the 2013-14 season and after a single season of adjustment, Brey quickly established that the Irish were ready to compete in the best basketball conference in the nation.

The 2014-15 team compiled a program-best 32-6 overall record, eventually advancing to the NCAA Elite Eight. It was on 'Tobacco Road,' however, that the Irish announced their presence to the new league by defeating Miami (FL), Duke and North Carolina in the Greensboro Coliseum to claim the 2015 ACC Championship.

Since that first 2015 ACC crown, Notre Dame appeared in the conference tournament final (2017) and semifinal (2016) to further reinforce its position as a yearly contender.

In 2011, Brey was the recipient of both the Associated Press and the Henry Iba/USBWA National Coach of the Year award after leading the Irish to a 27-7 record, perfect 17-0 record at home and finishing second in the BIG EAST. Brey also was named the BIG EAST Coach of the Year in 2007 and 2008.

Before arriving at Notre Dame, Brey was the head basketball coach at the University of Delaware, where he compiled a 99-52 mark from 1995-2000 and won America East Co-Coach of the Year honors in 1998.

Leading into his time at Delaware, he was an assistant coach at Duke University. During his eight years at Duke, the Blue Devils advanced to the Final Four six times and won back-to-back national championships in 1991 and 1992.



Prior to entering the collegiate ranks, Brey played for and coached with legendary high school coach Morgan Wootten at DeMatha High School. He played two years at DeMatha, helping the Stags to a 55-9 record. After his graduation from George Washington, Brey spent five seasons as an assistant coach at his high school alma mater, helping DeMatha compile a 139-22 record, four league titles and a No. 1 ranking by USA Today in 1984.

Brey serves on the Coaches vs. Cancer National Council and has helped raise over three million dollars for the organization. He also has partnered with the American Heart Association to create the Men of Heart initiative, raising funds and awareness for men's heart health. Brey is on the National Advisory Board of the Positive Coaching Alliance. He has also been inducted into the University of Delaware and the George Washington University Athletics Halls of Fame.

In 2019-20, Brey assumed the presidency of the National Association of Basketball Coaches.

AN ATHLETIC FAMILY

Brey was a standout guard in his collegiate playing days, competing for three seasons at Northwestern Louisiana State (now Northwestern State) from 1977-80. He led the team in assists and steals all three years and still ranks among the top 10 in career assists at Northwestern State. He played his final collegiate season at George Washington in 1980-81 after sitting out the 1979-80 season as a transfer. He averaged 5.0 points and 4.8 rebounds per game for the Colonials, serving as team captain and eventually earning the team's Most Valuable Player Award.

Brey comes from an athletic family of educators. His late father, Paul, was a high school athletics director in Maryland while his mother, the late Betty Mullen, was the women's swimming coach at George Washington.

Betty was perhaps the family's most accomplished athlete, as she attended Purdue University and swam for the AAU team in West Lafayette, Indiana. For a time, she held a world record in the butterfly events and competed for the United States at the 1956 Olympics in Melbourne, Australia. Betty's brother, Jack Mullen, played guard at Duke University and was a member of the school's first ACC championship team in 1950.

Brey's mother passed away on March 21, 2015, hours before Notre Dame defeated Butler 67-64 in overtime of the NCAA Tournament in Pittsburgh. He coached the game that night as a tribute to his mother and the inspiration she provided to him throughout his career, with the Irish team only learning of his mother's passing after the conclusion of the game. Brey's father, Paul, passed away on Dec. 20, 2015.

Brey's younger sister, Brenda, swam competitively at LSU and is a physical education teacher in the Rockville, Maryland, area. His younger brother, Shane, was a high school standout at Walter Johnson High School in Bethesda, Maryland.

Born March 22, 1959, Brey is a 1982 graduate of George Washington with a degree in physical education. He has two children — Kyle and Callie — a granddaughter, Olivia Marie, and two grandsons, Jude and Wes. Kyle was a tight end and fullback for the University of Buffalo from 2006-09, then moved into the coaching ranks as a quality control coach at Kansas, Youngstown State and Ohio State. He is currently the head football coach of the Varsity Team at IMG Academy in Bradenton, Florida.

MIKE BREY, GLENN AND STACEY MURPHY HEAD MEN'S BASKETBALL COACH

22nd Season at ND | George Washington '82 | Career Record: 581-326 | ND Record: 482-274

IN OVERTIME

HONORS AND AWARDS

- 2011 AP, Henry Iba, Basketball Times, CollegeInsider.com National Coach of the Year
- 2007, 2008 & 2011 BIG EAST Coach of the Year
- 2008 Inaugural Skip Prosser Award
- 2006 University of Notre Dame Honorary Monogram
- George Washington and Delaware Athletics Hall of Fame

TEAM ACCOMPLISHMENTS

- 2015 ACC Champions
- 2015 & 2016 NCAA Elite Eight
- 15 NCAA Championship Appearances (13 at Notre Dame)
- 21 Postseason Appearances Notre Dame: 13 NCAA, 5 NIT | Delaware: 2 NCAA, 1 NIT
- 3 Conference Players of the Year

NCAA STATISTICAL SINGLE-SEASON CHAMPION

2008	Assists	18.4
2009	Assist/Turnover	1.75
2009	Fewest Turnovers	9.53
2012	Fewest Personal Fouls	13.82
2017	Free Throw %	80.0
2018	Fewest Personal Fouls	13.06
2019	Fewest Personal Fouls	13.80
2020	Fewest Personal Fouls	12.4
2020	Assist/Turnover	1.68
2020	Fewest Total Fouls	394

IN GAMES DECIDED BY ...

1 point	24-21
2 points	16-24
3 points	28-27
4 points	23-16
5 points	21-18
6 points	22-16
7 points	28-21
8 points	22-16
9 points	18-8
10 points	23-12
11-15 points	83-81
16-20 points	50-24
21-30 points	66-14
31-40 points	42-1
41-50 points	14-1
50+points	1-0
Total	482-274

			Орр	OTs
				4
				1
	W			2
	L			2
	L			2
	L			1
	L			1
				2
	W			1
	L			1
	L			2
				1
				2
2/9/11	W			1
3/11/11	L			1
1/7/12		67		2
2/18/12		74		1
3/8/12	W			1
	L			1
				1
				5
				1
				1
				1
	W			2
	L			1
				1
				2
				1
				1
				1
				1
	L			1
	L			2
				1
				1
				1
				1
				2
1/10/23			72	1
	26-13	.667		
		2/9/02 W 1/25/03 W 2/1/03 W 1/4/06 L 1/24/06 L 2/24/06 L 2/21/06 L 3/20/06 L 1/31/08 W 1/12/09 L 2/17/10 U 3/6/10 W 11/25/10 W 2/9/11 W 3/11/11 L 1/7/12 W 2/18/12 W 3/8/12 W 1/12/13 W 2/9/13 W 2/9/13 W 2/9/13 W 2/9/13 W 2/9/13 W 2/9/13 W 2/11/14 W 2/18/12 W 3/11/14 U 1/7/14 W 1/13/15 W 1/25/15 W 3/21/15 W 3/21/16 W 12/16/17 L 1/16/18 L 1/21/19 W 2/11/20 L 1/8/22 W 2/16/22 W 3/16/22 W	2/9/02 W 116 1/25/03 W 101 2/1/03 W 93 1/4/06 L 97 1/24/06 L 82 2/4/06 L 86 2/21/06 L 74 3/20/06 L 84 1/31/08 W 81 1/12/09 L 73 2/17/10 L 89 3/6/10 W 63 11/25/10 W 89 2/9/11 W 89 3/11/11 L 77 1/7/12 W 67 2/9/11 W 89 3/11/11 L 77 1/7/12 W 67 2/9/13 W 57 11/16/12 L 70 2/9/13 W 79 2/9/13 W 80 2/11/14 W 76 2/11/14 W	2/9/02 W 116 111 1/25/03 W 101 96 2/1/03 W 93 92 1/4/06 L 97 100 1/24/06 L 86 89 2/21/06 L 86 89 2/21/06 L 84 87 1/31/08 W 81 74 1/12/09 L 73 87 2/17/10 L 89 91 3/6/10 W 63 60 3/6/10 W 89 83 2/9/11 W 89 79 3/11/11 L 77 83 1/7/12 W 67 65 2/18/12 W 74 70 3/8/12 W 57 53 11/16/12 L 70 79 2/2/13 W 79 71 2/9/13 W 104 101

MIKE BREY YEAR-BY-YEAR AT NOTRE DAME - QF - Quarterfinals | SF - Semifinals | F - Finalist | C - Champion

Year	Conference	Overall	Home	Away	Neutral	Conference	Ranked Teams	As Ranked Team	Conf. Finish	Conference Tournament	Post Season
2000-01	Big East	20-10	12-4	6-4	2-2	11-5	4-2	16-10	1st - West	0-1 - QF	NCAA: 1-1 - 2nd Round
2001-02	Big East	22-11	9-4	8-4	5-3	10-6	3-6	0-0	2nd - West	1-1 - SF	NCAA: 1-1 - 2nd Round
2002-03	Big East	24-10	14-2	4-5	6-3	10-6	5-6	16-9	t-3rd - West	0-1 - QF	NCAA: 2-1 - Sweet 16
2003-04	Big East	19-13	11-7	6-5	2-1	9-7	2-7	2-2	7th	1-1 - QF	NIT: 2-1 - QF
2004-05	Big East	17-12	13-5	4-6	0-1	9-7	2-5	3-1	6th	0-1	NIT: 0-1
2005-06	Big East	16-14	12-5	4-7	0-2	6-10	1-7	0-0	t-11th	0-1	NIT: 1-1 - 2nd Round
2006-07	Big East	24-8	18-0	3-5	3-3	11-5	3-2	15-7	4th	1-1 - SF	NCAA: 0-1
2007-08	Big East	25-8	17-0	5-4	3-4	14-4	2-6	10-4	t-2nd	0-1 - QF	NCAA: 1-1 - 2nd Round
2008-09	Big East	21-15	15-3	3-8	3-4	8-10	3-9	12-8	t-9th	1-1 - QF	NIT: 3-1 - SF
2009-10	Big East	23-12	17-3	3-6	3-3	10-8	4-4	2-1	t-7th	2-1 - SF	NCAA: 0-1
2010-11	Big East	27-7	17-0	5-4	5-3	14-4	8-3	19-6	2nd	1-1 - SF	NCAA: 1-1 - 2nd Round
2011-12	Big East	22-12	16-1	5-5	1-6	13-5	5-5	5-3	3rd	1-1 - SF	NCAA: 0-1
2012-13	Big East	25-10	17-2	4-5	4-3	11-7	5-4	19-10	t-5th	2-1 - SF	NCAA: 0-1
2013-14	ACC	15-17	13-6	1-9	1-2	6-12	1-5	2-1	t-11th	0-1	_
2014-15	ACC	32-6	17-2	7-2	8-2	14-4	8-3	24-5	3rd	3-0 - C	NCAA: 3-1 - Elite Eight
2015-16	ACC	24-12	14-2	5-5	5-5	11-7	4-6	6-5	4th	1-1 - SF	NCAA: 3-1 - Elite Eight
2016-17	ACC	26-10	16-2	5-4	5-4	12-6	4-11	18-10	t-2nd	2-1 - F	NCAA: 1-1 - 2nd Round
2017-18	ACC	21-15	11-6	5-7	5-2	8-10	1-6	8-5	10th	2-1 - QF	NIT: 1-1 - 2nd Round
2018-19	ACC	14-19	11-8	1-9	2-2	3-15	0-9	0-0	15th	1-1 - 2nd Round	-
2019-20	ACC	20-12	15-4	4-7	1-1	10-10	0-2	0-0	7th	1-0	N/A
2020-21	ACC	11-15	6-5	4-8	1-2	7-11	1-7	0-0	11th	1-1	-
2021-22	ACC	24-11	14-1	7-5	3-5	15-5	1-2	0-0	2nd	0-1 - QF	NCAA: 2-1 - Second Round
2022-23	ACC	10-14	10-7	0-6	0-2	2-12	1-1				
Totals		482-274 (.637)	315-78 (.796)	99-128 (.436)	68-66 (.508)	ACC: 88-92 (.490)	70-113 (.383)	177-87 (.661)		ACC: 11-7 (.611)	NCAA: 15-13 (.536)

NOTRE DAME MEN'S BASKETBALL COACHING HISTORY

Coach	Wins	Losses	Ties	%	Games	NCAA App	NCAA Ws	Seasons	Seasons Coached
MIKE BREY	482	274	0	.637	756	13	15	23	2000-01 — current
Digger Phelps	393	197	0	.666	590	14	15	20	1971-72 — 1990-91
George E. Keogan	332	100	1	.767	433	0	0	20	1923-24 — 1942-43
John Jordan	199	131	0	.603	330	6	8	13	1951-52 — 1963-64
John Dee	116	80	0	.592	196	4	2	7	1964-65 — 1970-71
John MacLeod	106	124	0	.461	230	0	0	8	1991-92 —1998-99
Moose Krause	87	48	0	.644	135	0	0	6	1943-44, 1946-47 — 1950-51
Bertram Maris	78	20	0	.780	98	0	0	5	1907-08 1911-12
Jesse Harper	46	30	0	.605	76	0	0	6	1913-14 — 1918-19

NCAA ACTIVE COACHING WINS AT CURRENT DIVISION I SCHOOL

as of Oct. 31, 2022

	Wins	Coach	School
1.	997	Jim Boeheim	Syracuse
2.	662	Greg Kampe	Oakland
3.	662	Tom Izzo	Michigan State
4.	654	Mark Few	Gonzaga
5.	545	Bill Self	Kansas
6.	472	MIKE BREY	Notre Dame

NCAA DIVISION I ACTIVE COACHING WINS

as of Oct. 31, 2022

	Wins	Coach	School
1.	997	Jim Boeheim	Syracuse
2.	914	Bob Huggins	Akron, Cincinnati, Kansas State, West Virginia
3.	814	Cliff Ellis	Coastal Carolina, Clemson, Auburn, South Alabama
4.	766	John Calipari	Kentucky, Massachusetts, Memphis
5.	752	Bill Self	Illinois (78), Kansas, Oral Roberts (55), Tulsa (74)
6.	749	Rick Barnes	Clemson, George Mason, Providence, Tennessee , Texas
7.	708	Dana Altman	Creighton, Kansas State, Marshall, Oregon
8.	693	Kelvin Sampson	Houston, Indiana, Oklahoma, Washington State, Montana Tech
9.	691	Jim Larranaga	American International, Bowling Green, George Mason, Miami (FL)
10.	683	Rick Pitino	Hawaii (2), Boston U (91), Providence (42), Kentucky (209), Louisville (293), Iona
11.	662	Tom Izzo	Michigan State
	662	Greg Kampe	Oakland
13.	654	Mark Few	Gonzaga
14.	634	Steve Alford	Manchester, Iowa, Missouri State, New Mexico, UCLA, Nevada
15.	626	Bruce Pearl	Southern Indiana, Milwaukee, Tennessee, Auburn
16.	595	Leonard Hamilton	Florida State, Miami (FL), Oklahoma State
17.	571	MIKE BREY	Delaware, Notre Dame

NCAA DIVISION I ACTIVE GAMES COACHED

as of Jan. 8, 2023

	Games	Coach	School
1.	1440	Jim Boeheim	Syracuse
2.	1372	Cliff Ellis	Coastal Carolina
3.	1330	Bob Huggins	West Virginia
4.	1186	Jim Larranaga	Miami (FL)
5.	1185	Greg Kampe	Oakland
6.	1164	Rick Barnes	Tennessee
7.	1094	Dana Altman	Oregon
8.	1063	Leonard Hamilton	Florida State
9.	1056	Kelvin Sampson	Houston
10.	1022	John Calipari	Kentucky
11.	1007	Bill Self	Kansas
12.	990	Steve Alford	Nevada
13.	982	Rick Pitino	lona
14.	993	Ron Cottrell	Houston Baptist
15.	954	Jeff Jones	Old Dominion
16.	948	Tom Izzo	Michigan State
17.	921	Bill Herrion	New Hampshire
18.	908	Herb Sendek	Santa Clara
19.	904	Greg McDermott	Creighton
20.	898	MIKE BREY	Notre Dame



JJ STARLING

6-4 // FRESHMAN // GUARD

BALDWINSVILLE, NY

LA LUMIERE

2022-23 UPDATE

- Played in all 25 games, with 22 starts, averaging 30.6 minutes for the Irish.
- He's the first McDonald's All-American at Notre Dame since Demetrius Jackson arrived in 2013. In addition, he was the first McDonald's All-American to start right away for Notre Dame since Torin Francis in 2002.
- Ranked 18th by ESPN and was the highest ranked ND recruit since at least 2007 (when ESPN recruiting database began). That spot wwas previously held by Demetrius Jackson, who was ranked No. 24 in 2013.
- •T-2nd on the team in scoring with his 11.8 ppg. That number ranks 3rd amongst ACC freshmen, with the top two spots belonging to Duke's Kyle Filipowski and Syracuse's Judah Mintz. They are the only 3 ACC freshmen in double figures.
- If season ended today, JJ's 11.8 ppg would rank 10th all-time at ND for a freshmen.
- Scored 9 of the team's final 12 points of the first half vs Louisville (Jan. 28), finishing with 16 in the first. JJ totaled 22 points in the game his 3rd 20-point effort on the year.
- Another stong 2nd half outing, this time at NC State on Jan. 24 Scored 12 of his 18 points in the 2nd. Rounded out the stat sheet with 7 boards and 3 assists. Had the best plus/minus at +7.
- With 5 minutes left vs Georgia Tech on Jan. 10, Starling scored 6 of the team's final 11 points to help force overtime and the eventual win. Starling finished with 16 points.
- Scored all 11 of his points in the 2nd half vs. Jacksonville on Jan. 27. Also grabbed a season high 8 rebounds.
- "JJ is getting better," Brey said. "And more comfortable, in a good rhythm. He's improved defensively. He's moving the ball and playing. I'm excited about where he's at. He has just been really good. When he can square his shoulders and we get some cutters and we move and he can turn a corner, we don't have anybody like that. He's the guy."
- Did what he could in Florida State matchup on Dec. 21 recording his 2nd 20-point performance of the season. Starling went on a 6-0 run to end the game to pull the Irish within one and give them an opportunity to win the game with 6 seconds left.
- Brought home the Michigan State win on Nov. 30, scoring 9 of his 14 points in the 2nd half.
- Took over the Bowling Green game on Nov. 22 pouring in 23 points on a near-perfect 10-for-11 shooting night. He joins Torin Francis (10-11 vs Arizona on 3/27/2003) as the only other freshman in ND history to make at least 10 field goals while only missing one from the floor.
- 17-point breakout performance vs Youngstown State on Nov. 13. Starling went clutch mode, making back-to-back treys under the two-minute mark to help clinch the win.

SEASON BESTS

23 (vs Bowling Green, 11/22/22) Rehs: 8 (vs Jacksonville, 12/27/22) 10 (vs Bowling Green, 11/22/22) FGM: 16 (vs Louisville, 1/28/23) FGA: 3, 2x (last at BC, 1/3/23) 3FGM: 3FGA: 7 (vs Michigan St, 11/30/22) FTM: 6 (vs Boston, 12/7/22) FTA: 6 (vs Boston, 12/7/22) Ast: 3, 5x (last at NC State, 1/24/23) Blk: 2, 2x (last vs Marquette, 12/11/22) Stl: 3 (vs Bowling Green, 11/22/22)

38 (vs Georgia Tech, 1/10/23)

CAREER BESTS

23 (vs Bowling Green, 11/22/22) Pts: Rehs: 8 (vs Jacksonville, 12/27/22) 10 (vs Bowling Green, 11/22/22) FGM: 16 (vs Louisville, 1/28/23) 3, 2x (last at BC, 1/3/23) FGA. 3FGM: 3FGA: 7 (vs Michigan St, 11/30/22) 2, 4x (last vs Michigan St, 11/30/22) FTM: FTA: 4 (vs Bowling Green, 11/22/22) Ast: 3, 5x (last at NC State, 1/24/23) Blk: 2, 2x (last vs Marquette, 12/11/22) Stl: 3 (vs Bowling Green, 11/22/22) 38 (vs Georgia Tech, 1/10/23)

SEASON		CAREER
16	Double-Figure Scoring	16
3	20+ Points	3
3	20+ Points	3

Date	Opponent	GS	MIN	FG-A	3P-A	FT-A	RB	PF	Α	TO	ST	BL	PT
11/10	Radford	*	32	3-7	2-4	1-2	1-2-3	2	0	3	0	0	9
11/13	Youngstown St	*	37	6-13	3-4	2-3	1-3-4	2	1	2	0	0	17
11/16	Southern Indiana	*	34	4-12	0-4	2-2	0-5-5	2	1	1	1	0	10
11/18	Lipscomb	*	30	5-11	1-3	0-0	0-1-1	2	0	1	1	0	11
11/22	Bowling Green	*	33	10-11	1-1	2-4	0-6-6	2	3	2	3	1	23
11/25	vs St Bonaventure	*	33	3-13	0-3	1-3	0-1-1	2	0	1	1	1	7
11/30	Michigan St	*	32	6-14	0-7	2-3	1-3-4	1	2	0	1	2	14
12/3	Syracuse	*	28	3-9	1-6	0-0	0-1-1	1	1	0	1	0	7
12/7	Boston	*	35	4-11	1-3	6-6	0-0-0	2	2	0	0	0	15
12/11	Marquette	*	33	4-12	2-3	2-4	2-2-4	1	1	2	0	2	12
12/18	vs Georgia	*	36	6-14	2-5	0-0	0-3-3	2	1	4	2	0	14
12/21	@ Florida St	*	32	7-11	2-3	4-4	0-3-3	0	0	2	2	0	20
12/27	Jacksonville	*	30	5-12	1-3	0-1	3-5-8	2	3	3	0	0	11
12/30	Miami	*	20	1-6	0-0	0-0	0-0-0	2	1	1	0	1	2
1/3	@ BC	*	29	6-14	3-6	1-4	0-3-3	2	2	0	1	0	16
1/7	@ UNC	*	30	4-10	1-4	1-3	1-2-3	1	3	2	2	0	10
1/10	Georgia Tech		38	6-12	2-4	2-3	1-2-3	4	3	4	1	0	16
1/14	@ Syracuse	*	27	3-10	0-3	0-0	0-0-0	4	2	0	0	0	6
1/17	Florida St	*	30	5-12	1-3	1-2	0-1-1	2	0	2	0	0	12
1/21	BC	*	26	1-5	0-3	1-2	0-1-1	3	0	0	2	0	3
1/24	@ NC St	*	37	7-14	0-2	4-4	0-7-7	1	3	3	0	0	18
1/28	Louisville	*	35	9-16	2-4	2-2	3-3-6	2	0	1	1	0	2
2/4	Wake Forest	*	31	4-9	0-1	0-1	0-3-3	3	0	0	0	0	8
2/8	@ GT		12	1-5	0-1	0-0	0-1-1	0	0	1	0	0	2
2/11	VT		23	4-10	0-3	1-1	1-3-4	2	2	0	0	0	9
2/14	@ Duke												
2/18	@ Virginia												
2/22	UNC												
2/25	@ Wake Forest												
3/1	Pitt												
3/4	@ Clemson												

STARLING'S OVERALL CAREER STATISTICS

										10110										_
SEASON	TEAM	GP-GS	MIN/AVG	FG-FGA	FG%	3FG-3FGA	3FG%	FT-FTA	FT%	OFF	DEF	тот	AVG	PF-FO	Α	то	BLK	STL	PTS	AVG
2022-23	ND	25-22	764/30.6	117-273	.429	25-83	.301	35-54	.648	14	61	75	3.0	47-0	31	35	7	19	294	11.8
TOTA	4L	25-22	764/30.6	117-273	.429	25-83	.301	35-54	.648	14	61	75	3.0	47-0	31	35	7	19	294	11.8

24, 2x (last vs St Bonaventure, 11/25/22)



VEN-ALLEN LUBIN

6-8 // FRESHMAN // FORWARD

ORLANDO, FL

ORLANDO CHRISTIAN PREP

SEASON BESTS

Pts: 13 (at Georgia Tech, 2/8/23) Pts: 13 (at Georgia Tech, 2/8/23) 13 (vs St Bonaventure, 11/25/22) 13 (vs St Bonaventure, 11/25/22) FGM: 6, 2x (last at Georgia Tech, 2/8/23) FGM: 6, 2x (last at Georgia Tech, 2/8/23) 9 (vs Bowling Green, 11/22/22) 9 (vs Bowling Green, 11/22/22) 3FGM: 1 (vs Youngstown St, 11/13/22) 3FGM: 1 (vs Youngstown St, 11/13/22) 3FGA: 2, 2x (last vs Lipscomb, 11/18/22) 3FGA: 2, 2x (last vs Lipscomb, 11/18/22) FTM: 3 (vs Boston, 12/7/22) FTM: 3 (vs Boston, 12/7/22) FTA: 4 (vs Boston, 12/7/22) 4 (vs Boston, 12/7/22) 2 (vs Bowling Green, 11/22/22) 2 (vs Bowling Green, 11/22/22) 3 (vs Boston, 12/7/22) 3 (vs Boston, 12/7/22) 2 (vs St Bonaventure, 11/25/22) Stl: 2 (vs St Bonaventure, 11/25/22) Stl:

24, 2x (last vs St Bonaventure, 11/25/22)

CAREER BESTS

SEASON		CAREER
6	Double-Figure Scoring	6
1	Double-Double	1

Date	Opponent	GS	MIN	FG-A	3P-A	FT-A	RB	PF	Α	TO	ST	BL	РТ
11/10	Radford		16	3-4	0-1	0-0	1-1-2	2	1	1	0	1	6
11/13	Youngstown St		24	4-4	1-1	0-0	2-2-4	1	1	3	0	2	9
11/16	Southern Indiana		23	2-4	0-2	2-2	1-3-4	2	1	3	0	1	6
11/18	Lipscomb		13	0-3	0-2	0-0	0-3-3	0	0	1	0	0	0
11/22	Bowling Green		16	6-9	0-1	0-0	1-3-4	0	2	0	0	0	1.
11/25	vs St Bonaventure		24	5-6	0-0	0-0	3-10-13	2	0	1	2	1	1
11/30	Michigan St		15	2-5	0-0	0-1	1-3-4	2	1	1	0	0	4
12/3	Syracuse		18	4-6	0-0	2-3	4-4-8	0	1	0	0	0	1
12/7	Boston		18	3-4	0-0	3-4	1-4-5	3	0	0	1	3	9
12/11	Marquette		16	2-3	0-0	0-0	2-2-4	4	0	0	1	1	4
12/18	vs Georgia		18	1-5	0-1	0-0	2-2-4	2	0	0	0	2	2
12/21	@ Florida St		17	3-6	0-0	0-0	4-2-6	0	1	1	0	0	6
12/27	Jacksonville		16	1-4	0-0	0-0	0-3-3	1	1	0	1	1	2
12/30	Miami		19	2-4	0-0	1-2	2-0-2	2	0	2	1	2	5
1/3	@ BC		1	0-0	0-0	1-2	1-0-1	1	0	0	0	0	1
1/7	@ UNC		DNP										
1/10	Georgia Tech		DNP										
1/14	@ Syracuse		12	2-3	0-0	1-2	1-2-3	2	0	1	0	0	5
1/17	Florida St		13	0-1	0-0	1-2	1-2-3	0	0	1	0	0	1
1/21	BC		15	3-5	0-0	1-2	4-0-4	0	0	1	0	0	7
1/24	@ NC St		22	4-8	0-0	2-2	1-4-5	2	0	1	0	2	1
1/28	Louisville		DNP										
2/4	Wake Forest		DNP										
2/8	@ GT	*	22	6-7	0-0	1-2	1-6-7	4	0	1	0	1	1.
2/11	VT	*	23	5-8	0-1	1-1	3-2-5	2	1	0	0	0	1
2/14	@ Duke												
2/18	@ Virginia												
2/22	UNC												
2/25	@ Wake Forest												
3/1	Pitt												
3/4	@ Clemson												

2022-23 UPDATE

- Played in 21 games, with 2 starts, averaging 17.2 minutes.
- Suffered a left ankle sprain at Boston College on Jan. 3 and missed the next 2 games. Returned at Syracuse on Jan. 14. Reinjured the same ankle at a practice and missed 2 more games because of it.
- With that said, after returning from injury at Georgia Tech on Feb. 8, Lubin started his first collegiate game and had one his best games to date, scoring a career high 13 points. He was nearly perfect from the field at 6-for-7. Also grabbed 7 rebounds. Could have had bigger numbers but was limited to just 10 min per half due to foul trouble.
- 2nd straight set vs Virginia Tech on Feb. 11. Reached double figures again with 11 points, plus 5 boards. Now in 2 starts, he's amassed 24 points on a combined 11-for-15 shooting, plus 12 rebounds.
- Filled in admirably at NC State (Jan. 26) for a foul-riddled Laszewski, posting 10 points, 5 boards, 2 blocks.
 Thus, he's posted a career best three straight games in double figures.
- Averaging 6.3 points and 4.5 rebounds.
- ND's best offensive rebound option team best 1.7 per game.
- Knocking down 58.6 percent from the floor overall, which leads the team. That would rank in top-10 all-time for a ND freshman if the season ended today. Top spot is Harold Swanagan's .645 in 98-99.
- If you look at the stat Points+Rebounds+Assists per 40 minutes Lubin's numbers would be comparable to Laszewski's and rank 2nd on team -- 26.3 to Nate's 27.1.
- In 15 minutes of action vs BC on Jan. 21, Lubin grabbed 4 of the team's 7 offensive boards. Also supplied 7 points.
- Was subbed in for his defense with under a minute left in the Boston U game and it paid off, earning a pivotal block and rebound, then converting a free throw on the other end. He finished with nine points, 5 rebounds and a career best 3 blocks.
- $\bullet \ First \ career \ double-double \ on \ Nov. \ 25 \ vs \ St. \ Bonaventure, posting \ 10 \ points \ and \ 13 \ rebounds.$
- First double-digit performance against Bowling Green on Nov. 22. Lubin had 10 points at the half and finished with a career high of 12 on 6-of-9 shooting. Also dished out a career high 2 assists.
- Flashed his athletic prowess in game two vs Youngstown St on Nov. 13. Whether it was running down a Penguin player to record a big block, draining his first career three, or simply going 4-for-4 from the field

Prep

Rivals 4 Star - 63rd overall, 8th power forward // 24/7 4 Star - 114th overall, 22nd power forward, 18th state // ESPN 4 star - 75th overall, 12th power forward, 14th state

Helped lead Orlando Christian Prep to the 2020 Class 2A State Championship and was a first-team all-state selection by SourceHoops.com/Florida Association of Basketball Coaches

Ranked by Florida Hoops Report as the 10th-rated prospect in the state

The Rise League Most Valuable Player as a member of the Southeast Elite Grassroots Academy AAU team.

Father, Lubenique and Mother, Carmee Francois, emigrated from Haiti to the United States when they were 17 years old

LUBIN'S OVERALL CAREER STATISTICS

I																					9
	SEASON	TEAM	GP-GS	MIN/AVG	FG-FGA	FG%	3FG-3FGA	3FG%	FT-FTA	FT%	OFF	DEF	TOT	AVG	PF-FO	Α	TO	BLK	STL	PTS	AVG
	2022-23	ND	21-2	362/17.2	58-99	.586	1-9	.111	16-25	.640	36	58	94	4.5	32-0	10	18	17	6	133	6.3
	TOT	AL	21-2	362/17.2	58-99	.586	1-9	.111	16-25	.640	36	58	94	4.5	32-0	10	18	17	6	133	6.3



TREY WERTZ

3

6-5 // GRADUATE // GUARD

CHARLOTTE, NC

PROVIDENCE DAY / SANTA CLARA

2022-23 UPDATE

- Played all 25 games, with 18 starts, averaging 30.5. minutes.
- Averaging 8.5 ppg and a team best 3.1 apg.
- His 1.93 assist-to-turnover ratio ranks 10th in the ACC.

Milestone Watcher: 15 threes away from 200 in his career // 37 assists away from 500

- Tied his season high in made threes with four and grabbed a season best 7 rebounds at Syracuse on Jan. 14, totaling 12 points.
- Only made 2 buckets against Georgia Tech on Jan. 10 but they were the 2 most clutch of the game. Wertz hit a three in the corner which tied the game at 65-all with 53 seconds left and sent the game to overtime. Then in OT, he hit a go-ahead three with 55 seconds left.
- 12 of Trey's last 22 made buckets have been threes.
- Led the team in scoring vs Miami on Dec. 30 with 15 points went 3-of-5 from three.
- Tied his career high of 3 steals vs Georgia on Dec. 18.
- Got back in double figures against Boston U on Dec. 7. In fact, he recorded a stretch in the 2nd half in which he made 12 of the team's next 16 points, recording three three-pointers in that stretch.
- \bullet Season high 7 assists, plus 8 points, in Michigan St win on Nov. 30.
- Recorded 3 straight games in double figures for the first time of his Irish career (first 3 games of the season). It marked the 5th time over his collegiate career.
- Season high 20 points against Southern Indiana (11/16), including 12 in the 2nd half. It marked his 2nd highest scoring output in an Irish uniform, second to his 27 vs Purdeu back on Dec. 19, 2020.
- Wertz helped power the offense in the season-opening win over Radford. He had 10 points at the half and finished with 18. In fact, Wertz connected on three treys in a row from 8:22-6:51 in the second half.

SEASON BESTS

Pts: 20 (vs Southern Indiana, 11/16/22)
Rebs: 7 (at Syracuse, 1/14/23)
FGM: 7 (vs Radford, 11/10/22)
FGA: 14 (vs FSII. 1/17/23)

FGA: 14 (vs FSU, 1/17/23)
3FGM: 4, 2x (last at Syracuse, 1/14/23)
3FGA: 9, 2x (last vs Syracuse, 12/3/22)
FTM: 5 (vs Southern Indiana, 11/16/22)

FTA: 6 (vs Southern Indiana, 11/16/22)
Ast: 7 (vs Michigan St, 11/30/22)
Blk: 1, 3x (last vs Georgia Tech, 1/10/23)

Stl: 3 (vs Georgia, 12/18/22) Min: 39 (vs Lipscomb, 11/18/22)

CAREER BESTS

Pts: 33 (vs Jackson State, 11/29/18) Rebs: 9, 2x

FGM: 11 (vs Miss. Valley, 12/20/19) FGA:

3FGM: 6 (vs Miss. Valley, 12/20/19) 3FGA: FTM: 11 (vs Jackson St, 11/29/18)

FTA: Ast: 10, 2x

Blk: 1, 12x (last vs Georgia Tech, 1/10/23)
Stl: 3, 6x (last vs Georgia, 12/18/22)
Min: 39 (vs Lipscomb, 11/18/22)

<u>SEASON</u>		CAREER
8	Double-Figure Scoring	54
1	20+ Point Games	8
0	30+ Point Games	1

Date	Opponent	GS	MIN	FG-A	3P-A	FT-A	RB	PF	Α	TO	ST	BL	PTS
1/10	Radford	*	36	7-9	4-5	0-0	0-3-3	2	4	2	2	0	18
1/13	Youngstown St	*	31	6-9	1-4	2-2	0-3-3	2	3	2	2	0	15
1/16	Southern Indiana	*	36	6-12	3-9	5-6	0-2-2	2	3	0	1	0	20
1/18	Lipscomb	*	39	3-9	2-7	0-1	1-1-2	2	4	2	1	0	8
1/22	Bowling Green	*	36	2-8	1-5	0-0	0-3-3	2	6	1	2	0	5
1/25	vs St Bonaventure	*	36	1-9	0-4	3-4	0-2-2	2	6	1	1	0	5
1/30	Michigan St	*	38	2-6	2-4	2-2	0-4-4	2	7	3	0	0	8
2/3	Syracuse	*	30	2-9	2-9	0-0	1-2-3	2	1	4	1	0	6
2/7	Boston	*	36	6-12	3-6	1-1	0-2-2	2	4	0	1	0	16
2/11	Marquette	*	30	2-6	2-5	1-2	0-3-3	2	3	2	0	0	7
2/18	vs Georgia	*	28	2-5	1-3	1-1	0-2-2	2	1	3	3	0	6
2/21	@ Florida St	*	30	4-9	1-2	1-2	0-2-2	2	4	2	0	0	10
2/27	Jacksonville	*	28	3-7	0-3	0-0	0-3-3	0	2	0	2	1	6
2/30	Miami	*	32	6-9	3-5	0-0	0-3-3	4	2	5	0	0	15
/3	@ BC	*	35	2-9	2-5	0-0	0-1-1	3	2	0	0	1	6
/7	@ UNC		29	2-6	1-3	2-2	1-2-3	1	2	1	0	0	7
/10	Georgia Tech	*	37	2-7	2-4	0-2	0-4-4	3	3	0	1	1	6
/14	@ Syracuse	*	38	4-9	4-8	0-0	1-6-7	1	4	1	0	0	12
/17	Florida St	*	29	5-14	1-7	4-4	1-2-3	3	5	0	2	0	15
/21	BC		21	0-3	0-2	0-0	0-1-1	2	3	3	0	0	0
/24	@ NC St		18	1-2	0-1	4-4	0-3-3	0	1	5	1	0	6
/28	Louisville		20	2-7	1-5	1-2	0-0-0	3	1	1	0	0	6
2/4	Wake Forest		30	3-6	0-1	0-0	0-2-2	0	4	1	1	0	6
2/8	@ GT		21	0-2	0-2	0-0	0-5-5	1	1	0	0	0	0
/11	VT		18	1-2	1-2	0-0	0-1-1	1	1	1	0	0	3
/14	@ Duke												
/18	@ Virginia												
/22	UNC												
2/25	@ Wake Forest												
3/1	Pitt												
3/4	@ Clemson												

WERTZ'S OVERALL CAREER STATISTICS

SEASON	TEAM	GP-GS	MIN/AVG	FG-FGA	FG%	3FG-3FGA	3FG%	FT-FTA	FT%	OFF	DEF	тот	AVG	PF-FO	Α	то	BLK	STL	PTS	AVG
2018-19	SCU	31-29	1012/32.7	134-301	.445	39-123	.317	72-95	.758	12	79	91	2.9	93-6	146	118	3	28	379	12.2
2019-20	SCU	31-29	883/28.5	131-268	.489	50-125	.400	56-74	.757	12	95	107	3.5	85-0	122	78	4	28	368	11.9
2020-21	ND	21-14	553/26.3	59-146	.404	33-77	.429	23-28	.821	4	52	56	2.7	37-0	49	36	2	8	174	8.3
2021-22	ND	34-0	641/18.8	47-122	.385	26-66	.394	17-21	.810	2	58	60	1.8	47-1	69	33	0	13	137	4.0
2022-23	ND	25-18	762/30.5	74-186	.398	37-111	.333	27-35	.771	5	62	67	2.7	46-0	77	40	3	21	212	8.5
TOTAL F	OR ND	80-32	1956/24.4	180-454	.396	96-254	.378	67-84	.798	11	172	183	2.3	130-1	195	109	5	42	523	6.5
TOT	AL	142-90	3851/27.1	445-1023	.435	185-502	.369	195-253	.771	35	346	381	2.7	308-7	463	305	12	98	1270	8.9



ALEX WADE

6-0 // SOPHOMORE // GUARD

SAN DIEGO, CA

CATHEDRAL CATHOLIC

SEASO	N BESTS	CAREE	R BESTS
Pts: Rebs: FGM: FGA: 3FGM: 3FGA:	1 (vs Southern Indiana, 11/16/22)	Pts: Rebs: FGM: FGA: 3FGM: 3FGA:	1 (vs Southern Indiana, 11/16/22)
FTM: FTA: Ast: Blk: Stl: Min:	1 (vs Southern Indiana, 11/16/22) 3 (vs Southern Indiana, 11/16/22)	FTM: FTA: Ast: Blk: Stl: Min:	1 (vs Southern Indiana, 11/16/22) 3 (vs Southern Indiana, 11/16/22)

<u>SEASON</u>		<u>CAREER</u>
0	Double-Figure Scoring	0

nt GS MIN DNP 1 St DNP diana 1 DNP een DNP Enture DNP	0-0	0-0	1-3	0-0-0	0	0	0	0	0	1
diana 1 DNP een DNP enture DNP										
pen DNP penture DNP										
een DNP enture DNP	0-1	0-0	0-0	0-0-0	0	0	0	0	0	0
enture DNP	0-1	0-0	0-0	0-0-0	0	0	0	0	0	0
DNP DNP DNP DNP DNP DNP 2 DNP	0-1	0-0	0-0	0-0-0	0	0	0	0	0	0
DNP DNP DNP DNP DNP 2 DNP	0-1	0-0	0-0	0-0-0	0	0	0	0	0	0
DNP DNP DNP DNP 2 DNP	0-1	0-0	0-0	0-0-0	0	0	0	0	0	0
DNP DNP DNP 2 DNP	0-1	0-0	0-0	0-0-0	0	0	0	0	0	0
DNP DNP 2 DNP	0-1	0-0	0-0	0-0-0	0	0	0	0	0	0
DNP 2	0-1	0-0	0-0	0-0-0	0	0	0	0	0	0
2 DNP	0-1	0-0	0-0	0-0-0	0	0	0	0	0	0
DNP	0-1	0-0	0-0	0-0-0	0	0	0	0	0	0
DND										
DNP										
h DNP										
DNP										
DNP										
DNP										
DNP										
DNP										
t 1	0-0	0-0	0-0	0-0-0	0	0	0	0	0	0
DNP										
DNP										
est										
•	est	est	est	est	est	est	est	est	est	est

2022-23 UPDATE

- Seen action in 3 games this season.
- Played in the final minute of the Southern Indiana win (11/16). Registered his first collegiate point via the free-throw line.

HIGH SCHOOL:

- The 2021 Western League Player of the Year, competing in a truncated senior season due to the COVID-19 pandemic. Previous winners of the award include Norman Powell, Bookie Ellis and Chibuzo Agbo.
- Finished his career as the all-time leader in assists in Cathedral Catholic history and top-five all-time in San Diego County, eventually scoring over 1,000 points in his career.
- Helped lead Central Catholic to a 68-59 victory over St. Augustine to claim the team's third consecutive Western League Championship (2019, 2020, 2021).
- Scored 12 points with 15 assists in his final game for Cathedral Catholic.
- Also hit a game-winning free-throw line jumper to defeat Mission Hills 56-54 on April 20, 2021.
- Served as a four-year varsity captain and started all four seasons at Cathedral Catholic.
- Played for Dream Vision on the AAU circuit, helping the team claim an AAU Division 1 National Championship.
- · Also helped Dream Vision finish in the top gold division at the 17-under Adidas Gauntlet.
- A member of the San Diego Select, which captured the 2016 AAU Division I National Championship.

WADE'S OVERALL CAREER STATISTICS

				Field G	ioals	3-Poir	nt	F-Thr	ows	Re	ebou	unds							Sco	ring
SEASON	TEAM	GP-GS	MIN/AVG	FG-FGA	FG%	3FG-3FGA	3FG%	FT-FTA	FT%	OFF D	EF 1	TOT A	١VG	PF-FO	Α	то	BLK	STL	PTS	AVG
2022-23	ND	4-0	4/1.1	0-1	.000	0-0	.000	1-3	.333	0	0	0	0.0	0-0	0	1	0	0	1	0.3
TOTA	AL .	4-0	4/1.1	0-1	.000	0-0	.000	1-3	.333	0	0	0 (0.0	0-0	0	1	0	0	1	0.3



CORMAC RYAN

5

6-5 // GRADUATE // GUARD

NEW YORK, NY

MILTON ACADEMY / STANFORD

SEASON BESTS

Pts: 23 (vs Michigan St, 11/30/22) Rebs: 9 (vs Miami, 12/30/22) FGM: 8 (vs Michigan St, 11/30/22)

FGA: 13, 3x (last at Georgia Tech, 2/8/23)
3FGM: 6 (vs Michigan St, 11/30/22)
3FGA: 9 (vs Virginia Tech, 2/11/23)

FTM: 7 (vs Southern Indiana, 11/16/22)
FTA: 8 (vs Southern Indiana, 11/16/22)
Ast: 8 (vs Louisville, 1/28/23)
Blk: 2, 2x (last at Syracuse, 1/14/23)

4 (vs Boston, 12/7/22) n: 40, 2x (last vs Georgia Tech, 1/10/23)

CAREER BESTS

ts: 29 (vs Alabama, 3/18/22) lebs: 10 (vs Georgia Tech, 2/26/22)

FGM: 10, 2x

3FGM: 7 (vs Alabama, 3/18/22) 3FGA:

FTM: 8 (vs Virginia Tech, 3/10/22)

8 (vs Louisville, 1/28/23) 3 (vs Western Michigan, 12/20/21)

: 4 (vs Boston, 12/7/22)

<u>SEASON</u>		CAREER
16	Double-Figure Scoring	52
2	20+ Point Games	5

Ast:

Date	Opponent	GS	MIN	FG-A	3P-A	FT-A	RB	PF	Α	то	ST	BL	PTS
1/10	Radford	*	38	4-9	0-5	2-2	3-3-6	3	2	3	1	0	10
1/13	Youngstown St	*	30	3-7	1-3	6-6	1-2-3	3	2	1	2	0	13
1/16	Southern Indiana	*	29	2-7	2-3	7-8	0-5-5	3	3	2	0	0	13
1/18	Lipscomb	*	38	3-9	1-5	0-0	2-1-3	1	4	1	3	1	7
1/22	Bowling Green	*	39	3-9	0-4	2-2	0-6-6	2	1	0	0	1	8
1/25	vs St Bonaventure	*	34	4-8	1-3	0-0	1-3-4	3	0	3	0	0	9
1/30	Michigan St	*	40	8-11	6-7	1-2	0-3-3	3	0	2	0	0	23
2/3	Syracuse	*	35	5-11	4-8	0-0	0-3-3	0	3	2	1	1	14
2/7	Boston	*	31	6-7	4-4	5-6	2-3-5	4	3	1	4	1	21
2/11	Marquette	*	26	2-5	1-4	2-2	0-3-3	3	2	1	0	0	7
2/18	vs Georgia	*	33	5-9	3-5	2-3	1-5-6	1	4	2	1	0	15
2/21	@ Florida St	*	38	6-13	3-6	2-3	0-6-6	1	2	1	0	0	17
2/27	Jacksonville	*	32	2-9	1-6	1-1	0-0-0	2	1	1	1	0	6
2/30	Miami	*	35	2-10	2-8	2-2	0-9-9	2	5	1	0	1	8
/3	@ BC	*	34	5-11	1-6	0-0	2-3-5	0	0	1	1	0	11
/7	@ UNC	*	28	3-12	2-5	0-0	1-5-6	2	2	2	1	1	8
/10	Georgia Tech	*	40	5-12	1-4	0-0	1-1-2	1	3	1	2	2	11
/14	@ Syracuse	*	26	1-6	1-5	0-0	0-2-2	4	3	0	1	2	3
/17	Florida St	*	31	2-7	0-4	2-4	2-4-6	3	2	1	2	0	6
/21	BC	*	29	4-10	3-7	2-4	1-2-3	1	4	3	3	0	13
/24	@ NC St	*	37	6-8	5-6	2-2	0-4-4	4	2	1	0	0	19
/28	Louisville	*	35	4-8	2-5	1-1	0-4-4	3	8	1	3	0	11
/4	Wake Forest	*	30	5-13	0-3	2-3	1-0-1	3	2	3	2	0	12
/8	@ GT	*	34	3-13	1-6	6-6	1-4-5	1	3	0	0	0	13
/11	VT	*	37	6-10	5-9	0-0	0-2-2	2	3	2	0	0	17
/14	@ Duke												
/18	@ Virginia												
/22	UNC												

2022-23 UPDATE

Honors

- · 2022-23 Team Captain, 3x Team Captain
- Two-Time ACC Academic Honor Roll
- Started all 25 games, averaging 33.5 minutes.
- Averaging a career best 11.8 ppg.
- Ryan is 134 points away from 1,000 in his ND career. Overall in his career he crossed the 1,000 point mark in the Boston College game on Jan. 21. Now sits at 1,075.
- 1 three-pointer away from 200 in his career.
- 6 straight games in double figures a career best totaled 85 points in that span (14.2 ppg). What's great to see about this stretch is that he's done it in different ways: had 2 games in which he made five three-pointers. One game in which he went 6-for-6 from the line. Another in which he made all twos and went 5-for-13.
- Dished out a career best 8 assists against Louisville on Jan. 28.
- Vocal leader of the team -- Down 7 with 2:30 to play against Georgia Tech on Jan. 10, Ryan led the huddle with the team that inspired the comeback. "C-Mac's huddle," said Brey. "Coach didn't need to say anything. The guys react to him. He was unbelievable. Cormac wants it so bad. He's invested so much."
- "Cormac kind of lit a fire under us and I think that certainly helped," Goodwin said. "He just kind of got into us. It happens. That's what a veteran leader should do. I think we responded well and I think we responded how we should have."
- Shots weren't falling against Miami on Dec. 30, but got it done in other areas with season highs in rebounds (9) and assists (5).
- Led the team in scoring with 21 points in the win over Boston U on Dec. 7 converted 5 critical free throws with under three min remaining.
- Scoremac unleased on Michigan St (Nov. 30) Had one of the best halves of basketball you could ask for going 5-for-5 from deep, 7-for-8 overall, to score 20 of the team's 42 halftime points. Ryan finished 6-for-6 from deep to tally a season high 23 points.
- Scored 10 points in the 79-76 season-opening win over Radford and delivered on the game-winning basket. Down one with 9.5 seconds on the clock, Ryan drove the lane and converted.
- Since joining the starting lineup back on Feb. 9, 2022, Ryan has averaged 12.3 ppg (441 points over 36 games extending into/counting this season's games)

RYAN'S OVERALL CAREER STATISTICS

											_									
SEASON	TEAM	GP-GS	MIN/AVG	FG-FGA	FG%	3FG-3FGA	3FG%	FT-FTA	FT%	OFF	DEF	TOT	AVG	PF-FO	Α	TO	BLK	STL	PTS	AVG
2018-19	Stan	24-17	685/28.5	66-198	.333	49-155	.316	28-38	.737	8	75	83	3.5	60-0	45	38	4	24	209	8.7
2020-21	ND	25-16	737/29.5	84-217	.387	43-125	.344	37-45	.822	22	89	111	4.4	47-0	63	42	9	26	248	9.9
2021-22	ND	35-22	1048/30.0	108-238	.454	57-140	.407	50-62	.806	24	143	167	4.8	68-0	65	38	7	31	323	9.2
2022-23	ND	25-25	839/33.5	99-234	.423	50-131	.382	47-57	.825	19	83	102	4.1	55-0	64	36	10	28	295	11.8
TOTAL FO	OR ND	85-63	2624/30.9	291-689	.422	150-396	.379	134-164	.817	65	315	380	4.5	170-0	192	116	26	85	866	10.2
TOTA	AL.	109-80	3308/30.4	357-887	.402	199-551	.361	162-202	.802	73	390	463	4.2	230-0	237	154	30	109	1075	9.9



MARCUS HAMMOND

6-4 // GRADUATE // GUARD

QUEENS, NY

CARDOZO / NIAGARA

2022-23 UPDATE

- Was poised to be the starting PG but sprained his MCL during preseason. Made his Irish debut for the ACC opener on Dec. 3 vs Syracuse. Was able to remove the knee brace for Dec. 18 game vs Georgia.
- Played in 18 games, with 8 starts, averaging 24.3 minutes. Started the last 6 games.
- 5 double-digit scoring performances in the last 8 games. Led team in scoring in two of them (Syracuse + BC, Jan. 14-17) --> had back-to-back games with a season high in made threes (4+5).
- · Averaging 11.5 ppg over the last 8 games (92 points).
- First double-double of the season, and 5th of his career, with 11 points and 10 rebounds at NC State.
- Tied his career high in made three-pointers with five, leading the team with 19 points vs FSU on Jan. 17.
- Hammond knocked down 4 threes to register 18 points at Syracuse on Jan. 14. He led the team in scoring and even flashed his fast-break prowess with a couple great drives in the 2nd half.
- The Hammond breakout game was Dec. 27 vs Jacksonville when he poured in a team best 15 points in the win. He shot 6-of-11 from the field and 3-of-7 from deep. "That was Marcus Hammond," said Coach Brey. "He's a scorer. He's really gifted. I think he was thinking too much. He's really gifted. Man, he's played a lot of basketball and I'm thrilled for him. He deserved that."
- Scored 10 of his 12 points in the 2nd half vs Miami, which included a four-point play which made it a one-possession game with 12 min remaining.
- Tallied 6 points and 3 assists in his debut vs Syracuse, which included what could have been the game-winning go-ahead and-one basket with less than 30 seconds left.
- Brey on Hammond "Marcus brings an elite and balanced skill set to our back court. He can handle it, shoot it and defend and knows how to play the game. Marcus will fit in perfectly with what we have coming back on the perimeter next season as we push for an ACC title and a deep run in the NCAA tournament."

Career Honors

Three-time All-Metro Atlantic Athletic Conference selection (two-time First Team selection)

At Niagara Last Season

2021-22 (Senior)

Eighth player in NU history to earn all-conference honors three or more times. Was a First-Team selection in 2021-22 // Led the Purple Eagles in scoring, averaging 18.1 ppg - also ranked second in the MAAC // Surpassed 1,000 career points in Niagara's 70-59 win over Colgate on Nov. 29. He finished his senior season with 1,422 career points

SEASON BESTS

CAREER BESTS 36 (at Quinnipiac, 1/10/20) 12 (vs Monmouth, 2/16/20) 14 (at Quinnipiac, 1/10/20) 19 (vs FSU, 1/17/23) Pts: Pts: 10 (at NC State, 1/24/23) 7 (vs FSU, 1/17/23) Rehs: Rehs: FGM: FGM: 17 (vs FSU, 1/17/23) 5 (vs FSU, 1/17/23) FGA: FGA: 22, 2x 5, 3x (last vs FSU, 1/17/23) 3FGM: 3FGM: 12 (vs FSU, 1/17/23) 3FGA: 3FGA: 12 (vs FSU, 1/17/23) FTM: FTM:

3 (at NC State, 1/24/23) 9, 2x FTA: 5 (at NC State, 1/24/23) FTA: 8, 2x Ast: 4, 2x (last vs Virginia Tech, 2/11/23) Ast: Blk: 1, 4x (last vs Georgia Tech, 1/10/23) Blk: 1, 18x Stl: 1, 7x (last vs Louisville, 1/28/23) Stl: 37 (at NC State, 1/24/23) Min: 40

CAREER		SEASON
74	Double-Figure Scoring	7
25		0
1		0
6	Double-Figure Rebounding	1
	Double-Doubles	
	Double-Figure Rebounding	

Date	Opponent	G۶	MIN	FG-A	3P-A	FT-A	RB	PF	Α	ТО	ST	RI	PTS
11/10	Radford	- 05	DNP	107	31 71		- ND		,,	-10	<u> </u>	DL	1 10
11/13	Youngstown St		DNP										
11/16	Southern Indiana		DNP										
11/18	Lipscomb		DNP										
11/22	Bowling Green		DNP										
11/25	vs St Bonaventure		DNP										
11/30	Michigan St		DNP										
12/3	Syracuse		19	2-6	1-4	1-1	0-2-2	1	3	0	0	1	6
12/7	Boston		16	1-4	0-0	0-0	0-1-1	0	1	2	1	0	2
12/11	Marquette		24	3-5	2-3	0-0	1-3-4	2	3	1	0	0	8
12/18	vs Georgia		14	1-3	0-0	0-0	0-2-2	2	0	3	0	1	2
12/21	@ Florida St		12	2-5	1-3	0-0	0-1-1	1	1	1	0	0	5
12/27	Jacksonville		24	6-11	3-7	0-1	0-3-3	1	3	0	1	1	15
12/30	Miami		28	4-8	2-5	2-2	1-1-2	1	0	2	0	0	12
1/3	@ BC		22	2-5	1-2	0-0	1-2-3	3	1	1	1	0	5
1/7	@ UNC	*	25	2-8	2-4	1-4	0-0-0	1	3	1	1	0	7
1/10	Georgia Tech	*	20	2-6	2-5	1-1	0-0-0	1	0	2	0	1	7
1/14	@ Syracuse		23	6-10	4-7	2-2	0-1-1	2	3	0	0	0	18
1/17	Florida St		30	7-17	5-12	0-0	0-2-2	2	1	0	1	0	19
1/21	BC	*	32	2-6	1-4	2-4	1-2-3	3	1	1	1	0	7
1/24	@ NC St	*	37	4-7	0-1	3-5	4-6-10	3	4	1	0	0	11
1/28	Louisville	*	30	3-6	2-4	0-0	0-2-2	1	0	0	1	0	8
2/4	Wake Forest	*	28	4-12	1-3	1-1	0-5-5	3	0	0	1	1	10
2/8	@ GT	*	29	4-9	2-6	0-0	0-4-4	1	2	1	0	0	10
2/11	VT	*	26	4-8	1-4	0-0	0-0-0	4	4	1	0	0	9
2/14	@ Duke												
2/18	@ Virginia												
2/22 2/25	UNC												
2/25 3/1	@ wake Forest Pitt												
3/4	@ Clemson												
3/4	@ CIGIII2011												

HAMMOND'S OVERALL CAREER STATISTICS

SEASON	TEAM	GP-GS	MIN/AVG	FG-FGA	FG%	3FG-3FGA	3FG%	FT-FTA	FT%	OFF	DEF	TOT	AVG	PF-FO	Α	то	BLK	STL	PTS	AVG
2018-19	Niag	32-4	623/19.5	59-123	.480	36-69	.522	32-38	.842	15	50	65	2.0	42-1	43	25	4	13	186	5.8
2019-20	Niag	32-32	992/31.0	166-377	.440	74-174	.425	53-66	.803	15	132	147	4.6	48-0	92	49	4	33	459	14.3
2020-21	Niag	20-20	692/34.6	83-247	.336	35-120	.292	52-68	.765	10	106	116	5.8	38-0	60	36	0	21	253	12.7
2021-22	Niag	29-29	988/34.1	174-405	.430	68-184	.370	108-130	.831	21	116	137	4.7	58-1	84	64	8	24	524	18.1
2022-23	ND	18-8	438/24.3	59-136	.434	30-74	.405	13-21	.619	8	37	45	2.5	32-0	30	17	5	8	161	8.9
TOTAL F	OR ND	18-8	438/24.3	59-136	.434	30-74	.405	13-21	.619	8	37	45	2.5	32-0	30	17	5	8	161	8.9
TOT	AL	131-93	3733/28.5	541-1288	.420	243-621	.391	258-323	.799	69	441	510	3.9	218-2	309	191	21	99	1583	12.1



TONY 12

6-7 // JUNIOR // GUARD

MIAMI, FL

GULLIVER PREP

SEASON BESTS CAREER BESTS 6 (vs UNC, 3/10/21) 3 (vs UNC, 3/10/21) Pts: Rebs: 1 (vs Wake Forest, 2/4/23) Rehs: FGM: FGM: FGA: FGA: 3FGM: 3FGM: 2 (vs UNC, 3/10/21) 3FGA: 3FGA: FTM: FTM: 3 (vs Pitt, 3/5/22) FTA: 2 (vs Wake Forest, 2/4/23) FTA: Ast: Ast: Blk: Blk: 1 (vs UNC, 3/10/21) 1 (vs Virginia Tech, 1/27/21) Stl: Stl: 15 (vs Ohio St, 12/8/20) 2, 2x (last at UNC, 1/7/23)

SEASON		CAREER
0	Double-Figure Scoring	0

2022-23 UPDATE

- Suffered an ankle injury and missed the first couple weeks of the season. Returned to full practices before the Marquette game.
- Saw his first action of the season in the final 2 minutes of the Jacksonville win on Dec. 27.
- Seen time in 3 games this season.

2021-22

Played six games averaging 2.7 minutes off the bench

Connected on a career high three free-throws against Pittsburgh on March 5

Also tallied three points via a trey in the Duke matchup on Jan. 31.

2020-21

Gave the Irish a spark off the bench against No. 20/19 Virginia Tech, getting a put-back score, grabbing two rebounds and getting his first career steal in 11 minutes of action.

After a focused effort in practice leading up to his first game back in his hometown of Miami, earned a start against the Hurricanes (1/24/21), playing the first 4:03 of the game and grabbing a rebound.

Played a key role off of Notre Dame's limited bench in the 2020 home opener with Detroit Mercy (12/6/20), connecting on his first two career field goals, a three pointer in the first half and a baseline jumper in the second half

HIGH SCHOOL

The No. 198 ranked prospect by 247Sports in the class of 2020.

Played for head coach Gary DeCesare at Gulliver Prep.

Averaged 20.6 points and 7.2 rebounds per game as a senior at Gulliver Prep and finished his career with 1,966 points and over 500 rebounds.

Helped lead Gulliver Prep to three Class 4A District 16 championships.

Competed for Game Elite on the AAU circuit.

Earned a nomination for the McDonald's All-America game during his senior season.

		2022-2	3 GAM	E-BY-	GAME	STATI	STIC	:S				
Date		GS MIN	FG-A	3P-A	FT-A	RB	PF	Α	TO	ST	BL	PTS
11/10	Radford	DNP										
11/13	Youngstown St	DNP										
11/16	Southern Indiana	DNP										
11/18	Lipscomb	DNP										
11/22	Bowling Green	DNP										
11/25	vs St Bonaventure	DNP										
11/30	Michigan St	DNP										
12/3	Syracuse	DNP										
12/7	Boston	DNP										
12/11	Marquette	DNP										
12/18	vs Georgia	DNP										
12/21	@ Florida St	DNP										
12/27	Jacksonville	2	0-0	0-0	0-0	0-0-0	0	0	1	0	0	0
12/30	Miami	DNP										
1/3	@ BC	DNP										
1/7	@ UNC	2	0-0	0-0	0-0	0-0-0	0	0	0	0	0	0
1/10	Georgia Tech	DNP										
1/14	@ Syracuse	DNP										
1/17	Florida St	DNP										
1/21	BC	DNP										
1/24	@ NC St	DNP										
1/28	Louisville	DNP					_		_		_	_
2/4	Wake Forest	1	0-0	0-0	0-2	1-0-1	0	0	0	0	0	0
2/8	@ GT	DNP										
2/11	VT	DNP										
2/14	@ Duke											
2/18	@ Virginia											
2/22	UNC											
2/25 3/1	@ Wake Forest											
	Pitt											
3/4	@ Clemson											

SEASON	TEAM	GP-GS	MIN/AVG	FG-FGA	FG%	3FG-3FGA		L CAREEL FT-FTA			DEF	тот	AVG	PF-FO	Α	TO	BLK S	STL	PTS	AVG
2020-21	ND	15-1	80/5.3	6-16	.375	3-6	.500	0-0	.000	5	4	9	0.6	9-0	0	7	1	1	15	1.0
2021-22	ND	6-0	16/2.7	1-3	.333	1-3	.333	3-4	.750	0	1	1	0.2	0-0	0	0	0	0	6	1.0
2022-23	ND	4-0	4/1.1	0-0	.000	0-0	.000	0-2	.000	1	0	1	0.3	0-0	0	1	0	0	0	0.0
TOTA	۸L	25-1	100/4.0	7-19	.368	4-9	.444	3-6	.500	6	5	11	0.4	9-0	0	8	1	1	21	0.8



DOM CAMPBELL 13

6-9 // FRESHMAN // FORWARD

SCARBOROUGH, ME

PHILLIPS EXETER ACADEMY

SEAS	SON BESTS	CAREE	R BESTS
Pts:	3 (at UNC, 1/7/23)	Pts:	3 (at UNC, 1/7/23)
Rebs	: 3 (vs Georgia Tech, 1/10/23)	Rebs:	3 (vs Georgia Tech, 1/10/23)
FGM:	1, 2x (last vs Louisville, 1/28/23)	FGM:	1, 2x (last vs Louisville, 1/28/23)
FGA:	3, 2x (last vs Georgia Tech, 1/10/23)	FGA:	3, 2x (last vs Georgia Tech, 1/10/23)
3FGN	Л:	3FGM:	
3FGA	:	3FGA:	
FTM:	1, 2x (last at UNC, 1/7/23)	FTM:	1, 2x (last at UNC, 1/7/23)
FTA:	2, 2x (last at UNC, 1/7/23)	FTA:	2, 2x (last at UNC, 1/7/23)
Ast:	1 (vs Southern Indiana, 11/16/22)	Ast:	1 (vs Southern Indiana, 11/16/22)
Blk:	1 (vs Marquette, 12/11/22)	Blk:	1 (vs Marquette, 12/11/22)
Stl:		Stl:	
Min:	7 (at UNC, 1/7/23)	Min:	7 (at UNC, 1/7/23)

<u>SEASON</u>		<u>CAREER</u>
0	Double-Figure Scoring	0
0	Double-Figure Rebounding	0

Date	Opponent	GS	MIN	FG-A	3P-A	FT-A	RB	PF	Α	TO	ST	BL	PT:
11/10	Radford		DNP										
11/13	Youngstown St		DNP										
11/16	Southern Indiana		3	0-0	0-0	0-0	0-0-0	0	1	0	0	0	0
11/18	Lipscomb		DNP										
11/22	Bowling Green		1	0-0	0-0	1-2	0-0-0	0	0	0	0	0	1
11/25	vs St Bonaventure		DNP										
11/30	Michigan St		DNP										
12/3	Syracuse		DNP										
12/7	Boston		DNP										
12/11	Marquette		1	0-0	0-0	0-0	0-1-1	0	0	0	0	1	0
12/18	vs Georgia		3	0-1	0-0	0-0	0-0-0	1	0	0	0	0	0
12/21	@ Florida St		DNP										
12/27	Jacksonville		2	0-0	0-0	0-0	0-2-2	0	0	0	0	0	0
12/30	Miami		4	0-0	0-0	0-0	1-0-1	2	0	0	0	0	0
1/3	@ BC		DNP										
1/7	@ UNC		7	1-3	0-0	1-2	1-1-2	5	0	0	0	0	3
1/10	Georgia Tech		4	0-3	0-0	0-0	2-1-3	0	0	0	0	0	0
1/14	@ Syracuse		DNP										
1/17	Florida St		DNP										
1/21	BC		DNP										
1/24	@ NC St		DNP										
1/28	Louisville		4	1-2	0-0	0-0	0-1-1	0	0	0	0	0	2
2/4	Wake Forest		DNP										
2/8	@ GT		DNP										
2/11	VT		DNP										
2/14	@ Duke												
2/18	@ Virginia												
2/22	UNC												
2/25	@ Wake Forest												
3/1	Pitt												
3/4	@ Clemson												

2022-23 UPDATE:

- Played in 9 games, averaging 3.2 minutes off the bench.
- On Feb. 3, team doc ruled Dom out for a couple of weeks due to an inflammed achilles.
- Saw his first minutes against Southern Indiana on Nov. 16, dishing out his first collegiate assist.
- Scored his first collegiate point against Bowling Green on Nov. 22.
- Was able to grab 2 boards in just 2 minutes of play vs Jacksonville on Dec. 27.
- Inserted in the 2nd half at North Carolina (Jan. 7) and gave the Irish a physical presence they had been lacking. Recorded 3 points and 2 rebounds before fouling out.
- A game later vs Georgia Tech on Jan. 10, Campbell grabbed a season high 3 boards.
- Scored a tough basket down low in the paint against Louisville on Jan. 28.

Prep

Rivals 4 Star – 96th overall, 11th power forward

24/7 4 star - 120th overall, 17th power forward, 2nd state

Played three years at The Wynflete School in Portland, Maine, before enrolling at Phillips Exeter Academy in New Hampshire to repeat his junior year. Phillips Exeter did not compete in 2020-21 due to the coronavirus pandemic

Garnered accolades on the AAU circuit in the summer of 2021 as a member of the Middlesex Magic, earning second team honors on The Circuit awards by averaging 17.3 points and 9.0 rebounds during the event

Middlesex Magic, coached by Michael Crotty, also featured former Irish captain and NBA Champion Pat Connaughton and current senior guard Cormac Ryan

The third player from Maine to sign with the Irish under Mike Brey (Chris Markwood, Tom Knight)

CAMPBELL'S OVERALL CAREER STATISTICS

SEASON T	TEAM	GP-GS	MIN/AVG	FG-FGA	FG%	3FG-3FGA	3FG%	FT-FTA	FT%	OFF DE	ТОТ	AVG	PF-FO	ΑĪ	TO BL	K STL	PTS AVG
2022-23	ND	9-0	29/3.2	2-9	.222	0-0	.000	2-4	.500	4 6	10	1.1	8-1	1	0	1 0	6 0.7
TOTA	\L	9-0	29/3.2	2-9	.222	0-0	.000	2-4	.500	4 6	10	1.1	8-1	1	0	1 0	6 0.7



NATE LASZEWSKI

14

6-10 // GRADUATE // FORWARD

JUPITER, FL

NORTHFIELD MOUNT HERMAN

SEASON BESTS

Ast:

 Pts:
 33 (vs Virginia Tech, 2/11/23)

 Rebs:
 12 (vs Radford, 11/10/22)

 FGM:
 12 (vs Virginia Tech, 2/11/23)

 FGA:
 17 (vs Virginia Tech, 2/11/23)

3FGM: 7 (vs BC, 1/21/23)

3FGA: 9, 3x (last vs Virginia Tech, 2/11/23) FTM: 12 (vs Radford, 11/10/22) FTA: 15 (vs Radford, 11/10/22)

3, 7x (last vs Louisville, 1/28/23)

Blk: 2, 3x (last at Florida St, 12/21/22)
Stl: 2, 2x (last vs Wake Forest, 2/4/23)
Min: 42 (vs Georgia Tech, 1/10/23)

CAREER BESTS

Pts: 33 (vs Virginia Tech, 2/11/23)
Rebs: 16 (vs High Point, 11/16/21)
FGM: 12 (vs Virginia Tech, 2/11/23)
FGA: 17 (vs Virginia Tech, 2/11/23)
3FGM: 7, 2x (last vs BC, 1/21/23)

3FGM: 3FGA:

FTM: 12 (vs Radford, 11/10/22) FTA: 15 (vs Radford, 11/10/22) Ast: 3, 10x (last vs Louisville, 1/28/23)

Blk: 3, 2x Stl: 3, 3x

<u>SEASON</u>		CAREER
17	Double-Figure Scoring	70
4	Double-Figure Rebounding	15
4	Double-Doubles	13
6	20-Point Games	12

Date	Opponent	GS	MIN	FG-A	3P-A	FT-A	RB	PF	Α	TO	ST	BL	PT
11/10	Radford	*	39	7-11	2-5	12-15	0-12-12	3	3	0	0	0	28
11/13	Youngstown St	*	38	5-8	1-1	3-3	1-9-10	2	0	2	0	1	14
11/16	Southern Indiana	*	34	6-10	2-4	4-5	0-10-10	3	1	1	0	2	18
11/18	Lipscomb	*	40	5-11	2-5	4-4	2-7-9	0	2	1	0	2	16
11/22	Bowling Green	*	38	6-10	4-6	6-6	0-3-3	0	3	1	0	0	22
11/25	vs St Bonaventure	*	37	3-7	0-3	5-6	2-6-8	3	0	3	0	0	1
11/30	Michigan St	*	39	4-9	1-4	0-0	1-7-8	2	2	0	1	0	9
12/3	Syracuse	*	34	1-6	0-2	0-0	1-6-7	1	3	2	1	1	2
12/7	Boston	*	26	4-5	0-1	1-1	0-9-9	2	2	2	0	0	9
12/11	Marquette	*	33	7-15	3-7	3-4	3-4-7	1	0	0	0	0	20
12/18	vs Georgia	*	34	7-10	4-7	2-2	0-4-4	3	2	1	1	1	20
12/21	@ Florida St	*	34	5-7	2-4	0-0	0-6-6	4	2	0	0	2	12
12/27	Jacksonville	*	32	2-5	0-3	1-1	0-7-7	1	0	2	0	1	5
12/30	Miami	*	32	3-8	2-5	1-1	2-7-9	2	1	1	0	0	9
1/3	@ BC	*	35	2-7	0-5	2-2	0-6-6	4	3	3	1	0	6
1/7	@ UNC	*	34	7-10	1-1	2-3	2-6-8	2	0	1	0	0	17
1/10	Georgia Tech	*	42	4-8	1-4	5-6	0-7-7	3	1	2	2	1	14
1/14	@ Syracuse	*	36	5-8	3-5	1-1	2-8-10	4	3	0	0	1	14
1/17	Florida St	*	27	2-5	1-3	2-2	0-3-3	4	1	0	0	0	7
1/21	BC	*	39	8-11	7-9	6-6	0-7-7	3	3	2	0	1	29
1/24	@ NC St	*	19	2-7	1-6	2-4	1-3-4	4	0	2	0	0	7
1/28	Louisville	*	36	5-9	3-4	4-5	0-5-5	2	3	0	0	0	17
2/4	Wake Forest	*	35	7-15	2-9	2-2	2-5-7	1	1	0	2	0	18
2/8	@ GT	*	38	5-10	2-4	4-4	2-0-2	4	1	3	0	1	16
2/11	VT	*	36	12-17	6-9	3-4	1-7-8	2	0	0	1	1	33
2/14	@ Duke												
2/18	@ Virginia												
2/22	UNC												
2/25	@ Wake Forest												
3/1	Pitt												
3/4	@ Clemson												

2022-23 UPDATE

Career Honors

- 2022-23 Team Captain, 2x Team Captain
- ACC Player of the Week (Nov. 15, 2022)
- 2021-22 All-ACC Academic Team
- 2021 NABC District II All-District Team
- 2020-21 All-ACC Honorable Mention
- Started all 25 games, averaging 34.6 minutes.
- He's 1 point away from 1500 in his ND career. Ranks 18th all-time in program history 6th in Brey-Era.
- Averaging a career best 14.9 ppg and a team best 7.0 rpg.
- Entered the year with six 20-point scoring games has 6 now on the season.
- ACC individual rankings Laszewski ranks 8th in rebounds (7.0), 2nd in FT% (.862), 7th in defensive rebounds (6.2) and 14th in made three-pointers per game (2.0).
- Dropped a career high 33 points on 12-of-17 shooting, including a 6-for-9 mark from three-point range against Virginia Tech on Feb. 11. He also grabbed a team best eight rebounds. It marked the first Irish 30-point performance since Matt Farrell dropped 37 points at Boston College on Feb. 17, 2018. The 33 points also lands him in a tie for 15th place in Brey-Era single-game point totals. Also became the 12th different ACC player this season to record 30 or more points in a single game.
- Leads the team in effective FG% -- 65.1 percent. Leads team in PTS+REB+AST/Game --> 23.4.
- Last 4 home games 97 points (24.3 ppg), 27 rebounds, 32-of-52 FG, 18-of-31 3PT.
- Already 8 threes away from achieving a new career best for a single season. He's 23 threes away from 250 in his career.
- Was hitting threes all over the court on Jan. 21 vs BC. He tied his career high with 7 to record a career high of 29 points.
- Got his 4th double-double and first since Nov. 16 with 14 points and 10 rebounds at Syracuse on Jan. 14.
- Laszewski was clutch in the 73-72 overtime win over Georgia Tech on Jan. 10. With 23 seconds left down one, he stepped up to the free-throw line and hit both to give the Irish the lead and eventual victory.
- Scored a team high 17 points on 7-of-10 shooting at UNC on Jan. 7. He now has 86 points (17.2 ppg) against the Tar Heels in his five last games against them.
- Recorded 3 straight double-doubles to start the year and was one rebound shy against Lipscomb for making it 4-for-4.
- ACC Player of the Week (Nov. 15) after averaging 21 points and 11 rebounds in back-to-back wins over Radford and Youngstown St. Lazewski recorded back-to-back double-doubles.
- Powered the Irish to a season-opening victory over Radford with 28 points. He scored the first nine points of the game. Also scored 10 of the team's last 15 points. Nate also achieved a double-double with 12 rebounds.

LASZEWSKI'S OVERALL CAREER STATISTICS

					بط	HOVE MOUT	OUVER	(ALL CAR)	וני אחם	CITA	TILO									
SEASON	TEAM	GP-GS	MIN/AVG	FG-FGA	FG%	3FG-3FGA	3FG%	FT-FTA	FT%	OFF	DEF	TOT	AVG	PF-FO	Α	TO	BLK	STL	PTS	AVG
2018-19	ND	33-7	626/19.0	74-189	.392	44-130	.338	36-50	.720	45	83	128	3.9	55-0	7	18	12	7	228	6.9
2019-20	ND	32-1	670/21.0	80-195	.410	40-129	.310	38-52	.731	24	124	148	4.6	44-0	16	19	10	7	238	7.4
2020-21	ND	26-25	811/31.2	119-202	.589	36-83	.434	71-100	.710	33	157	190	7.3	54-1	21	29	15	14	345	13.3
2021-22	ND	34-25	985/29.0	109-212	.514	57-125	.456	40-47	.851	24	198	222	6.5	72-0	26	37	18	17	315	9.3
2022-23	ND	25-25	864/34.6	124-229	.541	50-117	.427	75-87	.862	22	154	176	7.0	60-0	37	29	15	9	373	14.9
TOTA	AL	150-83	3956/26.4	506-1027	.493	227-584	.389	260-336	.774	148	716	864	5.8	285-1	107	132	70	54	1499	10.0



J.R. 20

6-7 // SOPHOMORE // GUARD

SOUTH BEND, IN

ST. JOSEPH

SEASON BESTS	CAREER BESTS
Pts:	Pts: 4 (vs Georgia Tech, 2/26/22)
Rebs:	Rebs: 1 (vs Pitt, 3/5/22)
FGM:	FGM: 2 (vs Georgia Tech, 2/26/22)
FGA:	FGA:
3FGM:	3FGM: 1 (vs Pitt, 3/5/22)
3FGA:	3FGA:
FTM:	FTM:
FTA:	FTA:
Ast:	Ast:
Blk:	Blk: 1 (vs Duke, 1/31/22)
Stl:	Stl: 1, 3x
Min:	Min: 5, 2x

SEASON		CAREER
0	Double-Figure Scoring	0

2022-23 UPDATE

• Redshirting the 2022-23 season

2021-22

Played in seven games for the Irish, averaging 3.3 minutes off the bench.

Scored in four games, including a season high four points against Georgia Tech on Feb. 26.

Tallied his first collegiate three-pointer against Pittsburgh on March 5.

HIGH SCHOOL

2021 McDonald's All-America Game Nominee // 2021 Northern Indiana Conference Most Valuable Player // 2021 Associated Press Second Team All-State // 2021 Indiana All-Star Selection // 2020 IndyStar Third Team All-State // 2020 IndyStar Indiana Junior All-Star Team // 2020 Indiana Basketball Coaches Association // Subway "Supreme 15" Underclass Team // 2020 Northern Indiana Conference First-Team

Finished his career as the all-time leading scorer in St. Joseph High School and St. Joseph County history with 1,996 points, surpassing former St. Joseph stand out Chris Quinn (1993) who went on to play at Evansville.

Ended up fifth in Indiana Mr. Basketball voting in 2021.

Averaged 28.3 points, 7.7 rebonds, 3.5 assists and 2.4 steals as a senior (2020-21), leading St. Joseph High School to its first Indiana 3A Regional Title since 1993.

Broke St. Joseph's single-season scoring record of 648 points that stood for 49 years.

An ESPN.com four-star prospect, ranked 81st nationally, 25th small forward, 22nd in the region and fifth in the state.

Played for Mike Adams and the Indiana Elite on the AAU circuit.

Played for Mark Johnson at St. Joseph High School.

Joins classmate Blake Wesley as the first Northern Indiana Conference players to sign to play at Notre Dame since Demetrius Jackson (Marian) and Austin Torres (Penn) in 2012.

First St. Joseph basketball player on the Notre Dame roster since Pete Miller, who joined the Irish in 1993 as a walk on and eventually earned a scholarship and served as team captain his senior season.

KONIECZNY'S OVERALL CAREER STATISTICS

SEASON TEAM	GP-GS	MIN/AVG	FG-FGA	FG%	3FG-3FGA	3FG%	FT-FTA	FT%	OFF	DEF	тот	AVG	PF-FO	A	ТΟ	BLK	STL	PTS	AVG
2021-22 ND	7-0	23/3.3	5-6	.833	1-1	1.000	0-0	.000	0	1	1	0.1	4-0	1	2	1	3	11	1.6
TOTAL	7-0	23/3.3	5-6	.833	1-1	1.000	0-0	.000	0	1	1	0.1	4-0	1	2	1	3	11	1.6



DANE GOODWIN

23

6-6 // GRADUATE // GUARD

UPPER ARLINGTON, OH

UPPER ARLINGTON

2022-23 UPDATE

Honors

- 2022-23 Team Captain, 2x Team Captain
- · 2022 All-ACC Third Team
- 2022 NABC All-District 2 Second Team
- 2021-22 ACC Co-Player of the Week (12/27/21)
- Started all 25 games, averaging 35.7 minutes ranks 3rd in the ACC.
- Played in his 142nd game against North Carolina on Jan. 7 breaking the all-time program record previously held by Rex Pfleuger. Now at 151 played in every game since arriving to campus.
- Loves the month of February -- Starting in 2021 (so over last 3 seasons), Goodwin is averaging 12.1 ppg in the month of February. He scored 112 points over 8 games in 2021. Then 81 points in 7 games in 2022.
- Goodwin just ended his best offensive stretch of the season 10 straight games in double figures from Dec. 27-Jan. 28. He amassed 131 points in that span, averaging 13.1 ppg. It marked the 2nd time of his collegiate career reaching a double-digit scoring streak mark his career best is 20 from the 21-22 season.
- In 2023 (11 games), Goodwin is averaging 11.8 ppg (130 points) which ranks 2nd on the team behind Laszewski for that time span. He's also been more active on the glass in 2023 grabbing 73 boards aka 6.6 rpg that number leads the team.
- Notched his 2nd double-double of the year with 10 points, 10 rebounds, vs Louisville on Jan. 28. He is now up to 6 in his career.
- Tied his career high of 4 steals to go with his 13 points vs BC on Jan. 21. He now has amassed 96 points in his last 6 games against Boston College (16.0 ppg). The first game vs BC earlier this season, Goodwin managed to score a team best 16 points.
- \bullet Season high 6 assists to go with his 15 points at Syracuse on Jan. 14.
- Team high 19 points and career best 12 rebounds in ACC win over Georgia Tech on Jan. 10. Goodwin connected on a big three in the overtime period.
- Carried the Irish to a 66-65 victory over Lipscomb, hitting the go-ahead three and game-winner with 14 seconds left. Goodwin tied his career high in made three-pointers, converting 6-of-8 from deep. He finished with 24 points on 9-of-13 shooting.
- Led the Irish in scoring with a 20-point performance in the 88-81 win over Youngstown St on Nov. 13. It was the 9th 20-point scoring effort of his career.

SEASON BESTS

Pts: 24 (vs Lipscomb, 11/18/22) Rebs: 12 (vs Georgia Tech, 1/10/23)

FGM: 9, 2x (last vs Lipscomb, 11/18/22) FGA: 16 (vs Louisville, 1/28/23) 3FGM: 6 (vs Lipscomb, 11/18/22) 3FGA: 9 (at Syracuse, 1/14/23)

FTA: 9 (at Syracuse, 1/14/23) FTM: 6, 2x (last vs Georgia Tech, 1/10/23) FTA: 7 (vs Georgia Tech, 1/10/23) Ast: 6 (at Syracuse, 1/14/23)

Blk: 2, 2x (last vs Boston, 12/7/22)
Stl: 4 (vs BC, 1/21/23)
Min: 42 (vs Georgia Tech, 1/10/23)

CAREER BESTS

Pts: 27, 2x Rebs: 12 (vs Georgia Tech, 1/10/23)

FGM: 10, 2x

FGA: 3FGM: 6, 2x (last vs Lipscomb, 11/18/22) 3FGA:

FTM: 11 (vs Bellarmine, 12/23/20) FTA:

6 (at Syracuse, 1/14/23) 2, 2x (last vs Boston, 12/7/22) 4, 2x (last vs BC, 1/21/23) 4, 2x (last vs Georgia Tech, 1/10/23)

SEASON .		CAREER
17	Double-Figure Scoring	90
2	Double-Figure Rebounding	6
	Double-Doubles	
2	20-Point Games	10

Stl:

Date	Opponent	GS	MIN	FG-A	3P-A	FT-A	RB	PF	Α	TO	ST	BL	PTS
11/10	Radford	*	39	1-8	0-2	6-6	1-4-5	3	1	1	0	0	8
11/13	Youngstown St	*	38	9-14	1-2	1-1	1-6-7	1	3	3	0	0	20
11/16	Southern Indiana	*	34	5-7	2-4	2-2	1-2-3	2	2	1	1	0	14
11/18	Lipscomb	*	40	9-13	6-8	0-0	0-5-5	1	1	1	0	0	24
11/22	Bowling Green	*	38	4-9	1-3	2-2	0-6-6	2	1	0	2	2	11
11/25	vs St Bonaventure	*	34	3-12	1-4	2-2	1-1-2	0	0	0	1	0	9
1/30	Michigan St	*	36	5-9	2-4	0-0	0-5-5	2	1	0	0	1	12
12/3	Syracuse	*	36	6-13	3-4	1-1	4-5-9	1	3	0	0	0	16
12/7	Boston	*	37	2-10	1-3	4-6	0-5-5	3	1	1	1	2	9
12/11	Marquette	*	37	3-8	0-2	0-0	0-2-2	3	4	2	0	0	6
12/18	vs Georgia	*	34	1-7	1-2	0-0	1-2-3	5	4	2	0	0	3
12/21	@ Florida St	*	37	1-4	0-1	0-0	0-3-3	1	2	0	0	0	2
12/27	Jacksonville	*	30	5-12	2-5	0-0	1-1-2	1	3	0	2	0	12
12/30	Miami	*	30	7-11	0-1	0-0	1-1-2	0	2	4	1	0	14
1/3	@ BC	*	35	6-12	3-5	1-2	2-4-6	2	2	0	1	0	16
1/7	@ UNC	*	37	5-10	0-1	0-0	0-7-7	3	1	0	0	0	10
1/10	Georgia Tech	*	42	6-11	1-3	6-7	2-10-12	2	2	3	1	1	19
1/14	@ Syracuse	*	39	6-13	3-9	0-0	1-1-2	2	6	1	2	0	15
1/17	Florida St	*	38	5-11	1-3	0-0	4-4-8	4	1	0	2	0	11
1/21	BC	*	37	5-13	1-6	2-4	1-4-5	2	2	2	4	0	13
1/24	@ NC St	*	30	4-8	3-5	0-0	0-5-5	4	1	2	0	0	11
1/28	Louisville	*	39	5-16	0-6	0-0	4-6-10	2	4	0	0	0	10
2/4	Wake Forest	*	29	2-12	1-4	1-1	3-4-7	1	3	0	0	1	6
2/8	@ GT	*	38	4-9	3-5	3-3	1-6-7	1	4	1	3	0	14
2/11	VT	*	29	2-6	0-2	1-1	0-4-4	3	3	1	0	0	5
2/14	@ Duke												
2/18	@ Virginia												
2/22	UNC												
2/25	@ Wake Forest												
3/1	Pitt												
3/4	@ Clemson												

GOODWIN'S OVERALL CAREER STATISTICS

						2005 11111 0	OVER	THE CITTEE.	011 011	11101	100									
SEASON	TEAM	GP-GS	MIN/AVG	FG-FGA	FG%	3FG-3FGA	3FG%	FT-FTA	FT%	OFF	DEF	TOT	AVG	PF-FO	Α	то	BLK	STL	PTS	AVG
2018-19	ND	33-9	813/24.6	70-186	.376	24-70	.343	47-61	.770	39	68	107	3.2	38-0	36	27	5	14	211	6.4
2019-20	ND	32-2	837/26.2	125-289	.433	52-138	.377	45-54	.833	27	96	123	3.8	37-0	42	26	5	13	347	10.8
2020-21	ND	26-19	867/33.4	110-255	.431	38-108	.352	50-58	.862	21	113	134	5.2	32-0	43	26	5	13	308	11.8
2021-22	ND	35-34	1170/33.4	177-351	.504	70-153	.458	51-62	.823	32	133	165	4.7	58-0	44	35	3	22	475	13.6
2022-23	ND	25-25	892/35.7	111-258	.430	36-94	.383	32-38	.842	29	103	132	5.3	51-1	57	25	7	21	290	11.6
TOTA	AL	151-89	4579/30.3	593-1339	.443	220-563	.391	225-273	.824	148	513	661	4.4	216-1	222	139	25	83	1631	10.8



ROBBY CARMODY

6-3 // GRADUATE // GUARD

MARS, PA

MARS AREA

SEASOI	N BESTS	CAREEI	R BESTS
Pts:		Pts:	13 (vs Robert Morris, 11/9/19)
Rebs:		Rebs:	4 (vs UIC, 11/6/18)
FGM:		FGM:	4 (vs Robert Morris, 11/9/19)
FGA:	1 (vs Southern Indiana, 11/16/22)	FGA:	
3FGM:		3FGM:	1 (vs Radford, 11/14/18)
3FGA:		3FGA:	
FTM:		FTM:	5, 2x
FTA:		FTA:	
Ast:		Ast:	2 (vs Howard, 11/12/19)
Blk:		Blk:	1 (vs Robert Morris, 11/9/19)
Stl:	1 (at UNC, 1/7/23)	Stl:	4 (at UNC, 11/6/19)
Min:	2. 2x (last at UNC. 1/7/23)	Min:	22 (vs Howard, 11/12/19)

<u>SEASON</u>	<u>CAREER</u>
0Double-Figure Scoring	0

	<u>SEASON</u>	CAI
TE	0 Double-Figure Scoring	

2022-23 UPDAT

Honors • 2020 ACC Academic Honor Roll

• Played the final minute of the Southern Indiana win on Nov. 16. Then saw action in the final 2 minutes of both the Jacksonville win on Dec. 27 and the UNC game on Jan. 7.

Carmody has battled back from numerous injuries over his Irish career. Below is a timeline:

2018-19

An MRI conducted on December 14, 2018, revealed a partial labrum tear in his left shoulder that required

2019-20

Underwent successful surgery on Monday, December 9, 2019, on his left ACL

2020-21

Had a set back in his recovery from ACL surgery, suffering a broken knee cap in his surgically repaired knee in September. Underwent surgery to repair the fracture on September 23, 2020. Did not compete during the 2020-21 season.

2021-22

Made his first appearance in a game in over two years, checking in for the final six seconds of the victory over Pittsburgh (3/5/22). Continuing to rehab from his knee injuries, he still wasn't cleared for full basketball participation.

		2022-23	GAM	E-BY-	GAME	STATI	STIC	S				
<u>Date</u>	Opponent	GS MIN	FG-A	3P-A	FT-A	RB	PF	Α	TO	ST	BL	PTS
11/10	Radford	DNP										
11/13	Youngstown St	DNP										
11/16	Southern Indiana	1	0-1	0-0	0-0	0-0-0	0	0	0	0	0	0
11/18	Lipscomb	DNP										
11/22	Bowling Green	DNP										
11/25	vs St Bonaventure	DNP										
11/30	Michigan St	DNP										
12/3	Syracuse	DNP										
12/7	Boston	DNP										
12/11	Marquette	DNP										
12/18	vs Georgia	DNP										
12/21	@ Florida St	DNP										
12/27	Jacksonville	2	0-0	0-0	0-0	0-0-0	0	0	0	0	0	0
12/30	Miami	DNP										
1/3	@ BC	DNP										
1/7	@ UNC	2	0-0	0-0	0-0	0-0-0	0	0	0	1	0	0
1/10	Georgia Tech	DNP										
1/14	@ Syracuse	DNP										
1/17	Florida St	DNP										
1/21	BC	DNP										
1/24	@ NC St	DNP										
1/28	Louisville	DNP										
2/4	Wake Forest	DNP										
2/8	@ GT	DNP										
2/11	VT	DNP										
2/14	@ Duke											
2/18	@ Virginia											
2/22	UNC											
2/25	@ Wake Forest											
	Pitt											
3/1 3/4	@ Clemson											

CARMODY'S OVERALL CAREER STATISTICS

					U	VI/MODI 9 0	A PI/VPI	י העוודיו	COIMI	.01100	,									
SEASON	TEAM	GP-GS	MIN/AVG	FG-FGA	FG%	3FG-3FGA	3FG%	FT-FTA	FT%	OFF	DEF	тот	AVG	PF-FO	Α	то	BLK	STL	PTS	AVG
2018-19	ND	9-2	89/9.9	11-34	.324	1-11	.091	10-13	.769	9	6	15	1.7	11-0	2	11	1	4	33	3.7
2019-20	ND	7-0	96/13.8	13-26	.500	0-6	.000	12-17	.706	2	9	11	1.6	14-0	4	6	1	6	38	5.4
2021-22	ND	1-0	0/0.1	0-0	.000	0-0	.000	0-0	.000	0	0	0	0.0	0-0	0	0	0	0	0	0.0
2022-23	ND	3-0	5/1.5	0-1	.000	0-0	.000	0-0	.000	0	0	0	0.0	0-0	0	0	0	1	0	0.0
TOTA	AL	20-2	190/9.5	24-61	.393	1-17	.059	22-30	.733	11	15	26	1.3	25-0	6	17	2	11	71	3.6



MATT ZONA

6-9 // JUNIOR // FORWARD

BLAUVELT, NY

BERGEN CATHOLIC

2022-23 UPDATE

- Played 14 games, averaging 4.5 minutes off the bench.
- Has seen a bigger role since Wake Forest game on Feb. 4 due to the injuries of then Lubin and now Campbell playing in a season best 3 straight games.
- Played a season high 16 minutes and recorded 4 points and 4 rebounds against Wake on Feb. 4.
- Saw his first minutes of the 2022-23 season against Youngstown St on Nov. 13. Recorded an assist in two minutes of action.
- Recorded his first block and rebound of the season in three minutes of action vs Southern Indiana (11/16).
- In the final 2 minutes of the Jacksonville win on Dec. 27, Zona got an O-board and putback for 2 points.
- Scored in 3 straight games from Dec. 27-Jan. 7, going 3-for-4.

2021-22

Played in eight games, averaging 2.3 minutes off the bench.

Scored a season-high three points against Western Michigan on Dec. 20.

Also tallied points against Duke on Jan. 31 and Pittsburgh on March 5.

Reeled in a season-high four rebounds vs Georgia Tech on Feb. 26.

2020-21

Focused effort in practice leading up to the game at Miami (1/24/21) earned him his first career start, pulling down two rebounds in the game's first four minutes.

Scored his first career field goal in the second half against No. 22/20 Ohio State (12/8/20), putting back an offensive rebound.

Made his Notre Dame debut at No. 13/12 Michigan State (11/28/20), hitting a free throw, blocking a shot and recording a steal in six minutes of action.

HIGH SCHOOL

The 64th-ranked center and 15th-ranked player in New Jersey by 247Sports // The 2019-20 North Jersey Basketball Player of the Year after leading Bergen Catholic to a 22-7 record, scoring 14.8 points per game with 11.4 rebounds and 2.5 blocks // Finished his career at Bergen Catholic by logging 1,237 points, second-most all-time in the boys basketball program // Named the New Jersey Scholar-Athlete of the Year in 2020 // Earned first-team all-Bergen County honors in 2018, 2019 and 2020 // Competed for NJ Shoreshots on the AAU circuit.

SEASON BESTS

Pts: 4 (vs Wake Forest, 2/4/23)
Rebs: 4 (vs Wake Forest, 2/4/23)
FGM: 2 (vs Wake Forest, 2/4/23)
FGA: 4 (vs Wake Forest, 2/4/23)

3FGM: 3FGA: 1 (vs Marquette, 12/11/22)

FTM: FTA:

Ast: 1 (vs Youngstown St, 11/13/22)
Blk: 1 (vs Southern Indiana, 11/16/22)
Stl: 1 (at Georgia Tech, 2/8/23)
Min: 16 (vs Wake Forest, 2/4/23)

CAREER BESTS

Pts: 4 (vs Wake Forest, 2/4/23)
Rebs: 5 (at UNC, 1/2/21)
FGM: 2 (vs Wake Forest, 2/4/23)
FGA: 4 (vs Wake Forest, 2/4/23)

3FGM: 3FGA:

FTM: 2 (vs Duke, 1/31/22)

. Z(

Ast: 1, 3x (last vs Youngstown St, 11/13/22)
Blk: 1, 6x (last vs Southern Indiana, 11/16/22)
Stl: 1, 3x (last at Georgia Tech, 2/8/23)

18 (at UNC, 1/2/21)

<u>SEASON</u>		CAREER
0	Double-Figure Scoring	0
0	Double-Figure Rebounds	0

Date	Opponent	GS MIN	FG-A	3P-A	FT-A	RB	PF	Α	TO	ST	BL	PT
11/10	Radford	DNP										
11/13	Youngstown St	2	0-0	0-0	0-0	0-0-0	0	1	0	0	0	0
11/16	Southern Indiana	3	0-0	0-0	0-0	0-1-1	0	0	1	0	1	0
11/18	Lipscomb	DNP										
11/22	Bowling Green	DNP										
11/25	vs St Bonaventure	DNP										
11/30	Michigan St	DNP										
12/3	Syracuse	DNP										
12/7	Boston	DNP										
12/11	Marquette	2	0-1	0-1	0-0	0-0-0	0	0	0	0	0	0
12/18	vs Georgia	2	0-0	0-0	0-0	0-0-0	0	0	0	0	0	0
12/21	@ Florida St	DNP										
12/27	Jacksonville	2	1-1	0-0	0-0	1-0-1	0	0	0	0	0	2
12/30	Miami	DNP										
1/3	@ BC	10	1-2	0-0	0-0	0-1-1	2	0	0	0	0	2
1/7	@ UNC	6	1-1	0-0	0-0	0-0-0	1	0	1	0	0	2
1/10	Georgia Tech	3	0-0	0-0	0-0	0-0-0	1	0	1	0	0	0
1/14	@ Syracuse	DNP										
1/17	Florida St	2	0-0	0-0	0-0	0-1-1	0	0	0	0	0	0
1/21	BC	1	0-0	0-0	0-0	0-1-1	0	0	0	0	0	0
1/24	@ NC St	DNP										
1/28	Louisville	DNP										
2/4	Wake Forest	16	2-4	0-0	0-0	2-2-4	1	0	0	0	0	4
2/8	@ GT	6	0-1	0-0	0-0	0-0-0	2	0	0	1	0	0
2/11	VT	8	0-1	0-0	0-0	1-0-1	3	0	0	0	0	0
2/14	@ Duke											
2/18	@ Virginia											
2/22	UNC											
2/25	@ Wake Forest											
	Pitt											
3/1 3/4	@ Clemson											

ZONA'S OVERALL CAREER STATISTICS

SEASON	TEAM	GP-GS	MIN/AVG	FG-FGA	FG%	3FG-3FGA	3FG%	FT-FTA	FT%	OFF	DEF	TOT	AVG	PF-FO	A	то	BLK	STL	PTS	AVG
2020-21	ND	15-1	75/5.0	5-20	.250	0-3	.000	3-6	.500	11	11	22	1.5	11-0	4	0	3	2	13	0.9
2021-22	ND	8-0	19/2.3	1-2	.500	0-0	.000	4-5	.800	1	6	7	0.9	2-0	0	1	3	1	6	0.8
2022-23	ND	14-0	63/4.5	5-11	.455	0-1	.000	0-0	.000	4	6	10	0.7	10-0	1	3	1	1	10	0.7
TOTA	AL	37-1	157/4.2	11-33	.333	0-4	.000	7-11	.636	16	23	39	1.1	23-0	5	4	7	4	29	8.0

NOTDE DAME DECODED A				mol I.	TWILL IN	DTRE DA						
NOTRE DAME RECORED A	Scar) n	ponent	Date	Note	NOTRE DAME HA	D	Onr	ot.	Data	Dlavor	(+>+
1-Point win	Score 73-7.		ponent Georgia Tech (OT)	Date 1/10/23	note	5 double fours	orerc	Opponer		Date 2/8/23	Player Ven-Allen Lubin	Stat 13
20-Point win	78-5		tsburgh	3/5/22		5 double-figure so	orers	at Georgi	a iecn	2/8/23	Ven-Allen Lubin Nate Laszewski	13 16
Consecutive 20-Point wins	79-5		ke Forest	2/2/21							Cormac Ryan	13
consecutive 25 Former Wills	84-5		Pittsburgh	1/30/21							Marcus Hammond	10
30-Point win	90-5		orgia Tech	2/26/22							Dane Goodwin	14
30-Point ACC win	90-5	6 Ge	orgia Tech	2/26/22		6 double-figure sco	orers	Boston C	ollege (OT)	2/16/22	Dane Goodwin	23
40-Point win	92-4		attle	11/16/16					<i>y</i> . ,		Blake Wesley	18
50-Point win	107-		rth Carolina A&T	12/4/16	&						Nate Laszewski	16
30-Point loss	59-1		North Carolina	3/10/21	#						Paul Atkinson Jr.	13
15-Point rally	93-8		Duke	2/9/21							Prentiss Hubb	13
20-Point rally	71-6		Virginia Tech (2nd half) Rutgers (Atkinson Jr. lay up, 1.4)	3/17/18	#	7			h 40T	43/4/46	Cormac Ryan	12
last-second shot win last-10-second win	89-8° 79-7		Rudgers (Atkinson Jr. 1ay up, 1.4) Radford (Ryan layup 9.5 sec)	3/16/22 11/10/22	\$	7 double-figure sco	rers &	North Car	olina A&I	12/4/16	V.J. Beachem	19
overtime game	73-7		Georgia Tech (OT)	1/10/23							Matt Ryan Matt Farrell	17 15
multi-overtime game	89-8		Rutgers (20T)	3/16/22	\$						Steve Vasturia	13
overtime victory	73-7.		Georgia Tech (OT)	1/10/23	4						T.J. Gibbs	12
5-game win streak	5 gar		/10/22 to present								Rex Pflueger	10
10-game win streak			/26/14 through 1/5/15								Bonzie Colson	10
15-game win streak	18 ga	ames 12,	/31/53 through 3/9/54			4 players score 15	points	Ohio Sta	te	12/8/20	Prentiss Hubb	26
5-game loss streak	7	2/1	16/19 through 3/12/19			. ,					Nate Laszewski	17
win over a ranked team	70-5	2 #20	0/20 Michigan St	11/30/22							Dane Goodwin	16
											Cormac Ryan	15
NOTRE DAME SHOT						2 double-figure rel	oounders	Detroit N	Легсу	12/6/20	Nate Laszewski	11
		FGM-FGA	A Opponent	Date	Note			_	_		Dane Goodwin	10
55% on FGs		31-56	Bowling Green	11/22/22		2 players with 10	or more assists	Chicago :	State	11/26/12	Eric Atkins	11
55% on FGs, consecutive games		32-58	at Duke	2/9/21		2.1 11.5		F - 1 - 1	D. I.	11/26/20	Jerian Grant	10
coo/ FC		32-64	at Georgia Tech	2/6/21		3 players with 5 or	more assists	Fairleigh	Dickinson	11/26/29		5
60% on FGs		33-55	Youngstown State	11/13/22							Rex Pflueger	5 5
65% on FGs		35-53	at Boston College	2/21/15		2 players with dou	bla daublac	at NC Sta	ata	2/5/22	Prentiss Hubb Paul Atkinson Jr.	5 15 pts, 10 reb
65% on FGs, first half	.667	18-27 14-24	Georgia Tech	2/26/22		2 players with dot	nie-dodnies	at INC 3to	ile	2/3/22	Dane Goodwin	12 pts, 10 reb
55% on 3FGs (10+ att) 60% on 3FGs (10+ att)		10-16	Pittsburgh vs. Alabama	3/5/22 3/18/22	\$	3 players with dou	hle-doubles	High Poir	nt	11/16/21	Paul Atkinson Jr.	19 pts, 10 reb
70% on 3FGs (10+ att)		15-21	at Florida State	1/18/17	Ş	5 players with doc	DIC GOUDICS	riigiri oii	TC .	11/10/21	Nate Laszewski	10 pts, 16 reb
90% on FTs (10+ att)	.933		at Georgia Tech	2/8/23							Dane Goodwin	12 pts, 11 reb
100% on FTs (10+ att)	1.000		North Carolina A&T	12/4/16		2 players with 5 or	more 3FGM	at Syracı	ıse	1/30/21	Prentiss Hubb	5-7
10070 011113 (10 1 411)	1.000		Trotal carolina rica	12/ 1/ 10		. ,		,			Cormac Ryan	5-6
NOTRE DAME						3 players with 3 or	more 3FGM	at Lousiv	rille	1/22/22	Blake Wesley	3-4
	Pts	ND-Opp	Opponent	Date	Note						Prentiss Hubb	3-5
Scored 100 points		110-71	Detroit Mercy	12/10/19	Hote						Dane Goodwin	3-5
Scored 110 points		110-71	Detroit Mercy	12/10/19							Trey Wertz	3-3
Scored 100 points on the road	103	103-84	at Providence	2/21/09		2 30-point scorers		Villanov	a	2/28/11	Ben Hansbrough	30
Scored 100 points at a neutral site	100	100-77	vs. Houston	3/12/78	\$	2.20		0 1:	6	11/22/22	Tim Abromaitis	30
Scored 100 points and lost	106	106-119	vs. Houston	3/20/71	\$	2 20-point scorers		Bowling	Green	11/22/22	Nate Laszewski	22
Allowed 100 points		59-101	vs. North Carolina	3/10/21	#	2.20 point coorer		at Syracı	100	1/4/20	JJ Starling	23 28
Scored less than 50 points		40-50	at Virginia (OT)	2/11/20		3 20-point scorers		at SyldCl	126	1/4/20	John Mooney Prentiss Hubb	20
Allowed less than 40 points		82-39	Binghamton	11/14/14							T.J. Gibbs	21
Allowed less than 50 points		59-43	Jacksonville	12/27/22		A player ejected		St Franc	is Brooklyn	12/3/17	Bonzie Colson	Flagrant 2 elbov
M. J. 40 FC		Md-Att	Opponent	Date	Note	A coach ejected			,	12/3/17	Mike Brey	riagiant 2 cibov
Made 40 FGs		41-59	Detroit Mercy	12/10/19		71 couch ejecteu		Jt. Hund	.is brookly ii	12/3/17	Willie Bicy	
Made 10 or more 3FGs Made 15 or more 3FGs		15-37	at Syarcuse	1/14/23								
Made 15 or more 3FGs in consecutive		15-37	at Syracuse	1/14/23		AN OPPOSING P	LAYER HAD					
games		20-39	Detroit Mercy	12/10/19			Stat		Player	Oppone	ent	Date
M. J. 10 3EC. : 1 JC		15-39	UCLA	12/14/19		25+ points			See 30	. ۲۲۰۰۱		
Made 10 3FGs in a half		10-18	Miami (FL) First Half	2/23/20	0	30+ points	33		Grant Basile	Virginia	Tech	2/11/23
Made 20 3FGs	.513		Detroit Mercy	12/10/19	&	35+ points	46		Jerome Robinson	Boston	College	2/6/18
Made 30 free throws	94.7%	36-38	UIC	11/6/18		40+ points	46		Jerome Robinson	Boston	College	2/6/18
Had 15 or more assists in 1st half Had 15 or more assists in 2nd half	15 16		at Syracuse Detroit Mercy	2/20/21 12/10/19		45+ points	46		Jerome Robinsoin	Boston	College	2/6/18
Had 20 or more assists	21		at Syracuse	1/14/23		50+ points	52		Marshon Brooks	Provide		2/23/11
Had 25 or more assists	26		at Syracuse at Syracuse	1/14/23		16 rebounds	16		Matthew Cleveland			1/17/23
Had 30 or more assists	33		Detroit Mercy	12/10/19	&	20 rebounds	22	4 1	DeJuan Blair	Pittsbur	gh	1/31/09
Had 15 offensive rebounds	19		High Point	11/16/21	~	2 players w/	11 points, 1		Yann Faarell	St. Bona	aventure	11/25/22
Had 20 offensive rebounds	22		Marshall	11/15/19		double-double	14 points, 1		Chad Venning			
Had 25 offensive rebounds	26		Louisville (2 OT)	1/16/18	&	a triple-double	18 pts, 10 re		Marcus Williams	Connec		2/21/06
Had 45 total rebounds	54		High Point	11/16/21		20 pts, 10 reb	29 pts, 14 re		Quinten Post	Boston	-	1/21/23
Had 50 total rebounds	54		High Point	11/16/21		20 pts, 20 reb 10 assists	23 pts, 22 re 10	:N	DeJuan Blair Markell Johnson	Pittsbur at NC St		1/31/09 2/3/18
Doubled opponent rebound total	34/15		Bellarmine	12/23/20		10 assists 10 blocks	10		Hasheem Thabeet	Connec		2/3/18 1/5/08
Allowed zero offensive rebounds	0		Bellarmine	12/23/20	&	10 blocks 10 steals	10		Mark Macon	Temple		1/29/89
Committed 5 turnovers or less	4		Wake Forest	2/4/23		10 300013	11		mant macon	icilibic		1127107
Committed 25 turnovers	26		at Villanova	2/8/00								
Forced 15 turnovers	17		Jacksonville	12/27/22								
	21			11/21/2019								
Forced 20 turnovers												
	30	D	New Hampshire	11/16/01	::\							

LAST TIME A PLAYER ...

AN IRISH PLAYER HA	ιD			
	Stat	Player	Opponent	Date
20 or more pts in a half	20 (1st)	Nate Laszewski	Virginia Tech	2/11/23
20 or more pts in 1st half	20	Nate Laszewski	Virginia Tech	2/11/23
20 or more pts in 2nd half	23	Prentiss Hubb	at Boston College	2/27/21
25-29 points		See 30		
30-39 points	33	Nate Laszewski	Virginia Tech	2/11/23
40-49 points	40	Luke Harangody	at Louisville	2/28/08
50+ points	52	Austin Carr	vs. TCU	3/13/71
15-19 rebounds	17	Paul Atkinson Jr.	Syracuse	2/23/22
20+ rebounds	20	John Mooney	Clemson	3/6/19
a double-double off the bench	16 pts, 10 reb	Nate Laszewski	at Miami	1/24/21
consecutive double-doubles	28 pts, 12 reb	Nate Laszewski	Radford	11/10/22
addic addics	14 pts, 10 reb		Youngstown St	11/13/22
	18 pts, 10 reb		Southern Indiana	11/16/22
guard double-double	10 pts, 10 reb	Dane Goodwin	Louisville	1/28/23
12 consecutive double-doubles	12	John Mooney	FDU, MD, BC, Det Mercy, UCLA, Indiana, AA&M, Syracuse, NC State, Lville, at GT, Syracuse	11/26/19 - 1/22/20
a triple-double	24 pts, 11 ast, 11 stls	Chris Thomas &	New Hampshire	11/16/01
20 pts, 10 reb	28 pts, 12 reb	Nate Laszewski	Radford	11/10/22
25 pts, 15 reb	28 pts, 16 reb	John Mooney	Marshall	11/15/19
20 pts, 20 reb	25 pts, 20 reb	Troy Murphy	at Seton Hall	1/8/01
20 pts, 10 ast	22 pts, 10 ast	Matt Farrell	vs. Purdue	12/17/16
10+ assists	10	Prentiss Hubb	Syracuse	2/23/22
5-9 blocks	5	Juwan Durham	Alabama A&M	12/29/19
10+ blocks	11	Jordan Cornette	Belmont	11/17/02
5-9 steals	6	Rex Pflueger	Toledo (OT)	11/21/19
10+ steals	11	Chris Thomas	New Hampshire	11/16/01
10+ offensive rebounds	11	Martinas Geben #	Louisville (20T)	1/13/16
6 3FGs	6-9	Nate Laszewski	Virginia Tech	2/11/23
7 3FGs	7-9	Nate Laszewski	Boston College	1/21/23
8 3FGs	8-15	Colin Falls	vs. Syracuse	3/8/07
9 3FGs	9-13	Tim Abromaitis	Villanova	2/28/11
10 3FGs	10-12	Matt Farrell	at Boston College	2/17/18
5 consecutive 3FGs without a miss	6 (went 6-6)	Cormac Ryan	#20 Michigan St	11/30/22
9 consecutive 3FGs without a miss	9-9	Matt Farrell	at Boston College	2/17/18
2 consecutive 20-pt games	20	Nate Laszewski	vs Georgia	12/18/22
	20		Marquette	12/11/22
3 consecutive 20-pt games	27	Bonzie Colson	Wake Forest	2/7/17
	33		Florida State	2/11/17
	20		at Boston College	2/14/17
4 consecutive 20-pt games	32	Ben Hansbrough (5)	Providence	2/23/11
	21		Seton Hall	2/26/11
	30		Villanova	2/28/11
	21		Connecticut	3/5/11
	22		Cincinnati	3/10/11
fouled out	5	Dom Campbell	at North Carolina	1/7/23

NOTRE DAME HIGHS

Notre Dame - Game Highs			
POINTS	88		Youngstown St. (11/13/202
	87		Virginia Tech (02/11/2023)
	82		at NC State (01/24/2023)
	82		Bowling Green (11/22/2022
	82		Southern Ind. (11/16/2022)
FIELD GOALS MADE	34		Virginia Tech (02/11/2023)
	33		Youngstown St. (11/13/202
FIELD GOAL ATTEMPTS	71		Wake Forest (02/04/2023)
	67		Florida St. (01/17/2023)
FIELD GOAL PERCENTAGE	.600	(33-55)	Youngstown St. (11/13/202
	.554	(31-56)	Bowling Green (11/22/2022
3 PT FG MADE	15		at Syracuse (01/14/2023)
	13		Virginia Tech (02/11/2023)
3 PT FG ATTEMPTS	38		at Syracuse (01/14/2023)
	33		Syracuse (12/03/2022)
3 PT FG PERCENTAGE	.533	(8-15)	Youngstown St. (11/13/202
	.529	(9-17)	Boston U. (12/07/2022)
FREE THROWS MADE	23		Southern Ind. (11/16/2022)
	21		Radford (11/10/2022)
FREE THROW ATTEMPTS	28		Southern Ind. (11/16/2022)
	25		Radford (11/10/2022)
FREE THROW PERCENTAGE	.933	(14-15)	at Georgia Tech (02/08/20)
	.933	(14-15)	Youngstown St. (11/13/202
REBOUNDS	41		at NC State (01/24/2023)
	37		Syracuse (12/03/2022)
ASSISTS	21		at Syracuse (01/14/2023)
	16		Louisville (01/28/2023)
	16		Bowling Green (11/22/2022
STEALS	10		Boston College (01/21/202
	8		Boston U. (12/07/2022)
BLOCKED SHOTS	6		Georgia Tech (01/10/2023)
	6		Boston U. (12/07/2022)
TURNOVERS	17		Miami (FL) (12/30/2022)
	15		at NC State (01/24/2023)
	15		vs Georgia (N) (12/18/2022
FOULS	19		Virginia Tech (02/11/2023)
	19		at Syracuse (01/14/2023)

OPPONENT HIGHS

POINTS	93		Virginia Tech (02/11/2023)
	85		at NC State (01/24/2023)
	84		Boston College (01/21/2023)
	84		Florida St. (01/17/2023)
	81		Wake Forest (02/04/2023)
	81		at North Carolina (01/07/2023)
	81		Youngstown St. (11/13/2022)
FIELD GOALS MADE	33		Youngstown St. (11/13/2022)
	32		Virginia Tech (02/11/2023)
	32		Marquette (12/11/2022)
FIELD GOAL ATTEMPTS	68		at NC State (01/24/2023)
	67		Marquette (12/11/2022)
FIELD GOAL PERCENTAGE	.571		Virginia Tech (02/11/2023)
	.569		Boston College (01/21/2023)
3 PT FG MADE	14		Wake Forest (02/04/2023)
	12		Boston U. (12/07/2022)
3 PT FG ATTEMPTS	30		Wake Forest (02/04/2023)
	29		Boston U. (12/07/2022)
3 PT FG PERCENTAGE	.579		
	.467		
FREE THROWS MADE	23		at NC State (01/24/2023)
	23		Florida St. (01/17/2023)
FREE THROW ATTEMPTS	29		Florida St. (01/17/2023)
	27		at NC State (01/24/2023)
FREE THROW PERCENTAGE	1.000	(6-6)	Michigan St. (11/30/2022)
	1.000	(1-1)	Lipscomb (11/18/2022)
REBOUNDS	45		at North Carolina (01/07/2023)
	42		Florida St. (01/17/2023)
	42		Georgia Tech (01/10/2023)
ASSISTS	20		Boston College (01/21/2023)
	20		at Syracuse (01/14/2023)
STEALS	11		Miami (FL) (12/30/2022)
	9		at NC State (01/24/2023)
BLOCKED SHOTS	6		Wake Forest (02/04/2023)
	6		Florida St. (01/17/2023)
	6		at Syracuse (01/14/2023)
	6		at North Carolina (01/07/2023)
TURNOVERS	17		Jacksonville (12/27/2022)
	14		Wake Forest (02/04/2023)
	14		Georgia Tech (01/10/2023)
	14		vs Georgia (N) (12/18/2022)

NOTRE DAME LOWS

POINTS	51		vs St. Bonaventure (N) (11/25/2022)
	59		Jacksonville (12/27/2022)
	61		Syracuse (12/03/2022)
	62		vs Georgia (N) (12/18/2022)
	63		at Boston College (01/03/2023)
FIELD GOALS MADE	19		vs St. Bonaventure (N) (11/25/2022)
	23		at Georgia Tech (02/08/2023)
	23		Boston College (01/21/2023)
	23		vs Georgia (N) (12/18/2022)
	23		Marquette (12/11/2022)
	23		Syracuse (12/03/2022)
FIELD GOAL ATTEMPTS	48		Radford (11/10/2022)
	53		Boston College (01/21/2023)
	53		Boston U. (12/07/2022)
	53		Southern Ind. (11/16/2022)
FIELD GOAL PERCENTAGE	.345	(19-55)	vs St. Bonaventure (N) (11/25/2022)
	.380	(27-71)	Wake Forest (02/04/2023)
3 PT FG MADE	2		vs St. Bonaventure (N) (11/25/2022)
	4		Wake Forest (02/04/2023)
3 PT FG ATTEMPTS	15		Youngstown St. (11/13/2022)
	17		Boston U. (12/07/2022)
	17		vs St. Bonaventure (N) (11/25/2022)
3 PT FG PERCENTAGE	.118	(2-17)	vs St. Bonaventure (N) (11/25/2022)
	.190	(4-21)	Wake Forest (02/04/2023)
FREE THROWS MADE	2		Jacksonville (12/27/2022)
	4 4		at Syracuse (01/14/2023)
	4		Syracuse (12/03/2022) Lipscomb (11/18/2022)
FREE THROW ATTEMPTS	4		Jacksonville (12/27/2022)
FREE INKOW ATTEMPTS	5		at Syracuse (01/14/2023)
	5		Syracuse (12/03/2022)
	5		Lipscomb (11/18/2022)
FREE THROW PERCENTAGE	.500	(7-14)	at North Carolina (01/07/2023)
	.500	(5-10)	at Boston College (01/03/2023)
	.500	(2-4)	Jacksonville (12/27/2022)
REBOUNDS	24	(= .,	Lipscomb (11/18/2022)
	25		Boston College (01/21/2023)
	25		vs Georgia (N) (12/18/2022)
ASSISTS	6		vs St. Bonaventure (N) (11/25/2022)
	10		Wake Forest (02/04/2023)
	10		Florida St. (01/17/2023)
	10		at Boston College (01/03/2023)
STEALS	1		Virginia Tech (02/11/2023)
	1		at NC State (01/24/2023)
	1		Marquette (12/11/2022)
BLOCKED SHOTS	0		Louisville (01/28/2023)
	0		Florida St. (01/17/2023)
TURNOVERS	3		Louisville (01/28/2023)
	4		Wake Forest (02/04/2023)
	4		Florida St. (01/17/2023)
FOULS	6		Syracuse (12/03/2022)
	6		Lipscomb (11/18/2022)

OPPONENT LOWS

POINTS	43		Jacksonville (12/27/2022)
	52		Michigan St. (11/30/2022)
	62		Louisville (01/28/2023)
	62		Syracuse (12/03/2022)
	63		vs St. Bonaventure (N) (11/25/2022)
FIELD GOALS MADE	17		Jacksonville (12/27/2022)
	21		Michigan St. (11/30/2022)
FIELD GOAL ATTEMPTS	49		Jacksonville (12/27/2022)
	51		Boston College (01/21/2023)
FIELD GOAL PERCENTAGE	.347	(17-49)	Jacksonville (12/27/2022)
	.389	(21-54)	Michigan St. (11/30/2022)
3 PT FG MADE	2		at Boston College (01/03/2023)
	3		Syracuse (12/03/2022)
3 PT FG ATTEMPTS	12		at Boston College (01/03/2023)
	12		Michigan St. (11/30/2022)
3 PT FG PERCENTAGE	.167	(3-18)	Syracuse (12/03/2022)
	.167	(2-12)	at Boston College (01/03/2023)
FREE THROWS MADE	1	(=,	Lipscomb (11/18/2022)
	3		Syracuse (12/03/2022)
FREE THROW ATTEMPTS	1		Lipscomb (11/18/2022)
	4		Syracuse (12/03/2022)
FREE THROW PERCENTAGE	.571	(4-7)	Louisville (01/28/2023)
	.579		at North Carolina (01/07/2023)
REBOUNDS	24	(== ==)	Youngstown St. (11/13/2022)
	29		Virginia Tech (02/11/2023)
	29		at Florida St. (12/21/2022)
	29		Michigan St. (11/30/2022)
	29		Radford (11/10/2022)
ASSISTS	6		Jacksonville (12/27/2022)
	8		Michigan St. (11/30/2022)
	8		Bowling Green (11/22/2022)
STEALS	0		Florida St. (01/17/2023)
	1		Wake Forest (02/04/2023)
	1		at Syracuse (01/14/2023)
	1		at Boston College (01/03/2023)
BLOCKED SHOTS	0		Syracuse (12/03/2022)
	0		Southern Ind. (11/16/2022)
TURNOVERS	2		at NC State (01/24/2023)
	3		Marguette (12/11/2022)
FOULS	9		at Florida St. (12/21/2022)
	9		Syracuse (12/03/2022)

NOTRE DAME INDIVIDUAL HIGHS

Notre Dame - Individual Game Highs			
POINTS	33		Nate Laszewski vs Virginia Tech (02/11/2023)
	29		Nate Laszewski vs Boston College (01/21/2023)
	28		Nate Laszewski vs Radford (11/10/2022)
	24		Dane Goodwin vs Lipscomb (11/18/2022)
	23		Cormac Ryan vs Michigan St. (11/30/2022)
	23		JJ Starling vs Bowling Green (11/22/2022)
FIELD GOALS MADE	12		Nate Laszewski vs Virginia Tech (02/11/2023)
	10		JJ Starling vs Bowling Green (11/22/2022)
FIELD GOAL ATTEMPTS	17		Nate Laszewski vs Virginia Tech (02/11/2023)
	17		Marcus Hammond vs Florida St. (01/17/2023)
FIELD GOAL PERCENTAGE (min 5 made)	.909	(10-11)	JJ Starling vs Bowling Green (11/22/2022)
	.857	(6-7)	Ven-Allen Lubin at Georgia Tech (02/08/2023)
	.857	(6-7)	Cormac Ryan vs Boston U. (12/07/2022)
3 PT FG MADE	7		Nate Laszewski vs Boston College (01/21/2023)
	6		Nate Laszewski vs Virginia Tech (02/11/2023)
	6		Cormac Ryan vs Michigan St. (11/30/2022)
	6		Dane Goodwin vs Lipscomb (11/18/2022)
3 PT FG ATTEMPTS	12		Marcus Hammond vs Florida St. (01/17/2023)
	9		Nate Laszewski vs Virginia Tech (02/11/2023)
	9		Cormac Ryan vs Virginia Tech (02/11/2023)
	9		Nate Laszewski vs Wake Forest (02/04/2023)
	9		Nate Laszewski vs Boston College (01/21/2023)
	9		Dane Goodwin at Syracuse (01/14/2023)
	9		Trey Wertz vs Syracuse (12/03/2022)
	9		Trey Wertz vs Southern Ind. (11/16/2022)
3 PT FG PERCENTAGE (min 2 made)	1.000	(4-4)	Cormac Ryan vs Boston U. (12/07/2022)
	.857	(6-7)	Cormac Ryan vs Michigan St. (11/30/2022)
FREE THROWS MADE	12		Nate Laszewski vs Radford (11/10/2022)
	7		Cormac Ryan vs Southern Ind. (11/16/2022)
FREE THROW ATTEMPTS	15		Nate Laszewski vs Radford (11/10/2022)
	8		Cormac Ryan vs Southern Ind. (11/16/2022)
FREE THROW PERCENTAGE (min 3 made)	1.000	(6-6)	Cormac Ryan at Georgia Tech (02/08/2023)
	1.000	(6-6)	Nate Laszewski vs Boston College (01/21/2023)
	1.000	(6-6)	JJ Starling vs Boston U. (12/07/2022)
	1.000	(6-6)	Nate Laszewski vs Bowling Green (11/22/2022)
	1.000	(6-6)	Cormac Ryan vs Youngstown St. (11/13/2022)
	1.000	(6-6)	Dane Goodwin vs Radford (11/10/2022)
	1.000	(4-4)	Nate Laszewski at Georgia Tech (02/08/2023)
	1.000	(4-4)	Trey Wertz at NC State (01/24/2023)
	1.000	(4-4)	JJ Starling at NC State (01/24/2023)
	1.000	(4-4)	Trey Wertz vs Florida St. (01/17/2023)
	1.000	(4-4)	JJ Starling at Florida St. (12/21/2022)
	1.000	(4-4)	Nate Laszewski vs Lipscomb (11/18/2022)
	1.000	(3-3)	Dane Goodwin at Georgia Tech (02/08/2023)
	1.000	(3-3)	Nate Laszewski vs Youngstown St. (11/13/2022)
REBOUNDS	13		Ven-Allen Lubin vs St. Bonaventure (N) (11/25/2022)

Notre	Dame	Individual	Game	Highs

BLOCKED SHOTS	3	Ven-Allen Lubin vs Boston U. (12/07/2022)
	2	Ven-Allen Lubin at NC State (01/24/2023)
	2	Cormac Ryan at Syracuse (01/14/2023)
	2	Cormac Ryan vs Georgia Tech (01/10/2023)
	2	Ven-Allen Lubin vs Miami (FL) (12/30/2022)
	2	Nate Laszewski at Florida St. (12/21/2022)
	2	Ven-Allen Lubin vs Georgia (N) (12/18/2022)
	2	JJ Starling vs Marquette (12/11/2022)
	2	Dane Goodwin vs Boston U. (12/07/2022)
	2	JJ Starling vs Michigan St. (11/30/2022)
	2	Dane Goodwin vs Bowling Green (11/22/2022)
	2	Nate Laszewski vs Lipscomb (11/18/2022)
	2	Nate Laszewski vs Southern Ind. (11/16/2022)
	2	Ven-Allen Lubin vs Youngstown St. (11/13/2022)
TURNOVERS	5	Trey Wertz at NC State (01/24/2023)
	5	Trey Wertz vs Miami (FL) (12/30/2022)
FOULS	5	Dom Campbell at North Carolina (01/07/2023)
	5	Dane Goodwin vs Georgia (N) (12/18/2022)

OPPONENT INDIVIDUAL HIGHS

Opponent - Individual Game Highs			
POINTS	33		Grant Basile vs Virginia Tech (02/11/2023)
	29		Quinten Post vs Boston College (01/21/2023)
	28		Damari Monsanto vs Wake Forest (02/04/2023)
	28		Jarkel Joiner at NC State (01/24/2023)
	27		Adrian Nelson vs Youngstown St. (11/13/2022)
FIELD GOALS MADE	13		Grant Basile vs Virginia Tech (02/11/2023)
	12		Adrian Nelson vs Youngstown St. (11/13/2022)
FIELD GOAL ATTEMPTS	20		Kam Jones vs Marquette (12/11/2022)
	19		Grant Basile vs Virginia Tech (02/11/2023)
FIELD GOAL PERCENTAGE (min 5 made)	1.000	(9-9)	Braelen Bridges vs Georgia (N) (12/18/2022)
	1.000	(6-6)	Matthew-Alexander Moncrieffe vs Georgia (N) (12/18/2022)
3 PT FG MADE	8		Damari Monsanto vs Wake Forest (02/04/2023)
	5		Chris Bell at Syracuse (01/14/2023)
	5		Nijel Pack vs Miami (FL) (12/30/2022)
	5		Ethan Brittain-Watts vs Boston U. (12/07/2022)
	5		Trevor Lakes vs Southern Ind. (11/16/2022)
3 PT FG ATTEMPTS	13		Damari Monsanto vs Wake Forest (02/04/2023)
	12		Kam Jones vs Marquette (12/11/2022)
3 PT FG PERCENTAGE (min 2 made)	1.000	(2-2)	Bobi Klintman vs Wake Forest (02/04/2023)
	1.000	(2-2)	Kamari Lands vs Louisville (01/28/2023)
	1.000	(2-2)	Anthony Morales vs Boston U. (12/07/2022)
FREE THROWS MADE	11	(2 2)	Terquavion Smith at NC State (01/24/2023)
THEE THROWS PLADE	8		Jarkel Joiner at NC State (01/24/2023)
	8		Jalen Warley vs Florida St. (01/17/2023)
	8		Judah Mintz at Syracuse (01/14/2023)
FREE THROW ATTEMPTS	13		Terguavion Smith at NC State (01/24/2023)
TREE TIMOW ATTEMPTS	10		Jalen Warley vs Florida St. (01/17/2023)
	10		Judah Mintz at Syracuse (01/14/2023)
FREE THROW PERCENTAGE (min 3 made)	1.000	(8-8)	Jarkel Joiner at NC State (01/24/2023)
FREE THROW PERCENTAGE (IIIII 3 IIIade)	1.000	(7-7)	Isaiah Wong vs Miami (FL) (12/30/2022)
	1.000	(6-6)	Tyree Appleby vs Wake Forest (02/04/2023)
	1.000	(6-6)	Olivier-Maxence Prosper vs Marquette (12/11/2022)
	1.000	(6-6)	Gary Solomon vs Southern Ind. (11/16/2022)
	1.000	(5-5)	Ouinten Post vs Boston College (01/21/2023)
	1.000	(5-5)	Caleb Mills vs Florida St. (01/17/2023)
	1.000	(5-5)	Jabri Abdur-Rahim vs Georgia (N) (12/18/2022)
	1.000	(4-4)	Grant Basile vs Virginia Tech (02/11/2023)
	1.000	(4-4)	Makai Ashton-Langford vs Boston College (01/21/2023)
	1.000	(4-4)	Darin Green Jr. vs Florida St. (01/17/2023)
	1.000	(4-4)	Gyasi Powell vs Jacksonville (12/27/2022)
	1.000	(4-4)	Caleb Mills at Florida St. (12/21/2022)
	1.000	(4-4)	Justin Hill vs Georgia (N) (12/18/2022)
	1.000	(4-4)	A.J. Hoggard vs Michigan St. (11/30/2022)
	1.000	(4-4)	Kyrell Luc vs St. Bonaventure (N) (11/25/2022)
	1.000	(4-4)	Samari Curtis vs Bowling Green (11/22/2022)
	1.000	(3-3)	Sean Pedulla vs Virginia Tech (02/11/2023)
	1.000	(3-3)	MI Collins vs Virginia Tech (02/11/2023)
	1.000	(3-3)	Dallan "Deebo" Coleman at Georgia Tech (02/08/2023)
REBOUNDS	1.000	(3-3)	Oso Ighodaro vs Marquette (12/11/2022)
	18		
KEBOUNDS	10		
REBOUNDS	16		Matthew Cleveland vs Florida St. (01/17/2023)
ASSISTS	16 16		Jesse Edwards vs Syracuse (12/03/2022) Justyn Mutts vs Virginia Tech (02/11/2023)

STEALS	3	Terquavion Smith at NC State (01/24/2023)
	3	DeMarr Langford Jr. vs Boston College (01/21/2023)
	3	Miles Kelly vs Georgia Tech (01/10/2023)
	3	RJ Davis at North Carolina (01/07/2023)
	3	Nijel Pack vs Miami (FL) (12/30/2022)
	3	Kevion Nolan vs Jacksonville (12/27/2022)
	3	Terry Roberts vs Georgia (N) (12/18/2022)
	3	Judah Mintz vs Syracuse (12/03/2022)
	3	Isaiah Swope vs Southern Ind. (11/16/2022)
BLOCKED SHOTS	4	Jesse Edwards at Syracuse (01/14/2023)
	4	Ja'von Franklin vs Georgia Tech (01/10/2023)
TURNOVERS	5	Samari Curtis vs Bowling Green (11/22/2022)
	4	Jae'Lyn Withers vs Louisville (01/28/2023)
	4	Quinten Post vs Boston College (01/21/2023)
	4	Deivon Smith vs Georgia Tech (01/10/2023)
	4	Miles Kelly vs Georgia Tech (01/10/2023)
	4	Braelen Bridges vs Georgia (N) (12/18/2022)
	4	Nevin Zink vs Boston U. (12/07/2022)
FOULS	5 }	Jaeden Zackery vs Boston College (01/21/2023)
	5	Barry Evans vs St. Bonaventure (N) (11/25/2022)
	5	Gary Solomon vs Southern Ind. (11/16/2022)
	5	Onyebuchi Ezeakudo vs Radford (11/10/2022)

FT%
d FG%
3PT%
FT%
u FG%
3PT%
FT%

NC44

GAME

Nov. 13, 2022

2

Purcell Pavilion (South Bend, IN)

Youngstown St. at Notre Dame

Officials: Ted Valentine, Lee Cassell, Lamar Simpson

Youn	gstown St 81		Re	cord: 2-	1													
				FG	3P	FT	Re	bou	ınds	Fo	uls	ΤP	AS	τ0	ОТ.	Blo	cks	
NO.	Name		Min	M-A	M-A	M-A	OR	DR	TOT	PF	FD	IP	AS	10	51	BS	BA	+/-
1	Adrian Nelson	F	34:29	12-18	2-4	1-1	3	7	10	2	1	27	1	0	0	2	0	-2
2	Malek Green	F	23:35	3-8	1-4	0-1	1	3	4	2	1	7	0	1	0	0	0	-10
5	Dwayne Cohill	G	32:57	7-13	1-2	3-4	0	0	0	2	4	18	6	2	0	1	1	3
22	Shemar Rathan-Mayes	G	18:24	2-3	0-1	0-0	0	0	0	1	0	4	3	0	1	0	0	2
32	Garrett Covington	G	24:05	1-3	1-3	2-2	0	2	2	1	2	5	2	1	1	0	0	-9
3	Bryce McBride		15:14	1-5	1-3	2-2	0	0	0	2	3	5	0	1	1	0	0	-7
10	John Lovelace, Jr.		13:46	2-2	0-0	0-0	1	0	1	3	0	4	0	2	1	0	0	-10
0	Brandon Rush		16:50	4-11	1-4	0-0	0	0	0	2	0	9	0	0	1	0	2	0
15	Myles Hunter		03:25	0-0	0-0	0-0	0	0	0	1	0	0	2	0	0	0	0	-2
11	Will Dunn		17:15	1-2	0-1	0-0	2	1	3	1	0	2	0	2	1	1	0	0
Tear	n						1	3	4			0		0				
Tota	ls			33-65	7-22	8-10	8	16	24	17	11	81	14	9	6	4	3	-7

YOUNGSTOWN ST, 81

(RV) NOTRE DAME, 88

52.9% 30.8% 100% 50.8% 31.8% 80.0% 2nd FG% 18-34 3PT% FT% 6M FG% 3PT% FT% 4-13 5-5 33-65 7-22 8-10

Notre	Dame - 88	Re	cord: 2-	0													
			FG	3P	FT	Re	bou	nds	Fo	uls	TP	40	то	от	Blo	cks	+/-
NO.	Name	Min	M-A	M-A	M-A	OR	DR	TOT	PF	FD	11-	AS	10	31	BS	BA	+/-
14	Nate Laszewski F	37:38	5-8	1-1	3-3	1	9	10	2	6	14	0	2	0	1	2	5
1	JJ Starling G	37:16	6-13	3-4	2-3	1	3	4	2	3	17	1	2	0	0	1	6
3	Trey Wertz G	31:04	6-9	1-4	2-2	0	3	3	2	1	15	3	2	2	0	0	10
5	Cormac Ryan G	30:12	3-7	1-3	6-6	1	2	3	3	4	13	2	1	2	0	0	-3
23	Dane Goodwin G	38:08	9-14	1-2	1-1	1	6	7	1	2	20	3	3	0	0	1	9
2	Ven-Allen Lubin	23:42	4-4	1-1	0-0	2	2	4	1	0	9	1	3	0	2	0	8
25	Matt Zona	02:00	0-0	0-0	0-0	0	0	0	0	1	0	1	0	0	0	0	0
Tear	n		•	•		1	0	1			0		1				
Tota	ls		33-55	8-15	14-15	7	25	32	11	17	88	11	14	4	3	4	7
												_					0115

3110011	ng by re	mou
1 st FG%	17-27	63.0%
3PT%	4-7	57.1%
FT%	5-6	83.3%
2 nd FG%	16-28	57.1%
3PT%	4-8	50.0%
FT%	9-9	100%
GM FG%	33-55	60.0%
3PT%	8-15	53.3%
FT%	14-15	93.3%
Dead	Ball Rebo	unds: 0, 0

YSU	ND
2 (1st 19:33)	10 (2 nd 14:46)
6(2 nd 10:30)	6(2 nd 3:05)
	3
	4
01:28	35:55
	2 (1 st 19:33) 6(2 nd 10:30)

ints from	YSU	ND	Period	by Pe	eriod S	coring
irnovers	16	11		1st	2nd	TOT
int	48	44			45	
cond Chance	11	6	YSU	36	45	81
st Breaks	6	4	ND	43	45	88
ench	20	9	ND	43	45	88

Radford - 76 FG Shooting By Pet FG% 16-34 3PT% 6-14 FT% 1-2 ad FG% 14-31 3PT% 2-6 FT% 7-10 M FGW 20.66 47.1% 42.9% 50% 45.2% 33.3% 70% NO. Name NO. Name

13 Shaquan Jules
1 DaQuan Smith
2 Josiah Jeffers
12 Onyebuchi Ezeak
14 Bryan Antoine
15 Madiaw Niang
3 Kenyon Giles
5 Souleymane Kour
0 Justin Archer
54 Ibu Yamazaki F 19:23 G 33:27 G 32:44 G 21:33 G 30:33 15:50 31:55 01:54 11:11 M FG% 30-65 3PT% 8-20 FT% 8-12 30-65 8-20 8-12 10 19 29 21 15 76 12 6 6 1 Notre Dame - 79 | Recursi :1-0 | FG | 3P | FT | Min | M-A | M-A | M-A | G | 31:44 | 7-11 | 2-5 | 12-15 | 63:60.5 | 7-9 | 4-5 | 0-0 | 63:81:4 | 4-9 | 0-5 | 2-2 | 63:005 | 7-9 | 4-5 | 0-0 | 63:005 | 7-9 | 4-5 | 0-0 | 63:005 | 7-9 | 4-5 | 0-0 | 63:005 | 7-9 | 4-5 | 0-0 | 0-0 | 0-0 | 0-0 | 0-0 | 0-0 | 0-0 | 0-0 | 0-0 | 0-0 | 0-0 | 0-0 | 0-0 | 0-0 | 0-0 | 0-0 | 0-0 | 0-0 | 0-0 | 0-0 | 0-0 | 0-0 | 0-0 | 0-0 | 0-0 | 0-0 | 0-0 | 0-0 | 0-0 | 0-0 | 0-0 | 0-0 | 0-0 | 0-0 | 0-0 | 0-0 | 0-0 | 0-0 | 0-0 | 0-0 | 0-0 | 0-0 | 0-0 | 0-0 | 0-0 | 0-0 | 0-0 | 0-0 | 0-0 | 0-0 | 0-0 | 0-0 | 0-0 | 0-0 | 0-0 | 0-0 | 0-0 | 0-0 | 0-0 | 0-0 | 0-0 | 0-0 | 0-0 | 0-0 | 0-0 | 0-0 | 0-0 | 0-0 | 0-0 | 0-0 | 0-0 | 0-0 | 0-0 | 0-0 | 0-0 | 0-0 | 0-0 | 0-0 | 0-0 | 0-0 | 0-0 | 0-0 | 0-0 | 0-0 | 0-0 | 0-0 | 0-0 | 0-0 | 0-0 | 0-0 | 0-0 | 0-0 | 0-0 | 0-0 | 0-0 | 0-0 | 0-0 | 0-0 | 0-0 | 0-0 | 0-0 | 0-0 | 0-0 | 0-0 | 0-0 | 0-0 | 0-0 | 0-0 | 0-0 | 0-0 | 0-0 | 0-0 | 0-0 | 0-0 | 0-0 | 0-0 | 0-0 | 0-0 | 0-0 | 0-0 | 0-0 | 0-0 | 0-0 | 0-0 | 0-0 | 0-0 | 0-0 | 0-0 | 0-0 | 0-0 | 0-0 | 0-0 | 0-0 | 0-0 | 0-0 | 0-0 | 0-0 | 0-0 | 0-0 | 0-0 | 0-0 | 0-0 | 0-0 | 0-0 | 0-0 | 0-0 | 0-0 | 0-0 | 0-0 | 0-0 | 0-0 | 0-0 | 0-0 | 0-0 | 0-0 | 0-0 | 0-0 | 0-0 | 0-0 | 0-0 | 0-0 | 0-0 | 0-0 | 0-0 | 0-0 | 0-0 | 0-0 | 0-0 | 0-0 | 0-0 | 0-0 | 0-0 | 0-0 | 0-0 | 0-0 | 0-0 | 0-0 | 0-0 | 0-0 | 0-0 | 0-0 | 0-0 | 0-0 | 0-0 | 0-0 | 0-0 | 0-0 | 0-0 | 0-0 | 0-0 | 0-0 | 0-0 | 0-0 | 0-0 | 0-0 | 0-0 | 0-0 | 0-0 | 0-0 | 0-0 | 0-0 | 0-0 | 0-0 | 0-0 | 0-0 | 0-0 | 0-0 | 0-0 | 0-0 | 0-0 | 0-0 | 0-0 | 0-0 | 0-0 | 0-0 | 0-0 | 0-0 | 0-0 | 0-0 | 0-0 | 0-0 | 0-0 | 0-0 | 0-0 | 0-0 | 0-0 | 0-0 | 0-0 | 0-0 | 0-0 | 0-0 | 0-0 | 0-0 | 0-0 | 0-0 | 0-0 | 0-0 | 0-0 | 0-0 | 0-0 | 0-0 | 0-0 | 0-0 | 0-0 | 0-0 | 0-0 | 0-0 | 0-0 | 0-0 | 0-0 | 0-0 | 0-0 | 0-0 | 0-0 | 0-0 | 0-0 | 0-0 | 0-0 | 0-0 | 0-0 | 0-0 | 0-0 | 0-0 | 0-0 | 0-0 | 0-0 | 0-0 | 0-0 | 0-0 | 0-0 | 0-0 | 0-0 | 0-0 | 0-0 | 0-0 | 0-0 | 0-0 | 0-0 | 0-0 | 0-0 | 0-0 | 0-0 | 0-0 | 0-0 | 0-0 | 0-0 | 0-0 | 0-0 | 0-0 | 0-0 | 0-0 | 0-0 | 0-0 | 0-0 | 0-0 | 0-0 | 0-0 | 0-0 | 0-0 | 0-0 | 10 ST Blocks Bs Ba 3 3 0 0 0 0 0 3 3 0 0 1 4 2 2 2 0 0 2 3 1 0 0 0 1 1 0 0 0 1 1 0 1 Rebounds Fouls
OR DR TOT PF FD
0 12 12 3 11
1 2 3 2 1
0 3 3 2 1
3 3 6 3 2
1 4 5 3 6
1 1 2 2 0
0 1 1 FG% 15-25 3PT% 5-11 FT% 5-7 NO. Name 14 Nate Lasze 14 Nate Laszewski
1 JJ Starling
3 Trey Wertz
5 Cormac Ryan
23 Dane Goodwin
2 Ven-Allen Lubin

RAD ND 9 (2nd 13:22) 7 (1st 5:10 Best Scoring Run 8(1st 2:47) 7(1st 9:57) Lead Changes Times Tied Time with Lead 29:19

Points from	RAD	ND
Turnovers	18	6
Paint	36	32
Second Chance	8	5
Fast Breaks	2	2
Bench	35	6

25-48 8-22 21-25 6 26 32 15 21

ND	Period	by Pe	eriod S	coring
6		1st	2nd	TOT
32 5	RAD	39	37	76
6	ND	40	39	79

0 0 79 11 10 3 1 1 3

SOUTHERN INDIANA. 70 NOTRE DAME, 82 Nov. 16, 2022 Purcell Pavilion (South Bend, IN)

NC44 Southern Ind. - 70

NO. Name

33 Trevor Lakes
52 Kiyron Powell
0 Jelani Simmons
1 Isaiah Swope

2 Gary Solomon 32 Jacob Polakovich

32 Jacob Polakovich 24 Jack Campion 13 Jeremiah Hernandez 50 Nick Hittle 3 Tyler Henry 21 AJ Smith

Southern Ind. at Notre Dame cell Pavilion at the Joyce Cente 2022-23 Men's Basketball

5

AS TO ST

42.99 37.59 92.39

52.0% 30.0% 73.3% 47.2% 34.6%

NC44

Nov. 18, 2022

GAME

4

Purcell Pavilion (South Bend, IN)

Official Basketball Box Score - Fina **Lipscomb at Notre Dame**

3PT% FT% 22.2% 25% 48.4% 41.7% 90.9% 41.3% 33.3% 73.3% 15-31 3PT% FT% 5-12 10-11 26-63 7-21 11-15 M FG% 3PT%

Lipsc	omb - 65		Red	ord: 2-2	!	
				FG	3P	F
NO.	Name		Min	M-A	M-A	M-
23	Ahsan Asadullah	С	25:19	5-9	0-0	0-
2	Will Pruitt	G	30:41	1-3	0-0	0-
3	Trae Benham	G	32:25	7-13	4-7	1-
4	Derrin Boyd	G	34:12	4-7	1-1	0-
32	Matthew Schner	G	28:51	3-6	0-2	0-
0	A.J. McGinnis		12:44	0-2	0-1	0-
41	Jacob Ognacevic		26:49	9-12	1-1	0-
35	Grant Asman		02:59	0-0	0-0	0-
11	Quincy Clark		02:06	0-0	0-0	0-
14	Tommy Murr		03:54	0-1	0-1	0-
Tean	n					

g By Po 10-28 3-9 0-0 AS TO ST FG% 3PT% FT% 35.7% 33.3% 0% 76.0% 75.0% 100% 54.7% 46.2% PF F0
4 0
2 2
1 1 1
0 1
1 0
1 1
1 1
0 0
0 0 2 1 3 2 0 1 0 0 2 2 0 3 0 2 0 3 0 0 0 2 3 1 -4 5 -10 0 -4 3 4 5 5 8 1 3 0 1-1 1 4 0-0 0 5 0-0 2 6 0-0 0 1 0-0 0 3 0-0 0 0 0 0 1 nd FG% 19-25 1 0 0 1 0 0 3PT% 3-4 FT% 1-1 M FG% 29-53 3PT% 6-13 FT% 1-1 0 0 1 1 0 0 0 0 1

29-53 6-13 1-1 5 27 32 10 6 65 13 10 3 2 3 -1 Totals

LIPSCOMB, 65

NOTRE DAME, 66

lotre	Dame - 66	Re	cord: 4-0)																
			FG	3P	FT	Re	ebou	nds	Fo	uls	TP	AS	то	ет	Blo	cks	+/-	Shooti	ng By Pe	riod
NO.	Name	Min	M-A	M-A	M-A	OR	DR	TOT	PF	FD	11-	АЗ	10	31	BS	BA	+/-	1st FG%	12-31	38.7%
14	Nate Laszewski F	40:00	5-11	2-5	4-4	2	7	9	0	6	16	2	1	0	2	1	1	3PT%	5-20	25.0%
1	JJ Starling G	30:07	5-11	1-3	0-0	0	1	1	2	0	11	0	1	1	0	-1	-6	FT%	0-0	0%
3	Trey Wertz G	38:56	3-9	2-7	0-1	1	1	2	2	4	8	4	2	1	0	0	1	2 nd FG%	13-25	52.0%
5	Cormac Ryan G	37:50	3-9	1-5	0-0	2	1	3	1	0	7	4	1	3	1	0	-2	3PT%	7-10	70.0%
23	Dane Goodwin G	40:00	9-13	6-8	0-0	0	5	5	1	0	24	1	1	0	0	0	1	FT%	4-5	80%
2	Ven-Allen Lubin	13:07	0-3	0-2	0-0	0	3	3	0	0	0	0	1	0	0	0	10	GM FG%	25-56	44.6%
Tear	n					0	1	1			0		0					3PT%	12-30	40.0%
Tota	ls		25-56	12-30	4-5	5	19	24	6	10	66	11	7	5	3	2	1	FT%	4-5	80.0%
																		David	Dall Daka	

	LIP	ND
Biggest lead	5 (1 st 19:07)	11 (1 st 4:27)
Best Scoring Run	8(2 nd 2:11)	10(1 st 4:27)
Lead Changes		3
Times Tied	2	2
Time with Lead	10:18	28:22

Points from	LIP	ND	Perio	d by F	eriod	Scoring
Turnovers	5	13		1st	2nd	TOT
Paint	42	22	LIP	23	42	0.5
Second Chance	4	6	LIP	23	42	65
Fast Breaks	0	0	ND	29	37	66
Bench	19	0	ND	29	3/	99

Tota	ils			26-63	7-21	11-15	8	2/	35	21	14	70	14	/	/	0	4	-12			
													Te	chn	ical	Foul	s::N	ONE			
Notre	Dame - 82		Re	cord: 3-	0																
				FG	3P	FT	Re	bou	ınds	Fo	uls	TD	AS	Τ0	СТ	Blo	cks	+/-	Shooti	ng By Pe	eri
NO.	Name		Min	M-A	M-A	M-A	OR	DR	TOT	PF	FD	115	AS	10	31	BS	BA	+/-	1st FG%	12-28	
14	Nate Laszewski	F	34:21	6-10	2-4	4-5	0	10	10	3	6	18	1	1	0	2	0	11	3PT%	6-16	
1	JJ Starling	G	33:49	4-12	0-4	2-2	0	5	5	2	2	10	1	1	1	0	0	16	FT%	12-13	
3	Trey Wertz	G	35:30	6-12	3-9	5-6	0	2	2	2	4	20	3	0	1	0	0	10	2 nd FG%	13-25	
5	Cormac Ryan	G	29:25	2-7	2-3	7-8	0	5	5	3	3	13	3	2	0	0	0	17	3PT%	3-10	
23	Dane Goodwin	G	34:27	5-7	2-4	2-2	1	2	3	2	3	14	2	1	1	0	0	14	FT%	11-15	
2	Ven-Allen Lubin		23:26	2-4	0-2	2-2	1	3	4	2	1	6	1	3	0	1	0	5	GM FG%	25-53	
13	Dom Campbell		03:29	0-0	0-0	0-0	0	0	0	0	0	0	1	0	0	0	0	1	3PT%	9-26	
25	Matt Zona		02:45	0-0	0-0	0-0	0	1	1	0	0	0	0	1	0	1	0	-6	FT%	23-28	
4	Alex Wade		01:24	0-0	0-0	1-3	0	0	0	0	2	1	0	1	0	0	0	-4	Dead	Ball Rebo	our
24	Robby Carmody		01:24	0-1	0-0	0-0	0	0	0	0	0	0	0	0	0	0	0	-4			
Tear	n						3	2	5			0		0							
Tota	ls			25-53	9-26	23-28	5	30	35	14	21	82	12	10	3	4	0	12			

M-A 2-3 1-4 0-0 0-0 6-6

2-2 0-0 0-0 0-0 0-0 0-0

FG 3P

7-11 1-5 2-10 4-10 2-5 7-10 0-3 0-2 1-1 1-5 1-1 5-7 0-0 1-6 0-4 1-1 0-0 0-0 0-0 0-0 0-3 0-0

Min

G 30:54 G 27:27 G 25:17

22:03

11:21

	USI	ND
Biggest lead	0 (1st 20:00)	21 (2 nd 19:46)
Best Scoring Run	9(2 nd 14:03)	9(1 st 8:26)
Lead Changes		0
Times Tied		0
Time with Lead	00:00	39:43

Points from	USI	ND	Period	by P	eriod S	Scoring							
Turnovers	14	10	1st 2nd TOT										
Paint	30	26	USI	25	45	70							
Second Chance	12	10	USI	25	45	70							
Fast Breaks	7	0	ND	42	40	82							
Bench	22	7	ND	42	40	62							

31.09

25.0% 0% 38.5% 0.0% 78.6% 34.5% 11.8% 73.3%

46.2% 50.0% 100% 35.7% 35.7% 87.5% 40.7% 41.7% 90.0%

FG%

3PT% FT% 2-8 0-1

FT% 3PT% FT% iM FG% 3PT% FT% 0-1 10-26 0-9 11-14 19-55 2-17 11-15

FG% 3PT% FT% d FG%

3PT% 5-14 FT% 7-8 3M FG% 22-54 3PT% 10-24 FT% 9-10

| Shooting By Period | FG% | 12-26 | 46.2 | 3PT% | 5-10 | 50.0 | FT% | 2-2 | 100 | 4 FG% | 10-28 | 35.2 |

Nov. 22, 2022 Purcell Pavilion (South Bend, IN)

МСДД Bowling Green - 66

NO. Name

14 Sam Towns
2 Leon Ayers III
3 Kaden Metheny
13 Chandler Turner
15 Samari Curls
5 Rashaun Agee
1 Brenton Mills
12 Isaac Elsasser
4 Willie Lightfoot
10 Anthony McComb III
3 Askson Watson
Team

Biggest lead

Lead Changes Times Tied Time with Lead

Tota

Bowling Green at Notre Dame

			Office	ais. rvi	an Gro	wei, C	arence A	mstrong, is	seac Daille
40	то	ст	Blo	cks	+/-		Shooti	ng By Pe	riod
АЗ	10	31	BS	BA	+/-	1 st	FG%	16-30	53.3%
0	0	0	0	0	-12		3PT%	4-10	40.0%
2	0	0	0	2	-11		FT%	4-5	80%
3	1	2	0	1	-8	2 ^{nc}	FG%	10-30	33.3%
2	1	0	0	0	-6		3PT%	2-11	18.2%
1	5	1	0	0	-9		FT%	4-4	100%
0	0	0	3	1	-4	GN	IFG%	26-60	43.3%
0	1	0	0	0	-9		3PT%	6-21	28.6%
0	0	0	0	0	-13		FT%	8-9	88.9%
0	0	0	0	0	-6		Dead	Ball Rebo	unds: 1, 0
0	0	0	0	0	-1				
0	0	0	0	0	-1				
	0								
٥									

8 8 3 3 4 -16

Notre	Dame - 82		Re	cord: 5-	0													
				FG	3P	FT	Re	bou	ınds	Fo	uls	TD	AS	то	ет	Blo	cks	+/-
NO.	Name		Min	M-A	M-A	M-A	OR	DR	TOT	PF	FD		73	.0	٥.	BS	BA	T /-
14	Nate Laszewski	F 3	38:01	6-10	4-6	6-6	0	3	3	0	4	22	3	1	0	0	0	17
1	JJ Starling	G 3	32:44	10-11	1-1	2-4	0	6	6	2	2	23	3	2	3	1	1	22
3	Trey Wertz	G 3	36:00	2-8	1-5	0-0	0	3	3	2	2	5	6	1	2	0	1	21
5	Cormac Ryan	G 3	38:42	3-9	0-4	2-2	0	6	6	2	1	8	1	0	0	1	0	16
23	Dane Goodwin	G 3	37:36	4-9	1-3	2-2	0	6	6	2	2	11	1	0	2	2	0	11
2	Ven-Allen Lubin	1	16:10	6-9	0-1	0-0	1	3	4	0	1	12	2	0	0	0	1	-5
13	Dom Campbell	(00:47	0-0	0-0	1-2	0	0	0	0	1	1	0	0	0	0	0	-2
Tear	n		2	1	3			0		1								
Tota	ls			31-56	7-20	13-16	3	28	31	8	13	82	16	5	7	4	3	16

26-60 6-21 8-9 6 24 30 13 8 66

FG M-A 4-6 6-14 2-6 3-6 4-9 5-12 0-2 0-1 1-3 0-0 1-1

19:08 32:28 29:21 29:57 35:25 20:52 09:43 10:20 10:22 01:12 01:12

2 (1st 19:42) 18 (2nd 0:25)

Best Scoring Run 7(2nd 10:55) 17(2nd 0:25)

Technical Fouls::NONE Points from Turnovers BG 40 26 ND 42

st FG% 3PT% FT% and FG% 3PT% FT% 3M FG% 3PT% FT% 5-14 9-10 17-26 2-6 4-6 31-56 7-20 13-16 35.7% 90% 65.4% 33.3% 66.7% 55.4% 35.0% 81.3% GAME ST. BONAVENTURE, 63 NOTRE DAME, 51 Nov. 25, 2022 UBS Arena (Elmont, NY) Official Basketball Box Score - Final

Notre Dame at St. Bonaventure

11/25/22 UBS Arena, Elmont
2022-23 Men's Basketball NC44 Notre Dame - 5 Rebounds Fouls
OR DR TOT PF FD NO. Name 14 Nate Laszewsk 14 Nate Laszewsk
1 JJ Starling
3 Trey Wertz
5 Cormac Ryan
23 Dane Goodwin
2 Ven-Allen Lubin
25 Matt Zona
4 Alex Wade 1 2 4 2 13 0 0 4 Alex Wade Totals Fecord: 4:

Min	FG
Min	M-A
F 16:53	3-5
F 30:56	3-9
F 36:50	7-12
G 40:00	4-13
G 40:00	2-8
23:07	2-6
03:10	0-0
09:04	1-1

0 Barry Evans
2 Yann Farell
32 Chad Venning
1 Kyrell Luc
5 Daryl Banks III
4 Moses Flowers
11 Anouar Mellouk 0-0 1 3-4 4 0-0 4 4-4 0 2-2 0 0-0 0 0-0 0 0-1 2-7 0-0 4-6 2-5 1-4 0-0 1 14 11 4 3 0 0 0 10 7 4 3 0 3 3 1 2 0 35 Anquan Hill 1-1 1-1 0-0 0 UND SBU 8 8 30 18 9 9 9 0 6 10 8 Biggest lead 0 (1st 20:00) 13 (1st 8:48) Turnovers Best Scoring Run 4(1st 6:31) 6(1st 13:54) Paint Second Chance HND 20 31 51 Lead Changes Times Tied 0
Time with Lead 00:00 39:23 Fast Breaks

GAME #20/20 MICHIGAN ST, 52 NOTRE DAME, 70 Nov. 30, 2022 Purcell Pavilion (South Bend, IN)

Michigan St. at Notre Dame NC44

28.69

100

40.7% 40.0% 100% 38.9% 33.3% 100.0%

55.29

61.5% 40% 44.0% 23.1% 8-13 2-5 2-5 11-25 3-13 3-3 27-54 11-26 1009

50.0% 42.3%

Be Le Tir Tir

10-27 2-7 2-2

11-27 2-5 4-4 21-54 4-12

3PT% FT%

Michigan St. FG M-A | 3P | FT | Rebounds | Fouls | NO. Name NO. Name

10 Joey Hauser
22 Mady Sissoko
1 Pierre Brooks
2 Tyson Walker
11 A.J. Hoggard
0 Jaxon Kohler
43 Jason Whitens
5 Tre Holloman
15 Carson Cooper BS BA
0 0
0 0
0 1
0 1
2 1
0 0
0 0
0 0
0 0 -20 -6 -12 -21 -16 -5 -2 6-13 0 1 0 2 3 1 0 G 22:20 G 28:49 G 36:32 G 32:18 07:18 13:52 2-5 1-4 4-13 5-13 1-2 0-0 1-2

22	Mady Sissoko	С	22:20	2-5	0-0	0-0	2	6	8	2	1	4	1	1	0	0	0	-6	FT%
1	Pierre Brooks	G	28:49	1-4	1-3	0-0	0	3	3	1	2	3	0	0	0	0	1	-12	2 nd FG%
2	Tyson Walker	G	36:32	4-13	2-4	2-2	0	4	4	2	1	12	2	2	2	0	1	-21	3PT%
11	A.J. Hoggard	G	32:18	5-13	1-4	4-4	0	3	3	4	5	15	3	3	0	2	1	-16	FT%
0	Jaxon Kohler		07:18	1-2	0-0	0-0	0	1	1	1	1	2	0	1	0	0	0	-5	GM FG%
43	Jason Whitens		13:52	0-0	0-0	0-0	0	1	1	0	0	0	0	0	1	0	0	-2	3PT%
5	Tre Holloman		11:21	1-2	0-0	0-0	0	1	1	1	0	2	1	0	0	0	0	-6	FT%
15	Carson Cooper		08:31	1-2	0-0	0-0	0	0	0	1	1	2	0	0	0	0	0	-8	Dead B
14	Davis Smith		03:11	0-0	0-0	0-0	0	0	0	0	0	0	0	0	0	0	0	6	
Tear	m						1	0	1			0		1					
													-						
Tota	als			21-54	4-12	6-6	3	26	29	12	12	52	8	8	4	2	3	-18	
	als			21-54	4-12	6-6	3	26	29	12	12	52				_	-	-18 ONE	
Tota	Dame - 70		Red	21-54 cord: 6-1		6-6	3	26	29	12	12	52				_	-		
Tota			Rec			6-6			29 nds		12 ouls		Т	echr	ical	Foul	-	ONE	Shootin
Tota			Red	ord: 6-1			Re	ebou		Fo			Т		ical	Foul	ls::N		
Tota	Dame - 70	F	Min	ord: 6-1	3P	FT	Re	ebou	nds	Fo	ouls		Т	echr	ical	Foul	s::N	ONE	Shootin
Notre NO.	Dame - 70	F G	Min 38:31	FG M-A	3P M-A	FT M-A	Re or	ebou	nds тот	Fo	ouls FD	TP	AS	TO	ical	Foul Blo	ls::N	+/-	Shootin
Notre NO.	Dame - 70 Name Nate Laszewski		Min 38:31	FG M-A 4-9	3P M-A 1-4	FT M-A 0-0	Re or	bou DR 7	nds тот 8	Fo	ouls FD 4	TP	AS 2	TO 0	ical	Blo BS	cks BA	+/- 18	Shootin 1st FG% 3PT%
Notre NO.	Dame - 70 Name Nate Laszewski JJ Starling	G	Min 38:31 32:03 38:26	FG M-A 4-9 6-14	3P M-A 1-4 0-7	FT M-A 0-0 2-3	Re or 1	DR 7	nds TOT 8 4	FC PF 2	ouls FD 4	TP 9 14	AS 2 2 2	TO 0 0	ST 1	Blo BS 0 2	ls::N	+/- 18 14	Shootin 1 st FG% 3PT% FT%
Notre NO. 14 1 3	Dame - 70 Name Nate Laszewski JJ Starling Trey Wertz	G G	Min 38:31 32:03 38:26	FG M-A 4-9 6-14 2-6	3P M-A 1-4 0-7 2-4	FT M-A 0-0 2-3 2-2	Re or 1 1	DR 7 3 4	nds тот 8 4 4	PF 2 1 2	puls FD 4 2	TP 9 14 8	AS 2 2 7	TO 0 0 3	ST 1 1 0	Blo BS 0 2 0	ls::N	+/- 18 14 18	Shootin 1st FG% 3PT% FT% 2 nd FG%
Notre NO. 14 1 3 5	Dame - 70 Name Nate Laszewski JJ Starling Trey Wertz Cormac Ryan	G G	Min 38:31 32:03 38:26 40:00	FG M-A 4-9 6-14 2-6 8-11	3P M-A 1-4 0-7 2-4 6-7	FT M-A 0-0 2-3 2-2 1-2	Re OR 1 1 0 0	DR 7 3 4 3	nds TOT 8 4 4 3	FC PF 2 1 2	9 FD 4 2 1 2	9 14 8 23	AS 2 2 7	TO 0 0 3 2	ST 1 1 0 0	Blo BS 0 2 0	Is::N	+/- 18 14 18	Shootin 1 st FG% 3PT% FT% 2 nd FG% 3PT%

27-54 11-26 5-8 4 26 30 12 12 70 13 6 2 3 2 18

							Tec	chnica	I Fouls
	MSU	ND	Points from	MSU	ND				
Biggest lead	2 (1 st 18·15)	23 (1st 4:33)	Turnovers	6	10	Period	,		
		- (,	Turriovers	-			1st	2nd	TOT
Best Scoring Run	6(1 st 0:36)	10(1st 13:23)	Paint	26	26	MSU	24	28	52
Lead Changes		1	Second Chance	6	0	MSU	24	28	52
Times Tied		1	Fast Breaks	4	5	ND	42	28	70
Time with Lead	00:07	36:44	Bench	6	4	ND	42	26	70

GAME SYRACUSE, 62 • NOTRE DAME, 61 Dec. 3, 2022 Purcell Pavilion (South Bend, IN)

NC44

Syracuse at Notre Dame Purcell Pavilion at the Joyce Center, No

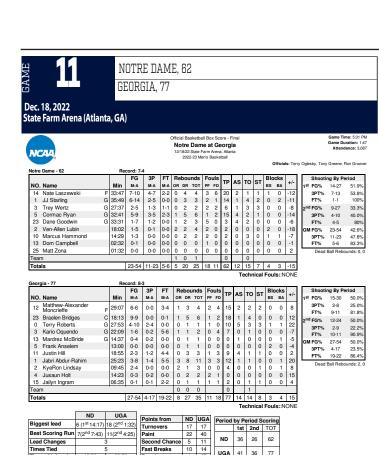
AS TO ST BIOCKS M-A OR DR TOT PF FD TP Shootii 1st FG% 3PT% FT% 2nd FG% 3PT% FT% GM FG% 3PT% FT% 50.0% 30.0% 100% NO. Name NO. Name

O Chris Bell
13 Benny Williams
14 Jesse Edwards
3 Judah Mintz
11 Joseph Girard III
5 Justin Taylor
2 John Bol Ajak
10 Symir Torrence
Team 15-30 Min MA
F 10:10 1-2
F 21:50 1-4
C 40:00 10:15
G 38:17 4-10
G 37:25 9-18
29:43 2-5
18:17 1-3
04:18 0-1 M-A M-A 0-1 0-0 0-1 0-0 0-0 2-2 0-3 1-2 2-10 0-0 1-3 0-0 0-0 0-0 0-0 0-0 0 2 0 0 5 9 0 2 0 5 0 4 0 0 3-10 2-2 2 0 14 2 5 4 0 1 0 3 0 0 0 0 2-2 13-28 0-8 1-2 28-58 3-18 3-4 46.4% 0.0% 50% 0 1 1 0 48.3% 16.7% 75.0% Totals 28-58 3-18 3-4 5 25 30 9 Technical Fouls: Girard III 2nd 8:18

Notre	Dame - 61		Red	ord: 6-2															_			
				FG	3P	FT	Re	bou	ınds	Fo	uls	ТР	۸.	то	ст	Blo	cks	+/-		Shootii	ng By Pe	riod
NO.	Name		Min	M-A	M-A	M-A	OR	DR	TOT	PF	FD	11-	AS	10	31	BS	BA	+/-	1 st	FG%	13-29	44.8%
14	Nate Laszewski	F	33:50	1-6	0-2	0-0	1	6	7	1	0	2	3	2	1	1	0	0		3PT%	8-18	44.4%
-1	JJ Starling	G	27:54	3-9	1-6	0-0	0	1	1	1	1	7	1	0	1	0	0	-4		FT%	1-2	50%
3	Trey Wertz	G	30:15	2-9	2-9	0-0	1	2	3	2	1	6	1	4	1	0	0	6	2 nd	FG%	10-31	32.3%
5	Cormac Ryan	G	35:10	5-11	4-8	0-0	0	3	3	0	1	14	3	2	1	1	0	-4		зрт%	3-15	20.0%
23	Dane Goodwin	G	35:49	6-13	3-4	1-1	4	5	9	1	1	16	3	0	0	0	0	-3		FT%	3-3	100%
2	Ven-Allen Lubin		18:16	4-6	0-0	2-3	4	4	8	0	2	10	1	0	0	0	0	-3	GM	FG%	23-60	38.3%
10	Marcus Hammond		18:46	2-6	1-4	1-1	0	2	2	1	3	6	3	0	0	1	0	3		3PT%	11-33	33.3%
Tear	n					•	2	2	4			0		2						FT%	4-5	80.0%
Tota	ls			23-60	11-33	4-5	12	25	37	6	9	61	15	10	4	3	0	-1		Dead	Ball Rebo	unds: 0, 0
							•						Te	echn	ical	Fou	s::N	ONE				

	01/10								
	SYR	UND	Points from	CVD	UND				
iggest lead	E (200d 2-20)	5 (1st 16:04)				Period	by Pe	erioa S	coring
	- \ -/	3 (1110.04)	Turnovers	13	6		1st	2nd	TOT
est Scoring Run	7(1st 6:20)	6(2 nd 0:29)	Paint	34	18				
ead Changes	1	2	Second Chance	8	17	SYR	35	27	62
mes Tied	1	2	Fast Breaks	4	0	UND	35	26	61
me with Lead	19:04	12:15	Bench	7	16	UND	33	20	61

10MARQUETTE, 79 GAME NOTRE DAME, 64 Dec. 11, 2022 Purcell Pavilion (South Bend, IN) Official Basketball Box Score - Final Marquette at Notre Dame Purceil Pavilion at the Joyce Center, Notre Da 2022-23 Men's Basketball NC44 FG Min M-A F 29:07 4-10 F 32:45 7-10 | Text | NO. Name 12 Olivier-Maxence Prosper 13 Oso Ighodaro 3PT% FT% ad FG% 3PT% FT% M FG% 3PT% FT% 22.2% 50% 48.6% 28.6% 100% 47.8% 26.1% 69.2% 2-9 4-8 4-8 18-37 4-14 5-5 32-67 6-23 9-13 1 Kam Jones
4 Stevie Mitchell
11 Tyler Kolek
23 David Joplin
5 Chase Ross
22 Sean Jones
21 Ben Gold
25 Caleb Kozinski
40 Keeyan Itejere
41 Jonah Lucas
42 Michael Kennedy
51 RJ Walson Kam Jones G 35:00 G 18:42 0 0 0 0 1 0 0 0 0 0 35:06 17:27 14:49 14:49 08:30 03:29 01:01 01:01 01:01 01:01 01:01 otre Dame - 64 Min M-A F 32:31 7-15 G 32:34 4-12 3P M-A 3-7 2-3 FT Rebounds
MAA OR DR TOT
3-4 3 4 7
2-4 2 2 4
1-2 0 3 3
2-2 0 3 3
2-2 0 3 3
0-0 0 2 2
0-0 2 2 4
0-0 1 3 4
0-0 0 0 0 0
0-0 0 1 1
0-0 0 0 0 0
1 3 4 ST Blocks BS BA 0 0 0 0 0 2 1 0 0 0 1 0 0 0 0 0 1 1 1 0 0 0 0 0 0 0 0 0 0 0 0 0 0 0 0 35.79 33.39 62.59 NO. Name 10-28 4-12 5-8 13-27 6-13 3-4 23-55 10-25 8-12 14 Nate Laszewski 1 JJ Starling 0 0 1 2 3 2 2 1 4 2 0 0 3 1 0 0 0 0 0 0 -17 -13 -14 -13 -16 -3 -1 2 0 3PT% FT% od FG% 3PT% FT% M FG% 3PT% FT% 20 12 7 7 6 4 8 0 0 1 JJ Starling 3 Trey Wertz 5 Cormac Ryan 23 Dane Goodwin 2 Ven-Allen Lubin 10 Marcus Hammond 25 Matt Zona 13 Dom Campbell 12 Tony Sanders Jr. Team G 32:34 G 29:26 G 25:54 G 36:59 15:37 23:53 01:37 01:01 00:28 2-6 2-5 3-8 2-3 3-5 0-1 0-0 0-0 2-5 1-4 0-2 0-0 2-3 0-1 0-0 0-0 2 3 3 1 3 1 4 0 2 0 0 0 0 0 48.1% 46.2% 75% 41.8% 40.0% 66.7% 23-55 10-25 8-12 9 23 32 16 12 64 13 10 1 4 3 -15 MARQ ND Biggest lead 20 (2nd 2:57) 3 (1st 12:25) Turnovers
Paint
Second Chance 10 7 50 22 22 7 Best Scoring Run 11(2nd 4:16) 8(2nd 10:41) 34 45 79 Fast Breaks Times Tied 2 2 Time with Lead 31:44 03:56



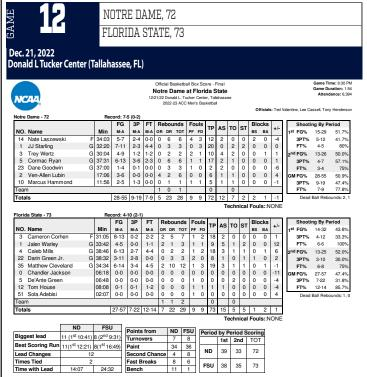
36

UGA 41

4 27

Time with Lead 12:30 23:50

Bench



13

JACKSONVILLE, 43 NOTRE DAME, 59

Dec. 27, 2022 Purcell Pavilion (South Bend, IN)

NC44

Official Basketball Box Score - Final

Jacksonville at Notre Dame

22 Purcell Pavilion at the Joyce Center, Notre Dame
2022-23 Men's Basketball

Jacks	Oliville - 43		nec	2010: 7-4															
				FG	3P	FT	Re	bou	nds	Fo	uls	TP	•	то	от.	Blo	cks		lΓ
NO.	Name		Min	M-A	M-A	M-A	OR	DR	TOT	PF	FD	IP	AS	10	51	BS	BA	+/-	15
15	Osayi Osifo	F	13:51	0-1	0-0	0-0	0	4	4	4	0	0	0	3	0	1	1	-8	iΙ
3	Kevion Nolan	G	36:53	3-14	2-6	1-2	1	8	9	1	5	9	3	3	3	0	2	-8	i I
10	Gyasi Powell	G	34:35	4-9	0-2	4-4	0	2	2	1	2	12	1	3	0	0	0	-12	2 ^r
11	Jordan Davis	G	37:44	3-8	1-2	0-0	0	5	5	0	0	7	2	2	0	0	1	-14	i I
20	Jarius Cook	G	02:47	0-1	0-0	0-0	0	0	0	0	0	0	0	0	1	0	0	1	i I
0	Omar Payne		23:53	5-6	0-0	0-0	1	8	9	3	1	10	0	2	1	2	0	-6	G
2	Dylan O'Hearn		34:29	2-7	1-4	0-0	2	5	7	1	0	5	0	2	0	1	0	-18	i I
23	Sejr Deans		05:29	0-2	0-0	0-0	1	0	1	1	0	0	0	0	0	0	0	-8	i I
22	Jalen Nesmith		06:25	0-0	0-0	0-0	0	0	0	0	0	0	0	1	0	0	0	-3	i
1	Oumar Koureissi		02:16	0-0	0-0	0-0	0	0	0	0	0	0	0	0	0	0	0	-2	i
14	Carson Brown		01:38	0-1	0-1	0-0	0	0	0	0	0	0	0	0	0	0	0	-2	i
Tear	n		•	•		•	1	1	2			0		1					i
Tota	ls			17-49	4-15	5-6	6	33	39	11	8	43	6	17	5	4	4	-16	ĺ

Shooting By Period

1st FG% 8.27 29.6

3PT% 3-9 33.5

FF% 0-0 0.0

16 FG% 9-22 40.5

3PT% 1-6 16.7

FF% 5-6 83.5

GM FG% 17-49 34.7

3PT% 4-15 26.7

FF% 5-6 83.0

Date 8 Bill Shabourder 0% 40.9% 16.7% 83.3% 34.7% 26.7% 83.3%

WOU C	Daille - 35		nec	coru. o-s														
				FG	3P	FT	Re	bou	ınds	Fo	uls	TP	AS	то.		Blo	cks	+/-
NO.	Name		Min	M-A	M-A	M-A	OR	DR	TOT	PF	FD	IP	AS	10	51	BS	BA	+/-
14	Nate Laszewski	F	32:06	2-5	0-3	1-1	0	7	7	1	5	5	0	2	0	1	0	12
1	JJ Starling	G	30:19	5-12	1-3	0-1	3	5	8	2	1	11	3	3	0	0	1	13
3	Trey Wertz	G	27:50	3-7	0-3	0-0	0	3	3	0	1	6	2	0	2	1	0	4
5	Cormac Ryan	G	31:48	2-9	1-6	1-1	0	0	0	2	1	6	1	1	1	0	0	5
23	Dane Goodwin	G	29:46	5-12	2-5	0-0	1	1	2	1	2	12	3	0	2	0	2	4
2	Ven-Allen Lubin		15:42	1-4	0-0	0-0	0	3	3	1	0	2	1	0	1	1	1	13
10	Marcus Hammond		24:19	6-11	3-7	0-1	0	3	3	1	1	15	3	0	1	1	0	19
4	Alex Wade		01:38	0-1	0-0	0-0	0	0	0	0	0	0	0	0	0	0	0	2
12	Tony Sanders Jr.		01:38	0-0	0-0	0-0	0	0	0	0	0	0	0	1	0	0	0	2
13	Dom Campbell		01:38	0-0	0-0	0-0	0	2	2	0	0	0	0	0	0	0	0	2
24	Robby Carmody		01:38	0-0	0-0	0-0	0	0	0	0	0	0	0	0	0	0	0	2
25	Matt Zona		01:38	1-1	0-0	0-0	1	0	-1	0	0	2	0	0	0	0	0	2
Tean	n						1	2	3			0		0				_
Tota	ls	7-27	2-4	6	26	32	8	11	59	13	7	7	4	4	16			

,		Shooti	ng By Pe	riod
-	1 st i	G%	9-31	29.0%
2	1	BPT%	2-16	12.5%
3		-T%	1-2	50%
1	2 nd l	FG%	16-31	51.6%
5		3PT%	5-11	45.5%
1	1	FT%	1-2	50%
3	GMI	FG%	25-62	40.3%
9	;	3PT%	7-27	25.9%
2		FT%	2-4	50.0%
2	1	Dead	Ball Rebo	unds: 0, 0
>	l			

7 (1st 11:14) 16 (2nd 1:51) Best Scoring Run 7(1st 11:14) 9(2nd 8:46) Lead Changes 13:58 21:47 Time with Lead

oints from	JU	ND	Perio	d by F	Period S	Scoring
urnovers	5	17		1st	2nd	TOT
aint	20	34				- 10
econd Chance	4	6	JU	19	24	43
ast Breaks	2	7	ND	21	38	59
ench	15	19	IND	21	30	39

#14/16 MIAMI, 76 NOTRE DAME, 65

Dec. 30, 2022 Purcell Pavilion (South Bend, IN)

NC44

GAME

Miami (FL) at Notre Dame

Miam	i (FL) - 76		Re	cord: 13	3-1 (4-0)															
				FG	3P	FT	Re	bou	nds	Fo	uls	1	AS			Blo	cks		Shoot	ing By Pe	eriod
NO.	Name		Min	M-A	M-A	M-A	OR	DR	TOT	PF	FD	IP	AS	10	51	BS	BA	+/-	1st FG%	12-26	46.29
15	Norchad Omier	F	29:39	8-11	0-0	2-4	3	4	7	3	2	18	0	0	2	3	0	14	3PT%	3-9	33.39
2	Isaiah Wong	G	35:57	4-11	0-4	7-7	1	3	4	1	5	15	3	2	1	0	1	13	FT%	6-10	609
11	Jordan Miller	G	34:28	4-9	0-1	4-8	4	4	8	3	5	12	2	2	2	0	1	10	2 nd FG%	17-31	54.89
24	Nijel Pack	G	30:45	8-13	5-8	0-0	0	3	3	3	1	21	0	1	4	0	0	14	3PT%	2-8	25.09
55	Wooga Poplar	G	19:03	2-5	0-1	0-0	0	2	2	0	0	4	1	0	0	0	2	-2	FT%	7-10	709
0	AJ Casey		10:21	0-0	0-0	0-0	0	3	3	0	0	0	0	1	0	0	0	-3	GM FG%	29-57	50.99
4	Bensley Joseph		23:23	1-6	0-3	0-0	0	1	1	0	0	2	0	2	0	0	0	2	3PT%	5-17	29.49
1	Anthony Walker		05:32	1-1	0-0	0-1	1	1	2	1	2	2	0	0	0	0	0	1	FT%	13-20	65.09
5	Harlond Beverly		10:52	1-1	0-0	0-0	0	1	1	0	0	2	4	1	2	0	0	6	Dead	Ball Rebo	ounds: 3.
Tear	n						0	1	1			0		0		•					
Tota	ıls			29-57	5-17	13-20	9	23	32	11	15	76	10	9	11	3	4	11			
													Τ.			F		ONIE			

ord: 9-6 (9-5)

FG 3P FT Rebounds Fouls

MA MA MA 0-7 P 9 2 3

38 25 1-1 2 7 9 2 2

6-9 35 0-0 0 3 3 4 0

2-10 28 20 9 9 2 2

7-11 0-1 0-0 0 1 2 2 0 1

2-4 0-0 1-2 2 0 2 2 1

0-8 25 2 1 1 2 0 2 2 1

0-0 0-0 0 0 1 0 1 2 1

1 2 1 | FG | Max | NO. Name

14 Nate Laszewski
1 JJ Starling
3 Trey Wertz
5 Cormac Ryan
23 Dane Goodwin
2 Ven-Allen Lubin
10 Marcus Hammond
13 Dom Campbell FF% 3PT% FT% 3PT% 3PT% FT% M FG% 3PT% FT% 13-27 4-10 4-5 12-29 5-14 2-2 25-56 9-24 6-7 40.09 31:54 20:24 32:12 35:11 30:20 18:46 27:32 03:41 41.4% 35.7% 100% 44.6% 37.5%

	MIA	ND
Biggest lead	14 (2 nd 5:59)	3 (1 st 0:49)
Best Scoring Run	9(2 nd 8:28)	8(1st 5:36)
Lead Changes	4	
Times Tied	3	
Time with Lead	34:53	02:43

16

Jan. 7, 2023 Dean E. Smith Center (Chapel Hill, NC)

Points from	MIA	ND	Period	by P	eriod S	Scoring
Turnovers	25	7		1st	2nd	TOT
Paint	42	30		33		70
Second Chance	9	10	MIA	33	43	76
Fast Breaks	10	0	ND	34	31	65
Bench	6	17	ND	34	31	60

NOTRE DAME, 63

BOSTON COLLEGE, 70

Jan. 3, 2023 Conte Forum (Chestnut Hill, Mass.)

NC44

38.5% 75% 31.0% 31.3% 33.3% 40.0% 34.5% 50.0%

NC44

Notre Dame - 6

NO. Name

14 Nate Laszewski
1 JJ Starling
5 Cormac Ryan
10 Marcus Hammond
23 Dane Goodwin
3 Trey Wertz
25 Matt Zona
13 Dom Campbell
12 Tony Sanders Jr.
24 Robby Carmody
Team

GAME

NOTRE DAME, 64

NORTH CAROLINA, 81

ng By Period

12-31 38.7%

4-8 50.0%

0-3 0%

13-29 44.8%

3-10 30.0%

7-11 63.6%

25-60 41.7%

7-18 38.9%

7-14 50.0%

50.0% 50.0% 44.4% 45.5% 33.3% 70% 47.7% 42.19 57.99 16-32 5-10 4-9 15-33 3-9 7-10 31-65 8-19 11-19

* FG% 3PT% FT% id FG% 3PT% FT% iM FG% 3PT% FT%

st FG% 3PT% FT% nd FG% 3PT% FT% iM FG% 3PT% FT%

25 32 16 14 64 11 8 5 1 6 -17

Official Basketball Box Score - Final

Notre Dame at North Carolina

01/07/23 Smith Center, Chapel Hill

2022-23 Men's Basketball | Record: 8-8 (0-4) | | Rebounds | Fouls | Fou

Fecord: 8-7 (0-4)

Min	MA	MA
F 34:54	2-7	0-5
G 26:57	6-14	3-6
G 35:20	2-9	2-5
G 34:10	5-11	1-6
G 34:50	6-12	3-5
O0:44	0-0	0-0
21:38	2-5	1-2
O9:27	1-2	0-0 M-A OR DR TOT PF FD
4 1
2 2
3 1
0 2
2 4
1 1
3 0
2 1 BS BA
0 0
0 3
1 0
0 0
0 0
0 0
0 0
0 0
0 0
0 0 6 3 16 2 6 2 11 0 16 2 1 0 5 1 2 0 3PT% 5-13 FT% 3-4 d FG% 9-29 3PT% 5-16 FT% 2-6 M FG% 24-60 3PT% 10-29 FT% 5-10

NO. Name M-A OR DR TOT
2-2 0 6 6
1-4 0 3 3
0-0 0 1 1
0-0 2 3 5
1-2 2 4 6
1-2 1 0 1
0-0 1 2 3
0-0 0 1 1 NO. Name

14 Nate Laszewski
1 JJ Starling
3 Trey Wertz
5 Cormac Ryan
23 Dane Goodwin
2 Ven-Allen Lubin
10 Marcus Hammond
25 Matt Zona
Team

Bosto	on College - 70		Re	cord: 8-	7 (2-2)													
NO.	Name		Min	FG M-A	3P M-A	FT M-A	Re				uls FD	TP	AS	то	ST	Blo BS	CKS BA	+/-
1	T.J. Bickerstaff	F	15:40	1-1	0-0	0-2	1	3	4	1	1	2	0	2	0	0	0	-10
10	Prince Aligbe	F	24:28	5-8	0-2	5-6	2	5	7	1	3	15	1	2	0	0	0	0
3	Jaeden Zackery	G	36:41	7-10	1-2	3-5	1	3	4	3	4	18	3	1	0	0	0	7
5	DeMarr Langford Jr.	G	35:58	1-6	0-0	2-2	1	6	7	0	2	4	8	1	0	0	0	8
11	Makai Ashton-Langford	G	32:11	5-12	1-4	1-2	0	1	1	2	2	12	2	2	0	1	1	3
12	Quinten Post		24:42	5-9	0-1	0-0	2	7	9	0	3	10	1	1	0	2	0	17
24	CJ Penha		08:53	1-2	0-1	1-2	0	0	0	1	2	3	0	0	1	0	0	4
45	Mason Madsen		15:10	2-4	0-2	0-0	0	2	2	1	0	4	2	0	0	0	0	3
21	Devin McGlockton		06:17	1-2	0-0	0-0	0	3	3	3	0	2	0	0	0	0	0	3
Tear	n						1	3	4			0		0				
Tota	ls			28-54	2-12	12-19	8	33	41	12	17	70	17	9	1	3	1	7

staff	F	15:40	1-1	0-0	0-2	1	3	4	1	1	2	0	2	0	0	0	-10
be	F	24:28	5-8	0-2	5-6	2	5	7	1	3	15	1	2	0	0	0	0
ckery	G	36:41	7-10	1-2	3-5	1	3	4	3	4	18	3	1	0	0	0	7
ngford Jr.	G	35:58	1-6	0-0	2-2	1	6	7	0	2	4	8	1	0	0	0	8
ton-Langford	G	32:11	5-12	1-4	1-2	0	1	1	2	2	12	2	2	0	1	1	3
st		24:42	5-9	0-1	0-0	2	7	9	0	3	10	1	1	0	2	0	17
		08:53	1-2	0-1	1-2	0	0	0	1	2	3	0	0	1	0	0	4
dsen		15:10	2-4	0-2	0-0	0	2	2	1	0	4	2	0	0	0	0	3
Blockton		06:17	1-2	0-0	0-0	0	3	3	3	0	2	0	0	0	0	0	3
						1	3	4			0		0				
			28-54	2-12	12-19	8	33	41	12	17	70	17	9	1	3	1	7
											Te	echn	ical	Fou	ls::N	ONE	

В	С	-			1		_	١								
										Te	echn	ical	Fou	ls::N	ONE	
	28-54	2-12	12-19	8	33	41	12	17	70	17	9	1	3	1	7	
	•	•		1	3	4			0		0					
7	1-2	0-0	0-0	0	3	3	3	0	2	0	0	0	0	0	3	l
)	2-4	0-2	0-0	0	2	2	1	0	4	2	0	0	0	0	3	
3	1-2	0-1	1-2	0	0	0	1	2	3	0	0	1	0	0	4	
2	5-9	0-1	0-0	2	7	9	0	3	10	1	1	0	2	0	17	
ı	5-12	1-4	1-2	0	1	1	2	2	12	2	2	0	1	1	3	ı
3	1-6	0-0	2-2	1	6	7	0	2	4	8	1	0	0	0	8	ı
ı	7-10	1-2	3-5	1	3	4	3	4	18	3	1	0	0	0	7	
3	5-8	0-2	5-6	2	5	7	1	3	15	1	2	0	0	0	0	ı

1-2	3-5	1	3	4	3	4	18	3	1	0	0	0	7	2 nd F	
0-0	2-2	1	6	7	0	2	4	8	1	0	0	0	8	3	
1-4	1-2	0	1	1	2	2	12	2	2	0	1	1	3	F	
0-1	0-0	2	7	9	0	3	10	1	1	0	2	0	17	GM F	
0-1	1-2	0	0	0	1	2	3	0	0	1	0	0	4	3	
0-2	0-0	0	2	2	1	0	4	2	0	0	0	0	3	F	
0-0	0-0	0	3	3	3	0	2	0	0	0	0	0	3	-	
	1 3 4 0 0														
2-12	12-19	8	33	41	12	17	70	17	9	1	3	1	7		
								T	echn	ical	Fou	ls::N	ONE		
Poin	ts fron	1	N	D	вс	P	erio	d by	Per	iod \$	Scor	ina			

Shoo	ting By Pe	eriod
1 st FG%	15-25	60.0%
3PT9	6 1-4	25.0%
FT%	3-6	50%
2 nd FG%	13-29	44.8%
3PT9	6 1-8	12.5%
FT%	9-13	69.2%
GM FG%	28-54	51.9%
3PT%	2-12	16.7%
FT%	12-19	63.2%

Shooti	ng By Pe	eriod
FG%	15-25	60.0%
3PT%	1-4	25.0%
FT%	3-6	50%
FG%	13-29	44.8%
PT%	1-8	12.5%
FT%	9-13	69.2%
G%	28-54	51.9%
PT%	2-12	16.7%
FT%	12-19	63.2%
Dead	Ball Rebo	unds:3,0

								Tec	hnica	ıl Fo	uls	:Rya	ın 2 ⁿ	^d 7:2	1Car	npbe	ıll 2 nd	1
North	Carolina - 81		Re	cord: 11	-5 (3-2)												
				FG	3P	FT	Re	bou	ınds	Fo	uls	тп	AS	то	ст	Blo	cks	Ī
NO.	Name		Min	M-A	M-A	M-A	OR	DR	TOT	PF	FD	115	AS	10	31	BS	BA	l
5	Armando Bacot	F	31:21	9-17	0-0	3-7	6	7	13	2	7	21	4	2	0	2	0	Ī
0	Seth Trimble	G	23:03	1-2	0-1	1-4	0	3	3	2	2	3	4	2	0	2	0	ı
1	Leaky Black	G	22:40	2-7	0-2	0-0	1	6	7	2	0	4	3	0	2	2	0	I
2	Caleb Love	G	36:07	6-16	3-6	3-3	0	3	3	3	2	18	2	1	2	0	1	ı
4	RJ Davis	G	36:13	5-11	2-4	1-2	0	5	5	2	1	13	5	1	3	0	0	I
14	Puff Johnson		22:08	4-5	2-3	1-1	2	4	6	2	1	11	1	0	0	0	0	ı
11	D'Marco Dunn		15:19	2-2	1-1	2-2	1	0	1	1	1	7	0	0	0	0	0	I
13	Jalen Washington		06:22	1-2	0-0	0-0	1	2	3	1	0	2	0	2	0	0	0	ı
22	Justin McKoy		03:47	0-1	0-1	0-0	0	0	0	0	0	0	0	0	0	0	0	I
3	Dontrez Styles		01:30	0-0	0-0	0-0	0	0	0	0	0	0	0	0	0	0	0	١

												Tec	chnic	al F	ouls	:Lov	e 2 nd	¹ 7:21
Tota	ıls	11-19	13	32	45	15	14	81	19	8	7	6	1	17				
Tear	n						1	2	3			0		0				
24	Tyler Nickel		01:30	1-2	0-1	0-0	1	0	1	0	0	2	0	0	0	0	0	-1
3	Dontrez Styles		01:30	0-0	0-0	0-0	0	0	0	0	0	0	0	0	0	0	0	-1
22	Justin McKoy		03:47	0-1	0-1	0-0	0	0	0	0	0	0	0	0	0	0	0	2
13	Jalen Washington		06:22	1-2	0-0	0-0	1	2	3	1	0	2	0	2	0	0	0	7
11	D'Marco Dunn		15:19	2-2	1-1	2-2	1	0	1	1	1	7	0	0	0	0	0	5
14	Puff Johnson		22:08	4-5	2-3	1-1	2	4	6	2	1	11	1	0	0	0	0	13
4	RJ Davis	G	36:13	5-11	2-4	1-2	0	5	5	2	1	13	5	1	3	0	0	14
2	Caleb Love	G	36:07	6-16	3-6	3-3	0	3	3	3	2	18	2	1	2	0	1	17
	Leany Diach	G	22.40	2"1	0.2	0-0		0	- /		U	*	0	U		~	U	13

	ND	UNC			_				
Biggest lead	0 (48) 40 40	to condition	Points from	ND	UNC	Period	by Po	eriod S	Scoring
		18 (2 nd 1:33)	Turnovers	12	13		1st	2nd	TOT
Best Scoring Run	7(1 st 13:10)	9(1 st 8:05)	Paint	26	36				
Lead Changes		4	Second Chance	9	12	ND	28	36	64
Times Tied		2	Fast Breaks	4	9	LINIO		40	81
Time with Lead	02:51	34:22	Bench	12	22	UNC	41	40	81

	ND	BC
Biggest lead	10 (2 nd 17:53)	7 (2 nd 0:20)
Best Scoring Run	7(1 st 17:06)	10(2 nd 0:20)
Lead Changes	1	
Times Tied	1	
Time with Lead	37:19	01:43

Points from	ND	BC	Perio	d by F	Period S	Scoring
Turnovers	6	4		1st	2nd	TOT
Paint	24	38			05	
Second Chance	4	7	ND	38	25	63
Fast Breaks	5	8	вс	34	36	70
Bench	8	19	ВС	34	36	70

GEORGIA TECH, 72 NOTRE DAME, 73 (OT)

Jan. 10, 2023 Purcell Pavilion (South Bend, IN)

NC44

Georgia Tech at Notre Dame

Georg	jia Tech - 72		Red	cord: 8-	8 (1-5)																
				FG	3P	FT	Re	bou	ınds	Fo	uls	TD	AS	то	ет	Blo	cks	+/-	Shooti	ng By Pe	riod
NO.	Name		Min	M-A	M-A	M-A	OR	DR	TOT	PF	FD	11	AS	10	31	BS	BA	+/-	1st FG%	12-32	37.5%
4	Ja'von Franklin	F	44:57	5-7	0-0	2-4	6	6	12	1	3	12	3	0	1	4	0	2	3PT%	4-15	26.7%
24	Rodney Howard	С	13:02	1-3	0-0	0-0	2	1	3	2	0	2	0	1	1	0	0	-12	FT%	1-2	50%
0	Lance Terry	G	34:55	1-9	0-4	2-2	0	2	2	3	3	4	1	0	1	0	3	-13	2 nd FG%	13-27	48.1%
3	Dallan "Deebo" Coleman	G	27:11	2-8	0-6	2-2	0	4	4	2	3	6	1	1	0	0	0	-3	3PT%	3-9	33.3%
13	Miles Kelly	G	39:06	3-10	3-7	2-2	1	2	3	2	1	11	1	4	3	0	0	2	FT%	7-8	87.5%
5	Deivon Smith		36:10	7-12	2-4	0-0	2	8	10	4	4	16	7	4	0	1	2	7	:OTFG%	2-7	28.6%
11	Tristan Maxwell		11:01	1-5	1-3	0-0	0	2	2	2	0	3	0	1	0	0	0	11	3PT%	1-3	33.3%
1	Kyle Sturdivant		18:38	7-12	2-3	2-2	0	2	2	2	1	18	1	0	1	0	1	1	FT%	2-2	100%
Tear	n		-		•		3	1	4			0		3					GM FG%	27-66	40.9%
Tota	ls			27-66	8-27	10-12	14	28	42	18	15	72	14	14	7	5	6	-1	3PT%	8-27	29.6%
									Tr	echn	ical	Fou	le::N	IONE	FT%	10-12	83.3%				
																			Dead	Ball Rebo	unds:1,

																		Deau	Dall Neur	Julius. 1, 0
Notre	Dame - 73	Re	cord: 9-	8 (1-5)																
			FG	3P	FT	Re	bou	nds	Fo	uls	TD	AS	то	от	Blo	cks	. /	Shooti	ng By Pe	eriod
NO.	Name	Min	M-A	M-A	M-A	OR	DR	TOT	PF	FD	IP	AS	10	51	BS	ВА	+/-	1st FG%	9-25	36.0%
14	Nate Laszewski F	41:41	4-8	1-4	5-6	0	7	7	3	6	14	1	2	2	1	1	-2	3PT%	4-9	44.4%
3	Trey Wertz G	36:31	2-7	2-4	0-2	0	4	4	3	1	6	3	0	1	1	0	7	FT%	8-12	66.7%
5	Cormac Ryan G	39:39	5-12	1-4	0-0	1	1	2	1	2	11	3	1	2	2	2	7	2 nd FG%	14-30	46.7%
10	Marcus Hammond G	19:55	2-6	2-5	1-1	0	0	0	1	1	7	0	2	0	1	0	-14	3PT%	3-13	23.1%
23	Dane Goodwin G	41:34	6-11	1-3	6-7	2	10	12	2	5	19	2	3	1	1	1	-3	FT%	4-5	80%
1	JJ Starling	38:22	6-12	2-4	2-3	1	2	3	4	3	16	3	4	1	0	0	8	:OTFG%	2-4	50.0%
25	Matt Zona	03:11	0-0	0-0	0-0	0	0	0	1	0	0	0	1	0	0	0	4	3PT%	2-2	100.0%
13	Dom Campbell	04:07	0-3	0-0	0-0	2	1	3	0	0	0	0	0	0	0	1	-2	FT%	2-2	100%
Tear	n					1	1	2			0		1					GM FG%	25-59	42.4%
Tota	ls		25-59	9-24	14-19	7	26	33	15	18	73	12	14	7	6	5	1	3PT%	9-24	37.5%
_						_			_			T	echn	ical	Fou	leN	ONE	FT%	14-19	73.7%

	GT	ND								
E			Points from	GT	ND	Peri	od b	v Per	iod S	corina
	,	9 (2 nd 16:06)	Turriovers	17	18		1st	2nd	OT1	TOT
Best Scoring Run	8(2 nd 10:31)	11(1 st 12:55)	Paint	32	28				-	70
Lead Changes	1	3	Second Chance	14	6	GT	29	36	/	72
Times Tied	1	0	Fast Breaks	6	4	ND	30	35	8	73
Time with Lead	20:00	16:37	Bench	37	16	ND	30	35	8	/3

NOTRE DAME, 73 SYRACUSE, 78

Jan. 14, 2023 JMA Wireless Dome (Syracuse, NY)

NC44

GAME

Official Basketball Box Score - Final Notre Dame at Syracuse 01/14/23 JMA Wireless Dome, Syracuse 2022-23 Men's Basketball

Notre	Dame - 73	Re	cord: 9-	9 (1-6)																	
			FG	3P	FT	Re	ebou	ınds	Fo	uls	TP	AS	т0		Blo	cks			Shootii	ng By Pe	riod
NO.	Name	Min	M-A	M-A	M-A	OR	DR	TOT	PF	FD	IP	AS	10	51	BS	BA	+/-	1 st	FG%	14-26	53.8%
14	Nate Laszewski	F 35:46	5-8	3-5	1-1	2	8	10	4	2	14	3	0	0	1	0	1		3PT%	9-18	50.0%
1	JJ Starling	3 26:44	3-10	0-3	0-0	0	0	0	4	1	6	2	0	0	0	1	-7		FT%	3-4	75%
3	Trey Wertz	38:07	4-9	4-8	0-0	1	6	7	1	0	12	4	1	0	0	1	-6	2 nd	FG%	13-33	39.4%
5	Cormac Ryan	3 26:13	1-6	1-5	0-0	0	2	2	4	1	3	3	0	1	2	2	3		3PT%	6-19	31.6%
23	Dane Goodwin	38:38	6-13	3-9	0-0	1	1	2	2	0	15	6	1	2	0	1	-5		FT%	1-1	100%
10	Marcus Hammond	22:36	6-10	4-7	2-2	0	1	1	2	3	18	3	0	0	0	0	-9	GN	FG%	27-59	45.8%
2	Ven-Allen Lubin	11:56	2-3	0-0	1-2	1	2	3	2	3	5	0	1	0	0	1	-2		3PT%	15-37	40.5%
Tear	n	•				3	1	4			0		2		•				FT%	4-5	80.0%
Tota	ls		27-59	15-37	4-5	8	21	29	19	10	73	21	5	3	3	6	-5		Dead	Ball Rebo	unds: 0, 0
						•						Te	echn	ical	Fou	s::N	ONE				

Syrac	use - 78	R	ecord: 12	2-6 (5-2)															
			FG	3P	FT	Re	ebou	ınds	Fo	uls	TP		то	ОТ	Blo	cks	+/-	Shooti	ng By Pe	erioc
NO.	Name	Min	M-A	M-A	M-A	OR	DR	TOT	PF	FD	IP	AS	10	51	BS	BA	+/-	1 st FG%	14-31	4
0	Chris Bell	F 34:16	6-9	5-8	0-0	0	3	3	1	0	17	0	0	0	0	0	9	3PT%	5-13	38
13	Benny Williams	F 10:52	2-4	1-1	0-0	0	3	3	0	0	5	1	1	0	0	0	-6	FT%	3-3	- 1
14	Jesse Edwards	C 36:02	5-9	0-0	3-4	4	11	15	3	5	13	4	2	0	4	1	2	2 nd FG%	14-23	6
3	Judah Mintz	G 37:57	3-9	0-3	8-10	0	0	0	2	9	14	8	1	0	0	0	6	3PT%	3-6	5
11	Joseph Girard III	G 31:23	2-9	1-5	2-2	0	2	2	0	1	7	4	2	0	0	2	-1	FT%	11-15	7
1	Maliq Brown	29:08	7-8	0-0	1-2	3	3	6	2	3	15	2	0	1	2	0	11	GM FG%	28-54	5
5	Justin Taylor	12:17	2-5	1-2	0-0	0	2	2	0	0	5	1	0	0	0	0	2	3PT%	8-19	4
10	Symir Torrence	04:07	0-0	0-0	0-0	0	0	0	1	1	0	0	0	0	0	0	-1	FT%	14-18	7
55	Mounir Hima	03:58	1-1	0-0	0-0	1	0	1	1	0	2	1	0	0	0	0	3	Dead	Ball Rebo	ound
Tea	n					1	- 1	2			0		0							
Tota	ls		28-54	8-19	14-18	9	25	34	10	19	78	21	6	1	6	3	5			
												Te	chn	ical	Fou	s::N	ONE			

									i ouis
	ND	SYR	Points from	ND	SYR	Period	b D.	id C	
Biggest lead	12 (2 nd 12:54)	5 (2 nd 0:20)	Turnovers	5	7	Period	1st	2nd	TOT
Best Scoring Run	6(1st 12:56)	7(2 nd 7:36)	Paint	20	36				
Lead Changes	11		Second Chance	8	16	ND	40	33	73
Times Tied	8		Fast Breaks	5	4	SYR	36	42	78
Time with Lead	26:19	07:13	Bench	23	22	OTH	36	42	78

FLORIDA ST, 84

NOTRE DAME, 71

Jan. 17, 2023 Purcell Pavilion (South Bend, IN)

GT

Lead Changes
Times Tied
Time with Lead 20:00

Official Basketball Box Score - Final Florida St. at Notre Dame Purcell Pavilion at the Joyce Center, Notr 2022-23 Men's Basketball

45.2% 33.3% 87.5% 59.1% 50.0% 76.2% 50.9% 38.9% 79.3%

35.5% 25.0% 66.7% 41.7% 30.0% 75% 38.8% 28.1% 71.4%

Shooting By Pi
st FG% 11-31
3PT% 3-12
FT% 4-6
and FG% 15-36
3PT% 6-20
FT% 6-8
M FG% 26-67
3PT% 9-32
FT% 10-14
Dead Rall Reby

rio	da St 84		Re	cord: 6-	13 (4-4)													
				FG	3P	FT	Re	bou	nds	Fo	uls	ΤP	AS	то	от	Blo	cks	+/-	ıl
0.	. Name		Min	M-A	M-A	M-A	OR	DR	TOT	PF	FD	ir.	АЗ	10	31	BS	BA	+/-	ı
3	Cameron Corhen	F	29:09	4-6	0-0	2-2	2	2	4	3	1	10	1	1	0	1	0	14	ı
1	Jalen Warley	G	34:18	4-6	1-2	8-10	1	3	4	3	6	17	3	1	0	0	0	9	ı
4	Caleb Mills	G	23:14	3-6	0-1	5-5	1	4	5	2	4	11	3	3	0	1	0	23	ı
22	Darin Green Jr.	G	35:59	6-13	4-8	4-4	0	2	2	0	2	20	1	2	0	0	0	4	ı
15	Matthew Cleveland	G	36:52	5-10	1-3	3-6	0	16	16	1	3	14	5	2	0	3	0	9	ı
5	De'Ante Green		05:14	0-0	0-0	1-2	0	0	0	0	1	1	0	1	0	0	0	2	ı
1	Baba Miller		18:14	2-4	0-1	0-0	1	5	6	2	1	4	0	1	0	0	0	2	ı
0	Chandler Jackson		08:51	2-4	1-1	0-0	0	0	0	2	0	5	1	0	0	0	0	9	ı
2	Tom House		02:32	0-2	0-2	0-0	0	0	0	0	0	0	0	0	0	0	0	-4	1

				FG	3P	FT	Re	bou	ınds	Fo	uls					Blo	cks			Shootin	ng By Peri
NO.	Name		Min	M-A	M-A	M-A	OR	DR	тот	PF	FD	TP	AS	10	ST	BS	BA	+/-	1 st	FG%	14-31
3	Cameron Corhen	F	29:09	4-6	0-0	2-2	2	2	4	3	1	10	1	1	0	1	0	14		3PT%	4-12
1	Jalen Warley	G	34:18	4-6	1-2	8-10	1	3	4	3	6	17	3	1	0	0	0	9		FT%	7-8
4	Caleb Mills	G	23:14	3-6	0-1	5-5	1	4	5	2	4	11	3	3	0	1	0	23	2 nd	FG%	13-22
22	Darin Green Jr.	G	35:59	6-13	4-8	4-4	0	2	2	0	2	20	1	2	0	0	0	4		3PT%	3-6
35	Matthew Cleveland	G	36:52	5-10	1-3	3-6	0	16	16	1	3	14	5	2	0	3	0	9		FT%	16-21
5	De'Ante Green		05:14	0-0	0-0	1-2	0	0	0	0	1	1	0	1	0	0	0	2	GM	FG%	27-53
11	Baba Miller		18:14	2-4	0-1	0-0	1	5	6	2	1	4	0	1	0	0	0	2		3PT%	7-18
0	Chandler Jackson		08:51	2-4	1-1	0-0	0	0	0	2	0	5	1	0	0	0	0	9		FT%	23-29
12	Tom House		02:32	0-2	0-2	0-0	0	0	0	0	0	0	0	0	0	0	0	-4		Dead	Ball Rebour
24	Naheem McLeod		05:37	1-2	0-0	0-0	1	1	2	0	0	2	0	0	0	1	0	-3			
Tear	n						1	2	3			0		1		•					
Tota	ıls			27-53	7-18	23-29	7	35	42	13	18	84	14	12	0	6	0	13			
													Te	chn	ical	Foul	s::N	ONE			

				FG	3P	FT	Re	bou	ınds	Fo	uls	TP	40	то	ст	Blo	cks	+/-
NO.	Name		Min	M-A	M-A	M-A	OR	DR	TOT	PF	FD	11-	AS	10	31	BS	BA	+/-
14	Nate Laszewski	F	26:32	2-5	1-3	2-2	0	3	3	4	4	7	1	0	0	0	1	-13
1	JJ Starling	G	30:20	5-12	1-3	1-2	0	1	1	2	1	12	0	2	0	0	1	-4
3	Trey Wertz	G	28:44	5-14	1-7	4-4	1	2	3	3	3	15	5	0	2	0	1	-14
5	Cormac Ryan	G	30:49	2-7	0-4	2-4	2	4	6	3	3	6	2	1	2	0	0	-3
23	Dane Goodwin	G	38:16	5-11	1-3	0-0	4	4	8	4	1	11	1	0	2	0	0	-10
10	Marcus Hammond		29:51	7-17	5-12	0-0	0	2	2	2	0	19	1	0	1	0	2	-18
2	Ven-Allen Lubin		13:03	0-1	0-0	1-2	1	2	3	0	1	1	0	1	0	0	1	-5
25	Matt Zona		02:25	0-0	0-0	0-0	0	1	1	0	0	0	0	0	0	0	0	2
Tear	n						0	2	2			0		0				
Tota	ls			26-67	9-32	10-14	8	21	29	18	13	71	10	4	7	0	6	-13

	FSU	ND	Points 1
Biggest lead	24 (1 st 11:05)	0 (1 st 20:00)	Turnov
Best Scoring Run	13(1st 16:17)	10(2 nd 3:23)	Paint
Lead Changes	0		Second
Times Tied	0		Fast Br
Time with Lead	39:36	00:00	Bench

Points from	FSU	ND	Period	hı D	oriod C	corina
Turnovers	10	14	renou	1st	2nd	TOT
Paint	28	30	FSU	39	45	
Second Chance	4	9	FSU	39	45	84
Fast Breaks	8	7	ND	29	42	71
Bench	12	20	ND	29	42	/1

GAME

BOSTON COLLEGE, 84

NOTRE DAME, 72

Record: 9-11 (3-6)

Jan. 21, 2023 Purcell Pavilion (South Bend, IN)

NC44 Boston College - 84 Official Basketball Box Score - Final Boston College at Notre Dame 01/21/23 Purcell Pavilion at the Joyce Center, Notre Dar 2022-23 Men's Basketball

Officials: Jamie Luckie, A.J. Desai, Jemel Spearman

				FG	3P	FT	Re	bou	nds	Fo	uls	тп	۸0	то	от	Blo	cks	+/-	Shoot	ng By Pe	eriod
NO.	Name	Mi	in	M-A	M-A	M-A	OR	DR	TOT	PF	FD	11-	АЗ	10	31	BS	BA	+/-	1st FG%	14-30	46.7%
10	Prince Aligbe	F 22:	:38	1-3	1-1	2-4	0	2	2	1	2	5	2	0	1	0	0	17	3PT%	7-11	63.6%
12	Quinten Post	F 30:	:23	10-14	4-5	5-5	4	10	14	3	5	29	0	4	0	2	0	19	FT%	1-2	50%
3	Jaeden Zackery	30:	:52	1-3	0-1	2-2	0	4	4	5	1	4	3	2	1	0	1	7	2 nd FG%	15-21	71.4%
5	DeMarr Langford Jr. 0	33:	:51	4-6	0-0	2-2	0	1	1	3	1	10	4	1	3	0	0	26	3PT%	4-8	50.0%
11	Makai Ashton-Langford	35:	:11	6-14	4-8	4-4	0	2	2	1	5	20	7	1	1	1	0	18	FT%	14-15	93.3%
1	T.J. Bickerstaff	17:	:22	3-3	0-0	0-0	0	3	3	2	0	6	1	3	1	0	0	-5	GM FG%	29-51	56.9%
21	Devin McGlockton	09:	:37	1-2	0-0	0-0	0	1	1	1	0	2	1	0	0	0	0	-7	3PT%	11-19	57.9%
45	Mason Madsen	20:	:06	3-6	2-4	0-0	0	2	2	4	0	8	2	1	1	0	0	-15	FT%	15-17	88.2%
Tea	m						0	1	1			0		0					Dead	Ball Rebo	unds: 2, 0
Tota	ils			29-51	11-19	15-17	4	26	30	20	14	84	20	12	8	3	1	12			

	D 70		_															ONE			
Notre	Dame - 72		He		-11 (1-8)		-			-				_		ъ.		_	01		
				FG	3P	FT			nds	-		TP	AS	то	ST		cks	+/-		ing By Pe	
NO.	. Name		Min	M-A	M-A	M-A	OR	DR	TOT	PF	FD					BS	BA		1 st FG%	14-30	46.7%
14	Nate Laszewski	F	38:47	8-11	7-9	6-6	0	7	7	3	6	29	3	2	0	1	1	-8	3PT%	6-13	46.2%
1	JJ Starling	G	25:39	1-5	0-3	1-2	0	1	1	3	1	3	0	0	2	0	0	-19	FT%	1-2	50%
5	Cormac Ryan	G	29:04	4-10	3-7	2-4	1	2	3	1	2	13	4	3	3	0	0	-9	2 nd FG%	9-23	39.1%
10	Marcus Hammond	G	31:48	2-6	1-4	2-4	1	2	3	3	2	7	1	1	1	0	1	-8	3PT%	6-18	33.3%
23	Dane Goodwin	G	36:57	5-13	1-6	2-4	1	4	5	2	5	13	2	2	4	0	0	-5	FT%	13-20	65%
3	Trey Wertz		21:18	0-3	0-2	0-0	0	1	1	2	1	0	3	3	0	0	0	-12	GM FG%	23-53	43.4%
2	Ven-Allen Lubin		15:19	3-5	0-0	1-2	4	0	4	0	3	7	0	1	0	0	1	2	3PT%	12-31	38.7%
25	Matt Zona		01:08	0-0	0-0	0-0	0	1	1	0	0	0	0	0	0	0	0	-1	FT%	14-22	63.6%
Tea	m						0	0	0			0		0					Dead	Ball Rebo	unds: 5, 0
Tota	als			23-53	12-31	14-22	7	18	25	14	20	72	13	12	10	1	3	-12			
							_			_			Te	echn	ical	Fou	ls::N	ONE			

BC	ND	Dointo from	BC.	ND	_			
14 (2nd 14-55)	Q (1St 5:12)				Perio	d by F		
,	,	Turnovers	11	12		1st	2nd	TOT
15(2 nd 14:55)	8(1 st 8:52)	Paint	28	16				
8		Second Chance	10	7	BC	36	48	84
4		Fast Breaks	10	5	ND	0.5	07	72
27:56	09:20	Bench	16	7	ND	33	3/	12
	14 (2 nd 14:55) 15(2 nd 14:55) 8 4	14 (2 nd 14:55) 9 (1 st 5:12) 15(2 nd 14:55) 8(1 st 8:52) 8 4	14 (2 nd 14:55) 9 (1 st 5:12) Turnovers 15(2 nd 14:55) 8(1 st 8:52) Paint Second Chance 4 Fast Breaks	14 (2 nd 14:55) 9 (1 st 5:12) Turnovers 11 15(2 nd 14:55) 8(1 st 8:52) Paint 28 8 Second Chance 10 Fast Breaks 10	14 (2 nd 14:55) 9 (1 st 5:12) Turnovers 11 12 15(2 nd 14:55) 8(1 st 8:52) Paint 28 16 Second Chance 10 7 Fast Breaks 10 5	14 (2 nd 14.55) 9 (1 st 5:12) Points from BC ND Perio 11 12 15(2 nd 14.55) 8(1 st 8.52) Paint 28 16 BC BC Past Breaks 10 5 BC ND Perio Per	14 (2 rd 14:55) 9 (1 st 5:12) Points from BC ND Period by F 15(2 rd 14:55) 9 (1 st 6:52) Paint 28 16 BC 36 Second Chance 10 7 4 Fast Breaks 10 5 MPD 35	14 (2 rd 14:55) 9 (1 rd 5:12) Points from BC ND Period 12 15(2 rd 14:55) 8 (1 rd 8:52) Paim 28 16 Second Chance 10 7 4 Fast Breaks 10 5 ND 95 27

NOTRE DAME 82

Jan. 24, 2023 PNC Arena (Raleigh, NC)

RV/RV NC STATE, 85

NC44

Official Basketball Box Score - Fins Notre Dame at NC State 01/24/23 PNC Arens, Raleigh 2022-23 Men's Basketball

Technical Fouls::NONE

Notre	Dame - 82		Re	cord: 9-	12 (1-9)												
				FG	3P	FT	Re	bou	ınds	Fo	uls	TP	AS	то	ст	Blo	cks	+/-
NO.	Name	1	Min	M-A	M-A	M-A	OR	DR	TOT	PF	FD	11-	АЗ	10	31	BS	BA	+/-
14	Nate Laszewski	F 1	19:16	2-7	1-6	2-4	1	3	4	4	2	7	0	2	0	0	0	4
1	JJ Starling	G 3	36:43	7-14	0-2	4-4	0	7	7	1	3	18	3	3	0	0	1	7
5	Cormac Ryan	G 3	36:32	6-8	5-6	2-2	0	4	4	4	4	19	2	1	0	0	1	5
10	Marcus Hammond	G 3	37:13	4-7	0-1	3-5	4	6	10	3	6	11	4	1	0	0	1	-10
23	Dane Goodwin	G 2	9:47	4-8	3-5	0-0	0	5	5	4	1	11	1	2	0	0	1	3
3	Trey Wertz	1	8:15	1-2	0-1	4-4	0	3	3	0	2	6	1	5	1	0	0	-10
2	Ven-Allen Lubin	2	2:14	4-8	0-0	2-2	1	4	5	2	1	10	0	1	0	2	1	-14
Tear	m	Ů					2	1	3			0		0				
T-4-	-			00.54	0.04	47.04	^	200	4.4	40	40	00	4.4	4.5	4	^	-	^

															···			0
NC St	ate - 85		Re	cord: 16	-5 (6-4)												
				FG	3P	FT	Re	bou	ınds	Fo	uls	TP	AS	Τ0		Blo	cks	+/-
NO.	Name		Min	M-A	M-A	M-A	OR	DR	TOT	PF	FD	IP	AS	10	51	BS	BA	+/-
23	Greg Gantt	F	09:54	0-1	0-0	0-0	1	1	2	2	0	0	0	0	0	0	0	-11
30	D.J. Burns Jr.	F	24:25	7-15	0-0	0-0	2	2	4	2	1	14	3	0	1	0	0	-1
0	Terquavion Smith	G	38:39	2-14	2-9	11-13	0	3	3	1	6	17	6	1	3	1	0	2
1	Jarkel Joiner	G	37:57	9-18	2-5	8-8	1	5	6	2	5	28	1	1	1	0	1	6
14	Casey Morsell	G	37:53	4-10	2-6	1-2	1	2	3	2	2	11	1	0	0	0	0	-4
21	Ebenezer Dowuona		15:35	3-4	0-0	1-1	1	0	1	3	1	7	0	0	1	3	0	4
24	Ernest Ross		15:49	3-6	0-0	0-1	1	2	3	4	1	6	1	0	0	1	1	14
4	LJ Thomas		05:48	0-0	0-0	0-0	0	2	2	1	0	0	1	0	2	0	0	9
10	Breon Pass		14:00	0-0	0-0	2-2	0	3	3	2	2	2	0	0	1	0	0	-4
Tear	n						4	1	5			0		0				
Tota	ls			28-68	6-20	23-27	11	21	32	19	18	85	13	2	9	5	2	3

Shooti	ng By Pe	riod
1st FG%	14-36	38.9%
3PT%	2-10	20.0%
FT%	9-11	81.8%
2 nd FG%	14-32	43.8%
3PT%	4-10	40.0%
FT%	14-16	87.5%
GM FG%	28-68	41.2%
3PT%	6-20	30.0%
FT%	23-27	85.2%
Dead	Ball Rebo	unds: 0, 0

	ND	ST
Biggest lead	7 (1 st 1:22)	11 (1 st 10:43)
Best Scoring Run	10(1st 7:13)	11(2 nd 14:14)
Lead Changes		5
Times Tied		8
Time with Lead	10:13	25:28

Points from	ND	ST	Perio	d by F	Period :	Scoring
Turnovers	0	18		1st	2nd	TOT
Paint	34	40	1			
Second Chance	7	10	ND	42	40	82
Fast Breaks	9	18	ST	39	46	85
Rench	16	15	31	39	40	65

LOUISVILLE, 62 NOTRE DAME, 76

Jan. 28, 2023 Purcell Pavilion (South Bend, IN)

NC44

GAME

Louisville at Notre Dame

Louis	ville - 62		Red	ord: 2-1	9 (0-10))												
				FG	3P	FT	Re	bou	nds	Fo	uls	TP	•	то	от.	Blo	cks	+/-
NO.	Name		Min	M-A	M-A	M-A	OR	DR	тот	PF	FD	IP	AS	10	51	BS	BA	+/-
1	Mike James	F	30:22	6-8	2-3	0-0	0	4	4	1	1	14	1	1	0	0	0	-17
12	JJ Traynor	F	27:06	2-7	0-4	0-0	0	4	4	1	1	4	1	0	0	0	0	-19
21	Sydney Curry	F	15:29	1-4	0-0	1-2	1	3	4	0	3	3	1	1	0	0	0	-7
24	Jae'Lyn Withers	F	15:58	4-10	2-5	0-0	2	2	4	4	2	10	0	4	0	1	0	-15
3	El Ellis	G	37:58	4-12	0-4	0-0	0	4	4	3	3	8	6	1	1	0	0	-16
34	Emmanuel Okorafor		17:59	3-5	0-0	2-3	3	2	5	4	2	8	0	2	0	1	0	-9
22	Kamari Lands		20:31	3-3	2-2	0-0	0	1	1	1	0	8	2	2	0	1	0	10
4	Roosevelt Wheeler		04:57	0-0	0-0	1-2	1	2	3	0	1	1	0	0	0	0	0	-1
15	Hercy Miller		03:13	0-0	0-0	0-0	0	0	0	0	0	0	0	0	0	0	0	1
0	Devin Ree		08:19	0-2	0-2	0-0	0	2	2	0	0	0	0	1	0	0	0	-5
11	Fabio Basili		11:43	2-3	2-3	0-0	0	0	0	0	0	6	2	0	1	0	0	6
23	Alexander Payne		06:25	0-0	0-0	0-0	0	1	1	0	0	0	0	0	0	0	0	2
Tear	n				•	0	2	2			0		0					
Tota	ls		25-54	8-23	4-7	7	27	34	14	13	62	13	12	2	3	0	-14	

Shootii	ng By Pe	riod
1st FG%	10-30	33.3%
3PT%	2-11	18.2%
FT%	2-4	50%
2 nd FG% 3PT%	15-24	62.5%
3PT%	6-12	50.0%
FT%	2-3	66.7%
GM FG%	25-54	46.3%
3PT%	8-23	34.8%
FT%	4-7	57.1%
Dead	Ball Rebo	unds: 2, 0

Technical Fouls::NONE

Votre	otre Dame - 76 Record: 10-12 (2-9)																	
				FG	3P	FT	Re	bou	ınds	Fo	uls	ΤP		то	ОТ	Blo	cks	. 1
NO.	Name		Min	M-A	M-A	M-A	OR	DR	TOT	PF	FD	IP	AS	10	51	BS	BA	+/-
14	Nate Laszewski	F	36:16	5-9	3-4	4-5	0	5	5	2	5	17	3	0	0	0	0	10
1	JJ Starling	G	35:22	9-16	2-4	2-2	3	3	6	2	2	22	0	1	1	0	2	10
5	Cormac Ryan	G	35:01	4-8	2-5	1-1	0	4	4	3	3	11	8	1	3	0	0	18
10	Marcus Hammond	G	29:49	3-6	2-4	0-0	0	2	2	1	1	8	0	0	1	0	0	8
23	Dane Goodwin	G	39:19	5-16	0-6	0-0	4	6	10	2	2	10	4	0	0	0	1	13
3	Trey Wertz		19:48	2-7	1-5	1-2	0	0	0	3	1	6	1	1	0	0	0	6
13	Dom Campbell		04:25	1-2	0-0	0-0	0	1	1	0	0	2	0	0	0	0	0	5
Tear	n		1	2	3			0		0		•						
Tota	ls	8-10	8	23	31	13	14	76	16	3	5	0	3	14				
													Te	chn	ical	Foul	s::No	ONE

1	Shooti	ng By Pe	riod
1	1st FG%	18-35	51.4%
1	3PT%	7-16	43.8%
1	FT%	3-4	75%
ı	2 nd FG%	11-29	37.9%
L	3PT%	3-12	25.0%
ı	FT%	5-6	83.3%
ı	GM FG%	29-64	45.3%
1	3PT%	10-28	35.7%
L	FT%	8-10	80.0%
1	Dead	Ball Rebo	unds: 2, 0

UL ND Biggest lead 2 (1st 16:41) 30 (2nd 17:12) Best Scoring Run 14(2nd 8:19) 13(1st 13:17) Lead Changes Times Tied Time with Lead 00:43

oints from	JL	ND	Perio	d by F	Period 9	Scoring
ırnovers	4	16		1st	2nd	TOT
aint	30	32	UL			
econd Chance	7	5	UL	24	38	62
ast Breaks	9	10	ND	46	30	76
ench	23	8	ND	46	30	76

WAKE FOREST, 81

NOTRE DAME, 64

Record: 15-9 (7-6)

Feb. 4, 2023 Purcell Pavilion (South Bend, IN)



Official Basketball Box Score - Final Wake Forest at Notre Dame

NC44

NO. Name

2 Ven-Allen Lubin

14 Nate Laszewski

5 Cormac Ryau

10 Marcus Hammond

23 Dane Goodwin

3 Trey Wertz

25 Matt Zona

1 JJ Starling

Team

 GAME

GEORGIA TECH, 70

Official Basketball Box Score - Final Notre Dame at Georgia Tech

NOTRE DAME, 68

| New | New

Feb. 8, 2023 McCamish Pavilion (Atlanta, GA)

Team Totals

Shooting By Period

1st FG% 12-26 46.2%
3PT% 3-11 27.3%
FT% 0-1 0%
2nd FG% 17-29 58.6%
3PT% 11-19 57.9%
FT% 9-10 90%
CM FGW 20 55 52.9%

	FG 3P FT Rebounds Fouls Blocks																	
				FG	3P	FT	Re	bou	ınds	Fo	uls	TP	AS	то	ст	Blo	cks	+/-
NO.	Name		Min	M-A	M-A	M-A	OR	DR	TOT	PF	FD	11-	AS	10	31	BS	BA	+/-
11	Andrew Carr	F	30:54	2-5	0-2	1-2	0	4	4	0	1	5	0	0	0	1	0	8
1	Tyree Appleby	G	40:00	4-13	2-6	6-6	0	9	9	2	8	16	7	2	1	0	1	17
2	Cameron Hildreth	G	32:08	4-8	0-1	0-1	0	6	6	4	1	8	4	3	0	2	1	14
4	Daivien Williamson	G	31:59	2-6	2-6	0-0	0	4	4	4	0	6	0	1	0	0	0	13
30	Damari Monsanto	G	29:30	9-15	8-13	2-2	0	7	7	2	2	28	1	3	0	1	0	24
20	Davion Bradford		02:28	0-0	0-0	0-0	1	0	1	1	0	0	0	1	0	0	0	-6
34	Bobi Klintman		21:59	4-4	2-2	0-0	0	4	4	2	0	10	2	1	0	2	0	8
33	Matthew Marsh		11:02	4-4	0-0	0-0	2	2	4	0	0	8	0	1	0	0	0	7
Tear	n						1	1	2			0		2				
Tota	ls			29-55	14-30	9-11	4	37	41	15	12	81	14	14	1	6	2	17

30	Daman Wonsano	u		9-10	0-10	2.2	U	- /	- /	1 -	_	20	,	3	U		U	24		F1%	9-10	90%
20	Davion Bradford		02:28	0-0	0-0	0-0	1	0	1	1	0	0	0	1	0	0	0	-6	GN	IFG%	29-55	52.7%
34	Bobi Klintman		21:59	4-4	2-2	0-0	0	4	4	2	0	10	2	1	0	2	0	8	1	3PT%	14-30	46.7%
33	Matthew Marsh		11:02	4-4	0-0	0-0	2	2	4	0	0	8	0	1	0	0	0	7		FT%	9-11	81.8%
Tear	n		•				1	1	2	T		0		2						Dead	Ball Rebo	unds: 1, 0
Tota	ls			29-55	14-30	9-11	4	37	41	15	12	81	14	14	1	6	2	17				
	December 10 10 (0 10)														nical	Fou	ls::N	ONE				
Notre	tre Dame - 64 Record: 10-13 (2-10)																					
				FG	3P	FT	Re	bou	nds	Fo	elu	тп	۸0	то	ст	Blo	cks	+/-		Shooti	ng By Pe	riod
NO.	Name		Min	M-A	M-A	M-A	OR	DR	TOT	PF	FD	11	АЗ	10	31	BS	BA	+/-	1 st	FG%	12-35	34.3%
14	Nate Laszewski	F	34:49	7-15	2-9	2-2	2	5	7	1	4	18	1	0	2	0	0	-18		3PT%	0-8	0.0%
1	JJ Starling	G	31:26	4-9	0-1	0-1	0	3	3	3	2	8	0	0	0	0	0	-16		FT%	2-2	100%
5	Cormac Ryan	G	29:34	5-13	0-3	2-3	1	0	1	3	4	12	2	3	2	0	1	-9	2 ^{no}	FG%	15-36	41.7%
10	Marcus Hammond	G	28:05	4-12	1-3	1-1	0	5	5	3	1	10	0	0	1	1	2	-5		3PT%	4-13	30.8%
23	Dane Goodwin	G	28:43	2-12	1-4	1-1	3	4	7	1	2	6	3	0	0	1	1	-13		FT%	4-8	50%
3	Trey Wertz		30:04	3-6	0-1	0-0	0	2	2	0	1	6	4	1	1	0	1	-20	GN	IFG%	27-71	38.0%
25	Matt Zona		15:37	2-4	0-0	0-0	2	2	4	1	0	4	0	0	0	0	1	-2		3PT%	4-21	19.0%
4	Alex Wade		00:51	0-0	0-0	0-0	0	0	0	0	0	0	0	0	0	0	0	-1	1	FT%	6-10	60.0%
	Tony Sanders Jr.		00:51	0-0	0-0	0-2	1	0	1	0	1	0	0	0	0	0	0	-1		Dead	Ball Rebo	unds: 1,
T							4	^	^			>		^								

Re	cord: 10	-13 (2-	10)																
	FG	3P	FT	Re	bοι	ınds	Fo	uls	TP	•	то	ОТ	Blo	cks			Shooti	ng By Pe	riod
ı	M-A	M-A	M-A	OR	DR	TOT	PF	FD	IP	AS	10	51	BS	BA	+/-	1 st	FG%	12-35	34.3%
9	7-15	2-9	2-2	2	5	7	1	4	18	1	0	2	0	0	-18		3PT%	0-8	0.0%
6	4-9	0-1	0-1	0	3	3	3	2	8	0	0	0	0	0	-16		FT%	2-2	100%
4	5-13	0-3	2-3	1	0	1	3	4	12	2	3	2	0	1	-9	2 ^{no}	FG%	15-36	41.7%
5	4-12	1-3	1-1	0	5	5	3	1	10	0	0	1	1	2	-5		3PT%	4-13	30.8%
3	2-12	1-4	1-1	3	4	7	1	2	6	3	0	0	1	1	-13		FT%	4-8	50%
4	3-6	0-1	0-0	0	2	2	0	1	6	4	1	1	0	1	-20	GN	IFG%	27-71	38.0%
7	2-4	0-0	0-0	2	2	4	1	0	4	0	0	0	0	1	-2		3PT%	4-21	19.0%
1	0-0	0-0	0-0	0	0	0	0	0	0	0	0	0	0	0	-1		FT%	6-10	60.0%
1	0-0	0-0	0-2	1	0	1	0	1	0	0	0	0	0	0	-1	_	Dead	Ball Rebo	unds: 1, 0
				1	2	3			0		0		•						
	27-71	4-21	6-10	10	23	33	12	15	64	10	4	6	2	6	-17				
-				_			_			_	-	٠.	-		0115				

Pe	riod
15	34.3%
t	0.0%
	100%
16	41.7%
3	30.8%
	50%
1	38.0%
1	19.0%
0	60.0%
ebo	unds: 1, 0

Б

										Cilii	Icai	· oui	3	JIVL				
Georg	gia Tech - 70		Red	ord: 9-1	15 (2-12	2)												
				FG	3P	FT	Re	bou	nds	Fo	uls	ΤP	AS	то	от	Blo	cks	+/-
NO.	Name		Min	M-A	M-A	M-A	OR	DR	TOT	PF	FD	11-	АЗ	10	31	BS	BA	+/-
4	Ja'von Franklin	F	30:55	6-10	0-0	4-5	2	7	9	2	3	16	3	3	1	1	0	5
0	Lance Terry	G	40:00	8-15	3-6	0-0	1	2	3	3	4	19	3	2	0	0	1	2
1	Kyle Sturdivant	G	34:21	5-10	2-5	0-0	0	3	3	2	1	12	0	1	0	0	0	-6
3	Dallan "Deebo" Coleman	G	20:40	3-8	2-5	3-3	0	4	4	3	2	11	0	1	0	0	1	2
13	Miles Kelly	G	21:25	2-6	0-3	0-0	0	2	2	1	0	4	1	0	0	0	0	0
5	Deivon Smith		32:18	3-9	1-2	1-2	2	7	9	2	3	8	7	0	2	1	0	3
14	Jalon Moore		11:16	0-1	0-0	0-0	0	3	3	1	0	0	1	2	0	0	0	7
24	Rodney Howard	09:05	0-1	0-0	0-2	2	0	2	0	1	0	0	0	0	1	0	-3	
Tear	n		1	0	1			0		0								
Tota	ls	8-12	8	28	36	14	14	70	15	9	3	3	2	2				
								Tech	nnica	I Fo	uls:	Terry	2 nd 1	4:34				

s	.,			Shooti	ng By Pe	eriod
А	+/-		1 st	FG%	15-32	46.9%
)	5			3PT%	6-14	42.9%
1	2			FT%	2-6	33.3%
)	-6		2 nd	FG%	12-28	42.9%
1	2			3PT%	2-7	28.6%
)	0			FT%	6-6	100%
)	3		GM	FG%	27-60	45.0%
)	7			3PT%	8-21	38.1%
)	-3			FT%	8-12	66.7%
		ľ		Dead	Ball Rebo	ounds: 2, 1
2	2					
nd 1	4:34					

Shooting By Per

1st FG% 14-28
3PT% 5-14
FT% 4-4
2nd FG% 9-28
3PT% 3-10
FT% 10-11
GM FG% 23-56
3PT% 8-24
FT% 14-15

35.7% 100% 32.1% 30.0% 90.9% 41.1% 33.3%

							CIIIII	Cai Fu	uisw
	WAKE	ND	Points from	WAKE	ND	Period b	. D		!
Biggest lead	17 (2 nd 4:27)	12 (1 st 12:45)	Turnovers	8	14	Period b		2nd	
Best Scoring Run	8(2 nd 17:47)	13(1 st 12:45)	Paint	28	40	****	_		
Lead Changes	6		Second Chance	3	6	WAKE	27	54	81
Times Tied		1	Fast Breaks	3	8	ND	26	38	64
Time with Lead	24:00	14:57	Bench	18	10	ND	20	38	64

	ND	GaTech							
Dinnerthand	nd	et	Points from	ND	GaTech	Period by	Per	iod So	oring
	6 (2 nd 7:59)			9	5		1st	2nd	TOT
Best Scoring Run	10(2 nd 7:59)	8(2 nd 2:58)	Paint	26	34	T			
Lead Changes	11		Second Chance	8	6	ND	37	31	68
Times Tied	10	3	Fast Breaks	8	7	GaTech	38	32	70
Time with Lead	08:52	21:33	Bench	2	8	Garecn	38	32	70

VIRGINIA TECH, 93 NOTRE DAME, 87

NC44

Feb. 11, 2023 Purcell Pavilion (South Bend, IN)

Official Basketball Box Score - Final
Virginia Tech at Notre Dame
02/11/23 Purcell Pavilion at the Joyce Center, Notre Dame

GAME

Feb. 14, 2023 Cameron Indoor (Durham, NC)

																O.	liciais	. Det
Virgi	nia Tech - 93		Re	cord: 15	-10 (5-	9)												
				FG	3P	FT	Re	bou	ınds	Fo	uls	ΤP	40	то	ст	Blo	cks	+/-
NO.	Name		Min	M-A	M-A	M-A	OR	DR	TOT	PF	FD	ir.	AS	10	31	BS	BA	+/-
21	Grant Basile	F	26:35	13-19	3-7	4-4	2	5	7	2	4	33	0	1	0	0	0	0
25	Justyn Mutts	F	39:00	7-16	2-5	3-7	2	6	8	2	6	19	9	3	1	1	1	6
0	Hunter Cattoor	G	35:49	2-3	2-3	2-2	0	4	4	2	2	8	3	0	1	0	0	4
2	MJ Collins	G	34:48	4-7	1-3	3-3	0	2	2	2	1	12	0	1	0	0	0	7
3	Sean Pedulla	G	40:00	4-7	1-3	3-3	0	1	1	4	3	12	5	0	1	0	0	6
15	Lynn Kidd		07:09	2-2	0-0	2-2	1	1	2	1	1	6	1	0	0	0	0	9
11	John Camden		09:23	0-1	0-0	0-0	0	1	1	0	0	0	0	0	0	0	0	1
34	Mylyjael Poteat		07:16	0-1	0-0	3-4	2	2	4	0	2	3	1	0	0	0	0	-3
Tear	n						0	0	0			0		0				
Tota	ıls			32-56	9-21	20-25	7	22	29	13	19	93	19	5	3	1	1	6

Officials: Bert Smith, Bill Covington Jr, Lamar Simpson Shooting By Period

at FG% 15-28 53.6%

3PT% 7-14 50.0%

FT% 6-8 75%

ad FG% 17-28 60.7%

3PT% 2-7 28.6%

FT% 14-17 82.4%

MFG% 32-55 57.1%

3PT% 9-21 42.9%

FF% 20-25 80.0%

Dead Ball Rebounds 2.0

	Notice Dallie - 67 Record. 10-13 (2-12)																
			FG	3P	FT	Re	bou	ınds	Fo	uls	TD	AS	то	от	Blo	cks	+/-
NO.	Name	Min	M-A	M-A	M-A	OR	DR	TOT	PF	FD	11-	AS	10	31	BS	BA	+/-
2	Ven-Allen Lubin	F 22:52	5-8	0-1	1-1	3	2	5	2	3	11	1	0	0	0	0	-6
14	Nate Laszewski	35:48	12-17	6-9	3-4	1	7	8	2	6	33	0	0	1	1	0	0
5	Cormac Ryan (37:18	6-10	5-9	0-0	0	2	2	2	0	17	3	2	0	0	0	-6
10	Marcus Hammond (25:35	4-8	1-4	0-0	0	0	0	4	0	9	4	1	0	0	0	-9
23	Dane Goodwin	28:44	2-6	0-2	1-1	0	4	4	3	1	5	3	1	0	0	1	-10
1	JJ Starling	23:18	4-10	0-3	1-1	1	3	4	2	3	9	2	0	0	0	0	-2
3	Trey Wertz	18:11	1-2	1-2	0-0	0	1	1	1	0	3	1	1	0	0	0	-3
25	Matt Zona	08:14	0-1	0-0	0-0	1	0	1	3	0	0	0	0	0	0	0	6
Tear	n					0	1	1			0		1				
Tota	ls	34-62	13-30	6-7	6	20	26	19	13	87	14	6	1	1	1	-6	

Shooting By Period

1st FG% 15-27 55.6%
3PT% 7-13 53.8%
FT% 3-3 100%
100%
101 FG% 19-35 54.3%
FT% 3-4 75%
M FG% 3-4 254.8%
M FG% 3-4 254.8%
FT% 6-7 85.7%
Dead Ball Rebounds: 1.0

Technical Fouls: NONE

	VT	ND				
Biggest lead	10 (2 nd 3:49)	7 (1 st 9:46)				
Best Scoring Run	10(1st 2:34)	9(1st 15:22)				
Lead Changes	5					
Times Tied	5					
Time with Lead	22:03	13:38				

Points from	VT	ND	Perio	d by F	Period 9	Scoring
Turnovers	7	8		1st	2nd	TOT
Paint	42	32	VT	43	50	
Second Chance	8	11	VI	43	50	93
Fast Breaks	0	0	ND	40	47	87
Bench	9	12	ND	40	47	07

28 GAME

NORTH CAROLINA

NOTRE DAME

NOTRE DAME

DUKE

Feb. 22, 2023 Purcell Pavilion (South Bend, IN)

NOTRE DAME

VIRGINIA

Feb. 18, 2023 JPJ Arena (Charlottesville, VA)

NOTRE DAME GAME BY GAME COMPARISON

				Total		3-Pointe	ers	Free thr	rows		Rebo	ounds	,							
Opponent	Date	Score		FG-FGA	PCT	3FG-3FGA	PCT	FT-FTA	PCT	OFF	DEF	TOT	AVG	PF	Α	то	BLK	STL	PTS	AVG
Radford	11/10/2022	79-76	W	25-48	.521	8-22	.364	21-25	.840	6	26	32	32.0	15	11	10	1	3	79	79.0
Youngstown St.	11/13/2022	88-81	W	33-55	.600	8-15	.533	14-15	.933	7	25	32	32.0	11	11	14	3	4	88	83.5
Southern Ind.	11/16/2022	82-70	W	25-53	.472	9-26	.346	23-28	.821	5	30	35	33.0	14	12	10	4	3	82	83.0
Lipscomb	11/18/2022	66-65	W	25-56	.446	12-30	.400	4-5	.800	5	19	24	30.8	6	11	7	3	5	66	78.8
Bowling Green	11/22/2022	82-66	W	31-56	.554	7-20	.350	13-16	.813	3	28	31	30.8	8	16	5	4	7	82	79.4
vs St. Bonaventure	11/25/2022	51-63	L	19-55	.345	2-17	.118	11-15	.733	9	23	32	31.0	12	6	9	2	5	51	74.7
Michigan St.	11/30/2022	70-52	W	27-54	.500	11-26	.423	5-8	.625	4	26	30	30.9	12	13	6	3	2	70	74.0
Syracuse	12/03/2022	61-62	L	23-60	.383	11-33	.333	4-5	.800	12	25	37	31.6	6	15	10	3	4	61	72.4
Boston U.	12/07/2022	81-75	W	26-53	.491	9-17	.529	20-24	.833	5	26	31	31.6	16	13	8	6	8	81	73.3
Marquette	12/11/2022	64-79	L	23-55	.418	10-25	.400	8-12	.667	9	23	32	31.6	16	13	10	4	1	64	72.4
vs Georgia	12/18/2022	62-77	L	23-54	.426	11-23	.478	5-6	.833	5	20	25	31.0	18	12	15	4	7	62	71.5
at Florida St.	12/21/2022	72-73	L	28-55	.509	9-19	.474	7-9	.778	5	23	28	30.8	9	12	7	2	2	72	71.5
Jacksonville	12/27/2022	59-43	W	25-62	.403	7-27	.259	2-4	.500	6	26	32	30.8	8	13	7	4	7	59	70.5
Miami (FL)	12/30/2022	65-76	L	25-56	.446	9-24	.375	6-7	.857	8	23	31	30.9	15	11	17	4	2	65	70.1
at Boston College	01/03/2023	63-70	L	24-60	.400	10-29	.345	5-10	.500	6	22	28	30.7	17	10	5	1	5	63	69.7
at North Carolina	01/07/2023	64-81	L	25-60	.417	7-18	.389	7-14	.500	7	25	32	30.8	16	11	8	1	5	64	69.3
Georgia Tech	01/10/2023	73-72	Wot	25-59	.424	9-24	.375	14-19	.737	7	26	33	30.9	15	12	14	6	7	73	69.5
at Syracuse	01/14/2023	73-78	L	27-59	.458	15-38	.395	4-5	.800	8	21	29	30.8	19	21	5	3	3	73	69.7
Florida St.	01/17/2023	71-84	L	26-67	.388	9-32	.281	10-14	.714	8	21	29	30.7	18	10	4	0	7	71	69.8
Boston College	01/21/2023	72-84	L	23-53	.434	12-31	.387	14-22	.636	7	18	25	30.4	14	13	12	1	10	72	69.9
at NC State	01/24/2023	82-85	L	28-54	.519	9-21	.429	17-21	.810	8	33	41	30.9	18	11	15	2	1	82	70.5
Louisville	01/28/2023	76-62	W	29-64	.453	10-28	.357	8-10	.800	8	23	31	30.9	13	16	3	0	5	76	70.7
Wake Forest	02/04/2023	64-81	L	27-71	.380	4-21	.190	6-10	.600	10	23	33	31.0	12	10	4	2	6	64	70.4
at Georgia Tech	02/08/2023	68-70	L	23-56	.411	8-24	.333	14-15	.933	5	27	32	31.0	14	11	7	2	4	68	70.3
Virginia Tech	02/11/2023	87-93	L	34-62	.548	13-30	.433	6-7	.857	6	20	26	30.8	19	14	6	1	1	87	71.0
Total		1775		649-1437	.452	229-620	.369	248-326	.761	169	602	771	30.8	341	308	218	66	114	1775	71.0
Opponents		1818		684-1452	.471	178-503	.354	272-354	.768	202	663	865	34.6	353	349	225	77	118	1818	72.7

Notre Dame Averages

Games Played	Points/ game	FG Pct	3FG Pct	FT Pct	Rebounds/ game	Assists/ game	Turnovers/ game	Assist/Turnover ratio	Steals/ game	Blocks/ game
25	71.0	45.2	36.9	76.1	30.8	12.3	8.7	1.4	4.6	2.6

OPPONENT GAME BY GAME COMPARISON

				Total		3-Point	ers	Free th	rows		Rebo	ounds								
Opponent	Date	Score		FG-FGA	PCT	3FG-3FGA	PCT	FT-FTA	PCT	OFF	DEF	тот	AVG	PF	Α	то	BLK	STL	PTS	AVG
Radford	11/10/2022	79-76	W	30-65	.462	8-20	.400	8-12	.667	10	19	29	29.0	21	12	6	1	6	76	76.0
Youngstown St.	11/13/2022	88-81	W	33-65	.508	7-22	.318	8-10	.800	8	16	24	26.5	17	14	9	4	6	81	78.5
Southern Ind.	11/16/2022	82-70	W	26-63	.413	7-21	.333	11-15	.733	8	27	35	29.3	21	14	7	0	7	70	75.7
Lipscomb	11/18/2022	66-65	W	29-53	.547	6-13	.462	1-1	1.000	5	27	32	30.0	10	13	10	2	3	65	73.0
Bowling Green	11/22/2022	82-66	W	26-60	.433	6-21	.286	8-9	.889	6	24	30	30.0	13	8	8	3	3	66	71.6
vs St. Bonaventure	11/25/2022	51-63	L	22-54	.407	10-24	.417	9-10	.900	9	29	38	31.3	14	15	11	2	3	63	70.2
Michigan St.	11/30/2022	70-52	W	21-54	.389	4-12	.333	6-6	1.000	3	26	29	31.0	12	8	8	2	4	52	67.6
Syracuse	12/03/2022	61-62	L	28-58	.483	3-18	.167	3-4	.750	5	25	30	30.9	9	14	4	0	7	62	66.9
Boston U.	12/07/2022	81-75	W	26-59	.441	12-29	.414	11-16	.688	10	25	35	31.3	19	15	11	2	5	75	67.8
Marquette	12/11/2022	64-79	L	32-67	.478	6-23	.261	9-13	.692	15	26	41	32.3	12	13	3	3	3	79	68.9
vs Georgia	12/18/2022	62-77	L	27-54	.500	4-17	.235	19-22	.864	8	27	35	32.5	11	14	14	3	8	77	69.6
at Florida St.	12/21/2022	72-73	L	27-57	.474	7-22	.318	12-14	.857	7	22	29	32.3	9	15	5	1	5	73	69.9
Jacksonville	12/27/2022	59-43	W	17-49	.347	4-15	.267	5-6	.833	6	33	39	32.8	11	6	17	4	5	43	67.8
Miami (FL)	12/30/2022	65-76	L	29-57	.509	5-17	.294	13-20	.650	9	23	32	32.7	11	10	9	3	11	76	68.4
at Boston College	01/03/2023	63-70	L	28-54	.519	2-12	.167	12-19	.632	8	33	41	33.3	12	17	9	3	1	70	68.5
at North Carolina	01/07/2023	64-81	L	31-65	.477	8-19	.421	11-19	.579	13	32	45	34.0	15	19	8	6	7	81	69.3
Georgia Tech	01/10/2023	73-72	Wot	27-66	.409	8-27	.296	10-12	.833	14	28	42	34.5	18	14	14	5	7	72	69.5
at Syracuse	01/14/2023	73-78	L	28-55	.509	8-19	.421	14-18	.778	10	25	35	34.5	10	20	6	6	1	78	69.9
Florida St.	01/17/2023	71-84	L	27-53	.509	7-18	.389	23-29	.793	7	35	42	34.9	13	14	12	6	0	84	70.7
Boston College	01/21/2023	72-84	L	29-51	.569	11-19	.579	15-17	.882	4	26	30	34.7	20	20	12	3	8	84	71.4
at NC State	01/24/2023	82-85	L	28-68	.412	6-20	.300	23-27	.852	11	21	32	34.5	19	13	2	5	9	85	72.0
Louisville	01/28/2023	76-62	W	25-54	.463	8-23	.348	4-7	.571	7	27	34	34.5	14	13	12	3	2	62	71.5
Wake Forest	02/04/2023	64-81	L	29-55	.527	14-30	.467	9-11	.818	4	37	41	34.8	15	14	14	6	1	81	72.0
at Georgia Tech	02/08/2023	68-70	L	27-60	.450	8-21	.381	8-12	.667	8	28	36	34.8	14	15	9	3	3	70	71.9
Virginia Tech	02/11/2023	87-93	L	32-56	.571	9-21	.429	20-25	.800	7	22	29	34.6	13	19	5	1	3	93	72.7
Total		1818		684-1452	.471	178-503	.354	272-354	.768	202	663	865	34.6	353	349	225	77	118	1818	72.7
Notre Dame		1775		649-1437	.452	229-620	.369	248-326	.761	169	602	771	30.8	341	308	218	66	114	1775	71.0

Opponents Averages

	Games Played	Points/ game	FG Pct	3FG Pct	FT Pct	Rebounds/ game	Assists/ game	Turnovers/ game	Assist/Turnover ratio	Steals/ game	Blocks/ game
ſ	25	72.7	47.1	35.4	76.8	34.6	14.0	9.0	1.6	4.7	3.1



2022-23 Notre Dame Men's Basketball Combined Team Statistics All games

Page 1/1 as of Feb 11, 2023

Game Records													
Record	Overall	Home	Away	Neutral									
ALL GAMES	10-15	10-7	0-6	0-2									
CONFERENCE	2-12	2-6	0-6	0-0									
NON-CONFERENCE	8-3	8-1	0-0	0-2									

Score by Periods				
Team	1st	2nd	ОТ	тот
Notre Dame	879	888	8	1775
Opponents	833	978	7	1818

Team Box Score

	III DOX SCOTE				Total	1	3-Poir		F-Thro			Dala										
No.	Player												unds									
	,	GP-GS	MIN	AVG	FG-FGA	FG%	3FG-3FGA	3FG%	FT-FTA	FT%	OFF	DEF	TOT	AVG	PF	DQ	Α	то	BLK	STL	PTS	AVG
14	LASZEWSKI, Nate	25-25	864:08	34.6	124-229	.541	50-117	.427	75-87	.862	22	154	176	7.0	60	0	37	29	15	9	373	14.9
5	RYAN, Cormac	25-25	838:31	33.5	99-234	.423	50-131	.382	47-57	.825	19	83	102	4.1	55	0	64	36	10	28	295	11.8
1	STARLING, JJ	25-22	763:45	30.6	117-273	.429	25-83	.301	35-54	.648	14	61	75	3.0	47	0	31	35	7	19	294	11.8
23	GOODWIN, Dane	25-25	891:47	35.7	111-258	.430	36-94	.383	32-38	.842	29	103	132	5.3	51	1	57	25	7	21	290	11.6
10	HAMMOND, Marcus	18-8	437:32	24.3	59-136	.434	30-74	.405	13-21	.619	8	37	45	2.5	32	0	30	17	5	8	161	8.9
3	WERTZ, Trey	25-18	762:23	30.5	74-186	.398	37-111	.333	27-35	.771	5	62	67	2.7	46	0	77	40	3	21	212	8.5
2	LUBIN, Ven-Allen	21-2	362:02	17.2	58-99	.586	1-9	.111	16-25	.640	36	58	94	4.5	32	0	10	18	17	6	133	6.3
25	ZONA, Matt	14-0	62:41	4.5	5-11	.455	0-1	.000	0-0	.000	4	6	10	0.7	10	0	1	3	1	1	10	0.7
13	CAMPBELL, Dom	9-0	28:51	3.2	2-9	.222	0-0	.000	2-4	.500	4	6	10	1.1	8	1	1	0	1	0	6	0.7
4	WADE, Alex	4-0	04:20	1.1	0-1	.000	0-0	.000	1-3	.333	0	0	0	0.0	0	0	0	1	0	0	1	0.3
12	SANDERS JR., Tony	4-0	04:27	1.1	0-0	.000	0-0	.000	0-2	.000	1	0	1	0.3	0	0	0	1	0	0	0	0.0
24	CARMODY, Robby	3-0	04:32	1.5	0-1	.000	0-0	.000	0-0	.000	0	0	0	0.0	0	0	0	0	0	1	0	0.0
Tea	ım										27	32	59					13				
Tot	:al	25	5025		649-1437	.452	229-620	.369	248-326	.761	169	602	771	30.8	341	2	308	218	66	114	1775	71.0
Op	ponents	25	5025		684-1452	.471	178-503	.354	272-354	.768	202	663	865	34.6	353	4	349	225	77	118	1818	72.7

Team Statistics

	ND	OP
Scoring	1775	1818
Points per game	71.0	72.7
Scoring margin	-1.7	
Field goals-att	649-1437	684-1452
Field goal pct	.452	.47
3 point fg-att	229-620	178-50
3-point FG pct	.369	.35
3-pt FG made per game	9.2	7.3
Free throws-att	248-326	272-354
Free throw pct	.761	.76
F-Throws made per game	9.9	10.9
Rebounds	771	86!
Rebounds per game	30.8	34.0
Rebounding margin	-3.8	
Assists	308	349
Assists per game	12.3	14.0
Turnovers	218	22!
Turnovers per game	8.7	9.
Turnover margin	+0.3	
Assist/turnover ratio	1.4	1.0
Steals	114	118
Steals per game	4.6	4.
Blocks	66	7
Blocks per game	2.6	3.3
Winning streak	0	
Home win streak	0	
Attendance	99483	73054
Home games-Avg/Game	17-5852	6-1217
Neutral site-Avg/Game	-	2-413

Team Results

Date	Opponent		Score	Att.
11/10/2022	Radford	w	79-76	4698
11/13/2022	Youngstown St.	W	88-81	4940
11/16/2022	Southern Ind.	w	82-70	4433
11/18/2022	Lipscomb	w	66-65	6552
11/22/2022	Bowling Green	w	82-66	4863
11/25/2022	vs St. Bonaventure	L	51-63	5178
11/30/2022	Michigan St.	w	70-52	7854
12/03/2022	Syracuse	L	61-62	5702
12/07/2022	Boston U.	w	81-75	4986
12/11/2022	Marquette	L	64-79	7098
12/18/2022	vs Georgia	L	62-77	3087
12/21/2022	at Florida St.	L	72-73	6394
12/27/2022	Jacksonville	w	59-43	6151
12/30/2022	Miami (FL)	L	65-76	6105
01/03/2023	at Boston College	L	63-70	4194
01/07/2023	at North Carolina	L	64-81	21750
01/10/2023	Georgia Tech	Wot	73-72	4502
01/14/2023	at Syracuse	L	73-78	20666
01/17/2023	Florida St.	L	71-84	6216
01/21/2023	Boston College	L	72-84	6068
01/24/2023	at NC State	L	82-85	15144
01/28/2023	Louisville	w	76-62	6531
02/04/2023	Wake Forest	L	64-81	6152
02/08/2023	at Georgia Tech	L	68-70	4906
02/11/2023	Virginia Tech	L	87-93	6632



2022-23 Notre Dame Men's Basketball Combined Team Statistics In Conference games

Page 1/1 as of Feb 11, 2023

Game Records					Score by Periods				
Record	Overall	Home	Away	Neutral	Team	1st	2nd	ОТ	тот
ALL GAMES	2-12	2-6	0-6	0-0				0.	
CONFERENCE	2-12	2-6	0-6	0-0	Notre Dame	499	-	8	991
NON-CONFERENCE	0-0	0-0	0-0	0-0	Opponents	492	572	7	1071

	Diaman				Tota	ı	3-Poii	nt	F-Thre	w		Rebo	unds									
NO.	Player	GP-GS	MIN	AVG	FG-FGA	FG%	3FG-3FGA	3FG%	FT-FTA	FT%	OFF	DEF	TOT	AVG	PF	DQ	Α	то	BLK	STL	PTS	AVG
14	LASZEWSKI, Nate	14-14	475:21	34.0	68-128	.531	31-71	.437	34-40	.850	13	76	89	6.4	40	0	22	16	8	7	201	14.4
5	RYAN, Cormac	14-14	467:52	33.4	57-144	.396	30-82	.366	19-25	.760	9	49	58	4.1	27	0	42	19	7	16	163	11.6
23	GOODWIN, Dane	14-14	494:19	35.3	64-149	.430	19-55	.345	15-19	.789	23	64	87	6.2	28	0	36	14	2	14	162	11.6
1	STARLING, JJ	14-11	399:32	28.5	61-143	.427	12-43	.279	17-26	.654	6	30	36	2.6	27	0	17	16	1	10	151	10.8
10	HAMMOND, Marcus	14-8	359:16	25.7	48-113	.425	25-64	.391	13-20	.650	7	28	35	2.5	27	0	23	11	3	6	134	9.6
3	WERTZ, Trey	14-7	389:21	27.8	34-94	.362	18-56	.321	12-16	.750	4	34	38	2.7	26	0	34	24	2	6	98	7.0
2	LUBIN, Ven-Allen	10-2	162:43	16.3	29-48	.604	0-1	.000	11-18	.611	22	22	44	4.4	13	0	3	8	5	1	69	6.9
13	CAMPBELL, Dom	4-0	19:24	4.9	2-8	.250	0-0	.000	1-2	.500	4	3	7	1.8	7	1	0	0	0	0	5	1.3
25	ZONA, Matt	8-0	52:29	6.6	4-9	.444	0-0	.000	0-0	.000	3	5	8	1.0	10	0	0	2	0	1	8	1.0
12	SANDERS JR., Tony	2-0	02:21	1.2	0-0	.000	0-0	.000	0-2	.000	1	0	1	0.5	0	0	0	0	0	0	0	0.0
4	WADE, Alex	1-0	00:51	0.9	0-0	.000	0-0	.000	0-0	.000	0	0	0	0.0	0	0	0	0	0	0	0	0.0
24	CARMODY, Robby	1-0	01:30	1.5	0-0	.000	0-0	.000	0-0	.000	0	0	0	0.0	0	0	0	0	0	1	0	0.0
Tea	m										13	19	32					7				
Tot	al	14	2825		367-836	.439	135-372	.363	122-168	.726	105	330	435	31.1	205	1	177	117	28	62	991	70.8
QΩ	ponents	14	2825		395-809	.488	104-286	.364	177-234	.756	114	384	498	35.6	192	1	217	121	51	65	1071	76.5

	ND	OPF
Scoring	991	1071
Points per game	70.8	76.5
Scoring margin	-5.7	-
Field goals-att	367-836	395-809
Field goal pct	.439	.488
3 point fg-att	135-372	104-286
3-point FG pct	.363	.364
3-pt FG made per game	9.6	7.4
Free throws-att	122-168	177-234
Free throw pct	.726	.756
F-Throws made per game	8.7	12.6
Rebounds	435	498
Rebounds per game	31.1	35.6
Rebounding margin	-4.5	-
Assists	177	217
Assists per game	12.6	15.5
Turnovers	117	121
Turnovers per game	8.4	8.6
Turnover margin	+0.3	-
Assist/turnover ratio	1.5	1.8
Steals	62	65
Steals per game	4.4	4.6
Blocks	28	51
Blocks per game	2.0	3.6
Winning streak	0	
Home win streak	0	-
Attendance	47908	73054
Home games-Avg/Game	8-5989	6-12176
Neutral site-Avg/Game	-	0-0

Team Results				
Date	Opponent		Score	Att.
12/03/2022	Syracuse	L	61-62	5702
12/21/2022	at Florida St.	L	72-73	6394
12/30/2022	Miami (FL)	L	65-76	6105
01/03/2023	at Boston College	L	63-70	4194
01/07/2023	at North Carolina	L	64-81	21750
01/10/2023	Georgia Tech	Wot	73-72	4502
01/14/2023	at Syracuse	L	73-78	20666
01/17/2023	Florida St.	L	71-84	6216
01/21/2023	Boston College	L	72-84	6068
01/24/2023	at NC State	L	82-85	15144
01/28/2023	Louisville	w	76-62	6531
02/04/2023	Wake Forest	L	64-81	6152
02/08/2023	at Georgia Tech	L	68-70	4906
02/11/2023	Virginia Tech	L	87-93	6632



2022-23 Notre Dame Men's Basketball Combined Team Statistics Won games

Page 1/1 as of Jan 28, 2023

Game Records				
Record	Overall	Home	Away	Neutral
ALL GAMES	10-0	10-0	0-0	0-0
CONFERENCE	2-0	2-0	0-0	0-0
NON-CONFERENCE	8-0	8-0	0-0	0-0

,	Score by Periods				
	Team	1st	2nd	ОТ	тот
	Notre Dame	371	377	8	756
	Opponents	288	367	7	662

Теа	m Box Score																					
Na	Player				Tota	al	3-Poi	nt	F-Thro	ow		Reb	ounds	;								
NO.	Piayei	GP-GS	MIN	AVG	FG-FGA	FG%	3FG-3FGA	3FG%	FT-FTA	FT%	OFF	DEF	TOT	AVG	PF	DQ	Α	то	BLK	STL	PTS	AVG
14	LASZEWSKI, Nate	10-10	363:47	36.4	48-86	.558	16-37	.432	40-46	.870	4	76	80	8.0	18	0	17	11	7	3	152	15.2
1	STARLING, JJ	10-9	336:19	33.6	58-119	.487	13-37	.351	19-26	.731	10	30	40	4.0	21	0	15	17	3	8	148	14.8
23	GOODWIN, Dane	10-10	373:35	37.4	51-109	.468	16-40	.400	21-24	.875	10	50	60	6.0	19	0	19	10	6	7	139	13.9
5	RYAN, Cormac	10-10	352:18	35.2	40-88	.455	18-46	.391	25-28	.893	9	28	37	3.7	25	0	27	13	5	16	123	12.3
3	WERTZ, Trey	10-9	336:29	33.6	39-86	.453	19-52	.365	11-16	.688	1	25	26	2.6	20	0	37	11	2	12	108	10.8
10	HAMMOND, Marcus	4-2	89:37	22.4	12-27	.444	7-16	.438	1-2	.500	0	6	6	1.5	3	0	4	4	2	3	32	8.0
2	LUBIN, Ven-Allen	8-0	141:12	17.7	21-37	.568	1-7	.143	5-7	.714	7	22	29	3.6	11	0	7	9	8	2	48	6.0
13	CAMPBELL, Dom	5-0	14:26	2.9	1-5	.200	0-0	.000	1-2	.500	2	4	6	1.2	0	0	1	0	0	0	3	0.6
25	ZONA, Matt	4-0	09:34	2.4	1-1	1.000	0-0	.000	0-0	.000	1	1	2	0.5	1	0	1	2	1	0	2	0.5
4	WADE, Alex	2-0	03:02	1.5	0-1	.000	0-0	.000	1-3	.333	0	0	0	0.0	0	0	0	1	0	0	1	0.5
12	SANDERS JR., Tony	1-0	01:38	1.6	0-0	.000	0-0	.000	0-0	.000	0	0	0	0.0	0	0	0	1	0	0	0	0.0
24	CARMODY, Robby	2-0	03:02	1.5	0-1	.000	0-0	.000	0-0	.000	0	0	0	0.0	0	0	0	0	0	0	0	0.0
Tea	am										12	13	25					5				
To	tal	10	2025		271-560	.484	90-235	.383	124-154	.805	56	255	311	31.1	118	0	128	84	34	51	756	75.6
Op	ponents	10	2025		260-588	.442	70-203	.345	72-94	.766	77	252	329	32.9	156	2	117	102	26	48	662	66.2

Team Statistics ND OPP Scoring 756 662 75.6 66.2 Points per game Scoring margin +9.4 Field goals-att 271-560 260-588 Field goal pct .484 .442 3 point fg-att 90-235 70-203 3-point FG pct .383 .345 3-pt FG made per game 9.0 7.0 Free throws-att 124-154 72-94 Free throw pct .805 .766 F-Throws made per game 12.4 7.2 Rebounds 311 329 Rebounds per game 31.1 32.9 Rebounding margin -1.8 117 Assists 128 Assists per game 12.8 11.7 Turnovers 84 102 Turnovers per game 8.4 10.2 +1.8 Turnover margin Assist/turnover ratio 1.5 1.1 Steals 51 48 Steals per game 5.1 4.8 Blocks 34 26 Blocks per game 3.4 2.6 Winning streak 10 Home win streak 10 55510 0 Attendance Home games-Avg/Game 10-5551 0-0 Neutral site-Avg/Game 0-0

Team Results				
Date	Opponent		Score	Att.
11/10/2022	Radford	W	79-76	4698
11/13/2022	Youngstown St.	w	88-81	4940
11/16/2022	Southern Ind.	W	82-70	4433
11/18/2022	Lipscomb	W	66-65	6552
11/22/2022	Bowling Green	W	82-66	4863
11/30/2022	Michigan St.	w	70-52	7854
12/07/2022	Boston U.	l w	81-75	4986
12/27/2022	Jacksonville	w	59-43	6151
01/10/2023	Georgia Tech	Wot	73-72	4502
01/28/2023	Louisville	w	76-62	6531



2022-23 Notre Dame Men's Basketball Combined Team Statistics Lost games

Page 1/1 as of Feb 11, 2023

Game Records										
Record	Overall	Home	Away	Neutral						
ALL GAMES	0-15	0-7	0-6	0-2						
CONFERENCE	0-12	0-6	0-6	0-0						
NON-CONFERENCE	0-3	0-1	0-0	0-2						

Score by Periods				
Team	1st	2nd	ОТ	тот
Notre Dame	508	511	0	1019
Opponents	545	611	0	1156

Геа	m Box Score																					
NI.	Diamen				Tota	ıl	3-Poi	nt	F-Thre	ow		Rebo	ounds	;								
NO.	Player	GP-GS	MIN	AVG	FG-FGA	FG%	3FG-3FGA	3FG%	FT-FTA	FT%	OFF	DEF	TOT	AVG	PF	DQ	Α	то	BLK	STL	PTS	AVG
14	LASZEWSKI, Nate	15-15	500:21	33.4	76-143	.531	34-80	.425	35-41	.854	18	78	96	6.4	42	0	20	18	8	6	221	14.7
5	RYAN, Cormac	15-15	486:13	32.4	59-146	.404	32-85	.376	22-29	.759	10	55	65	4.3	30	0	37	23	5	12	172	11.5
23	GOODWIN, Dane	15-15	518:12	34.5	60-149	.403	20-54	.370	11-14	.786	19	53	72	4.8	32	1	38	15	1	14	151	10.1
1	STARLING, JJ	15-13	427:27	28.5	59-154	.383	12-46	.261	16-28	.571	4	31	35	2.3	26	0	16	18	4	11	146	9.7
10	HAMMOND, Marcus	14-6	347:55	24.9	47-109	.431	23-58	.397	12-19	.632	8	31	39	2.8	29	0	26	13	3	5	129	9.2
3	WERTZ, Trey	15-9	425:54	28.4	35-100	.350	18-59	.305	16-19	.842	4	37	41	2.7	26	0	40	29	1	9	104	6.9
2	LUBIN, Ven-Allen	13-2	220:49	17.0	37-62	.597	0-2	.000	11-18	.611	29	36	65	5.0	21	0	3	9	9	4	85	6.5
25	ZONA, Matt	10-0	53:08	5.3	4-10	.400	0-1	.000	0-0	.000	3	5	8	0.8	9	0	0	1	0	1	8	0.8
13	CAMPBELL, Dom	4-0	14:25	3.6	1-4	.250	0-0	.000	1-2	.500	2	2	4	1.0	8	1	0	0	1	0	3	0.8
12	SANDERS JR., Tony	3-0	02:49	0.9	0-0	.000	0-0	.000	0-2	.000	1	0	1	0.3	0	0	0	0	0	0	0	0.0
4	WADE, Alex	2-0	01:18	0.7	0-0	.000	0-0	.000	0-0	.000	0	0	0	0.0	0	0	0	0	0	0	0	0.0
24	CARMODY, Robby	1-0	01:30	1.5	0-0	.000	0-0	.000	0-0	.000	0	0	0	0.0	0	0	0	0	0	1	0	0.0
Tea	am										15	19	34					8				
To	tal	15	3000		378-877	.431	139-385	.361	124-172	.721	113	347	460	30.7	223	2	180	134	32	63	1019	67.9
Op	ponents	15	3000		424-864	.491	108-300	.360	200-260	.769	125	411	536	35.7	197	2	232	123	51	70	1156	77.1

Team Statistics

	ND	OPF
Scoring	1019	1156
Points per game	67.9	77.1
Scoring margin	-9.1	-
Field goals-att	378-877	424-864
Field goal pct	.431	.491
3 point fg-att	139-385	108-300
3-point FG pct	.361	.360
3-pt FG made per game	9.3	7.2
Free throws-att	124-172	200-260
Free throw pct	.721	.769
F-Throws made per game	8.3	13.3
Rebounds	460	536
Rebounds per game	30.7	35.7
Rebounding margin	-5.1	-
Assists	180	232
Assists per game	12.0	15.5
Turnovers	134	123
Turnovers per game	8.9	8.2
Turnover margin	-0.7	-
Assist/turnover ratio	1.3	1.9
Steals	63	70
Steals per game	4.2	4.7
Blocks	32	51
Blocks per game	2.1	3.4
Winning streak	0	
Home win streak	0	
Attendance	43973	73054
Home games-Avg/Game	7-6282	6-12176
Neutral site-Avg/Game	-	2-4133

Team Results

Date	Opponent		Score	Att.
11/25/2022	vs St. Bonaventure	L	51-63	5178
12/03/2022	Syracuse	L	61-62	5702
12/11/2022	Marquette	L	64-79	7098
12/18/2022	vs Georgia	L	62-77	3087
12/21/2022	at Florida St.	L	72-73	6394
12/30/2022	Miami (FL)	L	65-76	6105
01/03/2023	at Boston College	L	63-70	4194
01/07/2023	at North Carolina	L	64-81	21750
01/14/2023	at Syracuse	L	73-78	20666
01/17/2023	Florida St.	L	71-84	6216
01/21/2023	Boston College	L	72-84	6068
01/24/2023	at NC State	L	82-85	15144
02/04/2023	Wake Forest	L	64-81	6152
02/08/2023	at Georgia Tech	L	68-70	4906
02/11/2023	Virginia Tech	L	87-93	6632

TV/RADIO ROSTER



#1 JJ Starling
Fr. // G // 6-4
Baldwinsville, NY
La Lumiere



#2 Ven-Allen Lubin Fr. // F // 6-8 Orlando, FL Orlando Christian Prep



#3 Trey Wertz Gr. // G // 6-5 Charlotte, NC Providence Day/Santa Clara



#4 Alex Wade So. // G // 6-0 San Diego, CA Cathedral Catholic



#5 Cormac Ryan Gr. // G // 6-5 New York, NY Milton Academy/Stanford



#10 Marcus Hammond Gr. // G // 6-4 Queens, NY Cardozo/Niagara



#12 Tony Sanders Jr Jr. // G // 6-7 Miami, FL Gulliver Prep



#13 Dom Campbell Fr. // F // 6-9 Scarborough, ME Phillips Exeter Academy



#14 Nate Laszewski Gr. // F // 6-10 Jupiter, FL Northfield Mount Herman



#20 J.R. Konieczny So. // G // 6-7 South Bend, IN St. Joseph



#23 Dane Goodwin Gr. // G // 6-6 Upper Arlington, OH Upper Arlington



#24 Robby Carmody Gr. // G // 6-4 Mars, PA Mars Area



#25 Matt Zona Jr. // F // 6-9 Blauvelt, NY Bergen Catholic



Glenn & Stacey Murphy Head Coach 23rd Overall Season at ND 28th Season as Head Coach



Anthony Solomon Associate Head Coach 13th Season at ND



Antoni Wyche Assistant Coach 2nd Season at ND



Hamlet Tibbs Assistant Coach 1st Season



Pat Rogers Director of Ops 2nd Season 5th year at ND



Ryan GreerDevelopment & Recruiting
Coordinator
1st Season