NOTRE DAME

FIGHTING IRISH MEDIA Primary Men's Basketball Contact Josh Bates ibates2@nd.edu

@Josh13Bates 57

bates2@nd.edu 574-310-9954

1

GAME 30

#25/25 PITT (21-8, 14-4)

2022-23 SCHEDULE (10-19, 2-16)

Date	Opponent	TV	Time/Result
11/10	Radford	ACCN	W, 79-76
11/13	Youngstown State	RSN	W, 88-81
11/16	Southern Indiana+	ACCN	W, 82-70
11/18	Lipscomb	ACCNX	W, 66-65
11/22	Bowling Green+	ACCN	W, 82-66
11/25	vs St. Bonaventure+ (Elmon, NY)	ESPN+	L, 63-51
11/30	#20/20 Michigan State	ESPN2	W, 70-52
12/3	Syracuse*	ESPN2	L, 62-61
12/7	Boston	ACCNX	W, 81-75
12/11	Marquette	ESPN2	L, 79-64
12/18	vs Georgia (Atlanta)	ESPN2	L, 77-62
12/21	@ Florida State*	ACCN	L, 73-72
12/27	Jacksonville	ACCN	W, 59-43
12/30	#14/16 Miami*	ACCN	L, 76-65
1/3	@ Boston College*	ACCN	L, 70-63
1/7	@ North Carolina*	ESPN2	L, 81-64
1/10	Georgia Tech*	ACCN	W, 73-72 (OT)
1/14	@ Syracuse*	ACCN	L, 78-73
1/17	Florida State*	ESPNU	L, 84-71
1/21	Boston College*	RSN	L, 84-72
1/24	@ NC State*	ACCN	L, 85-82
1/28	Louisville*	ESPN2	W, 76-62
2/4	Wake Forest*	RSN	L, 81-64
2/8	@ Georgia Tech*	RSN	L, 70-68
2/11	Virginia Tech*	RSN	L, 93-87
2/14	@ Duke*	ESPN	L, 68-64
2/18	@ #7/6 Virginia*	ESPN2	L, 57-55
2/22	North Carolina*	ESPN	L, 63-59
2/25	@ Wake Forest*	ACCN	L, 66-58
3/1	Pitt*	ESPNU	7 pm
3/4	@ Clemson*	ACCN	8 pm
3/7-11	ACC Tournament (Greensboro, NC)	TBD	TBD

+ - Gotham Classic

* - Atlantic Coast Conference game

- ACC Tournament (Greensboro, N.C.)

! - NCAA Championship

			GAM	IE INFO	
	Wednesda	y, March 1 7 pm ET		South Bend, IN Purcell Pavilion	
Ľ.	ESPNU			Anish Shroff and Jordan Cornette	
	Notre Dam	e Radio Network		Tony Simeone	
	Statbroado	ast			
	@NDMBB	#Golrish			
			THE S	SERIES	
vs Pitt		ND leads, 37-31	Last: W, 78-	54, at ND, on 3/5/22	Streak: W4
at Home		ND leads, 19-11	Last: Same		Streak: W3

	TH	E COACHES	
	Head Coach	At School	Overall
ND	Mike Brey	482-278 (23rd year)	581-330 (28th year)
PITT	Jeff Capel	72-77 (5th year)	247-187 (14th year)
	BY T	HE NUMBERS	
5,849	combined career points on the 2022-23	squad entering the year – most ever	in Brey Era to start a season
911	career games coached for Mike Brey		
1,097	career made three-pointers between Go	odwin, Wertz, Laszewski, Hammond	and Ryan
155	games played for Dane Goodwin - prog	ram record	
33	points vs Virginia Tech on Feb. 11 for Nat	te Laszewski – a career high	
26-13	all-time overtime record for Coach Brey at	Notre Dame	
23	years for Brey at the helm of the program	m. Brey will step away at the conclusi	on of the season
21	the combined slim margin of defeat in 6	5 of ND's last 8 losses – avg of 3.5 (exc	luding both Wake games)
17	Goodwin scored 17 straight points in th	e 2nd half of the Duke game on Feb. ´	14
13	NCAA Tournament appearances for Coad	h Brey – his 15 NCAA victories are tied	d for the most in program history
12th	in the country in least fouls per game -	13.9	
11.2	ppg for Starling - ranks 3rd amongst AC	C freshmen	
8.8	made three-pointers per game - 3rd in	the ACC	
8	ACC losses decided by 5 points or less. 5	losses by one-possession. 11 by sing	le digits
4th	in the country in least amount of turnov	vers per game – 8.8	
T-3rd	for most 1,000-point scorers of and D-I	program	
1	last home game for Head Coach Mike Br	rey	


			NUT	RE DA	AME ROS	TER	
<u>No.</u>	<u>Name</u>	Position	<u>Height</u>	<u>Year</u>	<u>Hometown</u>		Previous School
1	JJ Starling	G	6-4	Fr.	Baldwinsvill	e, NY	La Lumiere
2	Ven-Allen Lubin	F	6-8	Fr.	Orlando, FL		Orlando Christian Prep
3	Trey Wertz	G	6-5	Gr.	Charlotte, N	С	Providence Day / Santa Clara
4	Alex Wade	G	6-0	So.	San Diego, C	A	Cathedral Catholic
5	Cormac Ryan	G	6-5	Gr.	New York, N	Y	Milton Academy / Stanford
10	Marcus Hammond	G	6-4	Gr.	Queens, NY		Cardozo / Niagara
12	Tony Sanders Jr.	G	6-7	Jr.	Miami, FL		Gulliver Prep
13	Dom Campbell	F	6-9	Fr.	Scarborough	n, ME	Phillips Exeter Academy
14	Nate Laszewski	F	6-10	Gr.	Jupiter, FL		Northfield Mount Herman
20	J.R. Konieczny	G	6-7	So.	South Bend,	. IN	St. Joseph
23	Dane Goodwin	G	6-6	Gr.	Upper Arling	gton, OH	Upper Arlington
24	Robby Carmody	G	6-4	Gr.	Mars, PA		Mars Area
25	Matt Zona	F	6-9	Jr.	Blauvelt, NY	,	Bergen Catholic
Glenr	n & Stacey Murphyl Head	Coach		Mike Bre	гу	George Washington '8	2 23rd year
Asso	ciate Head Coach			Anthony	y Solomon	Virginia '87	13th year
Assis	tant Coach			Antoni V	Vyche	Notre Dame '99	2nd year
Assis	tant Coach			Hamlet	Tibbs	West Virginia '07	1st year
Direc	tor of Operations			Pat Roge	ers	Notre Dame '10	2nd year
Deve	lopment of Basketball Op	erations		Ryan Gr	eer	Northwestern '22	1st year
Sport	t Administrator			Jim Fral	eigh		

PRONUNCIATION

Robby Carmody - Car-muh-dee Nixon Dorvilien - Door-VILL-ee-an J.R. Konieczny - ko-NEZZ-knee Nate Laszewski - La-SHEH-skee Ven-Allen Lubin – Lew-bin Antoni Wyche - An-TONE-ee Why-shh

TEAM INFORMATION

Conference	Atlantic Coast
Home Arena (Capacity)	Purcell Pavilion (9,149)
Starters Returning/Lost	2/3
Total Returning/Lost	8/4
Newcomers	4
First Season	1897
Full Seasons	119
All-Time Record	1,949-1087-2 (.640)
NCAA Appearances/Record	37 / 41-42 (.494)
First/Last NCAA Appearance	1953 / 2022
ACC Member	2013-14 - present
ACC Regular Season	88-96 (.478)
ACC Tournament	11-7 (.611)
ACC Tournament Championships	1 - 2015



NOTRE DAME ACC STATS

Team Stats	All Games (Rk)
Scoring Offense	69.3 (11)
Scoring Defense	71.5 (9)
Scoring Margin	-2.1 (12)
FT Percentage	.760 (5)
FG Percentage	.445 (10)
FG Pct. Defense	.457 (14)
3-FG Percentage	.358 (7)
3-FG Pct. Defense	.338 (8)
Rebounding Offense	31.0 (15)
Rebounding Defense	35.6 (13)
Rebounding Margin	-4.5 (15)
Blocked Shots	2.8 (13)
Assists	11.9 (14)
Steals	4.7 (14)
Turnover Margin	+0.2 (9)
Assist/TO Ratio	1.3 (4)
Offensive Rebounds	6.7 (15)
Defensive Rebounds	24.4 (10)
3-FG Made	8.8 (3)

INDIV	IDUAL AC	C STAT	S
Individual Leaders	Stat	ACC (Rk)	All (Rk)
Laszewski			
	Reb		7.2 (8)
	FT%		.869 (2)
	D-Reb		6.3 (4)
Goodwin			25.0 (4)
	Min		35.8 (4)
Duan			
Ryan	3PT/Game		2.0 (15)
	Steals		1.3 (14)
	JICOIS		1.3 (14)
Wertz			
	A/TO Ratio		2.00 (8)
			2.00 (0)
Lubin	Blocks		0.9 (15)

BREY TO STEP DOWN AFTER 23 SEASONS

The University of Notre Dame announced on Jan. 19 that Glenn and Stacey Murphy Head Men's Basketball Coach Mike Brey will step away from the program at the conclusion of the 2022-23 season.

"Mike (Brey) and I have talked often in recent years about a future transition in the program's leadership and during our most recent conversation we reached the mutual conclusion that the end of this season represented the right time," said University Vice President and James E. Rohr Director of Athletics Jack Swarbrick.

"That Mike (Brey) is the winningest coach in the 119year history of Notre Dame men's basketball speaks to his skill as a teacher of the game. His even greater legacy, however, lies in his achievements as an educator and mentor of the young men who played for him. In that sense, he represents this University as well as any coach I have worked with during my time at Notre Dame. And for that reason, I look forward to working with Mike to define his future role within Notre Dame Athletics."

"For over two decades Mike Brey's program has maintained the highest integrity, graduated its student athletes and achieved tremendous success on the court," said Rev. John I. Jenkins, C.S.C., president of the University of Notre Dame. "Despite the many pressures of his sport, he remained at heart a teacher of young men, helping them play at the highest level while growing into adults and preparing for success beyond basketball."

Brey has compiled 481 victories with the Irish, which ranks sixth among active NCAA coaches at their current Division-I schools. Career wise, Brey has achieved a 580-321 (.644) record spanning 28 years at Notre Dame and Delaware. Both his career wins and career games coached rank among the top-20 in active head coaches in Division-I and he's produced 16 20-win seasons at the helm.

Brey has always loved playing at home in front of the Notre Dame students and Irish faithful, and his record backs up that sentiment. Under Brey's guidance, the Irish have gone 314-76 (.805) inside Purcell Pavilion, which ranks as the 15th-most home wins in the country since 2000.

"It has been a great run for me and our program over the past two decades, but it is time for a new voice to lead this group into the future," said Brey. "I want to thank our student-athletes, assistant coaches and support staff who have played such a key role in the culture we have created."

"From Fr. Malloy hiring me, to Fr. Jenkins' guidance and Jack's (Swarbrick) friendship, I leave this place with immense gratitude to the University and I'm proud of everything we've accomplished together. I look forward to working with Jack in any role that can help the Notre

ACC 5055-53

•		30
Team	ACC Record	Overall Record
Pitt	14-4	21-8
Miami	14-5	23-6
Virginia	13-5	21-6
Clemson	13-5	21-8
Duke	12-6	21-8
NC State	12-6	22-7
North Carolina	10-8	18-11
Wake Forest	10-8	18-11
Syracuse	9-9	16-13
Boston College	8-10	14-15
Florida State	7-11	9-20
Virginia Tech	6-12	16-13
Georgia Tech	4-14	12-17
Notre Dame	2-16	10-19
Louisville	2-16	4-25

ACC PLAYERS OF THE WEEK

Nov. 15	Nate Laszewski, ND
Nov. 21	Reece Beekman, Virginia
Nov. 28	Jarkel Joiner, NC State
Dec. 5	Justyn Mutts, VT
Dec. 12	Isaiah Wong, Miami
Dec. 19	Armando Bacot, UNC
Dec. 27	Isaiah Wong, Miami Blake Hinson, Pitt
Jan. 2	Hunter Tyson, Clemson Jamarius Burton, Pitt
Jan. 9	Armando Bacot, UNC
Jan. 16	Andrew Carr, Wake Forest
Jan. 23	Armando Bacot, UNC
Jan. 30	Grant Basile, VT
Feb. 6	Jeremy Roach, Duke Nijel Pack, Miami
Feb. 13	Tyree Appleby, Wake Forest
Feb. 20	El Ellis, Louisville Jarkel Joiner, NC State

ACC ROOKIES OF THE WEEK

Nov. 15	Kyle Filipowski, Duke
Nov. 21	Kyle Filipowski, Duke
Nov. 28	Kyle Filipowski, Duke
Dec. 5	Kyle Filipowski, Duke
Dec. 12	Judah Mintz, Syracuse
Dec. 19	Judah Mintz, Syracuse
Dec. 27	Cam Corhen, FSU
Jan. 2	Judah Mintz, Syracuse
Jan. 9	Mike James, Louisville
Jan. 16	Kyle Filipowski, Duke
Jan. 23	Kyle Filipowski, Duke
Jan. 30	Kyle Filipowski, Duke
Feb. 6	Dereck Lively II, Duke
Feb. 13	Chas Kelly III, BC Judah Mintz, Syracuse
Feb. 20	Kyle Filipowski, Duke

Dame family."

Brey-led Irish squads have reached the NCAA Tournament 13 times, earning 15 victories along the way which ties for the most in program history. Furthermore, Notre Dame was the only school in the nation to earn back-to-back Elite Eight runs in the 2015 and 2016 season.

Brey has also achieved enormous conference success and recognition over the past two decades. A three-time BIG EAST Coach of the Year (2007, 2008, 2011), he finished his tenure in the BIG EAST as the league's fourth all-time winningest coach with 146 wins (now tied for fifth).

Most notably he went 27-7 in 2011 with a perfect 17-0 record at home. As a result he was named the 2011 A.P. Coach of the Year, USBWA Henry Iba Coach of the Year and Basketball Times Coach of the Year.

It didn't take long after joining in the ACC in 2013 for Brey and the Irish to make an impression. In 2015, Notre Dame produced a program record 32-6 and defeated Miami, Duke and North Carolina in Greensboro to claim the 2015 ACC Tournament championship. Since, the Irish made an ACC Tournament semifinal appearance in 2016 and title-game appearance in 2017.

Brey has coached six All-Americans, three conference players of the year, 26 different all-conference selections and two Academic All-Americans. In addition, seven student-athletes fulfilled their dreams of being drafted into the NBA under his watch.

ND VS PITT

A series that began all the way back in 1927 with a 33-17 win in the ND Fieldhouse. Almost a hundred years later, the Irish own a 37-31 series lead, with a 19-11 mark at home. Notre Dame has won four straight in the series and seven of the last eight.

This year however, the Irish have a tall task at hand and face a Panthers squad that sits in first place and is fighting for their first ACC regular season title.

Pitt entered the AP Poll at No. 25 this week, making its first appearance in the poll since Jan. 11, 2016. In head coach Jeff Capel's fifth season, Pitt has been one of the best teams in the country from mid-November on. The Panthers have won 20 of their past 25 games with the 20 wins since Nov. 20 tied for 11th most in the NCAA in that span.

THE DIFFERENCE A FEW POSSESSIONS CAN MAKE

How unlucky have the Irish been this season? Just in ACC play alone, they have lost 11 games by single digits. Of those 11, a whopping eight have been by five points or less. Plus, an incredible five has been decided by one

possession.

If those eight that were decided by five points or less went a different direction, aka the difference of 2-3 possessions, the Irish could easily be sitting at 10-8 and in the middle of the pack.

Taking a deeper look at six of ND's last eight losses excluding both Wake Forest games - the Irish have lost by a combined margin of 21 points over those 6 games, which equates to a 3.5 average margin of defeat.

One-Possession	Single-Digit
Losses	Losses
5	11
3	5
2	4
1	6
3	8
1	3
2	8
1	5
3	6
	Losses 5 3 2 1 3 1 2 1 2 1 2 1

UNLUCK OF THE IRISH

The Irish battled Duke, No. 7 Virginia and North Carolina to the final minute. All three - Unluck of the Irish.

At Duke, the Irish Trailed by 10 in the 2nd half and rallied to make it a one-point game at 62-63 with 36 seconds left. The comeback was fueled by Dane Goodwin, who scored 17 straight points from 12:35-4:29. Goodwin finished with a season high 25 points on 11-of-13 shooting. ND thought they would have a chance for at least the tie at the end if it wasn't for the heroics of Duke's Mark Mitchell, who had one field goal at that point in the game. He then hit a corner three with 12.0 seconds left.

A few days later in Charlottesville, the Irish thought they had a miracle at the buzzer. Down two with three seconds on the clock, Trey Wertz was on the free-throw line with one to shoot. He then shot a 'perfect miss' as the ball found its way back to him. Wertz calmly dished to Dane Goodwin who was wide open for the game-winning three. It hit off the rim as ND fell at the buzzer 57-55.

A few days later at home vs North Carolina, it was 57-56 UNC with one minute remaining. UNC's Davis took his defender 1-on-1 and converted a tough jumper just beyond the free-throw line, extending the lead to 59-56. The Irish put the ball in Starling's hands and the freshman beat his defender with a driving layup down the right side of the paint – now 59-58 UNC with 30.3 seconds left. Next, the offensive boards helped the Tar Heels again as they got two shots off but no rim. Notre Dame was a second away from a huge defensive stand and on UNC's third shot of the possession they hit the front end of the rim as the rebound was knocked out-of-bounds. It stayed with UNC with now just nine seconds on the clock, shot-clock off, which meant ND had to foul. The Tar Heels made both free throws and then fouled Notre Dame so they couldn't shoot the three. ND ultimately fell 63-59.

THREAT FROM THREE

Notre Dame's offense may struggle from time to time, but you can't argue with the team's three-point shooting ability. The Irish rank 3rd in the ACC in made three-pointers per game and 45th in the country, converting 8.8 per game. Their 8.8 threes per game would crack the program's all-time top-10 list- the program record is 9.7 set by the 19-20 squad.

Career Three-Pointers Made

Goodwin - 226 Laszewski - 231 Ryan - 206 Hammond - 244 Trey Wertz - 190

Between those 5 players, a whopping 1,097 career three-pointers made.

VEN-ALLEN - THE STARTER

Ven gets the award for most-improved Irish player down the final stretch of the season. He's moved into a starting role and has posted five double-digit scoring performances over the last seven games.

Lubin is coming off a career high 19 points at Wake Forest (2/25), where he went 9-of-13 from the field. He had a near double-double with 8 boards and tied his career high of 3 blocks.

WERTZ WATCHER

Trey Wertz is 10 threes away from 200 in his career and 22 assists away from 500 -- If he can get to both, he'd become just the 3rd Irish player to achieve 200 made threes + 500 career assists since 1996. The other two: Chris Thomas and Prentiss Hubb.

*Note that not all of Trey's threes and assists happened at Notre Dame

UNLUCK OF THE IRISH (PART II)

A difference in a few possessions - one in each of the following games - Syracuse x2, Florida State, Boston College, NC State and at Georgia Tech.

1st game vs. Syracuse - Down five, with under 1:20 to play, Cormac Ryan and Marcus Hammond recorded back-to-back three-point plays to go up 61-60, but the Orange answered with 14 seconds on the clock. Notre Dame couldn't connect on the buzzer-beater, falling 62-61.

Florida State - With six seconds remaining on the clock down one, Notre Dame ran a great in-bounds play

NOTRE DAME'S RECORD WHEN ...

Day of the Week	
Sunday	1-2
Monday	
Tuesday	3-4
Wednesday	3-3
Thursday	1-0
Friday	1-2
Saturday	1-8
Time of Game	
Day games (before 6 pm local time)	2-10
Night games (6 pm or later local time)	8-9
Location	
Home games	10-8
Road games	0-9
Neutral site	0-2
Halftime Score	
Leading at the half	10-6
Tied at the half	0-1
Trailing at the half	0-12
Individual Scoring	
Two or fewer double-figure scorers	0-3
Three double-figure scorers	5-11
Four double-figure scorers	3-3
Five or more double-figure scorers	2-2
Rebounding margin	
More rebounds than opponent	4-2
Same number of rebounds	1-0
Fewer rebounds than opponent	5-17
resources cruit opportent	J 17
Field goal shooting	
Shot higher percentage than opponent	9-5
Shot same percentage as opponent	
Shot lower percentage than opponent	1-14
Shot 45% or better	7-4
Shoot less than 45%	3-15
Hold opponent under 40%	2-3
Free-throw margin	
Make more free-throws than opponent	8-3
Make same number of free-throws	
Make fewer free-throws than opponent	2-16
Turnovers	
Commit fewer turnovers	5-8
Commit same number of turnovers	1-3
Commit more turnovers	3-8
Uniform Combinations	
White jerseys with gold	5-2
Green Jerseys	0-1
White income with a part tring	5-5
White jerseys with navy trim	55

Miscellaneous	
Vs. top-25	1-2
Vs. top-10	0-1
When ranked higher	
When ranked lower	1-2
Both unranked	9-17
In overtime games	1-0
Margin of Victory	
1-5 points	3-8
6-10 points	2-3
11-15 points	2-6
16-20 points	3-2
21+ points	
Month	
November	6-1
December	2-5
January	2-6
February	0-7
March	

NCAA NATIONAL RANKINGS					
Statistic	Nat'l Rank	Conf Rank	Value	National Leader	Value
A/TO Ratio	41	4	1.34	Virginia	1.82
Fouls/Game	12	2	13.9	Colgate	12.7
FT%	34	5	.760	Villanova	.823
3PT Made/Game	45	3	8.8	Chattanooga	11.5
Turnovers/Game	4	2	8.8	Penn St	8.6
Statistic	Player	Nat'l Rank	Value	National Leader	Value
Def Reb/Game	Nate Laszewski	48	6.3		
FT%	Nate Lasewski	39	.869		
Minutes/Game	Dane Goodwin	42	35:49		
	I		1	I	I

CAME BV	CAME STA	RTING LINEUPS
GAME DI	GAME SIA	KIING LINEUPS

DATE	OPPONENT	LINEUP					RECORD
11/10	Radford	Wertz	Starling	Ryan	Goodwin	Laszewski	1-0
11/13	Youngstown St	Wertz	Starling	Ryan	Goodwin	Laszweski	2-0
11/16	Southern Indiana	Wertz	Starling	Ryan	Goodwin	Laszewski	3-0
11/18	Lipscomb	Wertz	Starling	Ryan	Goodwin	Laszewski	4-0
11/22	Bowling Green	Wertz	Starling	Ryan	Goodwin	Laszewski	5-0
11/25	St Bonaventure	Wertz	Starling	Ryan	Goodwin	Laszewski	5-1
11/30	Michigan St	Wertz	Starling	Ryan	Goodwin	Laszewski	6-1
12/3	Syracuse	Wertz	Starling	Ryan	Goodwin	Laszewski	6-2
12/7	Boston U	Wertz	Starling	Ryan	Goodwin	Laszewski	7-2
12/11	Marquette	Wertz	Starling	Ryan	Goodwin	Laszewski	7-3
12/18	Georgia	Wertz	Starling	Ryan	Goodwin	Laszewski	7-4
12/21	Florida St	Wertz	Starling	Ryan	Goodwin	Laszewski	7-5
12/27	Jacksonville	Wertz	Starling	Ryan	Goodwin	Laszewski	8-5
12/30	Miami	Wertz	Starling	Ryan	Goodwin	Laszewski	8-6
1/3	Boston College	Wertz	Starling	Ryan	Goodwin	Laszewski	8-7
1/7	North Carolina	Hammond	Starling	Ryan	Goodwin	Laszewski	0-1
1/10	Georgia Tech	Wertz	Hammond	Ryan	Goodwin	Laszewski	1-0
1/14	Syracuse	Wertz	Starling	Ryan	Goodwin	Laszewski	8-8
1/17	Florida State	Wertz	Starling	Ryan	Goodwin	Laszewski	8-9
1/21	Boston College	Hammond	Starling	Ryan	Goodwin	Laszewski	0-2
1/24	NC State	Hammond	Starling	Ryan	Goodwin	Laszewski	0-3
1/28	Louisville	Hammond	Starling	Ryan	Goodwin	Laszewski	1-3
2/4	Wake Forest	Hammond	Starling	Ryan	Goodwin	Laszewski	1-4
2/8	Georgia Tech	Hammond	Lubin	Ryan	Goodwin	Laszewski	0-1
2/11	Virginia Tech	Hammond	Lubin	Ryan	Goodwin	Laszewski	0-2
2/14	Duke	Hammond	Lubin	Ryan	Starling	Laszewski	0-1
2/18	Virginia	Hammond	Lubin	Ryan	Starling	Laszewski	0-2
2/22	North Carolina	Hammond	Lubin	Ryan	Goodwin	Laszewski	0-3
2/25	Wake Forest	Wertz	Lubin	Ryan	Goodwin	Laszewski	0-1

Season/Career Start Totals

Player	2022-23	Career	Streak
Laszewski	29	87	
Ryan	29	84	
Goodwin	27	91	
Starling	24	24	-
Wertz	19	33	
Hammond	11	96	9
Lubin	6	6	6

Record When Starting

Player	2022-23	ND Career
Goodwin	10-17	
Laszewski	10-19	
Ryan	10-19	
Wertz	9-10	
Starling	9-15	9-14
Hammond	2-9	2-9
Lubin	0-6	0-6

to Wertz but his next pass to an open and sprinting Cormac Ryan was thrown just a tad too high/long as the Seminoles tracked it down and escaped with a 73-72 win. The Irish were on a 6-0 run with two big defensive stands in the final minute before the final play of the game.

Boston College - The Irish led for the first 37:19 of the game but Boston College closed on a 17-4 run to take it 70-63. Notre Dame led 59-53 with 4 minutes remaining. When BC took its first lead at 1:43, 62-61, Notre Dame went 0-3 on its next three possessions.

2nd game at Syracuse - Irish led for a majority, 26:19 in fact, leading as much as 12 points with 12:54 to play. However, the Orange ultimately closed the game on a 24-10 scoring run, stealing the victory from the Irish in the closing minutes. The Irish, who made a season high 15 three-pointers in the contest, suddenly went cold, missing 8 of their last 9 three-pointer attempts.

At NC State - trailing just 73-76 with 1:51 remaining, the Irish recorded an 0-for-4 stretch from the field to see the gap grow to 7 points before falling 82-85.

At Georgia Tech - With exactly 8 minutes remaining, the Irish were up 60-54 but didn't make another field goal until 2:44. Regardless, the game was tied at 68-all with two minutes left and the Irish missed four shots in that final timeframe. Meanwhile, a missed box-out on the defensive end allowed Georgia Tech to have the put-back tip-in at the buzzer.

TAKEAWAYS FROM UNC GAME

The major positive, outside of it being a one-possession game in the final minute yet again, was the defensive performance in the first half.

With the score 27-19 at the half, Notre Dame held North Carolina to its lowest first-half score total of the year. UNC's 19 points were the fewest in a half vs an unranked team since Feb. 24, 2015 (against NC State). The Tar Heels shot 5-of-27 from the field (18.5 percent), which was their lowest shooting percentage in a half since 1980. Their five field goals were the fewest in a half in over a decade.

TAKEAWAYS FROM VT GAME

Can't deny that the offense was clicking due to a combined 50-point effort from Laszewski and Ryan. In fact, the 87 points were the second most points the Irish have scored all season, second to their 88 points against Youngstown State.

Laszewski went off for a career high 33 points on 12-of-17 shooting, including a 6-for-9 mark from three-point range. He also grabbed a team best eight rebounds. It marked the first Irish 30-point performance since Matt Farrell dropped 37 points at Boston College on Feb. 17,

2018. The 33 points also lands him in a tie for 15th place in Brey-Era single-game point totals.

Nate entered the year with six 20-point scoring games and he now has 6 on the season.

With that said, the problem continues to be defensive lapses in the second half. Virginia Tech recorded a stretch in which they made 14-of-16 from the field, pounding the ball down low. They finished with 42 points in the paint.

DANE IS A ROAD WARRIOR

Dane Goodwin has found much success on the road down the stretch. He's posted seven games in double figures over the last 8 road games - averaging 14.1 ppg.

GAMES GETTING AWAY

The Irish have had 4 ACC games in which they've garnered double-digit leads, only to succumb to the opponent's rally.

Largest Leads Given Out in Loss This Season

12 vs Wake Forest (12:45 in 1H), 2/4/23 12 at Syracuse (12:54 in 2H), 1/14/23 11 at Florida State (10:41 in 1H), 12/21/22 10 at Boston College (17:53 in 2H), 1/3/23

And what's tough specifically about the Syracuse and Boston College losses was that Notre Dame led for almost the entire game in both. Take this stat - in those two games, Notre Dame led for a combined 63:38 out of the 80 minutes.

Against Wake Forest on Feb. 4 - the Irish held Demon Deacons scoreless for an 8-minute stretch in the first half, only to garner a 16-4 lead out of it. It was a onepoint game at the half with ND down 27-26, before giving up 54 points in the 2nd half.

BREY IN OVERTIME

Coach Brey and the Irish have been a force in overtime games the past couple of years. With the 73-72 OT victory over Georgia Tech on Jan. 10, the Irish have now won four straight overtime games and five of their last six - which dates back to Toledo on Jan. 21, 2019.

Overall, Brey is 26-13 in overtime, with a .667 winning percentage. Or how about this stat - he's 23-6 in his last 29 OT games. A full list can be found in his bio in the notes.

NOTRE NOTABLES

The Irish currently rank in the top-15 in two statistical categories. Their highest ranking - 4th in turnovers per game, only surrendering 8.8 per game.

They rank 12th in least amount of fouls per game with 13.9. That has been a Coach Brey staple for awhile. In the last 12 years, Notre Dame has only failed to finish among the top 10 in least amount of personal fouls committed just once. They have also led the country in least amount of personal fouls five times.

Next, they rank 34th in FT% -- .760 41st in A/TO Ratio -- 1.34 45th in made threes/game -- 8.8

BREY ERA - STILL TOPS IN A/TO RATIO

Since 2000-01 (first year of the Mike Brey era), Notre Dame has led the NCAA in assist/turnover ratio (1.44).

In his now 23 years patrolling the sidelines, Coach Brey's teams have developed certain tenets they can be counted on to display – take care of the ball, defend without fouling, shot making and free throw percentage. Those traits are reflected in Notre Dame's statistical rankings, compared to all NCAA teams and the ACC, since the Brey era began. See the table below.

NCAA Statistical Ranking Since 2000-01	ACC Rank	Statistic	ND Number
1	1	Assist/Turnover Ratio	1.44
1	1	Least Amount Of Fouls Per Game	14.9
3	1	Least Amount Of Turnovers Per Game	10.9
6	2	Assists Per Game	15.7
9	1	Free Throw Percentage	.733
9	2	Assists Per Field Goals Made	.602
10	1	Three Point Field Goals Made Per Game	8.2

IRISH CLIMBING 1,000-POINT SCOREERS LIST

With the additions of Dane Goodwin and Nate Laszewski to Notre Dame's 1,000-point scorers club, the Irish program total bumped to 67. Notre Dame is now in a three-way tie alongside Duke and Villanova for producing the most 1000-point scorers of any program. Louisville sits in second with 69 and UNC the top spot with 79.

Of those 67, 26 of those players having been recruited by Mike Brey and exhausted their eligibility (or turned professional early).

School	All-Time 1,000 Point Scorers
North Carolina	79
Louisville	69
NOTRE DAME	67
Duke	67
Villanova	67
Syracuse	65

NOTRE DAME CAREER

	3FGM LEADERBOARD					
Rank	Player	Year	Number			
5.	Pat Connaughton	2011-15	268			
6.	David Graves	1998-02	259			
7.	Ryan Hoover	1992-96	248			
8.	T.J. Gibbs	2016-20	241			
9.	Chris Quinn	2002-05	239			
10.	Prentiss Hubb	2018-22	236			
11.	Nate Laszewski	2018-22	231			
12.	V.J. Beachem	2013-17	228			
13.	Dane Goodwin	2018-22	226			
14.	Matt Farrell	2014-18	191			

2022-23 NOTRE DAME BASKETBALL NOTES

Kentucky	NOTRE D	AM	IE CAREER	
Ohio St	GAMI	E Ş 0P	PLAYED	
Pank	Davor		Voor	M

Kansas

65

Rank	Player	Year	Number
1.	Dane Goodwin	2018-present	155
2.	Nate Laszewski	2018-present	154
3.	Rex Pflueger	2015-20	141
4.	Pat Connaughton	2011-15	139
5.	Steve Vasturia	2013-17	137

Leading Scorer - season

-		
Nate Laszewski	10	
Dane Goodwin	6	
Cormac Ryan	4	
JJ Starling	4	
Marcus Hammond	3	
Trey Wertz	2	
Ven-Allen Lubin	1	

Leading Rebounder

-		
Nate Laszewski	18	
Dane Goodwin	7	
Cormac Ryan	4	
Ven-Allen Lubin	4	
JJ Starling	2	
Marcus Hammond	1	

Leader in Assists

Trey Wertz	16	
Cormac Ryan	10	
Dane Goodwin	7	
Marcus Hammond	5	
JJ Starling	3	
Nate Laszewski	2	

20-Point Scoring Games

	•
Opponents	15
Notre Dame	15

Nate Laszewski	6	
Dane Goodwin	3	
JJ Starling	3	
Cormac Ryan	2	
Trey Wertz	1	

30-Point Scoring Games

Opponents	1	
Notre Dame	1	
Nate Laszewski	1	

Tip-Offs Controlled

Opponents	20
Notre Dame	9

First Score

Opponents	20	
Notre Dame	9	
Nate Laszewski	4	
JJ Starling	3	
Cormac Ryan	1	
Ven-Allen Lubin	1	

Runs of 10 or Better

Opponents	8
Notre Dame	12

Largest Halftime Lead

22, vs Louisville, 1/28/23

Largest Halftime Deficit

13 at North Carolina, 1/7/23

Largest Lead

30 vs Louisville (17:12 in 2H), 1/28/23

Largest Deficit

24 vs Florida State (11:05 in 1H), 1/17/23

Largest Deficit Overcome to Win 9 vs Radford (10:23 in 2H), 11/10/22

Largest Lead Given Out in Loss

12 vs Wake Forest (12:45 in 1H), 2/4/23 12 at Syracuse (12:54 in 2H), 1/14/23 11 at Florida State (10:41 in 1H), 12/21/22 10 at Boston College (17:53 in 2H), 1/3/23

Most Consecutive Points

17 vs Bowling Green, 11/22/22

Most Consecutive Points (Opponent)

15 vs Boston College, 1/21/23

Double-Figure Points

Player	2022-23	Career
Nate Laszewski	19	71
Dane Goodwin	19	92
Cormac Ryan	18	54
JJ Starling	17	17
Trey Wertz	10	56
Marcus Hammond	8	75
Ven-Allen Lubin	8	8

Double-Figure Rebounds

Player	2022-23	Career	
Nate Laszewski	4	15	
Dane Goodwin	2	6	
Ven-Allen Lubin	1	1	
Marcus Hammond	1	6	

5-5-5 Games

(aka "Stat Sheet Stuffers")

Player	2022-23	Career	
Cormac Ryan	1	1	
Trey Wertz	1		

Double-Doubles

Player	2022-23	Career
Nate Laszewski	4	13
Dane Goodwin	2	6
Ven-Allen Lubin	1	1
Marcus Hammond	1	5

Season Point Totals

Date	Opp.	OffT0	Paint	2ndCh	FBreak	Bench
11/10	Radford	6/18	32/36	5/8	2/2	6/35
11/13	Youngstown St	11 / 16	44/48	6/11	4/6	9/20
11/16	Southern Ind	10 / 14	26/30	10 / 12	0/7	7/22
11/18	Lipscomb	13/5	22/42	6/4	0/0	0 / 19
11/22	Bowling Green	13/4	44/34	5/9	11/9	13 / 17
11/25	St Bonaventure	8/8	30 / 18	9/9	0/6	10/8
11/30	Michigan St	10/6	26 / 26	0/6	5/4	4/6
12/3	Syracuse	6/13	18/34	17 / 8	0/4	16 / 7
12/7	Boston	14 / 12	22/24	14/6	11/5	11/32
12/11	Marquette	7 / 10	22/50	7/22	2/2	12 / 7
12/18	Georgia	17 / 17	22/40	5 / 11	10 / 14	4/27
12/21	Florida St	7/8	34/36	4/8	8/6	11/1
12/27	Jacksonville	17 / 5	34/20	6/4	7/2	19 / 15
12/30	Miami	7/25	30/42	10/9	0/10	17/6
1/3	Boston College	6/4	24/38	4/7	5/8	8 / 19
1/7	North Carolina	12 / 13	26/36	9/12	4/9	12/22
1/10	Georgia Tech	18 / 17	28/32	6/14	4/6	16/37
1/14	Syracuse	5/7	20/36	8 / 16	5/4	23/22
1/17	Florida St	14 / 10	30/28	9/4	7/8	20/12
1/21	Boston College	12 / 11	16 / 28	7 / 10	5 / 10	7 / 16
1/24	NC State	0/18	34/40	7 / 10	9/18	16 / 15
1/28	Louisville	16 / 4	32/30	5/7	10/9	8/23
2/4	Wake Forest	14/8	40/28	6/3	8/3	10 / 18
2/8	Georgia Tech	9/5	26/34	8/6	8/7	2/8
2/11	Virginia Tech	8/7	32 / 42	11/8	0/0	12/9
2/14	Duke	3 / 10	32/34	10 / 11	4/9	27 / 17
2/18	Virginia	4/3	22 / 14	4/3	6/0	19/3
2/22	North Carolina	9/11	26/34	9/23	4/9	23/2
2/25	Wake Forest	15 / 4	24 / 16	4/4	5/4	2 / 13
3/1	Pitt					
3/4	Clemson					
* Notre l	Dame is listed first in ea	ach column				

Points Off Turnovers

	Total	Average	
Notre Dame	287	9.9	
Opponents	305	10.5	

Points in the Paint

	Total	Average	
Notre Dame	818	28.2	
Opponents	950	32.8	

Second Chance Points

	Total	Average	
Notre Dame	211	7.3	
Opponents	265	9.1	

Fast Break Points

N

N

	Total	Average	
Votre Dame	143	4.9	
Opponents	181	6.2	

Bench Scoring

	Total	Average	
Notre Dame	344	12.2	
Opponents	462	15.9	



MIKE

BREY

GLENN & STACEY MURHPY HEAD COACH 23RD SEASON AT NOTRE DAME 28TH OVERALL AS HEAD COACH

BREY BIO

"He is so normal, he is abnormal," ESPN analyst Seth Greenberg often says about Glenn and Stacey Murphy Head Men's Basketball Coach Mike Brey. Perennially voted as one of the most likeable and easy-to-work-with coaches in college basketball, Brey's accomplishments – both on and off the court – are anything but normal.

Entering his 23rd year on the Notre Dame sidelines for the 2022-23 season, Brey is the all-time winningest men's basketball coach in school history while becoming the only Irish head coach to reach 400 victories under the Golden Dome.

Brey has accumulated 481 wins at Notre Dame and 580 in his career. His 481 ND victories ranks sixth among NCAA active coaches for wins at current Division I school. Overall, his 580 career wins ranks 17th among active Division I head coaches.

Brey has led the Irish through the program's most sustained period of excellence since his hiring in July 2000. Under his leadership, Notre Dame has competed in the postseason 18 of 21 seasons with 13 NCAA tournament berths, three Sweet 16 trips, two Elite Eight appearances and a 2015 ACC Championship.

The Irish have sustained a lot of success over the last decade. Notre Dame was the only school in the nation to make back-to-back appearances in the NCAA Championship Elite Eight at the end of the 2015 and 2016 seasons, claimed an Atlantic Coast Conference title in 2015 and has made two ACC title game appearances since joining the league at the start of the 2013-14 season.

Brey is coming off a big year in which the 2021-22 squad put Notre Dame back in the spotlight, finishing 2nd in the ACC with a 15-5 mark and earning an at-large bid to the NCAA Tournament. With two victories in the Big Dance, Brey now boasts 15 for his career at Notre Dame, which ties Digger Phelps for the most. Brey also recruited his first one-and-done in Blake Wesley, who was drafted in the first round of the 2022 NBA Draft. The recruiting momentum continued with landing the 15th best class in the country and the program's highest-ranked recruit ever in JJ Starling.

Brey was named head coach at Notre Dame on July 14, 2000. In his first season with the Irish, he led the team to the 2001 BIG EAST West Division championship and quickly established his program as one of the best in the BIG EAST.

Notre Dame finished in the top five of the final BIG EAST conference standings eight times in 13 seasons, advancing to the conference tournament semifinals six times. Brey finished his time in the BIG EAST Conference fourth on the all-time wins list (he is currently tied for fifth).

Notre Dame moved to the Atlantic Coast Conference for the 2013-14 season and after a single season of adjustment, Brey quickly established that the Irish were ready to compete in the best basketball conference in the nation.

The 2014-15 team compiled a program-best 32-6 overall record, eventually advancing to the NCAA Elite Eight. It was on 'Tobacco Road,' however, that the Irish announced their presence to the new league by defeating Miami (FL), Duke and North Carolina in the Greensboro Coliseum to claim the 2015 ACC Championship.

Since that first 2015 ACC crown, Notre Dame appeared in the conference tournament final (2017) and semifinal (2016) to further reinforce its position as a yearly contender.

In 2011, Brey was the recipient of both the Associated Press and the Henry Iba/USBWA National Coach of the Year award after leading the Irish to a 27-7 record, perfect 17-0 record at home and finishing second in the BIG EAST. Brey also was named the BIG EAST Coach of the Year in 2007 and 2008.

Before arriving at Notre Dame, Brey was the head basketball coach at the University of Delaware, where he compiled a 99-52 mark from 1995-2000 and won America East Co-Coach of the Year honors in 1998.

Leading into his time at Delaware, he was an assistant coach at Duke University. During his eight years at Duke, the Blue Devils advanced to the Final Four six times and won back-to-back national championships in 1991 and 1992.



Prior to entering the collegiate ranks, Brey played for and coached with legendary high school coach Morgan Wootten at DeMatha High School. He played two years at DeMatha, helping the Stags to a 55-9 record. After his graduation from George Washington, Brey spent five seasons as an assistant coach at his high school alma mater, helping DeMatha compile a 139-22 record, four league titles and a No. 1 ranking by USA Today in 1984.

Brey serves on the Coaches vs. Cancer National Council and has helped raise over three million dollars for the organization. He also has partnered with the American Heart Association to create the Men of Heart initiative, raising funds and awareness for men's heart health. Brey is on the National Advisory Board of the Positive Coaching Alliance. He has also been inducted into the University of Delaware and the George Washington University Athletics Halls of Fame.

In 2019-20, Brey assumed the presidency of the National Association of Basketball Coaches.

AN ATHLETIC FAMILY

Brey was a standout guard in his collegiate playing days, competing for three seasons at Northwestern Louisiana State (now Northwestern State) from 1977-80. He led the team in assists and steals all three years and still ranks among the top 10 in career assists at Northwestern State. He played his final collegiate season at George Washington in 1980-81 after sitting out the 1979-80 season as a transfer. He averaged 5.0 points and 4.8 rebounds per game for the Colonials, serving as team captain and eventually earning the team's Most Valuable Player Award.

Brey comes from an athletic family of educators. His late father, Paul, was a high school athletics director in Maryland while his mother, the late Betty Mullen, was the women's swimming coach at George Washington.

Betty was perhaps the family's most accomplished athlete, as she attended Purdue University and swam for the AAU team in West Lafayette, Indiana. For a time, she held a world record in the butterfly events and competed for the United States at the 1956 Olympics in Melbourne, Australia. Betty's brother, Jack Mullen, played guard at Duke University and was a member of the school's first ACC championship team in 1950.

Brey's mother passed away on March 21, 2015, hours before Notre Dame defeated Butler 67-64 in overtime of the NCAA Tournament in Pittsburgh. He coached the game that night as a tribute to his mother and the inspiration she provided to him throughout his career, with the Irish team only learning of his mother's passing after the conclusion of the game. Brey's father, Paul, passed away on Dec. 20, 2015.

Brey's younger sister, Brenda, swam competitively at LSU and is a physical education teacher in the Rockville, Maryland, area. His younger brother, Shane, was a high school standout at Walter Johnson High School in Bethesda, Maryland.

Born March 22, 1959, Brey is a 1982 graduate of George Washington with a degree in physical education. He has two children – Kyle and Callie – a granddaughter, Olivia Marie, and two grandsons, Jude and Wes. Kyle was a tight end and fullback for the University of Buffalo from 2006-09, then moved into the coaching ranks as a quality control coach at Kansas, Youngstown State and Ohio State. He is currently the head football coach of the Varsity Team at IMG Academy in Bradenton, Florida.

MIKE BREY, GLENN AND STACEY MURPHY HEAD MEN'S BASKETBALL COACH

22nd Season at ND | George Washington '82 | Career Record: 581-330 | ND Record: 482-278

IN OVERTIME

OTs

1 5 1

1

1 2 1

HONORS AND AWARDS

- 2011 AP, Henry Iba, Basketball Times, CollegeInsider.com National Coach of the Year
- 2007, 2008 & 2011 BIG EAST Coach of the Year
- 2008 Inaugural Skip Prosser Award
- 2006 University of Notre Dame Honorary Monogram
- · George Washington and Delaware Athletics Hall of Fame

TEAM ACCOMPLISHMENTS

- 2015 ACC Champions
- 2015 & 2016 NCAA Elite Eight
- 15 NCAA Championship Appearances (13 at Notre Dame)
- 21 Postseason Appearances Notre Dame: 13 NCAA, 5 NIT | Delaware: 2 NCAA, 1 NIT
- 3 Conference Players of the Year

NCAA STATISTICAL SINGLE-SEASON CHAMPION

2008	Assists	18.4
2009	Assist/Turnover	1.75
2009	Fewest Turnovers	9.53
2012	Fewest Personal Fouls	13.82
2017	Free Throw %	80.0
2018	Fewest Personal Fouls	13.06
2019	Fewest Personal Fouls	13.80
2020	Fewest Personal Fouls	12.4
2020	Assist/Turnover	1.68
2020	Fewest Total Fouls	394

IN GAMES DECIDED BY Team Date W/L ND Opp 1 point 24-21 at Boston College 1/25/03 W 106 111 2 points 16-25 Georgetown 2/1/103 W 93 92 3 points 28-27 Georgetown 1/1/106 L 97 100 5 points 21-18 at Louisville 2/4/06 L 86 89 5 points 21-18 at Connecticut 2/21/06 L 74 75 6 points 22-16 at Michigan 3/20/06 L 84 87 7 points 22-17 at Louisville 1/17/09 L 73 87 8 points 22-17 at Marquette 3/6/10 W 63 60 9 points 23-12 tat Louisville 2/9/11 W 83 83 10 points 23-12 tat Vilanova 2/18/12 W 74 73 1-5 points 50-	areer Record: 5	581-330 ND Record: 482	32-278 IN OVERTIME					
1 point 24-21 at Boston College 1/25/03 W 101 96 2 points 16-25 at Boston College 1/25/03 W 90 92 4 points 28-27 Georgetown 2/1/03 W 93 92 4 points 23-18 at Louisville 1/4/06 L 97 100 5 points 21-18 at Louisville 2/4/06 L 86 89 5 points 22-16 Providence 1/31/08 W 81 7/4 7 points 28-21 at Louisville 2/1/10 L 89 91 9 points 28-21 at Louisville 2/1/10 L 89 91 1-15 points 83-81 10 points 66-14 3/6/10 W 63 60 14-00 points 42-1 482-278 40 1/1/12 W 74 70 150 - points 1-0 10 DePaul 2/1/14 W 76 <td< th=""><th></th><th></th><th>Team</th><th>Date</th><th>W/L</th><th>ND</th><th>Opp</th><th>T</th></td<>			Team	Date	W/L	ND	Opp	T
2 points 16-25 2 /1/03 W 93 92 2 points 28-27 Georgetown 1/4/06 L 97 100 4 points 23-18 at Divisitle 1/4/06 L 82 85 5 points 21-18 at Louisville 2/4/06 L 82 85 6 points 22-16 Thichigan 3/20/06 L 84 87 7 points 28-21 at Louisville 1/12/09 L 74 75 8 points 22-17 georgia 11/12/09 L 73 87 9 points 18-8 10 points 23-12 14 Louisville 1/11 Kaquette 3/6/10 W 63 60 11-15 points 83-81 16-20 points 50-24 at Louisville 2/9/11 W 89 78 14-50 points 1-00 14 2/13/13 W 72 53 38/12 W 79 71 50-points <td>IN GAME</td> <td>2 DECIDED BA</td> <td>at Georgetown</td> <td>2/9/02</td> <td>W</td> <td>116</td> <td>111</td> <td>t</td>	IN GAME	2 DECIDED BA	at Georgetown	2/9/02	W	116	111	t
2 points 10-23 3 points 28-27 4 points 23-18 5 points 21-18 6 points 21-18 7 points 22-16 7 points 22-17 8 points 22-17 9 points 18-8 10 points 22-17 9 points 18-8 10 points 23-12 11-15 points 83-81 16-20 points 50-24 21-30 points 66-14 31-40 points 42-1 41-50 points 14-1 50+points 14-1 50+points 14-1 50+points 14-1 50-points 14-1 50-points 14-1 50-points 14-1 50-points 14-1 50-points 14-2 41-50 points 14-1 50-points 14-1 50-points 14-1 50-points 14-1 50-points 14-1 50-points 14-2 6eorgia Te	1 point	24-21						Ī
a points $28-27$ at Pritsburgh $1/4/06$ L 97 100 4 points $23-18$ at louisville $2/4/06$ L 82 85 5 points $21-18$ at Connecticut $2/21/06$ L 74 75 6 points $22-16$ 7 74 75 at Michigan $3/20/06$ L 84 87 7 points $28-21$ at Michigan $3/20/06$ L 84 87 74 8 points $22-17$ 21 $11/12/09$ L 73 87 87 9 points $22-17$ 21 $11/12/09$ L 73 87 87 10 points $22-17$ $21/7/10$ L 89 91 $11/12/09$ L 73 87 10 points $23-12$ $11/25/10$ W 89 83 $100isville$ $2/17/10$ W 89 83 10 points $23-12$ $11/25/10$ W 89 83 $100isville$ $2/17/11$ W 89 79 $11-50$ points $50-24$ at Louisville $3/11/11$ L 77 83 $31-40$ points $42-1$ $3/8/12$ W 74 70 $14-50$ points $1-40$ $42-1$ $3/8/12$ W 74 70 79 $31-60$ $3/8/12$ W 77 79 $31-60$ $3/1/13$ W 82 78 78 78 78 78 78 78 78 78 78 78 78 78 7	2 points	16-25			W			I
111 <th< td=""><td></td><td></td><td></td><td></td><td></td><td></td><td></td><td></td></th<>								
5 points 21-18 at Connecticut 2/21/06 L 74 75 6 points 22-16 at Michigan 3/20/06 L 84 87 7 points 28-21 at Michigan 3/20/06 L 84 87 9 points 22-17 at Louisville 1/12/09 L 73 87 9 points 22-17 at Louisville 2/17/10 L 89 91 10 points 23-12 at Marquette 3/6/10 W 63 60 vs. Georgia 11/25/10 W 89 83 10uisville 2/9/11 W 89 79 11-15 points 83-81 at Louisville 3/1/111 L 77 83 16-20 points 40-11 2/8/12 W 74 70 31-40 points 42-1 42-1 41 Uinova 2/18/12 W 74 70 9 11-50 points 1-01 100 12/9/13 W 79<	1							+
3 points 21*10 6 points 22-16 7 points 28-21 8 points 22-17 9 points 10 9 points 18-8 10 points 23-12 11-15 points 83-81 16-20 points 50-24 21-30 points 66-14 31-40 points 42-1 41-50 points 42-1 41-50 points 14-1 50+points 10-0 Total 482-278 Atto:State 12/29/13 W 70 79 70 79 70 79 70 79 71-10 W 89 71-30 66-14 71-30 70 79 71 100 10-10 10-10 Total 482-278 Attriburgh 2/2/13 W 70 79 73 70 79 73 70 79 74 70-79 74 <t< td=""><td></td><td></td><td></td><td></td><td></td><td></td><td></td><td>ł</td></t<>								ł
6 points 22-16 7 points 28-21 8 points 22-17 9 points 18-8 10 points 23-12 11-15 points 83-81 16-20 points 50-24 21-30 points 66-14 31-40 points 66-14 31-40 points 42-1 41-50 points 42-1 41-50 points 14-1 50+points 11/10 50+points 11/2 10-20 points 66-14 31-40 points 42-1 41-50 points 14-1 50+points 14-1 50+points 14-1 50+points 1-0 Total 482-278 482-278 Canisius 12/29/13 W 76 60-71 3/1/14 W 76 73 70 79 31/14 W 78 71 120-20 12/3/13 W 82 78 60-79/13 W 79 71 100/10 10/1 14/150								ł
7 points 28-21 8 points 22-17 9 points 18-8 10 points 23-12 11-15 points 83-81 16-20 points 50-24 21-30 points 66-14 31-40 points 42-1 41-50 points 14-1 50+points 14-1 50+points 14-1 50+points 14-1 50+points 14-1 50+points 14-1 50+points 14-2 10-20 roints 14-1 50+points 1-0 Total 482-278 80ston College 2/1/14 W 70 73 80ston College 2/1/14 W 70 73 87 70 74 70 77 75 38 78 76 77 79 71 100isville 2/1/13 W 78 78 78 73 76 73 79 74 79 78 73	6 points	22-16						ł
8 points 22-17 9 points 18-8 10 points 23-12 11-15 points 83-81 16-20 points 50-24 21-30 points 66-14 31-40 points 42-1 41-50 points 14-1 50+points 14-1 50+points 14-1 50+points 14-1 50+points 14-1 50+points 14-1 50+points 1-0 Total 482-278 Vis Louisville 2/1/14 W 76 73 73 74 70 75 74 76 75 77 77 78 77 79 71 100:ville 2/17/13 70 79 71 100:ville 2/17/14 70 79 71 100 100:ville 2/17/13 70 70 71 100 70 71 100 <	7 points	28-21						t
10 points 18-8 10 points 23-12 11-15 points 83-81 16-20 points 50-24 21-30 points 66-14 31-40 points 66-14 31-40 points 42-1 41-50 points 14-1 50-points 1-0 Total 482-278 Villanova 2/1/14 W 76 at Negative 2/1/14 W 76 73 12/29/13 W 82 6corgia Tech 1/3/14 W 76 73 12/29/13 W 83 14 85 Michigan State 1/2/3/14 W 79 14 <	8 points	22-17	at Louisville	2/17/10		89	91	t
10 points 23-12 11-15 points 83-81 16-20 points 50-24 21-30 points 66-14 31-40 points 42-1 41-50 points 42-1 41-50 points 14-1 50+points 14-1 50+points 14-1 50+points 14-1 50+points 14-1 50+points 14-0 Total 482-278 70 76 70 77 71 77 70 78 70 79 71 70 70 79 71 70 70 79 71 70 71 70 71 70 71 71 72 71 73 72 74 70 75 73 76 73 77 74 78 76 79 78 70	9 noints		at Marquette					Î
Louisville 2/9/11 W 639 7/9 11-15 points 83-81 16-20 points 50-24 3/11/11 L 77 83 16-20 points 50-24 3/11/11 L 77 83 31-40 points 66-14 3/11/11 L 77 83 31-40 points 42-1 41-50 points 14-1 50+points 14-1 1/16/12 L 70 79 50+points 1-0 Total 482-278 X Saint Joseph's 11/16/12 L 70 79 Total 482-278 Canisius 12/29/13 W 80 81 Boston College 2/11/14 W 76 73 Clemson 2/11/14 W 76 73 Clemson 2/11/14 W 76 73 Clemson 2/11/14 W 76 73 Clemson 2/11/14 W 76 73 Clemson 2/11/14 W 76 74 <td></td> <td></td> <td>vs. Georgia</td> <td></td> <td></td> <td></td> <td></td> <td>I</td>			vs. Georgia					I
16-20 points 50-24 at Louisville 1/7/12 W 67 65 21-30 points 66-14 at Uuisville 1/7/12 W 74 70 31-40 points 42-1 41-50 points 14-1 50+points 14-1 70 79 50+points 14-1 50+points 1-0 71 100 71 100 Total 482-278 482-278 12/29/13 W 70 73 Clemson 2/11/14 W 76 73 10 104 101 DePaul 2/17/13 W 82 78 10 104 104 101 DePaul 2/11/14 W 76 73 12 12/29/13 W 87 81 Boston College 2/11/14 W 79 78 18 185 17 14 81 85 Michigan State 1/25/15 W 81 78 77 vs. Butler 3/21/15					W			
10 20 21-30 points 66-14 21-30 points 66-14 31-40 points 42-1 41-50 points 14-1 50+points 14-1 50+points 1-0 Total 482-278 70 79 70 70 70 70 70 70 70 70 70 70 70 70 70 70 70 70 70 70 70 70 70 70 70 70 71 100 70 70 70 70 70 70 70 70 70 70 70 70 70 70 70 70 70 70 70 70 70 70 70 70 70 70 70 70 <td></td> <td></td> <td></td> <td></td> <td>L</td> <td>1</td> <td></td> <td>1</td>					L	1		1
21-30 points 0b-14 31-40 points 42-1 41-50 points 14-1 50+points 14-1 50+points 1-0 Total 482-278 VS. USF 3/8/12 W 57 53 0 14-1 1 1 70 79 1 14-1 1 1 1 70 79 50+points 1-0 1 10 11/14 10 10 10 17 17	16-20 points	50-24						ł
31-40 points 42-1 41-50 points 14-1 50+points 1-0 Total 482-278 Vis. Saint Joseph's 11/16/12 L 70 79 at DePaul 2/2/13 W 79 71 Louisville 2/9/13 W 104 101 DePaul 2/13/13 W 82 78 Canisius 12/29/13 W 87 81 Boston College 2/1/14 W 76 73 Clemson 2/11/14 W 68 64 Pittsburgh 3/1/14 L 81 85 Michigan State 12/3/14 W 79 78 Georgia Tech 1/3/15 W 83 76 at NC State 1/25/15 W 81 78 vs. Butler 3/10/16 W 84 79 at NC State 1/25/15 W 81 78 vs. Duke 3/10/16<	21-30 points	66-14						╀
41-50 points 14-1 50+points 1-0 Total 482-278 Autor College 2/1/13 W 79 70 71 100 Louisville 2/9/13 W 104 101 DePaul 2/13/13 W 82 78 Canisius 12/29/13 W 87 81 Boston College 2/1/14 W 76 73 Clemson 2/11/14 W 66 64 Pittsburgh 3/1/14 L 81 85 Michigan State 12/3/14 W 79 78 Georgia Tech 1/3/15 W 83 76 at NC State 1/25/15 W 81 78 vs. Butler 3/10/16 W 78 77 at NC State 1/25/15 W 81 78 vs. Butler 3/10/16 W 78 77 at Vitisburgh 12/31/16 W 78 77 statisburgh 1/26/17 L <	31-40 points	42-1						ł
Departs Departs <t< td=""><td></td><td>14-1</td><td></td><td></td><td></td><td></td><td></td><td>t</td></t<>		14-1						t
Total 482-278 DePaul 2/13/13 W 82 78 Ganisus 12/29/13 W 87 81 Boston College 2/1/14 W 76 73 Clemson 2/11/14 W 68 64 Pittsburgh 3/1/14 L 81 85 Michigan State 12/3/14 W 79 78 Georgia Tech 1/3/15 W 83 76 at NC State 1/25/15 W 81 78 vs. Butler 3/21/16 W 79 78 Georgia Tech 1/3/15 W 81 78 vs. Butler 3/21/15 W 81 78 vs. Duke 3/10/16 W 78 77 vs. Indiana 12/16/17 L 77 80 Louisville 1/16/18 L 78 82 Toledo 1/21/19 W 64 62 at Virginia <td></td> <td></td> <td></td> <td></td> <td>W</td> <td></td> <td></td> <td>t</td>					W			t
Callistus 12/29/13 W 87 81 Boston College 2/1/14 W 76 73 Clemson 2/11/14 W 68 64 Pittsburgh 3/1/14 L 81 85 Michigan State 12/3/14 W 79 78 Georgia Tech 1/3/15 W 83 76 at NC State 1/25/15 W 81 78 vs. Butler 3/21/15 W 67 77 vs. Duke 3/10/16 W 84 79 at Fittsburgh 12/31/16 W 78 77 vs. Indiana 12/16/17 L 77 80 Louisville 1/16/18 L 78 82 Toledo 1/21/19 W 64 62 at Virginia 2/11/20 L 49 50 at Georgia Tech 1/8/22 W 72 68 Boston College 2/16/22			DePaul	2/13/13	W	82	78	t
Clemson 2/11/14 W 68 64 Pittsburgh 3/1/14 L 81 85 Michigan State 12/3/14 W 79 78 Georgia Tech 1/3/15 W 83 76 at NC State 1/25/15 W 81 78 vs. Butler 3/10/16 W 84 79 at Pittsburgh 12/31/16 W 84 79 at Pittsburgh 12/31/16 W 78 77 vs. Indiana 12/16/17 L 77 80 Louisville 1/16/18 L 78 82 Toledo 1/21/19 W 64 62 at Virginia 2/11/20 L 49 50 at Georgia Tech 1/8/22 W 72 68 Boston College 2/16/22 W 99 95 vs. Rutgers 3/16/22 W 89 87	10101	482-278						Ī
Pittsburgh 3/1/14 L 81 85 Michigan State 12/3/14 W 79 78 Georgia Tech 1/3/15 W 83 76 at NC State 1/25/15 W 81 78 vs. Butler 3/10/16 W 84 79 at NC State 3/10/16 W 84 79 at NC State 3/10/16 W 84 79 at Pittsburgh 12/31/16 W 78 77 vs. Indiana 12/16/17 L 77 80 Louisville 1/16/18 L 78 82 Toledo 1/21/19 W 64 62 at Virginia 2/11/20 L 49 50 at Georgia Tech 1/8/22 W 72 68 Boston College 2/16/22 W 99 95 vs. Rutgers 3/16/22 W 89 87								
Michigan State 12/3/14 W 79 78 Georgia Tech 1/3/15 W 83 76 at NC State 1/25/15 W 81 78 vs. Butler 3/21/15 W 67 64 vs. Duke 3/10/16 W 84 79 at Pittsburgh 12/31/16 W 78 77 vs. Indiana 12/16/17 L 77 80 Louisville 1/16/18 L 78 82 Toledo 1/21/19 W 64 62 at Virginia 2/11/20 L 49 50 at Georgia Tech 1/8/22 W 72 68 Boston College 2/16/22 W 99 95 vs. Rutgers 3/16/22 W 89 87								
Georgia Tech 1/3/15 W 83 76 at NC State 1/25/15 W 81 78 vs. Butler 3/21/15 W 67 64 vs. Duke 3/10/16 W 84 79 at Pittsburgh 12/31/16 W 78 77 vs. Indiana 12/16/17 L 77 80 Louisville 1/16/18 L 78 82 Toledo 1/21/19 W 64 62 at Virginia 2/11/20 L 49 50 at Georgia Tech 1/8/22 W 72 68 Boston College 2/16/22 W 99 95 vs. Rutgers 3/16/22 W 89 87								ļ
at NC State 1/25/15 W 81 78 vs. Butler 3/21/15 W 67 64 vs. Duke 3/10/16 W 84 79 at Pittsburgh 12/31/16 W 78 77 vs. Indiana 12/16/17 L 77 80 Louisville 1/16/18 L 78 82 Toledo 1/21/19 W 64 62 at Virginia 2/11/20 L 49 50 at Georgia Tech 1/8/22 W 72 68 Boston College 2/16/22 W 99 95 vs. Rutgers 3/16/22 W 89 87								ł
vs. Butler 3/21/15 W 67 64 vs. Duke 3/10/16 W 84 79 at Pittsburgh 12/31/16 W 78 77 vs. Indiana 12/16/17 L 77 80 Louisville 1/16/18 L 78 82 Toledo 1/21/19 W 64 62 at Virginia 2/11/20 L 49 50 at Georgia Tech 1/8/22 W 72 68 Boston College 2/16/22 W 99 95 vs. Rutgers 3/10/22 W 73 72			at NC State					╀
vs. Duke 3/10/16 W 84 79 at Pittsburgh 12/31/16 W 78 77 vs. Indiana 12/16/17 L 77 80 Louisville 1/16/18 L 78 82 Toledo 1/21/19 W 64 62 at Virginia 2/11/20 L 49 50 at Georgia Tech 1/8/22 W 72 68 Boston College 2/16/22 W 99 95 vs. Rutgers 3/16/22 W 89 87 Georgia Tech 1/10/23 W 73 72								ł
at Pittsburgh 12/31/16 W 78 77 vs. Indiana 12/16/17 L 77 80 Louisville 1/16/18 L 78 82 Toledo 1/21/19 W 64 62 at Virginia 2/11/20 L 49 50 at Georgia Tech 1/8/22 W 72 68 Boston College 2/16/22 W 99 95 vs. Rutgers 3/16/22 W 89 87 Georgia Tech 1/10/23 W 73 72								t
vs. Indiana 12/16/17 L 77 80 Louisville 1/16/18 L 78 82 Toledo 1/21/19 W 64 62 at Virginia 2/11/20 L 49 50 at Georgia Tech 1/8/22 W 72 68 Boston College 2/16/22 W 99 95 vs. Rutgers 3/16/22 W 89 87 Georgia Tech 1/10/23 W 73 72			at Pittsburgh		W	78	77	t
Toledo 1/21/19 W 64 62 at Virginia 2/11/20 L 49 50 at Georgia Tech 1/8/22 W 72 68 Boston College 2/16/22 W 99 95 vs. Rutgers 3/16/22 W 89 87 Georgia Tech 1/10/23 W 73 72				12/16/17	L	77	80	t
at Virginia 2/11/20 L 49 50 at Georgia Tech 1/8/22 W 72 68 Boston College 2/16/22 W 99 95 vs. Rutgers 3/16/22 W 89 87 Georgia Tech 1/10/23 W 73 72								Î
at Georgia Tech 1/8/22 W 72 68 Boston College 2/16/22 W 99 95 vs. Rutgers 3/16/22 W 89 87 Georgia Tech 1/10/23 W 73 72					W			I
Boston College 2/16/22 W 99 95 vs. Rutgers 3/16/22 W 89 87 Georgia Tech 1/10/23 W 73 72								
vs. Rutgers 3/16/22 W 89 87 Georgia Tech 1/10/23 W 73 72								+
Georgia Tech 1/10/23 W 73 72								ł
								╞
				1/10/23			12	ł
				1	1 20 15		I	T

MIKE BREY YEAR-BY-YEAR AT NOTRE DAME - QF - Quarterfinals | SF - Semifinals | F - Finalist | C - Champion

Year	Conference	Overall	Home	Away	Neutral	Conference	Ranked Teams	As Ranked Team	Conf. Finish	Conference Tournament	Post Season
2000-01	Big East	20-10	12-4	6-4	2-2	11-5	4-2	16-10	1st - West	0-1 - QF	NCAA: 1-1 - 2nd Round
2001-02	Big East	22-11	9-4	8-4	5-3	10-6	3-6	0-0	2nd - West	1-1 - SF	NCAA: 1-1 - 2nd Round
2002-03	Big East	24-10	14-2	4-5	6-3	10-6	5-6	16-9	t-3rd - West	0-1 - QF	NCAA: 2-1 - Sweet 16
2003-04	Big East	19-13	11-7	6-5	2-1	9-7	2-7	2-2	7th	1-1 - QF	NIT: 2-1 - QF
2004-05	Big East	17-12	13-5	4-6	0-1	9-7	2-5	3-1	6th	0-1	NIT: 0-1
2005-06	Big East	16-14	12-5	4-7	0-2	6-10	1-7	0-0	t-11th	0-1	NIT: 1-1 - 2nd Round
2006-07	Big East	24-8	18-0	3-5	3-3	11-5	3-2	15-7	4th	1-1 - SF	NCAA: 0-1
2007-08	Big East	25-8	17-0	5-4	3-4	14-4	2-6	10-4	t-2nd	0-1 - QF	NCAA: 1-1 - 2nd Round
2008-09	Big East	21-15	15-3	3-8	3-4	8-10	3-9	12-8	t-9th	1-1 - QF	NIT: 3-1 - SF
2009-10	Big East	23-12	17-3	3-6	3-3	10-8	4-4	2-1	t-7th	2-1 - SF	NCAA: 0-1
2010-11	Big East	27-7	17-0	5-4	5-3	14-4	8-3	19-6	2nd	1-1 - SF	NCAA: 1-1 - 2nd Round
2011-12	Big East	22-12	16-1	5-5	1-6	13-5	5-5	5-3	3rd	1-1 - SF	NCAA: 0-1
2012-13	Big East	25-10	17-2	4-5	4-3	11-7	5-4	19-10	t-5th	2-1 - SF	NCAA: 0-1
2013-14	ACC	15-17	13-6	1-9	1-2	6-12	1-5	2-1	t-11th	0-1	-
2014-15	ACC	32-6	17-2	7-2	8-2	14-4	8-3	24-5	3rd	3-0 - C	NCAA: 3-1 - Elite Eight
2015-16	ACC	24-12	14-2	5-5	5-5	11-7	4-6	6-5	4th	1-1 - SF	NCAA: 3-1 - Elite Eight
2016-17	ACC	26-10	16-2	5-4	5-4	12-6	4-11	18-10	t-2nd	2-1 - F	NCAA: 1-1 - 2nd Round
2017-18	ACC	21-15	11-6	5-7	5-2	8-10	1-6	8-5	10th	2-1 - QF	NIT: 1-1 - 2nd Round
2018-19	ACC	14-19	11-8	1-9	2-2	3-15	0-9	0-0	15th	1-1 - 2nd Round	-
2019-20	ACC	20-12	15-4	4-7	1-1	10-10	0-2	0-0	7th	1-0	N/A
2020-21	ACC	11-15	6-5	4-8	1-2	7-11	1-7	0-0	11th	1-1	-
2021-22	ACC	24-11	14-1	7-5	3-5	15-5	1-2	0-0	2nd	0-1 - QF	NCAA: 2-1 - Second Round
2022-23	ACC	10-19	10-8	0-9	0-2	2-16	1-2				
Totals		482-277 (.635)	315-79 (.800)	99-131 (.430)	68-66 (.508)	ACC: 88-96 (.478)	70-114 (.380)	177-87 (.661)		ACC: 11-7 (.611)	NCAA: 15-13 (.536)

NOTRE DAME MEN'S BASKETBALL COACHING HISTORY

Coach	Wins	Losses	Ties	%	Games	NCAA App	NCAA Ws	Seasons	Seasons Coached
MIKE BREY	482	278	0	.635	760	13	15	23	2000-01 — current
Digger Phelps	393	197	0	.666	590	14	15	20	1971-72 — 1990-91
George E. Keogan	332	100	1	.767	433	0	0	20	1923-24 — 1942-43
John Jordan	199	131	0	.603	330	6	8	13	1951-52 — 1963-64
John Dee	116	80	0	.592	196	4	2	7	1964-65 — 1970-71
John MacLeod	106	124	0	.461	230	0	0	8	1991-92 - 1998-99
Moose Krause	87	48	0	.644	135	0	0	6	1943-44, 1946-47 — 1950-51
Bertram Maris	78	20	0	.780	98	0	0	5	1907-08-1911-12
Jesse Harper	46	30	0	.605	76	0	0	6	1913-14 — 1918-19

NCAA ACTIVE COACHING WINS AT CURRENT DIVISION I SCHOOL

as of Oct. 31, 2022

	Wins	Coach	School
1.	997	Jim Boeheim	Syracuse
2.	662	Greg Kampe	Oakland
3.	662	Tom Izzo	Michigan State
4.	654	Mark Few	Gonzaga
5.	545	Bill Self	Kansas
6.	472	MIKE BREY	Notre Dame

NCAA DIVISION I ACTIVE COACHING WINS

as of Oct. 31, 2022

	Wins	Coach	School
1.	997	Jim Boeheim	Syracuse
2.	914	Bob Huggins	Akron, Cincinnati, Kansas State, West Virginia
3.	814	Cliff Ellis	Coastal Carolina, Clemson, Auburn, South Alabama
4.	766	John Calipari	Kentucky, Massachusetts, Memphis
5.	752	Bill Self	Illinois (78), Kansas, Oral Roberts (55), Tulsa (74)
6.	749	Rick Barnes	Clemson, George Mason, Providence, Tennessee, Texas
7.	708	Dana Altman	Creighton, Kansas State, Marshall, Oregon
8.	693	Kelvin Sampson	Houston, Indiana, Oklahoma, Washington State, Montana Tech
9.	691	Jim Larranaga	American International, Bowling Green, George Mason, Miami (FL)
10.	683	Rick Pitino	Hawaii (2), Boston U (91), Providence (42), Kentucky (209), Louisville (293), Iona
11.	662	Tom Izzo	Michigan State
	662	Greg Kampe	Oakland
13.	654	Mark Few	Gonzaga
14.	634	Steve Alford	Manchester, Iowa, Missouri State, New Mexico, UCLA, Nevada
15.	626	Bruce Pearl	Southern Indiana, Milwaukee, Tennessee, Auburn
16.	595	Leonard Hamilton	Florida State, Miami (FL), Oklahoma State
17.	571	MIKE BREY	Delaware, Notre Dame

NCAA DIVISION I ACTIVE GAMES COACHED as of Jan. 8, 2023

	Games	Coach	School
1.	1440	Jim Boeheim	Syracuse
2.	1372	Cliff Ellis	Coastal Carolina
3.	1330	Bob Huggins	West Virginia
4.	1186	Jim Larranaga	Miami (FL)
5.	1185	Greg Kampe	Oakland
6.	1164	Rick Barnes	Tennessee
7.	1094	Dana Altman	Oregon
8.	1063	Leonard Hamilton	Florida State
9.	1056	Kelvin Sampson	Houston
10.	1022	John Calipari	Kentucky
11.	1007	Bill Self	Kansas
12.	990	Steve Alford	Nevada
13.	982	Rick Pitino	lona
14.	993	Ron Cottrell	Houston Baptist
15.	954	Jeff Jones	Old Dominion
16.	948	Tom Izzo	Michigan State
17.	921	Bill Herrion	New Hampshire
18.	908	Herb Sendek	Santa Clara
19.	904	Greg McDermott	Creighton
20.	898	MIKE BREY	Notre Dame



STARLING

6-4 // FRESHMAN // GUARD

BALDWINSVILLE, NY

LA LUMIERE

2022-23 UPDATE

• Played in 28 games, with 25 starts, averaging 29.7 minutes for the Irish.

• Missed the Wake Forest game on Feb. 25 due to left knee soreness in pregame.

• He's the first McDonald's All-American at Notre Dame since Demetrius Jackson arrived in 2013. In addition, he was the first McDonald's All-American to start right away for Notre Dame since Torin Francis in 2002.

 Ranked 18th by ESPN and was the highest ranked ND recruit since at least 2007 (when ESPN recruiting database began). That spot wwas previously held by Demetrius Jackson, who was ranked No. 24 in 2013.

• 4th on the team in scoring with his 11.2 ppg. That number ranks 3rd amongst ACC freshmen, with the top two spots belonging to Duke's Kyle Filipowski and Syracuse's Judah Mintz. They are the only 3 ACC freshmen in double figures.

• Scored 9 of the team's final 12 points of the first half vs Louisville (Jan. 28), finishing with 16 in the first. JJ totaled 22 points in the game - his 3rd 20-point effort on the year.

• Another stong 2nd half outing, this time at NC State on Jan. 24 - Scored 12 of his 18 points in the 2nd. Rounded out the stat sheet with 7 boards and 3 assists. Had the best plus/minus at +7.

• With 5 minutes left vs Georgia Tech on Jan. 10, Starling scored 6 of the team's final 11 points to help force overtime and the eventual win. Starling finished with 16 points.

• Scored all 11 of his points in the 2nd half vs. Jacksonville on Jan. 27. Also grabbed a season high 8 rebounds.

"JJ is getting better," Brey said. "And more comfortable, in a good rhythm. He's improved defensively. He's moving the ball and playing. I'm excited about where he's at. He has just been really good. When he can square his shoulders and we get some cutters and we move and he can turn a corner, we don't have anybody like that. He's the guy."

• Did what he could in Florida State matchup on Dec. 21 - recording his 2nd 20-point performance of the season. Starling went on a 6-0 run to end the game to pull the Irish within one and give them an opportunity to win the game with 6 seconds left.

• Brought home the Michigan State win on Nov. 30, scoring 9 of his 14 points in the 2nd half.

• Took over the Bowling Green game on Nov. 22 - pouring in 23 points on a near-perfect 10-for-11 shooting night. He joins Torin Francis (10-11 vs Arizona on 3/27/2003) as the only other freshman in ND history to make at least 10 field goals while only missing one from the floor.

• 17-point breakout performance vs Youngstown State on Nov. 13. Starling went clutch mode, making back-to-back treys under the two-minute mark to help clinch the win.

SEASON RESTO

SEASO	N BESTS	CAREER BESTS						
Pts:	23 (vs Bowling Green, 11/22/22)	Pts:	23 (vs Bowling Green, 11/22/22)					
Rebs:	8 (vs Jacksonville, 12/27/22)	Rebs:	8 (vs Jacksonville, 12/27/22)					
FGM:	10 (vs Bowling Green, 11/22/22)	FGM:	10 (vs Bowling Green, 11/22/22)					
FGA:	16 (vs Louisville, 1/28/23)	FGA:	16 (vs Louisville, 1/28/23)					
3FGM:	3, 2x (last at BC, 1/3/23)	3FGM:	3, 2x (last at BC, 1/3/23)					
3FGA:	7 (vs Michigan St, 11/30/22)	3FGA:	7 (vs Michigan St, 11/30/22)					
FTM:	6 (vs Boston, 12/7/22)	FTM:	2, 4x (last vs Michigan St, 11/30/22)					
FTA:	6 (vs Boston, 12/7/22)	FTA:	4 (vs Bowling Green, 11/22/22)					
Ast:	3, 5x (last at NC State, 1/24/23)	Ast:	3, 5x (last at NC State, 1/24/23)					
Blk:	2, 2x (last vs Marguette, 12/11/22)	Blk:	2, 2x (last vs Marquette, 12/11/22)					
Stl:	3 (vs Bowling Green, 11/22/22)	Stl:	3 (vs Bowling Green, 11/22/22)					
Min:	38 (vs Georgia Tech, 1/10/23)	Min:	38 (vs Georgia Tech, 1/10/23)					

SEASON

. Double-Figure Scoring.... 17... 20+ Points

		20/	22-23	O GAM	E-D1-	GAME	JIAII	2110	S				
Date	Opponent	GS	MIN	FG-A	3P-A	FT-A	RB	PF	А	то	ST	BL	PTS
11/10	Radford	*	32	3-7	2-4	1-2	1-2-3	2	0	3	0	0	9
11/13	Youngstown St	*	37	6-13	3-4	2-3	1-3-4	2	1	2	0	0	17
11/16	Southern Indiana	*	34	4-12	0-4	2-2	0-5-5	2	1	1	1	0	10
11/18	Lipscomb	*	30	5-11	1-3	0-0	0-1-1	2	0	1	1	0	11
11/22	Bowling Green	*	33	10-11	1-1	2-4	0-6-6	2	3	2	3	1	23
11/25	vs St Bonaventure	*	33	3-13	0-3	1-3	0-1-1	2	0	1	1	1	7
11/30	Michigan St	*	32	6-14	0-7	2-3	1-3-4	1	2	0	1	2	14
12/3	Syracuse	*	28	3-9	1-6	0-0	0-1-1	1	1	0	1	0	7
12/7	Boston	*	35	4-11	1-3	6-6	0-0-0	2	2	0	0	0	15
12/11	Marquette	*	33	4-12	2-3	2-4	2-2-4	1	1	2	0	2	12
12/18	vs Georgia	*	36	6-14	2-5	0-0	0-3-3	2	1	4	2	0	14
12/21	@ Florida St	*	32	7-11	2-3	4-4	0-3-3	0	0	2	2	0	20
12/27	Jacksonville	*	30	5-12	1-3	0-1	3-5-8	2	3	3	0	0	11
12/30	Miami	*	20	1-6	0-0	0-0	0-0-0	2	1	1	0	1	2
1/3	@ BC	*	29	6-14	3-6	1-4	0-3-3	2	2	0	1	0	16
1/7	@ UNC	*	30	4-10	1-4	1-3	1-2-3	1	3	2	2	0	10
1/10	Georgia Tech		38	6-12	2-4	2-3	1-2-3	4	3	4	1	0	16
1/14	@ Syracuse	*	27	3-10	0-3	0-0	0-0-0	4	2	0	0	0	6
1/17	Florida St	*	30	5-12	1-3	1-2	0-1-1	2	0	2	0	0	12
1/21	BC	*	26	1-5	0-3	1-2	0-1-1	3	0	0	2	0	3
1/24	@ NC St	*	37	7-14	0-2	4-4	0-7-7	1	3	3	0	0	18
1/28	Louisville	*	35	9-16	2-4	2-2	3-3-6	2	0	1	1	0	22
2/4	Wake Forest	*	31	4-9	0-1	0-1	0-3-3	3	0	0	0	0	8
2/8	@ GT		12	1-5	0-1	0-0	0-1-1	0	0	1	0	0	2
2/11	VT		23	4-10	0-3	1-1	1-3-4	2	2	0	0	0	9
2/14	@ Duke	*	33	4-13	1-3	0-0	1-1-2	2	1	2	1	0	9
2/18	@ Virginia	*	14	0-2	0-0	0-0	0-1-1	2	0	2	0	0	0
2/22	UNC		20	4-9	0-1	2-4	0-1-1	3	0	2	0	0	10
2/25	@ Wake Forest		DNP										
3/1	Pitt												
3/4	@ Clemson												

STARLING'S OVERALL CAREER STATISTICS

SEASON	TEAM	GP-GS	MIN/AVG	FG-FGA	FG%	3FG-3FGA	3FG%	FT-FTA	FT%	OFF	DEF	тот	AVG	PF-FO	Α	то	BLK	STL	PTS	AVG
2022-23	ND	28-24	831/29.7	125-297	.421	26-87	.299	37-58	.638	15	64	79	2.8	54-0	32	41	7	20	313	11.2
ΤΟΤΑ	۸L	28-24	831/29.7	125-297	.421	26-87	.299	37-58	.638	15	64	79	2.8	54-0	32	41	7	20	313	11.2

2022-23 NOTRE DAME BASKETBALL NOTES

2022-23 GAME-BY-GAME STATISTICS

CAREER

...17

...3



VEN-ALLEN

6-8 // FRESHMAN // FORWARD

ORLANDO, FL

LUBIN

ORLANDO CHRISTIAN PREP

2022-23 UPDATE

• Played in 25 games, with 6 starts, averaging 17.9 minutes.

• Suffered a left ankle sprain at Boston College on Jan. 3 and missed the next 2 games. Returned at Syracuse on Jan. 14. Reinjured the same ankle at a practice and missed 2 more games because of it.

• With that said, after returning from injury at Georgia Tech on Feb. 8, Lubin started his first collegiate game and had one his best games, a then season best 13 points. He was nearly perfect from the field at 6-for-7. Also grabbed 7 rebounds. Could have had bigger numbers but was limited to just 10 min per half due to foul trouble.

• One-upped that performance with a career high 19 points at Wake Forest (2/25), where he went 9-of-13 from the field. Had a near double-double with 8 boards and tied his career high of 3 blocks.

• Averaging 6.6 points and 4.5 rebounds on the year.

• Recorded a season best 4 straight double-digit scoring performances from Jan. 24-Feb 14.

• Filled in admirably at NC State (Jan. 26) for a foul-riddled Laszewski, posting 10 points, 5 boards, 2 blocks.

• ND's best offensive rebound option - team best 1.7 per game.

• Knocking down 59.5 percent from the floor overall, which leads the team. That would rank in top-10 alltime for a ND freshman if the season ended today. Top spot is Harold Swanagan's .645 in 98-99.

• If you look at the stat Points+Rebounds+Assists per 40 minutes - Lubin's numbers would be comparable to Laszewski's and rank 2nd on team -- 25.7 to Nate's 26.3.

• In 15 minutes of action vs BC on Jan. 21, Lubin grabbed 4 of the team's 7 offensive boards. Also supplied 7 points.

 Was subbed in for his defense with under a minute left in the Boston U game and it paid off, earning a pivotal block and rebound, then converting a free throw on the other end. He finished with nine points, 5 rebounds and a career best 3 blocks.

• First career double-double on Nov. 25 vs St. Bonaventure, posting 10 points and 13 rebounds.

• First double-digit performance against Bowling Green on Nov. 22. Lubin had 10 points at the half and finished with a career high of 12 on 6-of-9 shooting. Also dished out a career high 2 assists.

• Flashed his athletic prowess in game two vs Youngstown St on Nov. 13. Whether it was running down a Penguin player to record a big block, draining his first career three, or simply going 4-for-4 from the field

Rivals 4 Star - 63rd overall, 8th power forward // 24/7 4 Star - 114th overall, 22nd power forward, 18th state // ESPN 4 star - 75th overall, 12th power forward, 14th state

Helped lead Orlando Christian Prep to the 2020 Class 2A State Championship and was a first-team all-state selection by SourceHoops.com/Florida Association of Basketball Coaches

Ranked by Florida Hoops Report as the 10th-rated prospect in the state

Father, Lubenique and Mother, Carmee Francois, emigrated from Haiti to the United States when they were 17 years old

SEASON RESTS Pts

SEASOI	N BESTS	CAREE	R BESTS
Pts:	19 (at Wake Forest, 2/25/23)	Pts:	19 (at Wake Forest, 2/25
Rebs:	13 (vs St Bonaventure, 11/25/22)	Rebs:	13 (vs St Bonaventure, 1
FGM:	9 (at Wake Forest, 2/25/23)	FGM:	9 (at Wake Forest, 2/25/
FGA:	13 (at Wake Forest, 2/25/23)	FGA:	13 (at Wake Forest, 2/2
3FGM:	1 (vs Youngstown St, 11/13/22)	3FGM:	1 (vs Youngstown St, 11
3FGA:	2, 2x (last vs Lipscomb, 11/18/22)	3FGA:	2, 2x (last vs Lipscomb,
FTM:	3 (vs Boston, 12/7/22)	FTM:	3 (vs Boston, 12/7/22)
FTA:	4 (vs Boston, 12/7/22)	FTA:	4 (vs Boston, 12/7/22)
Ast:	2 (vs Bowling Green, 11/22/22)	Ast:	2 (vs Bowling Green, 11,
Blk:	3, 2x (last at Wake Forest, 2/25/23)	Blk:	3, 2x (last at Wake Fores
Stl:	2 (vs St Bonaventure, 11/25/22)	Stl:	2 (vs St Bonaventure, 11
Min:	33 (at Wake Forest, 2/25/23)	Min:	33 (at Wake Forest, 2/25

.Double-Double ...

2022-23 GAME-BY-GAME STATISTICS

SEASON 8

Double-Figure Scoring..

......

Pts:	19 (at Wake Forest, 2/25/23)
Rebs:	13 (vs St Bonaventure, 11/25/22)
FGM:	9 (at Wake Forest, 2/25/23)
FGA:	13 (at Wake Forest, 2/25/23)
3FGM:	1 (vs Youngstown St, 11/13/22)
3FGA:	2, 2x (last vs Lipscomb, 11/18/22)
FTM:	3 (vs Boston, 12/7/22)
FTA:	4 (vs Boston, 12/7/22)
Ast:	2 (vs Bowling Green, 11/22/22)
Blk:	3, 2x (last at Wake Forest, 2/25/23)
Stl:	2 (vs St Bonaventure, 11/25/22)
Min:	33 (at Wake Forest, 2/25/23)

CAREER ..8

		204	22-23	MAD	E-DI-	GAME	JIAIL		.>				
Date	Opponent	GS	MIN	FG-A	3P-A	FT-A	RB	PF	А	то	ST	BL	PTS
11/10	Radford		16	3-4	0-1	0-0	1-1-2	2	1	1	0	1	6
11/13	Youngstown St		24	4-4	1-1	0-0	2-2-4	1	1	3	0	2	9
11/16	Southern Indiana		23	2-4	0-2	2-2	1-3-4	2	1	3	0	1	6
11/18	Lipscomb		13	0-3	0-2	0-0	0-3-3	0	0	1	0	0	0
11/22	Bowling Green		16	6-9	0-1	0-0	1-3-4	0	2	0	0	0	12
11/25	vs St Bonaventure		24	5-6	0-0	0-0	3-10-13	2	0	1	2	1	10
11/30	Michigan St		15	2-5	0-0	0-1	1-3-4	2	1	1	0	0	4
12/3	Syracuse		18	4-6	0-0	2-3	4-4-8	0	1	0	0	0	10
12/7	Boston		18	3-4	0-0	3-4	1-4-5	3	0	0	1	3	9
12/11	Marquette		16	2-3	0-0	0-0	2-2-4	4	0	0	1	1	4
12/18	vs Georgia		18	1-5	0-1	0-0	2-2-4	2	0	0	0	2	2
12/21	@ Florida St		17	3-6	0-0	0-0	4-2-6	0	1	1	0	0	6
12/27	Jacksonville		16	1-4	0-0	0-0	0-3-3	1	1	0	1	1	2
12/30	Miami		19	2-4	0-0	1-2	2-0-2	2	0	2	1	2	5
1/3	@ BC		1	0-0	0-0	1-2	1-0-1	1	0	0	0	0	1
1/7	@ UNC		DNP										
1/10	Georgia Tech		DNP										
1/14	@ Syracuse		12	2-3	0-0	1-2	1-2-3	2	0	1	0	0	5
1/17	Florida St		13	0-1	0-0	1-2	1-2-3	0	0	1	0	0	1
1/21	BC		15	3-5	0-0	1-2	4-0-4	0	0	1	0	0	7
1/24	@ NC St		22	4-8	0-0	2-2	1-4-5	2	0	1	0	2	10
1/28	Louisville		DNP										
2/4	Wake Forest		DNP										
2/8	@ GT	*	22	6-7	0-0	1-2	1-6-7	4	0	1	0	1	13
2/11	VT	*	23	5-8	0-1	1-1	3-2-5	2	1	0	0	0	11
2/14	@ Duke	*	28	4-7	0-1	2-2	4-2-6	2	0	1	1	2	10
2/18	@ Virginia	*	7	0-1	0-0	0-0	0-0-0	1	0	0	0	0	0
2/22	UNC	*	18	1-1	0-0	0-0	0-5-5	3	0	0	0	1	2
2/25	@ Wake Forest	*	33	9-13	0-1	1-1	2-6-8	2	0	1	1	3	19
3/1	Pitt												
3/4	@ Clemson												

LUBIN'S OVERALL CAREER STATISTICS

SE	ASON TEAM	GP-GS	MIN/AVG	FG-FGA	FG%	3FG-3FGA	3FG%	FT-FTA	FT%	OFF	DEF	тот	AVG	PF-FO	Α	то	BLK	STL	PTS	AVG
20)22-23 ND	25-6	448/17.9	72-121	.595	1-11	.091	19-28	.679	42	71	113	4.5	40-0	10	20	23	8	164	6.6
	TOTAL	25-6	448/17.9	72-121	.595	1-11	.091	19-28	.679	42	71	113	4.5	40-0	10	20	23	8	164	6.6



TREY

WERTZ

6-5 // GRADUATE // GUARD

CHARLOTTE, NC

PROVIDENCE DAY / SANTA CLARA

2022-23 UPDATE

• Played all 29 games, with 19 starts, averaging 30.5. minutes.

• Averaging 8.4 ppg and a team best 3.2 apg.

• His 2.0 assist-to-turnover ratio ranks 8th in the ACC.

Milestone Watcher: 10 threes away from 200 in his career // 22 assists away from 500 -- If he can get to both, he'd become just the 3rd Irish player to achieve 200 made threes + 500 career assists.

• With 13 points vs UNC (2/22), Wertz was back in double figures for the first time since FSU on Jan. 17. Wertz connected on three threes - his most since Jan. 14 at Syracuse.

• Followed that performance with a 12-point effort at Wake Forest on Feb. 25. He now is 5 for his last 12 from three. If he were to get in double figures vs Pitt on March 1 - it would tie his season high (3 straight).

• Tied his season high in made threes with four and grabbed a season best 7 rebounds at Syracuse on Jan. 14, totaling 12 points.

 Only made 2 buckets against Georgia Tech on Jan. 10 but they were the 2 most clutch of the game. Wertz hit a three in the corner which tied the game at 65-all with 53 seconds left and sent the game to overtime. Then in OT, he hit a go-ahead three with 55 seconds left.

• Led the team in scoring vs Miami on Dec. 30 with 15 points - went 3-of-5 from three.

• Tied his career high of 3 steals vs Georgia on Dec. 18.

• Got back in double figures against Boston U on Dec. 7. In fact, he recorded a stretch in the 2nd half in which he made 12 of the team's next 16 points, recording three three-pointers in that stretch.

• Season high 7 assists, plus 8 points, in Michigan St win on Nov. 30.

• Recorded 3 straight games in double figures for the first time of his Irish career (first 3 games of the season). It marked the 5th time over his collegiate career.

• Season high 20 points against Southern Indiana (11/16), including 12 in the 2nd half. It marked his 2nd highest scoring output in an Irish uniform, second to his 27 vs Purdeu back on Dec. 19, 2020.

• Wertz helped power the offense in the season-opening win over Radford. He had 10 points at the half and finished with 18. In fact, Wertz connected on three treys in a row from 8:22-6:51 in the second half.

SEASO Pts:

Rebs: FGM:

FGA:

3FGM:

3FGA.

FTM: FTA:

Ast: Blk:

Stl:

Min:

3 (vs Georgia, 12/18/22)

39 (vs Lipscomb, 11/18/22)

0	N BESTS	CAREE	R BESTS
	20 (vs Southern Indiana, 11/16/22)	Pts:	33 (vs Jackson State, 11/29/18)
	7 (at Syracuse, 1/14/23)	Rebs:	9, 2x
	7 (vs Radford, 11/10/22)	FGM:	11 (vs Miss. Valley, 12/20/19)
	14, 2x (last vs UNC, 2/22/23)	FGA:	
:	4, 2x (last at Syracuse, 1/14/23)	3FGM:	6 (vs Miss. Valley, 12/20/19)
	9, 2x (last vs Syracuse, 12/3/22)	3FGA:	
	5 (vs Southern Indiana, 11/16/22)	FTM:	11 (vs Jackson St, 11/29/18)
	6 (vs Southern Indiana, 11/16/22)	FTA:	
	7 (vs Michigan St, 11/30/22)	Ast:	10, 2x
	1, 3x (last vs Georgia Tech, 1/10/23)	Blk:	1, 12x (last vs Georgia Tech, 1/10

1, 12x (last vs Georgia Tech, 1/10/23) Blk: Stl: 3, 6x (last vs Georgia, 12/18/22) Min: 39 (vs Lipscomb, 11/18/22)

SEASON		CAREER
10	Double-Figure Scoring	56
1		8
0		1

2022-23 GAME-BY-GAME STATISTICS

Date Opponent GS MIN FG-A 3P-A FT-A RB ST BI PTS 11/10 Radford 36 7-9 4-5 0-0 0-3-3 2 4 2 2 0 18 11/13 Youngstown St 31 6-9 1-4 2-2 0-3-3 3 0 15 2 2 2 Southern Indiana 6-12 0-2-2 0 20 11/16 36 3-9 5-6 2 3 0 39 2-7 0-1 11/18 Lipscomb 3-9 1-1-2 4 0 8 Bowling Green 11/22 36 2-8 1-5 0-0 0-3-3 6 0 5 11/25 vs St Bonaventure 36 1-9 0-4 3-4 0-2-2 6 0 5 11/30 Michigan St 38 2-6 2-4 2-2 0-4-4 7 0 0 8 12/3 Syracuse 30 2-9 2-9 0-0 1-2-3 0 6 12/7 Boston 36 6-12 3-6 1-1 0-2-2 0 16 12/11 Marquette 30 2-6 2-5 1-2 0-3-3 3 0 7 12/18 28 2-5 1-3 0-2-2 0 6 vs Georgia 1-1 1 3 3 12/21 @ Florida St 30 4-9 1-2 1-2 0-2-2 0 0 10 4 12/27 Jacksonville 28 3-7 0-3 0-0 0-3-3 2 0 2 1 6 12/30 Miami 32 6-9 3-5 0-0 0-3-3 2 5 0 0 15 1/3 @ BC 35 2-9 2-5 0-0 0-1-1 2 0 0 6 1/7 @ UNC 29 2-6 1-3 2-2 1-2-3 2 0 0 7 1/10 37 2-7 Georgia Tech 0-4-4 6 2-4 0-2 3 0 1 1/14 38 @ Svracuse 4-9 4-8 1-6-7 0 12 0-0 4 0 1/17 Florida St 29 5-14 1-7 4-4 1-2-3 15 5 0 ٥ 1/21 BC 21 0-3 0-2 0-0 0-1-1 3 3 0 0 0 2 1/24 @ NC St 18 1-2 0-1 4-4 0-3-3 0 1 5 0 6 1 1/28 Louisville 20 2-7 1-5 1-2 0-0-0 0 3 1 0 6 1 2/4 Wake Forest 30 3-6 0-1 0-0 0-2-2 ٥ 4 0 6 2/8 @GT 21 0-2 0-2 0-0 0-5-5 1 0 0 0 0 2/11 18 VT 1-2 1-2 0-0 0-1-1 1 1 0 0 3 2/14 @ Duke 23 1-7 0-3 0-0 1-3-4 2 0 0 2 1 2 2/18 @ Virginia 26 1-5 0-2 2-4 1-2-3 1 5 1 0 0 4 2/22 LINC 34 5-14 3-7 0-1 1-2-3 1 3 0 0 0 13 2/25 @ Wake Forest 38 3-10 2-5 4-4 0-6-6 3 5 3 0 12 1 3/1 Pitt 3/4 @ Clemson

WERTZ'S OVERALL CAREER STATISTICS

SEASON	TEAM	GP-GS	MIN/AVG	FG-FGA	FG%	3FG-3FGA	3FG%	FT-FTA	FT%	OFF	DEF	тот	AVG	PF-FO	Α	то	BLK	STL	PTS	AVG
2018-19	SCU	31-29	1012/32.7	134-301	.445	39-123	.317	72-95	.758	12	79	91	2.9	93-6	146	118	3	28	379	12.2
2019-20	SCU	31-29	883/28.5	131-268	.489	50-125	.400	56-74	.757	12	95	107	3.5	85-0	122	78	4	28	368	11.9
2020-21	ND	21-14	553/26.3	59-146	.404	33-77	.429	23-28	.821	4	52	56	2.7	37-0	49	36	2	8	174	8.3
2021-22	ND	34-0	641/18.8	47-122	.385	26-66	.394	17-21	.810	2	58	60	1.8	47-1	69	33	0	13	137	4.0
2022-23	ND	29-19	883/30.5	84-222	.378	42-128	.328	33-44	.750	8	75	83	2.9	52-0	92	46	3	22	243	8.4
TOTAL F	OR ND	84-33	2077/24.7	190-490	.388	101-271	.373	73-93	.785	14	185	199	2.4	136-1	210	115	5	43	554	6.6
тот	AL	146-91	3972/27.2	455-1059	.430	190-519	.366	201-262	.767	38	359	397	2.7	314-7	478	311	12	99	1301	8.9



ALEX WADE

6-0 // SOPHOMORE // GUARD

SAN DIEGO, CA

CATHEDRAL CATHOLIC

2022-23 UPDATE

• Seen action in 3 games this season.

• Played in the final minute of the Southern Indiana win (11/16). Registered his first collegiate point via the free-throw line.

HIGH SCHOOL:

• The 2021 Western League Player of the Year, competing in a truncated senior season due to the COVID-19 pandemic. Previous winners of the award include Norman Powell, Bookie Ellis and Chibuzo Agbo. · Finished his career as the all-time leader in assists in Cathedral Catholic history and top-five all-time in San

Diego County, eventually scoring over 1,000 points in his career.

• Helped lead Central Catholic to a 68-59 victory over St. Augustine to claim the team's third consecutive Western League Championship (2019, 2020, 2021).

Scored 12 points with 15 assists in his final game for Cathedral Catholic.

• Also hit a game-winning free-throw line jumper to defeat Mission Hills 56-54 on April 20, 2021.

· Served as a four-year varsity captain and started all four seasons at Cathedral Catholic.

• Played for Dream Vision on the AAU circuit, helping the team claim an AAU Division 1 National Championship.

Also helped Dream Vision finish in the top gold division at the 17-under Adidas Gauntlet.

• A member of the San Diego Select, which captured the 2016 AAU Division I National Championship.

CEACON DECTC

SEASO	N BESTS	CAREE	R BESTS
Pts: Rebs: FGM: FGA: 3FGM: 3FGA:	1 (vs Southern Indiana, 11/16/22)	Pts: Rebs: FGM: FGA: 3FGM: 3FGA:	1 (vs Southern Indiana, 11/16/22)
FTM: FTA: Ast: Blk: Stl: Min:	1 (vs Southern Indiana, 11/16/22) 3 (vs Southern Indiana, 11/16/22)	FTM: FTA: Ast: Blk: Stl: Min:	1 (vs Southern Indiana, 11/16/22) 3 (vs Southern Indiana, 11/16/22)

. Double-Figure Scoring..

SEASON 0..

CAREER .0

2022-23 GAME-BY-GAME STATISTICS Date Opponent GS MIN FG-A 3P-A FT-A RB PF A TO ST BL PTS 11/10 Radford DNP 11/13 Youngstown St DNP Southern Indiana 11/16 1 0-0 0-0 1-3 0-0-0 0 0 1 0 0 1 11/18 Lipscomb DNP 11/22 . Bowling Green DNP vs St Bonaventure DNP 11/25 11/30 Michigan St DNP DNP 12/3Syracuse 12/7Boston DNP 12/11 Marguette DNP 12/18 DNP vs Georgia @ Florida St 12/21 DNP 12/27 Jacksonville 2 0-1 0-0 0-0 0-0-0 0 0 0 0 0 0 DNP 12/30 Miami 1/3 @ BC DNP 1/7 @ UNC DNP 1/10 Georgia Tech DNP 1/14 @ Syracuse DNP 1/17 Florida St DNP 1/21 BC DNP 1/24 @ NC St DNP 1/28 Louisville DNP 2/4 Wake Forest 1 0-0 0-0 0-0 0-0-0 0 0 0 ٥ 0 2/8 @ GT DNP 2/11 νT DNP 2/14 @ Duke DNP 2/18 @ Virginia DNP ŪNC DNP 2/22 @ Wake Forest 2/25 DNP 3/1 Pitt @ Clemson 3/4

WADE'S OVERALL CAREER STATISTICS																				
				Field G	ioals	3-Poii	nt	F-Thr	ows	R	ebo	unds						Scoring		
SEASON	TEAM	GP-GS	MIN/AVG	FG-FGA	FG%	3FG-3FGA	3FG%	FT-FTA	FT%	OFF I	DEF '	TOT AVG	PF-FO	Α .	TO I	BLK	STL	PTS	AVG	
2022-23	ND	4-0	4/1.1	0-1	.000	0-0	.000	1-3	.333	0	0	0.0	0-0	0	1	0	0	1	0.3	
ΤΟΤΑ	AL	4-0	4/1.1	0-1	.000	0-0	.000	1-3	.333	0	0	0.0	0-0	0	1	0	0	1	0.3	



CORMAC RYAN

6-5 // GRADUATE // GUARD

NEW YORK, NY

MILTON ACADEMY / STANFORD

2022-23 UPDATE

Ionors

- 2022-23 Team Captain, 3x Team Captain Two-Time ACC Academic Honor Roll
- Started all 29 games, averaging 33.8 minutes.
- Averaging a career best 11.6 ppg.

• Ryan is 93 points away from 1,000 in his ND career. Overall in his career - he crossed the 1,000 point mark in the Boston College game on Jan. 21. Now sits at 1,116.

• Crossed the 200 career three-pointer milestone at Duke on Feb. 14. Now has 206.

• 8 double-digit scoring games over the last 10 games. Included a career best 6 straight games in double figures which ended at Duke on Feb. 14. What was great to see about that stretch was that he did it in different ways: had 2 games in which he made five three-pointers. One game in which he went 6-for-6 from the line. Another in which he made all twos and went 5-for-13.

- Averaging 12.6 ppg over the last 10 games.
- ACC rankings: 15th in made three's per game (2.0) // 14th in steals (1.3)

• Dished out a career best 8 assists against Louisville on Jan. 28.

• Vocal leader of the team -- Down 7 with 2:30 to play against Georgia Tech on Jan. 10, Ryan led the huddle with the team that inspired the comeback. "C-Mac's huddle," said Brey. "Coach didn't need to say anything. The guys react to him. He was unbelievable. Cormac wants it so bad. He's invested so much.'

"Cormac kind of lit a fire under us and I think that certainly helped," Goodwin said. "He just kind of got into us. It happens. That's what a veteran leader should do. I think we responded well and I think we responded how we should have."

• Shots weren't falling against Miami on Dec. 30, but got it done in other areas with season highs in rebounds (9) and assists (5).

• Led the team in scoring with 21 points in the win over Boston U on Dec. 7 - converted 5 critical free throws with under three min remaining.

• Scoremac unleased on Michigan St (Nov. 30) - Had one of the best halves of basketball you could ask for - going 5-for-5 from deep, 7-for-8 overall, to score 20 of the team's 42 halftime points. Ryan finished 6-for-6 from deep to tally a season high 23 points.

• Scored 10 points in the 79-76 season-opening win over Radford and delivered on the game-winning basket. Down one with 9.5 seconds on the clock, Ryan drove the lane and converted.

SE Pt

SEASO	N BESTS	CAREE	R BESTS
Pts:	23 (vs Michigan St, 11/30/22)	Pts:	29 (vs Alabama, 3/18/22)
Rebs:	9 (vs Miami, 12/30/22)	Rebs:	10 (vs Georgia Tech, 2/26/22)
FGM:	8 (vs Michigan St, 11/30/22)	FGM:	10, 2x
FGA:	18 (vs UNC, 2/22/23)	FGA:	
3FGM:	6 (vs Michigan St, 11/30/22)	3FGM:	7 (vs Alabama, 3/18/22)
3FGA:	9 (vs Virginia Tech, 2/11/23)	3FGA:	
FTM:	7 (vs Southern Indiana, 11/16/22)	FTM:	8 (vs Virginia Tech, 3/10/22)
FTA:	8 (vs Southern Indiana, 11/16/22)	FTA:	· · · ·
Ast:	8 (vs Louisville, 1/28/23)	Ast:	8 (vs Louisville, 1/28/23)
Blk:	2, 3x (last at Duke, 2/14/23)	Blk:	3 (vs Western Michigan, 12/20/21)
Stl:	4, 2x (last at Wake Forest, 2/25/23)	Stl:	4, 2x (last at Wake Forest, 2/25/23)
Min:	40, 2x (last vs Georgia Tech, 1/10/23)	Min:	

SEASON

18 .. Double-Figure Scoring.. ...54 2... . 20+ Point Games . .5

2022-23 GAME-BY-GAME STATISTICS

Date Opponent GS MIN FG-A 3P-A FT-A RB PF PTS 11/10 Radford 38 4-9 0-5 2-2 3-3-6 3 2 3 0 10 * 11/13 30 3-7 13 Youngstown St 1-3 6-6 1-2-3 3 2 2 0 * 11/16 Southern Indiana 29 2-7 2-3 7-8 0-5-5 3 3 2 0 0 13 11/18 Lipscomb 38 3-9 1-5 0-0 2-1-3 4 7 . Bowling Green 11/22 39 3-9 0-4 2-2 0-6-6 0 8 11/25 vs St Bonaventure 34 4-8 1-3 0-0 1-3-4 0 0 0 9 3 11/30 Michigan St 40 8-11 6-7 1-2 0-3-3 0 0 0 23 12/3 Syracuse * 35 5-11 4-8 0-0 0-3-3 3 14 1 12/7 31 6-7 4-4 2-3-5 21 Boston 5-6 3 1 12/11 Marquette 26 2-5 1-4 2-2 0-3-3 2 0 0 7 15 12/18 vs Georgia 33 5-9 3-5 2-3 1-5-6 4 0 12/21 @ Florida St * 38 6-13 2 0 17 3-6 2-3 0-6-6 1 0 32 12/27 Jacksonville 2-9 1-6 1-1 0-0-0 0 6 1 1 12/30 Miami 35 2-10 2-8 2-2 0-9-9 2 5 0 8 1 34 0 1/3 @ BC 5-11 0-0 2-3-5 0 11 1-6 0 1/7 @ UNC 28 3-12 2-5 0-0 1-5-6 2 2 2 8 1 1 1/10 Georgia Tech 40 0-0 3 11 5-12 1-4 1-1-2 1 2 2 * 1/14 26 1-5 0-0 @ Syracuse 1-6 0-2-2 4 3 0 1 2 3 1/17 31 Florida St 2-7 6 0-4 2-4 2-4-6 2 2 2 0 1/21 29 BC 4-10 3-7 2-4 1-2-3 1 4 3 3 0 13 @ NC St 1/24 37 6-8 5-6 2-2 0-4-4 2 1 0 0 19 4 * 1/28 Louisville 35 4-8 2-5 1-1 0-4-4 3 8 1 3 0 11 2/4 Wake Forest 30 5-13 0-3 2-3 1-0-1 3 2 3 2 0 12 2/8 @ GT 34 3-13 1-6 6-6 1-4-5 3 0 0 0 13 1 37 2/11 VT 6-10 5-9 0-0 0-2-2 2 3 2 0 0 17 2/14 @ Duke 34 2-8 2-6 1-2 0-4-4 1 2 0 1 2 7 2/18 @ Virginia 35 3-7 2-6 0-0 0-2-2 1 2 0 2 0 8 2/22 LINC 38 6-18 2-8 0-0 2-5-7 2 3 3 2 0 14 2/25 @ Wake Forest 36 4-12 1-7 3-5 0-4-4 5 2 1 4 12 3/1 Pitt 3/4 @ Clemson

RYAN'S OVERALL CAREER STATISTICS

SEASON	TEAM	GP-GS	MIN/AVG	FG-FGA	FG%	3FG-3FGA	3FG%	FT-FTA	FT%	OFF	DEF	тот	AVG	PF-FO	Α	то	BLK	STL	PTS	AVG
2018-19	Stan	24-17	685/28.5	66-198	.333	49-155	.316	28-38	.737	8	75	83	3.5	60-0	45	38	4	24	209	8.7
2020-21	ND	25-16	737/29.5	84-217	.387	43-125	.344	37-45	.822	22	89	111	4.4	47-0	63	42	9	26	248	9.9
2021-22	ND	35-22	1048/30.0	108-238	.454	57-140	.407	50-62	.806	24	143	167	4.8	68-0	65	38	7	31	323	9.2
2022-23	ND	29-29	981/33.8	114-279	.409	57-158	.361	51-64	.797	21	98	119	4.1	64-1	73	40	13	37	336	11.6
TOTAL F	OR ND	89-67	2766/31.1	306-734	.417	157-423	.371	138-171	.807	67	330	397	4.5	179-1	201	120	29	94	907	10.2
тот	AL	113-84	3451/30.5	372-932	.399	206-578	.356	166-209	.794	75	405	480	4.2	239-1	246	158	33	118	1116	9.9

2022-23 NOTRE DAME BASKETBALL NOTES

CAREER



MARCUS HAMMOND

6-4 // GRADUATE // GUARD

QUEENS, NY

CARDOZO / NIAGARA

2022-23 UPDATE

• Was poised to be the starting PG but sprained his MCL during preseason. Made his Irish debut for the ACC opener on Dec. 3 vs Syracuse. Was able to remove the knee brace for Dec. 18 game vs Georgia.

• Played in 21 games, with 11 starts, averaging 24.1 minutes. Started the last 9 games he's played.

• Averaging 10.6 ppg over the last 11 games (117 points).

• Missed the Wake Forest game on Feb. 25 due to a toe injury sustained at the end of UNC game.

• Irish ended 1st half vs UNC (2/22) on a 17-4 scoring run in which Hammond scored all 9 of his points.

• Scored 6 of his 10 points in the final 9 minutes of the Virginia game on Feb. 18.

• Led team in scoring in back-to-back games: Syracuse + BC, Jan. 14-17 --> had back-to-back games with a season high in made threes (4+5).

• First double-double of the season, and 5th of his career, with 11 points and 10 rebounds at NC State.

• Tied his career high in made three-pointers with five, leading the team with 19 points vs FSU on Jan. 17.

• Hammond knocked down 4 threes to register 18 points at Syracuse on Jan. 14. He led the team in scoring and even flashed his fast-break prowess with a couple great drives in the 2nd half.

• The Hammond breakout game was Dec. 27 vs Jacksonville when he poured in a team best 15 points in the win. He shot 6-of-11 from the field and 3-of-7 from deep. "That was Marcus Hammond," said Coach Brey. "He's a scorer. He's really gifted. I think he was thinking too much. He's really gifted. Man, he's played a lot of basketball and I'm thrilled for him. He deserved that."

• Scored 10 of his 12 points in the 2nd half vs Miami, which included a four-point play which made it a one-possession game with 12 min remaining.

• Tallied 6 points and 3 assists in his debut vs Syracuse, which included what could have been the game-winning go-ahead and-one basket with less than 30 seconds left.

Career Honors

Three-time All-Metro Atlantic Athletic Conference selection (two-time First Team selection)

At Niagara Last Season

2021-22 (Senior)

Eighth player in NU history to earn all-conference honors three or more times. Was a First-Team selection in 2021-22 // Led the Purple Eagles in scoring, averaging 18.1 ppg - also ranked second in the MAAC // Surpassed 1,000 career points in Niagara's 70-59 win over Colgate on Nov. 29. He finished his senior season with 1,422 career points

SEASON	I BESTS	CAREE	R BESTS
Pts:	19 (vs FSU, 1/17/23)	Pts:	36 (at Quinnipiac, 1/10/20)
Rebs:	10 (at NC State, 1/24/23)	Rebs:	12 (vs Monmouth, 2/16/20)
FGM:	7 (vs FSU, 1/17/23)	FGM:	14 (at Quinnipiac, 1/10/20)
FGA:	17 (vs FSU, 1/17/23)	FGA:	22, 2x
3FGM:	5 (vs FSU, 1/17/23)	3FGM:	5, 3x (last vs FSU, 1/17/23)
3FGA:	12 (vs FSU, 1/17/23)	3FGA:	12 (vs FSU, 1/17/23)
FTM:	3 (at NC State, 1/24/23)	FTM:	9, 2x
FTA:	5 (at NC State, 1/24/23)	FTA:	9
Ast:	4, 2x (last vs Virginia Tech, 2/11/23)	Ast:	8, 2x
Blk:	1, 5x (last vs UNC, 2/22/23)	Blk:	1, 18x
Stl:	1, 8x (last vs UNC, 2/22/23)	Stl:	3
Min:	37 (at NC State, 1/24/23)	Min:	40

	CAREER
Double-Figure Scoring	
20-Point Games	25
	1
Double-Figure Rebounding	6
Double-Doubles	

2022-23 GAME-BY-GAME STATISTICS

Date	Opponent	GS	MIN	FG-A	3P-A	FT-A	RB	PF	А	то	ST	BL	PTS
11/10	Radford		DNP										
11/13	Youngstown St		DNP										
11/16	Southern Indiana		DNP										
11/18	Lipscomb		DNP										
11/22	Bowling Green		DNP										
11/25	vs St Bonaventure		DNP										
11/30	Michigan St		DNP										
12/3	Syracuse		19	2-6	1-4	1-1	0-2-2	1	3	0	0	1	6
12/7	Boston		16	1-4	0-0	0-0	0-1-1	0	1	2	1	0	2
12/11	Marquette		24	3-5	2-3	0-0	1-3-4	2	3	1	0	0	8
12/18	vs Georgia		14	1-3	0-0	0-0	0-2-2	2	0	3	0	1	2
12/21	@ Florida St		12	2-5	1-3	0-0	0-1-1	1	1	1	0	0	5
12/27	Jacksonville		24	6-11	3-7	0-1	0-3-3	1	3	0	1	1	15
12/30	Miami		28	4-8	2-5	2-2	1-1-2	1	0	2	0	0	12
1/3	@ BC		22	2-5	1-2	0-0	1-2-3	3	1	1	1	0	5
1/7	@ UNC	*	25	2-8	2-4	1-4	0-0-0	1	3	1	1	0	7
1/10	Georgia Tech	*	20	2-6	2-5	1-1	0-0-0	1	0	2	0	1	7
1/14	@ Syracuse		23	6-10	4-7	2-2	0-1-1	2	3	0	0	0	18
1/17	Florida St		30	7-17	5-12	0-0	0-2-2	2	1	0	1	0	19
1/21	BC	*	32	2-6	1-4	2-4	1-2-3	3	1	1	1	0	7
1/24	@ NC St	*	37	4-7	0-1	3-5	4-6-10	3	4	1	0	0	11
1/28	Louisville	*	30	3-6	2-4	0-0	0-2-2	1	0	0	1	0	8
2/4	Wake Forest	*	28	4-12	1-3	1-1	0-5-5	3	0	0	1	1	10
2/8	@ GT	*	29	4-9	2-6	0-0	0-4-4	1	2	1	0	0	10
2/11	VT	*	26	4-8	1-4	0-0	0-0-0	4	4	1	0	0	9
2/14	@ Duke	*	23	3-9	0-3	0-0	0-4-4	1	0	0	0	0	6
2/18	@ Virginia	*	29	4-6	0-1	2-2	0-5-5	2	2	2	0	0	10
2/22	UNC	*	17	3-5	1-2	2-2	0-1-1	1	0	2	1	1	9
2/25	@ Wake Forest		DNP										
3/1	Pitt												
3/4	@ Clemson												

HAMMOND'S OVERALL CAREER STATISTICS

						1														
SEASON	TEAM	GP-GS	MIN/AVG	FG-FGA	FG%	3FG-3FGA	3FG%	FT-FTA	FT%	OFF	DEF	тот	AVG	PF-FO	Α	то	BLK	STL	PTS	AVG
2018-19	Niag	32-4	623/19.5	59-123	.480	36-69	.522	32-38	.842	15	50	65	2.0	42-1	43	25	4	13	186	5.8
2019-20	Niag	32-32	992/31.0	166-377	.440	74-174	.425	53-66	.803	15	132	147	4.6	48-0	92	49	4	33	459	14.3
2020-21	Niag	20-20	692/34.6	83-247	.336	35-120	.292	52-68	.765	10	106	116	5.8	38-0	<mark>60</mark>	36	0	21	253	12.7
2021-22	Niag	29-29	988/34.1	174-405	.430	68-184	.370	108-130	.831	21	116	137	4.7	58-1	84	64	8	24	524	18.1
2022-23	ND	21-11	506/24.1	69-156	.442	31-80	.388	17-25	.680	8	47	55	2.6	36-0	32	21	6	9	186	8.9
TOTAL F	OR ND	21-11	506/24.1	69-156	.442	31-80	.388	17-25	.680	8	47	55	2.6	36-0	32	21	6	9	186	8.9
тот	AL	134-96	3801/28.4	551-1308	.421	244-627	.389	262-327	.801	69	451	520	3.9	222-2	311	195	22	100	1608	12.0



TONY SANDERS JR. **12**

6-7 // JUNIOR // GUARD

MIAMI, FL

GULLIVER PREP

2022-23 UPDATE

• Suffered an ankle injury and missed the first couple weeks of the season. Returned to full practices before the Marquette game.

• Saw his first action of the season in the final 2 minutes of the Jacksonville win on Dec. 27.

• Seen time in 3 games this season.

2021-22

Played six games averaging 2.7 minutes off the bench

Connected on a career high three free-throws against Pittsburgh on March 5

Also tallied three points via a trey in the Duke matchup on Jan. 31.

2020-21

Gave the Irish a spark off the bench against No. 20/19 Virginia Tech, getting a put-back score, grabbing two rebounds and getting his first career steal in 11 minutes of action.

After a focused effort in practice leading up to his first game back in his hometown of Miami, earned a start against the Hurricanes (1/24/21), playing the first 4:03 of the game and grabbing a rebound.

Played a key role off of Notre Dame's limited bench in the 2020 home opener with Detroit Mercy (12/6/20), connecting on his first two career field goals, a three pointer in the first half and a baseline jumper in the second half.

HIGH SCHOOL

The No. 198 ranked prospect by 247Sports in the class of 2020.

Played for head coach Gary DeCesare at Gulliver Prep.

Averaged 20.6 points and 7.2 rebounds per game as a senior at Gulliver Prep and finished his career with 1,966 points and over 500 rebounds.

Helped lead Gulliver Prep to three Class 4A District 16 championships.

Competed for Game Elite on the AAU circuit.

Earned a nomination for the McDonald's All-America game during his senior season.

SEASO	N BESTS	CAREE	R BESTS	
Pts:		Pts:	6 (vs UNC, 3/10/21)	
Rebs:	1 (vs Wake Forest, 2/4/23)	Rebs:	3 (vs UNC, 3/10/21)	
FGM:		FGM:		
FGA:		FGA:		
3FGM:		3FGM:	2 (vs UNC, 3/10/21)	
3FGA:		3FGA:		
FTM:		FTM:	3 (vs Pitt, 3/5/22)	
FTA:	2 (vs Wake Forest, 2/4/23)	FTA:		
Ast:		Ast:		
Blk:		Blk:	1 (vs UNC, 3/10/21)	
Stl:		Stl:	1 (vs Virginia Tech, 1/27/21)	
Min:	2, 2x (last at UNC, 1/7/23)	Min:	15 (vs Ohio St, 12/8/20)	

Double-Figure Scoring.....

SEASON 0 CAREER 0

	2022-23 GAME-BY-GAME STATISTICS														
Date	Opponent	GS MI	FG-A	3P-A	FT-A	RB	PF	А	то	ST	BL	PTS			
11/10	Radford	DNF	,												
11/13	Youngstown St	DNF	•												
11/16	Southern Indiana	DNF	1												
11/18	Lipscomb	DNF	1												
11/22	Bowling Green	DNF	1												
11/25	vs St Bonaventure	DNF	•												
11/30	Michigan St	DNF													
12/3	Syracuse	DNF													
12/7	Boston	DNF													
12/11	Marquette	DNF													
12/18	vs Georgia	DNF													
12/21	@ Florida St	DNF													
12/27	Jacksonville	2	0-0	0-0	0-0	0-0-0	0	0	1	0	0	0			
12/30	Miami	DNF													
1/3	@ BC	DNF													
1/7	@ UNC	2	0-0	0-0	0-0	0-0-0	0	0	0	0	0	0			
1/10	Georgia Tech	DNF													
1/14	@ Syracuse	DNF													
1/17	Florida St	DNF													
1/21	BC	DNF													
1/24	@ NC St	DNF													
1/28	Louisville	DNF													
2/4	Wake Forest	1	0-0	0-0	0-2	1-0-1	0	0	0	0	0	0			
2/8	@ GT	DNF													
2/11	VT	DNF													
2/14	@ Duke	DNF													
2/18	@ Virginia	DNF													
2/22	UNC	DNF													
2/25	@ Wake Forest	DNF	,												
3/1	Pitt														
3/4	@ Clemson														

SANDERS JR OVERALL CAREER STATISTICS

SEASON	TEAM	GP-GS	MIN/AVG	FG-FGA	FG%	3FG-3FGA	3FG%	FT-FTA	FT%	OFF	DEF	тот	AVG	PF-FO	Α	то	BLK	STL	PTS	AVG
2020-21	ND	15-1	80/5.3	6-16	.375	3-6	.500	0-0	.000	5	4	9	0.6	9-0	0	7	1	1	15	1.0
2021-22	ND	6-0	16/2.7	1-3	.333	1-3	.333	3-4	.750	0	1	1	0.2	0-0	0	0	0	0	6	1.0
2022-23	ND	4-0	4/1.1	0-0	.000	0-0	.000	0-2	.000	1	0	1	0.3	0-0	0	1	0	0	0	0.0
TOTA	۹L	25-1	100/4.0	7-19	.368	4-9	.444	3-6	.500	6	5	11	0.4	9-0	0	8	1	1	21	0.8



DOM CAMPBELL

6-9 // FRESHMAN // FORWARD

SCARBOROUGH, ME

PHILLIPS EXETER ACADEMY

	-
2022-23 UPDATE:	0 0
Played in 9 games, averaging 3.2 minutes off the bench.	
On Feb. 3, team doc ruled Dom out for a couple of weeks due to an inflammed achilles.	
Saw his first minutes against Southern Indiana on Nov. 16, dishing out his first collegiate assist.	Date
Scored his first collegiate point against Bowling Green on Nov. 22.	11/10 11/13
Was able to grab 2 boards in just 2 minutes of play vs Jacksonville on Dec. 27.	11/16 11/18 11/22
 Inserted in the 2nd half at North Carolina (Jan. 7) and gave the Irish a physical presence they had been lacking. Recorded 3 points and 2 rebounds before fouling out. 	11/25 11/25 11/30 12/3
• A game later vs Georgia Tech on Jan. 10, Campbell grabbed a season high 3 boards.	12/7 12/11
Scored a tough basket down low in the paint against Louisville on Jan. 28.	12/18 12/21
Prep	12/27 12/30 1/3
Rivals 4 Star – 96th overall, 11th power forward	1/3 1/7 1/10
24/7 4 star – 120th overall, 17th power forward, 2nd state	1/14 1/17
Played three years at The Wynflete School in Portland, Maine, before enrolling at Phillips Exeter Academy in New Hampshire to repeat his junior year. Phillips Exeter did not compete in 2020-21 due to the coro- navirus pandemic	1/21 1/24 1/28 2/4 2/8
Garnered accolades on the AAU circuit in the summer of 2021 as a member of the Middlesex Magic, earning second team honors on The Circuit awards by averaging 17.3 points and 9.0 rebounds during the event	2/11 2/14 2/18
Middlesex Magic, coached by Michael Crotty, also featured former Irish captain and NBA Champion Pat Connaughton and current senior guard Cormac Ryan	2/22 2/25 3/1
The third player from Maine to sign with the Irish under Mike Brey (Chris Markwood, Tom Knight)	3/4

13

SEASON BESTS CAREER BESTS	
Pts: 3 (at UNC, 1/7/23) Pts: 3 (at UNC, 1/7/23)	
Rebs: 3 (vs Georgia Tech, 1/10/23) Rebs: 3 (vs Georgia Tech, 1/10/23)	
FGM: 1, 2x (last vs Louisville, 1/28/23) FGM: 1, 2x (last vs Louisville, 1/28/23)	23)
FGA: 3, 2x (last vs Georgia Tech, 1/10/23) FGA: 3, 2x (last vs Georgia Tech, 1/	10/23)
3FGM: 3FGM:	
3FGA: 3FGA:	
FTM: 1, 2x (last at UNC, 1/7/23) FTM: 1, 2x (last at UNC, 1/7/23)	
FTA: 2, 2x (last at UNC, 1/7/23) FTA: 2, 2x (last at UNC, 1/7/23)	
Ast: 1 (vs Southern Indiana, 11/16/22) Ast: 1 (vs Southern Indiana, 11/16	/22)
Blk: 1 (vs Marquette, 12/11/22) Blk: 1 (vs Marquette, 12/11/22)	
Stl: Stl:	
Min: 7 (at UNC, 1/7/23) Min: 7 (at UNC, 1/7/23)	

SEASON 0...

..Double-Figure Scoring.... Double-Figure Rebounding.

2022-23 GAME-BY-GAME STATISTICS													
Date	Opponent	GS	MIN	FG-A	3P-A	FT-A	RB	PF	А	то	ST	BL	PTS
11/10	Radford		DNP										
11/13	Youngstown St		DNP										
11/16	Southern Indiana		3	0-0	0-0	0-0	0-0-0	0	1	0	0	0	0
11/18	Lipscomb		DNP										
11/22	Bowling Green		1	0-0	0-0	1-2	0-0-0	0	0	0	0	0	1
11/25	vs St Bonaventure		DNP										
11/30	Michigan St		DNP										
12/3	Syracuse		DNP										
12/7	Boston		DNP										
12/11	Marquette		1	0-0	0-0	0-0	0-1-1	0	0	0	0	1	0
12/18	vs Georgia		3	0-1	0-0	0-0	0-0-0	1	0	0	0	0	0
12/21	@ Florida St		DNP										
12/27	Jacksonville		2	0-0	0-0	0-0	0-2-2	0	0	0	0	0	0
12/30	Miami		4	0-0	0-0	0-0	1-0-1	2	0	0	0	0	0
1/3	@ BC		DNP										
1/7	@ UNC		7	1-3	0-0	1-2	1-1-2	5	0	0	0	0	3
1/10	Georgia Tech		4	0-3	0-0	0-0	2-1-3	0	0	0	0	0	0
1/14	@ Syracuse		DNP										
1/17	Florida St		DNP										
1/21	BC		DNP										
1/24	@ NC St		DNP										
1/28	Louisville		4	1-2	0-0	0-0	0-1-1	0	0	0	0	0	2
2/4	Wake Forest		DNP										
2/8	@ GT		DNP										
2/11	VT		DNP										
2/14	@ Duke		DNP										
2/18	@ Virginia		DNP										
2/22	UNC		DNP										
2/25	@ Wake Forest		DNP										
3/1	Pitt												
3/4	@ Clemson												

CAMPBELL'S OVERALL CAREER STATISTICS

SEASON TEAM	GP-GS	MIN/AVG	FG-FGA	FG%	3FG-3FGA	3FG%	FT-FTA	FT%	OFF [DEF	тот	AVG	PF-FO	A	то	BLK	STL	PTS A	٩VG
2022-23 ND	9-0	29/3.2	2-9	.222	0-0	.000	2-4	.500	4	6	10	1.1	8-1	1	0	1	0	6	0.7
TOTAL	9-0	29/3.2	2-9	.222	0-0	.000	2-4	.500	4	6	10	1.1	8-1	1	0	1	0	6	0.7

CAREER

...0

..0



NATE LASZEWSKI

6-10 // GRADUATE // FORWARD

JUPITER, FL

NORTHFIELD MOUNT HERMAN

2022-23 UPDATE

areer Honors

- 2022-23 Team Captain, 2x Team Captain
- ACC Player of the Week (Nov. 15, 2022)
- 2021-22 All-ACC Academic Team
- 2021 NABC District II All-District Team
- 2020-21 All-ACC Honorable Mention

• Started all 29 games, averaging 34.3 minutes.

• Crossed over the 1500 career point mark at Duke on Feb. 14. Ranks 17th all-time in program history - 6th in Brey-Era.

Averaging a career best 14.1 ppg and a team best 7.1 rpg.

• Entered the year with six 20-point scoring games - has 6 on the season.

• ACC individual rankings - Laszewski ranks 8th in rebounds (7.2), 2nd in FT% (.869), 4th in defensive rebounds (6.3).

• Dropped a career high 33 points on 12-of-17 shooting, including a 6-for-9 mark from three-point range against Virginia Tech on Feb. 11. He also grabbed a team best eight rebounds. It marked the first Irish 30-point performance since Matt Farrell dropped 37 points at Boston College on Feb. 17, 2018. The 33 points also lands him in a tie for 15th place in Brey-Era single-game point totals. Also became the 12th different ACC player this season to record 30 or more points in a single game.

• Last 5 home games - 101 points (20.2 ppg), 36 rebounds, 33-of-57 FG, 18-of-34 3PT.

• Averaging 14.6 ppg in the month of February - team best.

• 4 threes away from achieving a new career best for a single season. He's 19 threes away from 250 in his career.

• Was hitting threes all over the court on Jan. 21 vs BC. He tied his career high with 7 to record a career high of 29 points.

• Got his 4th double-double and first since Nov. 16 with 14 points and 10 rebounds at Syracuse on Jan. 14.

 Laszewski was clutch in the 73-72 overtime win over Georgia Tech on Jan. 10. With 23 seconds left down one, he stepped up to the free-throw line and hit both to give the Irish the lead and eventual victory.

• Scored a team high 17 points on 7-of-10 shooting at UNC on Jan. 7. After playing them again on Feb. 22 at home, he now has 90 points (15.0 ppg) against the Tar Heels in his 6 last games against them.

· Recorded 3 straight double-doubles to start the year and was one rebound shy against Lipscomb for making it 4-for-4.

• ACC Player of the Week (Nov. 15) after averaging 21 points and 11 rebounds in back-to-back wins over Radford and Youngstown St. Lazewski recorded back-to-back double-doubles.

 Powered the Irish to a season-opening victory over Radford with 28 points. He scored the first nine points of the game. Also scored 10 of the team's last 15 points. Nate also achieved a double-double with 12 rebounds.

SEASON REST

SEASO	N BESTS	CAREER BESTS							
Pts:	33 (vs Virginia Tech, 2/11/23)	Pts:	33 (vs Virginia Tech, 2/11/23)						
Rebs:	12 (vs Radford, 11/10/22)	Rebs:	16 (vs High Point, 11/16/21)						
FGM:	12 (vs Virginia Tech, 2/11/23)	FGM:	12 (vs Virginia Tech, 2/11/23)						
FGA:	17 (vs Virginia Tech, 2/11/23)	FGA:	17 (vs Virginia Tech, 2/11/23)						
3FGM:	7 (vs BC, 1/21/23)	3FGM:	7, 2x (last vs BC, 1/21/23)						
3FGA:	9, 3x (last vs Virginia Tech, 2/11/23)	3FGA:							
FTM:	12 (vs Radford, 11/10/22)	FTM:	12 (vs Radford, 11/10/22)						
FTA:	15 (vs Radford, 11/10/22)	FTA:	15 (vs Radford, 11/10/22)						
Ast:	3, 7x (last vs Louisville, 1/28/23)	Ast:	3, 10x (last vs Louisville, 1/28/23)						
Blk:	2, 3x (last at Florida St, 12/21/22)	Blk:	3, 2x						
Stl:	2, 2x (last vs Wake Forest, 2/4/23)	Stl:	3, 3x						
Min:	42 (vs Georgia Tech, 1/10/23)	Min:							

.....

SEASON		CAREER
18	Double-Figure Scoring	71
4	Double-Figure Rebounding	
4	Double-Doubles	
6		

.....

2022-23 GAME-BY-GAME STATISTICS

Date	Opponent	GS	MIN	FG-A	3P-A	FT-A	RB	PF	А	то	ST	BL	PTS
11/10	Radford	*	39	7-11	2-5	12-15	0-12-12	3	3	0	0	0	28
11/13	Youngstown St	*	38	5-8	1-1	3-3	1-9-10	2	0	2	0	1	14
11/16	Southern Indiana	*	34	6-10	2-4	4-5	0-10-10	3	1	1	0	2	18
11/18	Lipscomb	*	40	5-11	2-5	4-4	2-7-9	0	2	1	0	2	16
11/22	Bowling Green	*	38	6-10	4-6	6-6	0-3-3	0	3	1	0	0	22
11/25	vs St Bonaventure	*	37	3-7	0-3	5-6	2-6-8	3	0	3	0	0	11
11/30	Michigan St	*	39	4-9	1-4	0-0	1-7-8	2	2	0	1	0	9
12/3	Syracuse	*	34	1-6	0-2	0-0	1-6-7	1	3	2	1	1	2
12/7	Boston	*	26	4-5	0-1	1-1	0-9-9	2	2	2	0	0	9
12/11	Marquette	*	33	7-15	3-7	3-4	3-4-7	1	0	0	0	0	20
12/18	vs Georgia	*	34	7-10	4-7	2-2	0-4-4	3	2	1	1	1	20
12/21	@ Florida St	*	34	5-7	2-4	0-0	0-6-6	4	2	0	0	2	12
12/27	Jacksonville	*	32	2-5	0-3	1-1	0-7-7	1	0	2	0	1	5
12/30	Miami	*	32	3-8	2-5	1-1	2-7-9	2	1	1	0	0	9
1/3	@ BC	*	35	2-7	0-5	2-2	0-6-6	4	3	3	1	0	6
1/7	@ UNC	*	34	7-10	1-1	2-3	2-6-8	2	0	1	0	0	17
1/10	Georgia Tech	*	42	4-8	1-4	5-6	0-7-7	3	1	2	2	1	14
1/14	@ Syracuse	*	36	5-8	3-5	1-1	2-8-10	4	3	0	0	1	14
1/17	Florida St	*	27	2-5	1-3	2-2	0-3-3	4	1	0	0	0	7
1/21	BC	*	39	8-11	7-9	6-6	0-7-7	3	3	2	0	1	29
1/24	@ NC St	*	19	2-7	1-6	2-4	1-3-4	4	0	2	0	0	7
1/28	Louisville	*	36	5-9	3-4	4-5	0-5-5	2	3	0	0	0	17
2/4	Wake Forest	*	35	7-15	2-9	2-2	2-5-7	1	1	0	2	0	18
2/8	@ GT	*	38	5-10	2-4	4-4	2-0-2	4	1	3	0	1	16
2/11	VT	*	36	12-17	6-9	3-4	1-7-8	2	0	0	1	1	33
2/14	@ Duke	*	26	1-4	1-2	2-2	1-7-8	5	0	4	1	1	5
2/18	@ Virginia	*	36	6-14	2-7	4-4	1-7-8	0	2	0	0	1	18
2/22	UNC	*	33	1-5	0-3	2-2	0-9-9	4	1	1	1	1	4
2/25	@ Wake Forest	*	35	2-7	1-4	3-4	0-6-6	2	0	3	1	1	8
3/1	Pitt												
3/4	@ Clemson												

	LASZEWSKI'S OVERALL CAREER STATISTICS																			
SEASON	TEAM	GP-GS	MIN/AVG	FG-FGA	FG%	3FG-3FGA	3FG%	FT-FTA	FT%	OFF	DEF	тот	AVG	PF-FO	Α	то	BLK	STL	PTS	AVG
2018-19	ND	33-7	626/19.0	74-189	.392	44-130	.338	36-50	.720	45	83	128	3.9	55-0	7	18	12	7	228	6.9
2019-20	ND	32-1	670/21.0	80-195	.410	40-129	.310	38-52	.731	24	124	148	4.6	44-0	16	19	10	7	238	7.4
2020-21	ND	26-25	811/31.2	119-202	.589	36-83	.434	71-100	.710	33	157	190	7.3	54-1	21	29	15	14	345	13.3
2021-22	ND	34-25	985/29.0	109-212	.514	57-125	.456	40-47	.851	24	198	222	6.5	72-0	26	37	18	17	315	9.3
2022-23	ND	29-29	993/34.3	134-259	.517	54-133	.406	86-99	.869	24	183	207	7.1	71-1	40	37	19	12	408	14.1
тот	AL	154-87	4085/26.5	516-1057	.488	231-600	.385	271-348	.779	150	745	895	5.8	296-2	110	140	74	57	1534	10.0



J.R.

KONIECZNY

6-7 // SOPHOMORE // GUARD

SOUTH BEND, IN

ST. JOSEPH

2022-23 UPDATE

Redshirting the 2022-23 season

2021-22

Played in seven games for the Irish, averaging 3.3 minutes off the bench.

Scored in four games, including a season high four points against Georgia Tech on Feb. 26.

Tallied his first collegiate three-pointer against Pittsburgh on March 5.

HIGH SCHOOL

2021 McDonald's All-America Game Nominee // 2021 Northern Indiana Conference Most Valuable Player // 2021 Associated Press Second Team All-State // 2021 Indiana All-Star Selection // 2020 IndyStar Third Team All-State // 2020 IndyStar Indiana Junior All-Star Team // 2020 Indiana Basketball Coaches Association/ Subway "Supreme 15" Underclass Team // 2020 Northern Indiana Conference First-Team

Finished his career as the all-time leading scorer in St. Joseph High School and St. Joseph County history with 1,996 points, surpassing former St. Joseph stand out Chris Quinn (1993) who went on to play at Evansville.

Ended up fifth in Indiana Mr. Basketball voting in 2021.

Averaged 28.3 points, 7.7 rebonds, 3.5 assists and 2.4 steals as a senior (2020-21), leading St. Joseph High School to its first Indiana 3A Regional Title since 1993.

Broke St. Joseph's single-season scoring record of 648 points that stood for 49 years.

An ESPN.com four-star prospect, ranked 81st nationally, 25th small forward, 22nd in the region and fifth in the state.

Played for Mike Adams and the Indiana Elite on the AAU circuit.

Played for Mark Johnson at St. Joseph High School.

Joins classmate Blake Wesley as the first Northern Indiana Conference players to sign to play at Notre Dame since Demetrius Jackson (Marian) and Austin Torres (Penn) in 2012.

First St. Joseph basketball player on the Notre Dame roster since Pete Miller, who joined the Irish in 1993 as a walk on and eventually earned a scholarship and served as team captain his senior season.

SEASON BESTS	CAREER BESTS
Pts:	Pts: 4 (vs Georgia Tech, 2/26/22)
Rebs:	Rebs: 1 (vs Pitt, 3/5/22)
FGM:	FGM: 2 (vs Georgia Tech, 2/26/22)
FGA:	FGA:
3FGM:	3FGM: 1 (vs Pitt, 3/5/22)
3FGA:	3FGA:
FTM:	FTM:
FTA:	FTA:
Ast:	Ast:
Blk:	Blk: 1 (vs Duke, 1/31/22)
Stl:	Stl: 1, 3x
Min:	Min: 5, 2x

0.

SEASON

. Double-Figure Scoring..

CAREER ..0

KONIECZNY'S OVERALL CAREER STATIST	ILS
------------------------------------	-----

SEASON TE	AM GP-G	S MIN/AVG	FG-FGA	FG%	3FG-3FGA	3FG%	FT-FTA	FT%	OFF D	EF T(OT AVG	PF-FO A	το ι	BLK S	TL	PTS AVG
2021-22 N	D 7-0	23/3.3	5-6	. <mark>8</mark> 33	1-1	1.000	0-0	.000	0	1	1 0.1	4-0 1	2	1	3	11 1.6
TOTAL	7-0	23/3.3	5-6	.833	1-1	1.000	0-0	.000	0	1	1 0.1	4-0 1	2	1	3	11 1.6



DANE

GOODWIN

6-6 // GRADUATE // GUARD

UPPER ARLINGTON, OH

UPPER ARLINGTON

2022-23 UPDATE

lonors

- 2022-23 Team Captain, 2x Team Captain
- 2022 All-ACC Third Team
- 2022 NABC All-District 2 Second Team
- 2021-22 ACC Co-Player of the Week (12/27/21)

Started all 29 games, averaging 35.8 minutes.

• Played in his 142nd game against North Carolina on Jan. 7 - breaking the all-time program record previously held by Rex Pfleuger. Now at 155 - played in every game since arriving to campus.

• Loves the month of February -- Starting in 2021 (so over last 3 seasons), Goodwin has averaged 12.1 ppg in the month of February. He scored 112 points over 8 games in 2021. Then 81 points in 7 games in 2022. And 74 points in 2023.

• Man possessed at Duke on Feb. 14. Goodwin scored 17 straight points for the Irish in the 2nd half from 12:35-4:29. He finished with a season high 25 points. He shot 11-of-13 from the field.

• 10 straight games in double figures from Dec. 27-Jan. 28. He amassed 131 points in that span, averaging 13.1 ppg. It marked the 2nd time of his collegiate career reaching a double-digit scoring streak mark - his career best is 20 from the 21-22 season.

• Last 8 road games - averaging 14.1 ppg (113 points).

• Notched his 2nd double-double of the year with 10 points, 10 rebounds, vs Louisville on Jan. 28. He is now up to 6 in his career.

• Tied his career high of 4 steals to go with his 13 points vs BC on Jan. 21. He now has amassed 96 points in his last 6 games against Boston College (16.0 ppg). The first game vs BC earlier this season, Goodwin managed to score a team best 16 points.

• Season high 6 assists to go with his 15 points at Syracuse on Jan. 14.

• Team high 19 points and career best 12 rebounds in ACC win over Georgia Tech on Jan. 10. Goodwin connected on a big three in the overtime period.

 Carried the Irish to a 66-65 victory over Lipscomb, hitting the go-ahead three and game-winner with 14 seconds left. Goodwin tied his career high in made three-pointers, converting 6-of-8 from deep. He finished with 24 points on 9-of-13 shooting.

• Led the Irish in scoring with a 20-point performance in the 88-81 win over Youngstown St on Nov. 13. It was the 9th 20-point scoring effort of his career.

SE Pts Re FG FG 3F 3F FT

SEASO	N BESTS	CAREE	R BESTS
Pts:	25 (at Duke, 2/14/23)	Pts:	27, 2x
Rebs:	12 (vs Georgia Tech, 1/10/23)	Rebs:	12 (vs Georgia Tech, 1/10/23)
FGM:	11 (at Duke, 2/14/23)	FGM:	11 (at Duke, 2/14/23)
FGA:	16 (vs Louisville, 1/28/23)	FGA:	
3FGM:	6 (vs Lipscomb, 11/18/22)	3FGM:	6, 2x (last vs Lipscomb, 11/18/22)
3FGA:	9 (at Syracuse, 1/14/23)	3FGA:	
FTM:	6, 2x (last vs Georgia Tech, 1/10/23)	FTM:	11 (vs Bellarmine, 12/23/20)
FTA:	7 (vs Georgia Tech, 1/10/23)	FTA:	
Ast:	6 (at Syracuse, 1/14/23)	Ast:	6 (at Syracuse, 1/14/23)
Blk:	2, 2x (last vs Boston, 12/7/22)	Blk:	2, 2x (last vs Boston, 12/7/22)
Stl:	4 (vs BC, 1/21/23)	Stl:	4, 2x (last vs BC, 1/21/23)
Min:	42 (vs Georgia Tech, 1/10/23)	Min:	42, 2x (last vs Georgia Tech, 1/10/23)

CT & CON

SEASON		CAKEEK
19	Double-Figure Scoring	
2	Double-Figure Rebounding	6
2	Double-Doubles	6
3		

CADEER

2022-23 GAME-BY-GAME STATISTICS

Date	Opponent	GS	MIN	FG-A		FT-A	RB	PF	Α	TO	ST	BL	PTS
11/10	Radford	*	39	1-8	0-2	6-6	1-4-5	3	1	1	0	0	8
11/13	Youngstown St	*	38	9-14	1-2	1-1	1-6-7	1	3	3	0	0	20
11/16	Southern Indiana	*	34	5-7	2-4	2-2	1-2-3	2	2	1	1	0	14
11/18	Lipscomb	*	40	9-13	6-8	0-0	0-5-5	1	1	1	0	0	24
11/22	Bowling Green	*	38	4-9	1-3	2-2	0-6-6	2	1	0	2	2	11
11/25	vs St Bonaventure	*	34	3-12	1-4	2-2	1-1-2	0	0	0	1	0	9
11/30	Michigan St	*	36	5-9	2-4	0-0	0-5-5	2	1	0	0	1	12
12/3	Syracuse	*	36	6-13	3-4	1-1	4-5-9	1	3	0	0	0	16
12/7	Boston	*	37	2-10	1-3	4-6	0-5-5	3	1	1	1	2	9
12/11	Marquette	*	37	3-8	0-2	0-0	0-2-2	3	4	2	0	0	6
12/18	vs Georgia	*	34	1-7	1-2	0-0	1-2-3	5	4	2	0	0	3
12/21	@ Florida St	*	37	1-4	0-1	0-0	0-3-3	1	2	0	0	0	2
12/27	Jacksonville	*	30	5-12	2-5	0-0	1-1-2	1	3	0	2	0	12
12/30	Miami	*	30	7-11	0-1	0-0	1-1-2	0	2	4	1	0	14
1/3	@ BC	*	35	6-12	3-5	1-2	2-4-6	2	2	0	1	0	16
1/7	@ UNC	*	37	5-10	0-1	0-0	0-7-7	3	1	0	0	0	10
1/10	Georgia Tech	*	42	6-11	1-3	6-7	2-10-12	2	2	3	1	1	19
1/14	@ Syracuse	*	39	6-13	3-9	0-0	1-1-2	2	6	1	2	0	15
1/17	Florida St	*	38	5-11	1-3	0-0	4-4-8	4	1	0	2	0	11
1/21	BC	*	37	5-13	1-6	2-4	1-4-5	2	2	2	4	0	13
1/24	@ NC St	*	30	4-8	3-5	0-0	0-5-5	4	1	2	0	0	11
1/28	Louisville	*	39	5-16	0-6	0-0	4-6-10	2	4	0	0	0	10
2/4	Wake Forest	*	29	2-12	1-4	1-1	3-4-7	1	3	0	0	1	6
2/8	@ GT	*	38	4-9	3-5	3-3	1-6-7	1	4	1	3	0	14
2/11	VT	*	29	2-6	0-2	1-1	0-4-4	3	3	1	0	0	5
2/14	@ Duke		34	11-13	2-3	1-2	0-4-4	0	1	0	2	0	25
2/18	@ Virginia		36	5-13	2-7	0-0	0-4-4	4	0	1	2	0	12
2/22	UNC	*	37	3-6	1-2	0-0	1-2-3	1	2	1	0	0	7
2/25	@ Wake Forest	*	39	2-9	1-3	0-0	3-3-6	3	2	1	0	1	5
3/1	Pitt												
3/4	@ Clemson												
	-												

GOODWIN'S OVERALL CAREER STATISTICS

SEASON	TEAM	GP-GS	MIN/AVG	FG-FGA	FG%	3FG-3FGA	3FG%	FT-FTA	FT%	OFF	DEF	тот	AVG	PF-FO	Α	то	BLK	STL	PTS	AVG
2018-19	ND	33-9	813/24.6	70-186	.376	24-70	.343	47-61	.770	39	<mark>68</mark>	107	3.2	38-0	36	27	5	14	211	6.4
2019-20	ND	32-2	837/26.2	125-289	.433	52-138	.377	45-54	.833	27	96	123	3.8	37-0	42	26	5	13	347	10.8
2020-21	ND	26-19	867/33.4	110-255	.431	38-108	.352	50-58	.862	21	113	134	5.2	32-0	43	26	5	13	308	11.8
2021-22	ND	35-34	1170/33.4	177-351	.504	70-153	.458	51-62	.823	32	133	165	4.7	58-0	44	35	3	22	475	13.6
2022-23	ND	29-27	1038/35.8	132-299	.441	42-109	.385	33-40	.825	33	116	149	5.1	59-1	62	28	8	25	339	11.7
тоти	AL	155-91	4726/30.5	614-1380	.445	226-578	.391	226-275	.822	152	526	678	4.4	224-1	227	142	26	87	1680	10.8

	23	8
ROBBY CARMODY 6-3 // GRADUATE // GUARD MARS, PA MARS AREA	SEASON BESTS CAREER BESTS Pts: Pts: 13 (vs Robert Morris, 11/9/19) Rebs: Pts: 13 (vs Robert Morris, 11/9/19) FGM: FGM: 4 (vs UIC, 11/6/18) FGM: FGM: 4 (vs Robert Morris, 11/9/19) FGA: 1 (vs Southern Indiana, 11/16/22) FGA: 3FGM: 3FGA: 3FGA: FTM: FTM: 5, 2x FTA: Ast: 2 (vs Howard, 11/12/19) Blk: Blk: 1 (vs Robert Morris, 11/9/19) St1: 1 (at UNC, 1/7/23) St1: 4 (at UNC, 11/6/19) Min: 3 (at Wake Forest, 2/25/23) Min: 22 (vs Howard, 11/12/19)	
	SEASON CAREER 0Double-Figure Scoring0	-
2022-23 UPDATE Honors	UU.	
2020 ACC Academic Honor Roll	2022-23 GAME-BY-GAME STATISTICS	
Played in 4 games this season.	Date Opponent GS MIN FG-A 3P-A FT-A RB PF A TO ST BL P 11/10 Radford DNP DNP<	<u>TS</u>
• Played the final minute of the Southern Indiana win on Nov. 16. Then saw action in the final 2 minutes of both the Jacksonville win on Dec. 27 and the UNC game on Jan. 7.	11/16 Southern Indiana 1 0-1 0-0 0-0-0 0 0 0 0 11/18 Lipscomb DNP 11/22 Bowling Green DNP 11/22 Bowling Green DNP 11/25 vs St Bonaventure DNP 11/30 Michigan St DNP 12/3 Syracuse DNP 12/7 Boston DNP 12/11 Marquette DNP	0
Carmody has battled back from numerous injuries over his Irish career. Below is a timeline: 2018-19	12/18 vs Georgia DNP 12/21 @ Florida St DNP	
	12/27 Jacksonville 2 0-0 0-0 0-0 0-0 0 0 0 0 0 0 12/30 Miami DNP	0
An MRI conducted on December 14, 2018, revealed a partial labrum tear in his left shoulder that required season-ending surgery.	1/3 @ BC DNP 1/7 @ UNC 2 0-0 0-0 0-0-0 0 0 1 0 1/10 Georgia Tech DNP DNP 0	0
2019-20	1/14 @ Syracuse DNP 1/17 Florida St DNP 1/21 BC DNP	
Underwent successful surgery on Monday, December 9, 2019, on his left ACL	1/24 @ NC St DNP 1/28 Louisville DNP	
2020-21	2/4 Wake Forest DNP 2/8 @ GT DNP	
Had a set back in his recovery from ACL surgery, suffering a broken knee cap in his surgically repaired knee in September. Underwent surgery to repair the fracture on September 23, 2020. Did not compete during the 2020-21 season.	2/1 VT DNP 2/14 @ Duke DNP 2/18 @ Virginia DNP 2/2 UNC DNP	
2021-22	2/25 @ Wake Forest 3 0-0 0-0 0-0 0-0-0 3 0 0 0 0 3/1 Pitt	0
Made his first appearance in a game in over two years, checking in for the final six seconds of the victory over Pittsburgh (3/5/22). Continuing to rehab from his knee injuries, he still wasn't cleared for full basketball participation.	3/4 @ Clemson	

CARMODY'S OVERALL CAREER STATISTICS

SEASON	TEAM	GP-GS	MIN/AVG	FG-FGA	FG%	3FG-3FGA	3FG%	FT-FTA	FT%	OFF	DEF	тот	AVG	PF-FO	Α	то	BLK	STL	PTS	AVG
2018-19	ND	9-2	89/9.9	11-34	.324	1-11	.091	10-13	.769	9	6	15	1.7	11-0	2	11	1	4	33	3.7
2019-20	ND	7-0	96/13.8	13-26	.500	0-6	.000	12-17	.706	2	9	11	1.6	14-0	4	6	1	6	38	5.4
2021-22	ND	1-0	0/0.1	0-0	.000	0-0	.000	0-0	.000	0	0	0	0.0	0-0	0	0	0	0	0	0.0
2022-23	ND	4-0	8/1.9	0-1	.000	0-0	.000	0-0	.000	0	0	0	0.0	3-0	0	0	0	1	0	0.0
тоти	AL .	21-2	193/9.2	24-61	.393	1-17	.059	22-30	.733	11	15	26	1.2	28-0	6	17	2	11	71	3.4



MATT

ZONA

6-9 // JUNIOR // FORWARD

BLAUVELT, NY

BERGEN CATHOLIC

2022-23 UPDATE

- Played 17 games, averaging 5.8 minutes off the bench.
- Has seen a bigger role since Wake Forest game on Feb. 4.

Grabbed a career best 6 rebounds while knocking down a three at #7 Virginia on Feb. 18. It was the first three of his collegiate career.

• Played a season high 16 minutes and recorded 4 points and 4 rebounds against Wake on Feb. 4.

Saw his first minutes of the 2022-23 season against Youngstown St on Nov. 13. Recorded an assist in two minutes of action.

• Recorded his first block and rebound of the season in three minutes of action vs Southern Indiana (11/16).

• In the final 2 minutes of the Jacksonville win on Dec. 27, Zona got an O-board and putback for 2 points.

• Scored in 3 straight games from Dec. 27-Jan. 7, going 3-for-4.

2021-22

Played in eight games, averaging 2.3 minutes off the bench.

Scored a season-high three points against Western Michigan on Dec. 20.

Also tallied points against Duke on Jan. 31 and Pittsburgh on March 5.

Reeled in a season-high four rebounds vs Georgia Tech on Feb. 26.

2020-21

Focused effort in practice leading up to the game at Miami (1/24/21) earned him his first career start, pulling down two rebounds in the game's first four minutes.

Scored his first career field goal in the second half against No. 22/20 Ohio State (12/8/20), putting back an offensive rebound.

Made his Notre Dame debut at No. 13/12 Michigan State (11/28/20), hitting a free throw, blocking a shot and recording a steal in six minutes of action.

HIGH SCHOOL

The 64th-ranked center and 15th-ranked player in New Jersey by 247Sports // The 2019-20 North Jersey Basketball Player of the Year after leading Bergen Catholic to a 22-7 record, scoring 14.8 points per game with 11.4 rebounds and 2.5 blocks // Finished his career at Bergen Catholic by logging 1,237 points, second-most all-time in the boys basketball program // Named the New Jersey Scholar-Athlete of the Year in 2020 // Earned first-team all-Bergen County honors in 2018, 2019 and 2020 // Competed for NJ Shoreshots on the AAU circuit.

SEASON BESTS

SEASO	N BESTS	CAREE	RBESTS
Pts:	4 (vs Wake Forest, 2/4/23)	Pts:	4 (vs Wake Forest, 2/4/23)
Rebs:	6 (at Virginia, 2/18/23)	Rebs:	6 (at Virginia, 2/18/23)
FGM:	2 (vs Wake Forest, 2/4/23)	FGM:	2 (vs Wake Forest, 2/4/23)
FGA:	4 (vs Wake Forest, 2/4/23)	FGA:	4 (vs Wake Forest, 2/4/23)
3FGM:	1 (at Virginia, 2/18/23)	3FGM:	1 (at Virginia, 2/18/23)
3FGA:	3 (at Virginia, 2/18/23)	3FGA:	3 (at Virginia, 2/18/23)
FTM:		FTM:	2 (vs Duke, 1/31/22)
FTA:		FTA:	
Ast:	1, 2x (last vs UNC, 2/22/23)	Ast:	1, 4x (last vs UNC, 2/22/23)
Blk:	1, 2x (last at Wake Forest, 2/25/23)	Blk:	1, 7x (last at Wake Forest, 2/25/23)
Stl:	1 (at Georgia Tech, 2/8/23)	Stl:	1, 3x (last at Georgia Tech, 2/8/23)
Min:	16, 3x (last at Wake Forest, 2/25/23)	Min:	18 (at UNC, 1/2/21)

<u>SEASON</u>

0......Double-Figure Scoring...... 0.....Double-Figure Rebounds.....

2022-23 GAME-BY-GAME STATISTICS

Date	Opponent	GS MIN	FG-A	3P-A	FT-A	RB	PF	А	то	ST	BL	PTS
11/10	Radford	DNP										
11/13	Youngstown St	2	0-0	0-0	0-0	0-0-0	0	1	0	0	0	0
11/16	Southern Indiana	3	0-0	0-0	0-0	0-1-1	0	0	1	0	1	0
11/18	Lipscomb	DNP										
11/22	Bowling Green	DNP										
11/25	vs St Bonaventure	DNP										
11/30	Michigan St	DNP										
12/3	Syracuse	DNP										
12/7	Boston	DNP										
12/11	Marquette	2	0-1	0-1	0-0	0-0-0	0	0	0	0	0	0
12/18	vs Georgia	2	0-0	0-0	0-0	0-0-0	0	0	0	0	0	0
12/21	@ Florida St	DNP										
12/27	Jacksonville	2	1-1	0-0	0-0	1-0-1	0	0	0	0	0	2
12/30	Miami	DNP										
1/3	@ BC	10	1-2	0-0	0-0	0-1-1	2	0	0	0	0	2
1/7	@ UNC	6	1-1	0-0	0-0	0-0-0	1	0	1	0	0	2
1/10	Georgia Tech	3	0-0	0-0	0-0	0-0-0	1	0	1	0	0	0
1/14	@ Syracuse	DNP										
1/17	Florida St	2	0-0	0-0	0-0	0-1-1	0	0	0	0	0	0
1/21	BC	1	0-0	0-0	0-0	0-1-1	0	0	0	0	0	0
1/24	@ NC St	DNP										
1/28	Louisville	DNP										
2/4	Wake Forest	16	2-4	0-0	0-0	2-2-4	1	0	0	0	0	4
2/8	@ GT	6	0-1	0-0	0-0	0-0-0	2	0	0	1	0	0
2/11	VT	8	0-1	0-0	0-0	1-0-1	3	0	0	0	0	0
2/14	@ Duke	DNP										
2/18	@ Virginia	16	1-3	1-3	0-0	1-5-6	1	0	1	0	0	3
2/22	UNC	5	0-0	0-0	0-0	1-0-1	1	1	0	0	0	0
2/25	@ Wake Forest	16	1-2	0-0	0-0	0-2-2	3	0	1	0	1	2
3/1	Pitt											
3/4	@ Clemson											

ZONA'S OVERALL CAREER STATISTICS

SEASON	TEAM	GP-GS	MIN/AVG	FG-FGA	FG%	3FG-3FGA	3FG%	FT-FTA	FT%	OFF	DEF	тот	AVG	PF-FO	A	то	BLK	STL	PTS	AVG
2020-21	ND	15-1	75/5.0	5-20	.250	0-3	.000	3-6	.500	11	11	22	1.5	11-0	4	0	3	2	13	0.9
2021-22	ND	8-0	19/2.3	1-2	.500	0-0	.000	4-5	.800	1	6	7	0.9	2-0	0	1	3	1	6	0.8
2022-23	ND	17-0	99/5.8	7-16	.438	1-4	.250	0-0	.000	6	13	19	1.1	15-0	2	5	2	1	15	0.9
тоти	۹L	40-1	193/4.8	13-38	.342	1-7	.143	7-11	.636	18	30	48	1.2	28-0	6	6	8	4	34	0.9

2022-23 NOTRE DAME BASKETBALL NOTES

CAREER 0

.0

LAST TIME NOTRE DAME ...

NOTRE DAME RECORED A												
NOTINE DAML NECONED A	Sco	re ()pponent	Date	Note			Opponer	at	Date	Player	Stat
1-Point win	73-		rs Georgia Tech (OT)	1/10/23	Hote	5 double-figure sco	rers	at Georgi		2/8/23	Ven-Allen Lubin	13
20-Point win	78-		Pittsburgh	3/5/22		5 double light see	neis	ut ocorgi	areen	210125	Nate Laszewski	16
Consecutive 20-Point wins	79-		Wake Forest	2/2/21							Cormac Ryan	13
	84-	58 á	ıt Pittsburgh	1/30/21							Marcus Hammond	10
30-Point win	90-	56 (Georgia Tech	2/26/22							Dane Goodwin	14
30-Point ACC win	90-	56 (Georgia Tech	2/26/22		6 double-figure sco	rers	Boston Co	ollege (OT)	2/16/22	Dane Goodwin	23
40-Point win	92-	49 _	eattle	11/16/16		5			5,		Blake Wesley	18
50-Point win	107	-53 1	lorth Carolina A&T	12/4/16	&						Nate Laszewski	16
30-Point loss	59-	101 \	rs. North Carolina	3/10/21	#						Paul Atkinson Jr.	13
15-Point rally	93-		it Duke	2/9/21							Prentiss Hubb	13
20–Point rally	71-		rs. Virginia Tech (2nd half)	3/17/18	#						Cormac Ryan	12
last-second shot win	89-		rs. Rutgers (Atkinson Jr. lay up, 1.4)		\$	7 double-figure score	ers &	North Car	olina A&T	12/4/16	V.J. Beachem	19
last-10-second win	79-		rs Radford (Ryan layup 9.5 sec)	11/10/22							Matt Ryan	17
overtime game	73-		rs Georgia Tech (OT)	1/10/23							Matt Farrell	15
multi-overtime game	89-		rs. Rutgers (20T)	3/16/22	\$						Steve Vasturia	13
overtime victory	73-		rs Georgia Tech (OT)	1/10/23							T.J. Gibbs	12
5-game win streak	~		1/10/22 to present								Rex Pflueger	10
10-game win streak		·	1/26/14 through 1/5/15								Bonzie Colson	10
15-game win streak	-	·	12/31/53 through 3/9/54			4 players score 15 p	points	Ohio Sta	te	12/8/20	Prentiss Hubb	26
5-game loss streak	7		2/4/23 through 2/25/23	11/20/22							Nate Laszewski	17
win over a ranked team	70-	DZ ł	20/20 Michigan St	11/30/22							Dane Goodwin	16
								0		12/6/20	Cormac Ryan	15
NOTRE DAME SHOT		5614.5	CL O			2 double-figure reb	ounders	Detroit N	hercy	12/6/20	Nate Laszewski	11
550/ 56	%			Date	Note	2 playars with 10 a	r moro accisto	Chicago	"toto	11/26/12	Dane Goodwin	10 11
55% on FGs	.554	31-56		11/22/22		2 players with 10 o	I IIIOLG 9221272	Chicago :	olale	11/20/12	Eric Atkins	10
55% on FGs, consecutive games		32-58		2/9/21		2 playars with E or	more acciste	Fairlaigh	Dickinson	11/26/20	Jerian Grant T.J. Gibbs	5
(00) FC	.593	32-64	5	2/6/21		3 players with 5 or	ILIOLG 9221272	Faineign	DICKINSON	11/26/29	Rex Pflueger	5 5
60% on FGs	.600	33-55		11/13/22							Prentiss Hubb	5
65% on FGs	.660	35-53	5	2/21/15		2 players with doub	ala daublac	at NC Sta	ato.	2/5/22	Paul Atkinson Jr.	15 pts, 10 reb
65% on FGs, first half 55% on 3FGs (10+ att)	.667 .583	18-27 14-24	2	2/26/22 3/5/22		2 players with dour	JIC-UUUDICS		ne	21 31 22	Dane Goodwin	12 pts, 10 reb
60% on 3FGs (10+ att)	.565 .625	14-24	5	3/18/22	Ş	3 players with doub	nle-doubles	High Poir	nt	11/16/21		19 pts, 11 reb
70% on 3FGs (10+ att)	.025	15-21		1/18/17	Ş	5 players with dour	JIC GOUDICS	riigitt oli	it.	11/10/21	Nate Laszewski	10 pts, 16 reb
90% on FTs (10+ att)	.933	14-15		2/8/23							Dane Goodwin	12 pts, 11 reb
100% on FTs (10+ att)) 14-14	2	12/4/16		2 players with 5 or	more 3FGM	at Syracı	ISP	1/30/21	Prentiss Hubb	5-7
10070 01115 (101 410)	1.000	, , , , , , ,	North Carolina Act	12/1/10)			Cormac Ryan	5-6
NOTRE DAME						3 players with 3 or	more 3FGM	at Lousiv	rille	1/22/22	Blake Wesley	3-4
	Pts	ND-Op	p Opponent	Date	Note						Prentiss Hubb	3-5
Scored 100 points	110 rts	110-7		12/10/19	NOLE						Dane Goodwin	3-5
Scored 110 points	110	110-7	,	12/10/19							Trey Wertz	3-3
Scored 100 points on the road	103	103-8	,	2/21/09		2 30-point scorers		Villanova	3	2/28/11	Ben Hansbrough	30
Scored 100 points at a neutral site	100	100-7		3/12/78	\$						Tim Abromaitis	30
Scored 100 points and lost	106	106-1		3/20/71	ŝ	2 20-point scorers		Bowling	Green	11/22/22	Nate Laszewski	22
Allowed 100 points	101	59-10		3/10/21	#						JJ Starling	23
Scored less than 50 points	40	40-50		2/11/20		3 20-point scorers		at Syracı	ISE	1/4/20	John Mooney	28
Allowed less than 40 points	39	82-39	5	11/14/14							Prentiss Hubb	22
Allowed less than 50 points	43	59-43		12/27/22							T.J. Gibbs	21
	Stat	Md-At		Date	Note	A player ejected			is Brooklyn	12/3/17	Bonzie Colson	Flagrant 2 elbow
Made 40 FGs	41	41-59		12/10/19		A coach ejected		St. Franc	is Brooklyn	12/3/17	Mike Brey	
Made 10 or more 3FGs		15-37	at Syarcuse	1/14/23								
Made 15 or more 3FGs		15-37	at Syracuse	1/14/23								
Made 15 or more 3FGs in consecutive		20-39	Detroit Mercy	12/10/19		AN OPPOSING PL						
games		15-39	,	12/14/19			Stat		Player	Oppone	ent	Date
Made 10 3FGs in a half	.556	10-18		2/23/20		25+ points			See 30			
Made 20 3FGs	.550	20-39		12/10/19	&	30+ points	33		Grant Basile	Virginia		2/11/23
Made 30 free throws		6 36-38	,	11/6/18	ũ	35+ points	46		Jerome Robinson	Boston		2/6/18
Had 15 or more assists in 1st half	15			2/20/21		40+ points	46		Jerome Robinson	Boston		2/6/18
Had 15 or more assists in 2nd half	16			12/10/19		45+ points	46		Jerome Robinsoin	Boston	5	2/6/18
Had 20 or more assists	21			1/14/23		50+ points	52		Marshon Brooks	Provide		2/23/11
Had 25 or more assists	26			1/4/20		16 rebounds	16		Matthew Cleveland			1/17/23
Had 30 or more assists	33			12/10/19	&	20 rebounds 2 players w/	22 16 points 1	1 rob	DeJuan Blair Armando Bacot	Pittsbur	gn	1/31/09
Had 15 offensive rebounds	19		High Point	11/16/21			16 points, 1			North C	arolina	2/22/23
Had 20 offensive rebounds	22		Marshall	11/15/19		double-double	11 points, 1		Pete Nance	Conner	ti au ch	2/21/06
Had 25 offensive rebounds	26			1/16/18	&	a triple-double 20 pts, 10 reb	18 pts, 10 re 29 pts, 14 re		Marcus Williams Quinten Post	Connect Boston		2/21/06 1/21/23
Had 45 total rebounds	54		High Point	11/16/21					DeJuan Blair	Pittsbur		1/21/25
Had 50 total rebounds	54			11/16/21		20 pts, 20 reb 10 assists	23 pts, 22 re 10	IJ	Markell Johnson	at NC St		2/3/18
Doubled opponent rebound total	34/1	5		12/23/20		10 assists 10 blocks	10		Hasheem Thabeet	Connect		1/5/08
Allowed zero offensive rebounds	0			12/23/20	&	10 blocks 10 steals	10		Mark Macon	Temple		1/29/89
Committed 5 turnovers or less	4			2/4/23			11		Armando Bacot	remple		1/2/107
Committed 25 turnovers	26			2/8/00		3 players w/	10		Pete Nance	North C	arolina	2/22/23
Forced 15 turnovers	17			12/27/22		double-digit reb.				NULTIC	aiUIIId	LI LLI LJ
Forced 20 turnovers	21			11/21/2019		,	11		Leaky Black			
Forced 25 turnovers	30	0 0		11/16/01	:)							
\$ – NCAA Tournament # – ACC Tourna	ment	& - Prog	ram Kecord + – Maui Invitational	(Lanaina, Hawai	1)							

25

AN IRISH PLAYER HAD ...

AN IRISH PLAYER HA	AD			
	Stat	Player	Opponent	Date
20 or more pts in a half	20 (1st)	Nate Laszewski	Virginia Tech	2/11/23
20 or more pts in 1st half	20	Nate Laszewski	Virginia Tech	2/11/23
20 or more pts in 2nd half	23	Prentiss Hubb	at Boston College	2/27/21
25-29 points	25	Dane Goodwin	at Duke	2/15/23
30-39 points	33	Nate Laszewski	Virginia Tech	2/11/23
40-49 points	40	Luke Harangody	at Louisville	2/28/08
50+ points	52	Austin Carr	vs. TCU	3/13/71
15–19 rebounds	17	Paul Atkinson Jr.	Syracuse	2/23/22
20+ rebounds	20	John Mooney	Clemson	3/6/19
a double-double off the bench	16 pts, 10 reb	Nate Laszewski	at Miami	1/24/21
consecutive double-doubles	28 pts, 12 reb	Nate Laszewski	Radford	11/10/22
	14 pts, 10 reb		Youngstown St	11/13/22
	18 pts, 10 reb		Southern Indiana	11/16/22
guard double-double		Dane Goodwin	Louisville	1/28/23
2				
12 consecutive double-doubles	12	John Mooney	FDU, MD, BC, Det Mercy, UCLA, Indiana, AA&M, Syracuse, NC State, Lville, at GT, Syracuse	11/26/19 - 1/22/20
a triple-double	24 pts, 11 ast, 11 stls	Chris Thomas &	New Hampshire	11/16/01
20 pts, 10 reb	28 pts, 12 reb	Nate Laszewski	Radford	11/10/22
25 pts, 15 reb	28 pts, 16 reb	John Mooney	Marshall	11/15/19
20 pts, 20 reb	25 pts, 20 reb	Troy Murphy	at Seton Hall	1/8/01
20 pts, 10 ast	22 pts, 10 ast	Matt Farrell	vs. Purdue	12/17/16
10+ assists	10	Prentiss Hubb	Syracuse	2/23/22
5-9 blocks	5	Juwan Durham	Alabama A&M	12/29/19
10+ blocks	11	Jordan Cornette	Belmont	11/17/02
5-9 steals	6	Rex Pflueger	Toledo (OT)	11/21/19
10+ steals	11	Chris Thomas	New Hampshire	11/16/01
10+ offensive rebounds	11	Martinas Geben #	Louisville (20T)	1/13/16
6 3FGs	6-9	Nate Laszewski	Virginia Tech	2/11/23
7 3FGs	7-9	Nate Laszewski	Boston College	1/21/23
8 3FGs	8-15	Colin Falls	vs. Syracuse	3/8/07
9 3FGs	9-13	Tim Abromaitis	Villanova	2/28/11
10 3FGs	10-12	Matt Farrell	at Boston College	2/17/18
5 consecutive 3FGs without a miss	6 (went 6-6)	Cormac Ryan	#20 Michigan St	11/30/22
9 consecutive 3FGs without a miss	9-9	Matt Farrell	at Boston College	2/17/18
2 consecutive 20-pt games	20	Nate Laszewski	vs Georgia	12/18/22
	20		Marquette	12/11/22
3 consecutive 20-pt games	27	Bonzie Colson	Wake Forest	2/7/17
	33		Florida State	2/11/17
	20		at Boston College	2/14/17
4 consecutive 20-pt games	32	Ben Hansbrough (5)		2/23/11
	21		Seton Hall	2/26/11
	30		Villanova	2/28/11
	21		Connecticut	3/5/11
	23		Cincinnati	3/10/11
fouled out	5	Dom Campbell	at North Carolina	1/7/23
Scored 15 or more	17	Dane Goodwin	at Duke	2/14/23

consecutive points 1/ Dahe Goodwin at Duke # school record; @ Purcell Pavilion record; & only triple-double in school history

NOTRE DAME HIGHS

Notre Dame - Game Highs

Notre Dame - Game Highs			
POINTS	88		Youngstown St. (11/13/2022
	87		Virginia Tech (02/11/2023)
	82		at NC State (01/24/2023)
	82		Bowling Green (11/22/2022)
	82		Southern Ind. (11/16/2022)
FIELD GOALS MADE	34		Virginia Tech (02/11/2023)
	33		Youngstown St. (11/13/2022
FIELD GOAL ATTEMPTS	71		Wake Forest (02/04/2023)
	67		Florida St. (01/17/2023)
FIELD GOAL PERCENTAGE	.600	(33-55)	Youngstown St. (11/13/2022
	.554	(31-56)	Bowling Green (11/22/2022)
3 PT FG MADE	15		at Syracuse (01/14/2023)
	13		Virginia Tech (02/11/2023)
3 PT FG ATTEMPTS	38		at Syracuse (01/14/2023)
	33		Syracuse (12/03/2022)
3 PT FG PERCENTAGE	.533	(8-15)	Youngstown St. (11/13/2022
	.529	(9-17)	Boston U. (12/07/2022)
FREE THROWS MADE	23		Southern Ind. (11/16/2022)
	21		Radford (11/10/2022)
FREE THROW ATTEMPTS	28		Southern Ind. (11/16/2022)
	25		Radford (11/10/2022)
FREE THROW PERCENTAGE	.933	(14-15)	at Georgia Tech (02/08/202:
	.933	(14-15)	Youngstown St. (11/13/2022
REBOUNDS	41		at NC State (01/24/2023)
	37		Syracuse (12/03/2022)
ASSISTS	21		at Syracuse (01/14/2023)
	16		Louisville (01/28/2023)
	16		Bowling Green (11/22/2022)
STEALS	10		Boston College (01/21/2023
	8		Boston U. (12/07/2022)
BLOCKED SHOTS	7		at Wake Forest (02/25/2023
	6		Georgia Tech (01/10/2023)
	6		Boston U. (12/07/2022)
TURNOVERS	17		Miami (FL) (12/30/2022)
	15		at NC State (01/24/2023)
	15		vs Georgia (N) (12/18/2022)
FOULS	21		at Wake Forest (02/25/2023
	19		Virginia Tech (02/11/2023)
	19		at Syracuse (01/14/2023)

	NOTRE	DA	ME	LOWS
Notre Dame - Game Lows				
POINTS		51		vs St. Bonaventure (N) (11/25/2022)
		55		at Virginia (02/18/2023)
		58		at Wake Forest (02/25/2023)
		59		North Carolina (02/22/2023)
		59		Jacksonville (12/27/2022)
FIELD GOALS MADE		19		vs St. Bonaventure (N) (11/25/2022)
		20		at Virginia (02/18/2023)
FIELD GOAL ATTEMPTS		48		Radford (11/10/2022)
		51		at Virginia (02/18/2023)
FIELD GOAL PERCENTAGE		.345	(19-55)	vs St. Bonaventure (N) (11/25/2022)
		.380	(27-71)	Wake Forest (02/04/2023)
3 PT FG MADE		2		vs St. Bonaventure (N) (11/25/2022)
		4		Wake Forest (02/04/2023)
3 PT FG ATTEMPTS		15		Youngstown St. (11/13/2022)
		17		Boston U. (12/07/2022)
		17		vs St. Bonaventure (N) (11/25/2022)
3 PT FG PERCENTAGE		.118	(2-17)	vs St. Bonaventure (N) (11/25/2022)
		.190	(4-21)	Wake Forest (02/04/2023)
FREE THROWS MADE		2		Jacksonville (12/27/2022)
		4		at Syracuse (01/14/2023)
		4		Syracuse (12/03/2022)
		4		Lipscomb (11/18/2022)
FREE THROW ATTEMPTS		4		Jacksonville (12/27/2022)
		5		at Syracuse (01/14/2023)
		5		Syracuse (12/03/2022)
		5		Lipscomb (11/18/2022)
FREE THROW PERCENTAGE		.500	(7-14)	at North Carolina (01/07/2023)
		.500	(5-10)	at Boston College (01/03/2023)
		.500	(2-4)	Jacksonville (12/27/2022)
REBOUNDS		24		Lipscomb (11/18/2022)
		25		Boston College (01/21/2023)
		25		vs Georgia (N) (12/18/2022)
ASSISTS		6		at Duke (02/14/2023)
		6		vs St. Bonaventure (N) (11/25/2022)
STEALS		1		Virginia Tech (02/11/2023)
		1		at NC State (01/24/2023)
		1		Marquette (12/11/2022)
BLOCKED SHOTS		0		Louisville (01/28/2023)
		0		Florida St. (01/17/2023)
TURNOVERS		3		Louisville (01/28/2023)
		4		Wake Forest (02/04/2023)
		4		Florida St. (01/17/2023)
FOULS		6		Syracuse (12/03/2022)
		6		Lipscomb (11/18/2022)

OPPONENT HIGHS

Opponent - Game Highs

Opponent - Game Highs	-		
POINTS	93		Virginia Tech (02/11/2023)
	85		at NC State (01/24/2023)
	84		Boston College (01/21/2023)
	84		Florida St. (01/17/2023)
	81		Wake Forest (02/04/2023)
	81		at North Carolina (01/07/2023)
	81		Youngstown St. (11/13/2022)
FIELD GOALS MADE	33		Youngstown St. (11/13/2022)
	32		Virginia Tech (02/11/2023)
	32		Marquette (12/11/2022)
FIELD GOAL ATTEMPTS	69		North Carolina (02/22/2023)
	68		at NC State (01/24/2023)
FIELD GOAL PERCENTAGE	.571	(32-56)	Virginia Tech (02/11/2023)
	.569	(29-51)	Boston College (01/21/2023)
3 PT FG MADE	14		Wake Forest (02/04/2023)
	12		at Wake Forest (02/25/2023)
	12		Boston U. (12/07/2022)
3 PT FG ATTEMPTS	33		at Wake Forest (02/25/2023)
	30		Wake Forest (02/04/2023)
3 PT FG PERCENTAGE	.579	(11-19)	Boston College (01/21/2023)
	.467	(14-30)	Wake Forest (02/04/2023)
FREE THROWS MADE	23		at NC State (01/24/2023)
	23		Florida St. (01/17/2023)
FREE THROW ATTEMPTS	29		Florida St. (01/17/2023)
	27		at NC State (01/24/2023)
FREE THROW PERCENTAGE	1.000	(6-6)	Michigan St. (11/30/2022)
	1.000	(1-1)	Lipscomb (11/18/2022)
REBOUNDS	52		North Carolina (02/22/2023)
	45		at North Carolina (01/07/2023)
ASSISTS	20		Boston College (01/21/2023)
	20		at Syracuse (01/14/2023)
STEALS	11		Miami (FL) (12/30/2022)
	9		at NC State (01/24/2023)
BLOCKED SHOTS	6		at Wake Forest (02/25/2023)
	6		Wake Forest (02/04/2023)
	6		Florida St. (01/17/2023)
	6		at Syracuse (01/14/2023)
	6		at North Carolina (01/07/2023)
TURNOVERS	17		Jacksonville (12/27/2022)
	14		Wake Forest (02/04/2023)
	14		Georgia Tech (01/10/2023)
	14		vs Georgia (N) (12/18/2022)
FOULS	21		Southern Ind. (11/16/2022)

OPPONENT LOWS

Opponent - Game Lows	43		lacksonville (12/27/2022)	
POINTS	43		Michigan St. (11/30/2022)	
	57		at Virginia (02/18/2023)	
	62		Louisville (01/28/2023)	
	62		Syracuse (12/03/2022)	
FIELD GOALS MADE	17		Jacksonville (12/05/2022)	
FIELD GOALS MADE				
FIELD GOAL ATTEMPTS	19		at Virginia (02/18/2023) Jacksonville (12/27/2022)	
FIELD GOAL ATTEMPTS	51			
		(0.0.00)	Boston College (01/21/2023)	
FIELD GOAL PERCENTAGE	.333	(23-69)	North Carolina (02/22/2023)	
	.347		Jacksonville (12/27/2022)	
3 PT FG MADE	2		North Carolina (02/22/2023)	
	2		at Boston College (01/03/2023)	
3 PT FG ATTEMPTS	12		at Boston College (01/03/2023)	
	12		Michigan St. (11/30/2022)	
3 PT FG PERCENTAGE	.087	(2-23)	North Carolina (02/22/2023)	
	.167	(3-18)	Syracuse (12/03/2022)	
	.167	(2-12)	at Boston College (01/03/2023)	
FREE THROWS MADE	1		Lipscomb (11/18/2022)	
	3		Syracuse (12/03/2022)	
FREE THROW ATTEMPTS	1		Lipscomb (11/18/2022)	
	4		Syracuse (12/03/2022)	
FREE THROW PERCENTAGE	.571	(4-7)	Louisville (01/28/2023)	
	.579	(11-19)	at North Carolina (01/07/2023)	
REBOUNDS	24		Youngstown St. (11/13/2022)	
	29		Virginia Tech (02/11/2023)	
	29		at Florida St. (12/21/2022)	
	29		Michigan St. (11/30/2022)	
	29		Radford (11/10/2022)	
ASSISTS	6		Jacksonville (12/27/2022)	
	8		North Carolina (02/22/2023)	
	8		Michigan St. (11/30/2022)	
	8		Bowling Green (11/22/2022)	
STEALS	0		Florida St. (01/17/2023)	
	1		Wake Forest (02/04/2023)	
	1		at Syracuse (01/14/2023)	
	1		at Boston College (01/03/2023)	
BLOCKED SHOTS	0		Syracuse (12/03/2022)	
	0		Southern Ind. (11/16/2022)	
TURNOVERS	2		at NC State (01/24/2023)	
	3		Marguette (12/11/2022)	
FOULS	9		at Florida St. (12/21/2022)	
	9		Syracuse (12/03/2022)	

NOTRE DAME INDIVIDUAL HIGHS

POINTS	33		Nate Laszewski vs Virginia Tech (02/11/2023)
	29		Nate Laszewski vs Boston College (01/21/2023)
	28		Nate Laszewski vs Radford (11/10/2022)
	25		Dane Goodwin at Duke (02/14/2023)
	24		Dane Goodwin vs Lipscomb (11/18/2022)
FIELD GOALS MADE	12		Nate Laszewski vs Virginia Tech (02/11/2023)
	11		Dane Goodwin at Duke (02/14/2023)
FIELD GOAL ATTEMPTS	18		Cormac Ryan vs North Carolina (02/22/2023)
	17		Nate Laszewski vs Virginia Tech (02/11/2023)
	17		Marcus Hammond vs Florida St. (01/17/2023)
FIELD GOAL PERCENTAGE (min 5 made)	.909	(10-11)	JJ Starling vs Bowling Green (11/22/2022)
	.857	(6-7)	Ven-Allen Lubin at Georgia Tech (02/08/2023)
	.857	(6-7)	Cormac Ryan vs Boston U. (12/07/2022)
3 PT FG MADE	7		Nate Laszewski vs Boston College (01/21/2023)
	6		Nate Laszewski vs Virginia Tech (02/11/2023)
	6		Cormac Ryan vs Michigan St. (11/30/2022)
	6		Dane Goodwin vs Lipscomb (11/18/2022)
3 PT FG ATTEMPTS	12		Marcus Hammond vs Florida St. (01/17/2023)
	9		Nate Laszewski vs Virginia Tech (02/11/2023)
	9		Cormac Ryan vs Virginia Tech (02/11/2023)
	9		Nate Laszewski vs Wake Forest (02/04/2023)
	9		Nate Laszewski vs Boston College (01/21/2023)
	9		Dane Goodwin at Syracuse (01/14/2023)
	9		Trey Wertz vs Syracuse (12/03/2022)
	9		Trey Wertz vs Southern Ind. (11/16/2022)
3 PT FG PERCENTAGE (min 2 made)	1.000	(4-4)	Cormac Ryan vs Boston U. (12/07/2022)
	.857	(6-7)	Cormac Ryan vs Michigan St. (11/30/2022)
FREE THROWS MADE	12		Nate Laszewski vs Radford (11/10/2022)
	7		Cormac Ryan vs Southern Ind. (11/16/2022)
FREE THROW ATTEMPTS	15		Nate Laszewski vs Radford (11/10/2022)
	8		Cormac Ryan vs Southern Ind. (11/16/2022)
FREE THROW PERCENTAGE (min 3 made)	1.000	(6-6)	Cormac Ryan at Georgia Tech (02/08/2023)
	1.000	(6-6)	Nate Laszewski vs Boston College (01/21/2023)
	1.000	(6-6)	JJ Starling vs Boston U. (12/07/2022)
	1.000	(6-6)	Nate Laszewski vs Bowling Green (11/22/2022)
	1.000	(6-6)	Cormac Ryan vs Youngstown St. (11/13/2022)
	1.000	(6-6)	Dane Goodwin vs Radford (11/10/2022)
	1.000	(4-4)	Trey Wertz at Wake Forest (02/25/2023)
	1.000	(4-4)	Nate Laszewski at Virginia (02/18/2023)
	1.000	(4-4)	Nate Laszewski at Georgia Tech (02/08/2023)
	1.000	(4-4)	Trey Wertz at NC State (01/24/2023)
	1.000	(4-4)	JJ Starling at NC State (01/24/2023)
	1.000	(4-4)	Trey Wertz vs Florida St. (01/17/2023)
	1.000	(4-4)	JJ Starling at Florida St. (12/21/2022)
	1.000	(4-4)	Nate Laszewski vs Lipscomb (11/18/2022)
	1.000	(3-3)	Dane Goodwin at Georgia Tech (02/08/2023)
	1.000	(3-3)	Nate Laszewski vs Youngstown St. (11/13/2022)

Opponent - Individual Game Highs			
POINTS	33		Grant Basile vs Virginia Tech (02/11/2023)
	29		Quinten Post vs Boston College (01/21/2023)
	28		Damari Monsanto vs Wake Forest (02/04/2023)
	28		Jarkel Joiner at NC State (01/24/2023)
	27		Adrian Nelson vs Youngstown St. (11/13/2022)
FIELD GOALS MADE	13		Grant Basile vs Virginia Tech (02/11/2023)
	12		Adrian Nelson vs Youngstown St. (11/13/2022)
FIELD GOAL ATTEMPTS	20		Kam Jones vs Marquette (12/11/2022)
	19		Grant Basile vs Virginia Tech (02/11/2023)
FIELD GOAL PERCENTAGE (min 5 made)	1.000	(9-9)	Braelen Bridges vs Georgia (N) (12/18/2022)
	1.000	(6-6)	Matthew-Alexander Moncrieffe vs Georgia (N) (12/18/2022
3 PT FG MADE	8		Damari Monsanto vs Wake Forest (02/04/2023)
	5		Tyree Appleby at Wake Forest (02/25/2023)
	5		Chris Bell at Syracuse (01/14/2023)
	5		Nijel Pack vs Miami (FL) (12/30/2022)
			Ethan Brittain-Watts vs Boston U. (12/07/2022)
	5		Trevor Lakes vs Southern Ind. (11/16/2022)
3 PT FG ATTEMPTS	13 12		Damari Monsanto vs Wake Forest (02/04/2023) Tyree Appleby at Wake Forest (02/25/2023)
	12		Kam Jones vs Marguette (12/11/2022)
	1.000	(2-2)	Bobi Klintman vs Wake Forest (02/04/2023)
3 PT FG PERCENTAGE (min 2 made)	1.000	(2-2)	Kamari Lands vs Louisville (01/28/2023)
	1.000	(2-2)	Anthony Morales vs Boston U. (12/07/2022)
	_	(2-2)	Terguavion Smith at NC State (01/24/2023)
FREE THROWS MADE	11 8		Jarkel Joiner at NC State (01/24/2023)
	8		Jalen Warley vs Florida St. (01/17/2023)
	8		Judah Mintz at Syracuse (01/14/2023)
FREE THROW ATTEMPTS	13		Terguavion Smith at NC State (01/24/2023)
	10		lalen Warley vs Florida St. (01/17/2023)
	10		Judah Mintz at Syracuse (01/14/2023)
FREE THROW PERCENTAGE (min 3 made)	1.000	(8-8)	Jarkel Joiner at NC State (01/24/2023)
THE TIMOW FERCENTAGE (IIIII 5 IIIdde)	1.000	(7-7)	Isaiah Wong vs Miami (FL) (12/30/2022)
	1.000	(6-6)	Tyree Appleby vs Wake Forest (02/04/2023)
	1.000	(6-6)	Olivier-Maxence Prosper vs Marquette (12/11/2022)
	1.000	(6-6)	Gary Solomon vs Southern Ind. (11/16/2022)
	1.000	(5-5)	Pete Nance vs North Carolina (02/22/2023)
	1.000	(5-5)	Ouinten Post vs Boston College (01/21/2023)
	1.000	(5-5)	Caleb Mills vs Florida St. (01/17/2023)
	1.000	(5-5)	Jabri Abdur-Rahim vs Georgia (N) (12/18/2022)
	1.000	(4-4)	Andrew Carr at Wake Forest (02/25/2023)
	1.000	(4-4)	Caleb Love vs North Carolina (02/22/2023)
	1.000	(4-4)	Kyle Filipowski at Duke (02/14/2023)
	1.000	(4-4)	Grant Basile vs Virginia Tech (02/11/2023)
	1.000	(4-4)	Makai Ashton-Langford vs Boston College (01/21/2023)
	1.000	(4-4)	Darin Green Jr. vs Florida St. (01/17/2023)
	1.000	(4-4)	Gyasi Powell vs Jacksonville (12/27/2022)
	1.000	(4-4)	Caleb Mills at Florida St. (12/21/2022)
	1.000	(4-4)	Justin Hill vs Georgia (N) (12/18/2022)
	1.000	(4-4)	A.J. Hoggard vs Michigan St. (11/30/2022)
	1.000	(4-4)	Kyrell Luc vs St. Bonaventure (N) (11/25/2022)
REBOUNDS	18		Oso Ighodaro vs Marquette (12/11/2022)
	16		Matthew Cleveland vs Florida St. (01/17/2023)
ASSISTS	16		Jesse Edwards vs Syracuse (12/03/2022) Justyn Mutts vs Virginia Tech (02/11/2023)

OPPONENT INDIVIDUAL HIGHS

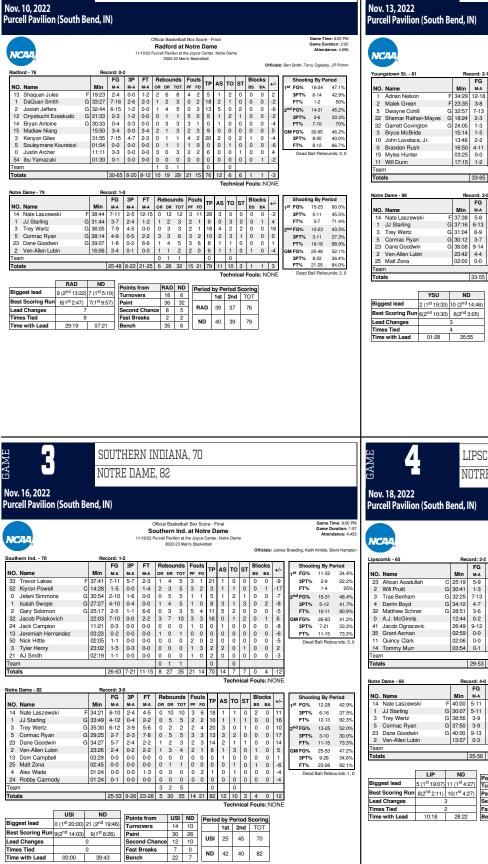
- -

STEALS	4	Tyree Appleby at Wake Forest (02/25/2023)
	3	Terquavion Smith at NC State (01/24/2023)
	3	DeMarr Langford Jr. vs Boston College (01/21/2023)
	3	Miles Kelly vs Georgia Tech (01/10/2023)
	3	RJ Davis at North Carolina (01/07/2023)
	3	Nijel Pack vs Miami (FL) (12/30/2022)
	3	Kevion Nolan vs Jacksonville (12/27/2022)
	3	Terry Roberts vs Georgia (N) (12/18/2022)
	3	Judah Mintz vs Syracuse (12/03/2022)
	3	Isaiah Swope vs Southern Ind. (11/16/2022)
BLOCKED SHOTS	4	Jesse Edwards at Syracuse (01/14/2023)
	4	Ja'von Franklin vs Georgia Tech (01/10/2023)
TURNOVERS	5	Samari Curtis vs Bowling Green (11/22/2022)
	4	Jae'Lyn Withers vs Louisville (01/28/2023)
	4	Quinten Post vs Boston College (01/21/2023)
	4	Deivon Smith vs Georgia Tech (01/10/2023)
	4	Miles Kelly vs Georgia Tech (01/10/2023)
	4	Braelen Bridges vs Georgia (N) (12/18/2022)
	4	Nevin Zink vs Boston U. (12/07/2022)
FOULS	5	Andrew Carr at Wake Forest (02/25/2023)
	5	Jaeden Zackery vs Boston College (01/21/2023)
	5	Barry Evans vs St. Bonaventure (N) (11/25/2022)
	5	Gary Solomon vs Southern Ind. (11/16/2022)
	5	Onyebuchi Ezeakudo vs Radford (11/10/2022)

Notre Dame - Individual Game Highs

BLOCKED SHOTS	3	Ven-Allen Lubin at Wake Forest (02/25/2023)
	3	Ven-Allen Lubin vs Boston U. (12/07/2022)
TURNOVERS	5	Trey Wertz at NC State (01/24/2023)
	5	Trey Wertz vs Miami (FL) (12/30/2022)
FOULS	5	Cormac Ryan at Wake Forest (02/25/2023)
	5	Nate Laszewski at Duke (02/14/2023)
	5	Dom Campbell at North Carolina (01/07/2023)
	5	Dane Goodwin vs Georgia (N) (12/18/2022)

29



ND 42 40

GAME

GAME

Times Tied

Time with Lead 00:00 39:43

RADFORD, 76

(RV) NOTRE DAME, 79

2 YOUNGSTOWN ST, 81 (RV) NOTRE DAME, 88

Nov. 13, 2022 Purcell Pavilion (South Bend, IN)

GAME

Game Time: 8:00 PM Game Duration: 2:05 Attendance: 4,698 Officials: Bert Smith, Terry Oglesby, JP Primm	Official Basketball Box Score - Final Game Time: 4:00 PM, Youngstown St. et Notre Dame 11/1322 Pueel Brokina the Juyce octreh, Notre Dame 11/1322 Pueel Brokina the Juyce octreh, Notre Dame 2022 23 Mer's Basketball Officials: Ted Valentine, Lee Cassel, Lamar Simpson
Socks +/- Shooting By Period 1 ¹¹ FO% 16.34 47.1% 0 2 1 FO% 16.42 0 0 6 1 FT% 1.42 0 0 6 1 FT% 1.42 20% 0 0 6 1 1.45 50% 1.63 4.71.1% 0 0 6 1 1.45 50% 1.64 1.45 50% 0 0 5 GM 60% 1.46 1.45 50% 0 0 6 17% 6.72 6.62 50% 0 0 6 17% 6.72 6.62 5% 0 0 6 1 7.95 Dead Ball Rebounds 3.0 0 1 1 1 3 3 3 0 1	Voungstown SL - 81 Record: 2-1 No. Name Ni F Ma Ma Ma Ma No. Normania TP F Rebounds Fouls TP AS TO ST BioCks H 1 Adrian Nalson F S429 12 41 13 7 10 2 7 10 0 0 0 1 1 8 8.0 7 7 10 2 1 1 0 0 0 0 0 0 1 1 3 4 2 1 7 0 1 0
Shooting By Period Shooting By Period 1 Shooting By Period 1 F0% 15.25 60.0% 1 1 4 PT% 511 65.5% 1 1 2 PT% 511 26.5% 0 0 0 1 2 2 2 1 3 2 0 0 0 0 1 3 2 7 511 45.5% 0 0 0 0 1 7 7 54.5 7 7.3% 0 0 0 1 3 1 51.4 55.9% 7 7.3% 15.25 80.6% 1 7.3% 9.7% 8.12 7.3% 9.7% 9.12 7.3% 9.7% 9.12 7.5% 9.14 9.7% 9.12 9.16 9.1% 9.12 9.16 9.1% 9.12 9.1% 9.12 9.12 9.1% 9.17 9.1% 9.12	Note Dame - 88 Record: 20 NO. Name Nin Max Max No. Note Dame - 81 FG 3P FT Rebounds FU ST Biocks ++ 14 Nate Laszewski F 37:38 5-8 1-1 3-3 1 9 10 2 6 14 0 1 2 0 1 2 0 1 0 5 5 37:16 6:13 34 2 1 3 2 2 0 0 1 5 5 6 37:16 6:13 34 2 1 3 2 1 1 2 0 0 0 1 6 7 7 5 6 33:3 0 0 1 2 2 0
	Best Scoring Run (62 ^{ord} 10.30) (62 ^{ord} 30.50) (62 ^{ord} 30.50) Paint 48 44 Lead Changes 3 5 Fast Breaks 6 4 VSU 36 45 81 Times Tied 4 4 Fast Breaks 6 4 ND 43 45 88
	LIPSCOME, 65 NOTRE DAME, 66
	Nov. 18, 2022 Purcell Pavilion (South Bend, IN)
Game Time: 8:00 PM Game Duration: 1:57 Attendance: 4,433 Officials: James Breeding, Keih Kimble, Brent Hampton	Official Basketball Box Score - Final Game Time: 7:00 PM Lipscomb al Notro Dame Game Dame: 7:00 PM 11/1822 Varied Filescherk, Netre Dame Attendame: 5:552 2022-23 Morts Basketbal Officials: Roopes Avers, BI Covington Jr, Mat Potter
Blocks +/ Shooting By Period B8 BA -/ -/ -/ 0 0 -0 -/ -/ 0 0 1 -17 -/ -/ 0 0 1 -17 -/ -/ -/ 0 0 -0 - -/ -/ -/ -/ 0 0 0 -6 -/ -/ -/ -/ 0 0 -6 -/ -/ -/ -/ -/ 0 0 -6 -/ -/ -/ -/ -/ 0 0 -6 -/ -/ -/ -/ -/ 0 0 -5 -/ -/ -/ -/ -/ 0 0 -3 -/ -/ -/ -/ -/ 0 0 -3 -/ -/ -/ -/ -/ <	Lipscomb - 65 Record 2-2 Shooting B / Fill Shoo
BioCks +/- 85 0.0 0 0.1 0 0.1 0 0.1 0 0.1 0 0.1 0 0.1 0 0.1 0 0.1 0 0.1 0 0.1 0 0.1 0 0.1 0 0.1 0 0.1 0 0.1 0 0.1 10 5 GM Fork 12.5 Decide Ball Rebounds: 1.0 Dead Ball Rebounds: 1.0	Note Record: 4.0 No. Name Min M.A 3.P TI Rebounds Fouls TP AS TO ST Blocks 4 14 Nate Assex F 40.0 0.0 0.0 1 0.0 0.1 0.0 0.1 0.0 0.1 0.0 0.1 0.0 0.1 0.0 0.1 0.0 0.1 0.0
TOT 70 82	

30

2022-23 NOTRE DAME MEN'S BASKETBALL

ov. 22, 2022 ιrcell Pavilion (Soι	uth Bend IN)		S Arena (Elmont, NY)			
	Official Basketball Box Score - Final Bowling Green at Notre Dame 11/2222 Purcel Pavino the Joyce Centre, Nore Dame	Game Time: 6:30 PM Game Duration: 2:07 Attendance: 4,863		Official Basketball Box Score - Final Notre Dame at St. Bonaventure 11/2522 UBS Arena, Emont	Game Time: 4:00 Game Duration: 1 Attendance: 5,1	
Bowling Green - 66	2022-23 Men's Basketball Offic Record: 2-3	cials: Ron Groover, Clarence Armstrong, Isaac Barnett	tre Dame - 51	2022-23 Men's Basketball	: Lamar Simpson , Ron Tyburski, Greg Eva	
NO. Name 14 Sam Towns	Min M-A M-A M-A OR DR TOT PF FD TO ST BS F 19:08 4-6 1-2 0-0 1 3 4 1 0 9 0 0 0 0	0 -12 3PT% 4-10 40.0%	0. Name 4 Nate Laszewski F	FG 3P FT Rebounds Fouls PF As TO ST Blocks F 36:39 3-7 0-3 5-6 2 6 8 3 4 11 0 3 0 0 0 0	+/- -11 Shooting By Period 1 st FG% 9-29 31.0% 3PT% 2-8 25.0%	
2 Leon Ayers III 3 Kaden Metheny 13 Chandler Turner	G 32:28 6-14 0-2 1-2 1 2 3 2 1 13 2 0 0 0 G 29:21 2-6 2-4 0-0 0 1 1 2 0 6 3 1 2 0 0 0 G 29:21 2-6 2-4 0-0 0 1 1 2 0 6 3 1 2 0 G 29:57 3-6 1-3 0-0 0 4 4 2 1 7 2 1 0 0	1 -8 2 nd FG% 10-30 33.3% 0 -6 3PT% 2-11 18.2%	3 Trey Wertz G	3 33:16 3 -13 0 -3 1 -3 0 1 1 2 2 7 0 1 1 1 0 3 35:49 1-9 0-4 3-4 0 2 2 2 3 5 6 1 1 0 0 3 35:49 1-9 0-4 3-4 0 2 2 2 3 5 6 1 1 0 0 3 34:26 4-8 1-3 0-0 1 3 4 3 2 9 0 3 0 0 1	-11 FT% 0-1 0% -6 2 nd FG% 10-26 38.5% -15 3PT% 0-9 0.0%	
15 Samari Curtis 5 Rashaun Agee 1 Brenton Mills	G 35:25 4.9 2.4 4.4 0 3 3 1 1 3 14 1 5 1 0 20:52 5-12 0.2 3.3 1 8 9 1 2 13 0 0 0 3 3 09:43 0.2 0.1 0.0 0 2 2 3 0 0 0 1 0 0 0	1 -4 GM FG% 26-60 43.3%	3 Dane Goodwin G 2 Ven-Allen Lubin	3 34:15 3-12 1-4 2-2 1 1 2 0 2 9 0 0 1 0 1 24:27 5-6 0-0 0-0 3 10 13 2 1 10 0 1 2 1 0	-15 FT% 11-14 78.6% -1 GM FG% 19-55 34.5%	
12 Isaac Elsasser 4 Willie Lightfoot 10 Anthony McComb II	10:20 0-1 0-1 0-0 0 1 1 0 <th< td=""><td>0 -13 F1% 8-9 88.9% 0 -6 Dead Ball Rebounds: 1, 0 Te: 0 -1</td><td>5 Matt Zona 4 Alex Wade am</td><td>00:41 0-0 0-0 0-0 <th< td=""><td>-1 3PT% 2-17 11.8% 0 FT% 11-15 73.3% Dead Ball Rebounds: 2,</td></th<></td></th<>	0 -13 F1% 8-9 88.9% 0 -6 Dead Ball Rebounds: 1, 0 Te: 0 -1	5 Matt Zona 4 Alex Wade am	00:41 0-0 0-0 0-0 0 <th< td=""><td>-1 3PT% 2-17 11.8% 0 FT% 11-15 73.3% Dead Ball Rebounds: 2,</td></th<>	-1 3PT% 2-17 11.8% 0 FT% 11-15 73.3% Dead Ball Rebounds: 2,	
33 Jackson Watson Team Totals	01:12 1-1 0-0 0-0 0 0 0 0 0 2 0 0 0 0 0 0 0 0 0 0	0 -1 To	bals Bonaventure - 63	19-55 2-17 11-15 9 23 32 12 14 51 6 9 5 2 2 2 Technical Fouls::NO Record: 4-2		
lotre Dame - 82	Technical Fo Record: 5-0	uls::NONE	O. Name	FG 3P FT Rebounds Fouls TP AS TO ST Blocks Min M-A M-A OR DR TO PF FD TP AS TO ST Blocks	+/- Shooting By Period 1 st FG% 12-26 46.2%	
NO. Name 14 Nate Laszewski	Min MA MA MA OR DR TO PF FD TP AS TO ST B F 38:01 6-10 4-6 6-6 0 3 3 0 4 22 3 1 0 0	s BA +/- 1 st FG% 14-30 46.7% 2 0 0 17 3PT% 5-14 35.7% 32	2 Yann Farell F 2 Chad Venning F	F 16:53 3-5 0-1 0-0 1 0 1 5 0 6 0 2 1 0 0 F 30:56 3-9 2-7 3-4 4 10 14 3 4 11 2 1 0 0 0 F 36:50 7-12 0-0 0-0 4 7 11 3 1 14 2 0 1 2 0	11 3PT% 5-10 50.0% 11 FT% 2-2 100% 13 2 nd FG% 10-28 35.7%	
1 JJ Starling 3 Trey Wertz 5 Cormac Ryan	G 32:44 10:11 1:1 2:4 0 6 6 2 2 3 1 2 3 1 G 36:00 2:8 1:5 0:0 0 3 3 2 2 5 6 1 2 0 G 38:42 3:9 0:4 2:2 0 6 6 2 1 8 1 0 0 1	0 1 21 2nd FG% 17-26 65.4% 5 0 16 3PT% 2.6 33.3% 4	5 Daryl Banks III G 4 Moses Flowers	3 40:00 2-8 2-5 2-2 0 3 3 2 3 8 3 3 0 0 0	12 3PT% 5-14 35.7% 12 FT% 7-8 87.5% 1 GM FG% 22-54 40.7%	
23 Dane Goodwin 2 Ven-Allen Lubin 13 Dom Campbell	G 37.36 4-9 1.3 2-2 0 6 6 6 2 2 11 1 0 2 2 6 16:10 6-9 0.1 0.0 1 3 4 0 1 12 2 0 0 0 00:47 0.0 0.0 1-2 0 0 0 0 1 1 0 0 0 0	2 0 11 FT% 4-6 66.7% 11 0 1 -5 GM FG% 31-56 55.4% 35	1 Anouar Mellouk 5 Anquan Hill am	23:07 2-6 1-4 0-0 0 0 0 0 5 2 1 1 0 1 03:10 0-0 0-0 0 0 0 0 1 0	-1 3PT% 10-24 41.7% 1 FT% 9-10 90.0% Dead Ball Rebounds: 1,	
Feam Fotals	2 1 3 0 1 1 31-56 7-20 13-16 3 28 31 8 13 82 16 5 7 4	FT% 13-16 81.3%	tals	22-54 10-24 9-10 9 29 38 14 12 63 15 11 3 2 2 Technical Fouls::NO	12	
	Technical Fo G ND Points from BG ND 19:42) 18 (2 nd 0:25) Turnovers 4 13 1st 2nd TC	ing	UND ggest lead 0 (1 st 20:00) est Scoring Run 4(1 st 6:31)	Turnovers 0 0 Ist Zha 101		
Best Scoring Run 7(2 nd Lead Changes	10:55) 17(2 nd 0:25) Paint 34 44 BG 40 26 60 11 Second Chance 9 5 BG 40 26 60	6 Lea	ad Changes 0 mes Tied 0	Second Chance 9 UND 20 31 51 D Fast Breaks 0 6 SBU 31 23 63		
Times Tied Time with Lead 03:	6 Fast Breaks 9 11 :40 33:29 Bench 17 13	~	ne with Lead 00:00 ne Notes:MVP: Chad Venning (St. Bonav	39:23 Bench 10 8		
7	#20/20 MICHIGAN ST, 52		0	SYRACUSE. 62		
	#20/20 MICHIGAN ST, 52 NOTRE DAME, 70	BAME	8	SYRACUSE, 62 NOTRE DAME, 61		
ov. 30, 2022	NOTRE DAME, 70	Dec	c. 3, 2022 rccell Pavilion (South B	NOTRE DAME, 61		
ov. 30, 2022 rcell Pavilion (Sou	NOTRE DAME, 70 Ith Bend, IN) Citicial Basketball Box Score - Final Michigan St. at Notro Dame 110022 Protel Pavion at the Joyce Center, New Came	Game Time: 9:15 PM Game Duration: 1:46 Attendance: 7:85	c. 3, 2022 rcell Pavilion (South B	NOTRE DAME, 61 Send, IN) Concil Basketball Box Score - Final Syracuse at Notro Dame 1200/22 Prior Havin at the Joyce Center, Note Dame	Game Time: 12:00 P Game Duration : 13 Attondance: 30	
ov. 30, 2022 rcell Pavilion (Sou	NOTRE DAME, 70 hth Bend, IN) Official Basketball Box Score - Final Michigan St. at Notre Dame 110022 Purcel Pavilon at the Joyce Cetter, Note Dame 2022 23 Meris Basketball Record: 5-3	Game Time: 915 PM Game Duration: 1.46 Attendance: 7.054 Officials: Ted Valentine, Lee Casel, Tony Henderson	c. 3, 2022	NOTRE DAME, 61 Send, IN) Official Basketball Box Score - Final Syracuse at Notre Dame 12/03/22 Puncel Pavilon at the Joyce Center, Note Dame 2022/23 Metris Basketball	Game Duration: 1:5 Attendance: 5,70 fficials: Roger Ayers, Pat Driscoll, AJ Des	
ov. 30, 2022 rcell Pavilion (Sou chigan St 52 O. Name O. Joey Hauser	NOTRE DAME, 70 Official Basketball Box Score - Final Michigan St. at Notro Dame 13022 Part Phylor at the Score - Final 2022 23 Merits Basketball Record: 5-3 Record: 5-3 Final Rebounds Min Record: 5-3 Final Rebounds Foils T T A To ST Final Score 5-3 Final Media Orizon to T Foils T A To D T	Game Time: 9:15 PM Game Duration: 1:46 Attendance: 7:85 Der Pur Officials: Ted Valentine, Lee Cassel, Torry Henderson Syna Blocks es as 4/- 0 0 - 20 Shooting By Period 14 ¹⁸ FG% 10:27 - 37.0% 3PT% 2-7.28.6% No	c. 3, 2022 ccell Pavilion (South B cupe - 62 . Name	NOTRE DAME, 61 Send, IN) Control Basketball Box Score - Final Syracuse at Notro Dame 120022 Prior Branch Control Terr 2022-23 Merris Basketball Record: 4-4 (1-0) Record: 4-4 (1-0) Min HA MA HA OR DA TOT FF F0 TP AS TO ST Biockas Noted 1-2 0, 100,000	Game Duration: 1:5	
Av. 30, 2022 rccell Pavilion (Sour cata) thigan St 52 D. Name 0 Joey Hauser 2 Mady Sissoko Hiere Brooks	NOTRE DAME, 70 Ith Bend, IN) Glicial Basketball Box Score - Final Michigan SL at Notre Dame 11/2022 rule Havian at the Joyce Certer. Note Dame 2022 31 Werts Basketball Record: 5-3 Min K-4 Med. Med. Or. DH. Tork Foils The State Aburge F6 39 FT Rebounds Foils The State Aburge F1 554.64 13 10 0 7 7 12 1 1 0 C 2222 25 0 0 2 2 1 1 1 0 1	Game Time: 9:15 PM Game Duration: 1.46 Attendance: 7.864 Dec Pur Officials: Ted Valentine, Lee Cassel, Tony Henderson Syrac Blocks Shooting By Period Syrac Blocks 7.7 28.8% NO. 0 0 270 Shooting By Period 0 1.42 Shooting By Period NO. 0 0 270 Shooting By Period NO. 0 0 1.22 27.97.9% NO. 0 1 1.22 40.7% 13	c. 3, 2022 cell Pavilion (South B cuse - 62 . Name Chris Beil F Benny Williams F Jesse Edwards C	NOTRE DAME, 61 Send, IN) Official Basketball Box Score - Final Syracuse at Notro Dame 2022 20 Morts Basketball 2022 20 Morts Basketball 2020 20 Morts B	Game Duration: 15 Attendance: 5.70 fficials: Roger Ayers, Pat Driscol, AJ Des •/- 6 1 14F FG% 15.30 50.0% 3PT% 3.10 30.0% pr/5 FG% 13.28 46.4%	
ov. 30, 2022 rccell Pavilion (Sou cell Pavilion (Sou cell Pavilion (Sou chigan St 52 0. Name 2. Mady Sissoko 1. Pierre Brooks 2. Tyson Walker 1. A.J. Hoggard 0. Jaxon Kohler	NOTRE DAME, 70 atth Bend, IN) Official Basketball Box Score - Final Michigan SS. et Nord Demo Discrete Types of the Joys Center. Nore Demo Min Fail State State Score - Final Min Fail State Score - Final Times center Types of the Joys Center. Nore Demo Record: 5-3 For an or or for for the Joys Center. Nore Demo F 35544 6-13 0.1 0.0 7.7 0.1 1.2 3.0 0 C 222.0 2.5 0.0 0.2 6.8 2.1 4.1 1 0 0 3 1.2 3 0 0 0 2 6.8 2.1 4.1 1 0 0 3 3 1.2 3 0 0 0 2	Shooting By Period Biooks Shooting By Period Priod Syrat Blocks +/- Shooting By Period Syrat Biocks +/- Strong By Period Syrat 0 0 -20 PT% 2-2 100% 0 1 +12 SPT% 2-2 100% 13 2 1 +6 SPT% 2-5 40.0% 3 0 1 +21 SPT% 2-5 40.0% 3 0 1 +12 SPT% 2-5 40.0% 3 0 1 50 Int 2-7 8.6% 3 3	c. 3, 2022 ccell Pavilion (South B cuse - 62 Name Chris Bell F Beny Williams F Jesse Edwards C Judah Mintz G Joseph Girard III G Jusein Taylor	NOTRE DAME, 61 Send, IN) Official Basketball Box Score - Final Syracuse at Notro Dame 2022 20 Morts Basketball 2022 20 Morts Basketball 2020 20 Morts B	Gene Duration: 15 Attendance: 570 #1 FGvis 15-30 5001mg By Period 1 #1 FGvis 977% 3-10 977% 3-10 977% 3-22 977% 3-22 977% 3-22 977% 3-22 977% 0-80 977% 0-80 977% 0-80 977% 0-80 977% 2-8-58 977% 2-8-58	
Av. 30, 2022 rcell Pavilion (Sour cell Pavilion (Sour cell Pavilion (Sour cell Pavilion (Sour cell Piero Jacob Hauser Jacob Hauser 2 Mady Sisoko Piero Brooks 2 Tyson Walter 1 A.J. Hoggard Jacob Whitens 5 Tre Holloman 5 Carson Cooper	NOTRE DAME, 70 th Bend, IN) Official Baskeball Box Score - Final Michigan SL: at Nord Para Diagram of the Mark Score - Final Michigan SL: at Nord Para Diagram of the Mark Score - Final Michigan SL: at Nord Para Diagram of the Mark Score - Final Michigan SL: at Nord Para Diagram of the Mark Score - Final Michigan SL: at Nord Para Diagram of the Mark Score - Final Michigan SL: at Nord Para Ter State Score - Final Michigan SL: at Nord Para Ter State Score - Final Michigan SL: at Nord Para Score - Final Michigan SL: at Nord Para Score - Final Michigan SL: at Nord Para Fouls Ter State Score - Final Michigan SL: at Nord Para Score - Final Michigan SL: at Nord Para Score - Final Michigan SL: at Nord Para Score - Final Michigan SL: at No	Game Time: 815 PU Game Duration: 1.66 Attendance: 2.054 Deck Pur Officials: Ted Valentine, Lee Cassel, Tony Henderson 0 1.05 0 Shooting By Penderson 9 Trix 2-7 Syration 200 Syration 1 Syration 1	c. 3, 2022 cell Pavilion (South B cuse - 62 . Name Chris Bell F Jesse Edwards C Juseh Girard III G Juseh Girard III G Justin Taylor John Bol Ajak Symir Torrence m	MOTRE DAME, 61 Send, IN) Official Baskeball Box Score - Fical Syracuse of Notro Dame 2022-23 Morts Baskeball 2022-23 Morts Baskeball 2022-33 Morts Baskeball 2022-33 Morts Baskeballlocococ	Game Duration: 15 Mitedame: 5.70 Mitedame: 5.70 <th cols<="" td=""></th>	
An	MOTRE DAME, 70 th Bend, IN) Official Baskeball Box Score - Final Michigan SL: at Nord Demo Diagram of the Mark Score - Final Michigan SL: at Nord Demo Diagram of the Mark Score - Final Michigan SL: at Nord Demo Diagram of the Mark Score - Final Michigan SL: at Nord Demo Diagram of the Mark Score - Final Michigan SL: at Nord Demo Ter State Score - Final Michigan SL: at Nord Demo Nord Score - Final Michigan SL: at Nord Demo Ter State Score - Final Michigan SL: at Nord Demo Score - Final Michigan SL: at Nord Demo Score - Final Michigan<	Same Time: 9:15 Ph Game Time: 9:15 Ph Game Duration: 1:46 Attendance: 7:54 Der Officialis: Ted Valentine, Lee Cassel, Tony Henderson Syrat Syrat Blocks 0 0 0 c6 0 0 1 1:21 0 1 1:21 0 1 21 1:16 0 0 5 0 0 c 6 0 0 - 75 Shocking By Period 3PT% 2-7 28.6% 3PT% 2-7 28.6% 3PT% 2-7 20.0% 3PT% 4-12 30.3% 2PT% 6-6 100.0% 0 0 a 8 0 0 - 6 0 0 a 8 0 0 - 6 2 3 -18 Syrat 3PT% 4-12 30.5% 0 a 2 3 -18	c. 3, 2022 cell Pavilion (South B cuse - 62 . Name Chris Bell F Jesse Edwards C Juseh Girard III G Juseh Girard III G Justin Taylor John Bol Ajak Symir Torrence m	MOTRE DAME, 61 Send, IN) Official Basketball Box Score - Final Syncures at Notro Dame Colspan="2">Surgeneense Notro Dame Colspan="2">Colspan="2">Surgeneense Notro Dame Colspan="2">Colspan="2" Colspan="2"	Game Duration: 1: 3 Attendance: 5.70 Hitclaka: Roger Ayers, Pat Driscol, AJ Des Miclaka: Roger Ayers, Pat Driscol, AJ Des Miclaka: Roger Ayers, Pat Driscol, AJ Des March Ayers	
ov. 30, 2022 rcell Pavilion (Sou cell Pavilion (Sou cell pavilion (Sou cell pavilion (Sou cell pavilion (Sou pavilion (Sou Jaxon Kohler Ja Jason Whitens Jason Whitens Jas	NOTRE DAME, 70 Ith Bend, IN) Citical Basketail Box Score - Final Michigan SS. et Nord Score - Strat Michigan SS. et Nord Score - Strat Michigan SC. et Nord Score - Strat Citical Basketail Box Score - Strat Min Fai And Score - Strat Record: 5-7 Te State Score - Strat	Game Time: 815 Pti Game Duration: 1.65 Attendance: 2.05 Der Pur Game Time: 815 Pti Game Duration: 1.65 Main Comparison Attendance: 2.05 Main Comparison Attendance: 2.05 Officials: Ted Valentine, Lee Cassel, Tony Henderson 0 0 64 Main Comparison 9 Period 9 Period 9 Prix Swoting By Period 9 Period 9 Prix Swoting By Period 9 Prix Swoting 9 Prix Swoting By Period 9 Prix Swoting 9 Prix Note 0 0 0 48 0 0 0 6 0 0 0 48 Brix 6 Beloands: 3.0 Total Total Pouls::NONE Prix 6 Beloands: 3.0 Note Note Note	c. 3, 2022 cell Pavilion (South B 2000 cuse - 62 Chris Bell F Jesse Edwards C Judah Miriz G Joseph Girard III G Judah Ajak Symir Torrence m als e Dame - 61 . Name	MOTRE DAME, 61 Send, IN) Deficie Baskeball Box Score - Final Syracuse at Notro Dame Data Structure Structure Structure Data Structure Structure Structure 2022 20 Merrs Baskeball Min Ma Ma for On TOT Provise Pass To ST Biockas 10:10 1-2 0-1 0-0 0	Gene Duration: 1: 3 Attendance: 5.70 Hicialse: Rogor Ayers, Pat Driscol, AJ Des 1 Shooting By Period 1 ⁴¹ 1 ⁴² 97% 3.10 9.00% 1 9.00% 9.0% 1 9.0%	
by, 30, 2022 rcell Pavilion (Sour cligan St 52 C. Name 10 Joey Hauser 22 Mady Sissako 11 Jaure Brooks 2 Tyson Walker 11 Piere Brooks 2 Tyson Walker 11 Jaure Brooks 2 Tyson Walker 12 Jano Whitens 5 Ter Holloman 15 Carson Cooper 14 Davis Smith baam tre Dame - 70 O. Name 14 Nate Laszewski	NOTRE DAME, 70 Ith Bend, IN) Chical Basebal Box Score - Final Michigan St. at Notro Dama Michigan St. at Notro Dama Becord: 5-3 For 344 (1) For 344 (1) Gase 2 1 <th1<< td=""><td>Same Time: 9:15 PM Game Time: 9:15 PM Game Duration: 1:46 Attendance: 7:854 Der Pur Officials: Ted Valentine, Lee Casset, Tary Hendeson Syrat BioCks 4/- 0 Shooting By Period 3PT%, 2:7 Syrat 0 1-62 0 Shooting By Period 3PT%, 2:7 Syrat 0 1-12 0 Shooting By Period 3PT%, 2:7 Shooting By Period 31 31 31 31 32 Shooting By Period 31 33 0 1-12 0 Shooting By Period 3PT%, 4:14 33 3PT%, 4:14 Shooting By Period 31 30 0 0 6 Dead Ball Rebounds: 3,0 Notre Toul 2 1-18 Shooting By Period 3PT%, 4:15,4 Notre 2 3 1-18 Notre 3 3 3 1 4 5 5<</td><td>c. 3, 2022 ccell Pavilion (South Bi course - 62 Name Chris Bell F Beny Willams F Jesse Edwards C Joseph Girard III G Joseph Girard III G Jasting G Trey Wertz G</td><td>MOTRE DAME, 61 Send, IN) Official Baskebail Box Score - Final Space at More Data Display Official Baskebail Box Score - Final Space at More Data Display Other State Display Mark Baskebail Box Score - Final Display Constraint of the State Display Mark Baskebail Box Score - Final Display Mark Baskebail Box Score - Final Display Display Display Display Display Display Display Display Display Display Display Display Display Display Display Display Display Display Display Display Display Display Display Display Display Display Display Display Display Display Display Display Display Display Display Display D</td><td>Game Duration: 1: 3 Attendance: 5.70 Hitelake: Roger Ayers, Pat Driscol, AJ Des Million 1⁴¹ Shooting By Period 1 1⁴¹ 2nd FG%: 2nd FG%: 2nd FG%: 3PT%: <</td></th1<<>	Same Time: 9:15 PM Game Time: 9:15 PM Game Duration: 1:46 Attendance: 7:854 Der Pur Officials: Ted Valentine, Lee Casset, Tary Hendeson Syrat BioCks 4/- 0 Shooting By Period 3PT%, 2:7 Syrat 0 1-62 0 Shooting By Period 3PT%, 2:7 Syrat 0 1-12 0 Shooting By Period 3PT%, 2:7 Shooting By Period 31 31 31 31 32 Shooting By Period 31 33 0 1-12 0 Shooting By Period 3PT%, 4:14 33 3PT%, 4:14 Shooting By Period 31 30 0 0 6 Dead Ball Rebounds: 3,0 Notre Toul 2 1-18 Shooting By Period 3PT%, 4:15,4 Notre 2 3 1-18 Notre 3 3 3 1 4 5 5<	c. 3, 2022 ccell Pavilion (South Bi course - 62 Name Chris Bell F Beny Willams F Jesse Edwards C Joseph Girard III G Joseph Girard III G Jasting G Trey Wertz G	MOTRE DAME, 61 Send, IN) Official Baskebail Box Score - Final Space at More Data Display Official Baskebail Box Score - Final Space at More Data Display Other State Display Mark Baskebail Box Score - Final Display Constraint of the State Display Mark Baskebail Box Score - Final Display Mark Baskebail Box Score - Final Display Display Display Display Display Display Display Display Display Display Display Display Display Display Display Display Display Display Display Display Display Display Display Display Display Display Display Display Display Display Display Display Display Display Display Display D	Game Duration: 1: 3 Attendance: 5.70 Hitelake: Roger Ayers, Pat Driscol, AJ Des Million 1 ⁴¹ Shooting By Period 1 1 ⁴¹ 2nd FG%: 2nd FG%: 2nd FG%: 3PT%: <	
ov. 30, 2022 ircell Pavilion (Sour cell Pavilion (Sour cell Pavilion (Sour cell Pavilion (Sour cell Pavilion (Sour cell Pierre Brooks 2 Mady Sisoko 1 Pierre Brooks 2 Mady Sisoko 2 Tyson Walker 2 Tyson Walker 2 Tyson Walker 3 Jason Whitens 5 Tre Hollomman 1 AJ Staring 3 Trey Wentz 5 Cormac Ryan	NOTRE DAME, 70 Ith Bend, IN) Click Basketal Box Score - Frat Michigas Let Norge - Frat	Biocks 4/- 0 Shooting By Period 1* Prov. Syrac Biocks 4/- 0 Shooting By Period 1* Shooting By Period 1* Syrac Syrac Biocks 4/- 0 Shooting By Period 1* Shooting By Period 1* Syrac Syrac Biocks 4/- 1 Shooting By Period 1* Syrac Syrac Syrac Biocks 4/- 1 Shooting By Period 1* Syrac Syrac Syrac 0 0 6. 0 1. 7.2 8.% No. 0 1 1.27 0.7% 3.2 8.% No. 0 1 1.27 0.7% 3.2 1.4 3.3 0 0 6 BYT% 2.6 40.0% 1.0 0 0 6 Ball Rebounds: 3.0 Total 10 0 1.8 PT% 1.25 4.9% 3.5 0 1.8 Shooting By Period 5.3% 5.3% 5.3% 5.3% 0	c. 3, 2022 ccell Pavilion (South B 2020 ccuse - 62 . Name Chris Bell F Benry Willams F Jesse Edwards C Johen Bol Ajak Symir Torrence m John Bol Ajak Symir Torrence m als . Name Dame - 61 . Name Trey Wertz G Cormac Flyan G Dane Goodwin G Ven-Allen Lubin	MOTRE DAME, 61 Send, IN) Official Baskeball Box Score - Final Syracuse at Notro Dame Colspan="2">Colspan="2">Official Baskeball Box Score - Final Syracuse at Notro Dame Colspan="2">Colspan="2" Colspan="2">Colspan="2" Colspan="2" Colspan="2" Colspan="2" Colspan="2" Colspan="2" Colspan="2" Colspan="2" Colspan="2" Colspan="2" Colspan="2" Colspan="2" Colspan="2" Colspan="2" Colspan="2" Colspan="2" Colspan="2"	Game Duration: 1: 3 Mitodate: Roger Ayers. Pat Driscot. Al Destantantante: 7: 7: 7: 7: 7: 7: 7: 7: 7: 7: 7: 7: 7:	
by, 30, 2022 rccell Pavilion (Sour course of the second second course of the second second course of the second second course of the second second second course of the second second second second course of the second second second second second the second seco	NOTRE DAME, 70 Ith Bend, IN) Chical Basebal Box Score - Final Michigan St. at Notro Dama Michigan St. at Notro Dama Becord: 5-3 Fair Score - State Becord: 5-3 State Frither Fair Score - State Becord: 5-3 Fair Score - State State Frither State Frither State Frither State Frither State Frither Frither State Frither Frither Frither State Frither Frither Frither Frither Gassa Frither Frither Frither Frither Gassa Frither Frither Frither Frither State State State State State Gassa Frither Frither Frither Frither Gassa Frither Frither Frither Frither Frither Hathe	Game Time 8 /5 PU Game Dustion: 7:64 Attendance: 7:64 Attendance: 7:64 Attendance: 7:64 Attendance: 7:64 Attendance: 7:64 DOTicula:: Ted Valentine, Lee Cassel, Tony Henderscr Blocks 0 0 6:6 0 1 :221 2 1 :65 0 0 0 :6 0 0 :7 0 0 :6 0 0 :6 0 0 :6 0 0 :6 0 0 :6 0 0 :6 0 0 :7 0 0 :6 0 0 :6 0 0 :7 0 0 :6 0 0 :6 0 0 :6 0 0 :6 0 0 :7 0 0 :6 0 0 :7 0 0 0 :6 0 0 0 0 :6 0 0 0 0 0 0 0 0 0 0 0 0 0 0 0 0 0 0 0	c. 3, 2022 ccell Pavilion (South B cuse - 62 Chris Bell F Benry Willams F Jesse Edwards C Joseph Girard III G Joseph Girard III G Grey Wertz G Dane Goodwin G Ver-Allen Lubin G Marcus Hammond m	MOTRE DAME, 61 Send, IN) Control of the second	Gene Duration: 1: 5 Mitodate: Sngor Ayers. Pat Driscot. AI Des- titedate: Sngor Ayers. Pat Driscot. AI Des- service 1: 5: 5: 5: 5: 5: 5: 5: 5: 5: 5: 5: 5: 5:	
by, 30, 2022 rcell Pavilion (Sou cell Pavilion (Sou cell as t-se 0. Jacon Kohler 1. Pierre Brooks 2. Tyson Walker 1. A.J. Hoggard 0. Jacon Kohler 1. J. Stating 3. Trey Wetz 5. Cormac Ryan 3. Trey Wetz 5. Cormac Ryan 5.	NOTRE DAME, 70 thend, IN Child Baseball Box Score - Prat MChild Baseball Box Score - Prat Min Ka Min Ma Ma Fa Min Ka Ma Ma Fa Min Ka Ma Ma Fa Fa Secore - Sa T Fa Fa T Fa T Fa Sa Min Ka Ma Ma Fa T Fa T <	Shooting By Period 0 Shooting By Period 3PT% 6-6 Syra 0 0 6 2 3 16 0 0 6 2 3 18 0 0 6 2 1 16 0 6 100.0% 1 12 17 2 1 16 0 0 6 0 2 10% 0 1 21 1 16 00 0 1 21 0 1 6 0 1 21 1 16 00 0 6 100.0% 0 6 00.0% 0 18 PT% 8 10 18 2 ¹⁴ FG% 15-29 55.2% 3 3 3 1 13 3 3 1 <td>c. 3, 2022 ccell Pavilion (South B cuse - 62 . Name Chris Bell F Benry Williams F Jesse Edwards C Joseph Girard III G John Bol Ajak Symir Torrence m als . Name Asta Laszewski F Nate Laszewski F J Starling G Trey Wertz G Cormac Fyan G Dane Goodwin G Ver-Allen Lubin Marcus Hammond m als</td> <td>NUTRE DAME, 61 Send, IN Chical Basketball Box Score - Final Syncures at More Detroits Syncures at More Detroits Constraint Syncures at More Detroits Constraint Mini Fraint Rebounds Fouls Not Reserve Mini Fraint Rebounds Fouls P As Not Reserve Mini Fraint Not Rebounds Fouls P As Not Reserve Reserve State Not Rebounds Fouls P As Not Reserve Reserve State 0 0 0 0 2 1 0 0 0 State 0 0 0 0 0 1 0 <th< td=""><td>Game Duration: 1: 5 Miterialme: 5:70 Dead Ball Rebounds: 1: 1 Miterialme: 5:70 Shooting By Period #1 Shooting By Period #1 Shooting By Period #1 Shooting By Period #1 Shooting By Period #1</td></th<></td>	c. 3, 2022 ccell Pavilion (South B cuse - 62 . Name Chris Bell F Benry Williams F Jesse Edwards C Joseph Girard III G John Bol Ajak Symir Torrence m als . Name Asta Laszewski F Nate Laszewski F J Starling G Trey Wertz G Cormac Fyan G Dane Goodwin G Ver-Allen Lubin Marcus Hammond m als	NUTRE DAME, 61 Send, IN Chical Basketball Box Score - Final Syncures at More Detroits Syncures at More Detroits Constraint Syncures at More Detroits Constraint Mini Fraint Rebounds Fouls Not Reserve Mini Fraint Rebounds Fouls P As Not Reserve Mini Fraint Not Rebounds Fouls P As Not Reserve Reserve State Not Rebounds Fouls P As Not Reserve Reserve State 0 0 0 0 2 1 0 0 0 State 0 0 0 0 0 1 0 <th< td=""><td>Game Duration: 1: 5 Miterialme: 5:70 Dead Ball Rebounds: 1: 1 Miterialme: 5:70 Shooting By Period #1 Shooting By Period #1 Shooting By Period #1 Shooting By Period #1 Shooting By Period #1</td></th<>	Game Duration: 1: 5 Miterialme: 5:70 Dead Ball Rebounds: 1: 1 Miterialme: 5:70 Shooting By Period #1	
by, 30, 2022 rcell Pavilion (Sour clique St. 52 C. Name 10 Joey Hauser 22 Mady Sissoko 1 AJ. Hoggard 10 Joey Hauser 23 Jason Whitens 24 Tyson Walker 1 AJ. Hoggard 0 Jaxon Kohier 33 Jason Whitens 5 Carson Cooper 4 Davis Smith 35 Carson Cooper 4 Davis Smith 35 Carson Cooper 4 Davis Smith 35 Tret Holoman 5 Carson Cooper 4 Davis Smith 30 Jason Whitens 5 Carson Cooper 4 Davis Smith 3 Jason Whitens 5 Carson Cooper 4 Davis Smith 5 Carson	NOTRE DAME, 70 Ith Bend, IN) Chical Basechal Box Score - Final Michigan St. at Notro Dama Michigan St. at Notro Dama Michigan St. at Notro Dama Michigan St. at Notro Dama Record: 5-3 Final Mark Mark And Mark Mark And Mark Mark Mark Mark Mark Mark Mark Mark	Biocks 4/- 0 Shooting By Period 30 Shooting By Period 31 Shooting By Period 32 Shooting By Period 32 Shooting By Period 33 Shooting By Period 33 Shooting By Period 33 Shooting By Period 33 Shooting By Period 33 Shoting Piring A3 Shoting A3 Sh	c. 3, 2022 ccell Pavilion (South Bi ccuse - 62 Name Chris Bell F F Jesse Edwards C Joseph Girard III G Joseph G Gorma C Nyan G Joseph G Gorma C Nyan G Joseph G Gorma C Nyan G Joseph G Second R Nyan G Joseph G Jos	NOTRE DAME, 61 Send, IN) Chical Baskebail Box Score - Final Syacuse at More Dame 2022 31 Meric Baskebail Strand Control Strand Control Mini Ania Resource at More Dame 2023 Meric Baskebail Norrest 44 (1-9) Provide at More Dame 2023 Meric Baskebail Mini Ania Resource at More Dame 2023 Meric Baskebail Provide at More Dame 2023 Meric Baskebail Status Provide at More Dame Torigon (1-10) Provide at More Dame Torigon (1-10) Provide at More Dame Torigon (1-10) Mini Ania Mark Mark Mark (1-10) Provide Torigon (1-10) Provide Torigon (1-10) Provide Torigon (1-10) Strategin (1-10) O 1 O	Game Duration: 1: 5 Miterialme: 5:70 Dead Ball Rebounds: 1: 1 Miterialme: 5:70 Shooting By Period #1	
by, 30, 2022 ircell Pavilion (Sour cell pavilion (Sour cell pavilion (Sour cell pavilion (Sour cell pavilion (Sour cell parts - 52 May Sisoko 1 Pierre Brooks 2 Mady Sisoko 2 Mady Sisoko 1 Pierre Brooks 2 Mady Sisoko 1 Pierre Brooks 2 Mady Sisoko 1 AJ, Hoggard 0 Javon Koholer 3 Jason Whitens 5 Tre Holloman 5 Cormac Ryan 3 Dane Goodwin 2 Ven-Alien Lubin 5 Cormac Ryan 3 Dane Goodwin 2 Ven-Alien Lubin 5 Cormac Ryan 3 Dane Sour 5 Cormac Ryan 5 C	NOTRE DAME, 70 Ith Bend, IN) Chical Basketball Box Score - Frail Michigan SL at Norge Carter, Norge	Standing By Period Attractance: 7,854 Syration Attractance: 7,854 Officialis: Ted Valentine, Lee Cassel, Tany Henderson Syration Biocks: Ted Valentine, Lee Cassel, Tany Henderson Syration D 0 0 clope Strobing By Period Note D 1 1:2 2nd FG% 11:27 40.7% Strobing By Period D 0 0 clope Strobing By Period Target GG% 11:25 44.0% D 0 1 64 Strobing By Period Strobing By Period So 0 18 Strobing By Period Strobing By Period Sa 118 Strobing By Period Strobing By Period D 0 18 Strobing By Period Strobing By Period Sa 118 Strobing By Period Strobing By Period D 0 18 Strobing By Period Strobing By Period Sa 118 Strobing By Period Strobing By Period Sa 2 18 Dead Ball Rebounds: 0, 1 Tear </td <td>c. 3, 2022 ccell Pavilion (South Br ccuse - 62 Name Chris Bell F Benny Williams F Jesse Edwards C Joseph Grard III G Joseph G Grand Ryan G Grand Ryan G Joseph G Grand Ryan G Joseph G SYR Syr S Syr S</td> <td>NUTRE DAME, 61 Send, IN Chical Basketball Box Score - Final Syncures at Notro Dame Dame Syncures at Notro Dame Dame Control Dame Table State Syncures at Notro Dame Diversity Control Dame State State Syncures at Notro Dame Diversity Syncures at Notro Dame Notrons Syncures at Notro Dame Notrons Syncures at Notro Dame Syncures at Notro Dame Notros Syncures at Notro Dame Syncures at Notro Dame Notros Syncures at Notros Syncures at Notros Syncures at Notros Syncures at Notros Syncures at Notros Syncures at Notros Syncures at Notros Syncures at Notros Syncures at Notros Syncures at Notros Syncures at Notros Syncures at Notros Syncures at Notros Syncures at Notros Syncures at Notros Syncures Notros Syncures at Notros</td> <td>Game Duration: 1: 5 Miterialme: 5:70 Dead Ball Rebounds: 1: 1 Miterialme: 5:70 Shooting By Period #1 Shooting By Period #1 Shooting By Period #1 Shooting By Period #1 Shooting By Period #1</td>	c. 3, 2022 ccell Pavilion (South Br ccuse - 62 Name Chris Bell F Benny Williams F Jesse Edwards C Joseph Grard III G Joseph G Grand Ryan G Grand Ryan G Joseph G Grand Ryan G Joseph G SYR Syr S Syr S	NUTRE DAME, 61 Send, IN Chical Basketball Box Score - Final Syncures at Notro Dame Dame Syncures at Notro Dame Dame Control Dame Table State Syncures at Notro Dame Diversity Control Dame State State Syncures at Notro Dame Diversity Syncures at Notro Dame Notrons Syncures at Notro Dame Notrons Syncures at Notro Dame Syncures at Notro Dame Notros Syncures at Notro Dame Syncures at Notro Dame Notros Syncures at Notros Syncures at Notros Syncures at Notros Syncures at Notros Syncures at Notros Syncures at Notros Syncures at Notros Syncures at Notros Syncures at Notros Syncures at Notros Syncures at Notros Syncures at Notros Syncures at Notros Syncures at Notros Syncures at Notros Syncures Notros Syncures at Notros	Game Duration: 1: 5 Miterialme: 5:70 Dead Ball Rebounds: 1: 1 Miterialme: 5:70 Shooting By Period #1	

6

ST. BONAVENTURE, 63

NOTRE DAME, 51

GAME

BOWLING GREEN, 66 NOTRE DAME, 82

Nov. 22, 2022 Purcell Pavilion (South Bend, IN)

5

GAME

9 GAME

BOSTON, 75 NOTRE DAME, 81

Dec. 7, 2022 Purcell Pavilion (South Bend, IN)

									ketball U. at													ne: 7:00 F ation: 1:
																					Attend	ance: 4,9
VC	244				1.	2/07/22 Pt			23 Mer				NOTE	Dame	2							
<u> </u>																	Officia	Is: Ber	t Smith, Brei	nt Hamp	ton, Je	na Rene
loste	on U 75		Re	ord: 5-	5																	
				FG	3P	FT	Re	bou	inds	Fo	uls	ΤР	AS	то	ст	Blo	cks	+/-	Sho	oting	By Pe	riod
NO.	Name		Min	M-A	M-A	M-A	OR	DR	тот	PF	FD	IP	AS	10	51	BS	BA	+/-	1 st FG?	6 11	-31	35.59
3	Malcolm Chimezie	F	14:00	1-4	0-0	0-0	3	5	8	1	0	2	1	0	0	0	0	-16	3PT	% 4	-13	30.89
5	Walter Whyte	F	30:31	4-12	2-6	3-4	2	3	5	3	2	13	1	1	1	0	1	-3	FT%	5 3	-4	759
35	Fletcher Tynen	F	27:01	1-5	0-1	3-4	1	3	4	3	3	5	3	3	0	0	1	-8	2nd FG9	6 15	-28	53.69
0	Ethan Brittain-Watts	G	33:21	6-14	5-10	2-2	0	2	2	3	3	19	3	0	1	0	2	-8	3PT	% 8	-16	50.09
15	Jonas Harper	G	28:10	1-6	1-5	1-2	0	0	0	3	2	4	0	2	1	0	0	-7	FT%	8	-12	66.79
22	Anthony Morales		14:26	3-3	2-2	0-0	1	2	3	1	1	8	2	0	1	0	0	-6	GM EGS	6 26	-59	44 19
24	Miles Brewster		13:53	2-2	0-0	1-2	0	4	4	3	1	5	3	1	1	1	0	-4	3PT	% 12	-29	41.49
25	Nevin Zink		25:51	6-8	0-0	1-2	2	2	4	2	3	13	2	4	0	0	1	11	FT%		-16	68.89
14	Nic Nobili		03:57	0-1	0-1	0-0	0	1	1	0	0	0	0	0	0	0	1	2	De	ad Ball	Rebo	unds:2
2	Caelan Jones		08:50	2-4	2-4	0-0	0	1	1	0	1	6	0	0	0	1	0	9				
Fear	n						1	2	3			0		0								
Fota	ls			26-59	12-29	11-16	10	25	35	19	16	75	15	11	5	2	6	-6				
													Te	chn	ical	Foul	s: N	ONE				
lotre	Dame - 81		Re	ord: 7-	2																	
				FG	3P	FT	Re	bou	nds	Fo	uls					Blo	cks		Sho	oting	By Pe	riod
					M-A	M-A	OR	DR	тот	PF	FD	TP	AS	то	ST	BS	BA	+/-	1 st FG?	6 13	-28	46.4%
NO.	Name		Min	M-A	M-A																	50.0%
NO. 14	Name Nate Laszewski	F	Min 26:29	M-A 4-5	м-я 0-1	1-1	0	9	9	2	4	9	2	2	0	0	0	14	3PT	% 5	-10	
		F					-	9 0	-		4	9 15	2	2	0 0	0	0	14 6	3PT FT%		-10 i-5	
14	Nate Laszewski		26:29	4-5	0-1	1-1	0		9	2		· ·	-		-	-				5		1009
14 1	Nate Laszewski JJ Starling	G	26:29 34:33	4-5 4-11	0-1 1-3	1-1 6-6	0	0	9	2 2	2	15	2	0	0	0	0	6	FT%	6 13	-5	1009
14 1 3	Nate Laszewski JJ Starling Trey Wertz	G G G	26:29 34:33 36:20	4-5 4-11 6-12	0-1 1-3 3-6	1-1 6-6 1-1	0 0 0	0	9 0 2	2 2 2	2	15 16	2 4	0 0	0	0	0	6 4	FT% 2 nd FG%	6 13 % 4	i-5 I-25	1009 52.09 57.19
14 1 3 5	Nate Laszewski JJ Starling Trey Wertz Cormac Ryan	G G G	26:29 34:33 36:20 31:26	4-5 4-11 6-12 6-7	0-1 1-3 3-6 4-4	1-1 6-6 1-1 5-6	0 0 0 2	0 2 3	9 0 2 5	2 2 2 4	2 1 4	15 16 21	2 4 3	0 0 1	0 1 4	0 0 1	0 1 0	6 4 9	FT% 2 nd FG% 3PT	6 13 % 4 6 15	i-5 i-25 i-7	1009 52.09 57.19 78.99
14 1 3 5 23	Nate Laszewski JJ Starling Trey Wertz Cormac Ryan Dane Goodwin	G G G	26:29 34:33 36:20 31:26 37:22	4-5 4-11 6-12 6-7 2-10	0-1 1-3 3-6 4-4 1-3	1-1 6-6 1-1 5-6 4-6	0 0 0 2 0	0 2 3 5	9 0 2 5 5	2 2 4 3	2 1 4 4	15 16 21 9	2 4 3 1	0 0 1	0 1 4 1	0 0 1 2	0 1 0 0	6 4 9 2	FT% 2 nd FG% 3PT FT%	6 13 % 4 5 15 6 26	i-5 i-25 i-7 i-19	1009 52.09 57.19 78.99 49.19
14 1 3 5 23 10	Nate Laszewski JJ Starling Trey Wertz Cormac Ryan Dane Goodwin Marcus Hammond Ven-Allen Lubin	G G G	26:29 34:33 36:20 31:26 37:22 15:34	4-5 4-11 6-12 6-7 2-10 1-4	0-1 1-3 3-6 4-4 1-3 0-0	1-1 6-6 1-1 5-6 4-6 0-0	0 0 2 0 0	0 2 3 5 1	9 0 2 5 5 1	2 2 4 3 0	2 1 4 4	15 16 21 9 2	2 4 3 1	0 0 1 1 2	0 1 4 1	0 0 1 2 0	0 1 0 0	6 4 9 2 0	FT% 2 nd FG% 3PT FT% GM FG%	6 13 % 4 5 15 6 26 % 9	i-5 i-25 i-7 i-19 i-53	100% 52.0% 57.1% 78.9% 49.1% 52.9% 83.3%

							Tech	nical F	-ouls::N
	BOS	ND	Points from	BOS	ND				
Biggest lead	2 (2 nd 17:40)	16 (2 nd 11:22)	Turnovers	12	14	Period	- ⁻		Scoring
Best Scoring Run			Paint				1st	2nd	TOT
	9(2*** 18:58)	11(1** 7:24)		24	22	BOS	29	46	75
Lead Changes		4	Second Chance		14	-00			
Times Tied		0	Fast Breaks	5	11	ND	36	45	81
Time with Lead	01:17	37:12	Bench	32	11	ND	30	40	01



GAME

MARQUETTE, 79 NOTRE DAME, 64

Dec. 11, 2022 Purcell Pavilion (South Bend, IN)

NC	YAA				1:		Mar	que Il Pavi	tte a fon at f	t No	otre	Dar	ne	e Dam	e	Offi	icials:	Lee Ca	issel, James E		dance: 7,
Aarqu	uette - 79		F	ecord: 8																	
				FG	3P	FT		bou		Fo		ΤР	AS	то	ST		ocks	+/-		ing By P	
	. Name		Min	M-A	M-A	M-A			TOT		FD					BS	BA		1 st FG%	14-30	46.7
12	Olivier-Maxer		F 29:0		0-3	6-6	0	2	2	3	5	14	0	1	0	0	0	16	3PT%	2-9	22.2
	Oso Ighodaro		F 32:4		0-0	2-4	7	11	18	1	3	16	3	0	1	0	1	15	FT%	4-8	50
1	Kam Jones		G 35:0		4-12	1-1	2	4	6	0	1	25	2	0	0	1	1	16	2 nd FG%	18-37	48.6
4	Stevie Mitche		G 18:4		0-0	0-1	0	0	0	2	2	6	0	0	0	0	0	4	3PT%	4-14	28.6
11	Tyler Kolek		G 35:0		1-3	0-0	1	3	4	1		11	6	1	1	0	0	15	FT%	5-5	100
	David Joplin		17:2		1-2	0-0	1		2	3	0	5	0	1	1	1	0	11	GM FG%	32-67	47.8
5	Chase Ross		14:4		0-1	0-0	0	1	1	0	0	0	0	0	0	0	0	5	3PT%	6-23	26.1
22	Sean Jones		08:3		0-1	0-0	0	0	0	1	0	2	2	0	0	0	1	-2	FT%	9-13	69.2
21			03:2		0-1	0-1	1	1	2	0	1	0	0	0	0	1	0	-4	Dear	Ball Reb	ounds:
	Caleb Kozins		01:0		0-0	0-0	0	0	0	0	0	0	0	0	0	0	0	-1			
40		e	01:0		0-0	0-0	0	1	1	0	0	0	0	0	0	0	0	0			
41	Jonah Lucas		01:0		0-0	0-0	0	0	0	0	0	0	0	0	0	0	0	0			
42	Michael Kenn	nedy	01:0		0-0	0-0	0	0	0	1	0	0	0	0	0	0	0	0			
	RJ Walson		01:0	0-1	0-0	0-0	0	0	0	0	0	0	0	0	0	0	1	0			
51			00																		
Tear	m		0.10				3	2	5			0		0							
Tear Tota	m			32-67	6-23	9-13	3 15	2 26	5 41	12	16	0 79	13 Te	3	3 ical	3 Foul	4 I s: :N	15 ONE			
Tear Tota Iotre	n als • Dame - 64		F	ecord: 7-	3 3P	FT	15 Re	26 ebou	41 Inds	Fo	uls	79	Т	3 echn	ical	Foul	ls::N	ONE		ing By P	
Tear Tota Notre	n IIS Dame - 64 Name		F	ecord: 7- FG M-A	3 3P M-A	FT M-A	15 Re OR	26 ebou	41 Inds TOT	Fo	uls FD	79 TP	AS	3 echn TO	ical ST	Blo BS	IS::N cks BA	ONE +/-	1 st FG%	10-28	35.7
Tear Tota Notre NO. 14	m Is Dame - 64 Name Nate Laszews		F Min 5 32:3	ecord: 7- FG M-A 7-15	3 3P M-A 3-7	FT M-A 3-4	15 Re OR 3	26 ebou DR 4	41 inds TOT 7	Fo PF	uls FD 5	79 79 20	AS 0	3 echn TO 0	st 0	Foul Blo BS 0	CKS BA	+/- -17	1 st FG% 3PT%	10-28 4-12	35.7 33.3
Tear Tota Notre NO. 14	m als Dame - 64 Name Nate Laszews JJ Starling	(F Min F 32:3 3 32:3	FG M-A 7-15 4-12	3 3P M-A 3-7 2-3	FT M-A 3-4 2-4	15 0R 3 2	26 bou DR 4 2	41 Inds TOT 7 4	Fo PF 1	uls FD 5 2	79 79 20 12	AS 0	3 echn TO 0 2	st 0	Blo BS 0 2	Cks BA 0 1	+/- -17 -13	1 st FG% 3PT% FT%	10-28	35.7 33.3
Tota Tota NO. 14 1 3	m als Dame - 64 Name Nate Laszews JJ Starling Trey Wertz	(F Min 5 32:3 3 32:34 3 29:29	FG M-A 7-15 4-12 5 2-6	3 M-A 3-7 2-3 2-5	FT M-A 3-4 2-4 1-2	15 0R 3 2 0	26 DR 4 2 3	41 Inds TOT 7 4 3	Fo PF 1 1 2	uls FD 5 2 3	79 79 20 12 7	AS 0 1 3	3 echn TO 2 2	ical ST 0 0	Blo BS 0 2 0	IS::N CKS BA 0 1	+/- -17 -13 -14	1 st FG% 3PT%	10-28 4-12	35.7 33.3 62.5
NO. 14 3 5	m als Dame - 64 Name Nate Laszews JJ Starling Trey Wertz Cormac Ryar	((1 (F 32:3 3 32:3 3 29:20 3 25:5	FG M-A 7-15 4-12 5 2-6 2-5	3 M-A 3-7 2-3 2-5 1-4	FT M-A 3-4 2-4 1-2 2-2	15 0R 3 2 0 0	26 DR 4 2 3 3	41 Inds TOT 7 4 3 3	Fo PF 1 1 2 3	uls FD 5 2 3 1	79 79 20 12 7 7	AS 0 1 3 2	3 echn 0 2 2 1	ical ST 0 0 0 0	Blo BS 0 2 0 0	Cks BA 0 1 1 0	+/- -17 -13 -14 -13	1 st FG% 3PT% FT%	10-28 4-12 5-8	35.7 33.3 62.5 48.1
Notre NO. 14 1 3 5 23	m als Dame - 64 Name Nate Laszews JJ Starling Trey Wertz Cormac Ryar Dane Goodwi	0 0 1 0 in 0	F Min 5 32:3 3 33:3 3 33:3 3 3 33:3 3 3 3	ecord: 7- FG M-A 7-15 4-12 6 2-6 2-5 3-8	3 3P M-A 3-7 2-3 2-5 1-4 0-2	FT M-A 3-4 2-4 1-2 2-2 0-0	15 0R 3 2 0 0 0	26 DR 4 2 3 3 2	41 Inds TOT 7 4 3 3 2	Fo PF 1 1 2 3 3	uls FD 5 2 3 1	79 79 20 12 7 7 6	AS 0 1 3 2 4	3 echn 0 2 2 1 2	ical ST 0 0 0 0 0	Blo BS 0 2 0 0 0	Is::N BA 0 1 1 0 1	+/- -17 -13 -14 -13 -16	1 st FG% 3PT% FT% 2 nd FG%	10-28 4-12 5-8 13-27	35.7 33.3 62.5 48.1 46.2
NO. 14 1 3 5 23 2	m Dame - 64 Name Nate Laszews JJ Starling Trey Wertz Cormac Ryam Dane Goodwi Ven-Allen Lub	n (in (sin	F 32:3 32:3 32:3 32:3 32:3 32:3 32:3 32:	ecord: 7- FG M-A 7-15 4-12 2-6 2-6 3-8 2-3	3 3P M-A 3-7 2-3 2-5 1-4 0-2 0-0	FT M-A 3-4 2-4 1-2 2-2 0-0 0-0	15 0R 3 2 0 0 0 2	26 DR 4 2 3 3 2 2	41 Inds TOT 7 4 3 3 2 4	Fo PF 1 2 3 3 4	uls FD 5 2 3 1 1 0	79 79 20 12 7 7 6 4	To AS 0 1 3 2 4 0	3 echn 0 2 2 1 2 0	ical ST 0 0 0 0 0 1	Blo BS 0 2 0 0 0 1	cks BA 0 1 1 0 1 0	+/- -17 -13 -14 -13 -16 -3	1 st FG% 3PT% FT% 2 nd FG% 3PT%	10-28 4-12 5-8 13-27 6-13	35.7 33.3 62.5 48.1 46.2 75
Tear Tota NO. 14 1 3 5 23 2 10	m Dame - 64 Name Nate Laszews JJ Starling Trey Wertz Cormac Ryar Dane Goodwi Ven-Allen Lub Marcus Hamr	n (in (sin	F 32:3 32:3 32:3 29:2 32:5 32:5 32:5 32:5 32:5 32:5 32:5 32	ecord: 7- FG M-A 7-15 4-12 2-6 2-5 3-8 2-3 3-5	3 3P M-A 3-7 2-3 2-5 1-4 0-2 0-0 2-3	FT M-A 3-4 2-4 1-2 2-2 0-0 0-0 0-0 0-0	15 0R 3 2 0 0 0 2 1	26 DR 4 2 3 2 2 3	41 Inds TOT 7 4 3 3 2 4 4 4	Fo PF 1 2 3 3 4 2	uls FD 5 2 3 1 1 0 0	79 79 20 12 7 7 6 4 8	AS 0 1 3 2 4 0 3	3 echn 0 2 2 1 2 1 2 0 1	ical ST 0 0 0 0 0 1 0	Blo BS 0 2 0 0 0 0 1 0	Cks BA 0 1 1 0 1 0 0	+/- -17 -13 -14 -13 -16 -3 -1	1 st FG% 3PT% FT% 2 nd FG% 3PT% FT% GM FG% 3PT%	10-28 4-12 5-8 13-27 6-13 3-4 23-55 10-25	35.7 33.3 62.5 48.1 46.2 75 41.8 40.0
Tear Tota No. 14 1 3 5 23 2 10 25	m als Dame - 64 Nate Laszews JJ Starling Trey Wertz Cormac Ryar Dane Goodwi Ven-Allen Lub Marcus Hamr Matt Zona	n () in () sin mond	F 32:3 32:34 29:20 25:54 36:55 36:55 15:37 23:55 01:37	FG M-A 7-15 4-12 2-6 2-5 3-8 2-3 3-5 0-1	3 3P M-A 3-7 2-3 2-5 1-4 0-2 0-0 2-3 0-1	FT M-A 3-4 2-4 1-2 2-2 0-0 0-0 0-0 0-0 0-0	15 0R 0 3 2 0 0 0 0 2 1 0	26 DR 4 2 3 3 2 2 3 0	41 inds TOT 7 4 3 2 4 4 4 0	Fo PF 1 2 3 3 4 2 0	uls FD 5 2 3 1 1 0 0 0	79 79 20 12 7 7 6 4 8 0	AS 0 1 3 2 4 0 3 0	3 echn 0 2 2 1 2 1 2 0 1 0	ical ST 0 0 0 0 0 1 0 0	Blo BS 0 2 0 0 0 0 1 0 0 0	Cks BA 0 1 1 0 1 0 0 0 0	+/- -17 -13 -14 -13 -16 -3 -1 2	1 st FG% 3PT% FT% 2 nd FG% 3PT% FT% GM FG%	10-28 4-12 5-8 13-27 6-13 3-4 23-55	35.7 33.3 62.5 48.1 46.2 75 41.8 40.0
Tear Tota NO. 14 1 3 5 23 2 10 25 13	m als Dame - 64 Name Nate Laszews JJ Starling Trey Wertz Cormac Ryam Dane Goodwi Ven-Allen Lub Marcus Hamr Matt Zona Dom Campbe	n () in () bin mond	F 32:3 3 32:3 3 29:20 3 25:5 3 36:59 15:31 23:55 01:31 01:0	ecord: 7- FG M-A 7-15 4-12 2-6 2-5 3-8 2-3 3-5 0-1 0-0	3 M-A 3-7 2-3 2-5 1-4 0-2 0-0 2-3 0-1 0-0	FT M-A 3-4 2-4 1-2 2-2 0-0 0-0 0-0 0-0 0-0 0-0 0-0	15 Re OR 3 2 0 0 0 2 1 0 0 0 0 0 0 0 0 0 0 0 0 0	26 bou pr 4 2 3 3 2 2 3 0 1	41 TOT 7 4 3 2 4 4 4 0 1	Fo PF 1 1 2 3 3 4 2 0 0	uls FD 5 2 3 1 1 0 0 0 0	79 79 20 12 7 7 6 4 8 0 0	AS 0 1 3 2 4 0 3 0 0 0	3 echn 0 2 2 1 2 0 1 0 0 0	ical ST 0 0 0 0 0 0 1 0 0 0 0	Blo B 0 2 0 0 0 1 0 1 0 1 0 1	cks BA 0 1 1 0 1 0 0 0 0 0 0 0	+/- -17 -13 -14 -13 -16 -3 -1 2 0	1 st FG% 3PT% FT% 2 nd FG% 3PT% FT% GM FG% 3PT% FT%	10-28 4-12 5-8 13-27 6-13 3-4 23-55 10-25	35.7 33.3 62.5 48.1 46.2 75 41.8 40.0 66.7
Tear Tota NO. 14 1 3 5 23 2 10 25 13 12	m als Dame - 64 Name Nate Laszews JJ Starling Trey Wertz Cormac Ryan Dame Goodwi Ven-Allen Lub Marcus Hamr Matt Zona Dom Campbe Tony Sanders	n () in () bin mond	F 32:3 32:34 29:20 25:54 36:55 36:55 15:37 23:55 01:37	ecord: 7- FG M-A 7-15 4-12 2-6 2-5 3-8 2-3 3-5 0-1 0-0	3 3P M-A 3-7 2-3 2-5 1-4 0-2 0-0 2-3 0-1	FT M-A 3-4 2-4 1-2 2-2 0-0 0-0 0-0 0-0 0-0	15 Re OR 3 2 0 0 0 2 1 0 0 0 0 0 0 0 0 0 0 0 0 0	26 DR 4 2 3 3 2 2 3 0 1 0	41 inds TOT 7 4 3 3 2 4 4 4 0 1 0	Fo PF 1 2 3 3 4 2 0	uls FD 5 2 3 1 1 0 0 0	79 79 20 12 7 7 6 4 8 0 0 0	AS 0 1 3 2 4 0 3 0	3 echn 0 2 2 1 2 2 1 2 0 1 0 0 0 0 0 0	ical ST 0 0 0 0 0 1 0 0	Blo BS 0 2 0 0 0 0 1 0 0 0	Cks BA 0 1 1 0 1 0 0 0 0	+/- -17 -13 -14 -13 -16 -3 -1 2	1 st FG% 3PT% FT% 2 nd FG% 3PT% FT% GM FG% 3PT% FT%	10-28 4-12 5-8 13-27 6-13 3-4 23-55 10-25 8-12	35.7 33.3 62.5 48.1 46.2 75 41.8 40.0 66.7
Tear Tota NO. 14 1 3 5 23 2 10 25 13	m als Dame - 64 Name Nate Laszews JJ Starling Trey Wertz Cormac Ryan Dame Goodwi Ven-Allen Lub Marcus Hamr Matt Zona Dom Campbe Tony Sanders	n () in () bin mond	F 32:3 3 32:3 3 29:20 3 25:5 3 36:59 15:31 23:55 01:31 01:0	ecord: 7- FG M-A 7-15 4-12 2-6 2-5 3-8 2-3 3-5 0-1 0-0	3 M-A 3-7 2-3 2-5 1-4 0-2 0-0 2-3 0-1 0-0	FT M-A 3-4 2-4 1-2 2-2 0-0 0-0 0-0 0-0 0-0 0-0 0-0	15 Re OR 3 2 0 0 0 2 1 0 0 0 0 0 0 0 0 0 0 0 0 0	26 bou pr 4 2 3 3 2 2 3 0 1	41 TOT 7 4 3 2 4 4 4 0 1	Fo PF 1 1 2 3 3 4 2 0 0	uls FD 5 2 3 1 1 0 0 0 0	79 79 20 12 7 7 6 4 8 0 0	AS 0 1 3 2 4 0 3 0 0 0	3 echn 0 2 2 1 2 1 2 0 1 0 0 0	ical ST 0 0 0 0 0 0 1 0 0 0 0 0	Blo B 0 2 0 0 0 1 0 1 0 1 0 1	cks BA 0 1 1 0 1 0 0 0 0 0 0 0 0	+/- -17 -13 -14 -13 -16 -3 -1 2 0	1 st FG% 3PT% FT% 2 nd FG% 3PT% FT% GM FG% 3PT% FT%	10-28 4-12 5-8 13-27 6-13 3-4 23-55 10-25 8-12	35.7 33.3 62.5 48.1 46.2 75 41.8 40.0 66.7
Tear Tota NO. 14 1 3 5 23 2 10 25 13 12	m Dame - 64 Name Nate Laszews JJ Starling Trey Wertz Cormac Ryar Dane Goodwi Ven-Allen Lub Marcus Hamr Matt Zona Dom Campbe Tony Sanders n	n () in () bin mond	F 32:3 3 32:3 3 29:20 3 25:5 3 36:59 15:31 23:55 01:31 01:0	ecord: 7- FG M-A 7-15 4-12 2-6 2-5 3-8 2-3 3-5 0-1 0-0	3 M-A 3-7 2-3 2-5 1-4 0-2 0-0 2-3 0-1 0-0	FT M-A 3-4 2-4 1-2 2-2 0-0 0-0 0-0 0-0 0-0 0-0 0-0 0-0	15 Re OR 3 2 0 0 0 2 1 0 0 0 0 0 0 0 0 0 0 0 0 0	26 DR 4 2 3 3 2 2 3 0 1 0	41 inds TOT 7 4 3 3 2 4 4 4 0 1 0	Fo PF 1 1 2 3 3 4 2 0 0	uls FD 5 2 3 1 1 0 0 0 0	79 79 20 12 7 7 6 4 8 0 0 0	AS 0 1 3 2 4 0 3 0 0 0	3 echn 0 2 2 1 2 2 1 2 0 1 0 0 0 0 0 0	ical ST 0 0 0 0 0 0 1 0 0 0 0 0	Blo B 0 2 0 0 0 1 0 1 0 1 0 1	cks BA 0 1 1 0 1 0 0 0 0 0 0 0 0	+/- -17 -13 -14 -13 -16 -3 -1 2 0	1 st FG% 3PT% FT% 2 nd FG% 3PT% FT% GM FG% 3PT% FT%	10-28 4-12 5-8 13-27 6-13 3-4 23-55 10-25 8-12	35.7 33.3 62.5 48.1 46.2 75 41.8 40.0 66.7
Tear Tota Notre 14 1 3 5 23 2 10 25 13 12 Tear	m Dame - 64 Name Nate Laszews JJ Starling Trey Wertz Cormac Ryar Dane Goodwi Ven-Allen Lub Marcus Hamr Matt Zona Dom Campbe Tony Sanders n	n () in () bin mond	F 32:3 3 32:3 3 29:20 3 25:5 3 36:59 15:31 23:55 01:31 01:0	ecord: 7- FG M-A 7-15 2-5 3-8 2-3 3-5 0-1 0-0 0-0	3 M-A 3-7 2-3 2-5 1-4 0-2 0-0 2-3 0-1 0-0 0-0 0-0	FT M-A 3-4 2-4 1-2 2-2 0-0 0-0 0-0 0-0 0-0 0-0 0-0 0-0	15 Re 0R 3 2 0 0 0 2 1 0 0 0 1 1	26 bou DR 4 2 3 3 2 2 3 0 1 0 3 3	41 inds TOT 7 4 3 3 2 4 4 4 0 1 0 4	Fo PF 1 1 2 3 3 4 2 0 0 0 0	uls FD 5 2 3 1 1 0 0 0 0 0	79 79 20 12 7 7 6 4 8 0 0 0 0 0	AS 0 1 3 2 4 0 3 0 0 0 0 13	3 echn 0 2 2 1 2 2 1 2 0 1 0 0 0 0 2 10	ST 0 0 0 0 0 0 0 0 0 0 0 1 0 0 0 0 1	Blo BS 0 2 0 0 0 1 0 1 0 1 0 4	IS::N CKS BA 0 1 1 0 1 0 0 0 0 0 0 0 0 0 3	+/- -17 -13 -14 -13 -16 -3 -1 2 0 0	1 st FG% 3PT% FT% 2 nd FG% 3PT% FT% GM FG% 3PT% FT%	10-28 4-12 5-8 13-27 6-13 3-4 23-55 10-25 8-12	35.7 33.3 62.5 48.1 46.2 75 41.8 40.0 66.7
Tear Tota No. 14 1 3 5 23 2 10 25 13 12 Tear Tota	m Is Dame - 64 Name J. Starling Tray Wertz Cormac Ryar Dane Goodbw Ven-Allen Lub Marcus Hamm Marcus	(n (in (in (in (mond ell s Jr. MARQ	F Min 5 32:3 3 32:3 3 3 32:3 3 3 3 3 3 3 3 3 3 3 3 3 3 3 3 3 3 3	ecord: 7- FG M-A 7-15 4-12 2-6 2-5 3-5 0-1 0-0 0-0 23-55 D	3 M-A 3-7 2-3 2-5 1-4 0-2 0-0 2-3 0-1 0-0 0-0 0-0	FT M-A 3-4 2-4 1-2 2-2 2-2 0-0 0-0 0-0 0-0 0-0 0-0 0-0 0	15 Re 0R 3 2 0 0 0 2 1 0 0 0 1 1	26 DR 4 2 3 3 2 2 3 0 1 0 3 23	41 inds TOT 7 4 3 3 2 4 4 4 0 1 0 4	Fo PF 1 1 2 3 3 4 2 0 0 0 0	uls FD 5 2 3 1 1 0 0 0 0 0 12	79 79 20 12 7 7 6 4 8 0 0 0 0 64	AS 0 1 3 2 4 0 3 0 0 0 13 To	3 echn 0 2 2 1 2 0 1 0 0 0 0 2 10 0 0 0 2 10 0 0 0	ical ST 0 0 0 0 0 0 0 0 0 0 0 0 1 0 0 0 1 1 0 0 0 1 0 0 0 1 0 0 0 1 0	Blo BS 0 2 0 0 0 1 0 1 0 1 0 4 Foul	Is::N BA 0 1 1 0 1 0 0 0 0 0 0 0 0 0 0 1 5 ::N	+/- -17 -13 -14 -13 -16 -3 -1 2 0 0	1 st FG% 3PT% FT% 2 nd FG% 3PT% FT% GM FG% 3PT% FT%	10-28 4-12 5-8 13-27 6-13 3-4 23-55 10-25 8-12	35.7 33.3 62.5 48.1 46.2 75 41.8 40.0 66.7
Tear Tota No. 14 1 3 5 23 2 10 25 13 12 Tear Tota	m Dame - 64 Name Nate Laszews JJ Starling Trey Wertz Cormac Ryar Dane Goodwi Ven-Allen Lub Marcus Hamr Matt Zona Dom Campbe Tony Sanders n	((in (bin (mond ell s Jr.	F Min 5 32:3 3 32:3 3 3 32:3 3 3 3 3 3 3 3 3 3 3 3 3 3 3 3 3 3 3	ecord: 7- FG M-A 7-15 4-12 2-6 2-5 3-5 0-1 0-0 0-0 23-55 D	3 3-7 2-3 2-5 1-4 0-2 0-0 2-3 0-1 0-0 0-0 10-25	FT M-A 3-4 1-2 2-2 2-2 0-0 0-0 0-0 0-0 0-0 0-0 0-0 8-12	15 Re 0R 3 2 0 0 0 2 1 0 0 0 1 1	26 DR 4 2 3 3 2 2 3 0 1 0 3 2 3 0 1 0 3 2 3 0 1 0 3 2 3 0 1 1 0 8 3 2 3 0 1 1 1 1 1 1 1 1 1 1 1 1 1 1 1 1 1 1	41 inds TOT 7 4 3 2 4 4 0 1 0 4 32	Fo PF 1 1 2 3 3 4 2 0 0 0 16	uls FD 5 2 3 1 1 0 0 0 0 0 12	79 79 20 12 7 7 6 4 8 0 0 0 0 64	AS 0 1 3 2 4 0 3 0 0 0 0 13	3 echn 0 2 2 1 2 0 1 0 0 0 2 10 0 0 0 2 10 echn 7 Per	ical ST 0 0 0 0 0 0 0 0 0 0 0 0 0 0 0 0 0 0	Foul BIO BS 0 2 0 0 0 0 1 0 0 1 0 1 0 4 Foul Score	IS::N BA 0 1 1 0 0 0 0 0 0 0 0 0 0 0 0 0 0 0 0	+/- -17 -13 -14 -13 -16 -3 -1 2 0 0	1 st FG% 3PT% FT% 2 nd FG% 3PT% FT% GM FG% 3PT% FT%	10-28 4-12 5-8 13-27 6-13 3-4 23-55 10-25 8-12	35.7 33.3 62.5 48.1 46.2 75 41.8 40.0 66.7
Tear Tota NO. 14 1 3 5 23 2 10 25 13 12 Tear Tota Bigg	m Is Dame - 64 Name J. Starling Tray Wertz Cormac Ryar Dane Goodbw Ven-Allen Lub Marcus Hamm Marcus	(n (in ())))))))))))))))))))))))))))))))))))	F Min 5 32:3 3 32:3 3 3 32:3 3 3 3 3 3 3 3 3 3 3 3 3 3 3 3 3 3 3	ecord: 7- FG M-A 7-15 4-12 2-6 2-5 2-5 3-5 0-1 0-0 23-55 D 12:25)	3 3P M-A 3-7 2-3 2-5 1-4 0-2 0-0 2-3 0-1 0-0 0-0 10-25 Points	FT M-A 3-4 1-2 2-2 2-2 0-0 0-0 0-0 0-0 0-0 0-0 0-0 8-12	15 Re 0R 3 2 0 0 0 2 1 0 0 0 1 1	26 DR 4 2 3 3 2 2 3 0 1 0 3 23 MAA	41 inds Tot 7 4 3 2 4 4 0 1 0 4 32 RQ	Fo PF 1 1 2 3 3 4 2 0 0 0 0 0 1 6	uls FD 5 2 3 1 1 0 0 0 0 0 12	79 79 20 12 7 7 6 4 8 0 0 0 0 0 64 8 Peric	AS 0 1 3 2 4 0 3 0 0 0 13 To od by	3 echn 0 2 2 1 2 0 1 0 0 0 2 10 2 10 echn 10 echn 10 10 10 10 10 10 10 10 10 10 10 10 10	ST 0 0 0 0 0 1 0 0 0 0 0 0 1 0 0 0 0 1 0 0 0 1 0 0 0 0 1 0 0 0 0 0 1 0	Foul BIO BS 0 2 0 0 0 0 1 0 0 1 0 1 0 4 Foul Score I Tri	IS::N CKS BA 0 1 1 0 1 0 0 0 0 0 0 0 0 0 0 0 0 0	+/- -17 -13 -14 -13 -16 -3 -1 2 0 0	1 st FG% 3PT% FT% 2 nd FG% 3PT% FT% GM FG% 3PT% FT%	10-28 4-12 5-8 13-27 6-13 3-4 23-55 10-25 8-12	35.7 33.3 62.5 48.1 46.2 75 41.8 40.0 66.7
Tear Tota NO. 14 1 3 23 2 5 13 25 13 12 25 13 12 12 Tear Tota Bigg Best	m is Dame - 64 Name Nate Laszews JJ Stating Trey Wertz Cormac Ryar Dame Goodwi Ven-Allen Lub Marcus Hamr Mart Dan Dom Campbe Tomy Sanders m is set lead	(n (in (in (in (in (in (s Jr. MARQ 20 (2 nd 2:57)	F Min 32:3 32:3 3 32:3 3 25:5 3 6:53 15:33 23:53 01:37 01:07 00:24 01:07 3 (1 st) 8(2 nd) 8(2 nd)	ecord: 7- FG M-A 7-15 4-12 2-6 2-5 2-5 3-5 0-1 0-0 23-55 D 12:25)	3 3P M-A 3-7 2-3 2-5 1-4 0-2 2-3 0-1 0-0 0-0 10-25 Points Turno	FT M-A 3-4 2-4 1-2 2-2 0-0 0-0 0-0 0-0 0-0 0-0 0-0 0-0 0	15 0R 0 0 0 0 0 0 0 0 0 0 0 0 0	26 DR 4 2 3 3 2 2 3 0 1 0 3 23 MAA	41 TOT 7 4 3 2 4 4 0 1 0 4 32 RQ 0	Fo PF 1 1 2 3 3 4 2 0 0 0 0 0 16 ND 7	uls FD 5 2 3 1 1 0 0 0 0 0 12	79 79 20 12 7 7 6 4 8 0 0 0 0 64	AS 0 1 3 2 4 0 3 0 0 0 13 To od by	3 echn 0 2 2 1 2 0 1 0 0 0 2 10 0 0 0 2 10 echn 7 Per	ical ST 0 0 0 0 0 0 0 0 0 0 0 0 0 0 0 0 0 0	Foul BIO BS 0 2 0 0 0 0 1 0 0 1 0 1 0 4 Foul Score I Tri	IS::N BA 0 1 1 0 0 0 0 0 0 0 0 0 0 0 0 0 0 0 0	+/- -17 -13 -14 -13 -16 -3 -1 2 0 0	1 st FG% 3PT% FT% 2 nd FG% 3PT% FT% GM FG% 3PT% FT%	10-28 4-12 5-8 13-27 6-13 3-4 23-55 10-25 8-12	35.7 33.3 62.5 48.1 46.2 75 41.8 40.0 66.7
NO. 14 14 1 23 2 10 25 13 12 Tear Tota Bigg Best Leac	m Is Dame - 64 Nate Laszewi J Starling Trey Wertz Cormac Ryar Dane Goodwi Ven - Allen Lut Marcus Ham Matz Zona Dom Campbe Tony Sanders m Is Section Sanders m Is Section Sanders Matz Loba Sanders Matz Loba Sanders Matz Loba Sanders	() () () () () () () () () ()	Min 32:3 32:3 32:3 32:3 32:3 32:3 32:3 32:3 32:3 30:3 30:3 30:3 30:3 10:0 00:20 N 3(1 st) 8(2 nd)	ecord: 7- FG M-A 7-15 4-12 2-6 2-5 2-5 3-5 0-1 0-0 23-55 D 12:25)	3 3P M-A 3-7 2-3 2-5 1-4 0-2 2-3 2-5 1-4 0-2 0-0 0-0 0-0 0-0 10-25 Points Turno Paint	FT M-A 3-4 2-4 1-2 2-2 0-0 0-0 0-0 0-0 0-0 0-0 0-0 0-0 0	15 0R 0 0 0 0 0 0 0 0 0 0 0 0 0	26 26 DR 4 2 3 2 3 2 2 3 0 1 0 3 23 MAA 5 5 2 2	41 TOT 7 4 3 2 4 4 0 1 0 4 32 RQ 0 60	Fo PF 1 1 2 3 3 4 2 0 0 0 0 0 1 16 ND 7 22	uls FD 5 2 3 1 1 0 0 0 0 0 12	79 79 20 12 7 7 6 4 8 0 0 0 0 0 64 8 Peric	AS 0 1 3 2 4 0 3 0 0 0 13 13 To od by RQ	3 echn 0 2 2 1 2 0 1 0 0 0 2 10 2 10 echn 10 echn 10 10 10 10 10 10 10 10 10 10 10 10 10	ST 0 0 0 0 0 1 0 0 0 0 0 0 1 0 0 0 0 1 0 0 0 1 0 0 0 0 1 0 0 0 0 0 1 0	Bio BS 0 2 0 0 2 0 0 1 0 4 Foul 5 5 1 1 7 7	IS::N CKS BA 0 1 1 0 1 0 0 0 0 0 0 0 0 0 0 0 0 0	+/- -17 -13 -14 -13 -16 -3 -1 2 0 0	1 st FG% 3PT% FT% 2 nd FG% 3PT% FT% GM FG% 3PT% FT%	10-28 4-12 5-8 13-27 6-13 3-4 23-55 10-25 8-12	35.7 33.3 62.5 48.1 46.2 75 41.8 40.0 66.7

		M	מייח	רים	AMI		Ω										ш			1	NOT	יחדי	лл	M	. 70)
		INI	UIR	с и	AM	5, 0	6										jame			1	IUN.	ΓL	IJА		i, /G	1
		GF	CORC	AΤΕ	77												Ρi	E 7.		F	LOF	חזג	AS	TA'	TE '	73
			10110	5111	, , ,												ن			-			110	,	т <u>ш</u> ,	/0
ec. 18, 2022																		21, 2022								
ate Farm Aren	a (Atlant	a, GA)															Dona	ld L Tuck	er Center	(Talla	hass	ee,	FL)			
					0	tficial E	asketbal	Box Sci	ore - F	inal						ime: 5:31 PN								Of	ficial Ba	asketb
							e Dam									uration: 1:47 dance: 3,087									otre Da	
NCAA							2 State Fa 22-23 Mer			ta							NC	744						12/21/	22 Donal 2022-2	
													Officials: Ter	y Oglesby, Ton	y Greene,	Ron Groover										
lotre Dame - 62		Rec	FG	4 3P	FT	Rebo	undo	Fouls		-	-	DI	ocks	Chast	ng By P	and and	Notre	Dame - 72		_	Record:			FT	Rebou	ndo
NO. Name		Min	M-A	M-A				PF FD	TP	AS	TO S	T BS		1 st FG%	14-27	51.9%	NO.	Name		Mi					RDR	
14 Nate Laszews	ki F	33:47	7-10	4-7	2-2	0 4	4	3 6	20	2	1	1 1	0 -12	3PT%	7-13	53.8%	14	Nate Laszer	vski	F 34:0	03 5-	7 2	2-4 (0-0) 6	6
1 JJ Starling	G		6-14	2-5		0 3		2 1	14	1		2 0	2 -11	FT%	1-1	100%	1	JJ Starling		G 32:2			2-3 4	4-4 (3	3
3 Trey Wertz	G		2-5	1-3		0 2		22	6			3 0	0 -8	2 nd FG%	9-27	33.3%		Trey Wertz		G 30:0				1-2 (2
5 Cormac Ryan	0		5-9	3-5		1 5		1 2	15			1 0	0 -14	3PT%	4-10	40.0%		Cormac Ry		G 37:				2-3 (6
 23 Dane Goodwin 2 Ven-Allen Lubi 			1-7	1-2		1 2		5 0	3			0 0	0 -6	FT%	4-5	80%		Dane Good		G 37:0				0-0		3
2 Ven-Allen Lubi 10 Marcus Hamm		18:02	1-5 1-3	0-1		2 2		2 0 2 0	2			0 2	0 -18	GM FG%	23-54	42.6%		Ven-Allen Li Marcus Har		17:0				0-0 4 0-0 0		6
13 Dom Campbel		02:32	0-1	0-0		0 0		2 0	2			0 0	0 -1	3PT% FT%	11-23 5-6	47.8% 83.3%	Tear		nmona	113	20 20	5 1	1-3 (J=0 (-	1
25 Matt Zona		01:32	0-0	0-0		0 0		0 0	0	0		0 0	0 2			ounds: 0. 0	Tota				28-	55 9	-19 7			28
Team					1	1 0			0	-	0		·	Deud	Dunnico	001103.0,0	1018	113			20	55 5	-13	-5	/ 20	20
Totals			23-54	11-2	3 5-6	5 20) 25	18 11	62	12	15	7 4	3 -15				Florid	da State - 73			Record:		(0.1)			
																	 FIORIC									
										Τe	chnie	cal Fo	IS::NONE											FT	Rebo	unds
ìeorgia - 77		Rec	ord: 8-3	3						Te	chnie	cal Fo	uls::NONE				NO.	Name		Mir	FC	G 3	P	FT M-A	Reboi OR DR	
			FG	3P	FT		ounds	Fouls	ТР	1		ет В	ocks		ing By P		3	Cameron Co		Mir F 31:0	FC n м-л)5 8-1	G 3 A M- 13 0-	P I-A I	M-A 2-2	OR DR	7 TOT
NO. Name	inder	Min	FG M-A	3P M-A	M-A	OR E	R TOT	PF FD		AS	то	ST B	locks BA +/-	1 st FG%	15-30	50.0%	3 1	Cameron Co Jalen Warle		Mir F 31:0 G 33:4	FC м-Л 05 8-1 42 4-5	3 3 A M 13 0- 5 0-	P +A 1 +2 2	M-A 2-2 1-1	OR DR 2 5 2 1	7 TOT 7 3
NO. Name 12 Matthew-Alexa Moncrieffe	F	Min 29:07	FG M-A 6-6	3P M-A 0-0	м-а 3-4	OR E	ов тот 3 4	PF FD 2 4	15	AS 2	TO	ST B 8	locks s BA +/- 0 8				3 1 4	Cameron Co	/	Mir F 31:0	FC M-J 05 8-1 42 4-5 16 6-1	3 3 A M- 13 0- 5 0- 13 2-	P +A 1 +2 : +0 -7 -	M-A 2-2	OR DR	7 7 3 2
NO. Name 12 Matthew-Alexa Moncrieffe 23 Braelen Bridge	s C	Min 29:07 18:13	FG M-A 6-6 9-9	3P M-A 0-0 0-0	M-A 3-4 0-1	OR [оя тот 3 4 5 6	PF FD 2 4 1 2	15 18	AS 2	TO	ST B 2 0 0 0	юска в ва +/- 0 8 0 12	1 st FG% 3PT%	15-30 2-8	50.0% 25.0%	3 1 4 22	Cameron Co Jalen Warley Caleb Mills	/ Jr.	Mir F 31:0 G 33:4 G 38:4	FC M-J 05 8-1 42 4-5 16 6-1 32 3-1	G 3 A M 13 0- 5 0- 13 2- 11 2-	⊷2 : ⊷2 : ⊷7 . ⊷8 0	M-A 2-2 1-1 4-4	OR DR 2 5 2 1 0 2	7 3 2 3
NO. Name 12 Matthew-Alexa Moncrieffe 23 Braelen Bridge 0 Terry Roberts	s C	Min 29:07 18:13 27:53	FG M-A 6-6 9-9 4-10	3P M-A 0-0 2-4	M-A 3-4 0-1 0-0	OR E 1 1 0	OR TOT 3 4 5 6 1 1	PF FD 2 4 1 2 1 0	15 18 10	AS 2 1 5	TO 2 4 3	ST B B 2 0 3 1	0 8 0 12 1 22	1 st FG% 3PT% FT%	15-30 2-8 9-11	50.0% 25.0% 81.8%	3 1 4 22 35	Cameron Co Jalen Warler Caleb Mills Darin Green	/ Jr. weland	Min F 31:0 G 33:4 G 38:4 G 38:3	FC M-J D5 8-1 42 4-5 16 6-1 32 3-1 34 6-1	G 3 A M 13 0- 5 0- 13 2- 11 2- 14 3- 0 0-	+A +2 : +0 - +8 +4 -0	M-A 2-2 1-1 4-4 0-0	OR DR 2 5 2 1 0 2 0 3	7 3 2 3 0 12
NO. Name 12 Matthew-Alexa Moncrieffe 23 Braelen Bridge 0 Terry Roberts 3 Kario Oquendo	s () 0 ()	Min 29:07 18:13 27:53 22:09	FG M-A 6-6 9-9 4-10 1-6	3P M-A 0-0 2-4 0-2	M-A 3-4 0-1 0-0 5-6	OR E 1 1 0	OR TOT 3 4 5 6 1 1 1 2	PF FD 2 4 1 2 1 0 0 4	15 18 10 7	AS 2 1 5 0	TO 2 4 3 1	ST B 8 2 0 0 0 3 1 0 0	locks BA +/- 0 8 0 12 1 22 0 -7	1 st FG% 3PT% FT% 2 nd FG% 3PT% FT%	15-30 2-8 9-11 12-24 2-9 10-11	50.0% 25.0% 81.8% 50.0% 22.2% 90.9%	3 1 4 22 35 0 5	Cameron Co Jalen Warle Caleb Mills Darin Green Matthew Cle Chandler Ja De'Ante Gre	/ Jr. iveland ckson	Min F 31:0 G 33:4 G 38:4 G 38:3 G 34:3 06:1 06:4	FG M-J 05 8-1 12 4-5 16 6-1 32 3-1 34 6-1 18 0-0 18 0-0	G 3 A M- 13 0- 5 0- 13 2- 11 2- 14 3- 0 0- 0 0- 0 0-	HA I HA I H2 : H0 · H0 ·	M-A 2-2 1-1 4-4 0-0 4-5 0-0 0-0	OR DR 2 5 2 1 0 2 0 3 2 10 0 0 0 0 0 0	7 3 2 3 0 12 0
NO. Name 12 Matthew-Alexa Moncrieffe 23 Braelen Bridge 0 Terry Roberts 3 Kario Oquendo 13 Mardrez McBr	s C G ide C	Min 29:07 18:13 27:53 22:09 14:37	FG M-A 6-6 9-9 4-10 1-6 0-4	3P M-A 0-0 2-4 0-2 0-2	M-A 3-4 0-1 0-0 5-6 0-0	OR E 1 0 1 0	OR TOT 3 4 5 6 1 1 1 2	PF FD 2 4 1 2 1 0 0 4 0 0	15 18 10 7 0	AS 2 1 5 0 1	TO 2 4 3 1 0	ST B B 2 0 0 0 3 1 0 0 0 0 0 0	locks +/- 0 8 0 12 1 22 0 -7 1 -5	1 st FG% 3PT% FT% 2 nd FG% 3PT% FT% GM FG%	15-30 2-8 9-11 12-24 2-9 10-11 27-54	50.0% 25.0% 81.8% 50.0% 22.2% 90.9% 50.0%	3 1 4 22 35 0 5 12	Cameron Co Jalen Warle Caleb Mills Darin Green Matthew Cle Chandler Ja De'Ante Gree Tom House	/ Jr. weland ckson en	Min F 31:0 G 33:4 G 38:4 G 38:3 G 34:3 06:1 06:4 08:0	FC M-J 05 8-1 12 4-5 16 6-1 32 3-1 34 6-1 18 0-0 18 0-0 18 0-0	G S A M- I3 0- I3 2- I3 2- I1 2- I4 3- 0 0- 0 0- 11 0-	P A -2 -7 -7 -4 -0 -0 -0 -0 -1	M-A 2-2 1-1 4-4 0-0 4-5 0-0 0-0 1-2	OR DR 2 5 2 1 0 2 0 3 2 10 0 0 0 0 0 0 0 0	7 3 2 3 0 12 0 0 0
NO. Name 12 Matthew-Alexa Moncrieffe 23 Braelen Bridge 0 Terry Roberts 3 Kario Oquendo	s C G ide C	Min 29:07 18:13 27:53 22:09	FG M-A 6-6 9-9 4-10 1-6	3P M-A 0-0 2-4 0-2	M-A 3-4 0-1 0-0 5-6	0R E 1 0 1 0 0 0	OR TOT 3 4 5 6 1 1 1 2 1 1	PF FD 2 4 1 2 1 0 0 4	15 18 10 7	AS 2 1 5 0	TO 2 4 3 1 0 0	ST B 8 2 0 0 0 3 1 0 0	locks +/- 0 8 0 12 1 22 0 -7 1 -5 0 -4	1 st FG% 3PT% FT% 2 nd FG% 3PT% FT% GM FG% 3PT%	15-30 2-8 9-11 12-24 2-9 10-11 27-54 4-17	50.0% 25.0% 81.8% 50.0% 22.2% 90.9% 50.0% 23.5%	3 1 4 22 35 0 5 12 51	Cameron Ce Jalen Warle Caleb Mills Darin Green Matthew Cle Chandler Ja De'Ante Gre Tom House Sola Adebis	/ Jr. weland ckson en	Min F 31:0 G 33:4 G 38:4 G 38:3 G 34:3 06:1 06:4	FC M-J 05 8-1 12 4-5 16 6-1 32 3-1 34 6-1 18 0-0 18 0-0 18 0-0	G S A M- I3 0- I3 2- I3 2- I1 2- I4 3- 0 0- 0 0- 11 0-	P A -2 -7 -7 -4 -0 -0 -0 -0 -1	M-A 2-2 1-1 4-4 0-0 4-5 0-0 0-0	OR DR 2 5 2 1 0 2 0 3 2 10 0 0 0 0	7 3 2 3 0 12 0 0 0 0 0
NO. Name 12 Matthew-Alexa Moncrieffe 23 Braelen Bridge 0 Terry Roberts 3 Kario Oquendc 13 Mardrez McBr 5 Frank Anselem	ide G	Min 29:07 18:13 27:53 22:09 14:37 13:00	FG M-A 6-6 9-9 4-10 1-6 0-4 0-0	3P M-A 0-0 2-4 0-2 0-2 0-2 0-0	M-A 3-4 0-1 0-0 5-6 0-0 0-0	0R E 1 1 0 1 0 0 0	OR TOT 3 4 5 6 1 1 1 2 1 1 1 1 1 1	PF FD 2 4 1 2 1 0 0 4 0 0 0 0	15 18 10 7 0 0	AS 2 1 5 0 1 0	TO 2 4 3 1 0 0 1	ST B 2 0 0 0 3 1 0 0 0 0 0 0 0 2	locks +/- 0 8 0 12 1 22 0 -7 1 -5 0 -4 0 2	1 st FG% 3PT% FT% 2 nd FG% 3PT% FT% GM FG% 3PT% FT%	15-30 2-8 9-11 12-24 2-9 10-11 27-54 4-17 19-22	50.0% 25.0% 81.8% 50.0% 22.2% 90.9% 50.0% 23.5% 86.4%	3 1 4 22 35 0 5 12 51 Tear	Cameron Cc Jalen Warley Caleb Mills Darin Green Matthew Cle Chandler Ja De'Ante Gre Tom House Sola Adebis m	/ Jr. weland ckson en	Min F 31:0 G 33:4 G 38:4 G 38:3 G 34:3 06:1 06:4 08:0	FC M-J D5 8-1 42 4-5 46 6-1 32 3-1 34 6-1 88 0-0 48 0-0 08 0-1 07 0-0	G S S A M M 13 0 5 13 2 1 13 2 1 14 3 0 0 0 0 11 0 0 0 0 0 0 0 0	P +A +2 +0 -7 -8 -4 -0 -0 -0 -1 +0 +0 -0 -1 +0 -0 -1 -0 -1 -0 -1 -1 -1 -1 -1 -1 -1 -1 -1 -1	M-A 2-2 1-1 4-4 0-0 4-5 0-0 0-0 1-2 0-0	OR DR 2 5 2 1 0 2 0 3 2 10 0 0 0 0 0 0 0 0 0 0 1 1	7 3 2 3 2 3 12 0 12 0 0 0 0 0 0 2
NO. Name 12 Matthew-Alexa Moncrieffe 23 Braelen Bridge 0 Terry Roberts 3 Kario Oquendc 13 Mardrez McBr 5 Frank Anselen 11 Justin Hill 1 Jabri Abdur-Re 2 KyeRon Lindsa	F s C c c c c c c c c c c c c c c c c c c c	Min 29:07 18:13 27:53 22:09 14:37 13:00 18:55 25:23 09:45	FG M-A 6-6 9-9 4-10 1-6 0-4 0-0 2-3 3-8 2-4	3P M-A 0-0 2-4 0-2 0-2 0-2 0-0 1-2 1-4 0-0	M-A 3-4 0-1 0-0 5-6 0-0 0-0 4-4 5-5 0-0	OR 1 1 0 1 0 0 0 3 2	NR TOT 3 4 5 6 1 1 1 2 1 1 3 3 8 11 1 3	PF FD 2 4 1 2 1 2 1 0 0 4 0 0 1 3 3 3 0 0	15 18 10 7 0 9 12 4	AS 2 1 5 0 1 0 4 1 0 4 1 0	TO 2 4 3 1 0 0 1 1 1 0	ST B B 2 0 0 0 3 1 0 0 0 0 0 0 0 0 0 2 1 0 0 0 1 0	locks +/- 0 8 0 12 1 22 0 -7 1 -5 0 -4 0 2 1 20	1 st FG% 3PT% FT% 2 nd FG% 3PT% FT% GM FG% 3PT% FT%	15-30 2-8 9-11 12-24 2-9 10-11 27-54 4-17 19-22	50.0% 25.0% 81.8% 50.0% 22.2% 90.9% 50.0% 23.5%	3 1 4 22 35 0 5 12 51	Cameron Cc Jalen Warley Caleb Mills Darin Green Matthew Cle Chandler Ja De'Ante Gre Tom House Sola Adebis m	/ Jr. weland ckson en	Min F 31:0 G 33:4 G 38:4 G 38:3 G 34:3 06:1 06:4 08:0	FC M-J D5 8-1 42 4-5 46 6-1 32 3-1 34 6-1 88 0-0 48 0-0 08 0-1 07 0-0	G S A M- I3 0- I3 2- I3 2- I1 2- I4 3- 0 0- 0 0- 11 0-	P +A +2 +0 -7 -8 -4 -0 -0 -0 -1 +0 +0 -0 -1 +0 -0 -1 -0 -1 -0 -1 -1 -1 -1 -1 -1 -1 -1 -1 -1	M-A 2-2 1-1 4-4 0-0 4-5 0-0 0-0 1-2	OR DR 2 5 2 1 0 2 0 3 2 10 0 0 0 0 0 0 0 0	7 3 2 3 2 3 2 3 0 12 0 0 0 0 0 0 0 2
NO. Name 12 Matthew-Alexa Monorieffe 23 Braelen Bridge 0 Terry Roberts 3 Kario Oquendo 13 Mardrez McBr 5 Frank Anselen 11 Justin Hill 1 Jabri Abdur-Ra 2 KyeRon Lindsa 4 Jusaun Holt	F s C c c c c c c c c c c c c c c c c c c c	Min 29:07 18:13 27:53 22:09 14:37 13:00 18:55 25:23 09:45 14:23	FG M-A 6-6 9-9 4-10 1-6 0-4 0-0 2-3 3-8 2-4 0-3	3P M-A 0-0 2-4 0-2 0-2 0-0 1-2 1-4 0-0 0-2	M-A 3-4 0-1 0-0 5-6 0-0 0-0 4-4 5-5 0-0 0-0	OR 1 1 0 1 0 0 0 3 2 0	NR TOT 3 4 5 6 1 1 1 2 1 1 3 3 8 11 1 3 2 2	PF FD 2 4 1 2 1 0 0 4 0 0 1 3 3 3 0 0 2 1	15 18 10 7 0 0 9 12 4 0	AS 2 1 5 0 1 0 4 1 0 0 0	TO 2 4 3 1 0 0 1 1 0 0 0	ST 8 8 2 0 0 0 3 1 0 0 0 0 0 0 2 1 0 0 0 1 0 0 0 0 0 0 0 0 0 0 0 0 0 0 0	locks +/- 0 8 0 12 1 22 0 -7 1 -5 0 -4 0 2 1 20 1 8 0 15	1 st FG% 3PT% FT% 2 nd FG% 3PT% FT% GM FG% 3PT% FT%	15-30 2-8 9-11 12-24 2-9 10-11 27-54 4-17 19-22	50.0% 25.0% 81.8% 50.0% 22.2% 90.9% 50.0% 23.5% 86.4%	3 1 4 22 35 0 5 12 51 Tear	Cameron Cc Jalen Warley Caleb Mills Darin Green Matthew Cle Chandler Ja De'Ante Gre Tom House Sola Adebis m	/ Jr. iveland ckson en	Min G 33:4 G 38:4 G 38:3 G 34:3 06:1 06:4 08:0 02:0	FC M-J D5 8-1 42 4-5 46 6-1 32 3-1 34 6-1 88 0-0 18 0-0 18 0-0 18 0-1 07 0-0 27-5	G S S A M M 13 0 5 13 2 1 13 2 1 14 3 0 0 0 0 11 0 0 0 0 0 0 0 0	P +A +2 +0 -7 -8 -4 -0 -0 -0 -1 +0 +0 -0 -1 +0 -0 -1 -0 -1 -0 -1 -1 -1 -1 -1 -1 -1 -1 -1 -1	M-A 2-2 1-1 4-4 0-0 4-5 0-0 0-0 1-2 0-0	OR DR 2 5 2 1 0 2 0 3 2 10 0 0 0 0 0 0 0 0 0 0 1 1	7 3 2 3 2 3 12 0 12 0 0 0 0 0 0 2
NO. Name 12 Matthew-Alexa Moncrieffe 23 Braelen Bridge 0 Terry Roberts 3 Kario Quendc 13 Mardrez McBr 5 Frank Anselem 11 Justin Hill 1 Jabri Abdur-Re 2 KyeRon Lindsz 4 Jusaun Holt 15 Jaliyn Ingram	F s C c c c c c c c c c c c c c c c c c c c	Min 29:07 18:13 27:53 22:09 14:37 13:00 18:55 25:23 09:45	FG M-A 6-6 9-9 4-10 1-6 0-4 0-0 2-3 3-8 2-4	3P M-A 0-0 2-4 0-2 0-2 0-2 0-0 1-2 1-4 0-0	M-A 3-4 0-1 0-0 5-6 0-0 0-0 4-4 5-5 0-0	OR 1 1 0 1 0 0 0 3 2 0 0	NR TOT 3 4 5 6 1 1 1 2 1 1 3 3 8 11 1 3 2 2 1 1	PF FD 2 4 1 2 1 2 1 0 0 4 0 0 1 3 3 3 0 0	15 18 10 7 0 9 12 4 0 2	AS 2 1 5 0 1 0 4 1 0 4 1 0	TO 2 4 3 1 0 0 1 1 0 0 1 1 0 1	ST B B 2 0 0 0 3 1 0 0 0 0 0 0 0 0 0 2 1 0 0 0 1 0	locks +/- 0 8 0 12 1 22 0 -7 1 -5 0 -4 0 2 1 20 1 8 0 15	1 st FG% 3PT% FT% 2 nd FG% 3PT% FT% GM FG% 3PT% FT%	15-30 2-8 9-11 12-24 2-9 10-11 27-54 4-17 19-22	50.0% 25.0% 81.8% 50.0% 22.2% 90.9% 50.0% 23.5% 86.4%	3 1 4 22 35 0 5 12 51 Tear Tota	Cameron Co Jalen Warley Caleb Mills Darin Greem Matthew Cle Chandler Ja De'Ante Gre Tom House Sola Adebis m	/ Jr. vveland ckson en ND	Min F 31:0 G 33:4 G 38:3 G 34:3 06:1 06:4 08:0 02:0	FC M-J 5 8-1 42 4-5 46 6-1 32 3-1 34 6-1 18 0-0 18 0-0 18 0-0 18 0-0 18 0-1 18 0-1	3 3 A M- 13 0- 5 0- 13 2- 14 3- 0 0- 14 3- 0 0- 1 0- 0 0- 57 7-:	P +A +2 +0 -7 -8 -4 -0 -0 -0 -1 +0 +0 -0 -1 +0 -0 -1 -0 -1 -0 -1 -1 -1 -1 -1 -1 -1 -1 -1 -1	M-A 2-2 1-1 4-4 0-0 4-5 0-0 0-0 1-2 0-0 2-14	OR DR 2 5 2 1 0 2 0 3 2 10 0 0 0 0 0 0 0 0 0 0 1 1	a ton 7 3 2 3 2 3 3 0 12 0 0 0 0 0 0 0 0 0 0 2 2 9
NO. Name 12 Matthew-Alexa 23 Braelen Bridge 0 Terry Roberts 3 Kario Oquenda 13 Mardrez MoBr 5 Frank Anselen 11 Justin Hill 1 Jabri Abdur-Re 2 KyeRon Linds: 4 Jusaun Holt 15 Jailyn Ingram Team	F s C c c c c c c c c c c c c c c c c c c c	Min 29:07 18:13 27:53 22:09 14:37 13:00 18:55 25:23 09:45 14:23 09:45 14:23 06:35	FG M-A 6-6 9-9 4-10 1-6 0-4 0-0 2-3 3-8 2-4 0-3 0-1	3P M-A 0-0 2-4 0-2 0-2 0-2 0-0 1-2 1-4 0-0 0-2 0-1	M-A 3-4 0-1 0-0 5-6 0-0 0-0 4-4 5-5 0-0 0-0 0-0 2-2	OR 1 1 0 1 0 0 0 3 2 0 0 0 0	NR TOT 3 4 5 6 1 1 1 2 1 1 3 3 8 11 1 3 2 2 1 1 0 0	PF FD 2 4 1 2 1 0 0 4 0 0 1 3 3 3 0 0 2 1	15 18 10 7 0 9 12 4 0 2 0	AS 2 1 5 0 1 0 4 1 0 0 0 0	TO 2 4 3 1 0 0 1 1 1 0 0 1 1	ST B B 2 0 0 0 3 1 0 0 0 0 0 0 0 0 1 0 0 0 1 0 0 0 1 0	locks +/- 0 8 0 122 1 22 0 -7 1 -5 0 -4 0 2 1 20 1 8 0 15 0 4	1 st FG% 3PT% FT% 2 nd FG% 3PT% FT% GM FG% 3PT% FT%	15-30 2-8 9-11 12-24 2-9 10-11 27-54 4-17 19-22	50.0% 25.0% 81.8% 50.0% 22.2% 90.9% 50.0% 23.5% 86.4%	3 1 4 22 35 0 5 12 51 Tear Tota	Cameron Cc Jalen Warley Caleb Mills Darin Green Matthew Cle Chandler Ja De'Ante Gre Tom House Sola Adebis m	/ Jr. vveland ckson en ND 11 (1 st 10:4	Min F 31:0 G 33:4 G 38:3 G 34:3 06:1 06:4 08:0 02:0 F H) 8 (2 ⁿ	n FC n M-J 5 8-1 42 4-5 46 6-1 32 3-1 34 6-1 88 0-0 18 0-0 19 0-0 19 0-0 19 0-0 10000000000000000000000000000000000	3 3 A M 13 0- 5 0- 13 2- 14 3- 14 3- 0 0- 1 0- 0 0- 57 7-:	P +A 1 +2 : +0 - -7 - -8 1 -8 1 -8 1 -0 1	M-A 2-2 1-1 4-4 0-0 4-5 0-0 0-0 1-2 0-0 2-14	OR DR 2 5 2 1 0 2 0 3 2 10 0 0 0 0 0 0 0 0 1 1 7 22	a ton 7 3 2 3 3 0 12 0 0 0 0 0 0 0 0 0 0 2 2 29
NO. Name 12 Matthew-Alexa 23 Braelen Bridge 0 Terry Roberts 3 Kario Oquenda 13 Mardrez MoBr 5 Frank Anselen 11 Justin Hill 1 Jabri Abdur-R: 2 KyeRon Linds: 4 Jusaun Holt 15 Jailyn Ingram Team	F s C c c c c c c c c c c c c c c c c c c c	Min 29:07 18:13 27:53 22:09 14:37 13:00 18:55 25:23 09:45 14:23 09:45 14:23 06:35	FG M-A 6-6 9-9 4-10 1-6 0-4 0-0 2-3 3-8 2-4 0-3	3P M-A 0-0 2-4 0-2 0-2 0-0 1-2 1-4 0-0 0-2	M-A 3-4 0-1 0-0 5-6 0-0 0-0 4-4 5-5 0-0 0-0 0-0 2-2	OR 1 1 0 1 0 0 0 3 2 0 0	NR TOT 3 4 5 6 1 1 1 2 1 1 3 3 8 11 1 3 2 2 1 1 0 0	PF FD 2 4 1 2 1 0 0 4 0 0 1 3 3 3 0 0 2 1	15 18 10 7 0 9 12 4 0 2 0	AS 2 1 5 0 1 0 4 1 0 0 0 0 1 1 4	TO 2 4 3 1 0 0 1 1 1 0 0 1 1 1 1 1	ST B 2 0 0 0 3 1 0 0 0 0 0 0 0 0 0 0 1 0 0 0 1 0 0 0 1 0 0 0 8 3	locks +/- 0 8 0 12 1 22 0 -7 1 -5 0 -7 1 2 1 20 1 20 1 20 1 8 0 15 0 4 4 15	1 st FG% 3PT% FT% 2 nd FG% 3PT% FT% GM FG% 3PT% FT%	15-30 2-8 9-11 12-24 2-9 10-11 27-54 4-17 19-22	50.0% 25.0% 81.8% 50.0% 22.2% 90.9% 50.0% 23.5% 86.4%	3 1 4 22 35 0 5 12 51 Tear Tota Bigg	Cameron Co Jalen Warley Caleb Mills Darin Greem Matthew Cle Chandler Ja De'Ante Gre Tom House Sola Adebis m	/ Jr. vveland ckson en <u>ND</u> 11 (1 st 10:4	Min F 31:0 G 33:4 G 38:3 G 34:3 06:1 06:4 08:0 02:0 F H) 8 (2 ⁿ	FC n M-J 5 8-1 2 4-5 46 6-1 32 3-1 34 6-1 8 0-0 8 0-1 07 0-0 27-5 SU	3 3 A M 13 0- 5 0- 13 2- 14 3- 14 3- 0 0- 1 0- 0 0- 57 7-:	IP I I-2 : I-0 : I-3 : I-4 I I-7 : I-8 I I-4 I I-5 I I-4 I I-0 I I-0 I I-1 I I-0 I I-1 I I-0 I I-1 I I-1 I I-1 I I-1 I I-22 I I-1 I I-1 I I-1 I I-1 I I-22 I III IIII IIII IIIIIIIIIIIIIIIIIIIIIIIIIIIIIIIIIIII	M-A 2-2 1-1 4-4 0-0 4-5 0-0 0-0 1-2 0-0 2-14	OR DR 2 5 2 1 0 2 0 3 2 10 0 0 0 0 0 0 0 0 1 1 7 22	R TOT 7 3 2 2 3 2 3 2 3 2 3 3 12 3 0 12 0 0 0 0 2 29 ID F 7
NO. Name 12 Matthew-Alexa 23 Braelen Bridge 0 Terry Roberts 3 Kario Oquenda 13 Mardrez MoBr 5 Frank Anselen 11 Justin Hill 1 Jabri Abdur-Re 2 KyeRon Linds: 4 Jusaun Holt 15 Jailyn Ingram Team	s C G ide C ihim ahim	Min 29:07 18:13 27:53 22:09 14:37 13:00 18:55 25:23 09:45 14:23 06:35	FG M-A 6-6 9-9 4-10 1-6 0-4 0-0 2-3 3-8 2-4 0-3 0-1 27-54	3P M-A 0-0 2-4 0-2 0-2 0-2 0-0 1-2 1-4 0-0 0-2 0-1	M-A 3-4 0-1 0-0 5-6 0-0 0-0 4-4 5-5 0-0 0-0 0-0 2-2	OR 1 1 0 1 0 0 0 3 2 0 0 0 0	NR TOT 3 4 5 6 1 1 1 2 1 1 3 3 8 11 1 3 2 2 1 1 0 0	PF FD 2 4 1 2 1 0 0 4 0 0 1 3 3 3 0 0 2 1	15 18 10 7 0 9 12 4 0 2 0	AS 2 1 5 0 1 0 4 1 0 0 0 0 1 1 4	TO 2 4 3 1 0 0 1 1 1 0 0 1 1 1 1 1	ST B 2 0 0 0 3 1 0 0 0 0 0 0 0 0 0 0 1 0 0 0 1 0 0 0 1 0 0 0 8 3	locks +/- 0 8 0 122 1 22 0 -7 1 -5 0 -4 0 2 1 20 1 8 0 15 0 4	1 st FG% 3PT% FT% 2 nd FG% 3PT% FT% GM FG% 3PT% FT%	15-30 2-8 9-11 12-24 2-9 10-11 27-54 4-17 19-22	50.0% 25.0% 81.8% 50.0% 22.2% 90.9% 50.0% 23.5% 86.4%	3 1 4 22 35 0 5 12 51 Tear Tota Bigg Best	Cameron Cd Jalen Warley Caleb Mills Darin Green Matthew Cle Chandier Ja De'Ante Gre Tom House Sola Adebis m Is gest lead I Scoring Ru d Changes	/ Jr. vveland ckson en ND 11 (1 st 10:4	Min F 31:0 G 33:4 G 38:3 G 34:3 06:1 06:4 08:0 02:0 7 7 1) 8 (2 ⁰ 1) 8(1 st 12	n FC n M-J 5 8-1 42 4-5 46 6-1 32 3-1 34 6-1 88 0-0 18 0-0 19 0-0 19 0-0 19 0-0 10000000000000000000000000000000000	3 3 3 A M M 13 0 0 13 2: 11 13 2: 11 14 3: 0 0 0: 0: 0 0: 0: 11 0: 0: 57 7.4 Point Paint Sect	ip i -2 : -0 : -3 : -4 : -0 : :-1 : :-0 : :-1 : :-1 :	M-A 2-2 1-1 1-1 4-4 0-0 4-5 0-0 0-0 1-2 0-0 2-14 2-14 rom srs	OR DR 2 5 2 1 0 2 0 3 2 10 0 0 0 0 0 0 0 0 1 1 7 22 0 3 0 0 1 1 7 22 0 3 100 4	R TOT 7 3 2 3 3 12 3 12 0 12 0 0 0 0 2 29 1D F 7 34 4 1
NO. Name 12 Matthew-Alexa Moncrieffe 23 Braelen Bridge 0 Terry Roberts 3 Kario Oquendd 13 Mardrez McBr 5 Frank Anselern 11 Justin Hill 1 Jabri Abdur-Ra 2 KyeRon Lindsz 4 Jussaun Holt 15 Jailyn Ingram Tetals	s C G de C h him ay ND	Min 29:07 18:13 27:53 22:09 14:37 13:00 18:55 25:23 09:45 14:23 09:45 14:23 06:35	FG M-A 6-6 9-9 4-10 1-6 0-4 0-0 2-3 3-8 2-4 0-3 0-1 27-54	3P M-A 0-0 2-4 0-2 0-2 0-2 0-0 1-2 1-4 0-0 0-2 0-1 4-17	M-A 3-4 0-1 0-0 5-6 0-0 0-0 4-4 5-5 0-0 0-0 0-0 2-2	OR 1 1 1 0 1 0 0 0 3 2 0 0 0 8 2 0 0 0 8 2	NR TOT 3 4 5 6 1 1 1 2 1 1 3 3 8 11 1 3 2 2 1 1 0 0	PF FD 2 4 1 2 1 0 0 4 0 0 1 3 3 3 0 0 2 1 1 1 1 1	15 18 10 7 0 9 9 12 4 0 2 0 77	AS 2 1 5 0 1 0 4 1 0 0 0 0 1 4 1 5 0 1 5 0 1 5 0 1 0 4 1 5 0 1 5 0 1 5 0 1 5 0 1 5 0 1 5 0 1 5 0 1 5 5 1 5 5 5 5	TO 2 4 3 1 0 0 1 1 1 0 0 1 1 1 1 4 cchnic	ST B 2 0 0 0 3 1 0 0 0 0 0 1 0 0 1 0 0 0 1 0 0 0 1 0 0 0 1 0 0 0 1 0 0 0 1 0 0 0 0 0 0 0 0 0 0 0 0 0 0 0 0 0 0 0 0 0 0 0 0 0 0 0 0 0 0 0 0 0 0 0	locks +/- 0 8 0 12 1 -22 0 -7 1 -5 0 -4 0 2 1 20 1 20 1 20 1 8 0 15 0 4 15 15 4 15	1 st FG% 3PT% FT% 2 nd FG% 3PT% FT% GM FG% 3PT% FT%	15-30 2-8 9-11 12-24 2-9 10-11 27-54 4-17 19-22	50.0% 25.0% 81.8% 50.0% 22.2% 90.9% 50.0% 23.5% 86.4%	3 1 4 22 35 0 5 12 51 Tear Tota Bigg Best Leac Time	Cameron Cd Jalen Warle Caleb Mills Darin Green Matthew Clc Chandler Ja De'Ante Gre Tom House Sola Adebis m Is gest lead Is Scoring Ru d Changes es Tied	/ Jr. weland ckson en 11 (1 st 10:4 n 11(1 st 12:2	Min F 31:0 G 33:4 G 38:3 G 38:3 O6:1 06:4 08:0 02:0 V F H) 8 (2 ⁰ 1) 8(1 st 12 2	FC M-J5 8-1 12 4-5 16 6-1 12 4-5 16 6-1 12 4-5 12 4-5	3 3 3 A M M 13 0 0 55 0 13 2- 13 2- 11 2- 14 3- 0 0- 0 0 0- 0- 11 0- 0- 0- 57 7-1 7-1 Point Point	IP I I-A I I-2 2 I-0 I I-2 1 I-4 I I-0 I I-1 I I-0 I I-1 I I-1 I	M-A 2-2 1-1 1-1 4-4 0-0 4-5 0-0 0-0 1-2 0-0 2-14 2-14 rom srs	OR DR 2 5 2 1 0 2 0 3 2 10 0 0 0 0 0 0 0 0 0 0 1 1 7 22 NI 7 34 7 34 8	R TOT 7 3 2 3 0 12 0 0 0 0 2 29 ID F 7 34 4 8
NO. Name 12 Matthew-Alexa Moncrieffe 23 Braelen Bridge 0 Terry Roberts 3 Kario Oquendo 13 Mardrez McBr 5 Frank Anselern 11 Justin Hill 1 Jabin Abdu-Ra 2 KyeRon Lindsa 4 Jusaun Hot 15 Jailyn Ingram Team Totals	s C G ide C ihim ahim	Min 29:07 18:13 27:53 22:09 14:37 13:00 18:55 25:23 09:45 14:23 09:45 14:23 06:35	FG M-A 6-6 9-9 4-10 1-6 0-4 0-4 0-0 2-3 3-8 2-4 0-3 0-1 27-54	3P M-A 0-0 2-4 0-2 0-2 0-2 0-0 1-2 1-4 0-0 0-2 0-1 4-17	M-A 3-4 0-1 0-0 5-6 0-0 0-0 4-4 5-5 0-0 0-0 2-2 19-22 s from	OR 1 1 0 1 0 0 3 2 0 0 0 8 2 0 1 0 0 8 2	NR TOT 3 4 5 6 1 1 1 2 1 1 3 3 8 11 1 3 2 2 1 1 0 0 27 35	PF FD 2 4 1 2 1 0 0 4 0 0 1 3 3 3 0 2 1 1 11 18	15 18 10 7 0 9 9 12 4 0 2 0 77	AS 2 1 5 0 1 0 4 1 0 0 0 0 1 4 1 1 0 0 0 0 0 1 4 1 5 0 0 1 0 4 1 1 5 0 0 1 0 4 1 1 0 0 1 0 0 1 0 0 1 0 0 0 1 0 0 0 0	TO 2 4 3 1 0 0 1 1 0 0 1 1 1 0 0 1 1 1 0 0 1 1 1 0 0 1 1 1 0 0 0 1 1 1 0 0 0 1 1 0 0 0 1 1 0 0 0 1 1 0 0 0 1 1 0 0 0 1 1 0 0 0 1 1 0 0 0 1 1 0 0 0 1 1 0 0 0 1 1 0 0 0 1 1 0 0 0 0 1 1 0 0 0 0 1 1 0 0 0 0 1 1 1 0 0 0 0 0 1 1 1 0 0 0 0 0 0 0 0 0 0 0 0 0	ST B B 2 0 0 3 1 0 0 0 0 0 0 2 1 0 0 0 0 1 0 0 0 0 1 0 0 0 1 0 0 0 1 0 0 0 5 5 5 5 5 5 5 5 5 5 5 5 5 5 5 5 5	locks +/- 0 8 0 12 1 22 0 -7 1 -5 0 -4 0 2 1 20 1 20 1 20 1 20 1 20 1 20 1 20 1 20 1 20 1 20 1 20 1 20 1 20 1 20 4 15 uls::NONE ng	1 st FG% 3PT% FT% 2 nd FG% 3PT% FT% GM FG% 3PT% FT%	15-30 2-8 9-11 12-24 2-9 10-11 27-54 4-17 19-22	50.0% 25.0% 81.8% 50.0% 22.2% 90.9% 50.0% 23.5% 86.4%	3 1 4 22 35 0 5 12 51 Tear Tota Bigg Best Leac Time	Cameron Cd Jalen Warley Caleb Mills Darin Green Matthew Cle Chandier Ja De'Ante Gre Tom House Sola Adebis m Is gest lead I Scoring Ru d Changes	/ Jr. vveland ckson en ND 11 (1 st 10:4	Min F 31:0 G 33:4 G 38:3 G 38:3 O6:1 06:4 08:0 02:0 V F H) 8 (2 ⁰ 1) 8(1 st 12 2	n FC n M-J 5 8-1 42 4-5 46 6-1 32 3-1 34 6-1 88 0-0 18 0-0 19 0-0 19 0-0 19 0-0 10000000000000000000000000000000000	3 3 3 A M M 13 0 0 55 0 13 2- 13 2- 11 2- 14 3- 0 0- 0 0 0- 0- 11 0- 0- 0- 57 7-1 7-1 Point Point	ipp i -2 : -0 : -3 : -4 : -0 : :-1 : :-0 : :-1 : :-1 : :-1 : :-1 : :-1 : :-1 : :-1 : :-1 : :-1 : :-2 : ::1 : :1 : :1 : :1 : :1 : :1 : :1 : :1 : :1 : :1 : :1 : :1 : :1 : :1 : :1 : :1 : :1 :1 :1 </td <td>M-A 2-2 1-1 1-1 4-4 0-0 4-5 0-0 0-0 1-2 0-0 2-14 2-14 rom srs</td> <td>OR DR 2 5 2 1 0 2 0 3 2 10 0 0 0 0 0 0 0 0 1 1 7 22 0 3 0 0 1 1 7 22 0 3 100 4</td> <td>R TOT 7 3 2 3 0 12 0 0 0 0 2 29 ID F 7 34 4 8</td>	M-A 2-2 1-1 1-1 4-4 0-0 4-5 0-0 0-0 1-2 0-0 2-14 2-14 rom srs	OR DR 2 5 2 1 0 2 0 3 2 10 0 0 0 0 0 0 0 0 1 1 7 22 0 3 0 0 1 1 7 22 0 3 100 4	R TOT 7 3 2 3 0 12 0 0 0 0 2 29 ID F 7 34 4 8
NO. Name 12 Matthew-Alexe: Moncrieffe 23 Braden Bridge 0 Terry Roberts 3 Karlo Oquendo 13 Mardroz McBr 5 Frank Anselen 1 Justin Hill 1 Justin Hill 1 Justin Hill 2 Kyr&Ron Links: 4 Jusaun Holt 15 Jailyn Ingram Team Totals Biggest lead Best Scoring Run	s C G de C h him ay ND	Min 29:07 18:13 27:53 22:09 14:37 13:00 18:55 25:23 09:45 14:23 09:45 14:23 06:35	FG M-A 6-6 9-9 4-10 1-6 0-4 0-4 0-0 2-3 3-8 2-4 0-3 0-1 27-54 27-54	3P M-A 0-0 2-4 0-2 0-2 0-2 0-2 0-2 0-2 1-2 1-4 0-0 0-2 0-1 1-2 1-4 0-0 0-2 0-1 1-2 1-4 7 0-0 0-2 9-0-1 0-2 9-0 1-2 9-2 9-2 9-2 9-2 9-2 9-2 9-2 9-2 9-2 9	M-A 3-4 0-1 0-0 5-6 0-0 0-0 4-4 5-5 0-0 0-0 2-2 19-22 s from	OR 1 1 0 1 0 0 3 2 0 0 0 8 2 0 0 0 8 2 0 1 0 0 1 0 1 0 1 0 1 0 1 0 0 1 0 0 1 0 1 0 0 1 0 1 0 0 1 0 0 1 0 1 0 0 1 0 0 1 0 0 0 1 0 0 1 0 0 1 0	NR TOT 3 4 5 6 1 1 1 1 1 1 1 1 3 3 8 11 1 3 2 2 1 1 0 0 27 35 ND UC 177 1 22 4	PF FD 2 4 1 2 1 2 1 2 1 0 0 4 0 0 1 3 3 3 0 0 2 1 1 1 1 1	15 18 10 7 0 9 9 12 4 0 2 2 0 12 4 0 2 77	AS 2 1 5 0 1 0 4 1 0 0 0 0 1 4 1 5 0 1 5 0 1 0 4 1 5 0 1 0 0 0 0 0 1 1 5 0 0 1 1 5 0 0 1 1 5 0 0 1 1 5 5 0 1 1 5 5 0 0 1 1 5 5 5 1 1 5 5 5 5	TO 2 4 3 1 0 0 1 1 1 0 0 1 1 1 1 4 cchnic 2nc	ST B B B B B C <thc< th=""> C <thc< th=""> <thc< th=""></thc<></thc<></thc<>	locks +/- 0 8 0 122 1 22 0 -7 1 -5 0 -4 0 1 21 22 1 20 1 -7 1 -5 0 -4 0 15 0 4 15 -14 -14 15 -15 -15 0 17	1 st FG% 3PT% FT% 2 nd FG% 3PT% FT% GM FG% 3PT% FT%	15-30 2-8 9-11 12-24 2-9 10-11 27-54 4-17 19-22	50.0% 25.0% 81.8% 50.0% 22.2% 90.9% 50.0% 23.5% 86.4%	3 1 4 22 35 0 5 12 51 Tear Tota Bigg Best Leac Time	Cameron Cd Jalen Warle Caleb Mills Darin Green Matthew Clc Chandler Ja De'Ante Gre Tom House Sola Adebis m Is gest lead Is Scoring Ru d Changes es Tied	/ Jr. weland ckson en 11 (1 st 10:4 n 11(1 st 12:2	Min F 31:0 G 33:4 G 38:3 G 38:3 O6:1 06:4 08:0 02:0 V F H) 8 (2 ⁰ 1) 8(1 st 12 2	FC M-J5 8-1 12 4-5 16 6-1 12 4-5 16 6-1 12 4-5 12 4-5	3 3 3 A M M 13 0 0 55 0 13 2- 13 2- 11 2- 14 3- 0 0- 0 0 0- 0- 11 0- 0- 0- 57 7-1 7-1 Point Point	IP I I-A I I-2 2 I-0 I I-2 1 I-4 I I-0 I I-1 I I-0 I I-1 I I-1 I	M-A 2-2 1-1 1-1 4-4 0-0 4-5 0-0 0-0 1-2 0-0 2-14 2-14 rom srs	OR DR 2 5 2 1 0 2 0 3 2 10 0 0 0 0 0 0 0 0 0 0 1 1 7 22 NI 7 34 7 34 8	R TOT 7 3 2 3 0 12 0 0 0 0 2 29 ID F 7 34 4 8
NO. Name 12 Mathew-Alexx Monorieffe 23 Braden Bridge 0 Tarry Roberts 0 Karlo Quende 13 Mardrez McBr 13 Mardrez McBr 14 Justin Hill 14 Justin Hill 15 Jallyn Ingram Tetals Biggest lead Best Scoring Run Lead Changes	F C C C C C C C C C C C C C C C C C C C	Min 2 9:07 1 18:13 2 7:53 2 2:09 1 4:37 1 3:00 1 8:55 2 5:23 0 9:45 1 4:23 0 6:35 UGA 18 (2 nd 1 11(2 nd 4	FG M-A 6-6 9-9 4-10 1-6 0-4 0-0 2-3 3-8 2-4 0-3 0-1 27-54 27-54	3P M-A 0-0 2-4 0-2 0-2 0-2 0-2 0-2 1-2 1-4 0-0 0-2 0-1 1-2 1-4 0-0 0-1 0-1 0-1 0-2 0-1 0-2 0-2 0-2 0-2 0-2 0-2 0-2 0-2	M-A 3-4 0-1 0-0 5-6 0-0 0-0 4-4 5-5 0-0 0-0 2-2 19-22 s from overs	0 R I 1 1 0 1 0 0 3 2 0 0 0 8 2 0 0 0 8 2 0 0 0 0 1 0 0 0 0 0 0 0 0 0 0 0 0 0	NR TOT 3 4 5 6 1 1 1 2 1 1 3 3 8 11 1 3 2 2 1 1 0 0 27 35 ND UC 17 1 22 4 5 1	PF FD 2 4 1 2 1 0 0 4 0 0 0 0 1 3 3 3 0 0 2 1 1 1 11 18 33 3 11 18 34 P4 7 0 1 1	15 18 10 7 0 9 9 12 4 0 2 0 77	AS 2 1 5 0 1 0 4 1 0 0 0 0 1 4 1 1 0 0 0 0 0 1 4 1 5 0 0 1 0 4 1 1 5 0 0 1 0 4 1 1 0 0 1 0 0 1 0 0 1 0 0 0 1 0 0 0 0	TO 2 4 3 1 0 0 1 1 0 0 1 1 1 0 0 1 1 1 0 0 1 1 1 0 0 1 1 1 0 0 0 1 1 1 0 0 0 1 1 0 0 0 1 1 0 0 0 1 1 0 0 0 1 1 0 0 0 1 1 0 0 0 1 1 0 0 0 1 1 0 0 0 1 1 0 0 0 1 1 0 0 0 1 1 0 0 0 0 1 1 0 0 0 0 1 1 0 0 0 0 1 1 1 0 0 0 0 0 1 1 1 0 0 0 0 0 0 0 0 0 0 0 0 0	ST B B B B B C <thc< th=""> C <thc< th=""> <thc< th=""></thc<></thc<></thc<>	locks +/- 0 8 0 122 1 22 0 -7 1 -5 0 -4 0 1 21 22 1 20 1 -7 1 -5 0 -4 0 15 0 4 15 -14 -14 15 -15 -15 0 17	1 st FG% 3PT% FT% 2 nd FG% 3PT% FT% GM FG% 3PT% FT%	15-30 2-8 9-11 12-24 2-9 10-11 27-54 4-17 19-22	50.0% 25.0% 81.8% 50.0% 22.2% 90.9% 50.0% 23.5% 86.4%	3 1 4 22 35 0 5 12 51 Tear Tota Bigg Best Leac Time	Cameron Cd Jalen Warle Caleb Mills Darin Green Matthew Clc Chandler Ja De'Ante Gre Tom House Sola Adebis m Is gest lead Is Scoring Ru d Changes es Tied	/ Jr. weland ckson en 11 (1 st 10:4 n 11(1 st 12:2	Min F 31:0 G 33:4 G 38:3 G 38:3 O6:1 06:4 08:0 02:0 V F H) 8 (2 ⁰ 1) 8(1 st 12 2	FC M-J5 8-1 12 4-5 16 6-1 12 4-5 16 6-1 12 4-5 12 4-5	3 3 3 A M M 13 0 0 55 0 13 2- 13 2- 11 2- 14 3- 0 0- 0 0 0- 0- 11 0- 0- 0- 57 7-1 7-1 Point Point	IP I I-A I I-2 2 I-0 I I-2 1 I-4 I I-0 I I-1 I I-0 I I-1 I I-1 I	M-A 2-2 1-1 1-1 4-4 0-0 4-5 0-0 0-0 1-2 0-0 2-14 2-14 rom srs	OR DR 2 5 2 1 0 2 0 3 2 10 0 0 0 0 0 0 0 0 0 0 1 1 7 22 NI 7 34 7 34 8	R TOT 7 3 2 3 0 12 0 0 0 0 2 29 ID F 7 34 4 8
12 Mathew-Nexs Moncrieffe 23 Bracken Bridge 0 Terry Roberts 3 Kario Oquend 3 Mardrez McBr 5 Frank Anselen 11 Jabri Abdur-Re 2 KyeRon Linds 4 Jusaun Holt 15 Jailyn Ingram Team Totals Biggest lead Best Scoring Run	F S C C C C O C C ide C I ahim ay S I (1 st 14:17) S (1 st 14:17) 7(2 nd 7:43) S	Min 2 9:07 1 18:13 2 7:53 2 2:09 1 4:37 1 3:00 1 8:55 2 5:23 0 9:45 1 4:23 0 6:35 UGA 18 (2 nd 1 11(2 nd 4	FG M-A 6-6 9-9 4-10 1-6 0-4 0-0 2-3 3-8 2-4 0-3 0-1 27-54 1 1 1 1 1 1 1 1 1 1 1 1 1	3P M-A 0-0 2-4 0-2 0-2 0-2 0-2 0-2 1-2 1-4 0-0 0-2 0-1 1-2 1-4 0-0 0-1 0-1 0-1 0-2 0-1 0-2 0-2 0-2 0-2 0-2 0-2 0-2 0-2	M-A 3-4 0-1 0-0 5-6 0-0 0-0 4-4 5-5 0-0 0-0 2-2 19-22 s from wers a from b from b fr	0 R I 1 1 0 1 0 0 3 2 0 0 0 8 2 0 0 0 8 2 0 0 0 0 1 0 0 0 0 0 0 0 0 0 0 0 0 0	NR TOT 3 4 5 6 1 1 1 1 1 1 1 1 3 3 8 11 1 3 2 2 1 1 0 0 27 35 ND UC 177 1 22 4	PF FD 2 4 1 2 1 1 0 0 0 0 0 0 1 3 3 3 0 0 2 1 11 11 11 11	15 18 10 7 0 9 9 12 4 0 2 2 0 12 4 0 2 77	AS 2 1 5 0 1 0 4 1 0 0 0 0 1 4 1 5 0 1 5 0 1 0 4 1 5 0 1 0 0 0 0 0 1 1 5 0 0 1 1 5 0 0 1 1 5 0 0 1 1 5 5 0 1 1 5 5 0 0 1 1 5 5 5 1 1 5 5 5 5	TO 2 4 3 1 0 0 1 1 1 0 0 1 1 1 1 4 cchnic 2nc	ST B B S 2 0 0 0 0 3 1 0 0 0 0 0 0 0 0 0 0 0 0 0 0 0 0 0 0 0 0 0 0 0 1 0 0 0 0 8 3 3 3 3 Scorid TC 6 6	locks +/- 0 8 0 1 1 22 0 -7 1 -5 0 4 0 2 1 20 1 20 1 20 1 20 1 20 1 20 1 20 1 20	1 st FG% 3PT% FT% 2 nd FG% 3PT% FT% GM FG% 3PT% FT%	15-30 2-8 9-11 12-24 2-9 10-11 27-54 4-17 19-22	50.0% 25.0% 81.8% 50.0% 22.2% 90.9% 50.0% 23.5% 86.4%	3 1 4 22 35 0 5 12 51 Tear Tota Bigg Best Leac Time	Cameron Cd Jalen Warle Caleb Mills Darin Green Matthew Clc Chandler Ja De'Ante Gre Tom House Sola Adebis m Is gest lead Is Scoring Ru d Changes es Tied	/ Jr. weland ckson en 11 (1 st 10:4 n 11(1 st 12:2	Min F 31:0 G 33:4 G 38:3 G 38:3 O6:1 06:4 08:0 02:0 V F H) 8 (2 ⁰ 1) 8(1 st 12 2	FC M-J5 8-1 12 4-5 16 6-1 12 4-5 16 6-1 12 4-5 12 4-5	3 3 3 A M M 13 0 0 55 0 13 2- 13 2- 11 2- 14 3- 0 0- 0 0 0- 0- 11 0- 0- 0- 57 7-1 7-1 Point Point	IP I I-A I I-2 2 I-0 I I-2 1 I-4 I I-0 I I-1 I I-0 I I-1 I I-1 I	M-A 2-2 1-1 1-1 4-4 0-0 4-5 0-0 0-0 1-2 0-0 2-14 2-14 rom srs	OR DR 2 5 2 1 0 2 0 3 2 10 0 0 0 0 0 0 0 0 0 0 1 1 7 22 NI 7 34 7 34 8	R TOT 7 3 2 3 0 12 0 0 0 0 2 29 ID F 7 34 4 8

	21,2022																					
ona	ald L Tucker Cente	er (I	allah	assee	9, FL,																	
							Offici	ial Bo	isketha	II Br	1X Sc	are - P	Final								Game Tir	ne: 8:30 P
									ame a												Game Du	ration: 1:5
1	244)								ld L. Tu												Attend	ance: 6,39
11									23 ACC													
_			-													01	fficials	: Ted	Valentine,	, Lee Ca	assell, Tony	Henderso
lotre	Dame - 72	_	Reu	FG	5 (0-2) 3P	FT	D-	bou	ada	Ec	uls					DI-	cks			`h = = ''	na Du C	al a d
	. Name		Min	M-A	M-A	M-A		DR			FD	TP	AS	то	ST	BIO	BA	+/-	1st F		ng By Pe 15-29	51 7%
		_			M-A 2-4				-			40	_									
14	Huio Euozononi	F	34:03	5-7		0-0	0	6	6	4	3	12	2	0	0	2	0	-4		SPT%	5-12	41.7%
1	JJ Starling	G	32:20	7-11	2-3	4-4	0	3	3	0	3	20	0	2	2	0	0	0			4-5	80%
3	Trey Wertz	G	30:04	4-9	1-2	1-2	0	2	2	2	1	10	4	2	0	0	1	1	2 nd F		13-26	50.0%
5	Cormac Ryan	G	37:31	6-13	3-6	2-3	0	6	6	1	1	17	2	1	0	0	0	1	-	BPT%	4-7	57.1%
23	Dane Goodwin	G	37:00	1-4	0-1	0-0	0	3	3	1	0	2	2	0	0	0	0	-6		FT%	3-4	75%
2	Ven-Allen Lubin		17:06	3-6	0-0	0-0	4	2	6	0	0	6	1	1	0	0	0	4	GM F		28-55	50.9%
10			11:56	2-5	1-3	0-0	0	1	1	1	1	5	1	1	0	0	0	-1		BPT%	9-19	47.4%
Tear		_					1	0	1			0		0			_	_	F	FT%	7-9	77.8%
Tota	als			28-55	9-19	7-9	5	23	28	9	9	72	12	7	2	2	1	-1	1	Dead	Ball Rebo	unds: 2, 1
													Т	echn	nical	Fou	ls::N	ONE				
lori	da State - 73		Rec	cord: 4-1	0 (2-1)			_		_												
				FG	3P	FT	R	ebo	unds	F	ouls	тр	AS	то	OT	Blo	cks		S	Shooti	ing By Pe	riod
NO.	. Name		Min	M-A	M-A	M-A	OF	R DR	тот	PF	FFD	110	AS	10	Sſ	BS	BA	+/-	1 st F	•G%	14-32	43.8%
3	Cameron Corhen	F	31:05	8-13	0-2	2-2	2	5	7	1	2	18	2	0	0	0	0	1	3	BPT%	4-12	33.3%
1	Jalen Warley	G	33:42	4-5	0-0	1-1	2	1	3	1	1	9	5	1	2	0	0	12	F	FT%	6-6	100%
4	Caleb Mills	G	38:46	6-13	2-7	4-4	0	2	2	1	2	18	3	1	1	0	1	6	2 nd F	G%	13-25	52.0%
22	Darin Green Jr.	G	38:32	3-11	2-8	0-0	0	3	3	2	0	8	1	0	1	1	0	2	-	3PT%	3-10	30.0%
35	Matthew Cleveland	G	34:34	6-14	3-4	4-5	2	10	12	1	3	19	3	1	1	0	1	-1		FT%	6-8	75%
0	Chandler Jackson		06:18	0-0	0-0	0-0	0		0	0		0	0	0	0	0	0	-11	GM F		27-57	47.4%
5	De'Ante Green		06:48	0-0	0-0	0-0	0	0	0	1	0	0	0	2	0	0	0	-4		BPT%	7-22	31.8%
12	Tom House		08:08	0-1	0-1	1-2	0	0	0	1	1	1	1	0	0	0	0	-4		FT%	12-14	85.7%
51	Sola Adebisi		02:07	0-0	0-0	0-0	0	0	0	1	0	0	0	0	0	0	0	4	1	Dead	Ball Rebo	
Top		_	<u> </u>	<u> </u>			1	1	2	÷	ŕ	0	1	0	+ -	<u> </u>	<u> </u>	-	1	Deau		

 1
 1
 2
 0
 0

 27-57
 7-22
 12-14
 7
 22
 29
 9
 9
 73
 15
 5
 5
 1
 2
 1

	ND	FSU	Points from	ND	FSU				
Biggest lead	11 (1 st 10:41)	(Ano bio) o		ND		Perio	d by P	eriod S	Scoring
55				7	8		1st	2nd	TOT
Best Scoring Run	11(1st 12:21)	8(1 st 16:49)	Paint	34	36				70
Lead Changes	12		Second Chance	4	8	ND	39	33	72
Times Tied	2		Fast Breaks	8	6	FSU	38	35	73
Time with Lead	14:07	24:32	Bench	11	1	F50	38	30	73

EAME 13

JACKSONVILLE, 43

NOTRE DAME, 59

Dec. 27, 2022 Purcell Pavilion (South Bend, IN)

Nome In FG 3P FT Rebounds Fouls TP As TO ST Blocks H 15 OsynOsito F 12 1 0	Access Definition Definition<	nd 28.6% 33.3% 09.9% 16.7% 83.3% 34.7% 28.7% 33.3% ds: 1, 0 nd 29.0% 12.5% 50% 50% 55.6% 50% 45.5%
	Beckerson Percent: 74 ND. Name Nin FG PF Resourds Percent: 74 Storing T <	nd 28.6% 33.3% 09.9% 16.7% 83.3% 34.7% 28.7% 33.3% ds: 1, 0 nd 29.0% 12.5% 50% 50% 55.6% 50% 45.5%
	Nome Nim For Second of the price For brown of the price Blocks are the price Statular are the pric Statular are the price Statu	29.6% 33.3% 40.9% 16.7% 83.3% 34.7% 26.7% 83.3% ds: 1,0
	NO. Name No. No	29.6% 33.3% 40.9% 16.7% 83.3% 34.7% 26.7% 83.3% ds: 1,0
	3 Kevion Nolan G 3653 34 26 1/2 1 8 9 1 </td <td>0% 40.9% 16.7% 33.3% 34.7% 26.7% 33.3% ds: 1, 0 od 29.0% 12.5% 50% 51.6% 45.5% 50%</td>	0% 40.9% 16.7% 33.3% 34.7% 26.7% 33.3% ds: 1, 0 od 29.0% 12.5% 50% 51.6% 45.5% 50%
	10 G 34.35 4.9 0.2 4.4 0.2 2 1 1 1 3 0 0 1.4 1 3 0 0 0 1.4 1 3 0 0 0 1.4 1 3 0 <td>40.9% 16.7% 83.3% 26.7% 83.3% ds:1,0 od 29.0% 12.5% 50% 51.6% 45.5% 50%</td>	40.9% 16.7% 83.3% 26.7% 83.3% ds:1,0 od 29.0% 12.5% 50% 51.6% 45.5% 50%
	11 Jordan Davis G 37.44 3.8 1.2 0.00 7 2 2 0 0 1 1.4 1.4 0.00 Darlus Cook G 0.24 0.0 0 0 0 0 0 0 1 0 0 1 0 0 1 0 0 1 0 0 1 0 0 1 0 0 1 0 0 1 0 0 1 0 0 1 0 0 1 0 0 1 0	16.7% 83.3% 34.7% 83.3% ds:1,0 0 29.0% 12.5% 50% 51.6% 45.5% 50% 50.6%
	0 0 mar Payne 253 5.6 0.0 0.0 1 8 9 3 1 10 0.2 1 2 0 6 6 2 Dyan O'Hean 3 242 27 14 0 0 2 5 7 1 0 5 0 0 0 0 0 0 0 0 0 0 0 0 0 0 0 0 0	34.7% 26.7% 83.3% ds:1,0 ds:1,0 29.0% 50.% 50.% 51.6% 45.5% 50% 45.5% 50%
	2 Dylan O'Hearn 34.29 2.7 1.4 0.0 2 7 1 0 0 2 0 1 0 1 0 1 0 1 0 1 0 1 0 1 0 1 0 1 0 <td>26.7% 83.3% ids: 1, 0 28.0% 52.0% 51.6% 45.5% 50% 45.5%</td>	26.7% 83.3% ids: 1, 0 28.0% 52.0% 51.6% 45.5% 50% 45.5%
	Bit Deams 0529 0.2 0.0 0.1 1 0	83.3% ids: 1, 0 29.0% 12.5% 50% 51.6% 45.5% 50% 40.3%
	22 Jaken Nesmith 0625 0.0 0.0 0	od 29.0% 50% 51.6% 45.5% 50% 40.3%
	14 Gason Brown 0138 0.1 0.1 0.0 0	29.0% 12.5% 50% 51.6% 45.5% 50% 40.3%
	Bain I	29.0% 12.5% 50% 51.6% 45.5% 50% 40.3%
	otals 17.49 4 + 15 5 + 6 33 39 11 8 43 6 17 5 4 4 16 otals Technical Pouls: NCNE bite Dame - 59 Record: 8-5 OK. Name Min MG 39 FT Rebounds Fouls TP AS TO ST Blocks +/ FG% 93 2 1 3 16 2 0 1 0 1 0 1 0 7 1 5 5 0 2 1 1 3 0 1	29.0% 12.5% 50% 51.6% 45.5% 50% 40.3%
	Shooting By Period Technical Fouls:NONE Out Name Min Max Oracle and transmission Form Stress	29.0% 12.5% 50% 51.6% 45.5% 50% 40.3%
	Min FG 3P FT Rebounds Foi TP AS TO ST Blocks +/+ St St Blocks +/+ Foi TA Min Min Min Min Min Min Min Min Min No TO TO ST Blocks +/+ Foi TA St TO ST Blocks +/+ Foi TA St St<	29.0% 12.5% 50% 51.6% 45.5% 50% 40.3%
	14 National Laszewski F 32:06 2:5 0.3 1:1 0 7 7 1 5 0 2 1 <t< td=""><td>12.5% 50% 51.6% 45.5% 50% 40.3%</td></t<>	12.5% 50% 51.6% 45.5% 50% 40.3%
	3 Trey Wortz G 2 750 3.7 0.3 0.0 0.3 3.0 1.6 2.0 1.0 4.0 2 2 0.1 1.0 1.0 0.0 0.2 1.0 1.0 1.0 0.0 0.0 1.0 1.0 0.0 0.0 1.0 1.0 0.0 0.0 1.0 1.0 0.0 0.0 1.0 1.0 0.0 0.0 1.0 1.0 0.0	51.6% 45.5% 50% 40.3%
	5 Cormac Ryan G 3148 2.9 1.6 1.1 0 0 5 2 1.6 1 1 1 1 0 0 5 2 2 2 1.6 1 1 1 1 0 0 5 2 2 2 1.6 1	45.5% 50% 40.3%
21 Decodation 0 29.49 1 2 1 2 1 2 1 2 1 2 1 2 1 2 1 2 1 2 1 2 1	23 Dara Coodwin G 2946 5+12 2.5 0 1 1 1 2 1 2 1 2 1 2 1 2 1 2 1 2 1 2 1 2 1	50% 40.3%
	2 Var-Allen Lubin 1542 14 0.0 0.0 0 3 3 1 0 1 <td>40.3%</td>	40.3%
10 A adv Vade Hammond 1 adv 1 b 1 b <td< td=""><td>10 Marcus Hammond 24:19 6-11 3.7 1 15 3 0 1 0 19 Image: Second Chances Image: Second Chances 0</td><td></td></td<>	10 Marcus Hammond 24:19 6-11 3.7 1 15 3 0 1 0 19 Image: Second Chances Image: Second Chances 0	
	12 Tory Sanders Jr. 01.38 0-0 0-0 0 <td></td>	
a) Book Composition 0) (a) (a) (a) (b) (a) (a) (a) (b) (a) (a) (b) (a) (a) (b) (a) (a) (a) (a) (a) (a) (a) (a) (a) (a	13 Dom Campbell 0138 0.0 0.0 0.2 2 0.0 0	
	24 Robby Carmody (1)38 0	us: U, U
and international state and internationa	JU ND I 2 3 0 0 0 - otals 25-62 7.27 2.4 6 32 6 11 59 13 7 7 7 4 16 Technical Fouls::NONE jggest lead 7 (1 ⁴¹ 11:4) 9(2 rd 8.46) Paints from JU ND Period by Period Scoring add Changes 7 5 17 1st 2nd TOT Second Chance 4 6 7 yu 19 24 43	
Data Definition Definite forefinite <thdefinition< th=""> <thdefini< td=""><td>Ju ND Points from JU ND iggest lead 7 (1⁴11:14) 16 (2rd 1.51) Points from JU ND rest Scoring Run 7(1⁴¹11:14) 16 (2rd 1.51) Points from JU ND ead Changes 7 Second Change 4 6 7 14 16 mes Teed 5 77 4 4 16 16 16</td><td></td></thdefini<></thdefinition<>	Ju ND Points from JU ND iggest lead 7 (1 ⁴ 11:14) 16 (2 rd 1.51) Points from JU ND rest Scoring Run 7(1 ⁴¹ 11:14) 16 (2 rd 1.51) Points from JU ND ead Changes 7 Second Change 4 6 7 14 16 mes Teed 5 77 4 4 16 16 16	
Instrument Trendmet Pouls Trendmet Pouls Trendmet Pouls iggest lead 1/11114/16 (20°4/16) 1/11	JU ND Period by Period Scoring iggest lead 7 (1 ^{eff} 11:14) 16 (2 ^{eff} 151) Turnovers 5 17 1st 2nd TOT est Scoring Run 7(1 ^{eff} 11:14) 9(2 ^{eff} 3:51) Particle 20 34 JU 19 24 43 ead Changes 7 Second Chance 4 6 7 U 19 24 43 mes Ted 5 Fast Breaks 2 7 U 19 24 43	
	iggest lead 7 (1 ⁶⁷ 11:14) 16 (2 rd 1.5) Points from JU ND Period by Period Scoring rest Scoring Run 7(1 ⁶⁷ 11:14) 16 (2 rd 1.5) Turnovers 5 1 1st 2nd TOT ead Changes 7 Second Chance 4 6 JU 19 24 43 mes Tied 5 Fast Breaks 2 7 U 19 24 60	
eff Storing Fun (11:11) (1) (12:0) (12:0) (12:0) (12:0) (12:0) (12:0) eff Storing Fun (11:11) (12:0) (12:0) (12:0) (12:0) (12:0) (12:0) eff Storing Fun (11:11) (12:0) (12:0) (12:0) (12:0) (12:0) eff Storing Fun (11:11) (12:0) (12:0) (12:0) (12:0) (12:0) eff Storing Fun (11:11) (12:0) (12:0) (12:0) (12:0) (12:0) eff Storing Fun (11:11) (12:0) (12:0) (12:0) (12:0) (12:0) eff Storing Fun (11:11) (12:0) (12:0) (12:0) (12:0) (12:0) (12:0) (12:0) eff Storing Fun (11:11) (12:0) (12:0) (12:0) (12:0) (12:0) (12:0) (12:0) (12:0) (12:0) (12:0) (12:0) eff Storing Fun (11:11) (12:0)	est Scoring Run 7(1 st 11:14) 9(2 rd 8.46) Particle 20 94 Beend Changes 7 Second Chance 4 6 JU 19 24 43 mes Tied 5 Fast Breaks 2 7 Un 0 0 0 0	
and chance is in the state is i	ead Changes 7 Second Chance 4 6 JU 19 24 43 imes Tied 5 Fast Breaks 2 7 ND co co	
Image There 5 5 7 <th7< th=""> <th7< td=""><td>imes Tied 5 Fast Breaks 2 7 IID of 00 50</td><td></td></th7<></th7<>	imes Tied 5 Fast Breaks 2 7 IID of 00 50	
Image with Load 1350 21.47 March 15 10 March 21 35 29 1350 NOTRE DAME, 63 BOSTON COLLEGE, 70 Description Description <thdescription< th=""> Description <</thdescription<>		
<section-header><section-header><section-header><section-header></section-header></section-header></section-header></section-header>		
<section-header><section-header><section-header><text><text><text><text><text><text></text></text></text></text></text></text></section-header></section-header></section-header>		
	NUTRE DAME, 03	
Image: Product of the second	DOTON FOFFERE' A	
Note of the standard Hull, Mass.) Other a base bar box score - final generalization of the standard Hull, Mass.) Control to the the standard Hull, Mass.) Control to the standard Hull, Mass.) Control to the the standard Hull, Mass.) </th <th></th> <th>_</th>		_
<section-header><section-header><text><text><text><text></text></text></text></text></section-header></section-header>		
<text><text><text><text></text></text></text></text>	nte Forum (Chestnut Hill, Mass.)	
<text><text><text></text></text></text>	Alfalal Daglowill Part Acces Fluct Part	7:00 PM
Notational production of the state of th	Notre Dame at Boston College Game Duratio	on: 1:57
	01/03/23 Silvio O. Conte Forum, Chestnut Hill @BCMBB	
Name Min Ko SV FU A Ko FOU FU Ko SV ST Blocks + + + + A Ko Ko FU FU Ka TO ST Blocks + + FU A No 0 <		Jssinger
Name Num Num <td>FG 3P FT Rebounds Fouls TP AS TO ST Blocks</td> <td></td>	FG 3P FT Rebounds Fouls TP AS TO ST Blocks	
1 JJ Staring 3 Trey Wort G 28:57 61:41 3:6 1:6 2:0 1 0 3:-2 2 75% 3:-2 2 75% 3:-2 2 1:0 1:1 1:0 1:0 3:-2 2 9:7% 3:4 75% 2 75% 3:0 1:0 1:1 1:0 1:	IC. Name Min M-A M-A M-A OR DR TOT PF FD BS BA 1 st FG% 15-31 4	
3 Tory Workz G 35 20 2.5 0-0 0 1 3 1 6 2 0 1 0 <td></td> <td></td>		
5 Cormac Ryan G 34:10 5-11 1-6 0-0 2 3 5 0 1 1 0 </td <td></td> <td></td>		
23 Dane Goodwin G 34.50 6-12 3-5 1-2 0 1 1 1 0 <t< td=""><td>5 Cormac Ryan G 34:10 5-11 1-6 0-0 2 3 5 0 2 11 0 1 1 0 0 -5 3PT% 5-16 3</td><td></td></t<>	5 Cormac Ryan G 34:10 5-11 1-6 0-0 2 3 5 0 2 11 0 1 1 0 0 -5 3PT% 5-16 3	
10 Marcus Hammond 21:38 2.5 1.2 0.0 0 1 2 1 1 0	23 Dane Goodwin G 34:50 6-12 3-5 1-2 2 4 6 2 4 16 2 0 1 0 0 -5 FT% 2-6 3:	
Bit Matrix Dana OS-27 1-2 0 0 0 1 2 1 2 0 0 0 1 2 1 2 0 0 0 1 1 2 1 2 0 0 0 1 1 1 2 1 2 1 1 2 1 1 2 1 1 2 1 1 2 1 1 2 1 1 2 1 1 2 1 1 2 1 1 2 1 1 2 1 1 2 1 1 1 2 1		
Bam O 0 2 0	25 Matt Zona 09:27 1-2 0-0 0-0 0 1 1 2 1 2 0 0 0 0 0 -12 FT% 5-10 50	
Technical Fouls::NONE Name Min Record: 6-7 (2.2) Technical Fouls::NONE Technin Action Foul:: Technical Fouls::NONE	eam 0 2 2 0 0 Dead Ball Rebound	
Name Min FG Bebounds Four per po TP As TO Storage	Technical Fouls::NONE	
Name Min M-a Ma	EC 2D ET Behounde Foule Blocke Shooting By Perior	d
Non-Aligbe F 2428 5.8 0.2 5.6 2 7 1 3 1 1 2 0	IO. Name Min M-A M-A M-A OR DR TOT PF FD IP AS IO SI BS BA +/- 1st FG% 15-25 6	60.0%
3 Jasdan Zaskary ⊆ 38.44 7.10 1.2 3.5 1 3 4 3 4 3 4 8 3 1 0 0 0 0 7 5 DoMar Langlord Jr. G 38.58 16 0 0 2.2 1 6 7 0 2 4 8 1 0 0 0 0 0 7 11 Makal Asthon-Langlord G 32.58 146 0.0 2.2 1 0 7 12 Quinten Post 24.42 5 9 0.1 0.0 2 7 9 0 3 10 1 1 0 2 0 17 24 CJ Penha 0.853 1-2 0.1 12 2 0 1 1 2 3 0 1 0 1 1 0 2 0 17 15 Mason Madsan 15:10 2-4 0.2 0.0 0 2 2 1 0 4 2 0 0 0 0 0 3 15 Devin McGlockton 06:17 1-2 0 0 0 0 3 2 2 1 0 4 2 0 0 0 0 0 3 12 Devin McGlockton 06:17 1-2 0 0 0 0 3 3 0 2 1 0 0 0 0 0 0 3 aam 1 1 1 3 4 0 0 0 0 0 0 0 3 3 aam 1 2 10 Penha 0.853 7.2 0-1 1 1 3 3 4 2 0 0 0 0 0 0 3 3 aam 1 2 10 Penha 0.853 7.2 0-1 1 1 3 3 4 2 0 0 0 0 0 0 3 3 aam 1 2 10 Penha 0.853 7.2 0-1 1 1 3 3 4 2 0 0 0 0 0 0 0 3 3 aam 1 2 10 Penha 0.853 7.2 0-1 1 2 19 8 3 41 12 17 70 17 9 1 3 3 1 7 Technical Fouls::NOTE 13 3 4 0 0 0 0 0 0 0 0 0 0 0 0 0 0 0 0 0		
5 DeMar Langford Jr. G 3558 1.6 0 2 4 8 1 0 0 8 PT%. 1.8 T2.9% 11 Mark Akthormandford Jr. G3558 1.6 7 0 2 4 8 1 0 0 0 8 12 Quinter Post 2448 5 0 1 2 12 2 0 1 1 0 1 0 1 0 1 1 0 2 0 1 1 0		
11 Makai Ashton-Langloof G 32:11 51:21 1:4 1:2 0 1 2 2 0 1 1 3 12 Outrien Pool 65:33 1:2 0:1 0 2 9 0 1 1 0 2 0 0 1 1 0 1 0 0 0 0 0 24 CJ Pernha 0:53 1:2 0:1 1:2 0	5 DeMarr Langford Jr. G 35:58 1-6 0-0 2-2 1 6 7 0 2 4 8 1 0 0 0 8 3PT% 1-8 12	
24 CJ Penha 06:53 1:2 0:1 1:2 0 0 1 2 1 0 0 1 0	11 Makai Ashton-Langford G 32:11 5-12 1-4 1-2 0 1 1 2 2 12 2 2 0 1 1 3 FT% 9-13 6	69.2%
MS Masch 15:0 2.4 0.2 0.0 0.2 2 1 0.4 2 0 0 0.3 EFTS 12.19 B3.2% 2 Davin McGlockton 06:17 1.2 0.0 0.0 0.2 2 1 0.0 0 0.0 0.3 ETTS 12.19 83.2% Deals 0.0		
Devin McGlockton 06:17 1.2 0.0 0.0 3 3 3 2 0 0 0 3 3 0 0 0 0 3 3 0 0 0 0 0 3 3 0 0 0 0 0 0 3 3 0 0 0 0 0 3 3 0 0 0 0 0 3 3 0 0 0 0 0 3 3 1 1 1 1 3 1 1 1 1 1 3 1 7 Teaching the field 1 2 2 1 3 1 7 Teaching the field 1 1 3 1 7 7 Teaching the field 1 1 3 1 7 7 7 7 7 7 7 7 7 7 7 7 7 7		
BC Points from ND BC 10(2 rd 17:53) 7(2 rd 0/20)	21 Devin McGlockton 06:17 1-2 0-0 0-0 0 3 3 3 0 2 0 0 0 0 0 3 Dead Ball Rebound	
ND BC Period Second Period Second iggest lead 10 (2 rd 17:53) 7 (2 rd 02:0) Turnovers 6 1	eam 1 3 4 0 0	
ND BC iggest lead 10 (2 rd 17:53) 7 (2 rd 0.20) Points from ND BC est Scoring Run 7(1 rd 17:06) 10(2 rd 0.20) Paint 24 38 sead Changes 1 Fest Breaks 5 8		
iggest lead 10 (2 rd 17:5) 7 (2 rd 0.20) Turnovers 6 4 est Scoring Run 7 (1 st 17:06) 10 (2 rd 0.20) Paint 24 38 ead Changes 1 Second Change 4 7 ND 38 25 63 imes Tied 1 Fast Breaks 5 8 PC 24 98 70	Technical Fouls::NONE	
Jest Scoring Run 7(1 st 17.06) 10(2 ^{sd} 0.20) Paint 24 38 ad Changes 1 Fast Breaks 5 7 imes Tied 1 Fast Breaks 7 8 7		
ead Changes 1 Second Chance 4 7 ND 38 25 63 imes Tied 1 Fast Breaks 5 8 pc 24 96 70	ND BC Points from ND BC liggest lead 10 (2 nd 17:53) 7 (2 nd 0.20) Turnovers 6 4 11st 2nd TOT	
	ND BC Points from ND BC Points from ND BC Turnovers 6 4 Paint 24 38	
nne mnirean 3/.13 VI.43 Belloli 6 19	ND BC iggest lead 10 (2 rd 17:53) 7 (2 ^{rdv} 0.20) Turnovers 6 ead Changes 1 Second Changes 1	
	ND BC Points from ND BC siggest lead 10 (2 rd 17:33) 7 (2 rd 0.20) Turnovers 6 4 sets Scoring Run 7(1 rd 17:06) 10(2 rd 0.20) Paint 24 38 sead Changes 1 Fast Breaks 5 8 Pc 24 26 53	
	ND BC Points from ND BC siggest lead 10 (2 rd 17:33) 7 (2 rd 0.20) Turnovers 6 4 sets Scoring Run 7(1 rd 17:06) 10(2 rd 0.20) Paint 24 38 sead Changes 1 Fast Breaks 5 8 Pc 24 26 53	
	ND BC Points from ND BC siggest lead 10 (2 rd 17:33) 7 (2 rd 0.20) Turnovers 6 4 sets Scoring Run 7(1 rd 17:06) 10(2 rd 0.20) Paint 24 38 sead Changes 1 Fast Breaks 5 8 Pc 24 26 53	

#14/16 MIAMI, 76 NOTRE DAME, 65

Dec. 30, 2022 Purcell Pavilion (South Bend, IN)

GAME

| | | | |
 | | urcell Pavi
 | |

 | Center | , 1400.6 | Dame |
 | | | |
 | | Att | ciida | |
|---|---|--|--
--|---
--
---|--
--
---|---|---|--
--
--|---|---|---
--|---|---|--|--|
| VCAA . | | | |
 | | 2022
 | 2-23 Me | n's Bask

 | etball | | | Offici
 | ials: R | on Gro | over, | Claren
 | ce Arms | trong, 1 | Tony | Henders |
| liami (FL) - 76 | | | FG | 3P
 | FT | Rebo
 | | Foul

 | TP | AS | то | ST
 | Bloc | | +/- |
 | Shooti | | | |
| NO. Name
15 Norchad Omie | ar f | Min
29:39 | M-A
8-11 | M-A
0-0
 | M-A
2-4 | OR DR
3 4
 | тот
7 | PF F

 | D | AS
0 | 0 | 2
 | BS
3 | BA | +/- |
 | FG%
3PT% | 12-2 | - | 46.2%
33.3% |
| 2 Isaiah Wong | er i
C | | 8-11
4-11 | 0-0
0-4
 | 2-4
7-7 | 3 4
 | 4 | 3 2

 | | 0 | 0
2 | 2
 | 3
0 | | 14
13 |
 | 3PT%
FT% | 3-9
6-10 | | 33.3%
60% |
| 11 Jordan Miller | C | 34:28 | 4-9 | 0-1
 | 4-8 | 4 4
 | 8 | 3 5

 | 5 12 | 2 | 2 | 2
 | 0 | 1 1 | 10 | ~
 | FG% | 17-3 | 1 | 54.8% |
| 24 Nijel Pack | 0 | | 8-13 | 5-8
 | 0-0 | 0 3
 | 3 | 3 1

 | | 0 | 1 | 4
 | 0 | | 14 |
 | 3PT% | 2-8 | | 25.0% |
| 55 Wooga Poplar
0 AJ Casev | 6 | 19:03 | 2-5
0-0 | 0-1
 | 0-0 | 0 2
 | 2 | 0 0

 | | 1 | 0 | 0
 | 0 | | -2 |
 | FT% | 7-10
29-5 | | 70% |
| 4 Bensley Josep | bh | 23:23 | 1-6 | 0-3
 | 0-0 | 0 1
 | 1 | 0 0

 | | 0 | 2 | 0
 | 0 | | 2 |
 | 3PT% | 29-5 | | 29.4% |
| 1 Anthony Walk | er | 05:32 | 1-1 | 0-0
 | 0-1 | 1 1
 | 2 | 1 2

 | 2 | 0 | 0 | 0
 | 0 | 0 | 1 |
 | FT% | 13-2 | 0 | 65.0% |
| 5 Harlond Bever | ly | 10:52 | 1-1 | 0-0
 | 0-0 | 0 1
 | 1 | 0 0

 | | 4 | 1 | 2
 | 0 | 0 | 6 |
 | Dead | Ball R | ebou | inds:3,0 |
| Feam
Fotals | | | 29-57 | 5-17
 | 13-20 | 0 1
9 23
 | 1 | 11 1

 | 0
5 76 | 10 | 0
9 | 11
 | 3 | 4 | 11 |
 | | | | |
| otais | | | 29-57 | 5-17
 | 13-20 | 9 23
 | 32 | 111 1

 | 5 76 | | | |
 | | 4
:::NO | |
 | | | | |
| otre Dame - 65 | | Re | cord: 8- |
 | |
 | |

 | | | | |
 | | | |
 | | | | |
| | | | FG | 3P
 | | Rebour
 | | Fouls

 | ΤР | AS | то | STL
 | Bloc | | -/- |
 | Shooti | | | |
| NO. Name
14 Nate Laszews | ski | Min
31:54 | M-A
3-8 | M-A
2-5
 | | 2 7
 | | PF FD
2 3

 | 9 | 1 | 1 | |
 | | BA ' | -8 |
 | FG%
3PT% | 13-2
4-10 | | 48.1%
40.0% |
| 1 JJ Starling | (| | 1-6 | 0-0
 | | 0 0
 | | 2 2

 | 2 | 1 | | |
 | | | 13 |
 | FT% | 4-5 | | 80% |
| 3 Trey Wertz | 0 | | 6-9 | 3-5
 | | 03
 | | 4 0

 | 15 | 2 | |
 | | | 14 | 2 nd
 | FG% | 12-2 | 9 | 41.4% |
| 5 Cormac Ryan | | | 2-10 | 2-8
 | | 0 9
 | | 2 2

 | 8 | 5 | | |
 | | | 2 |
 | 3PT% | 5-14 | | 35.7% |
| Dane Goodwii Ven-Allen Lub | | a 30:20
18:46 | 7-11
2-4 | 0-1
 | | 1 1
2 0
 | | 0 0 2 1

 | 14
5 | 2 | | |
 | | | 14
·2 |
 | FT%
FG% | 2-2
25-5 | | 100% |
| 10 Marcus Hamr | | 27:32 | 4-8 | 2-5
 | 2-2 | 1 1
 | 2 | 12

 | 12 | 0 | 2 | |
 | 0 | 0 - | 8 |
 | 3PT% | 25-5
9-24 | | 37.5% |
| 13 Dom Campbe | 4 | 03:41 | 0-0 | 0-0
 | | 1 0
 | | 21

 | 0 | 0 | | 0
 | 0 | 0 | 2 |
 | FT% | 6-7 | | 85.7% |
| eam
fotals | | | 25-56 | 9-24
 | | 1 2
8 23
 | 3
31 | 15 11

 | 0
65 | 11 | 1 | 2
 | 4 | 3 - | 11 |
 | Dead | Ball R | ebou | inds: 1, 0 |
| vidið | | | 20-06 | 3-24
 | 0-7 | u 23
 | 31 | 10 11

 | CO | | | _
 | | 3
::NO | |
 | | | | |
| 1 | MIA | ND | | ala t
 | |
 | | a

 | | | | |
 | | | - |
 | | | | |
| Biggest lead | 14 (2 nd 5:59) | 3 (1 st 0: | | oints
urnov
 | | 25
 | 7 | Pe

 | riod I | | | |
 | | | |
 | | | | |
| Best Scoring Run | 9(2 nd 8:28) | 8(1 st 5: | | aint
 | | 42
 | 30 | 11-

 | | 1st | 2nd | |
 | OT | | |
 | | | | |
| ead Changes | 4 | | S | econd
 | I Chan | ce 9
 | 10 |

 | IIA | 33 | 43 | 7
 | 76 | | |
 | | | | |
| imes Tied | 3 | | | ast Br
 | eaks | 10
 | 0 | - 1

 | ID | 34 | 31 | e
 | 65 | | |
 | | | | |
| ime with Lead | 34:53 | 02:43 | | ench
 | | 6
 | 17 |

 | | | | 1
 | | | | |
 | | | | |
| | | | |
 | |
 | |

 | | | | |
 | | | |
 | | | | |
| | | | |
 | |
 | |

 | | | | |
 | | | |
 | | | | |
| | | | |
 | |
 | |

 | | | | |
 | | | |
 | | | | |
| | | | |
 | |
 | |

 | | | | |
 | | | |
 | | | | |
| | | | |
 | |
 | |

 | | | | |
 | | | |
 | | | | |
| | | | |
 | |
 | |

 | | | | |
 | | | |
 | | | | |
| | | | |
 | |
 | |

 | | | | |
 | | | |
 | | | | |
| | | | |
 | |
 | |

 | | | | |
 | | | |
 | | | | |
| | | | |
 | |
 | |

 | | | | |
 | | | |
 | | | | |
| | | | |
 | |
 | |

 | | | | |
 | | | |
 | | | | |
| | | | |
 | |
 | _ | _

 | _ | | | |
 | | | _ |
 | | | _ | |
| | | | |
 | |
 | |

 | | | | |
 | | | |
 | | | | |
| | | N | מיתח | רק
 | <u>እ</u> እለ፣ | E 64
 | |

 | | | | |
 | | | |
 | | | | |
| 1 | | N | OTR | E D.
 | AMI | E, 64
 | : |

 | | | | |
 | | | |
 | | | | |
| 1[| | | |
 | |
 | | 1

 | | | | |
 | | | |
 | | | | |
| 16 | } | | |
 | | E, 64
LIN <i>i</i>
 | | 1

 | | | | |
 | | | |
 | | | | |
| 16 | | | |
 | |
 | | 1

 | | | | |
 | | | |
 | | | | |
| | | N | ORTI | H C.
 | |
 | | 1

 | | | | |
 | | | |
 | | | | |
| | enter (Ch | N | ORTI | H C.
 | |
 | | 1

 | | | | |
 | | | |
 | | | | |
| | enter (Ch | N | ORTI | H C.
 | |
 | | 1

 | | | | |
 | | | |
 | | | | |
| | enter (Ch | N | ORTI | H C.
 | ARO | LINA
Micial Bas
 | A, 8 | Box Se

 | | | | |
 | | | |
 | | | | : 11:30 A |
| an É. Smith C | enter (Ch | N | ORTI | H C.
 | ARO | LINA
Micial Bas
 | A, 8
sketbal
ne at | Box Se

 | Car | olina | | |
 | | | |
 | | Game | Dura | : 11:30 A
ation: 1:5
ce: 21,75 |
| an É. Smith C | enter (Ch | N | ORTI | H C.
 | ARO | Micial Bas
tre Dar
01/07/23
 | A, 8
sketbal
ne at
Smith C | Box Se

 | hapel H | olina | 1 | |
 | | | |
 | | Game
Atter | Dura | ation: 1:5
ce: 21,75 |
| an É. Smith C | enter (Ch | N(| DRTI | H C.
 | ARO | Micial Bas
tre Dar
01/07/23
 | A, 8
sketbal
ne at
Smith C | I Box So
North

 | hapel H | olina | 1 |
 | | Officia | als: T | ed Vale
 | | Game
Atter | Dura | tion: 1:5 |
| an É. Smith C | enter (Ch | NC
apel F | DRTI
Hill, N | H C.
 | ARO
No | Micial Bas
tre Dar
01/07/23
2022
 | A, 8
sketbal
me at
Smith C
-23 Mer | I Box Se
North
Center, C
1's Bask

 | hapel H
etball | olina
1 | | |
 | Bloc | s. | |
 | ntine, A.
Shooti | Game
Atter
Desai | Dura
ndan
Cha | ition: 1:5
ce: 21,75
nce Moor |
| an É. Smith C | | N(
apel H
Rec
Min | Cord: 84 | H C.
(C)
3P
M-A
 | ARO
No | Micial Bas
tre Dar
01/07/23
2022
Rebour
or Dr
 | A, 8
sketbal
ne at
Smith C
-23 Mer | Box So
North
Center, C
1's
Bask
Fouls
PF FD
 | tbal | AS | то | ST
 | Bloci
BS E | KS
BA + | ./- | :
1 st
 | ntine, A
Shooti
FG% | Game
Atter
J Desai
ng By
12-3 | Dura
ndan
Cha
Per | tion: 1:5
ce: 21,75
nce Moor
iod
38.7% |
| an É. Smith C
vcaa
otre Dame - 64
VO. Name
14 Nate Laszews | ki F | N(
apel H
Rec
<u>Min</u>
33:59 | Cord: 84
FG
M-A
7-10 | H C.
(C)
3P
M-A
1-1
 | ARO
No
FT
M-A
2-3 | Micial Bas
tre Dar
01/07/23
2022
Rebout
or Dr
2 6
 | A, 8
sketbal
ne at
Smith C
-23 Mer
nds
TOT
8 | Fouls
PF FD
2 3

 | TP | AS
0 | TO 5 | бт _в
 | Bloci
BS E | ks
3A +
0 -1 | ./ -
16 | 1 st
 | ntine, A
Shooti
FG%
3PT% | Game
Atter
J Desai
ng By
12-3
4-8 | Dura
ndan
Cha
Per | tion: 1:5
ce: 21,75
nce Moor
iod
38.7%
50.0% |
| otre Dame - 64
14. Nate Laszews
1 JJ Starting | ki F
G | Rec
<u>Min</u>
33:59
30:02 | Cord: 84 | H C.
(C)
3P
M-A
 | ARO
No
FT
M-A
2-3 | Micial Bas
tre Dar
01/07/23
2022
Rebour
or Dr
 | A, 8
sketbal
ne at
Smith C
-23 Mer | Fouls
PF FD
2 3
1 2

 | TP
17
10 | AS
0
3 | TO 5 | 0
2
 | Block
BS E
0 | KS
BA +
0 -1
3 -1 | -/-
16
17 | 1 st
 | ntine, A
Shooti
FG%
3PT%
FT% | Game
Atter
J Desai
ng By
12-3
4-8
0-3 | Dura
ndan
Cha
Per | tion: 1:5
ce: 21,75
nce Moor
iod
38.7% |
| an E. Smith C
Control Dame - 64
CO. Name
1 JJ Starling
5 Cormac Ryan
1 Marcus Hamn | ki F
G
nond G | Rec
Min
33:59
30:02
27:58
25:23 | Cord: 84
FG
M-A
7-10
4-10
3-12
2-8 | H C.
(C)
3 (0-5)
3P
M-A
1-1
1-4
2-5
2-4
 | ARO
No
FT
<u>M-A</u>
2-3
1-3
0-0
1-4 | LINA official Base tre Dan 01/07/23 2022 Rebound OR DR 2 6 1 1 1 0 0
 | A, B
sketbal
me at
Smith C
-23 Mer
a
Smith C
-23 Mer
a
Smith C | Fouls
PF FD
2 3
1 2
2 0
1 3

 | TP
17
10
8
7 | AS
0
3
2
3 | TO 5
1
2
2
1 | 5T
0
2
1
1
 | Block
BS E
0
0
1
0 | ks
3A +
0 -1
3 -1
0 -1
2 -1 | -/-
16
17
11 | 1 st
 | ntine, A
Shooti
FG%
3PT% | Game
Atter
J Desai
ng By
12-3
4-8 | Dura
ndan
Cha
Per
1 | tion: 1.5
ce: 21,75
nce Moor
iod
38.7%
50.0%
0% |
| An E. Smith C
VCD2
otre Dame - 64
IO. Name
1 JJ Starling
5 Cormac Ryan
10 Marcus Hamn
2 Dane Goodwir | ki F
G
nond G | Rec
Min
33:59
30:02
27:58
25:23
36:38 | Cord: 84
FG
M-A
7-10
4-10
3-12
2-8
5-10 | H C.
(C)
3 (0-5)
3 (0- | ARO
No
FT
1-3
0-0
1-4
0-0 | Image: Construction of the second s

 | A, B
sketbal
me at
Smith C
-23 Mer
8
3
6
0
7 | Box So
North
Center, C
PF FD
2 3
1 2
2 0
1 3
3 3
 | TP
17
10
8
7
10 | AS
0
3
2
3
1 | TO 5
1
2
2
1
0 | 5T
0
2
1
1
0
 | Bloci
BS E
0
1
0
0 | ks
BA
0 -1
3 -1
0 -1
2 -1
1 -1
 | -/-
16
17
11
12
10 | 1 st | ntine,
A
FG%
3PT%
FT%
FG%
3PT%
FT% | Game
Atter
J Desai
12-3
4-8
0-3
13-2
3-10
7-11 | Dura
ndan
, Cha
Per
1 | tion: 1:5
ce: 21,75
nce Moor
iod
38.7%
50.0%
0%
44.8%
30.0%
63.6% |
| ore Dame - 64
CON Name
1 JJ Starling
1 S Starling
2 Dane Goodwir
3 Tray Wertz | ki F
G
nond G | Rec
Min
33:59
30:02
27:58
25:23
36:38
29:28 | Cord: 84
FG
MA
7-10
3-12
2-6 | H C.
3 (0-5)
3P
M-A
1-1
1-4
2-5
2-4
0-1
1-3
 | FT
No
PT
No
PT
No
PT
No
PT
No
PT
No
PT
No
PT
No
PT
No
PT
No
PT
No
PT
No
PT
No
PT
No
PT
PT
PT
PT
PT
PT
PT
PT
PT
PT
PT
PT
PT | LINA dificial Base 01/07/23 2022 Rebound 01/07/23 2022 Rebound 01/07/23 2022 1 2 1 2 0 7 1
 | A, 8
sketbal
ne at
Smith 0
-23 Mer
8
3
6
0
7
3 | Box Sk North Center, C
 71's Basik PF FD 2 1 2 1 3 3 1
 | TP
17
10
8
7
10
7 | AS
0
3
2
3
1
2 | TO
1
2
2
1
0
1 | 5T E
 | Block
BS E
0
0
1
0
0
0 | ks
BA
0 -1
3 -1
0 -1
2 -1
1 -1
0 -1 | -/-
16
17
11
12
10 | 1 st
2 nd
 | ntine, A
FG%
3PT%
FG%
3PT%
FG%
FF%
FG% | Game
Atter
J Desai
12-3
4-8
0-3
13-2
3-10
7-11
25-6 | Dura
ndan
Cha
Per
1 | tion: 1:5
ce: 21,75
nce Moor
iod
38.7%
50.0%
44.8%
30.0%
63.6%
41.7% |
| an E. Smith C
vcn,
bre Dame - 64
VC. Name
14 Nate Laszews
1 JJ Starling
5 Cormac Ryan
10 Marcus Ryan
20 Dane Goodwir
3 Trey Wetz
25 Matt Zona | ki F
G
nond G
n G | Rec
Min
33:59
30:02
27:58
25:23
36:38
29:28
06:21 | Cord: 84
FG
MA
7-10
4-10
3-12
2-8
5-10
2-6
1-1 | 3 (0-5)
3 (0-5)
3 P
M-A
1-1
1-4
2-5
2-4
0-1
1-3
0-0
 | ARO
No
FT <u>M-A</u>
2-3
1-3
0-0
1-4
0-0
2-2
0-0 | Image: Construction of the second s
 | A, B
sketbal
ne at
Smith G
-23 Mer
Nor
8
3
6
0
7
7
3
0 | Box Sc North Center, C 12 2 1 2 1 3 3 1 1

 | TP
117
10
8
7
10
7
2 | AS
0
3
2
3
1 | TO 2
2
1
0
1
1
1 | 5T 1
2
1
1
0
0
0
 | Bloci
BS E
0
1
0
0
0
0
0 | ks
BA
0 -1
3 -1
0 -1
2 -1
1 -1
0 -1
0 -1
0 -1
0 -1 | -/-
16
17
11
12
10 | 1 st
2 nd
 | ntine, A
FG%
3PT%
FT%
FG%
3PT%
FT% | Game
Atter
J Desai
12-3
4-8
0-3
13-2
3-10
7-11 | Dura
ndan
, Cha
Per
1
9
0 | tion: 1:5
ce: 21,75
nce Moor
iod
38.7%
50.0%
0%
44.8%
30.0%
63.6% |
| an È. Smith C
Stre Dame - 64
CO. Name
1 J. Starling
1 Granze Hann
2 Dane Goodwir
3 Trey Wetz
2 Matt Zona
13 Dom Campbe
5 Matt Zona
13 Dom Campbe | ki F
G
G
n G
n G
II
Jr. | Rec
Rec
Min
33:59
30:02
27:58
29:28
06:21
07:11
01:30 | Hill, N
FG
MA
7-10
4-10
2-8
5-10
2-8
5-10
2-6
1-1
1-3
0-0 | 3 (0-5)
3 P
M-A
1-1
1-4
2-5
2-4
0-1
1-3
0-0
0-0
0-0
 | FT
No
1-3
0-0
1-4
0-0
1-2
0-0
1-2
0-0 | Micial Bas
tre Dar
2 6
1 2
1 5
0 0
0 7
1 1
0 0
0 0
1 1
0 0
0 1
1 1
0 0
0 1
0 1
 | A, B
sketbal
me at
Smith C
23 Mer
8
3
6
0
7
3
0
2
0 | Box Sc
North
Prouise
PF FD
2
3
1 2
2 0
1 3
3 1 1
1 1 0
5 2
0 0
 | Can hapel H stball 17 10 7 10 7 10 7 10 7 10 7 10 7 10 7 10 7 10 7 10 7 10 7 10 7 10 7 | AS
0
3
2
3
1
2
0
0
0
0
0 | TO 2
2
1
0
1
1
0
1
0
0
0 | 5T
2
1
1
0
0
0
0
0
0
 | Block
BS E
0
1
0
0
0
0
0
0
0
0
0 | KS +
BA +
0 -1
3 -1
0 -1
2 -1
1 -1
0 -1
-1
0 -1
-1
-1
-1
-1
-1
-1
-1
-1
-1 | -/-
16
17
11
12
10
10
8
2
0 | 1 st
2 nd
 | ntine, A
FG%
3PT%
FG%
3PT%
FG%
3PT%
FG%
3PT%
FT% | Game
Atter
J Desai
12-3
4-8
0-3
13-2
3-10
7-11
25-6
7-18
7-14 | Dura
ndan
Per
1
9
0 | tion: 1:5
ce: 21,75
nce Moor
iod
38.7%
50.0%
44.8%
30.0%
63.6%
41.7%
38.9% |
| an E. Smith C
voice
the Dame - 64
VO. Name
1 JJ Starling
5 Cormac Ryan
10 Marcus Hamn
20 Dane Goodwi
3 Trey Wertz
25 Matt Zona
13 Dom Campbel
12 Tony Sanders
24 Robby Carmo | ki F
G
G
n G
n G
II
Jr. | Rec
Min
33:59
27:58
25:23
36:38
29:28
29:28
29:28
29:28
29:28
29:28
29:28
29:28
29:28
29:28
29:28
29:28
29:28
29:28
29:28
29:28
29:28
29:28
29:28
29:28
29:28
29:28
29:28
29:28
29:28
29:28
29:28
29:28
29:28
29:28
29:28
29:28
29:28
29:28
29:28
29:28
29:28
29:28
29:28
29:28
29:28
29:28
29:28
29:28
29:28
29:28
29:28
29:28
29:28
29:28
29:28
29:28
29:28
29:28
29:28
29:28
29:28
29:28
29:28
29:28
29:28
29:28
29:28
29:28
29:28
29:28
29:28
29:28
29:28
29:28
29:28
29:28
29:28
29:28
29:28
29:28
29:28
29:28
29:28
29:28
29:28
29:28
29:28
29:28
29:28
29:28
29:28
29:28
29:28
29:28
29:28
29:28
29:28
29:28
29:28
29:28
29:28
29:28
29:28
29:28
29:28
29:28
29:28
29:28
29:28
29:28
29:28
29:28
29:28
29:28
29:28
29:28
29:28
29:28
29:28
29:28
29:28
29:28
29:28
29:28
29:28
29:28
29:28
29:28
29:28
29:28
29:28
29:28
29:28
29:28
29:28
29:28
29:28
29:28
29:28
29:28
29:28
29:28
29:28
29:28
29:28
29:28
29:28
29:28
29:28
29:28
29:28
29:28
29:28
29:28
29:28
29:28
29:28
29:28
29:28
29:28
29:28
29:28
29:28
29:28
29:28
29:28
29:28
29:28
29:28
29:28
29:28
29:28
29:28
29:28
29:28
29:28
29:28
29:28
29:28
29:28
29:28
29:28
29:28
29:28
29:28
29:28
29:28
29:28
29:28
29:28
29:28
29:28
29:28
29:28
29:28
29:28
29:28
29:28
29:28
29:28
29:28
29:28
29:28
29:28
29:28
29:28
29:28
29:28
29:28
29:28
29:28
29:28
29:28
29:28
29:28
29:28
29:28
29:28
29:28
29:28
29:28
29:28
29:28
29:28
29:28
29:28
29:28
29:28
29:28
29:28
29:28
29:28
29:28
29:28
29:28
29:28
29:28
29:28
29:28
29:28
29:28
29:28
29:28
29:28
29:28
29:28
29:28
29:28
29:28
29:28
29:28
29:28
29:28
29:28
29:28
29:28
29:28
29:28
29:28
29:28
29:28
29:28
29:28
29:28
29:28
29:28
29:28
29:28
29:28
29:28
29:28
29:28
29:28
29:28
29:28
29:28
29:28
29:28
29:28
29:28
29:28
29:28
29:28
29:28
29:28
29:28
29:28
29:28
29:28
29:28
29:28 | Cord: 8-4
FG
MA
7-10
4-10
3-12
2-8
5-10
2-6
1-1
1-3 | 3 (0-5)
3P
M-A
1-1
1.4
2-5
2-4
0-1
1.3
0-0
0-0
 | ARO
No
No
FT MA
2-3
1-3
0-0
1-4
0-0
1-2 | Micial Base
Tre Dar
01/07/23
2022
Rebound
01 07/23
2022
01 2
1 2
1 5
0 0
7
1 2
0 0
7
1 2
0 0
7
1 1
0 0
0 0
0 0
0 1
1 1
1 0
0 0
0
 | A, B
sketbal
me at
Smith C
23 Mer
8
3
6
0
7
3
3
0
2
0
0 | Box So North Center, C
 Tris Basic PF 2 3 1 3 3 1 1 0 5
 | Carne Carne hapel H
habel H
17
10
8
7
10
7
2
3
0
0
0
0 | AS
0
3
2
3
1
2
0
0 | TO \$ 1 2 2 1 0 1 1 0 1 0 0 0 0 0 | 5T
2
1
1
0
0
0
0
0
0
 | Block
BS E
0
1
0
0
0
0
0
0
0
0
0 | KS +
BA +
0 -1
3 -1
0 -1
2 -1
1 -1
0 -1 | -/-
16
17
11
12
10
10
8
2 | 1 st
2 nd
 | ntine, A
FG%
3PT%
FG%
3PT%
FG%
3PT%
FG%
3PT%
FT% | Game
Atter
J Desai
12-3
4-8
0-3
13-2
3-10
7-11
25-6
7-18
7-14 | Dura
ndan
Per
1
9
0 | tion: 1:5
ce: 21,75
nce Moor
38.7%
50.0%
0%
44.8%
30.0%
63.6%
41.7%
38.9%
50.0% |
| An E. Smith C
COLOR
Anter Dame - 64
CO. Name
1 JJ Starling
5 Cormac Hann
10 Marcus Hann
10 Marcus Hann
10 Marcus Hann
21 Dam Couching
25 Matt Zona
3 Tray Wertz
25 Matt Zona
12 Tony Sanders
24 Robby Carmo
eam | ki F
G
G
n G
n G
II
Jr. | Rec
Rec
Min
33:59
30:02
27:58
29:28
06:21
07:11
01:30 | Coord: 84
FG
M-A
7-10
4-10
3-12
2-8
5-10
2-6
1-1
1-3
0-0
0-0 | H C
3 (0-5)
3P
M-A
1-1
1-4
2-5
2-4
0-1
1-3
0-0
0-0
0-0
0-0
 | FT No
No
No
No
No
No
No
No
No
No
No
No
No
N | Hicial Bas
tre Dar
2022
Rebound
01.0722
2022
Rebound
01.072
0.07
0.0
0.0
0.0
0.0
0.0
0.0
0.
 | A, 8
sketbal
me at
Smith C
-23 Mer
*23 Mer
*3
6
0
7
7
3
6
0
7
2
0
0
0
3 | Box Sx North Denter, C
 2 3 3 1 1 0 0 0
 | Car hapel H tabal TP 17 10 7 10 7 3 0 0 0 0 | AS
0
3
2
3
1
2
0
0
0
0
0
0 | TO 5
1
2
2
1
0
1
1
0
0
0
0
0
0 | 5T
0
2
1
1
0
0
0
0
1
1
 | Block
BS E
0
1
0
0
0
0
0
0
0
0
0 | ks
AA
+
0 -1
3 -1
0 -1
2 -1
1 -1
0 | /-
16
17
11
12
10
10
8
2
0
1 | 1 st
2 nd
 | ntine, A
FG%
3PT%
FG%
3PT%
FG%
3PT%
FG%
3PT%
FT% | Game
Atter
J Desai
12-3
4-8
0-3
13-2
3-10
7-11
25-6
7-18
7-14 | Dura
ndan
Per
1
9
0 | tion: 1:5
ce: 21,75
nce Moor
38.7%
50.0%
0%
44.8%
30.0%
63.6%
41.7%
38.9%
50.0% |
| An E. Smith C
COLOR
Correct Dame - 64
HO. Name
HA Nate Laszews
J JS Starling
5 Cormac Ryan
10 Marcus Hann
10 Marcus Hann
20 Dane Goodwi
3 Trey Wertz
25 Matt Zona
3 Tory Wertz
25 Matt Zona
3 Dom Campbel
12 Tory Sanders
24 Robby Carmo
eam | ki F
G
G
n G
n G
II
Jr. | Rec
Rec
Min
33:59
30:02
27:58
29:28
06:21
07:11
01:30 | Hill, N
FG
MA
7-10
4-10
2-8
5-10
2-8
5-10
2-6
1-1
1-3
0-0 | H C
3 (0-5)
3P
M-A
1-1
1-4
2-5
2-4
0-1
1-3
0-0
0-0
0-0
0-0
 | FT No
No
No
No
No
No
No
No
No
No
No
No
No
N | Historial Base Witcial Base Vitre Dar 2022 Rebounder 2 6 1 2 6 1 2 0 0 1 0 1 2 7
 | A, 8
sketbal
me at
Smith C
-23 Mer
*23 Mer
*3
6
0
7
7
3
6
0
7
3
0
2
0
0
3
3
2 | Box Sc
North
Denter, C
2 3 3
3
3
1 1
1 0
5 2
2 0
1 3
3 3
1 1
1 0
0 0
0 0
0 0
0 0
 | Car
hapel H
tetbal
7
10
7
2
3
0
0
0
0
64 | AS
0
3
2
3
1
2
0
0
0
0
0
0
11 | TO \$ 1 2 2 1 0 1 1 0 0 0 8 | 5 E
 | Block
BBS E
0
0
1
0
0
0
0
0
0
0
0
1 | ks + 0 -1 3 -1 0 -1 2 -1 1 -1 0 -1 | /-
16
17
11
12
10
10
8
2
0
1 | 1 st
2 nd
 | ntine, A
FG%
3PT%
FG%
3PT%
FG%
3PT%
FG%
3PT%
FT% | Game
Atter
J Desai
12-3
4-8
0-3
13-2
3-10
7-11
25-6
7-18
7-14 | Dura
ndan
Per
1
9
0 | tion: 1:5
ce: 21,75
nce Moor
38.7%
50.0%
0%
44.8%
30.0%
63.6%
41.7%
38.9%
50.0% |
| An E. Smith C
Control Control Control Control
And Control Control Control Control
Control Control Control Control Control
Control Control Control Control Control
Control Control Control Control Control
Control Control Control Control Control Control
Control Control Control Control Control Control Control
Control Control Control Control Control Control Control Control
Control Control Co | ki F
G
G
n G
n G
II
Jr. | Rec
Min
33:59
30:02
27:58
36:38
29:28
06:21
07:11
01:30
01:30 | Coord: 84
FG
M-A
7-10
4-10
3-12
2-8
5-10
2-6
1-1
1-3
0-0
0-0 | (C)
3 (0-5)
3 P
M-A
1-1
1-4
2-5
2-4
0-1
1-3
0-0
0-0
0-0
0-0
0-0
0-0
7-18 | FT No
No
No
No
No
No
No
No
No
No
No
No
No
N | Historial Base Witcial Base Vitre Dar 2022
Rebounder 2 6 1 2 6 1 2 0 0 1 0 1 2 7
 | A, 8
sketbal
me at
Smith C
-23 Mer
*23 Mer
*3
6
0
7
3
6
0
7
3
0
2
0
0
3
3
2 | Box Sx North Denter, C 2 3 3 1 1 0 0 0

 | Car
hapel H
tetbal
7
10
7
2
3
0
0
0
0
64 | AS
0
3
2
3
1
2
0
0
0
0
0
0
11 | TO \$ 1 2 2 1 0 1 1 0 0 0 8 | 5 E
 | Block
BBS E
0
0
1
0
0
0
0
0
0
0
0
1 | ks + 0 -1 3 -1 0 -1 2 -1 1 -1 0 -1 | /-
16
17
11
12
10
10
8
2
0
1 | 1 st
2 nd
 | ntine, A
FG%
3PT%
FG%
3PT%
FG%
3PT%
FG%
3PT%
FT% | Game
Atter
J Desai
12-3
4-8
0-3
13-2
3-10
7-11
25-6
7-18
7-14 | Dura
ndan
, Cha
Per
1
9
0 | tion: 1:5
ce: 21,75
nce Moor
38.7%
50.0%
0%
44.8%
30.0%
63.6%
41.7%
38.9%
50.0% |
| An E. Smith C
Control Control Control Control
Anter Dame - 64
Control Control Control Control
Control Control Control Control
Control Control
Control Control Control
Control Control Control
Control Control Control
Control Control
Control Control
Control Control
Control Control Control Control
Control Control Control Control
Control Control Control Control
Control Control Control Control Control Control
Control Control | ki F
G
G
n G
n G
II
Jr. | Ree
8
8
8
8
8
8
8
8
9
2
7
5
8
9
2
7
5
8
9
2
7
5
8
9
2
7
5
8
9
2
7
5
9
1
9
1
9
1
9
1
9
1
9
1
9
1
9
1
9
1
9
1
9
1
9
1
9
1
9
1
9
1
9
1
9
1
9
1
9
1
9
1
9
1
9
1
9
1
9
1
9
1
9
1
9
1
9
1
9
1
9
1
9
1
9
1
9
1
9
1
9
1
9
1
9
1
9
1
9
1
9
1
9
1
9
1
9
1
9
1
9
1
9
1
9
1
9
1
9
1
9
1
9
1
9
1
9
1
9
1
9
1
9
1
9
1
9
1
9
1
9
1
9
1
9
1
9
1
9
1
9
1
9
1
9
1
9
1
9
1
9
1
9
1
9
1
9
1
9
1
9
1
9
1
9
1
9
1
9
1
9
1
9
1
9
1
9
1
9
1
9
1
9
1
9
1
9
1
9
1
9
1
9
1
9
1
9
1
9
1
9
1
9
1
9
1
9
1
9
1
9
1
1
1
1
1
1
1
1
1
1
1
1
1 | Hill, N
FG
FG
FG
FG
FG
FG
FG
FG | (C)
3 (0-5)
3 P
M-A
1-1
1-4
2-5
2-4
0-1
1-3
0-0
0-0
0-0
0-0
0-0
0-0
7-18 | FT MAA
No
No
FT MAA
2-3
1-3
0-0
1-4
0-0
0-0
0-0
0-0
0-0
7-14 | High High <th< td=""><td>A, B
sketbal
me at
Smith C
223
Mer
nds
7
3
6
0
7
3
0
2
0
0
3
3
2
0
0
3
3
2
1
1
1
1
1
1
1
1
1
1
1
1
1</td><td>Box Sc North benter, C 1 2 3 3 3 1 1 5 2 0 0 16 14 16 14 Foulls 1</td><td>TP
177
10
8
7
10
7
2
3
0
0
0
6
4
8
5
5
7
7
7
7
2
3
0
0
0
0
6
4</td><td>AS
0
3
2
3
1
2
0
0
0
0
0
0
0
11
1
1
1</td><td>TO \$ 1 2 2 1 0 1 1 0 0 0 0 8</td><td>51 1
2
1
1
1
0
0
0
0
0
0
0
1
5
Cam</td><td>Block
BS E
0
0
1
0
0
0
0
0
0
0
0
0
1
1
Block
Block</td><td>ks -1 0 -1 3 -1 2 -1 1 -1 0 -1 1 -1 1<td>-/-
16
17
11
12
10
10
8
2
0
1
17
17
10
10
10
11
12
10
10
11
12
10
10
11
12
10
11
12
10
11
12
10
11
12
10
11
12
10
11
12
10
11
12
10
11
12
10
11
12
10
11
12
10
11
12
10
11
12
10
10
11
12
10
10
10
10
10
10
10
10
10
10</td><td>1st
2nd
GM
;</td><td>ntine, A
Shooti
FG%
3PT%
FG%
3PT%
FG%
3PT%
FG%
3PT%
Dead</td><td>Game
Atter
J Desai
12-3
4-8
0-3
13-2
3-10
7-11
25-6
7-18
7-14
Ball Re</td><td>Per
1
9
0
2
2
2
2
2
2
2
2
2
2
2
2
2
2
2
2
2
2</td><td>tion: 1.5.2000
tiod
tiod
44.8%
0.0%
63.6%
44.7%
38.9%
50.0%
0,0%
1,7%
38.9%
50.0%
1,7%
1,7%
1,7%
1,7%
1,7%
1,7%
1,7%
1,7%
1,7%
1,7%
1,7%
1,7%
1,7%
1,7%
1,7%
1,7%
1,7%
1,7%
1,7%
1,7%
1,7%
1,7%
1,7%
1,7%
1,7%
1,7%
1,7%
1,7%
1,7%
1,7%
1,7%
1,7%
1,7%
1,7%
1,7%
1,7%
1,7%
1,7%
1,7%
1,7%
1,7%
1,7%
1,7%
1,7%
1,7%
1,7%
1,7%
1,7%
1,7%
1,7%
1,7%
1,7%
1,7%
1,7%
1,7%
1,7%
1,7%
1,7%
1,7%
1,7%
1,7%
1,7%
1,7%
1,7%
1,7%
1,7%
1,7%
1,7%
1,7%
1,7%
1,7%
1,7%
1,7%
1,7%
1,7%
1,7%
1,7%
1,7%
1,7%
1,7%
1,7%
1,7%
1,7%
1,7%
1,7%
1,7%
1,7%
1,7%
1,7%
1,7%
1,7%
1,7%
1,7%
1,7%
1,7%
1,7%
1,7%
1,7%
1,7%
1,7%
1,7%
1,7%
1,7%
1,7%
1,7%
1,7%
1,7%
1,7%
1,7%
1,7%
1,7%
1,7%
1,7%
1,7%
1,7%
1,7%
1,7%
1,7%
1,7%
1,7%
1,7%
1,7%
1,7%
1,7%
1,7%
1,7%
1,7%
1,7%
1,7%
1,7%
1,7%
1,7%
1,7%
1,7%
1,7%
1,7%
1,7%
1,7%
1,7%
1,7%
1,7%
1,7%
1,7%
1,7%
1,7%
1,7%
1,7%
1,7%
1,7%
1,7%
1,7%
1,7%
1,7%
1,7%
1,7%
1,7%
1,7%
1,7%
1,7%
1,7%
1,7%
1,7%
1,7%
1,7%
1,7%
1,7%
1,7%
1,7%
1,7%
1,7%
1,7%
1,7%
1,7%
1,7%
1,7%
1,7%
1,7%
1,7%
1,7%
1,7%
1,7%
1,7%
1,7%
1,7%
1,7%
1,7%
1,7%
1,7%
1,7%
1,7%
1,7%
1,7%
1,7%
1,7%
1,7%
1,7%
1,7%
1,7%
1,7%
1,7%
1,7%
1,7%
1,7%
1,7%
1,7%
1,7%
1,7%
1,7%
1,7%
1,7%
1,7%
1,7%
1,7%
1,7%
1,7%
1,7%
1,7%
1,7%
1,7%
1,7%
1,7%
1,7%
1,7%
1,7%
1,7%
1,7%
1,7%
1,7%
1,7%
1,7%
1,7%
1,7%
1,7%
1,7%
1,7%
1,7%
1,7%
1,7%
1,7%
1,7%
1,7%
1,7%
1,7%
1,7%
1,7%
1,7%
1,7%
1,7%
1,7%
1,7%
1,7%
1,7%
1,7%
1,7%
1,7%
1,7%
1,7%
1,7%
1,7%
1,7%
1,7%
1,7%
1,7%
1,7%
1,7%
1,7%
1,7%
1,7%
1,7%
1,7%
1,7%
1,7%
1,7%
1,7%
1,7%
1,7%
1,7%
1,7%
1,7%
1,7%
1,7%
1,7%
1,7%
1,7%
1,7%
1,7%
1,7%
1,7%
1,7%
1,7%
1,7%
1,7%
1,7%
1,7%
1,7%
1,7%
1,7%
1,7%
1,7%
1,7%
1,7%
1,7%
1,7%
1,7%
1,7%
1,7%
1,7%
1,7%
1,7%
1,7%
1,7%
1,7%
1,7%
1,7%
1,7%
1,7%
1,7%
1,7%
1,7%
1,7%
1,7%
1,7%
1,7%
1,7%
1,7%
1</td></td></th<>
 | A, B
sketbal
me at
Smith C
223 Mer
nds
7
3
6
0
7
3
0
2
0
0
3
3
2
0
0
3
3
2
1
1
1
1
1
1
1
1
1
1
1
1
1 | Box Sc North benter, C 1 2 3 3 3 1 1 5 2 0 0 16 14 16 14 Foulls 1
 | TP
177
10
8
7
10
7
2
3
0
0
0
6
4
8
5
5
7
7
7
7
2
3
0
0
0
0
6
4
 | AS
0
3
2
3
1
2
0
0
0
0
0
0
0
11
1
1
1 | TO \$ 1 2 2 1 0 1 1 0 0 0 0 8 | 51 1
2
1
1
1
0
0
0
0
0
0
0
1
5
Cam
 | Block
BS E
0
0
1
0
0
0
0
0
0
0
0
0
1
1
Block
Block | ks -1 0 -1 3 -1 2 -1 1 -1 0 -1 1 -1 1 <td>-/-
16
17
11
12
10
10
8
2
0
1
17
17
10
10
10
11
12
10
10
11
12
10
10
11
12
10
11
12
10
11
12
10
11
12
10
11
12
10
11
12
10
11
12
10
11
12
10
11
12
10
11
12
10
11
12
10
11
12
10
10
11
12
10
10
10
10
10
10
10
10
10
10</td> <td>1st
2nd
GM
;</td> <td>ntine, A
Shooti
FG%
3PT%
FG%
3PT%
FG%
3PT%
FG%
3PT%
Dead</td> <td>Game
Atter
J Desai
12-3
4-8
0-3
13-2
3-10
7-11
25-6
7-18
7-14
Ball Re</td> <td>Per
1
9
0
2
2
2
2
2
2
2
2
2
2
2
2
2
2
2
2
2
2</td> <td>tion: 1.5.2000
tiod
tiod
44.8%
0.0%
63.6%
44.7%
38.9%
50.0%
0,0%
1,7%
38.9%
50.0%
1,7%
1,7%
1,7%
1,7%
1,7%
1,7%
1,7%
1,7%
1,7%
1,7%
1,7%
1,7%
1,7%
1,7%
1,7%
1,7%
1,7%
1,7%
1,7%
1,7%
1,7%
1,7%
1,7%
1,7%
1,7%
1,7%
1,7%
1,7%
1,7%
1,7%
1,7%
1,7%
1,7%
1,7%
1,7%
1,7%
1,7%
1,7%
1,7%
1,7%
1,7%
1,7%
1,7%
1,7%
1,7%
1,7%
1,7%
1,7%
1,7%
1,7%
1,7%
1,7%
1,7%
1,7%
1,7%
1,7%
1,7%
1,7%
1,7%
1,7%
1,7%
1,7%
1,7%
1,7%
1,7%
1,7%
1,7%
1,7%
1,7%
1,7%
1,7%
1,7%
1,7%
1,7%
1,7%
1,7%
1,7%
1,7%
1,7%
1,7%
1,7%
1,7%
1,7%
1,7%
1,7%
1,7%
1,7%
1,7%
1,7%
1,7%
1,7%
1,7%
1,7%
1,7%
1,7%
1,7%
1,7%
1,7%
1,7%
1,7%
1,7%
1,7%
1,7%
1,7%
1,7%
1,7%
1,7%
1,7%
1,7%
1,7%
1,7%
1,7%
1,7%
1,7%
1,7%
1,7%
1,7%
1,7%
1,7%
1,7%
1,7%
1,7%
1,7%
1,7%
1,7%
1,7%
1,7%
1,7%
1,7%
1,7%
1,7%
1,7%
1,7%
1,7%
1,7%
1,7%
1,7%
1,7%
1,7%
1,7%
1,7%
1,7%
1,7%
1,7%
1,7%
1,7%
1,7%
1,7%
1,7%
1,7%
1,7%
1,7%
1,7%
1,7%
1,7%
1,7%
1,7%
1,7%
1,7%
1,7%
1,7%
1,7%
1,7%
1,7%
1,7%
1,7%
1,7%
1,7%
1,7%
1,7%
1,7%
1,7%
1,7%
1,7%
1,7%
1,7%
1,7%
1,7%
1,7%
1,7%
1,7%
1,7%
1,7%
1,7%
1,7%
1,7%
1,7%
1,7%
1,7%
1,7%
1,7%
1,7%
1,7%
1,7%
1,7%
1,7%
1,7%
1,7%
1,7%
1,7%
1,7%
1,7%
1,7%
1,7%
1,7%
1,7%
1,7%
1,7%
1,7%
1,7%
1,7%
1,7%
1,7%
1,7%
1,7%
1,7%
1,7%
1,7%
1,7%
1,7%
1,7%
1,7%
1,7%
1,7%
1,7%
1,7%
1,7%
1,7%
1,7%
1,7%
1,7%
1,7%
1,7%
1,7%
1,7%
1,7%
1,7%
1,7%
1,7%
1,7%
1,7%
1,7%
1,7%
1,7%
1,7%
1,7%
1,7%
1,7%
1,7%
1,7%
1,7%
1,7%
1,7%
1,7%
1,7%
1,7%
1,7%
1,7%
1,7%
1,7%
1,7%
1,7%
1,7%
1,7%
1,7%
1,7%
1,7%
1,7%
1,7%
1,7%
1,7%
1,7%
1,7%
1,7%
1,7%
1,7%
1,7%
1,7%
1,7%
1,7%
1,7%
1,7%
1,7%
1,7%
1,7%
1,7%
1,7%
1,7%
1,7%
1,7%
1,7%
1,7%
1,7%
1,7%
1,7%
1,7%
1,7%
1,7%
1,7%
1,7%
1,7%
1,7%
1,7%
1,7%
1,7%
1,7%
1,7%
1,7%
1,7%
1,7%
1,7%
1,7%
1,7%
1,7%
1,7%
1,7%
1,7%
1,7%
1,7%
1,7%
1,7%
1,7%
1,7%
1,7%
1,7%
1</td> | -/-
16
17
11
12
10
10
8
2
0
1
17
17
10
10
10
11
12
10
10
11
12
10
10
11
12
10
11
12
10
11
12
10
11
12
10
11
12
10
11
12
10
11
12
10
11
12
10
11
12
10
11
12
10
11
12
10
11
12
10
10
11
12
10
10
10
10
10
10
10
10
10
10 | 1 st
2 nd
GM
;
 | ntine, A
Shooti
FG%
3PT%
FG%
3PT%
FG%
3PT%
FG%
3PT%
Dead | Game
Atter
J Desai
12-3
4-8
0-3
13-2
3-10
7-11
25-6
7-18
7-14
Ball Re | Per
1
9
0
2
2
2
2
2
2
2
2
2
2
2
2
2
2
2
2
2
2 | tion: 1.5.2000
tiod
tiod
44.8%
0.0%
63.6%
44.7%
38.9%
50.0%
0,0%
1,7%
38.9%
50.0%
1,7%
1,7%
1,7%
1,7%
1,7%
1,7%
1,7%
1,7%
1,7%
1,7%
1,7%
1,7%
1,7%
1,7%
1,7%
1,7%
1,7%
1,7%
1,7%
1,7%
1,7%
1,7%
1,7%
1,7%
1,7%
1,7%
1,7%
1,7%
1,7%
1,7%
1,7%
1,7%
1,7%
1,7%
1,7%
1,7%
1,7%
1,7%
1,7%
1,7%
1,7%
1,7%
1,7%
1,7%
1,7%
1,7%
1,7%
1,7%
1,7%
1,7%
1,7%
1,7%
1,7%
1,7%
1,7%
1,7%
1,7%
1,7%
1,7%
1,7%
1,7%
1,7%
1,7%
1,7%
1,7%
1,7%
1,7%
1,7%
1,7%
1,7%
1,7%
1,7%
1,7%
1,7%
1,7%
1,7%
1,7%
1,7%
1,7%
1,7%
1,7%
1,7%
1,7%
1,7%
1,7%
1,7%
1,7%
1,7%
1,7%
1,7%
1,7%
1,7%
1,7%
1,7%
1,7%
1,7%
1,7%
1,7%
1,7%
1,7%
1,7%
1,7%
1,7%
1,7%
1,7%
1,7%
1,7%
1,7%
1,7%
1,7%
1,7%
1,7%
1,7%
1,7%
1,7%
1,7%
1,7%
1,7%
1,7%
1,7%
1,7%
1,7%
1,7%
1,7%
1,7%
1,7%
1,7%
1,7%
1,7%
1,7%
1,7%
1,7%
1,7%
1,7%
1,7%
1,7%
1,7%
1,7%
1,7%
1,7%
1,7%
1,7%
1,7%
1,7%
1,7%
1,7%
1,7%
1,7%
1,7%
1,7%
1,7%
1,7%
1,7%
1,7%
1,7%
1,7%
1,7%
1,7%
1,7%
1,7%
1,7%
1,7%
1,7%
1,7%
1,7%
1,7%
1,7%
1,7%
1,7%
1,7%
1,7%
1,7%
1,7%
1,7%
1,7%
1,7%
1,7%
1,7%
1,7%
1,7%
1,7%
1,7%
1,7%
1,7%
1,7%
1,7%
1,7%
1,7%
1,7%
1,7%
1,7%
1,7%
1,7%
1,7%
1,7%
1,7%
1,7%
1,7%
1,7%
1,7%
1,7%
1,7%
1,7%
1,7%
1,7%
1,7%
1,7%
1,7%
1,7%
1,7%
1,7%
1,7%
1,7%
1,7%
1,7%
1,7%
1,7%
1,7%
1,7%
1,7%
1,7%
1,7%
1,7%
1,7%
1,7%
1,7%
1,7%
1,7%
1,7%
1,7%
1,7%
1,7%
1,7%
1,7%
1,7%
1,7%
1,7%
1,7%
1,7%
1,7%
1,7%
1,7%
1,7%
1,7%
1,7%
1,7%
1,7%
1,7%
1,7%
1,7%
1,7%
1,7%
1,7%
1,7%
1,7%
1,7%
1,7%
1,7%
1,7%
1,7%
1,7%
1,7%
1,7%
1,7%
1,7%
1,7%
1,7%
1,7%
1,7%
1,7%
1,7%
1,7%
1,7%
1,7%
1,7%
1,7%
1,7%
1,7%
1,7%
1,7%
1,7%
1,7%
1,7%
1,7%
1,7%
1,7%
1,7%
1,7%
1,7%
1,7%
1,7%
1,7%
1,7%
1,7%
1,7%
1,7%
1,7%
1,7%
1,7%
1,7%
1,7%
1,7%
1,7%
1,7%
1,7%
1,7%
1,7%
1,7%
1,7%
1,7%
1,7%
1,7%
1,7%
1,7%
1,7%
1,7%
1,7%
1,7%
1,7%
1,7%
1,7%
1,7%
1,7%
1,7%
1,7%
1 |
| an È. Smith C
COLOR
Alter Dame - 64
40. Name
1 J. Starling
5 Cormac Hann
1 Marcus Hann
10 Marcus Hann
10 Marcus Hann
10 Marcus Hann
10 Marcus Hann
10 Marcus Hann
12 Tony Sanders
12 Tony Sanders
13 Dom Campbel
12 Tony Sanders
14 Name | ki F
C
cond C
n C
II
Jr.
dy | Rec
Rec
Min
33:59
27:58
29:28
06:21
01:30
01:30
01:30
Rec
Min | Cord: 8-8
FG
4:11, N
4:10
3-12
5-10
2-6
1-1
1-3
0-0
0-0
2-5-60
2-5-60
2-5-60
0-0
0-0
0-0
0-0
0-0
0-0
0-0
0-0
0-0 | н С
3 (0-5)
3 (0-5 | FT
No
FT
1-3
0-0
1-2
2-2
0-0
0-0
1-2
2-2
0-0
0-0
1-2
1-3
0-0
1-4
FT
M-A | Hickal Base tre Dar 01/07/23 2002 Rebould 01 01 01 2 1 2 1 2 1 2 0 0 0 1 2 1 2 0 0 0 0 1 2 7 25 Tec 0 0 0 0 0 0 1 2 7 25 Tec

 | A, B
sketbal
me at
Smith C
2:23 Meri
mds
1:23 Meri
8:3
6:0
0:23 Meri
8:3
6:0
0:23 Meri
8:3
6:0
0:23 Meri
9:23 Meri
9:24 Meri
9:25 Meri | Box Sc North Content, C Fouls PF PI 2 3 3 1 1 5 2 0 0 0 16 14 Fouls PF
 | TP 17 10 7 0 0 0 64 s:Rya | AS
0
3
2
3
1
2
0
0
0
0
0
0
11
1
1
1
2
0
0
0
0
0
0 | TO \$ 1 2 2 1 0 1 1 0 0 0 8 4 7.21 | 51 e
0
2
1
1
1
0
0
0
0
0
0
0
1
5
Cam
 | Block
BBS E
0
0
1
0
0
0
0
0
0
0
0
0
0
0
0
0
0
0
0 | ks -1 0 -1 3 -1 2 -1 2 -1 1 -1 0 -1
 1 -1 1 <td>-/-
16
17
11
12
10
10
8
2
0
1
17
17
17
</td> <td>2nd
3
GM
1
1
1
1
1</td> <td>ntine, A
Shooti
FG%
3PT%
FG%
3PT%
FG%
3PT%
Dead</td> <td>Game
Atter
J Desai
J Desai
12-3
4-8
0-3
13-2
3-10
7-11
25-6
7-18
7-14
8all Ro
7-18
8all Ro</td> <td>Per 2</td> <td>tion: 1:5: 1:5: 1:5: 1:5: 1:5: 1:5: 1:5: 1:</td> | -/-
16
17
11
12
10
10
8
2
0
1
17
17
17
 | 2 nd
3
GM
1
1
1
1
1 | ntine, A
Shooti
FG%
3PT%
FG%
3PT%
FG%
3PT%
Dead
 | Game
Atter
J Desai
J Desai
12-3
4-8
0-3
13-2
3-10
7-11
25-6
7-18
7-14
8all Ro
7-18
8all Ro | Per 2 | tion: 1:5: 1:5: 1:5: 1:5: 1:5: 1:5: 1:5: 1: |
| an È. Smith C
vorue
bre Dame - 64
10. Name
1 JJ Starling
5 Cormac Ryan
10 Marcus Hann
23 Dane Goodwi
3 Trey Wertz
25 Mati Zona
3 Dom Campbel
12 Tony Sanders
24 Robby Carbo
cam
otals
borth Carolina - 81
40. Name
5 Armando Bacc | ki F
G
nond C
n C
Jr.
Jr.
Jr.
Jr. | Rece
Min
33:59
30:02
27:58
29:28
06:21
07:11
01:30
01:30
Rec
Min
31:21 | Hill, N
5000 | 3 (0-5)
3 (| FT
No
PT
No
PT
No
PT
No
PT
No
PT
No
PT
No
PT
No
PT
No
PT
No
PT
No
PT
No
PT
No
PT
No
PT
PT
PT
PT
PT
PT
PT
PT
PT
PT
PT
PT
PT | Hicial Bas 01/07/22 Rebound 01/07/22 1 2 1 2 1 2 1 2 1 2 1 2 1 2 1 2 1 2 1 2 1 2 1 2 1 2 1 2 1 2 2 2 2 2 2 2 3 3 4 2 5 5 6

 | A, B
sketbal
me at
Smith G
:23 Mes
3
6
0
7
3
6
0
7
3
0
2
0
0
3
3
2
0
0
3
3
2
2
13 | Box Sx North Zenter, C 1's Bask PF FOUIS 1 2 3 1 1 0 0 0 0 16 14 Fouls PF FO 10 15 2 0 0 0 16 14 Fouls PF FO
 | TP 17 10 7 0 0 0 0 0 0 0 0 0 64 s:Rya
 | AS
0
3
2
3
1
2
0
0
0
0
0
0
0
11
1
1
8
8
4 | TO \$ 1 2 1 1 2 1 0 1 1 0 0 0 8 4 7.21 TO 2 | 51 e
2
1
1
1
0
0
0
0
0
0
0
1
5
Cam
5
0
0
0
0
0
0
0
0
0
0
0
0
0
 | Block
BS E
0
0
1
0
0
0
0
0
0
0
0
0
0
0
0
0 | ks + 3A + 00 -1 33 -1 00 -1 11 -1 00 -1 00 -1 00 -1 00 -1 00 -1 00 -1 00 -1 0 -1 0 -1 0 -1 | -/-
16
17
11
12
10
8
2
0
1
17
17
17
17
9 | 1 st
2 nd
GM
1 st
 | ntine, A
Shooti
FG%
SPT%
FG%
SPT%
FG%
Dead
Shooti
FG%
Shooti | Game
Atter
J Desai
12-3
4-8
0-3
13-2
3-10
7-11
25-6
7-18
7-14
Ball Ro
ng By
16-3
5-10 | Per
2 | tion: 1:5: 1:5: 1:5: 1:5: 1:5: 1:5: 1:5: 1: |
| an È. Smith C
Construction
All Nate Laszews
J JS Starling
5 Cormac Hann
1 Marcus Hann
1 Marcus Hann
1 Marcus Hann
1 Marcus Hann
2 Dane Goodwi
2 Tory Sanders
24 Robby Carmo
eam
Cotals
Construction
Construction
Construction
Construction
Construction
Construction
Construction
Construction
Construction
Construction
Construction
Construction
Construction
Construction
Construction
Construction
Construction
Construction
Construction
Construction
Construction
Construction
Construction
Construction
Construction
Construction
Construction
Construction
Construction
Construction
Construction
Construction
Construction
Construction
Construction
Construction
Construction
Construction
Construction
Construction
Construction
Construction
Construction
Construction
Construction
Construction
Construction
Construction
Construction
Construction
Construction
Construction
Construction
Construction
Construction
Construction
Construction
Construction
Construction
Construction
Construction
Construction
Construction
Construction
Construction
Construction
Construction
Construction
Construction
Construction
Construction
Construction
Construction
Construction
Construction
Construction
Construction
Construction
Construction
Construction
Construction
Construction
Construction
Construction
Construction
Construction
Construction
Construction
Construction
Construction
Construction
Construction
Construction
Construction
Construction
Construction
Construction
Construction
Construction
Construction
Construction
Construction
Construction
Construction
Construction
Construction
Construction
Construction
Construction
Construction
Construction
Construction
Construction
Construction
Construction
Construction
Construction
Construction
Construction
Construction
Construction
Construction
Construction
Construction
Construction
Construction
Construction
Construction
Construction
Construction
Construction
Construction
C | ki F
C
Coond C
a C
II
Jr.
dy | Rec
Min
33:59
30:02
27:58
36:38
25:23
36:38
25:23
36:38
25:23
36:38
25:23
36:38
25:23
36:38
25:23
36:38
25:23
36:38
25:23
36:38
25:23
36:38
25:23
36:38
25:23
36:38
25:23
36:38
25:23
36:38
25:23
36:38
25:23
36:38
25:23
36:38
25:23
36:38
25:23
36:38
25:23
36:38
25:25
36:38
25:25
36:38
25:25
36:38
25:25
36:38
25:25
36:38
25:25
36:38
25:25
36:38
25:25
36:38
25:25
36:38
25:25
36:38
25:25
36:38
25:25
36:38
25:25
36:38
25:25
36:38
25:25
36:38
25:25
36:38
25:25
36:38
25:25
36:38
25:25
36:38
25:25
36:38
25:25
36:38
25:25
36:38
25:25
36:38
25:25
36:38
25:25
36:38
25:25
36:38
25:25
36:38
25:25
36:38
25:25
36:38
25:25
36:38
25:25
36:38
25:25
36:38
25:25
36:38
25:25
36:38
25:25
36:38
25:25
36:38
25:25
36:38
25:25
36:38
25:25
36:38
25:25
36:38
25:25
36:38
25:25
36:38
25:25
36:38
25:25
36:38
25:25
36:38
25:25
36:38
25:25
36:38
25:25
36:38
25:25
36:38
25:25
36:38
25:25
37:25
37:25
37:25
37:25
37:25
37:25
37:25
37:25
37:25
37:25
37:25
37:25
37:25
37:25
37:25
37:25
37:25
37:25
37:25
37:25
37:25
37:25
37:25
37:25
37:25
37:25
37:25
37:25
37:25
37:25
37:25
37:25
37:25
37:25
37:25
37:25
37:25
37:25
37:25
37:25
37:25
37:25
37:25
37:25
37:25
37:25
37:25
37:25
37:25
37:25
37:25
37:25
37:25
37:25
37:25
37:25
37:25
37:25
37:25
37:25
37:25
37:25
37:25
37:25
37:25
37:25
37:25
37:25
37:25
37:25
37:25
37:25
37:25
37:25
37:25
37:25
37:25
37:25
37:25
37:25
37:25
37:25
37:25
37:25
37:25
37:25
37:25
37:25
37:25
37:25
37:25
37:25
37:25
37:25
37:25
37:25
37:25
37:25
37:25
37:25
37:25
37:25
37:25
37:25
37:25
37:25
37:25
37:25
37:25
37:25
37:25
37:25
37:25
37:25
37:25
37:25
37:25
37:25
37:25
37:25
37:25
37:25
37:25
37:25
37:25
37:25
37:25
37:25
37:25
37:25
37:25
37:25
37:25
37:25
37:25
37:25
37:25
37:25
37:25
37:25
37:25
37:25
37:25
37:25
37:25
37:25
37:25
37:25 | Hill, N
Fill, N
Fil | H C
3 (0-5)
3 P
M-A
2-5
2-4
0-1
1-3
0-0
0-0
0-0
7-18
3 P
M-A
0-1
0-1 | С С
No
Ко
Ко
Ко
Ко
Ко
Ко
Ко
Ко
Ко
Ко | Micial Base micial Base tre Dar 01.07/22 2 6 0 0 1 2 6 0 0 0 1 2 5 7 25 Tec 0 0 0 0 1 2 7 25 Tec 0 0 0 1 2 6 0 3

 | A, B
sketbal
me at
Smith C
2:23 Meri
mds
1:23 Meri
8:3
6:0
0:23 Meri
8:3
6:0
0:23 Meri
8:3
6:0
0:23 Meri
9:23 Meri
9:24 Meri
9:25 Meri | Box Sx North Conter, C 2 3 3 3 1 1 0 0 0 16 14 Fouls Fouls Image: State S
 | TP 17 10 7 10 7 30 0 64 5 7 23 0 64 5 7 23 30 0 64 3 5 7 23 30 10 23 30 10 23 30 10 10 10 10 10 10 10 10 10 11 12 13 | AS
0
3
2
3
1
2
0
0
0
0
0
0
11
1
1
1
2
0
0
0
0
0
0 | TO \$ 1 2 2 1 0 1 1 0 0 0 8 4 7.21 | 51 e
2
1
1
1
0
0
0
0
0
0
0
1
5
Cam
5
0
0
0
0
0
0
0
0
0
0
0
0
0
 | Block
BBS E
0
0
1
0
0
0
0
0
0
0
0
0
0
0
0
0
0
0
0 | ks + 3A + 00 -1 01 -1 01 -1 01 -1 00 -1 00 -1 00 -1 00 -1 00 -1 00 -1 00 -1 00 -1 00 -1 00 -1 00 0
 | -/-
16
17
11
12
10
8
2
0
1
17
:21
+/-
9
7 | 1 st
2 nd
GM
1 st
1 st | ntine, A
Shooti
FG%
3PT%
FG%
3PT%
FG%
3PT%
Dead | Game
Atter
J Desai
J Desai
12-3
4-8
0-3
13-2
3-10
7-11
25-6
7-18
7-14
8all Ro
7-18
8all Ro | Per
2
0
0
1
2
0
1
1
1
1
1
1
1
1
1
1
1
1
1 | tion: 1:5: 1:5: 1:5: 1:5: 1:5: 1:5: 1:5: 1:
 |
| an È. Smith C
Contro Dame - 64
CON Name
1 JJ Starling
5 Cormac Ryan
1 JJ Starling
5 Cormac Ryan
10 Marcus Harl
10 Marcus Harl
25 Matt Zona
3 Trey Wertz
25 Matt Zona
10 Dom Campbel
12 Tony Sanders
24 Robby Carmo
eam
Cotals
Cotals
Cotals
Cotals
Cotals
Cotals
Cotals
Cotals
Cotals
Cotals
Cotals
Cotals
Cotals
Cotals
Cotals
Cotals
Cotals
Cotals
Cotals
Cotals
Cotals
Cotals
Cotals
Cotals
Cotals
Cotals
Cotals
Cotals
Cotals
Cotals
Cotals
Cotals
Cotals
Cotals
Cotals
Cotals
Cotals
Cotals
Cotals
Cotals
Cotals
Cotals
Cotals
Cotals
Cotals
Cotals
Cotals
Cotals
Cotals
Cotals
Cotals
Cotals
Cotals
Cotals
Cotals
Cotals
Cotals
Cotals
Cotals
Cotals
Cotals
Cotals
Cotals
Cotals
Cotals
Cotals
Cotals
Cotals
Cotals
Cotals
Cotals
Cotals
Cotals
Cotals
Cotals
Cotals
Cotals
Cotals
Cotals
Cotals
Cotals
Cotals
Cotals
Cotals
Cotals
Cotals
Cotals
Cotals
Cotals
Cotals
Cotals
Cotals
Cotals
Cotals
Cotals
Cotals
Cotals
Cotals
Cotals
Cotals
Cotals
Cotals
Cotals
Cotals
Cotals
Cotals
Cotals
Cotals
Cotals
Cotals
Cotals
Cotals
Cotals
Cotals
Cotals
Cotals
Cotals
Cotals
Cotals
Cotals
Cotals
Cotals
Cotals
Cotals
Cotals
Cotals
Cotals
Cotals
Cotals
Cotals
Cotals
Cotals
Cotals
Cotals
Cotals
Cotals
Cotals
Cotals
Cotals
Cotals
Cotals
Cotals
Cotals
Cotals
Cotals
Cotals
Cotals
Cotals
Cotals
Cotals
Cotals
Cotals
Cotals
Cotals
Cotals
Cotals
Cotals
Cotals
Cotals
Cotals
Cotals
Cotals
Cotals
Cotals
Cotals
Cotals
Cotals
Cotals
Cotals
Cotals
Cotals
Cotals
Cotals
Cotals
Cotals
Cotals
Cotals
Cotals
Cotals
Cotals
Cotals
Cotals
Cotals
Cotals
Cotals
Cotals
Cotals
Cotals
Cotals
Cotals
Cotals
Cotals
Cotals
Cotals
Cotals
Cotals
Cotals
Cotals
Cotals
Cotals
Cotals
Cotals
Cotals
Cotals
Cotals
Cotals
Cotals
Cotals
Cotals
Cotals
Cotals
Cotals
Cotals
Cotals
Cotals
Cotals
Cotals
Cotals
Cotals
Cotals
Cotals
Cotals
Cotals
Cotals
Cotals
Cotals
Cotals | ki F
G
nond C
n C
Jr.
Jr.
Jr.
Jr. | Rece
Min
33:59
25:23
30:02
25:28
29:28
06:21
01:30
01:30
01:30
01:30
01:30
01:30
01:30
01:30
01:30
01:30
01:30
01:30
01:30
01:30
01:30
01:30
01:30
01:30
01:30
01:30
01:30
01:30
01:30
01:30
01:30
01:30
01:30
01:30
01:30
01:30
01:30
01:30
01:30
01:30
01:30
01:30
01:30
01:30
01:30
01:30
01:30
01:30
01:30
01:30
01:30
01:30
01:30
01:30
01:30
01:30
01:30
01:30
01:30
01:30
01:30
01:30
01:30
01:30
01:30
01:30
01:30
01:30
01:30
01:30
01:30
01:30
01:30
01:30
01:30
01:30
01:30
01:30
01:30
01:30
01:30
01:30
01:30
01:30
01:30
01:30
01:30
01:30
01:30
01:30
01:30
01:30
01:30
01:30
01:30
01:30
01:30
01:30
01:30
01:30
01:30
01:30
01:30
01:30
01:30
01:30
01:30
01:30
01:30
01:30
01:30
01:30
01:30
01:30
01:30
01:30
01:30
01:30
01:30
01:30
01:30
01:30
01:30
01:30
01:30
01:30
01:30
01:30
01:30
01:30
01:30
01:30
01:30
01:30
01:30
01:30
01:30
01:30
01:30
01:30
01:30
01:30
01:30
01:30
01:30
0
0
0
0
0
0
0
0
0
0
0
0
0 | Cord: 84
FG
MA
5-10
2-6
0-0
25-60
25-60
25-60
25-60
25-60
25-60
25-60
25-60
6-6-6 | 3 (0-5)
3 (| FT
No
PT
No
PT
No
PT
No
PT
No
PT
No
PT
No
PT
No
PT
No
PT
No
PT
No
PT
No
PT
No
PT
No
PT
PT
PT
PT
PT
PT
PT
PT
PT
PT
PT
PT
PT | Hicial Bas tre Dar 010723 2 6 1 2 0 0 7 25 Tec 7 6 1 0 3 6 0 3 0

 | A, B
sketbal
me at Smith C
23 Met
TOT
8
3
6
0
7
3
6
0
7
3
0
2
0
0
3
3
2
0
0
3
3
2
1
3
1
3
1
3
1
3
1
3
1
3
1
3
1
3
1
3
1
3
1
3
1
3
1
3
1
3
1
3
1
1
1
1
1
1
1
1
1
1
1
1
1 | Box St Norther, C Ye Bask Fouls PF 2 3 3 3 1 0 0 0 0 16 14 Fouls PF 2 3
 | TP 17 10 7 10 7 30 0 64 s:Ryz
 | AS
0
3
2
3
1
2
0
0
0
0
0
0
11
AS
4
4
4 | TO 8
1
2
1
1
0
1
1
0
0
0
0
8
1
1
0
0
0
0
8
1
2
2
1
0
0
0
0
0
0
2
2
1
0
0
0
0
0
0
0
0
0
0
0
0
0 | ST E 0 2 1 1 1 0 0 0 0 0 0 0 0 0 0 0 5 Cam ST 0 0 2
 | Block
BS E
0
0
1
0
0
0
0
0
0
0
0
0
0
0
0
0 | ks + 0 -1 3 -1 2 -1 1 -1 0 -1 0 -1 0 -1 0 -1 0 -1 0 -1 0 -1 0 -1 0 -1 2 nd 7 -1 ks -1 0 -1 0 -1 0 -1 0 -1 | -/-
16
17
11
12
10
8
2
0
1
17
17
17
17
9 | 2 nd
1 st
1 st
1 st
2 nd
 | ntine, A.
Shooti
FG%
3PT%
FG%
3PT%
FG%
3PT%
Dead
Shooti
FG%
3PT%
FT% | Game
Attent
J Destai
12-3
4-8
0-3
13-2
3-10
7-11
25-6
7-11
25-6
7-12
7-14
Ball Ro
Ball Ro
16-3
5-10
4-9 | Per
2
3 | tion: 1:5: 1.5: 1.5: 1.5: 1.5: 1.5: 1.5: 1.5 |
| an È. Smith C
vorue
bre Dame - 64
10. Name
14. Nate Laszews
1 JJ Starling
25 Gorma Flyan
10. Marcus Hamn
26 Jana Goodwi
27 Tory Sanders
24. Roby Campbel
25 Armando Bacc
64
15 Armando Bacc
5 Armando Bacc
5 Armando Bacc
5 Armando Bacc
5 Armando Bacc
5 Armando Bacc
5 Armando Bacc
1 Leaky Black
2 Caleb Love
4 RJ Davis | ki F
G
G
nond C
1 C
II
J.r.
dy | Rec
Rec
Min
33.59
27.58
36.38
29.28
25.23
36.38
29.28
36.38
29.28
36.38
29.28
36.38
29.28
36.21
07.11
01.30
01.30
01.30
01.30
01.30
01.30
01.30
01.30
01.30
01.30
01.30
01.30
01.30
01.30
01.30
01.30
01.30
01.30
01.30
01.30
01.30
01.30
01.30
01.30
01.30
01.30
01.30
01.30
01.30
01.30
01.30
01.30
01.30
01.30
01.30
01.30
01.30
01.30
01.30
01.30
01.30
01.30
01.30
01.30
01.30
01.30
01.30
01.30
01.30
01.30
01.30
01.30
01.30
01.30
01.30
01.30
01.30
01.30
01.30
01.30
01.30
01.30
01.30
01.30
01.30
01.30
01.30
01.30
01.30
01.30
01.30
01.30
01.30
01.30
01.30
01.30
01.30
01.30
01.30
01.30
01.30
01.30
01.30
01.30
01.30
01.30
01.30
01.30
01.30
01.30
01.30
01.30
01.30
01.30
01.30
01.30
01.30
01.30
01.30
01.30
01.30
01.30
01.30
01.30
01.30
01.30
01.30
01.30
01.30
01.30
01.30
01.30
01.30
01.30
01.30
01.30
01.30
01.30
01.30
01.30
01.30
01.30
01.30
01.30
01.30
01.30
01.30
01.30
01.30
01.30
01.30
01.30
01.30
01.30
01.30
01.30
01.30
01.30
01.30
01.30
01.30
01.30
01.30
01.30
01.30
01.30
01.30
01.30
01.30
01.30
01.30
01.30
01.30
01.30
01.30
01.30
01.30
01.30
01.30
01.30
01.30
01.30
01.30
01.30
01.30
01.30
01.30
01.30
01.30
01.30
01.30
01.30
01.30
01.30
01.30
01.30
01.30
01.30
01.30
01.30
01.30
01.30
01.30
01.30
01.30
01.30
01.30
01.30
01.30
01.30
01.30
01.30
01.30
01.30
01.30
01.30
01.30
01.30
01.30
01.30
01.30
01.30
01.30
01.30
01.30
01.30
01.30
01.30
01.30
01.30
01.30
01.30
01.30
01.30
01.30
01.30
01.30
01.30
01.30
01.30
01.30
01.30
01.30
01.30
01.30
01.30
01.30
01.30
01.30
01.30
01.30
01.30
01.30
01.30
01.30
01.30
01.30
01.30
01.30
01.30
01.30
01.30
01.30
01.30
01.30
01.30
01.30
01.30
01.30
01.30
01.30
01.30
01.30
01.30
01.30
01.30
01.30
01.30
01.30
01.30
01.30
01.30
01.30
01.30
01.30
01.30
01.30
01.30
01.30
01.30
01.30
01.30
01.30
01.30
01.30
0 | Hill, N
 | НС
3 (0-5)
3 (0-5) | FT MAA
2-3
0-0
1-4
0-0
0-0
0-0
0-0
0-0
0-0
0-0
0-0
0-0
0 | Hildal Base Micial Base ter Dar ter Dar 01.0723 2022 Rebounder 01.0723 202 1 2 1 2 1 2 0 1 0 1 0 1 0 1 0 1 0

 | A, a
sketbal
Smith C
-23 Mer
nds
TOT
8
3
6
0
0
2
0
0
3
3
2
0
0
0
3
3
2
0
0
13
3
7
13
3
7
3
5 | Box Sk North PF FD 2 3 3 3 1 1 5 2 0 0 0 0 16 14 Foulls Foulls PF FD PD 2 2 0 0 0 0 0 16 14 Foulls PF 2 7 2 2 3 2
 | TP 177 10 7 10 7 3 0 64 s:Rya 5 7 10 7
 2 3 0 64 5 7 10 10 7 2 3 0 10 64 13 | AS
0
3
2
3
1
2
0
0
0
0
0
0
11
1
1
1
2
0
0
0
0
0
0 | TO \$ 1 2 1 1 0 1 1 0 0 0 0 8 1 2 2 0 1 1 1 1 1 1 1 1 1 1 1 1 1 1 1 1 | ST 0
2
1
1
1
0
0
0
0
0
0
0
0
0
1
5
Cam
ST 0
0
2
2
3
 | Bloc
BS E
0
0
0
0
0
0
0
0
0
0
0
0
0 | ks + 0 -1 3 -1 2 -1 1 -1 0 -1 0 -1 0 -1 0 -1 0 -1 0 -1 0 -1 0 -1 0 -1 0 0 0 1 1 1 0 1 | -/-
16
17
11
12
10
10
8
2
0
1
17
12
17
17
13
17
14 | 2 nd
3
1 st
1 st
2 nd
1 st
 | ntine, A
Shooti
FG%
3PT%
FG%
3PT%
FG%
3PT%
FG%
3PT%
FG%
3PT%
FG%
3PT% | Game
Atter
12-3
12-3
12-2
12-3
13-2
3-10
7-11
25-6
7-12
7-11
7-14
7-14
7-14
8all Ro
16-3
5-10
4-9
16-3
5-10
4-9
15-3
3-9
7-10 | Per 2) | tion: 1.5.175
iod 38.7%
50.0%
0%
44.8%
30.0%
63.6%
64.17%
38.9%
50.0%
0.0%
0.0%
1.17%
50.0%
50.0%
50.0%
50.0%
50.0%
50.0%
50.0%
50.0%
70%
70%
70% |
| an È. Smith C
Core Dame - 64
Core Dame - 64 | ki F
G
Onond C
II
Jr.
Jr.
dy
Dt F
G
C
C
C
C
C | Rec
Min
33:59
30:02
27:58
30:32
27:58
25:23
36:38
06:21
07:11
07:11
07:11
07:130
01:30
01:30
01:30
01:30
01:30
01:30
01:30
01:30
01:30
01:30
01:30
01:30
01:30
01:30
01:30
01:30
01:30
01:30
01:30
01:30
01:30
01:30
01:30
01:30
01:30
01:30
01:30
01:30
01:30
01:30
01:30
01:30
01:30
01:30
01:30
01:30
01:30
01:30
01:30
01:30
01:30
01:30
01:30
01:30
01:30
01:30
01:30
01:30
01:30
01:30
01:30
01:30
01:30
01:30
01:30
01:30
01:30
01:30
01:30
01:30
01:30
01:30
01:30
01:30
01:30
01:30
01:30
01:30
01:30
01:30
01:30
01:30
01:30
01:30
01:30
01:30
01:30
01:30
01:30
01:30
01:30
01:30
01:30
01:30
01:30
01:30
01:30
01:30
01:30
01:30
01:30
01:30
01:30
01:30
01:30
01:30
01:30
01:30
01:30
01:30
01:30
01:30
01:30
01:30
01:30
01:30
01:30
01:30
01:30
01:30
01:30
01:30
01:30
01:30
01:30
01:30
01:30
01:30
01:30
01:30
01:30
01:30
01:30
01:30
01:30
01:30
01:30
01:30
01:30
01:30
01:30
01:30
01:30
01:30
01:30
01:30
01:30
01:30
01:30
01:30
01:30
01:30
01:30
01:30
01:30
01:30
01:30
01:30
01:30
01:30
01:30
01:30
01:30
01:30
01:30
01:30
01:30
01:30
01:30
01:30
01:30
01:30
01:30
01:30
01:30
01:30
01:30
01:30
01:30
01:30
01:30
01:30
01:30
01:30
01:30
01:30
01:30
01:30
01:30
01:30
01:30
01:30
01:30
01:30
01:30
01:30
01:30
01:30
01:30
01:30
01:30
01:30
01:30
01:30
01:30
01:30
01:30
01:30
01:30
01:30
01:30
01:30
01:30
01:30
01:30
01:30
01:30
01:30
01:30
01:30
01:30
01:30
01:30
01:30
01:30
01:30
01:30
01:30
01:30
01:30
01:30
01:30
01:30
01:30
01:30
01:30
01:30
01:30
01:30
01:30
01:30
01:30
01:30
01:30
01:30
01:30
01:30
01:30
01:30
01:30
01:30
01:30
01:30
01:30
01:30
01:30
01:30
01:30
01:30
01:30
01:30
01:30
01:30
01:30
01:30
01:30
01:30
01:30
01:30
01:30
01:30
01:30
01:30
01:30
01:30
01:30
01:30
01:30
01:30
01:30
01:30
01:30
01:30
01:30
01:30
01:30
01:30
01:30
01:30
01:30
01:30
01:30
01:30
01:30
01:30
01:30
01:30
01:30
01:30
01:30
01:30
01:30
01:30
01:30
01:30
01:30
01:30
01:30
01:30
01:30
01:30
01:30
01:30
01:30
01:30
01:30
01:30
01:30
01:30
01:30
01:30
01:30
01:30
01:30
01:30
01:30
00
00
00
00
00
00
00
00
00
00
00
00
0 | Cord: 84
FGA
7-10
4-10
3-12
2-8
5-10
2-5-60
2-5-60
2-5-60
2-5-60
2-5-60
2-5-60
2-7
6-16
5-11
4-5 | НС)
30-5)
3Р
М-А
1-1
1-4
1-4
1-4
1-4
2-5
2-4
0-0
0-0
0-0
0-0
0-0
0-0
0-0
0 | FT MAA
2-3
1-3
0-0
1-4
0-0
0-0
0-0
7-14
FT MAA
3-7
1-4
9-7
1-4
1-1
1-1 | Hicial Bas rtro Dar 01.07/23 2022 Rebounder 01.07/23 202 Rebounder 1 2 1 2 1 2 1 2 1 2 1 2 1 2 7 2 7 2 7 2 8 9 1 2 7 2 7 2 7 2 7 1 1 1 1 1 1 1 1 1 1 1 1
 1
 | A, 8
sketbal
ment
ment
ment
ment
ment
ment
ment
ment
ment
ment
ment
ment
ment
ment
ment
ment
ment
ment
ment
ment
ment
ment
ment
ment
ment
ment
ment
ment
ment
ment
ment
ment
ment
ment
ment
ment
ment
ment
ment
ment
ment
ment
ment
ment
ment
ment
ment
ment
ment
ment
ment
ment
ment
ment
ment
ment
ment
ment
ment
ment
ment
ment
ment
ment
ment
ment
ment
ment
ment
ment
ment
ment
ment
ment
ment
ment
ment
ment
ment
ment
ment
ment
ment
ment
ment
ment
ment
ment
ment
ment
ment
ment
ment
ment
ment
ment
ment
ment
ment
ment
ment
ment
ment
ment
ment
ment
ment
ment
ment
ment
ment
ment
ment
ment
ment
ment
ment
ment
ment
ment
ment
ment
ment
ment
ment
ment
ment
ment
ment
ment
ment
ment
ment
ment
ment
ment
ment
ment
ment
ment
ment
ment
ment
ment
ment
ment
ment
ment
ment
ment
ment
ment
ment
ment
ment
ment
ment
ment
ment
ment
ment
ment
ment
ment
ment
ment
ment
ment
ment
ment
ment
ment
ment
ment
ment
ment
ment
ment
ment
ment
ment
ment
ment
ment
ment
ment
ment
ment
ment
ment
ment
ment
ment
ment
ment
ment
ment
ment
ment
ment
ment
ment
ment
ment
ment
ment
ment
ment
ment
ment
ment
ment
ment
ment
ment
ment
ment
ment
ment
ment
ment
ment
ment
ment
ment
ment
ment
ment
ment
ment
ment
ment
ment
ment
ment
ment
ment
ment
ment
ment
ment
ment
ment
ment
ment
ment
ment
ment
ment
ment
ment
ment
ment
ment
ment
ment
ment
ment
ment
ment
ment
ment
ment
ment
ment
ment
ment
ment
ment
ment
ment
ment
ment
ment
ment
ment
ment
ment
ment
ment
ment
ment
ment
ment
ment
ment
ment
ment
ment
ment
ment
ment
ment
ment
ment
ment
ment
ment
ment
ment
ment
ment
ment
ment
ment
ment
ment
ment
ment
ment
ment
ment
ment
ment
ment
ment
ment
ment
ment
ment
ment
ment
ment
ment
ment
ment
ment
ment
ment
ment
ment
ment
ment
ment
ment
ment
ment
ment
men | Box Sc Nortiti Fouls PF 2 2 2 2 2 2 2 2 2 3 3 3 1 1 0 0 0 0 16 14 PF 2 2 2 <

 | TP 177 10 7 10 7 3 0 0 64 5 7 2 3 0 0 64 5 7 2 3 0 0 44 13 11 | AS
0
3
2
3
1
2
0
0
0
0
0
0
0
0
0
0
1
1
1
1
2
0
0
0
0 | TO \$ 1 2 2 1 0 1 1 0 0 0 0 8 1 2 2 0 1 1 0 0 0 0 1 1 0 0 0 0 1 1 0 0 0 0 | ST 1 0 2 1 1 0 0 0 0 0 0 5 0 0 2 3 0
 | Bloc
BS E
0
0
1
0
0
0
0
0
0
0
0
0
0
0
0
0 | ks + 0 -1 3 -1 2 -1 1 -1 0 -1 0 -1 0 -1 0 -1 0 -1 0 -1 0 -1 0 -1 0 -1 0 -1 0 0 0 1 0 1 0 1 0 1 0 1 | -/-
16
17
11
12
10
8
2
0
1
17
:21
-/-
9
7
13
17
14
13 | 1 st
2 nd
1 st
1 st
1 st
2 nd
 | ntine, A
Bhooti
FG%
SPT%
FG%
3PT%
FG%
3PT%
Dead
Shooti
FG%
3PT%
FG%
3PT%
FG%
SPT%
FG% | Game
Atter
12-3
12-3
13-2
3-10
7-11
25-6
7-18
7-14
7-14
8all Ro
16-3
5-10
4-9
16-3
5-10
4-9
15-3
9
7-10
31-6 | Per
2)
5 | tion: 1.5.5%
iod
38.7%
50.0%
0%
44.8%
30.0%
63.6%
50.0%
50.0%
50.0%
50.0%
50.0%
50.0%
44.7%
47.7% |
| an È. Smith C
vone Dane - 64
VO. Name
1 JJ Starling
2 Dane Godwin
3 Trey Wertz
5 Gorma Charas
5 Gorma Charas
2 Dane Godwin
3 Trey Wertz
25 Matt Zona
1 Dom Campbel
2 Tony Sanders
4 Robby Carmo
6 Armando Bact
5 Armando Bact
5 Armando Bact
5 Armando Bact
5 Armando Bact
5 Armando Bact
1 Leaky Black
4 Cabb Lovis
1 Leaky Black
4 Cabb Lovis
14 Duff Johnson
14 Duff Johnson
14 Duff Johnson | ki F
G
G
nond G
I
Jr.
G
dy
S
S
C
G
G
G
G
G | Rec
8
8
8
8
8
8
8
8
8
8
8
8
8 | Hill, N
FG
FG
FG
7-10
4-10
4-10
4-10
4-10
4-10
4-28
5-10
2-6
1-1
1-3
0-0
0-0
2-6
1-1
1-3
0-0
0-0
0-0
0-0
9-17
1-2
2-7
5-10
9-17
1-2
2-7
5-10
9-17
1-2
2-7
5-10
9-17
1-2
2-7
5-10
9-17
1-2
2-7
5-10
9-17
1-2
2-7
5-10
9-17
1-2
2-7
5-10
9-17
1-2
2-7
5-10
9-17
1-2
2-7
5-10
9-17
1-2
2-7
5-10
9-17
1-2
2-7
5-10
9-17
1-2
2-7
5-10
9-17
1-2
2-7
5-10
9-17
1-2
2-7
5-10
9-17
1-2
2-7
5-10
9-17
1-2
2-7
5-10
9-17
1-2
2-7
5-10
9-17
1-2
2-7
5-10
9-17
1-2
2-7
5-10
9-17
1-2
2-7
5-10
9-17
1-2
2-7
5-10
9-17
1-2
2-7
5-10
9-17
1-2
2-7
5-10
9-17
1-2
2-7
5-10
9-17
1-2
2-2
5-10
9-17
2-7
5-10
9-17
1-2
2-2
5-10
9-17
2-7
5-10
9-17
2-7
5-10
1-2
2-2
5-10
1-2
2-2
5-10
1-2
2-2
5-10
1-2
2-2
2-7
5-10
1-2
2-2
2-7
5-10
1-2
2-2
2-7
5-10
1-2
2-2
2-7
5-10
1-2
2-2
2-7
1-2
2-2
2-7
1-2
2-2
2-7
1-2
2-2
2-7
1-2
2-2
2-2
1-2
2-2
2-2
1-2
2-2
2 | (C)
(C)
(C)
(C)
(C)
(C)
(C)
(C)
 | FT
M-A
2-3
1-3
0-0
2-2
0-0
0-0
7-14
FT
M-A
3-7
1-4
0-0
7-14
FT
M-A
3-7
1-4
0-0
1-2
2-2
2
1-1
2-2
2-2
1-2
1-2
1-2
0-0
1-2
1-2
1-2
1-2
1-2
1-2
1-2
1-2
1-2
1-2 | History Tech 01/07/22 2022 01/07/22 2022 01/07/22 2022 01/07/22 2022 01/07/22 2022 01/07/22 2022 01/07/22 2022 01/07/22 2022 01/07/22 2 0 0 0 0 0 0 0 0 0 0 0 0 0 0 0 0 0 0 0 0 0 0 0 0 0 0 0 0 0 3 0 3 0 3 0 3 0 3 0 3 0 3 0 3 0 3 0 3
 | A, B
sketbal
me at
Smith C
2-23 Meri
Tor
7
3
6
0
0
2
0
0
3
32
1
3
5
6
1 | Box St North Fouls
 Fouls St Towner, C St St </td <td>TP
177
17
10
7
2
3
0
0
0
64
5
TP
21
3
0
0
64
18
131
17
7
2
3
0
0
0
0
17
10
17
10
17
10
17
10
17
10
17
10
10
17
10
10
17
10
10
17
10
10
10
10
10
10
10
10
10
10</td> <td>AS
0
3
2
3
1
2
0
0
0
0
0
0
0
0
0
0
0
0
0</td> <td>TO 5
1
2
1
0
1
1
0
0
0
0
8
4
7.21
TO
2
2
0
1
1
0
0
0
0
0
0
0
0
0
0
0
0
0</td> <td>ST I 0 2 1 1 0 0 0 0 0 0 5 </td> <td>Bloc
BS E
0
0
0
0
0
0
0
0
0
0
0
0
0</td> <td>ks + 0 -1 3 -1 2 -1 1 1 0 -1 0 -1 0 -1 0 -1 0 -1 0 -1 0 -1 0 -1 0 -1 0 1 0 1 0 1 0 1 0 1 0 1 0 1 0 1 0 1</td> <td>-/-
16
17
11
12
10
10
8
2
0
1
17
13
17
14
13
5</td> <td>2nd
1st
1st
1st
2nd
2nd
1st
1st</td> <td>ntine, A
Shooti
FG%
SPT%
FG%
SPT%
FG%
SPT%
Dead
Shooti
FG%
SPT%
FG%
SPT%
FG%
SPT%
SPT%</td> <td>Game
Atter
J Desai
12-3
4-8
0-3
13-2
3-10
7-11
25-6
7-14
25-6
7-14
25-6
7-14
8ail Ro
16-3
5-10
4-9
16-3
5-10
4-9
15-3
3-9
7-10
31-6
8-15</td> <td>Per
2
3
3
3</td> <td>tion: 155
iod
38.7%
0%
0%
0%
0%
44.8%
30.0%
0%
44.8%
50.0%
0%
41.7%
38.9%
50.0%
0%
44.4%
44.5%
33.3%
70%
44.4%</td> | TP
177
17
10
7
2
3
0
0
0
64
5
TP
21
3
0
0
64
18
131
17
7
2
3
0
0
0
0
17
10
17
10
17
10
17
10
17
10
17
10
10
17
10
10
17
10
10
17
10
10
10
10
10
10
10
10
10
10 | AS
0
3
2
3
1
2
0
0
0
0
0
0
0
0
0
0
0
0
0 | TO 5
1
2
1
0
1
1
0
0
0
0
8
4
7.21
TO
2
2
0
1
1
0
0
0
0
0
0
0
0
0
0
0
0
0 | ST I 0 2 1 1 0 0 0 0 0 0 5
 | Bloc
BS E
0
0
0
0
0
0
0
0
0
0
0
0
0 | ks + 0 -1 3 -1 2 -1 1 1 0 -1 0 -1 0 -1 0 -1 0 -1 0 -1 0 -1 0 -1 0 -1 0 1 0 1 0 1 0 1 0 1 0 1 0 1 0 1 0 1
 | -/-
16
17
11
12
10
10
8
2
0
1
17
13
17
14
13
5 | 2 nd
1 st
1 st
1 st
2 nd
2 nd
1 st
1 st | ntine, A
Shooti
FG%
SPT%
FG%
SPT%
FG%
SPT%
Dead
Shooti
FG%
SPT%
FG%
SPT%
FG%
SPT%
SPT% | Game
Atter
J Desai
12-3
4-8
0-3
13-2
3-10
7-11
25-6
7-14
25-6
7-14
25-6
7-14
8ail Ro
16-3
5-10
4-9
16-3
5-10
4-9
15-3
3-9
7-10
31-6
8-15 | Per
2
3
3
3 | tion: 155
iod
38.7%
0%
0%
0%
0%
44.8%
30.0%
0%
44.8%
50.0%
0%
41.7%
38.9%
50.0%
0%
44.4%
44.5%
33.3%
70%
44.4% |
| an E. Smith C
otre Dame - 64
VO. Name
14 Nate Laszews
1 JJ Starling
5 Cormac Ryan
20 Dame Starling
5 Cormac Ryan
1 JJ Starling
1 JJ Starling
20 Marcus Hann
21 Dam Campbel
22 Tony Sanders
24 Roby Carmo
Catals
Cont Carolina - 81
VO. Name
5 Armando Bacc
0 Seth Trimble
1 Leaky Black
2 Cateb Love
4 RJ Davis
1 Jalein Washing | ki F
G
G
nond G
I
Jr.
G
dy
S
S
C
G
G
G
G
G | Rec
Min
33:59
30:02
25:23
36:38
29:28
36:38
29:28
06:21
07:11
01:30
06:21
07:13
01:30
06:21
07:31
01:30
06:21
07:31
01:30
06:21
07:31
06:21
07:35
06:21
07:35
06:21
07:35
06:21
07:35
06:21
07:35
06:21
07:35
06:21
07:35
06:21
07:35
06:21
07:35
06:21
07:35
06:21
07:35
06:21
07:35
06:21
07:35
06:21
07:35
06:21
07:35
06:21
07:35
06:21
07:35
06:21
07:35
06:21
07:35
06:21
07:35
06:21
07:35
06:21
07:35
06:21
07:35
06:21
07:35
06:21
07:35
06:37
00:35
00:35
00:35
00:35
00:35
00:35
00:35
00:35
00:35
00:35
00:35
00:35
00:35
00:35
00:35
00:35
00:35
00:35
00:35
00:35
00:35
00:35
00:35
00:35
00:35
00:35
00:35
00:35
00:35
00:35
00:35
00:35
00:35
00:35
00:35
00:35
00:35
00:35
00:35
00:35
00:35
00:35
00:35
00:35
00:35
00:35
00:35
00:35
00:35
00:35
00:35
00:35
00:35
00:35
00:35
00:35
00:35
00:35
00:35
00:35
00:35
00:35
00:35
00:35
00:35
00:35
00:35
00:35
00:35
00:35
00:35
00:35
00:35
00:35
00:35
00:35
00:35
00:35
00:35
00:35
00:35
00:35
00:35
00:35
00:35
00:35
00:35
00:35
00:35
00:35
00:35
00:35
00:35
00:35
00:35
00:35
00:35
00:35
00:35
00:35
00:35
00:35
00:35
00:35
00:35
00:35
00:35
00:35
00:35
00:35
00:35
00:35
00:35
00:35
00:35
00:35
00:35
00:35
00:35
00:35
00:35
00:35
00:35
00:35
00:35
00:35
00:35
00:35
00:35
00:35
00:35
00:35
00:35
00:35
00:35
00:35
00:35
00:35
00:35
00:35
00:35
00:35
00:35
00:35
00:35
00:35
00:35
00:35
00:35
00:35
00:35
00:35
00:35
00:35
00:35
00:35
00:35
00:35
00:35
00:35
00:35
00:35
00:35
00:35
00:35
00:35
00:35
00:35
00:35
00:35
00:35
00:35
00:35
00:35
00:35
00:35
00:35
00:35
00:35
00:35
00:35
00:35
00:35
00:35
00:35
00:35
00:35
00:35
00:35
00:35
00:35
00:35
00:35
00:35
00:35
00:35
00:35
00:35
00:35
00:35
00:35
00:35
00:35
00:35
00:35
00:35
00:35
00:35
00:35
00:35
00:35
00:35
00:35
00:35
00:35
00:35
00:35
00:35
00:35 | Cord: 84
FGA
7-10
4-10
3-12
2-8
5-10
2-5-60
2-5-60
2-5-60
2-5-60
2-5-60
2-5-60
2-7
6-16
5-11
4-5 | НС)
30-5)
3Р
М-А
1-1
1-4
1-4
1-4
1-4
2-5
2-4
0-0
0-0
0-0
0-0
0-0
0-0
0-0
0
 | FT MAA
2-3
1-3
0-0
1-4
0-0
0-0
0-0
7-14
FT MAA
3-7
1-4
9-7
1-4
1-1
1-1 | Hicial Bas rtro Dar 01.07/23 2022 Rebounder 01.07/23 202 Rebounder 1 2 1 2 1 2 1 2 1 2 1 2 1 2 7 2 7 2 7 2 8 9 1 2 7 2 7 2 7 2 7 1 1 1 1 1 1 1 1 1 1 1 1 1
 | A, 8
sketbal
ment
ment
ment
ment
ment
ment
ment
ment
ment
ment
ment
ment
ment
ment
ment
ment
ment
ment
ment
ment
ment
ment
ment
ment
ment
ment
ment
ment
ment
ment
ment
ment
ment
ment
ment
ment
ment
ment
ment
ment
ment
ment
ment
ment
ment
ment
ment
ment
ment
ment
ment
ment
ment
ment
ment
ment
ment
ment
ment
ment
ment
ment
ment
ment
ment
ment
ment
ment
ment
ment
ment
ment
ment
ment
ment
ment
ment
ment
ment
ment
ment
ment
ment
ment
ment
ment
ment
ment
ment
ment
ment
ment
ment
ment
ment
ment
ment
ment
ment
ment
ment
ment
ment
ment
ment
ment
ment
ment
ment
ment
ment
ment
ment
ment
ment
ment
ment
ment
ment
ment
ment
ment
ment
ment
ment
ment
ment
ment
ment
ment
ment
ment
ment
ment
ment
ment
ment
ment
ment
ment
ment
ment
ment
ment
ment
ment
ment
ment
ment
ment
ment
ment
ment
ment
ment
ment
ment
ment
ment
ment
ment
ment
ment
ment
ment
ment
ment
ment
ment
ment
ment
ment
ment
ment
ment
ment
ment
ment
ment
ment
ment
ment
ment
ment
ment
ment
ment
ment
ment
ment
ment
ment
ment
ment
ment
ment
ment
ment
ment
ment
ment
ment
ment
ment
ment
ment
ment
ment
ment
ment
ment
ment
ment
ment
ment
ment
ment
ment
ment
ment
ment
ment
ment
ment
ment
ment
ment
ment
ment
ment
ment
ment
ment
ment
ment
ment
ment
ment
ment
ment
ment
ment
ment
ment
ment
ment
ment
ment
ment
ment
ment
ment
ment
ment
ment
ment
ment
ment
ment
ment
ment
ment
ment
ment
ment
ment
ment
ment
ment
ment
ment
ment
ment
ment
ment
ment
ment
ment
ment
ment
ment
ment
ment
ment
ment
ment
ment
ment
ment
ment
ment
ment
ment
ment
ment
ment
ment
ment
ment
ment
ment
ment
ment
ment
ment
ment
ment
ment
ment
ment
ment
ment
ment
ment
ment
ment
ment
ment
ment
ment
ment
ment
ment
ment
ment
ment
ment
ment
ment
ment
ment
ment
ment
ment
ment
ment
ment
ment
men | Box Sc Nortiti Fouls PF 2 2 2 2 2 2 2 2 2 3 3 3 1 1 0 0 0 0
 16 14 PF 2 2 2 <
 | TP
177
17
10
7
10
7
10
7
10
7
2
3
0
0
0
64
5
TP
2
3
0
0
64
5
TP
2
3
0
0
0
64
17
10
8
7
10
8
7
10
8
7
10
8
7
10
8
7
10
8
7
10
8
7
10
8
7
10
8
7
10
8
7
10
8
7
10
8
7
10
8
7
10
8
7
10
8
8
7
10
8
8
7
10
8
8
8
8
8
8
8
8
8
8
8
8
8 | AS
0
3
2
3
1
2
0
0
0
0
0
0
0
0
0
0
1
1
1
1
2
0
0
0
0 | TO \$ 1 2 2 1 0 1 1 0 0 0 0 8 1 2 2 0 1 1 0 0 0 0 1 1 0 0 0 0 1 1 0 0 0 0 | ST I 0 2 1 1 0 0 0 0 0 0 5
 | Bloc
BS E
0
0
1
0
0
0
0
0
0
0
0
0
0
0
0
0 | ks + 0 -1 3 -1 2 -1 1 -1 0 -1 0 -1 0 -1 0 -1 0 -1 0 -1 0 -1 0 0 0 1 1 1 0 1 0 1 0 1 0 1 0 1 0 1 0 1 | -/-
16
17
11
12
10
8
2
0
1
17
:21
-/-
9
7
13
17
14
13 | 2 nd
1 st
1 st
1 st
2 nd
2 nd
1 st
1 st | ntine, A
Shootii
FG%
FG%
FF%
FG%
BPT%
FG%
BPT%
FG%
SPT%
FG%
SPT%
FG%
SPT%
FG%
SPT%
FG%
SPT%
FG%
SPT%
FG%
SPT%
FG%
SPT%
FG% | Game
Atter
1 Desai
12-3
4-8
0-3
13-2
7-11
25-6
7-11
25-6
7-11
25-6
7-11
8all R
Ball R
Ball R
16-3
5-10
4-9
15-3
3-9
7-10
31-6
8-19
11-3 | Per
2
3
9
9
9
9
9
9 | tion:
1.5.5%
iod
38.7%
50.0%
0%
44.8%
30.0%
63.6%
50.0%
50.0%
50.0%
50.0%
50.0%
50.0%
44.7%
47.7% |
| an E. Smith C
Correct Dame - 64
Control Dame - 64 | ki F
G
nond G
I
Jr.
G
G
G
G
G
G
G
G
G
G
G
G
G
G
G
G
G
G
G | Min 33:59 30:02 27:58 25:23 36:38 25:23 36:38 25:23 36:32 22:40 36:13 22:40 36:13 22:40 36:13 22:40 36:13 20:347 | Cord: 84
FG
M-A
7-10
3-12
2-8
5-10
2-6
0-0
2-5-60
2-5-60
2-5-60
2-5-60
2-5-60
2-5-60
2-5-60
2-5-60
2-5-60
2-5-60
2-7
5-11
4-5
2-2
2-7
6-16
5-11
4-5
2-2
2-7
6-11
6-11
2-2
2-7
6-11
2-2
2-7
6-11
2-2
2-7
6-11
2-2
2-7
6-11
2-2
2-7
6-11
2-2
2-7
7-12
2-7
6-11
2-2
7-12
2-7
7-12
2-7
7-12
2-7
7-12
2-7
7-12
2-7
7-12
7-12 | (C)
3 (0-5)
3 P
M-A
2-5
3 P
M-A
0-1
1-3
3 P
M-A
0-0
0-0
0-0
0-0
0-0
0-0
0-0
0 | FT
MA
2-3
1-3
1-3
1-3
0-0
1-4
0-0
0-0
0-0
0-0
0-0
0-0
0-0
0-0
0-0
0 | Helad Base 01/07/23 2022 01/07/23 2022 01/07/23 2 01/07/23 2 01/07/23 2 01/07/23 2 01/07/23 2 01/07/23 2 01/07/23 2 01/07/23 1 01/07/23 0 01/07/23 0 01/07/23 0 01/07/23 0 01/07/23 0 01/07/23 0

 | A, 8 sketbal meat Smith G '23 Met '3 6 0 7 3 6 0 7 3 0 0 3 3 2 thnica 1 3 7 3 5 6 1 3 0 0 | Box Sk North PF FDuls 2 3 3 3 3 1 1 1 0 0 0 0 16 14 14 Fouls FPF FI PFF FI 2 2 2 2 2 2 2 2 2 1 1 1 0 0

 | TP 17 10 7 10 7 10 64 5 7 2 3 0 64 13 14 13 14 13 14 13 14 13 11 7 2 0 0 0 0 17 18 13 11 7 2 0 0 0 | AS
0
3
2
3
1
2
0
0
0
0
0
0
11
4
4
4
3
2
5
1
0
0
0
0
0
0
0
0
0
0
0
0
0 | TO S 1 2 1 0 0 1 1 0 0 0 0 0 0 0 0 0 0 0 0 0 0 0 0 0 0 1 0 0 1 0 0 2 0 0 0 0 0 0 | 0 0 2 1 1 0 0 0 0 0 0 0 0 0 5
 | Block
BS E
0
0
1
0
0
0
0
0
0
0
0
0
0
0
0
0 | ks + sa - | -/- 16 17 11 12 10 10 8 2 0 1 17 :21 -/- 9 7 13 17 14 13 5 7 2 -1 | 2 nd
1 st
1 st
1 st
2 nd
2 nd
1 st
1 st | ntine, A
Shootii
FG%
FG%
FF%
FG%
BPT%
FG%
BPT%
FG%
SPT%
FG%
SPT%
FG%
SPT%
FG%
SPT%
FG%
SPT%
FG%
SPT%
FG%
SPT%
FG%
SPT%
FG% | Game
Atter
1 Desai
12-3
4-8
0-3
13-2
7-11
25-6
7-11
25-6
7-11
25-6
7-11
8all R
Ball R
Ball R
16-3
5-10
4-9
15-3
3-9
7-10
31-6
8-19
11-3 | Per
2
3
9
9
9
9
9 | tion: 15 15
tiod
38.7%
50.0%
0%
50.0%
0%
63.6%
63.6%
63.6%
63.6%
63.6%
63.6%
50.0%
50.0%
50.0%
50.0%
50.0%
50.0%
50.0%
50.0%
50.0%
50.0%
50.0%
50.0%
50.0%
50.0%
50.0%
50.0%
50.0%
50.0%
50.0%
50.0%
50.0%
50.0%
50.0%
50.0%
50.0%
50.0%
50.0%
50.0%
50.0%
50.0%
50.0%
50.0%
50.0%
50.0%
50.0%
50.0%
50.0%
50.0%
50.0%
50.0%
50.0%
50.0%
50.0%
50.0%
50.0%
50.0%
50.0%
50.0%
50.0%
50.0%
50.0%
50.0%
50.0%
50.0%
50.0%
50.0%
50.0%
50.0%
50.0%
50.0%
50.0%
50.0%
50.0%
50.0%
50.0%
50.0%
50.0%
50.0%
50.0%
50.0%
50.0%
50.0%
50.0%
50.0%
50.0%
50.0%
50.0%
50.0%
50.0%
50.0%
50.0%
50.0%
50.0%
50.0%
50.0%
50.0%
50.0%
50.0%
50.0%
50.0%
50.0%
50.0%
50.0%
50.0%
50.0%
50.0%
50.0%
50.0%
50.0%
50.0%
50.0%
50.0%
50.0%
50.0%
50.0%
50.0%
50.0%
50.0%
50.0%
50.0%
50.0%
50.0%
50.0%
50.0%
50.0%
50.0%
50.0%
50.0%
50.0%
50.0%
50.0%
50.0%
50.0%
50.0%
50.0%
50.0%
50.0%
50.0%
50.0%
50.0%
50.0%
50.0%
50.0%
50.0%
50.0%
50.0%
50.0%
50.0%
50.0%
50.0%
50.0%
50.0%
50.0%
50.0%
50.0%
50.0%
50.0%
50.0%
50.0%
50.0%
50.0%
50.0%
50.0%
50.0%
50.0%
50.0%
50.0%
50.0%
50.0%
50.0%
50.0%
50.0%
50.0%
50.0%
50.0%
50.0%
50.0%
50.0%
50.0%
50.0%
50.0%
50.0%
50.0%
50.0%
50.0%
50.0%
50.0%
50.0%
50.0%
50.0%
50.0%
50.0%
50.0%
50.0%
50.0%
50.0%
50.0%
50.0%
50.0%
50.0%
50.0%
50.0%
50.0%
50.0%
50.0%
50.0%
50.0%
50.0%
50.0%
50.0%
50.0%
50.0%
50.0%
50.0%
50.0%
50.0%
50.0%
50.0%
50.0%
50.0%
50.0%
50.0%
50.0%
50.0%
50.0%
50.0%
50.0%
50.0%
50.0%
50.0%
50.0%
50.0%
50.0%
50.0%
50.0%
50.0%
50.0%
50.0%
50.0%
50.0%
50.0%
50.0%
50.0%
50.0%
50.0%
50.0%
50.0%
50.0%
50.0%
50.0%
50.0%
50.0%
50.0%
50.0%
50.0%
50.0%
50.0%
50.0%
50.0%
50.0%
50.0%
50.0%
50.0%
50.0%
50.0%
50.0%
50.0%
50.0%
50.0%
50.0%
50.0%
50.0%
50.0%
50.0%
50.0%
50.0%
50.0%
50.0%
50.0%
50.0%
50.0%
50.0%
50.0%
50.0%
50.0%
50.0%
50.0%
50.0%
50.0%
50. |
| an E. Smith C
vore Dare - 64
VO. Name
1 JJ Starling
2 Dare Aran
1 Mate Laszews
1 JJ Starling
2 Dare Goodwi
3 Trey Wetz
2 Matzona
13 Dare Goodwi
3 Tory Sarders
5 Armando Bacc
5 Armando Bacc
1 Leaky Black
4 Ruby Ruby Black
4 Ruby Blac | ki F
G
nond G
I
Jr.
G
G
G
G
G
G
G
G
G
G
G
G
G
G
G
G
G
G
G | Rec
Min
33:59
30:02
25:23
36:38
29:28
36:38
29:28
06:21
07:11
01:30
06:21
07:13
01:30
06:21
07:31
01:30
06:21
07:31
01:30
06:21
07:31
06:21
07:35
06:21
07:35
06:21
07:35
06:21
07:35
06:21
07:35
06:21
07:35
06:21
07:35
06:21
07:35
06:21
07:35
06:21
07:35
06:21
07:35
06:21
07:35
06:21
07:35
06:21
07:35
06:21
07:35
06:21
07:35
06:21
07:35
06:21
07:35
06:21
07:35
06:21
07:35
06:21
07:35
06:21
07:35
06:21
07:35
06:21
07:35
06:21
07:35
06:37
00:35
00:35
00:35
00:35
00:35
00:35
00:35
00:35
00:35
00:35
00:35
00:35
00:35
00:35
00:35
00:35
00:35
00:35
00:35
00:35
00:35
00:35
00:35
00:35
00:35
00:35
00:35
00:35
00:35
00:35
00:35
00:35
00:35
00:35
00:35
00:35
00:35
00:35
00:35
00:35
00:35
00:35
00:35
00:35
00:35
00:35
00:35
00:35
00:35
00:35
00:35
00:35
00:35
00:35
00:35
00:35
00:35
00:35
00:35
00:35
00:35
00:35
00:35
00:35
00:35
00:35
00:35
00:35
00:35
00:35
00:35
00:35
00:35
00:35
00:35
00:35
00:35
00:35
00:35
00:35
00:35
00:35
00:35
00:35
00:35
00:35
00:35
00:35
00:35
00:35
00:35
00:35
00:35
00:35
00:35
00:35
00:35
00:35
00:35
00:35
00:35
00:35
00:35
00:35
00:35
00:35
00:35
00:35
00:35
00:35
00:35
00:35
00:35
00:35
00:35
00:35
00:35
00:35
00:35
00:35
00:35
00:35
00:35
00:35
00:35
00:35
00:35
00:35
00:35
00:35
00:35
00:35
00:35
00:35
00:35
00:35
00:35
00:35
00:35
00:35
00:35
00:35
00:35
00:35
00:35
00:35
00:35
00:35
00:35
00:35
00:35
00:35
00:35
00:35
00:35
00:35
00:35
00:35
00:35
00:35
00:35
00:35
00:35
00:35
00:35
00:35
00:35
00:35
00:35
00:35
00:35
00:35
00:35
00:35
00:35
00:35
00:35
00:35
00:35
00:35
00:35
00:35
00:35
00:35
00:35
00:35
00:35
00:35
00:35
00:35
00:35
00:35
00:35
00:35
00:35
00:35
00:35
00:35
00:35
00:35
00:35
00:35
00:35
00:35
00:35
00:35
00:35
00:35
00:35
00:35
00:35
00:35
00:35
00:35
00:35
00:35
00:35
00:35
00:35 | HILL, N
FG
MA
FG
MA
7-10
2-8
0-0
0-0
0-0
0-0
0-0
0-0
0-0
0 | (C)
3 (0-5)
3 P
M-A
1-1
1-3
0-0
0-0
0-0
0-0
7-18
3 P
M-A
0-0
0-0
0-0
0-0
0-0
0-0
0-0
0 | FT
MA
2-3
1-3
0-0
1-2
2-3
1-3
0-0
1-2
0-0
0-0
0-0
0-0
0-0
0-0
0-0
0-0
0-0
0 | Helal Bas tre Dar 22 6 1 2 6 1 7
 7 7 7 7 7 7 7 7 7 7 7 7 7 7 7 7
 | A, 8 sketbal meat Smith G *23 Met * ********************************** | Box SX Fouls PF FD 3 1 2 3 3 1 1 2 0 0 16 14 Fouls Fouls Fouls 7 <

 | TP 17 10 7 10 7 10 64 s:Ryz 112 3 0 0 64 13 14 18 131 7 2 3 10 10 10 10 10 10 110 111 12 13 14 15 164 181 111 7 2 10 11 12 13 14 15 16 11 11 13 14 15 16 17 | AS
0
3
2
3
1
2
0
0
0
0
0
0
0
0
0
0
0
0
0 | TO S 1 2 1 0 1 0 0 0 0 0 0 0 0 0 0 0 0 0 0 0 0 0 0 0 1 0 0 0 0 0 0 0 0 0 0 0 0 0 0 0 0 0 | ST 0 0 2 1 1 0 0 0 0 0 0 0 0 0 0 0 0 2 3 0 0 0 0 0 0 0 0 0 0 0 0 0 0
 | Block
BS E
0
0
1
0
0
0
0
0
0
0
0
0
0
0
0
0 | ks + sa - | -/-
16
17
11
12
10
10
8
2
0
1
17
13
17
14
13
5
7
2 | 2 nd
1 st
1 st
1 st
2 nd
2 nd
1 st
1 st | ntine, A
Shootii
FG%
FG%
FF%
FG%
BPT%
FG%
BPT%
FG%
SPT%
FG%
SPT%
FG%
SPT%
FG%
SPT%
FG%
SPT%
FG%
SPT%
FG%
SPT%
FG%
SPT%
FG% | Game
Atter
1 Desai
12-3
4-8
0-3
13-2
7-11
25-6
7-11
25-6
7-11
25-6
7-11
8all R
Ball R
Ball R
16-3
5-10
4-9
15-3
3-9
7-10
31-6
8-19
11-3 | Per
2
3
9
9
9
9
9 | tion: 15 15
tiod
38.7%
50.0%
0%
50.0%
0%
63.6%
63.6%
63.6%
63.6%
63.6%
63.6%
50.0%
50.0%
50.0%
50.0%
50.0%
50.0%
50.0%
50.0%
50.0%
50.0%
50.0%
50.0%
50.0%
50.0%
50.0%
50.0%
50.0%
50.0%
50.0%
50.0%
50.0%
50.0%
50.0%
50.0%
50.0%
50.0%
50.0%
50.0%
50.0%
50.0%
50.0%
50.0%
50.0%
50.0%
50.0%
50.0%
50.0%
50.0%
50.0%
50.0%
50.0%
50.0%
50.0%
50.0%
50.0%
50.0%
50.0%
50.0%
50.0%
50.0%
50.0%
50.0%
50.0%
50.0%
50.0%
50.0%
50.0%
50.0%
50.0%
50.0%
50.0%
50.0%
50.0%
50.0%
50.0%
50.0%
50.0%
50.0%
50.0%
50.0%
50.0%
50.0%
50.0%
50.0%
50.0%
50.0%
50.0%
50.0%
50.0%
50.0%
50.0%
50.0%
50.0%
50.0%
50.0%
50.0%
50.0%
50.0%
50.0%
50.0%
50.0%
50.0%
50.0%
50.0%
50.0%
50.0%
50.0%
50.0%
50.0%
50.0%
50.0%
50.0%
50.0%
50.0%
50.0%
50.0%
50.0%
50.0%
50.0%
50.0%
50.0%
50.0%
50.0%
50.0%
50.0%
50.0%
50.0%
50.0%
50.0%
50.0%
50.0%
50.0%
50.0%
50.0%
50.0%
50.0%
50.0%
50.0%
50.0%
50.0%
50.0%
50.0%
50.0%
50.0%
50.0%
50.0%
50.0%
50.0%
50.0%
50.0%
50.0%
50.0%
50.0%
50.0%
50.0%
50.0%
50.0%
50.0%
50.0%
50.0%
50.0%
50.0%
50.0%
50.0%
50.0%
50.0%
50.0%
50.0%
50.0%
50.0%
50.0%
50.0%
50.0%
50.0%
50.0%
50.0%
50.0%
50.0%
50.0%
50.0%
50.0%
50.0%
50.0%
50.0%
50.0%
50.0%
50.0%
50.0%
50.0%
50.0%
50.0%
50.0%
50.0%
50.0%
50.0%
50.0%
50.0%
50.0%
50.0%
50.0%
50.0%
50.0%
50.0%
50.0%
50.0%
50.0%
50.0%
50.0%
50.0%
50.0%
50.0%
50.0%
50.0%
50.0%
50.0%
50.0%
50.0%
50.0%
50.0%
50.0%
50.0%
50.0%
50.0%
50.0%
50.0%
50.0%
50.0%
50.0%
50.0%
50.0%
50.0%
50.0%
50.0%
50.0%
50.0%
50.0%
50.0%
50.0%
50.0%
50.0%
50.0%
50.0%
50.0%
50.0%
50.0%
50.0%
50.0%
50.0%
50.0%
50.0%
50.0%
50.0%
50.0%
50.0%
50.0%
50.0%
50.0%
50.0%
50.0%
50.0%
50.0%
50.0%
50.0%
50.0%
50.0%
50.0%
50.0%
50.0%
50.0%
50.0%
50.0%
50.0%
50.0%
50.0%
50.0%
50.0%
50.0%
50.0%
50.0%
50.0%
50.0%
50.0%
50.0%
50.0%
50.0%
50.0%
50.0%
50.0%
50.0%
50.
 |
| an E. Smith C
otre Dame - 64
to Name
14 Nate Laszews
13 J Starling
5 Cormac Ryan
25 Dormac Ryan
26 Dame Common
27 Toy Marce
28 Matt Zona
3 Trey Wertz
26 Matt Zona
3 Trey Wertz
26 Matt Zona
3 Toy Wertz
26 Matt Zona
3 Tory Sanders
24 Robby Carmoo
Contais
5 Armando Bacc
0 Seth Trimble
1 Leaky Black
2 Caleb Love
14 Robardo Bacc
0 Seth Trimble
14 Leaky Black
2 Caleb Love
14 Robardo Bacc
0 Seth Trimble
14 Leaky Black
2 Caleb Love
14 Robardo Bacc
0 Seth Trimble
15 Jalein Washing
29 Jointer Styleg
4 Tyler Nickel
26 Tyler Nickel | ki F
G
nond G
I
Jr.
G
G
G
G
G
G
G
G
G
G
G
G
G
G
G
G
G
G
G | Rec
Min
33:59
27:58
29:28
36:38
29:28
36:38
22:40
36:13
22:40
36:13
22:40
36:13
22:40
36:13
22:40
36:13
22:40
36:13
22:40
36:13
22:40
36:13
22:40
36:13
22:40
36:13
22:40
36:13
22:40
36:13
22:40
36:13
22:40
36:13
22:40
36:13
22:40
36:13
22:40
36:13
22:40
36:13
22:40
36:13
22:40
36:13
22:40
36:13
22:40
36:13
22:40
36:13
22:40
36:13
22:40
36:13
22:40
36:13
22:40
36:13
22:40
36:13
22:40
36:13
22:40
36:13
22:40
36:13
22:40
36:13
22:40
36:13
22:40
36:13
22:40
36:13
22:40
36:13
22:40
36:13
22:40
36:13
22:40
36:13
22:40
36:13
22:40
36:13
22:40
36:13
22:40
36:13
22:40
36:13
22:40
36:13
22:40
36:13
22:40
36:13
22:40
36:13
22:40
36:13
22:40
36:13
22:40
36:13
22:40
36:13
22:40
36:13
22:40
36:13
22:40
36:13
22:40
36:13
22:40
36:13
22:40
36:13
22:40
36:13
22:40
36:13
22:40
36:13
22:40
36:13
22:40
36:13
22:40
36:13
22:40
36:13
22:40
36:13
22:40
36:13
22:40
36:13
22:40
36:13
22:40
36:13
22:40
36:13
20:130
20:130
20:14
20:150
20:150
20:150
20:150
20:150
20:150
20:150
20:150
20:150
20:150
20:150
20:150
20:150
20:150
20:150
20:150
20:150
20:150
20:150
20:150
20:150
20:150
20:150
20:150
20:150
20:150
20:150
20:150
20:150
20:150
20:150
20:150
20:150
20:150
20:150
20:150
20:150
20:150
20:150
20:150
20:150
20:150
20:150
20:150
20:150
20:150
20:150
20:150
20:150
20:150
20:150
20:150
20:150
20:150
20:150
20:150
20:150
20:150
20:150
20:150
20:150
20:150
20:150
20:150
20:150
20:150
20:150
20:150
20:150
20:150
20:150
20:150
20:150
20:150
20:150
20:150
20:150
20:150
20:150
20:150
20:150
20:150
20:150
20:150
20:150
20:150
20:150
20:150
20:150
20:150
20:150
20:150
20:150
20:150
20:150
20:150
20:150
20:150
20:150
20:150
20:150
20:150
20:150
20:150
20:150
20:150
20:150
20:150
20:150
20:150
20:150
20:150
20:150
20:150
20:150
20:150
20:150
20:150
20:150
20:150
20:150
20:150
2 | FG M-A 7-10 3-12 2-8 5-10 2-6 1-1 1-3 2-7 6-16 5-11 4-5 2-6 1-1 1-3 2-7 6-16 5-11 4-5 2-7 1-2 2-7 1-2 2-7 1-2 1-2 1-2 1-2 1-2 1-2 1-2 1-2 1-2 1-1 0-0 1-2 | (C)
3 (0-5)
3 PA
M-A
2-5
3 PA
1-1
1-4
2-4
0-0
0-0
0-0
7-18
3 PA
0-0
0-0
7-18
3 PA
0-0
0-0
0-0
7-18
3 PA
0-0
0-0
0-0
0-0
0-0
0-0
0-0
0-
 | А.RO
No
No
FT
MAA
2-3
1-3
0-0
1-2
0-0
0-0
0-0
0-0
0-0
0-0
0-0
0-0
0-0
7-14
FT
MAA
3-7
7-14
7-14
0-0
0-0
0-0
0-0
0-0
0-0
0-0
0-0
0-0
0- | High High <th< td=""><td>A, B
sketbal
me at
Smith C
-23 Mer
B
3
C
0
0
0
3
3
2
0
0
0
3
3
2
0
0
0
3
3
2
0
0
0
3
3
2
0
0
0
3
3
2
0
0
0
3
3
2
0
0
0
3
3
2
0
0
0
1
3
3
5
6
6
0
0
0
1
3
1
5
7
1
5
7
1
5
7
1
5
7
1
5
7
1
5
7
1
5
7
1
5
7
1
5
7
1
5
7
1
5
7
1
5
7
1
5
7
1
5
7
1
5
7
1
5
7
1
5
7
1
5
7
1
5
7
1
5
7
1
5
7
1
5
7
1
5
7
1
5
7
1
5
7
1
5
7
1
5
7
1
5
7
1
5
7
1
5
7
1
5
7
1
5
7
1
5
7
1
5
7
1
5
7
1
5
7
1
5
7
1
5
7
1
5
7
1
5
7
1
5
7
1
5
7
1
5
7
1
5
7
1
5
7
1
5
7
1
5
7
1
5
7
1
5
7
1
5
7
1
5
7
1
5
7
1
5
7
1
5
7
1
5
7
1
5
7
1
5
7
1
5
7
1
5
7
1
5
7
1
5
7
1
5
7
1
5
7
1
5
7
1
5
7
1
5
7
1
5
7
1
5
7
1
5
7
1
5
7
1
5
7
1
5
7
1
5
7
1
5
7
1
5
7
1
5
7
1
5
7
1
5
7
1
5
7
1
5
7
1
5
7
1
5
7
1
5
7
1
5
7
1
5
7
1
5
7
1
5
7
1
5
7
1
5
7
1
5
7
1
5
7
1
5
7
1
5
7
5
7</td><td>Box Sk Norti Conter, C 2 3 3 3 3 3 3 3 3 1 0 0 0 0 16 14 Foul PF PI 2 0 0 0 16 14 Foul PF PI 2 2 2 2 2 2 2 2 2 2 2 2 2 2 2 2 14 1 0 0 0 0 <td>TP 17 10 7 10 7 10 64 s:Ryz 64 13 4 18 13 117 2 0 0 0 0 0 0 110 7 2 3 0 0 0 0 0 0 0 0 0 0 0 0 0 0 0 0 0 0 0 0 0 0</td><td>AS
0
3
2
3
1
2
0
0
0
0
0
0
0
0
0
0
0
0
0</td><td>TO S 1 2 2 1 0 1 1 0 0 0 8 0 0 0 8 0 1 1 0 0 8 0 1 0 2 0 1 1 0 2 0 0 0 0 0 0 0 0</td><td>ST 0 0 2 1 1 0 0 0 0 0 0 0 0 0 0 0 0 0 0 0 0 2 2 3 0 0 0 0 0 0 0 0 0 0 0 0 0</td><td>Block
BS E
0
0
1
0
0
0
0
0
0
0
0
0
0
0
0
0</td><td>ks + 3A + 00 -1 30 -1 22 -1 122 -1 1 -1 00 -1 00 -1 00 -1 00 -1 00 -1 00 -1 00 -1 00 -1 00 -1 00 1 00 1 00 -1 00 -1 00 -1 00 -1 00 -1 00 -1 00 -1 00 -1 00 -1 00 -1 00 -1 00 -1 00 -1</td><td>-/-
16
17
11
12
10
10
8
2
0
1
17
12
10
10
8
2
0
1
17
12
10
10
8
2
0
1
17
13
15
7
2
1
1
12
10
10
10
10
10
10
10
10
10
10</td><td>2nd
1st
1st
1st
2nd
2nd
1st
1st</td><td>ntine, A
Shootii
FG%
FG%
FF%
FG%
BPT%
FG%
BPT%
FG%
SPT%
FG%
SPT%
FG%
SPT%
FG%
SPT%
FG%
SPT%
FG%
SPT%
FG%
SPT%
FG%
SPT%
FG%</td><td>Game
Atter
1 Desai
12-3
4-8
0-3
13-2
7-11
25-6
7-11
25-6
7-11
25-6
7-11
25-6
7-11
8all R
Ball R
16-3
5-10
4-9
15-3
3-9
7-10
31-6
8-19
31-9
3-19
3-19
5-3
2
5-10
5-3
5-10
5-10
5-10
5-10
5-10
5-10
5-10
5-10</td><td>Per
2
3
9
9
9
9
9</td><td>tion: 15
15
tiod
38.7%
50.0%
0%
50.0%
0%
63.6%
63.6%
63.6%
63.6%
63.6%
63.6%
50.0%
50.0%
50.0%
50.0%
50.0%
50.0%
50.0%
50.0%
50.0%
50.0%
50.0%
50.0%
50.0%
50.0%
50.0%
50.0%
50.0%
50.0%
50.0%
50.0%
50.0%
50.0%
50.0%
50.0%
50.0%
50.0%
50.0%
50.0%
50.0%
50.0%
50.0%
50.0%
50.0%
50.0%
50.0%
50.0%
50.0%
50.0%
50.0%
50.0%
50.0%
50.0%
50.0%
50.0%
50.0%
50.0%
50.0%
50.0%
50.0%
50.0%
50.0%
50.0%
50.0%
50.0%
50.0%
50.0%
50.0%
50.0%
50.0%
50.0%
50.0%
50.0%
50.0%
50.0%
50.0%
50.0%
50.0%
50.0%
50.0%
50.0%
50.0%
50.0%
50.0%
50.0%
50.0%
50.0%
50.0%
50.0%
50.0%
50.0%
50.0%
50.0%
50.0%
50.0%
50.0%
50.0%
50.0%
50.0%
50.0%
50.0%
50.0%
50.0%
50.0%
50.0%
50.0%
50.0%
50.0%
50.0%
50.0%
50.0%
50.0%
50.0%
50.0%
50.0%
50.0%
50.0%
50.0%
50.0%
50.0%
50.0%
50.0%
50.0%
50.0%
50.0%
50.0%
50.0%
50.0%
50.0%
50.0%
50.0%
50.0%
50.0%
50.0%
50.0%
50.0%
50.0%
50.0%
50.0%
50.0%
50.0%
50.0%
50.0%
50.0%
50.0%
50.0%
50.0%
50.0%
50.0%
50.0%
50.0%
50.0%
50.0%
50.0%
50.0%
50.0%
50.0%
50.0%
50.0%
50.0%
50.0%
50.0%
50.0%
50.0%
50.0%
50.0%
50.0%
50.0%
50.0%
50.0%
50.0%
50.0%
50.0%
50.0%
50.0%
50.0%
50.0%
50.0%
50.0%
50.0%
50.0%
50.0%
50.0%
50.0%
50.0%
50.0%
50.0%
50.0%
50.0%
50.0%
50.0%
50.0%
50.0%
50.0%
50.0%
50.0%
50.0%
50.0%
50.0%
50.0%
50.0%
50.0%
50.0%
50.0%
50.0%
50.0%
50.0%
50.0%
50.0%
50.0%
50.0%
50.0%
50.0%
50.0%
50.0%
50.0%
50.0%
50.0%
50.0%
50.0%
50.0%
50.0%
50.0%
50.0%
50.0%
50.0%
50.0%
50.0%
50.0%
50.0%
50.0%
50.0%
50.0%
50.0%
50.0%
50.0%
50.0%
50.0%
50.0%
50.0%
50.0%
50.0%
50.0%
50.0%
50.0%
50.0%
50.0%
50.0%
50.0%
50.0%
50.0%
50.0%
50.0%
50.0%
50.0%
50.0%
50.0%
50.0%
50.0%
50.0%
50.0%
50.0%
50.0%
50.0%
50.0%
50.0%
50.0%
50.0%
50.0%
50.0%
50.0%
50.0%
50.0%
50.0%
50.0%
50.0%
50.0%
50.0%
50.0%
50.0%
50.0%
50.0%
50.0%
50.0%
50.0%
50.0%
50.0%
50.0%
50.0%
50.0%
50.</td></td></th<> | A, B
sketbal
me at
Smith C
-23 Mer
B
3
C
0
0
0
3
3
2
0
0
0
3
3
2
0
0
0
3
3
2
0
0
0
3
3
2
0
0
0
3
3
2
0
0
0
3
3
2
0
0
0
3
3
2
0
0
0
1
3
3
5
6
6
0
0
0
1
3
1
5
7
1
5
7
1
5
7
1
5
7
1
5
7
1
5
7
1
5
7
1
5
7
1
5
7
1
5
7
1
5
7
1
5
7
1
5
7
1
5
7
1
5
7
1
5
7
1
5
7
1
5
7
1
5
7
1
5
7
1
5
7
1
5
7
1
5
7
1
5
7
1
5
7
1
5
7
1
5
7
1
5
7
1
5
7
1
5
7
1
5
7
1
5
7
1
5
7
1
5
7
1
5
7
1
5
7
1
5
7
1
5
7
1
5
7
1
5
7
1
5
7
1
5
7
1
5
7
1
5
7
1
5
7
1
5
7
1
5
7
1
5
7
1
5
7
1
5
7
1
5
7
1
5
7
1
5
7
1
5
7
1
5
7
1
5
7
1
5
7
1
5
7
1
5
7
1
5
7
1
5
7
1
5
7
1
5
7
1
5
7
1
5
7
1
5
7
1
5
7
1
5
7
1
5
7
1
5
7
1
5
7
1
5
7
1
5
7
1
5
7
1
5
7
1
5
7
1
5
7
1
5
7
1
5
7
1
5
7
1
5
7
1
5
7
1
5
7
1
5
7
1
5
7
1
5
7
1
5
7
1
5
7
1
5
7
1
5
7
1
5
7
1
5
7
1
5
7
5
7 | Box Sk Norti Conter, C 2 3 3 3 3 3 3 3 3 1 0 0 0 0 16 14 Foul PF PI 2 0 0 0 16 14 Foul PF PI 2 2 2 2 2 2 2 2 2 2 2 2 2 2 2 2 14 1 0 0 0 0 <td>TP 17 10 7 10 7 10 64 s:Ryz 64 13 4 18 13 117 2 0 0 0 0 0 0 110 7 2 3 0 0 0 0 0 0 0 0 0 0 0 0 0 0 0 0 0 0 0 0 0 0</td> <td>AS
0
3
2
3
1
2
0
0
0
0
0
0
0
0
0
0
0
0
0</td> <td>TO S 1 2 2 1 0 1 1 0 0 0 8 0 0 0 8 0 1 1 0 0 8 0 1 0 2 0 1 1 0 2 0 0 0 0 0 0 0 0</td> <td>ST 0 0 2 1 1 0 0 0 0 0 0 0 0 0 0 0 0 0 0 0 0 2 2 3 0 0 0 0 0 0 0 0 0 0 0 0 0</td> <td>Block
BS E
0
0
1
0
0
0
0
0
0
0
0
0
0
0
0
0</td> <td>ks + 3A + 00 -1 30 -1 22 -1 122 -1 1 -1 00 -1 00 -1 00 -1 00 -1 00 -1 00 -1 00 -1 00 -1 00 -1 00 1 00 1 00 -1 00 -1 00 -1 00 -1 00 -1 00 -1 00 -1 00 -1 00 -1 00 -1 00 -1 00 -1 00 -1</td> <td>-/-
16
17
11
12
10
10
8
2
0
1
17
12
10
10
8
2
0
1
17
12
10
10
8
2
0
1
17
13
15
7
2
1
1
12
10
10
10
10
10
10
10
10
10
10</td> <td>2nd
1st
1st
1st
2nd
2nd
1st
1st</td> <td>ntine, A
Shootii
FG%
FG%
FF%
FG%
BPT%
FG%
BPT%
FG%
SPT%
FG%
SPT%
FG%
SPT%
FG%
SPT%
FG%
SPT%
FG%
SPT%
FG%
SPT%
FG%
SPT%
FG%</td> <td>Game
Atter
1 Desai
12-3
4-8
0-3
13-2
7-11
25-6
7-11
25-6
7-11
25-6
7-11
25-6
7-11
8all R
Ball R
16-3
5-10
4-9
15-3
3-9
7-10
31-6
8-19
31-9
3-19
3-19
5-3
2
5-10
5-3
5-10
5-10
5-10
5-10
5-10
5-10
5-10
5-10</td> <td>Per
2
3
9
9
9
9
9</td> <td>tion: 15
15
tiod
38.7%
50.0%
0%
50.0%
0%
63.6%
63.6%
63.6%
63.6%
63.6%
63.6%
50.0%
50.0%
50.0%
50.0%
50.0%
50.0%
50.0%
50.0%
50.0%
50.0%
50.0%
50.0%
50.0%
50.0%
50.0%
50.0%
50.0%
50.0%
50.0%
50.0%
50.0%
50.0%
50.0%
50.0%
50.0%
50.0%
50.0%
50.0%
50.0%
50.0%
50.0%
50.0%
50.0%
50.0%
50.0%
50.0%
50.0%
50.0%
50.0%
50.0%
50.0%
50.0%
50.0%
50.0%
50.0%
50.0%
50.0%
50.0%
50.0%
50.0%
50.0%
50.0%
50.0%
50.0%
50.0%
50.0%
50.0%
50.0%
50.0%
50.0%
50.0%
50.0%
50.0%
50.0%
50.0%
50.0%
50.0%
50.0%
50.0%
50.0%
50.0%
50.0%
50.0%
50.0%
50.0%
50.0%
50.0%
50.0%
50.0%
50.0%
50.0%
50.0%
50.0%
50.0%
50.0%
50.0%
50.0%
50.0%
50.0%
50.0%
50.0%
50.0%
50.0%
50.0%
50.0%
50.0%
50.0%
50.0%
50.0%
50.0%
50.0%
50.0%
50.0%
50.0%
50.0%
50.0%
50.0%
50.0%
50.0%
50.0%
50.0%
50.0%
50.0%
50.0%
50.0%
50.0%
50.0%
50.0%
50.0%
50.0%
50.0%
50.0%
50.0%
50.0%
50.0%
50.0%
50.0%
50.0%
50.0%
50.0%
50.0%
50.0%
50.0%
50.0%
50.0%
50.0%
50.0%
50.0%
50.0%
50.0%
50.0%
50.0%
50.0%
50.0%
50.0%
50.0%
50.0%
50.0%
50.0%
50.0%
50.0%
50.0%
50.0%
50.0%
50.0%
50.0%
50.0%
50.0%
50.0%
50.0%
50.0%
50.0%
50.0%
50.0%
50.0%
50.0%
50.0%
50.0%
50.0%
50.0%
50.0%
50.0%
50.0%
50.0%
50.0%
50.0%
50.0%
50.0%
50.0%
50.0%
50.0%
50.0%
50.0%
50.0%
50.0%
50.0%
50.0%
50.0%
50.0%
50.0%
50.0%
50.0%
50.0%
50.0%
50.0%
50.0%
50.0%
50.0%
50.0%
50.0%
50.0%
50.0%
50.0%
50.0%
50.0%
50.0%
50.0%
50.0%
50.0%
50.0%
50.0%
50.0%
50.0%
50.0%
50.0%
50.0%
50.0%
50.0%
50.0%
50.0%
50.0%
50.0%
50.0%
50.0%
50.0%
50.0%
50.0%
50.0%
50.0%
50.0%
50.0%
50.0%
50.0%
50.0%
50.0%
50.0%
50.0%
50.0%
50.0%
50.0%
50.0%
50.0%
50.0%
50.0%
50.0%
50.0%
50.0%
50.0%
50.0%
50.0%
50.0%
50.0%
50.0%
50.0%
50.0%
50.0%
50.0%
50.0%
50.0%
50.0%
50.0%
50.0%
50.0%
50.0%
50.0%
50.0%
50.0%
50.0%
50.0%
50.0%
50.0%
50.0%
50.0%
50.0%
50.0%
50.0%
50.0%
50.0%
50.0%
50.</td> | TP 17 10 7 10 7 10 64 s:Ryz 64 13 4 18 13 117 2 0 0 0 0 0 0 110 7 2 3 0 0 0 0 0 0 0 0 0 0 0 0 0 0 0 0 0 0 0 0 0 0 | AS
0
3
2
3
1
2
0
0
0
0
0
0
0
0
0
0
0
0
0 | TO S 1 2 2 1 0 1 1 0 0 0 8 0 0 0 8 0 1 1 0 0 8 0 1 0 2 0 1 1 0 2 0 0 0 0 0 0 0 0 | ST 0 0 2 1 1 0 0 0 0 0 0 0 0 0 0 0 0 0 0 0 0 2 2 3 0 0 0 0 0 0 0 0 0 0 0 0 0
 | Block
BS E
0
0
1
0
0
0
0
0
0
0
0
0
0
0
0
0 | ks + 3A + 00 -1 30 -1 22 -1 122 -1 1 -1 00 -1 00 -1 00 -1 00 -1 00 -1 00 -1 00 -1 00 -1 00 -1 00 1 00 1 00 -1 00 -1 00 -1 00 -1 00 -1 00 -1 00 -1 00 -1 00 -1 00 -1 00 -1 00 -1 00 -1 | -/-
16
17
11
12
10
10
8
2
0
1
17
12
10
10
8
2
0
1
17
12
10
10
8
2
0
1
17
13
15
7
2
1
1
12
10
10
10
10
10
10
10
10
10
10
 | 2 nd
1 st
1 st
1 st
2 nd
2 nd
1 st
1 st | ntine, A
Shootii
FG%
FG%
FF%
FG%
BPT%
FG%
BPT%
FG%
SPT%
FG%
SPT%
FG%
SPT%
FG%
SPT%
FG%
SPT%
FG%
SPT%
FG%
SPT%
FG%
SPT%
FG% | Game
Atter
1 Desai
12-3
4-8
0-3
13-2
7-11
25-6
7-11
25-6
7-11
25-6
7-11
25-6
7-11
8all R
Ball R
16-3
5-10
4-9
15-3
3-9
7-10
31-6
8-19
31-9
3-19
3-19
5-3
2
5-10
5-3
5-10
5-10
5-10
5-10
5-10
5-10
5-10
5-10 | Per
2
3
9
9
9
9
9 | tion: 15 15
tiod
38.7%
50.0%
0%
50.0%
0%
63.6%
63.6%
63.6%
63.6%
63.6%
63.6%
50.0%
50.0%
50.0%
50.0%
50.0%
50.0%
50.0%
50.0%
50.0%
50.0%
50.0%
50.0%
50.0%
50.0%
50.0%
50.0%
50.0%
50.0%
50.0%
50.0%
50.0%
50.0%
50.0%
50.0%
50.0%
50.0%
50.0%
50.0%
50.0%
50.0%
50.0%
50.0%
50.0%
50.0%
50.0%
50.0%
50.0%
50.0%
50.0%
50.0%
50.0%
50.0%
50.0%
50.0%
50.0%
50.0%
50.0%
50.0%
50.0%
50.0%
50.0%
50.0%
50.0%
50.0%
50.0%
50.0%
50.0%
50.0%
50.0%
50.0%
50.0%
50.0%
50.0%
50.0%
50.0%
50.0%
50.0%
50.0%
50.0%
50.0%
50.0%
50.0%
50.0%
50.0%
50.0%
50.0%
50.0%
50.0%
50.0%
50.0%
50.0%
50.0%
50.0%
50.0%
50.0%
50.0%
50.0%
50.0%
50.0%
50.0%
50.0%
50.0%
50.0%
50.0%
50.0%
50.0%
50.0%
50.0%
50.0%
50.0%
50.0%
50.0%
50.0%
50.0%
50.0%
50.0%
50.0%
50.0%
50.0%
50.0%
50.0%
50.0%
50.0%
50.0%
50.0%
50.0%
50.0%
50.0%
50.0%
50.0%
50.0%
50.0%
50.0%
50.0%
50.0%
50.0%
50.0%
50.0%
50.0%
50.0%
50.0%
50.0%
50.0%
50.0%
50.0%
50.0%
50.0%
50.0%
50.0%
50.0%
50.0%
50.0%
50.0%
50.0%
50.0%
50.0%
50.0%
50.0%
50.0%
50.0%
50.0%
50.0%
50.0%
50.0%
50.0%
50.0%
50.0%
50.0%
50.0%
50.0%
50.0%
50.0%
50.0%
50.0%
50.0%
50.0%
50.0%
50.0%
50.0%
50.0%
50.0%
50.0%
50.0%
50.0%
50.0%
50.0%
50.0%
50.0%
50.0%
50.0%
50.0%
50.0%
50.0%
50.0%
50.0%
50.0%
50.0%
50.0%
50.0%
50.0%
50.0%
50.0%
50.0%
50.0%
50.0%
50.0%
50.0%
50.0%
50.0%
50.0%
50.0%
50.0%
50.0%
50.0%
50.0%
50.0%
50.0%
50.0%
50.0%
50.0%
50.0%
50.0%
50.0%
50.0%
50.0%
50.0%
50.0%
50.0%
50.0%
50.0%
50.0%
50.0%
50.0%
50.0%
50.0%
50.0%
50.0%
50.0%
50.0%
50.0%
50.0%
50.0%
50.0%
50.0%
50.0%
50.0%
50.0%
50.0%
50.0%
50.0%
50.0%
50.0%
50.0%
50.0%
50.0%
50.0%
50.0%
50.0%
50.0%
50.0%
50.0%
50.0%
50.0%
50.0%
50.0%
50.0%
50.0%
50.0%
50.0%
50.0%
50.0%
50.0%
50.0%
50.0%
50.0%
50.0%
50.0%
50.0%
50.0%
50.0%
50.0%
50.0%
50.0%
50.0%
50.0%
50.0%
50.0%
50.0%
50.0%
50. |
| an È. Smith C
VCCQ
bre Dame - 64
14 Nate Laszews
14 Nate Laszews
15 Cormac Ryan
25 Cormac Ryan
26 Dame - 64
10 Marcus Hanno
27 Dame Control
26 Tony Sanders
27 Nov Sanders
28 Nothy Carmo
eam
20 Dame - 64
28 Nothy Carmo
eam
20 Dame - 64
29 Dame - 64
20 Dame - 64
20 Dame - 64
20 Dame - 64
20 Dame - 64
21 Dony Sanders
24 Robby Carmo
eam
20 Dame - 64
21 Dony Sanders
24 Robby Carmo
eam
20 Dame - 64
21 Dony Sanders
24 Robby Carmo
24 Robby Carmo
25 Janer My Janer
20 Dame - 64
21 Dony Sanders
24 Robby Carmo
22 Justin McKoy
3 Dontrez Styleg
24 Tyley Nickel
26 Dame - 64
27 Dame - 64
27 Dame - 64
27 Dame - 64
28 Dame - 64
28 Dame - 64
29 Dame - 64
20 Dame - 74
20 Dame - | ki F
G
nond G
I
Jr.
G
G
G
G
G
G
G
G
G
G
G
G
G
G
G
G
G
G
G | Rec
Min
33:59
27:58
29:28
36:38
29:28
36:38
22:40
36:13
22:40
36:13
22:40
36:13
22:40
36:13
22:40
36:13
22:40
36:13
22:40
36:13
22:40
36:13
22:40
36:13
22:40
36:13
22:40
36:13
22:40
36:13
22:40
36:13
22:40
36:13
22:40
36:13
22:40
36:13
22:40
36:13
22:40
36:13
22:40
36:13
22:40
36:13
22:40
36:13
22:40
36:13
22:40
36:13
22:40
36:13
22:40
36:13
22:40
36:13
22:40
36:13
22:40
36:13
22:40
36:13
22:40
36:13
22:40
36:13
22:40
36:13
22:40
36:13
22:40
36:13
22:40
36:13
22:40
36:13
22:40
36:13
22:40
36:13
22:40
36:13
22:40
36:13
22:40
36:13
22:40
36:13
22:40
36:13
22:40
36:13
22:40
36:13
22:40
36:13
22:40
36:13
22:40
36:13
22:40
36:13
22:40
36:13
22:40
36:13
22:40
36:13
22:40
36:13
22:40
36:13
22:40
36:13
22:40
36:13
22:40
36:13
22:40
36:13
22:40
36:13
22:40
36:13
22:40
36:13
22:40
36:13
22:40
36:13
22:40
36:13
22:40
36:13
22:40
36:13
22:40
36:13
22:40
36:13
22:40
36:13
22:40
36:13
22:40
36:13
20:130
20:130
20:14
20:150
20:150
20:150
20:150
20:150
20:150
20:150
20:150
20:150
20:150
20:150
20:150
20:150
20:150
20:150
20:150
20:150
20:150
20:150
20:150
20:150
20:150
20:150
20:150
20:150
20:150
20:150
20:150
20:150
20:150
20:150
20:150
20:150
20:150
20:150
20:150
20:150
20:150
20:150
20:150
20:150
20:150
20:150
20:150
20:150
20:150
20:150
20:150
20:150
20:150
20:150
20:150
20:150
20:150
20:150
20:150
20:150
20:150
20:150
20:150
20:150
20:150
20:150
20:150
20:150
20:150
20:150
20:150
20:150
20:150
20:150
20:150
20:150
20:150
20:150
20:150
20:150
20:150
20:150
20:150
20:150
20:150
20:150
20:150
20:150
20:150
20:150
20:150
20:150
20:150
20:150
20:150
20:150
20:150
20:150
20:150
20:150
20:150
20:150
20:150
20:150
20:150
20:150
20:150
20:150
20:150
20:150
20:150
20:150
20:150
20:150
20:150
20:150
20:150
20:150
20:150
20:150
20:150
20:150
20:150
20:150
20:150
2 | Cord: 84
FG
M-A
7-10
3-12
2-8
5-10
2-6
0-0
2-5-60
2-5-60
2-5-60
2-5-60
2-5-60
2-5-60
2-5-60
2-5-60
2-5-60
2-5-60
2-7
5-11
4-5
2-2
2-7
6-16
5-11
4-5
2-2
2-7
6-11
6-11
2-2
2-7
6-11
6-11
2-2
2-7
6-11
2-2
2-7
6-11
2-2
2-2
2-7
1-2
2-7
1-2
2-7
2-7
1-2
2-7
2-7
1-2
2-7
2-7
1-2
2-7
2-7
2-7
2-7
2-7
2-7
2-7
2-7
2-7
2 | (C)
3 (0-5)
3 PA
M-A
2-5
3 PA
1-1
1-4
2-4
0-0
0-0
0-0
7-18
3 PA
0-0
0-0
7-18
3 PA
0-0
0-0
0-0
7-18
3 PA
0-0
0-0
0-0
0-0
0-0
0-0
0-0
0- | FT
MA
2-3
1-3
1-3
1-3
0-0
1-4
0-0
0-0
0-0
0-0
0-0
0-0
0-0
0-0
0-0
0
 | Helal Bas tre Dar 22 6 1 2 6 1 7
 | A, B
sketbal
me at
Smith C
-23 Mer
8
3
6
0
7
3
6
0
0
2
0
0
3
32
 | Box Sk North PF FDuls 2 3 3 3 3 1 1 1 0 0 0 0 16 14 14 Fouls FPF FI PFF FI 2 2 2 2 2 2 2 2 2 1 1 1 0 0

 | TP 17 10 7 10 7 10 7 10 64 5 7 10 64 13 14 18 13 11 7 2 0 0 0 13 14 18 13 11 7 2 0 2 0 2 0 2 0 2 0 2 0 2 11 12 13 14 | AS
0
3
2
3
1
2
0
0
0
0
0
0
0
0
0
0
0
0
0 | TO S 1 2 2 1 0 0 1 1 0 0 8 0 3 0 3 0 2 0 1 1 0 2 0 1 1 0 2 0 1 1 0 0 0 0 0 0 0 0 0 0 0 0 0 0 0 0 | ST 0 0 2 1 1 0 0 0 0 0 0 0 0 0 0 1 0 5 0 0 0 2 2 3 0 0 0 0 0 0 0 0 0 0 0 0 0 0 0 0 0 0 0
 | Block
BS F
0
0
0
0
0
0
0
0
0
0
0
0
0
0
0
0
0
0
0 | ks + 3A + 3BA + 00 -1 30 -1 22 -1 1 -1 00 -1 00 -1 00 -1 00 -1 00 -1 00 -1 00 -1 00 -1 00 -1 00 1 00 1 00 -1 00 -1 00 -1 00 -1 00 -1 00 -1 00 -1 00 -1 00 -1 00 -1 00 -1 00 -1 00 -1 00 -1 00 -1 00 -1 00 -1 | -/-
16
17
11
12
10
10
8
2
0
1
17
12
10
10
8
2
0
1
17
12
10
10
8
2
0
1
17
13
17
13
17
13
17
13
17
13
17
13
17
13
17
13
17
17
17
17
17
17
17
17
17
17 | 2 nd
1 st
1 st
1 st
2 nd
2 nd
1 st
1 st | ntine, A
Shootii
FG%
FG%
FF%
FG%
BPT%
FG%
BPT%
FG%
SPT%
FG%
SPT%
FG%
SPT%
FG%
SPT%
FG%
SPT%
FG%
SPT%
FG%
SPT%
FG%
SPT%
FG% | Game
Atter
1 Desai
12-3
4-8
0-3
13-2
7-11
25-6
7-11
25-6
7-11
25-6
7-11
25-6
7-11
8all R
Ball R
16-3
5-10
4-9
15-3
3-9
7-10
31-6
8-19
31-9
3-19
3-19
5-3
2
5-10
5-3
5-10
5-10
5-10
5-10
5-10
5-10
5-10
5-10 | Per
2
3
9
9
9
9
9 | tion: 15
15
tiod
38.7%
50.0%
0%
50.0%
0%
63.6%
63.6%
63.6%
63.6%
63.6%
63.6%
50.0%
50.0%
50.0%
50.0%
50.0%
50.0%
50.0%
50.0%
50.0%
50.0%
50.0%
50.0%
50.0%
50.0%
50.0%
50.0%
50.0%
50.0%
50.0%
50.0%
50.0%
50.0%
50.0%
50.0%
50.0%
50.0%
50.0%
50.0%
50.0%
50.0%
50.0%
50.0%
50.0%
50.0%
50.0%
50.0%
50.0%
50.0%
50.0%
50.0%
50.0%
50.0%
50.0%
50.0%
50.0%
50.0%
50.0%
50.0%
50.0%
50.0%
50.0%
50.0%
50.0%
50.0%
50.0%
50.0%
50.0%
50.0%
50.0%
50.0%
50.0%
50.0%
50.0%
50.0%
50.0%
50.0%
50.0%
50.0%
50.0%
50.0%
50.0%
50.0%
50.0%
50.0%
50.0%
50.0%
50.0%
50.0%
50.0%
50.0%
50.0%
50.0%
50.0%
50.0%
50.0%
50.0%
50.0%
50.0%
50.0%
50.0%
50.0%
50.0%
50.0%
50.0%
50.0%
50.0%
50.0%
50.0%
50.0%
50.0%
50.0%
50.0%
50.0%
50.0%
50.0%
50.0%
50.0%
50.0%
50.0%
50.0%
50.0%
50.0%
50.0%
50.0%
50.0%
50.0%
50.0%
50.0%
50.0%
50.0%
50.0%
50.0%
50.0%
50.0%
50.0%
50.0%
50.0%
50.0%
50.0%
50.0%
50.0%
50.0%
50.0%
50.0%
50.0%
50.0%
50.0%
50.0%
50.0%
50.0%
50.0%
50.0%
50.0%
50.0%
50.0%
50.0%
50.0%
50.0%
50.0%
50.0%
50.0%
50.0%
50.0%
50.0%
50.0%
50.0%
50.0%
50.0%
50.0%
50.0%
50.0%
50.0%
50.0%
50.0%
50.0%
50.0%
50.0%
50.0%
50.0%
50.0%
50.0%
50.0%
50.0%
50.0%
50.0%
50.0%
50.0%
50.0%
50.0%
50.0%
50.0%
50.0%
50.0%
50.0%
50.0%
50.0%
50.0%
50.0%
50.0%
50.0%
50.0%
50.0%
50.0%
50.0%
50.0%
50.0%
50.0%
50.0%
50.0%
50.0%
50.0%
50.0%
50.0%
50.0%
50.0%
50.0%
50.0%
50.0%
50.0%
50.0%
50.0%
50.0%
50.0%
50.0%
50.0%
50.0%
50.0%
50.0%
50.0%
50.0%
50.0%
50.0%
50.0%
50.0%
50.0%
50.0%
50.0%
50.0%
50.0%
50.0%
50.0%
50.0%
50.0%
50.0%
50.0%
50.0%
50.0%
50.0%
50.0%
50.0%
50.0%
50.0%
50.0%
50.0%
50.0%
50.0%
50.0%
50.0%
50.0%
50.0%
50.0%
50.0%
50.0%
50.0%
50.0%
50.0%
50.0%
50.0%
50.0%
50.0%
50.0%
50.0%
50.0%
50.0%
50.0%
50.0%
50.0%
50.0%
50.0%
50.0%
50.0%
50.0%
50.0%
50.0%
50.0%
50.0%
50.0%
50.0%
50.0%
50. |
| an E. Smith C
otre Dame - 64
to Name
14 Nate Laszews
13 J Starling
5 Cormac Ryan
25 Dormac Ryan
26 Dame Common
27 Toy Marce
28 Matt Zona
3 Trey Wertz
26 Matt Zona
3 Trey Wertz
26 Matt Zona
3 Toy Wertz
26 Matt Zona
3 Tory Sanders
24 Robby Carmoo
Contais
5 Armando Bacc
0 Seth Trimble
1 Leaky Black
2 Caleb Love
14 Robardo Bacc
0 Seth Trimble
14 Leaky Black
2 Caleb Love
14 Robardo Bacc
0 Seth Trimble
14 Leaky Black
2 Caleb Love
14 Robardo Bacc
0 Seth Trimble
15 Jalein Washing
29 Jointer Styleg
4 Tyler Nickel
26 Tyler Nickel | ki F
G
nond G
I
Jr.
G
G
G
G
G
G
G
G
G
G
G
G
G
G
G
G
G
G
G | Min 33:59 36:37 27:58 30:02 27:58 06:21 07:11 01:30 01:30 23:03 23:03 24:04 77:11 01:30 01:30 06:22 03:47 01:30 | нии, N
нии, | C)
3 (0-5)
3 P
M-A
1-1
1-4
2-5
2-4
0-1
1-3
0-0
0-0
0-0
0-0
7-18
3 P
M-A
5 (3-2)
3 P
M-A
0-0
0-0
0-0
0-0
0-0
0-0
0-0
0 | ARO
No
No
FT
2-3
1-3
1-3
1-3
1-3
0-0
0-0
0-0
0-0
1-2
0-0
0-0
0-0
1-2
0-0
0-0
0-0
1-2
0-0
0-0
0-0
0-0
1-2
0-0
0-0
1-2
0-0
0-0
1-2
0-0
0-0
0-0
1-2
1-3
1-3
1-3
1-3
0
0-0
0-0
0-0
1-2
1-2
1-3
1-3
0
0-0
0-0
0-0
1-2
1-2
1-2
1-3
1-3
0
0-0
0-0
0-0
1-2
1-2
1-2
1-2
1-2
1-2
1-2
1-2
1-2
1-2 | Image: Construction of the construction of

 | A, a sketbal me at | Box Sd North Fouls PF FD 2 3 3 3 1 1 0 0 0 0 16 14 Fouls 7 2 2 2 7 2 2 2 1 16 14 Fouls 7 2 2 2 2 2 1 1 1 0 0 1 1 0 0 1 1 0 0 0 0 1 1 0 0 15 1
 | TP
177
10
8
7
10
8
7
10
8
7
10
8
7
10
8
7
10
8
7
10
8
7
10
0
0
64
8
7
10
0
0
64
8
7
10
0
0
64
11
7
10
0
0
0
64
11
7
10
0
0
0
0
64
11
7
10
0
0
0
0
64
11
11
10
10
10
10
10
10
10
10 | AS
0
3
2
3
1
2
0
0
0
0
0
11
2
0
0
0
0
0
0
0
0
0
0
0
0
0 | TO S 1 2 2 1 0 1 1 0 0 0 8 3 d ¹ 7.21 1 7 2 0 1 1 0 0 2 0 1 0 0 0 0 0 0 0 0 0 0 0 0 0 0 0 0 0 0 0 0 0 0 | ST 0 0 2 1 1 0 0 0 0 0 0 0 0 0 0 0 0 0 0 0 0 2 3 0 0
 | Block
BBS 0
0
1
0
0
0
0
0
0
0
0
0
0
0
0
0 | ks + 3A + 00 -1 10 -1 12 -1 12 -1 1 -1 00 -1 00 -1 00 -1 00 -1 00 -1 00 -1 00 -1 00 -1 00 -1 00 -1 00 1 00 1 00 -1 00 -1 00 -1 00 -1 00 -1 00 -1 00 -1 00 -1 10 1 11 1 2 ^{nd7}
 | -/-
16
17
11
12
10
10
8
2
0
1
17
12
10
10
8
2
0
1
17
12
10
10
8
2
0
1
17
13
17
13
17
13
17
13
17
13
17
13
17
13
17
13
17
17
17
17
17
17
17
17
17
17 | 2 nd
1 st
1 st
1 st
2 nd
2 nd
1 st
1 st | ntine, A
Shootii
FG%
FG%
FF%
FG%
BPT%
FG%
BPT%
FG%
SPT%
FG%
SPT%
FG%
SPT%
FG%
SPT%
FG%
SPT%
FG%
SPT%
FG%
SPT%
FG%
SPT%
FG% | Game
Atter
1 Desai
12-3
4-8
0-3
13-2
7-11
25-6
7-11
25-6
7-11
25-6
7-11
25-6
7-11
8all R
Ball R
16-3
5-10
4-9
15-3
3-9
7-10
31-6
8-19
31-9
3-19
3-19
5-3
2
5-10
5-3
5-10
5-10
5-10
5-10
5-10
5-10
5-10
5-10 | Per
2
3
9
9
9
9
9 | tion: 15 15
tiod
38.7%
50.0%
0%
50.0%
0%
63.6%
63.6%
63.6%
63.6%
63.6%
63.6%
50.0%
50.0%
50.0%
50.0%
50.0%
50.0%
50.0%
50.0%
50.0%
50.0%
50.0%
50.0%
50.0%
50.0%
50.0%
50.0%
50.0%
50.0%
50.0%
50.0%
50.0%
50.0%
50.0%
50.0%
50.0%
50.0%
50.0%
50.0%
50.0%
50.0%
50.0%
50.0%
50.0%
50.0%
50.0%
50.0%
50.0%
50.0%
50.0%
50.0%
50.0%
50.0%
50.0%
50.0%
50.0%
50.0%
50.0%
50.0%
50.0%
50.0%
50.0%
50.0%
50.0%
50.0%
50.0%
50.0%
50.0%
50.0%
50.0%
50.0%
50.0%
50.0%
50.0%
50.0%
50.0%
50.0%
50.0%
50.0%
50.0%
50.0%
50.0%
50.0%
50.0%
50.0%
50.0%
50.0%
50.0%
50.0%
50.0%
50.0%
50.0%
50.0%
50.0%
50.0%
50.0%
50.0%
50.0%
50.0%
50.0%
50.0%
50.0%
50.0%
50.0%
50.0%
50.0%
50.0%
50.0%
50.0%
50.0%
50.0%
50.0%
50.0%
50.0%
50.0%
50.0%
50.0%
50.0%
50.0%
50.0%
50.0%
50.0%
50.0%
50.0%
50.0%
50.0%
50.0%
50.0%
50.0%
50.0%
50.0%
50.0%
50.0%
50.0%
50.0%
50.0%
50.0%
50.0%
50.0%
50.0%
50.0%
50.0%
50.0%
50.0%
50.0%
50.0%
50.0%
50.0%
50.0%
50.0%
50.0%
50.0%
50.0%
50.0%
50.0%
50.0%
50.0%
50.0%
50.0%
50.0%
50.0%
50.0%
50.0%
50.0%
50.0%
50.0%
50.0%
50.0%
50.0%
50.0%
50.0%
50.0%
50.0%
50.0%
50.0%
50.0%
50.0%
50.0%
50.0%
50.0%
50.0%
50.0%
50.0%
50.0%
50.0%
50.0%
50.0%
50.0%
50.0%
50.0%
50.0%
50.0%
50.0%
50.0%
50.0%
50.0%
50.0%
50.0%
50.0%
50.0%
50.0%
50.0%
50.0%
50.0%
50.0%
50.0%
50.0%
50.0%
50.0%
50.0%
50.0%
50.0%
50.0%
50.0%
50.0%
50.0%
50.0%
50.0%
50.0%
50.0%
50.0%
50.0%
50.0%
50.0%
50.0%
50.0%
50.0%
50.0%
50.0%
50.0%
50.0%
50.0%
50.0%
50.0%
50.0%
50.0%
50.0%
50.0%
50.0%
50.0%
50.0%
50.0%
50.0%
50.0%
50.0%
50.0%
50.0%
50.0%
50.0%
50.0%
50.0%
50.0%
50.0%
50.0%
50.0%
50.0%
50.0%
50.0%
50.0%
50.0%
50.0%
50.0%
50.0%
50.0%
50.0%
50.0%
50.0%
50.0%
50.0%
50.0%
50.0%
50.0%
50.0%
50.0%
50.0%
50.0%
50.0%
50.0%
50.0%
50.0%
50.0%
50.0%
50.0%
50.0%
50.0%
50.0%
50.0%
50.0%
50.0%
50.0%
50. |
| an E. Smith C
voice Dame - 64
voice Da | ki F
C
Concernent
dy
Jr.
dy
to
C
C
C
C
C
C
C
C
C
C
C
C
C
C
C
C
C
C | Rec
Rec
Min
33:59
30:02
27:58
25:23
36:38
29:28
29:28
30:621
01:30
01:30
01:30
Rec
Min
15:19
06:22
03:67
31:21
22:40
36:37
20:34
7
31:21
22:40
36:37
20:34
7
31:21
22:40
36:37
20:34
7
31:21
22:40
36:37
22:40
36:37
22:40
36:37
22:40
36:37
22:40
36:37
22:40
36:37
22:40
36:37
22:40
36:37
22:40
36:37
22:40
36:37
22:40
36:37
22:40
36:37
22:40
36:37
22:40
36:37
22:40
36:37
22:40
36:37
22:40
36:37
22:40
36:37
22:40
36:37
22:40
36:37
22:40
36:37
22:40
36:37
22:40
36:37
22:40
36:37
22:40
36:37
22:40
36:37
22:40
36:37
22:40
36:37
22:40
36:37
22:40
36:37
22:40
36:37
22:40
36:37
22:40
36:37
22:40
36:37
22:40
36:37
22:40
36:37
22:40
36:37
22:40
36:37
22:40
36:37
22:40
36:37
22:40
36:37
20:37
20:37
20:37
20:37
20:37
20:37
20:37
20:37
20:37
20:37
20:37
20:37
20:37
20:37
20:37
20:37
20:37
20:37
20:37
20:37
20:37
20:37
20:37
20:37
20:37
20:37
20:37
20:37
20:37
20:37
20:37
20:37
20:37
20:37
20:37
20:37
20:37
20:37
20:37
20:37
20:37
20:37
20:37
20:37
20:37
20:37
20:37
20:37
20:37
20:37
20:37
20:37
20:37
20:37
20:37
20:37
20:37
20:37
20:37
20:37
20:37
20:37
20:37
20:37
20:37
20:37
20:37
20:37
20:37
20:37
20:37
20:37
20:37
20:37
20:37
20:37
20:37
20:37
20:37
20:37
20:37
20:37
20:37
20:37
20:37
20:37
20:37
20:37
20:37
20:37
20:37
20:37
20:37
20:37
20:37
20:37
20:37
20:37
20:37
20:37
20:37
20:37
20:37
20:37
20:37
20:37
20:37
20:37
20:37
20:37
20:37
20:37
20:37
20:37
20:37
20:37
20:37
20:37
20:37
20:37
20:37
20:37
20:37
20:37
20:37
20:37
20:37
20:37
20:37
20:37
20:37
20:37
20:37
20:37
20:37
20:37
20:37
20:37
20:37
20:37
20:37
20:37
20:37
20:37
20:37
20:37
20:37
20:37
20:37
20:37
20:37
20:37
20:37
20:37
20:37
20:37
20:37
20:37
20:37
20:37
20:37
20:37
20:37
20:37
20:37
20:37
20:37
20:37
20:37
20:37
20:37
20:37
20:37
20:37
20:37
20:37
20:37
20:37
20 | Cord: 84
FG
7-10
2-6
5-10
2-6
0-0
2-5-60
2-5-60
2-5-60
2-5-60
2-5-60
2-5-60
2-5-60
2-5-60
2-5-60
2-5-60
2-5-60
2-2-7
2-2-7
2-2-7
2-2-7
2-2-7
2-2-7
2-2-7
2-2-7
2-2-7
2-2-7
2-2-7
2-2-7
2-2-7
2-2-7
2-2-7
2-2-7
2-2-7
2-2-7
2-2-7
2-2-7
2-2-7
2-2-7
2-2-7
2-2-7
2-2-7
2-2-7
2-2-7
2-2-7
2-2-7
2-2-7
2-2-7
2-2-7
2-2-7
2-2-7
2-2-7
2-2-7
2-2-7
2-2-7
2-2-7
2-2-7
2-2-7
2-2-7
2-2-7
2-2-7
2-2-7
2-2-7
2-2-7
2-2-7
2-2-7
2-2-7
2-2-7
2-2-7
2-2-7
2-2-7
2-2-7
2-2-7
2-2-7
2-2-7
2-2-7
2-2-7
2-2-7
2-2-7
2-2-7
2-2-7
2-2-7
2-2-7
2-2-7
2-2-7
2-2-7
2-2-7
2-2-7
2-2-7
2-2-7
2-2-7
2-2-7
2-2-7
2-2-7
2-2-7
2-2-7
2-2-7
2-2-7
2-2-7
2-2-7
2-2-7
2-2-7
2-2-7
2-2-7
2-2-7
2-2-7
2-2-7
2-2-7
2-2-7
2-2-7
2-2-7
2-2-7
2-2-7
2-2-7
2-2-7
2-2-7
2-2-7
2-2-7
2-2-7
2-2-7
2-2-7
2-2-7
2-2-7
2-2-7
2-2-7
2-2-7
2-2-7
2-2-7
2-2-7
2-2-7
2-2-7
2-2-7
2-2-7
2-2-7
2-2-7
2-2-7
2-2-7
2-2-7
2-2-7
2-2-7
2-2-7
2-2-7
2-2-7
2-2-7
2-2-7
2-2-7
2-2-7
2-2-7
2-2-7
2-2-7
2-2-7
2-2-7
2-2-7
2-2-7
2-2-7
2-2-7
2-2-7
2-2-7
2-2-7
2-2-7
2-2-7
2-2-7
2-2-7
2-2-7
2-2-7
2-2-7
2-2-7
2-2-7
2-2-2-2- | (C)
3 (0-5)
3 (0-5) | ARO
No
No
No
No
No
No
No
No
No
No
No
No
No | Micial Bata
Micial Bata
Micia

 | A, 8 sketbal me at smith 0 s | Box SX Norti Fouls PF FO 3 3 1 1 2 2 3 3 3 3 1 1 1 1 0 0 0 0 16 14 PF FI 2 2 2 2 2 2 2 2 2 2 2 2 2 2 2 2 1 1 0 0 0 0 1 1 1 0 0 0 1 1 1 1 0 0 0 0 1 1 1 1
 | TP 17 10 7 10 7 10 7 10 64 5 7 10 64 13 14 18 13 11 7 2 0 0 0 13 14 18 13 11 7 2 0 2 0 2 0 2 0 2 0 2 0 2 11 12 13 14 | AS
0
3
2
3
1
2
0
0
0
0
0
11
12
0
0
0
0
0
11
13
12
0
0
0
0
0
0
11
13
12
0
0
0
0
0
0
0
0
0
0
0
0
0 | TO 9 1 2 2 1 0 0 1 1 1 0 0 8 exal For 0 | ST I 0 2 1 1 0 2 1 1 0 0 0 0 0 0 0 0 5 Carm 5 0 0 2 2 3 0 0 <td>Block
BS 0
0
1
0
0
0
0
0
0
0
0
0
0
0
0
0</td> <td>ks + 3A + 00 -1 10 -1 12 -1 12 -1 1 -1 00 -1 00 -1 00 -1 00 -1 00 -1 00 -1 00 -1 00 -1 00 -1 00 -1 00 1 00 1 00 -1 00 -1 00 -1 00 -1 00 -1 00 -1 00 -1 00 -1 10 1 11 1 2^{nd7}</td> <td>-/-
16
17
11
12
10
10
8
2
0
1
17
12
10
10
8
2
0
1
17
12
10
10
8
2
0
1
17
13
17
13
17
13
17
13
17
13
17
13
17
13
17
13
17
17
17
17
17
17
17
17
17
17</td> <td>2nd
3
1st
1st
1st
2nd
3
3
3
3
1st
1st
3
1st
1st
1st
3
1st
3
1
1st
3
1
1st
3
1
1st
3
1
1st
3
1
1
1
1
1
1
1
1
1
1
1
1
1
1
1
1
1
1</td> <td>ntine, A
Shootii
FG%
FG%
FF%
FG%
BPT%
FG%
BPT%
FG%
SPT%
FG%
SPT%
FG%
SPT%
FG%
SPT%
FG%
SPT%
FG%
SPT%
FG%
SPT%
FG%
SPT%
FG%</td> <td>Game
Atter
J Desai
12-3
4-8
0-3
13-2
7-11
25-6
7-11
25-6
7-11
25-6
7-11
8all R
Ball R
Ball R
16-3
5-10
4-9
15-3
3-9
7-10
31-6
8-19
11-3</td> <td>Per
2
3
9
9
9
9
9</td> <td>tion: 15
15
tiod
38.7%
50.0%
0%
50.0%
0%
63.6%
63.6%
63.6%
63.6%
63.6%
63.6%
50.0%
50.0%
50.0%
50.0%
50.0%
50.0%
50.0%
50.0%
50.0%
50.0%
50.0%
50.0%
50.0%
50.0%
50.0%
50.0%
50.0%
50.0%
50.0%
50.0%
50.0%
50.0%
50.0%
50.0%
50.0%
50.0%
50.0%
50.0%
50.0%
50.0%
50.0%
50.0%
50.0%
50.0%
50.0%
50.0%
50.0%
50.0%
50.0%
50.0%
50.0%
50.0%
50.0%
50.0%
50.0%
50.0%
50.0%
50.0%
50.0%
50.0%
50.0%
50.0%
50.0%
50.0%
50.0%
50.0%
50.0%
50.0%
50.0%
50.0%
50.0%
50.0%
50.0%
50.0%
50.0%
50.0%
50.0%
50.0%
50.0%
50.0%
50.0%
50.0%
50.0%
50.0%
50.0%
50.0%
50.0%
50.0%
50.0%
50.0%
50.0%
50.0%
50.0%
50.0%
50.0%
50.0%
50.0%
50.0%
50.0%
50.0%
50.0%
50.0%
50.0%
50.0%
50.0%
50.0%
50.0%
50.0%
50.0%
50.0%
50.0%
50.0%
50.0%
50.0%
50.0%
50.0%
50.0%
50.0%
50.0%
50.0%
50.0%
50.0%
50.0%
50.0%
50.0%
50.0%
50.0%
50.0%
50.0%
50.0%
50.0%
50.0%
50.0%
50.0%
50.0%
50.0%
50.0%
50.0%
50.0%
50.0%
50.0%
50.0%
50.0%
50.0%
50.0%
50.0%
50.0%
50.0%
50.0%
50.0%
50.0%
50.0%
50.0%
50.0%
50.0%
50.0%
50.0%
50.0%
50.0%
50.0%
50.0%
50.0%
50.0%
50.0%
50.0%
50.0%
50.0%
50.0%
50.0%
50.0%
50.0%
50.0%
50.0%
50.0%
50.0%
50.0%
50.0%
50.0%
50.0%
50.0%
50.0%
50.0%
50.0%
50.0%
50.0%
50.0%
50.0%
50.0%
50.0%
50.0%
50.0%
50.0%
50.0%
50.0%
50.0%
50.0%
50.0%
50.0%
50.0%
50.0%
50.0%
50.0%
50.0%
50.0%
50.0%
50.0%
50.0%
50.0%
50.0%
50.0%
50.0%
50.0%
50.0%
50.0%
50.0%
50.0%
50.0%
50.0%
50.0%
50.0%
50.0%
50.0%
50.0%
50.0%
50.0%
50.0%
50.0%
50.0%
50.0%
50.0%
50.0%
50.0%
50.0%
50.0%
50.0%
50.0%
50.0%
50.0%
50.0%
50.0%
50.0%
50.0%
50.0%
50.0%
50.0%
50.0%
50.0%
50.0%
50.0%
50.0%
50.0%
50.0%
50.0%
50.0%
50.0%
50.0%
50.0%
50.0%
50.0%
50.0%
50.0%
50.0%
50.0%
50.0%
50.0%
50.0%
50.0%
50.0%
50.0%
50.0%
50.0%
50.0%
50.0%
50.0%
50.0%
50.0%
50.0%
50.0%
50.0%
50.0%
50.0%
50.0%
50.0%
50.0%
50.0%
50.0%
50.0%
50.0%
50.0%
50.</td> | Block
BS 0
0
1
0
0
0
0
0
0
0
0
0
0
0
0
0 | ks + 3A + 00 -1 10 -1 12 -1 12 -1 1 -1 00 -1 00 -1 00 -1 00 -1 00 -1 00 -1 00 -1 00 -1 00 -1 00 -1 00 1 00 1 00 -1 00 -1 00 -1 00 -1 00 -1 00 -1 00 -1 00 -1 10 1 11 1 2 ^{nd7} | -/-
16
17
11
12
10
10
8
2
0
1
17
12
10
10
8
2
0
1
17
12
10
10
8
2
0
1
17
13
17
13
17
13
17
13
17
13
17
13
17
13
17
13
17
17
17
17
17
17
17
17
17
17 | 2 nd
3
1 st
1 st
1 st
2 nd
3
3
3
3
1 st
1 st
3
1 st
1 st
1 st
3
1 st
3
1
1 st
3
1
1 st
3
1
1 st
3
1
1 st
3
1
1
1
1
1
1
1
1
1
1
1
1
1
1
1
1
1
1 | ntine, A
Shootii
FG%
FG%
FF%
FG%
BPT%
FG%
BPT%
FG%
SPT%
FG%
SPT%
FG%
SPT%
FG%
SPT%
FG%
SPT%
FG%
SPT%
FG%
SPT%
FG%
SPT%
FG% | Game
Atter
J Desai
12-3
4-8
0-3
13-2
7-11
25-6
7-11
25-6
7-11
25-6
7-11
8all R
Ball R
Ball R
16-3
5-10
4-9
15-3
3-9
7-10
31-6
8-19
11-3 | Per
2
3
9
9
9
9
9 | tion: 15
15
tiod
38.7%
50.0%
0%
50.0%
0%
63.6%
63.6%
63.6%
63.6%
63.6%
63.6%
50.0%
50.0%
50.0%
50.0%
50.0%
50.0%
50.0%
50.0%
50.0%
50.0%
50.0%
50.0%
50.0%
50.0%
50.0%
50.0%
50.0%
50.0%
50.0%
50.0%
50.0%
50.0%
50.0%
50.0%
50.0%
50.0%
50.0%
50.0%
50.0%
50.0%
50.0%
50.0%
50.0%
50.0%
50.0%
50.0%
50.0%
50.0%
50.0%
50.0%
50.0%
50.0%
50.0%
50.0%
50.0%
50.0%
50.0%
50.0%
50.0%
50.0%
50.0%
50.0%
50.0%
50.0%
50.0%
50.0%
50.0%
50.0%
50.0%
50.0%
50.0%
50.0%
50.0%
50.0%
50.0%
50.0%
50.0%
50.0%
50.0%
50.0%
50.0%
50.0%
50.0%
50.0%
50.0%
50.0%
50.0%
50.0%
50.0%
50.0%
50.0%
50.0%
50.0%
50.0%
50.0%
50.0%
50.0%
50.0%
50.0%
50.0%
50.0%
50.0%
50.0%
50.0%
50.0%
50.0%
50.0%
50.0%
50.0%
50.0%
50.0%
50.0%
50.0%
50.0%
50.0%
50.0%
50.0%
50.0%
50.0%
50.0%
50.0%
50.0%
50.0%
50.0%
50.0%
50.0%
50.0%
50.0%
50.0%
50.0%
50.0%
50.0%
50.0%
50.0%
50.0%
50.0%
50.0%
50.0%
50.0%
50.0%
50.0%
50.0%
50.0%
50.0%
50.0%
50.0%
50.0%
50.0%
50.0%
50.0%
50.0%
50.0%
50.0%
50.0%
50.0%
50.0%
50.0%
50.0%
50.0%
50.0%
50.0%
50.0%
50.0%
50.0%
50.0%
50.0%
50.0%
50.0%
50.0%
50.0%
50.0%
50.0%
50.0%
50.0%
50.0%
50.0%
50.0%
50.0%
50.0%
50.0%
50.0%
50.0%
50.0%
50.0%
50.0%
50.0%
50.0%
50.0%
50.0%
50.0%
50.0%
50.0%
50.0%
50.0%
50.0%
50.0%
50.0%
50.0%
50.0%
50.0%
50.0%
50.0%
50.0%
50.0%
50.0%
50.0%
50.0%
50.0%
50.0%
50.0%
50.0%
50.0%
50.0%
50.0%
50.0%
50.0%
50.0%
50.0%
50.0%
50.0%
50.0%
50.0%
50.0%
50.0%
50.0%
50.0%
50.0%
50.0%
50.0%
50.0%
50.0%
50.0%
50.0%
50.0%
50.0%
50.0%
50.0%
50.0%
50.0%
50.0%
50.0%
50.0%
50.0%
50.0%
50.0%
50.0%
50.0%
50.0%
50.0%
50.0%
50.0%
50.0%
50.0%
50.0%
50.0%
50.0%
50.0%
50.0%
50.0%
50.0%
50.0%
50.0%
50.0%
50.0%
50.0%
50.0%
50.0%
50.0%
50.0%
50.0%
50.0%
50.0%
50.0%
50.0%
50.0%
50.0%
50.0%
50.0%
50.0%
50.0%
50.0%
50.0%
50.0%
50.0%
50.0%
50.0%
50.0%
50.0%
50.0%
50. |
| an E. Smith C
Control Dame - 64
NO. Name
14 Nate Laszews
1 JJ Starling
5 Cormac Ryan
10 Marcus Hann
10 Marcus Hann
21 Dan Goodwi
23 Tray Wertz
25 Matt Zona
3 Tray Wertz
25 Matt Zona
3 Tray Wertz
24 Robby Carmo
Cambo
Composition
4 Robby Carmo
Carno
5 Armando Bacc
0 Seth Trimble
5 Carleb Love
4 Rub Javis
1 Davis Macco
20 Johnson
11 D'Marco Dunn
13 Jalen Washing
22 Justin McKog
3 Dontroz Styles
4 Tyler Nickel
Coals
5 Composition
10 Davis Marco
10 Jastin Mashing
20 Justin McKog
10 Jastin Marching
10 Jastin Jastin Marching
10 Jastin Marching
10 Jastin Marching
10 Jastin Jastin Marching
10 Jastin Jastin Marching
10 Jastin Jastin Marching
10 Jastin Marching
10 Jastin Marching
10 Jastin Marching
10 J | ki F
C
Conord C
II
Jr.
Jr.
dy
Dr.
C
C
C
C
C
C
C
C
C
C
C
C
C
C
C
C
C
C
C | Rec
Rec
Min
33:59
30:02
27:58
27:58
22:523
36:38
30:22
22:523
36:38
30:59
30:02
22:523
36:38
30:59
30:59
30:02
22:523
36:38
30:59
30:59
30:59
30:59
30:59
30:59
30:59
30:59
30:59
30:59
30:59
30:59
30:59
30:59
30:59
30:59
30:59
30:59
30:59
30:59
30:59
30:59
30:59
30:59
30:59
30:59
30:59
30:59
30:59
30:59
30:59
30:59
30:59
30:59
30:59
30:59
30:59
30:59
30:59
30:59
30:59
30:59
30:59
30:59
30:59
30:59
30:59
30:59
30:59
30:59
30:59
30:59
30:59
30:59
30:59
30:59
30:59
30:59
30:59
30:59
30:59
30:59
30:59
30:59
30:59
30:59
30:59
30:59
30:59
30:59
30:59
30:59
30:59
30:59
30:59
30:59
30:59
30:59
30:59
30:59
30:59
30:59
30:59
30:59
30:59
30:59
30:59
30:59
30:59
30:59
30:59
30:59
30:59
30:59
30:59
30:59
30:59
30:59
30:59
30:59
30:59
30:59
30:59
30:59
30:59
30:59
30:59
30:59
30:59
30:59
30:59
30:59
30:59
30:59
30:59
30:59
30:59
30:59
30:59
30:59
30:59
30:59
30:59
30:59
30:59
30:59
30:59
30:59
30:59
30:59
30:59
30:59
30:59
30:59
30:59
30:59
30:59
30:59
30:59
30:59
30:59
30:59
30:59
30:59
30:59
30:59
30:59
30:59
30:59
30:59
30:59
30:59
30:59
30:59
30:59
30:59
30:59
30:59
30:59
30:59
30:59
30:59
30:59
30:59
30:59
30:59
30:59
30:59
30:59
30:59
30:59
30:59
30:59
30:59
30:59
30:59
30:59
30:59
30:59
30:59
30:59
30:59
30:59
30:59
30:59
30:59
30:59
30:59
30:59
30:59
30:59
30:59
30:59
30:59
30:59
30:59
30:59
30:59
30:59
30:59
30:59
30:59
30:59
30:59
30:59
30:59
30:59
30:59
30:59
30:59
30:59
30:59
30:59
30:59
30:59
30:59
30:59
30:59
30:59
30:59
30:59
30:59
30:59
30:59
30:59
30:59
30:59
30:59
30:59
30:59
30:59
30:59
30:59
30:59
30:59
30:59
30:59
30:59
30:59
30:59
30:59
30:59
30:59
30:59
30:59
30:59
30:59
30:59
30:59
30:59
30:59
30:59
30:59
30:59
30:59
30:59
30:59
30:59
30:59
30:59
30:59
30:59
30:59
30:59
30:59
30:59
30:59
30:59
30:59
30:59
30:59
30:5 | Hill, N
FG
FG
MA
7-100
2-6
0-0
2-5-60
0-0
2-5-60
0-0
2-5-60
0-0
2-5-60
0-0
2-5-60
0-0
2-5-60
0-0
2-5-60
0-0
2-5-60
0-0
2-5-60
0-0
2-5-60
0-0
2-5-60
0-0
2-5-60
0-0
2-5-60
0-0
2-5-60
0-0
2-5-60
0-0
2-5-60
0-0
2-5-60
0-0
2-5-60
0-0
2-5-60
0-0
2-5-60
0-0
2-5-60
0-0
2-5-60
0-0
2-5-60
0-0
2-5-60
0-0
2-5-60
0-0
2-5-60
0-0
2-5-60
0-0
2-5-60
0-0
2-5-60
0-0
2-5-60
0-0
2-5-60
0-0
2-5-60
0-0
2-5-60
0-0
2-5-60
0-0
2-5-60
0-0
2-7
2-7
6-16
0-0
0-0
1-2
2-7
3-1-65
2-2
2-2
2-2
3-1-65
1-2
2-2
3-1-65
1-2
3-1-65
1-2
3-1-65
1-2
3-1-65
1-2
3-1-65
1-2
3-1-65
1-2
3-1-65
1-2
3-1-65
1-2
3-1-65
1-2
3-1-65
1-2
3-1-65
1-2
3-1-65
1-2
3-1-65
1-2
3-1-65
1-2
3-1-65
1-2
3-1-65
1-2
3-1-65
1-2
3-1-65
1-2
3-1-65
1-2
3-1-65
1-2
3-1-65
1-2
3-1-65
1-2
3-1-65
1-2
3-1-65
1-2
3-1-65
1-2
3-1-65
1-2
3-1-65
1-2
3-1-65
1-2
3-1-65
1-2
3-1-65
1-2
3-1-65
1-2
3-1-65
1-2
3-1-65
1-2
1-2
1-2
1-2
1-2
1-2
1-2
1-2 | С)
3 (0-5)
3 Р
м-А
2-4
0-1
1-1
1-4
2-5
3 Р
м-А
0-0
0-0
0-0
0-0
0-0
0-0
0-0
0 | ARO
No
No
No
No
No
No
No
No
No
No
No
No
No
 | Rebound 01.0723 2 6 1 2 1 2 1 2 1 2 1 0 0 1 2 6 7 25 0 0 0 0 1 2 6 7 25 4 0 0 1 2 1 0 0 1 1 0 1 1 0 1 1 0 1 1 1 1 1 1 1
 | A, B
aketbal
me at
me at
smith C
smith C
s | Box SX Norti Fouls PF FO 3 3 1 1 1 1 1 1 1 1 1 1 1 1 1 1 1 2 2 0 0 0 16 14 Fouls PF FI 2 2 2 2 2 2 2 2 2 2 2 2 2 1 1 0 0 0 0 0 0 0 0 1 1 1 1 1 1 0 0 0 0 1 1 1 1 14 <td>TP
177
177
177
177
177
177
177
17</td> <td>AS
0
3
2
3
1
2
0
0
0
0
0
11
2
0
0
0
0
0
0
11
2
0
0
0
0
0
0
0
0
0
0
0
0
0</td> <td>TO 5 1 2 1 0 0 1 1 0 0 0 8 0 1 1 0 0 8 0 1 1 0 0 2 0 1 1 0 0 2 0 1 0 0 0 0 0 0 0 0 0 0 0 0 0 0 0 0 0 0 0 0 0 0 0 0 0 0 0 0 0 0 0 0 0 0 0 0 0 0 0</td> <td>ST I</td> <td>Block
BS E
0
0
1
0
0
0
0
0
0
0
0
0
0
0
0
0</td> <td>ks + 3A + 00 -1 10 -1 12 -1 12 -1 1 -1 00 -1 00 -1 00 -1 00 -1 00 -1 00 -1 00 -1 00 -1 00 -1 00 -1 00 1 00 1 00 -1 00 -1 00 -1 00 -1 00 -1 00 -1 00 -1 00 -1 10 1 11 1 2^{nd7}</td>
<td>-/-
16
17
11
12
10
10
8
2
0
1
17
12
10
10
8
2
0
1
17
12
10
10
8
2
0
1
17
13
17
13
17
13
17
13
17
13
17
13
17
13
17
13
17
17
17
17
17
17
17
17
17
17</td> <td>2nd
3
1st
1st
1st
2nd
3
3
3
3
1st
1st
3
1st
1st
1st
3
1st
3
1
1st
3
1
1st
3
1
1st
3
1
1st
3
1
1
1
1
1
1
1
1
1
1
1
1
1
1
1
1
1
1</td> <td>ntine, A
Shootii
FG%
FG%
FF%
FG%
BPT%
FG%
BPT%
FG%
SPT%
FG%
SPT%
FG%
SPT%
FG%
SPT%
FG%
SPT%
FG%
SPT%
FG%
SPT%
FG%
SPT%
FG%</td> <td>Game
Atter
J Desai
12-3
4-8
0-3
13-2
7-11
25-6
7-11
25-6
7-11
25-6
7-11
8all R
Ball R
Ball R
16-3
5-10
4-9
15-3
3-9
7-10
31-6
8-19
11-3</td> <td>Per
2
3
9
9
9
9
9</td> <td>tion: 15 15
tiod
38.7%
50.0%
0%
50.0%
0%
63.6%
63.6%
63.6%
63.6%
63.6%
63.6%
50.0%
50.0%
50.0%
50.0%
50.0%
50.0%
50.0%
50.0%
50.0%
50.0%
50.0%
50.0%
50.0%
50.0%
50.0%
50.0%
50.0%
50.0%
50.0%
50.0%
50.0%
50.0%
50.0%
50.0%
50.0%
50.0%
50.0%
50.0%
50.0%
50.0%
50.0%
50.0%
50.0%
50.0%
50.0%
50.0%
50.0%
50.0%
50.0%
50.0%
50.0%
50.0%
50.0%
50.0%
50.0%
50.0%
50.0%
50.0%
50.0%
50.0%
50.0%
50.0%
50.0%
50.0%
50.0%
50.0%
50.0%
50.0%
50.0%
50.0%
50.0%
50.0%
50.0%
50.0%
50.0%
50.0%
50.0%
50.0%
50.0%
50.0%
50.0%
50.0%
50.0%
50.0%
50.0%
50.0%
50.0%
50.0%
50.0%
50.0%
50.0%
50.0%
50.0%
50.0%
50.0%
50.0%
50.0%
50.0%
50.0%
50.0%
50.0%
50.0%
50.0%
50.0%
50.0%
50.0%
50.0%
50.0%
50.0%
50.0%
50.0%
50.0%
50.0%
50.0%
50.0%
50.0%
50.0%
50.0%
50.0%
50.0%
50.0%
50.0%
50.0%
50.0%
50.0%
50.0%
50.0%
50.0%
50.0%
50.0%
50.0%
50.0%
50.0%
50.0%
50.0%
50.0%
50.0%
50.0%
50.0%
50.0%
50.0%
50.0%
50.0%
50.0%
50.0%
50.0%
50.0%
50.0%
50.0%
50.0%
50.0%
50.0%
50.0%
50.0%
50.0%
50.0%
50.0%
50.0%
50.0%
50.0%
50.0%
50.0%
50.0%
50.0%
50.0%
50.0%
50.0%
50.0%
50.0%
50.0%
50.0%
50.0%
50.0%
50.0%
50.0%
50.0%
50.0%
50.0%
50.0%
50.0%
50.0%
50.0%
50.0%
50.0%
50.0%
50.0%
50.0%
50.0%
50.0%
50.0%
50.0%
50.0%
50.0%
50.0%
50.0%
50.0%
50.0%
50.0%
50.0%
50.0%
50.0%
50.0%
50.0%
50.0%
50.0%
50.0%
50.0%
50.0%
50.0%
50.0%
50.0%
50.0%
50.0%
50.0%
50.0%
50.0%
50.0%
50.0%
50.0%
50.0%
50.0%
50.0%
50.0%
50.0%
50.0%
50.0%
50.0%
50.0%
50.0%
50.0%
50.0%
50.0%
50.0%
50.0%
50.0%
50.0%
50.0%
50.0%
50.0%
50.0%
50.0%
50.0%
50.0%
50.0%
50.0%
50.0%
50.0%
50.0%
50.0%
50.0%
50.0%
50.0%
50.0%
50.0%
50.0%
50.0%
50.0%
50.0%
50.0%
50.0%
50.0%
50.0%
50.0%
50.0%
50.0%
50.0%
50.0%
50.0%
50.0%
50.0%
50.0%
50.0%
50.0%
50.0%
50.0%
50.0%
50.0%
50.0%
50.0%
50.0%
50.0%
50.0%
50.0%
50.0%
50.0%
50.0%
50.0%
50.0%
50.0%
50.</td> | TP
177
177
177
177
177
177
177
17 | AS
0
3
2
3
1
2
0
0
0
0
0
11
2
0
0
0
0
0
0
11
2
0
0
0
0
0
0
0
0
0
0
0
0
0 | TO 5 1 2 1 0 0 1 1 0 0 0 8 0 1 1 0 0 8 0 1 1 0 0 2 0 1 1 0 0 2 0 1 0 0 0 0 0 0 0 0 0 0 0 0 0 0 0 0 0 0 0 0 0 0 0 0 0 0 0 0 0 0 0 0 0 0 0 0 0 0 0 | ST I
 | Block
BS E
0
0
1
0
0
0
0
0
0
0
0
0
0
0
0
0 | ks + 3A + 00 -1 10 -1 12 -1 12 -1 1 -1 00 -1 00 -1 00 -1 00 -1 00 -1 00 -1 00 -1 00 -1 00 -1 00 -1 00 1 00 1 00 -1 00 -1 00 -1 00 -1 00 -1 00 -1 00 -1 00 -1 10 1 11 1 2 ^{nd7}
 | -/-
16
17
11
12
10
10
8
2
0
1
17
12
10
10
8
2
0
1
17
12
10
10
8
2
0
1
17
13
17
13
17
13
17
13
17
13
17
13
17
13
17
13
17
17
17
17
17
17
17
17
17
17 | 2 nd
3
1 st
1 st
1 st
2 nd
3
3
3
3
1 st
1 st
3
1 st
1 st
1 st
3
1 st
3
1
1 st
3
1
1 st
3
1
1 st
3
1
1 st
3
1
1
1
1
1
1
1
1
1
1
1
1
1
1
1
1
1
1 | ntine, A
Shootii
FG%
FG%
FF%
FG%
BPT%
FG%
BPT%
FG%
SPT%
FG%
SPT%
FG%
SPT%
FG%
SPT%
FG%
SPT%
FG%
SPT%
FG%
SPT%
FG%
SPT%
FG% | Game
Atter
J Desai
12-3
4-8
0-3
13-2
7-11
25-6
7-11
25-6
7-11
25-6
7-11
8all R
Ball R
Ball R
16-3
5-10
4-9
15-3
3-9
7-10
31-6
8-19
11-3 | Per
2
3
9
9
9
9
9 | tion: 15 15
tiod
38.7%
50.0%
0%
50.0%
0%
63.6%
63.6%
63.6%
63.6%
63.6%
63.6%
50.0%
50.0%
50.0%
50.0%
50.0%
50.0%
50.0%
50.0%
50.0%
50.0%
50.0%
50.0%
50.0%
50.0%
50.0%
50.0%
50.0%
50.0%
50.0%
50.0%
50.0%
50.0%
50.0%
50.0%
50.0%
50.0%
50.0%
50.0%
50.0%
50.0%
50.0%
50.0%
50.0%
50.0%
50.0%
50.0%
50.0%
50.0%
50.0%
50.0%
50.0%
50.0%
50.0%
50.0%
50.0%
50.0%
50.0%
50.0%
50.0%
50.0%
50.0%
50.0%
50.0%
50.0%
50.0%
50.0%
50.0%
50.0%
50.0%
50.0%
50.0%
50.0%
50.0%
50.0%
50.0%
50.0%
50.0%
50.0%
50.0%
50.0%
50.0%
50.0%
50.0%
50.0%
50.0%
50.0%
50.0%
50.0%
50.0%
50.0%
50.0%
50.0%
50.0%
50.0%
50.0%
50.0%
50.0%
50.0%
50.0%
50.0%
50.0%
50.0%
50.0%
50.0%
50.0%
50.0%
50.0%
50.0%
50.0%
50.0%
50.0%
50.0%
50.0%
50.0%
50.0%
50.0%
50.0%
50.0%
50.0%
50.0%
50.0%
50.0%
50.0%
50.0%
50.0%
50.0%
50.0%
50.0%
50.0%
50.0%
50.0%
50.0%
50.0%
50.0%
50.0%
50.0%
50.0%
50.0%
50.0%
50.0%
50.0%
50.0%
50.0%
50.0%
50.0%
50.0%
50.0%
50.0%
50.0%
50.0%
50.0%
50.0%
50.0%
50.0%
50.0%
50.0%
50.0%
50.0%
50.0%
50.0%
50.0%
50.0%
50.0%
50.0%
50.0%
50.0%
50.0%
50.0%
50.0%
50.0%
50.0%
50.0%
50.0%
50.0%
50.0%
50.0%
50.0%
50.0%
50.0%
50.0%
50.0%
50.0%
50.0%
50.0%
50.0%
50.0%
50.0%
50.0%
50.0%
50.0%
50.0%
50.0%
50.0%
50.0%
50.0%
50.0%
50.0%
50.0%
50.0%
50.0%
50.0%
50.0%
50.0%
50.0%
50.0%
50.0%
50.0%
50.0%
50.0%
50.0%
50.0%
50.0%
50.0%
50.0%
50.0%
50.0%
50.0%
50.0%
50.0%
50.0%
50.0%
50.0%
50.0%
50.0%
50.0%
50.0%
50.0%
50.0%
50.0%
50.0%
50.0%
50.0%
50.0%
50.0%
50.0%
50.0%
50.0%
50.0%
50.0%
50.0%
50.0%
50.0%
50.0%
50.0%
50.0%
50.0%
50.0%
50.0%
50.0%
50.0%
50.0%
50.0%
50.0%
50.0%
50.0%
50.0%
50.0%
50.0%
50.0%
50.0%
50.0%
50.0%
50.0%
50.0%
50.0%
50.0%
50.0%
50.0%
50.0%
50.0%
50.0%
50.0%
50.0%
50.0%
50.0%
50.0%
50.0%
50.0%
50.0%
50.0%
50.0%
50.0%
50.0%
50.0%
50.0%
50.0%
50.0%
50.0%
50.0%
50. |
| 5 Comma Fiyan
10 Marcus Hamm
21 Dane Gookin
25 Matt Zona
25 Matt Zona
26 Matt Zona
27 Tory Sanders
24 Roby Carmo
eam
orth Carolina - 81
WO. Name
5 Armando Bacc
0 Seth Trimble
1 Leaky Black
2 Caleb Love
4 Rol Davis
1 Davis
1 Davis
1 Davis
1 Davis
2 Jalen Washing
22 Justin McKog
3 Dontra: Style
24 Tyler Nickel
eam
ortals
Biggest lead | ki F
C
Concernent
dy
Jr.
dy
to
C
C
C
C
C
C
C
C
C
C
C
C
C
C
C
C
C
C | Rec
Rec
Min
33:59
30:02
27:58
25:23
36:38
29:28
29:28
30:621
01:30
01:30
01:30
Rec
Min
15:19
06:22
03:67
31:21
22:40
36:37
20:34
7
31:21
22:40
36:37
20:34
7
31:21
22:40
36:37
20:34
7
31:21
22:40
36:37
22:40
36:37
22:40
36:37
22:40
36:37
22:40
36:37
22:40
36:37
22:40
36:37
22:40
36:37
22:40
36:37
22:40
36:37
22:40
36:37
22:40
36:37
22:40
36:37
22:40
36:37
22:40
36:37
22:40
36:37
22:40
36:37
22:40
36:37
22:40
36:37
22:40
36:37
22:40
36:37
22:40
36:37
22:40
36:37
22:40
36:37
22:40
36:37
22:40
36:37
22:40
36:37
22:40
36:37
22:40
36:37
22:40
36:37
22:40
36:37
22:40
36:37
22:40
36:37
22:40
36:37
22:40
36:37
22:40
36:37
22:40
36:37
22:40
36:37
22:40
36:37
22:40
36:37
22:40
36:37
20:37
20:37
20:37
20:37
20:37
20:37
20:37
20:37
20:37
20:37
20:37
20:37
20:37
20:37
20:37
20:37
20:37
20:37
20:37
20:37
20:37
20:37
20:37
20:37
20:37
20:37
20:37
20:37
20:37
20:37
20:37
20:37
20:37
20:37
20:37
20:37
20:37
20:37
20:37
20:37
20:37
20:37
20:37
20:37
20:37
20:37
20:37
20:37
20:37
20:37
20:37
20:37
20:37
20:37
20:37
20:37
20:37
20:37
20:37
20:37
20:37
20:37
20:37
20:37
20:37
20:37
20:37
20:37
20:37
20:37
20:37
20:37
20:37
20:37
20:37
20:37
20:37
20:37
20:37
20:37
20:37
20:37
20:37
20:37
20:37
20:37
20:37
20:37
20:37
20:37
20:37
20:37
20:37
20:37
20:37
20:37
20:37
20:37
20:37
20:37
20:37
20:37
20:37
20:37
20:37
20:37
20:37
20:37
20:37
20:37
20:37
20:37
20:37
20:37
20:37
20:37
20:37
20:37
20:37
20:37
20:37
20:37
20:37
20:37
20:37
20:37
20:37
20:37
20:37
20:37
20:37
20:37
20:37
20:37
20:37
20:37
20:37
20:37
20:37
20:37
20:37
20:37
20:37
20:37
20:37
20:37
20:37
20:37
20:37
20:37
20:37
20:37
20:37
20:37
20:37
20:37
20:37
20:37
20:37
20:37
20:37
20:37
20:37
20:37
20:37
20:37
20:37
20:37
20:37
20:37
20:37
20:37
20:37
20:37
20:37
20:37
20:37
20:37
20 | RT1
HIII, N
 | (C)
3 (0-5)
3 (0-5) | ARO
No
No
No
No
No
No
No
No
No
No
No
No
No | Rebound OR 0.07/23 2002 2002 Rebound 0.07/23 2002 2002 Rebound 0.07/23 To 0 0 0 1 2 Rebound 0 0 0 1 2 Rebound 0 0 0 0 0 1 2 Rebound 0 0 0 1 2 1 0 0 0 1 0 0 0 1 0 0 0 1 0 0 0 1 2 1 3 2 2

 | A, B
sketbal
me at
Smith C
2:23 Meri
Tor
8
3
6
0
7
3
0
0
2
0
0
3
2
0
0
3
2
0
0
0
3
2
0
0
0
3
2
0
0
0
1
3
3
5
6
0
0
1
3
3
5
6
0
0
0
0
0
0
0
0
0
0
0
0
0 | Box Sx Fouls PF FD 3 3 1 1 2 2 3 1 1 1 5 0 0 0 16 14 Fouls PF 2 2 2 1 1 1 2 2 2 2 2 2 2 2 2 1 1 1 0 0 0 0 0 0 1 1 1 1 0 0 0 0 0 0 0 0 15 1
 |
TP
177
10
8
7
10
8
7
10
8
7
10
8
7
10
8
7
10
8
7
10
8
7
10
0
0
64
8
7
10
0
0
64
8
7
10
0
0
64
11
7
10
0
0
0
64
11
7
10
0
0
0
0
64
11
7
10
0
0
0
0
64
11
11
10
10
10
10
10
10
10
10 | AS
0
3
2
3
1
2
0
0
0
0
0
11
12
0
0
0
0
0
11
13
12
0
0
0
0
0
0
11
13
12
0
0
0
0
0
0
0
0
0
0
0
0
0 | TO 9 1 2 2 1 0 0 1 1 1 0 0 8 | ST I
 | Block
BS 0
0
1
0
0
0
0
0
0
0
0
0
0
0
0
0 | ks + 3A + 00 -1 10 -1 12 -1 12 -1 1 -1 00 -1 00 -1 00 -1 00 -1 00 -1 00 -1 00 -1 00 -1 00 -1 00 1 00 1 00 -1 00 -1 00 -1 00 -1 00 -1 00 -1 00 -1 00 -1 00 -1 10 1 11 1 2 ^{nd7} | -/-
16
17
11
12
10
10
8
2
0
1
17
12
10
10
8
2
0
1
17
12
10
10
8
2
0
1
17
13
17
13
17
13
17
13
17
13
17
13
17
13
17
13
17
17
17
17
17
17
17
17
17
17 | 2 nd
3
1 st
1 st
1 st
2 nd
3
3
3
3
1 st
1 st
3
1 st
1 st
1 st
3
1 st
3
1
1 st
3
1
1 st
3
1
1 st
3
1
1 st
3
1
1
1
1
1
1
1
1
1
1
1
1
1
1
1
1
1
1 | ntine, A
Shootii
FG%
FG%
FF%
FG%
BPT%
FG%
BPT%
FG%
SPT%
FG%
SPT%
FG%
SPT%
FG%
SPT%
FG%
SPT%
FG%
SPT%
FG%
SPT%
FG%
SPT%
FG% | Game
Atter
J Desai
12-3
4-8
0-3
13-2
7-11
25-6
7-11
25-6
7-11
25-6
7-11
8all R
Ball R
Ball R
16-3
5-10
4-9
15-3
3-9
7-10
31-6
8-19
11-3 | Per
2
3
9
9
9
9
9 | tion: 15
15
tiod
38.7%
50.0%
0%
50.0%
0%
63.6%
63.6%
63.6%
63.6%
63.6%
63.6%
50.0%
50.0%
50.0%
50.0%
50.0%
50.0%
50.0%
50.0%
50.0%
50.0%
50.0%
50.0%
50.0%
50.0%
50.0%
50.0%
50.0%
50.0%
50.0%
50.0%
50.0%
50.0%
50.0%
50.0%
50.0%
50.0%
50.0%
50.0%
50.0%
50.0%
50.0%
50.0%
50.0%
50.0%
50.0%
50.0%
50.0%
50.0%
50.0%
50.0%
50.0%
50.0%
50.0%
50.0%
50.0%
50.0%
50.0%
50.0%
50.0%
50.0%
50.0%
50.0%
50.0%
50.0%
50.0%
50.0%
50.0%
50.0%
50.0%
50.0%
50.0%
50.0%
50.0%
50.0%
50.0%
50.0%
50.0%
50.0%
50.0%
50.0%
50.0%
50.0%
50.0%
50.0%
50.0%
50.0%
50.0%
50.0%
50.0%
50.0%
50.0%
50.0%
50.0%
50.0%
50.0%
50.0%
50.0%
50.0%
50.0%
50.0%
50.0%
50.0%
50.0%
50.0%
50.0%
50.0%
50.0%
50.0%
50.0%
50.0%
50.0%
50.0%
50.0%
50.0%
50.0%
50.0%
50.0%
50.0%
50.0%
50.0%
50.0%
50.0%
50.0%
50.0%
50.0%
50.0%
50.0%
50.0%
50.0%
50.0%
50.0%
50.0%
50.0%
50.0%
50.0%
50.0%
50.0%
50.0%
50.0%
50.0%
50.0%
50.0%
50.0%
50.0%
50.0%
50.0%
50.0%
50.0%
50.0%
50.0%
50.0%
50.0%
50.0%
50.0%
50.0%
50.0%
50.0%
50.0%
50.0%
50.0%
50.0%
50.0%
50.0%
50.0%
50.0%
50.0%
50.0%
50.0%
50.0%
50.0%
50.0%
50.0%
50.0%
50.0%
50.0%
50.0%
50.0%
50.0%
50.0%
50.0%
50.0%
50.0%
50.0%
50.0%
50.0%
50.0%
50.0%
50.0%
50.0%
50.0%
50.0%
50.0%
50.0%
50.0%
50.0%
50.0%
50.0%
50.0%
50.0%
50.0%
50.0%
50.0%
50.0%
50.0%
50.0%
50.0%
50.0%
50.0%
50.0%
50.0%
50.0%
50.0%
50.0%
50.0%
50.0%
50.0%
50.0%
50.0%
50.0%
50.0%
50.0%
50.0%
50.0%
50.0%
50.0%
50.0%
50.0%
50.0%
50.0%
50.0%
50.0%
50.0%
50.0%
50.0%
50.0%
50.0%
50.0%
50.0%
50.0%
50.0%
50.0%
50.0%
50.0%
50.0%
50.0%
50.0%
50.0%
50.0%
50.0%
50.0%
50.0%
50.0%
50.0%
50.0%
50.0%
50.0%
50.0%
50.0%
50.0%
50.0%
50.0%
50.0%
50.0%
50.0%
50.0%
50.0%
50.0%
50.0%
50.0%
50.0%
50.0%
50.0%
50.0%
50.0%
50.0%
50.0%
50.0%
50.0%
50.0%
50.0%
50.0%
50.0%
50.0%
50.0%
50.0%
50.0%
50.0%
50.0%
50.0%
50. |
| an E. Smith C
vore Dame - 64
vore Dame - 64 | ki F
G
Conond C
I
J.
J.
Sot F
G
C
C
C
C
C
C
C
C
C
C
C
C
C
C
C
C
C
C | Rec
Rec
Min
33:59
30:02
27:58
27:58
27:58
22:29:28
06:21
01:30
01:30
Rec
Min
01:30
Rec
05:21
01:30
01:30
01:30
01:30
01:30
01:30
01:30
01:30
01:30
01:30
01:30
01:30
01:30
01:30
01:30
01:30
01:30
01:30
01:30
01:30
01:30
01:30
01:30
01:30
01:30
01:30
01:30
01:30
01:30
01:30
01:30
01:30
01:30
01:30
01:30
01:30
01:30
01:30
01:30
01:30
01:30
01:30
01:30
01:30
01:30
01:30
01:30
01:30
01:30
01:30
01:30
01:30
01:30
01:30
01:30
01:30
01:30
01:30
01:30
01:30
01:30
01:30
01:30
01:30
01:30
01:30
01:30
01:30
01:30
01:30
01:30
01:30
01:30
01:30
01:30
01:30
01:30
01:30
01:30
01:30
01:30
01:30
01:30
01:30
01:30
01:30
01:30
01:30
01:30
01:30
01:30
01:30
01:30
01:30
01:30
01:30
01:30
01:30
01:30
01:30
01:30
01:30
01:30
01:30
01:30
01:30
01:30
01:30
01:30
01:30
01:30
01:30
01:30
01:30
01:30
01:30
01:30
01:30
01:30
01:30
01:30
01:30
01:30
01:30
01:30
01:30
01:30
01:30
01:30
01:30
01:30
01:30
01:30
01:30
01:30
01:30
01:30
01:30
01:30
01:30
01:30
01:30
01:30
01:30
01:30
01:30
01:30
01:30
01:30
01:30
01:30
01:30
01:30
01:30
01:30
01:30
01:30
01:30
01:30
01:30
01:30
01:30
01:30
01:30
01:30
01:30
01:30
01:30
01:30
01:30
01:30
01:30
01:30
01:30
01:30
01:30
01:30
01:30
01:30
01:30
01:30
01:30
01:30
01:30
01:30
01:30
01:30
01:30
01:30
01:30
01:30
01:30
01:30
01:30
01:30
01:30
01:30
01:30
01:30
01:30
01:30
01:30
01:30
01:30
0
0
0
0
0
0
0
0
0
0
0
0
0 | Cord: 8-8
FG
MA
5-10
25-60
25-60
25-60
0-0
0-0
0-0
25-60
0-0
0-0
0-0
0-0
0-0
0-0
0-0 | (C)
3 (0-5)
3 (0-5) | FT NAA
2-3
1-3
1-3
1-3
1-3
1-3
1-3
1-3
1-3
1-3
1 | Rebound OR 0.07/23 2002 2002 Rebound 0.07/23 2002 2002 Rebound 0.07/23 To 0 0 0 1 2 Rebound 0 0 0 1 2 Rebound 0 0 0 0 0 1 2 Rebound 0 0 0 1 2 1 0 0 0 1 0 0 0 1 0 0 0 1 0 0 0 1 2 1 3 2 2

 | A, A
asketbal
me at
smith C
asketbal
me at
smith C
asketbal
me at
smith C
asketbal
asketbal
asketbal
asketbal
asketbal
asketbal
asketbal
asketbal
asketbal
asketbal
asketbal
asketbal
asketbal
asketbal
asketbal
asketbal
asketbal
asketbal
asketbal
asketbal
asketbal
asketbal
asketbal
asketbal
asketbal
asketbal
asketbal
asketbal
asketbal
asketbal
asketbal
asketbal
asketbal
asketbal
asketbal
asketbal
asketbal
asketbal
asketbal
asketbal
asketbal
asketbal
asketbal
asketbal
asketbal
asketbal
asketbal
asketbal
asketbal
asketbal
asketbal
asketbal
asketbal
asketbal
asketbal
asketbal
asketbal
asketbal
asketbal
asketbal
asketbal
asketbal
asketbal
asketbal
asketbal
asketbal
asketbal
asketbal
asketbal
asketbal
asketbal
asketbal
asketbal
asketbal
asketbal
asketbal
asketbal
asketbal
asketbal
asketbal
asketbal
asketbal
asketbal
asketbal
asketbal
asketbal
asketbal
asketbal
asketbal
asketbal
asketbal
asketbal
asketbal
asketbal
asketbal
asketbal
asketbal
asketbal
asketbal
asketbal
asketbal
asketbal
asketbal
asketbal
asketbal
asketbal
asketbal
asketbal
asketbal
asketbal
asketbal
asketbal
asketbal
asketbal
asketbal
asketbal
asketbal
asketbal
asketbal
asketbal
asketbal
asketbal
asketbal
asketbal
asketbal
asketbal
asketbal
asketbal
asketbal
asketbal
asketbal
asketbal
asketbal
asketbal
asketbal
asketbal
asketbal
asketbal
asketbal
asketbal
asketbal
asketbal
asketbal
asketbal
asketbal
asketbal
asketbal
asketbal
asketbal
asketbal
asketbal
asketbal
asketbal
asketbal
asketbal
asketbal
asketbal
asketbal
asketbal
asketbal
asketbal
asketbal
asketbal
asketbal
asketbal
asketbal
asketbal
asketbal
asketbal
asketbal
asketbal
asketbal
asketbal
asketbal
asketbal
asketbal
asketbal
asketbal
asketbal
asketbal
asketbal
asketbal
asketbal
asketbal
asketbal
asketbal
asketbal
asketbal
asketbal
asketbal
asketbal
asketbal
asketbal
asketbal
asketbal
asketbal
as | Box Sx North Fouls S 7 2 3 3 3 1 1 2 0 0 0 0 16 14 Foruls 2 2 3 2 2 2 2 2 2 2 2 2 2 2 2 1 1 0 0 0 0 0 0 16 14 1 1 0 0 0 0 0 0 0 0 0 0 15 1 14 1 15 1 15 1
 | TP
177
177
177
177
177
177
177
17 | AS
0
3
2
3
1
2
0
0
0
0
0
11
2
0
0
0
0
0
0
11
2
0
0
0
0
0
0
0
0
0
0
0
0
0 | TO 5 1 2 1 0 0 1 1 0 0 0 8 0 1 1 0 0 8 0 1 1 0 0 2 0 1 1 0 0 2 0 1 0 0 0 0 0 0 0 0 0 0 0 0 0 0 0 0 0 0 0 0 0 0 0 0 0 0 0 0 0 0 0 0 0 0 0 0 0 0 0 | ST 0 0 2 1 1 0 0 1 1 0 0
 0 0 0 0 | Block
BS E
0
0
1
0
0
0
0
0
0
0
0
0
0
0
0
0 | ks + 3A + 00 -1 10 -1 12 -1 12 -1 1 -1 00 -1 00 -1 00 -1 00 -1 00 -1 00 -1 00 -1 00 -1 00 -1 00 1 00 1 00 -1
 00 -1 00 -1 00 -1 00 -1 00 -1 00 -1 00 -1 00 -1 10 1 11 1 2 ^{nd7} | -/-
16
17
11
12
10
10
8
2
0
1
17
12
10
10
8
2
0
1
17
12
10
10
8
2
0
1
17
13
17
13
17
13
17
13
17
13
17
13
17
13
17
13
17
17
17
17
17
17
17
17
17
17 | 2 nd
3
1 st
1 st
1 st
2 nd
3
3
3
3
1 st
1 st
3
1 st
1 st
1 st
3
1 st
3
1
1 st
3
1
1 st
3
1
1 st
3
1
1 st
3
1
1
1
1
1
1
1
1
1
1
1
1
1
1
1
1
1
1 | ntine, A
Shootii
FG%
FG%
FF%
FG%
BPT%
FG%
BPT%
FG%
SPT%
FG%
SPT%
FG%
SPT%
FG%
SPT%
FG%
SPT%
FG%
SPT%
FG%
SPT%
FG%
SPT%
FG% | Game
Atter
J Desai
12-3
4-8
0-3
13-2
7-11
25-6
7-11
25-6
7-11
25-6
7-11
8all R
Ball R
Ball R
16-3
5-10
4-9
15-3
3-9
7-10
31-6
8-19
11-3 | Per
2
3
9
9
9
9
9 | tion: 15 15
tiod
38.7%
50.0%
0%
50.0%
0%
63.6%
63.6%
63.6%
63.6%
63.6%
63.6%
50.0%
50.0%
50.0%
50.0%
50.0%
50.0%
50.0%
50.0%
50.0%
50.0%
50.0%
50.0%
50.0%
50.0%
50.0%
50.0%
50.0%
50.0%
50.0%
50.0%
50.0%
50.0%
50.0%
50.0%
50.0%
50.0%
50.0%
50.0%
50.0%
50.0%
50.0%
50.0%
50.0%
50.0%
50.0%
50.0%
50.0%
50.0%
50.0%
50.0%
50.0%
50.0%
50.0%
50.0%
50.0%
50.0%
50.0%
50.0%
50.0%
50.0%
50.0%
50.0%
50.0%
50.0%
50.0%
50.0%
50.0%
50.0%
50.0%
50.0%
50.0%
50.0%
50.0%
50.0%
50.0%
50.0%
50.0%
50.0%
50.0%
50.0%
50.0%
50.0%
50.0%
50.0%
50.0%
50.0%
50.0%
50.0%
50.0%
50.0%
50.0%
50.0%
50.0%
50.0%
50.0%
50.0%
50.0%
50.0%
50.0%
50.0%
50.0%
50.0%
50.0%
50.0%
50.0%
50.0%
50.0%
50.0%
50.0%
50.0%
50.0%
50.0%
50.0%
50.0%
50.0%
50.0%
50.0%
50.0%
50.0%
50.0%
50.0%
50.0%
50.0%
50.0%
50.0%
50.0%
50.0%
50.0%
50.0%
50.0%
50.0%
50.0%
50.0%
50.0%
50.0%
50.0%
50.0%
50.0%
50.0%
50.0%
50.0%
50.0%
50.0%
50.0%
50.0%
50.0%
50.0%
50.0%
50.0%
50.0%
50.0%
50.0%
50.0%
50.0%
50.0%
50.0%
50.0%
50.0%
50.0%
50.0%
50.0%
50.0%
50.0%
50.0%
50.0%
50.0%
50.0%
50.0%
50.0%
50.0%
50.0%
50.0%
50.0%
50.0%
50.0%
50.0%
50.0%
50.0%
50.0%
50.0%
50.0%
50.0%
50.0%
50.0%
50.0%
50.0%
50.0%
50.0%
50.0%
50.0%
50.0%
50.0%
50.0%
50.0%
50.0%
50.0%
50.0%
50.0%
50.0%
50.0%
50.0%
50.0%
50.0%
50.0%
50.0%
50.0%
50.0%
50.0%
50.0%
50.0%
50.0%
50.0%
50.0%
50.0%
50.0%
50.0%
50.0%
50.0%
50.0%
50.0%
50.0%
50.0%
50.0%
50.0%
50.0%
50.0%
50.0%
50.0%
50.0%
50.0%
50.0%
50.0%
50.0%
50.0%
50.0%
50.0%
50.0%
50.0%
50.0%
50.0%
50.0%
50.0%
50.0%
50.0%
50.0%
50.0%
50.0%
50.0%
50.0%
50.0%
50.0%
50.0%
50.0%
50.0%
50.0%
50.0%
50.0%
50.0%
50.0%
50.0%
50.0%
50.0%
50.0%
50.0%
50.0%
50.0%
50.0%
50.0%
50.0%
50.0%
50.0%
50.0%
50.0%
50.0%
50.0%
50.0%
50.0%
50.0%
50.0%
50.0%
50.0%
50.0%
50.0%
50.0%
50.0%
50.0%
50.0%
50.0%
50.0%
50. |

GEORGIA TECH, 72 NOTRE DAME, 73 (OT)

Jan. 10, 2023 Purcell Pavilion (South Bend, IN)

17

GAME

							eorg	ia T Pavi	ketbal Fech ion at t -23 Me	at I he Jo	Notr	e Di	ame			licials	: Clare	ence Ar	mstrong, John G		ance: 4,
ieorg	jia Tech - 72		Re	FG	8 (1-5) 3P	FT	De	hou	nds	Fo	ule					Blo	cks		Shooti	na By Pe	ariod
NO.	Name		Min	M-A	M-A	M-A			тот	PF		TP	AS	то	ST	BS	BA	+/-	1 st FG%	12-32	37.5
4	Ja'von Franklin	F	44:57	5-7	0-0	2-4	6	6	12	1	3	12	3	0	1	4	0	2	3PT%	4-15	26.7
24	Rodney Howard	C	13:02	1-3	0-0	0-0	2	1	3	2	0	2	0	1	1	0	0	-12	FT%	1-2	50
0	Lance Terry	G	34:55	1-9	0-4	2-2	0	2	2	3	3	4	1	0	1	0	3	-13	2nd FG%	13-27	48.1
3	Dallan "Deebo" Coleman	G	27:11	2-8	0-6	2-2	0	4	4	2	3	6	1	1	0	0	0	-3	3PT%	3-9	33.3
13	Miles Kelly	G	39:06	3-10	3-7	2-2	1	2	3	2	1	11	1	4	3	0	0	2	FT%	7-8	87.5
5	Deivon Smith		36:10	7-12	2-4	0-0	2	8	10	4	4	16	7	4	0	1	2	7	:OTFG%	2-7	28.6
11	Tristan Maxwell		11:01	1-5	1-3	0-0	0	2	2	2	0	3	0	1	0	0	0	11	3PT%	1-3	33.3
			18:38	7-12	2-3	2-2	0	2	2	2	1	18	1	0	1	0	1	1	FT%	2-2	100
1	Kyle Sturdivant		18:38	7-12	2-3																
1 Tean	,		18:38	7-12	2-3	2.2	3	2	4	2		0		3		÷			GM FG%	27-66	40.9
	n		18:38		8-27	10-12		_	_		15		14		7	5	6	-1	GM FG% 3PT%		
Tean	n		10:38				3	1	4			0		3 14	7 ical	5		-1 ONE		27-66	29.6
Tean Tota	n Is			27-66	8-27		3	1	4			0		3 14	7 ical	5			3PT% FT%	27-66 8-27	29.6° 83.3
Tean Tota	n			27-66 cord: 9-	8-27	10-12	3 14	1 28	4	18	15	0		3 14	7 ical	5 Fou	ls::N		3PT% FT% Dead	27-66 8-27 10-12 Ball Rebo	29.69 83.39 bunds: 1
Tean Tota Iotre	n Is Dame - 73		Re	27-66 cord: 9-	8-27 8 (1-5) 3P	10-12 FT	3 14 Re	1 28	4 42 inds	18 Fo	15 uls	0	Te	3 14		5 Fou Blo	ls::N		3PT% FT% Dead Shooti	27-66 8-27 10-12 Ball Rebo	29.6 83.3 ounds: 1
Tean Tota Iotre NO.	n Is Dame - 73 Name	E	Re	27-66 cord: 9- FG M-A	8-27 8 (1-5) 3P M-A	10-12 FT M-A	3 14 Re OR	1 28 bou	4	18 Fo	15 Uls FD	0 72 TP	Te	3 14 echn	ST	5 Fou Blo BS	Cks BA	ONE +/-	3PT% FT% Dead Shooti 1 st FG%	27-66 8-27 10-12 Ball Rebo ng By Pe 9-25	29.6' 83.3' bunds: 1 eriod 36.0'
Tean Tota Iotre NO. 14	n Is Dame - 73 Name Nate Laszewski	F	Re Min 41:41	27-66 cord: 9- FG M-A 4-8	8-27 8 (1-5) 3P M-A 1-4	10-12 FT M-A 5-6	3 14 0R 0	1 28 bou DR 7	4 42 nds TOT 7	18 Fo PF 3	15 uls FD 6	0 72 TP 14	Te AS 1	3 14 echn TO 2	ST 2	5 Fou Blo BS 1	cks BA	ONE +/- -2	3PT% FT% Dead Shooti 1 st FG% 3PT%	27-66 8-27 10-12 Ball Rebo ng By Pe 9-25 4-9	29.6' 83.3' ounds: 1 eriod 36.0' 44.4'
Tean Tota lotre NO. 14 3	n Is Dame - 73 Name Nate Laszewski Trey Wertz	G	Re Min 41:41 36:31	27-66 FG M-A 4-8 2-7	8-27 8 (1-5) 3P M-A 1-4 2-4	10-12 FT M-A 5-6 0-2	3 14 0 0 0	1 28 bou DR 7 4	4 42 100 100 7 4	18 Fo PF 3 3	15 15 FD 6 1	0 72 14 6	AS 1 3	3 14 echn 70 2 0	ST	5 Fou Blo BS 1 1	cks BA 1 0	+/- -2 7	3PT% FT% Dead Shooti 1 st FG% 3PT% FT%	27-66 8-27 10-12 Ball Rebo 9-25 4-9 8-12	29.6' 83.3' ounds: 1 ariod 36.0' 44.4' 66.7'
NO. 14 5	n Is Dame - 73 Name Nate Laszewski Trey Wertz Cormac Ryan	G	Re Min 41:41 36:31 39:39	27-66 FG M-A 4-8 2-7 5-12	8-27 8 (1-5) 3P M-A 1-4 2-4 1-4	10-12 FT M-A 5-6 0-2 0-0	3 14 0R 0 1	1 28 bou DR 7 4 1	4 42 1005 107 7 4 2	18 PF 3 3 1	15 uls FD 6	0 72 14 6 11	AS 1 3 3	3 14 echn 2 0 1	ST 2 1 2	5 Fou Blo BS 1 1 2	cks BA 1 0 2	+/- -2 7 7	3PT% FT% Dead Shooti 1 st FG% 3PT% FT% 2 nd FG%	27-66 8-27 10-12 Ball Rebo 9-25 4-9 8-12 14-30	29.6' 83.3' bunds: 1 ariod 36.0' 44.4' 66.7' 46.7'
NO. 14 3 10	n Is Dame - 73 Name Nate Laszewski Trey Wertz Cormac Ryan Marcus Hammond	G G	Re Min 41:41 36:31 39:39 19:55	27-66 FG M-A 4-8 2-7 5-12 2-6	8-27 8 (1-5) 3P M-A 1-4 2-4 1-4 2-5	10-12 FT M-A 5-6 0-2 0-0 1-1	3 14 0R 0 0 1 0	1 28 bou DR 7 4 1 0	4 42 100 100 7 4 2 0	18 Fo PF 3 1 1	15 FD 6 1 2	0 72 14 6 11 7	AS 1 3 0	3 14 echn 2 0 1 2	ST 2 1 2 0	5 Fou Blo BS 1 1	cks BA 1 0	+/- -2 7 -14	3PT% FT% Dead Shooti 1 st FG% 3PT% FT% 2 nd FG% 3PT%	27-66 8-27 10-12 Ball Rebo 9-25 4-9 8-12 14-30 3-13	29.6' 83.3' bunds: 1 ariod 36.0' 44.4' 66.7' 46.7' 23.1'
NO. 14 3 10	n Is Dame - 73 Name Nate Laszewski Trey Wertz Cormac Ryan Marcus Hammond Dane Goodwin	G	Re Min 41:41 36:31 39:39	27-66 FG M-A 4-8 2-7 5-12	8-27 8 (1-5) 3P M-A 1-4 2-4 1-4 2-5 1-3	10-12 FT M-A 5-6 0-2 0-0	3 14 0R 0 1	1 28 bou DR 7 4 1	4 42 1005 107 7 4 2	18 PF 3 3 1	15 ID ID ID ID ID ID ID ID ID ID ID ID ID	0 72 14 6 11	AS 1 3 3	3 14 echn 2 0 1	ST 2 1 2	5 Fou BIO BS 1 1 2 1	cks BA 1 0 2 0	+/- -2 7 -14 -3	3PT% FT% Dead Shooti 1 st FG% 3PT% FT% 2 nd FG% 3PT% FT%	27-66 8-27 10-12 Ball Rebo 9-25 4-9 8-12 14-30 3-13 4-5	29.6' 83.3' bunds: 1 36.0' 44.4' 66.7' 46.7' 23.1' 80'
Tean Tota NO. 14 3 5 10 23 1	n Is Dame - 73 Name Nate Laszewski Trey Wertz Cormac Ryan Marcus Hammond	G G	Re Min 41:41 36:31 39:39 19:55 41:34	27-66 FG M-A 4-8 2-7 5-12 2-6 6-11	8-27 8 (1-5) 3P M-A 1-4 2-4 1-4 2-5	ТО-12 FT м-А 5-6 0-2 0-0 1-1 6-7	3 14 0R 0 0 1 0 2	1 28 bou DR 7 4 1 0 10	4 42 100 12	18 F0 PF 3 3 1 1 2	15 FD 6 1 2	0 72 14 6 11 7 19	AS 1 3 0 2	3 14 echn 2 0 1 2 3	ST 2 1 2 0	5 Fou BS 1 1 2 1	cks BA 1 0 2 0	+/- -2 7 -14	3PT% FT% Dead Shooti 1 st FG% 3PT% FT% 2 nd FG% 3PT% FT% :0TFG%	27-66 8-27 10-12 Ball Rebo 9-25 4-9 8-12 14-30 3-13 4-5 2-4	29.6' 83.3' bunds: 1 36.0' 44.4' 66.7' 46.7' 23.1' 80' 50.0'
NO. 14 3 5 10 23 1 25	n Is Dame - 73 Nate Laszewski Trey Wertz Cormac Ryan Marcus Hammond Dane Goodwin JJ Starling Matt Zona	G G	Re 41:41 36:31 39:39 19:55 41:34 38:22	27-66 FG M-A 4-8 2-7 5-12 2-6 6-11 6-12	8-27 8 (1-5) 3P M-A 1-4 2-4 1-4 2-5 1-3 2-4	10-12 FT M-A 5-6 0-2 0-0 1-1 6-7 2-3	3 14 08 0 0 1 0 2 1	1 28 bou DR 7 4 1 0 10 2	4 42 100 12 3	18 Fo PF 3 3 1 1 2 4	15 FD 6 1 2 1 5 3	0 72 14 6 11 7 19 16	Te AS 1 3 3 0 2 3	3 14 echn 2 0 1 2 3 4	ST 2 1 2 0 1 1	5 Fou BIO BS 1 1 2 1 1 2 1 0	cks BA 1 0 2 0 1 0	+/- -2 7 -14 -3 8 4	3PT% FT% Dead Shooti 1 st FG% 3PT% FT% 2 nd FG% 3PT% FT%	27-66 8-27 10-12 Ball Rebo 9-25 4-9 8-12 14-30 3-13 4-5	29.6 83.3 ounds: 1 36.0 44.4 66.7 46.7 23.1 80 50.0 100.0
Tean Tota NO. 14 3 5 10 23 1	n Is Dame - 73 Name Nate Laszewski Trey Wertz Cormac Ryan Marcus Hammond Dane Goodwin JJ Starling Matt Zona Dom Campbell	G G	Re Min 41:41 36:31 39:39 19:55 41:34 38:22 03:11	27-66 FG M-A 4-8 2-7 5-12 2-6 6-11 6-12 0-0	8-27 8 (1-5) 3P M-A 1-4 2-4 1-4 2-5 1-3 2-4 0-0	10-12 FT M-A 5-6 0-2 0-0 1-1 6-7 2-3 0-0	3 14 0R 0 0 1 0 2 1 0	1 28 bou DR 7 4 1 0 10 2 0	4 42 100 12 3 0	18 Fo PF 3 3 1 1 2 4 1	15 FD 6 1 2 1 5 3 0	0 72 14 6 11 7 19 16 0	AS 1 3 0 2 3 0	3 14 echn 2 0 1 2 3 4 1	ST 2 1 2 0 1 1 0	5 Fou Blo BS 1 1 2 1 1 2 1 1 0 0	cks BA 1 0 2 0 1 0	+/- -2 7 -14 -3 8	3PT% FT% Dead Shooti 1 st FG% 3PT% 2 nd FG% 3PT% SPT%	27-66 8-27 10-12 Ball Rebo 9-25 4-9 8-12 14-30 3-13 4-5 2-4 2-2	29.6' 83.3' ounds: 1 36.0' 44.4' 66.7' 46.7' 23.1' 80' 50.0' 100.0' 100.0'
Tean Tota NO. 14 3 5 10 23 1 25 13	n S Dame - 73 Nate Laszewski Trey Wertz Cormac Ryan Marcus Hammond Dane Goodwin Ja Starfing Matt Zona Dom Campbell n	G G	Re Min 41:41 36:31 39:39 19:55 41:34 38:22 03:11	27-66 FG M-A 4-8 2-7 5-12 2-6 6-11 6-12 0-0 0-3	8-27 8 (1-5) 3P M-A 1-4 2-4 1-4 2-5 1-3 2-4 0-0	10-12 FT M-A 5-6 0-2 0-0 1-1 6-7 2-3 0-0 0-0	3 14 0 0 1 0 2 1 0 2	1 28 bou DR 7 4 1 0 10 2 0 1	4 42 100 12 3 0 3	18 Fo PF 3 3 1 1 2 4 1	15 FD 6 1 2 1 5 3 0 0	0 72 14 6 11 7 19 16 0 0	AS 1 3 0 2 3 0	3 14 echn 2 0 1 2 3 4 1 0	ST 2 1 2 0 1 1 0	5 Fou Blo BS 1 1 2 1 1 2 1 1 0 0	cks BA 1 0 2 0 1 0	+/- -2 7 -14 -3 8 4	3PT% FT% Dead Shooti 1 st FG% 3PT% FT% 2 nd FG% 3PT% FT% SPT% FT%	27-66 8-27 10-12 Ball Rebo 9-25 4-9 8-12 14-30 3-13 4-5 2-4 2-2 2-2	

	GI	ND	Points from	GT	ND	Do	dod k		ind Cr	corina
Biggest lead	7 (151 17:00)	9 (2 nd 16:06)				Fe	IUU L	уге	100 30	Joining
	1 . 1	- ()	Turnovers	17	18		1st	2nd	OT1	TOT
Best Scoring Run	8(2 nd 10:31)	11(1 st 12:55)	Paint	32	28				-	70
Lead Changes	1	3	Second Chance	14	6	GT	29	36		72
Times Tied	1	0	Fast Breaks	6	4	NE	30	35	•	73
Time with Lead	20:00	16:37	Bench	37	16	NL	30	35	8	73
			•							

18

GAME

Jan. 14, 2023 JMA Wireless Dome (Syracuse, NY)

NC	ал							23 JM	A Wirel -23 Me	iess E	Dome,	Syrad				0	fficials	: Ron	Groover, Jeffre		nce: 20
lotre	Dame - 73		Re	cord: 9-	9 (1-6) 3P	FT	-	bou		Fo											
	Name		Min	FG M-A	3P M-A	H-A		DR		F0 PF		ΤР	AS	то	ST	Blo	BA	+/-	1 st FG%	ing By P 14-26	sriod 53.8
	Nate Laszewsk	d F		5-8	M-A 3-5	M-A	2	8	10	4	2	14	3	0	0	1	0	1	1º FG% 3PT%		53.8
	JJ Starling	G		3-10	0-3	0-0	0	0	0	4	1	6	2	0	0	0	1	-7	5P1%	3-4	50.0
	Trey Wertz	G		4-9	4-8	0-0	1	6	7	1	0	12	4	1	0	0	1	-6	2 nd FG%	13-33	39.4
	Cormac Ryan	G		1-6	1-5	0-0	0	2	2	4	1	3	3	0	1	2	2	3	2 ¹⁰ FG% 3PT%		39.4
	Dane Goodwin	G		6-13	3-9	0-0	1	1	2	2	0	15	6	1	2	0	1	-5	SP1%	1-1	31.6
			22:36	6-10	4-7	2-2	0	1	1	2	3	18	3	0	0	0	0	-9	GM EG%	27-59	45.8
	Marcus Hamm			0.10								5	0	1	0	0	1		GWIFG%		
10	Marcus Hamm Ven-Allen Lubir		11.56	2.3	0.0	1.2													2010/		
10 2	Ven-Allen Lubir		11:56	2-3	0-0	1-2	1	2	3	2	3		0		0	0	-	-2	3PT% FT%	15-37 4-5	
10 2 Tearr Total	Ven-Allen Lubir n Is			27-59	15-37		1 3 8		3 4 29	2		5 0 73	21	2	3	3	6 1 1 s: :N	-5	FT%		80.0
10 2 Tearr Total	Ven-Allen Lubir 1				15-37		3	1 21	4	19		0 73	21 Te	2 5 echn	3 ical	3 Foul	6	-5 DNE	FT% Dea	4-5	80.0 ounds: (
10 2 Team Total	Ven-Allen Lubir n Is			27-59 cord: 12	15-37	7 4-5	3 8 Re	1 21	4 29 unds	19 Fc	10	0	21 Te	2	3	3 Foul	6 s: :N	-5	FT% Dea	4-5 1 Ball Reb	
10 2 Team Total Syracu	Ven-Allen Lubir 1 Is use - 78		Re	27-59 cord: 12 FG	15-37 2-6 (5-2) 3P	7 4-5 FT	3 8 Re	1 21 ebou	4 29 unds	19 Fc	10	0 73	21 Te	2 5 echn	3 ical	3 Foul Blo	6 Is::N	-5 DNE	FT% Dear Shoo	4-5 d Ball Reb ting By P 14-31	80.0 ounds: 0 eriod 45.2
10 2 Team Total Syracu NO. 0	Ven-Allen Lubir 1 Is use - 78 Name	F	Re Min 34:16	27-59 cord: 12 FG M-A	15-37 2-6 (5-2) 3P M-A	7 4-5 FT M-A	3 8 Re OR	1 21 ebou	4 29 JINds TOT	19 FC	10 FD	0 73 TP	21 To	2 5 echn	3 ical ST	3 Foul Blo BS	6 Is::N ocks BA	-5 DNE +/-	FT% Dea Shoo 1 st FG%	4-5 d Ball Reb ting By P 14-31	80.0 ounds: 0 eriod 45.2 38.5
10 2 Team Total Syracu NO. 0 13	Ven-Allen Lubir n Is use - 78 Name Chris Bell	F	Re Min 34:16 10:52	27-59 cord: 12 FG M-A 6-9	15-37 2-6 (5-2) 3Р м-а 5-8	7 4-5 FT M-A 0-0	3 8 08 0	1 21 ebou 1 DR 3 3	4 29 unds тот 3	19 FC PF	10 FD 0	0 73 TP 17	21 To AS 0	2 5 echn TO 0	3 ical ST 0	3 Foul Blo BS 0	6 Is::N DCks BA 0	-5 DNE +/- 9	FT% Dear Shoo 1 st FG% 3PT%	4-5 d Ball Reb ting By P 14-31 5-13	80.0 ounds: 0
10 2 Team Total Syrace NO. 0 13 14	Ven-Allen Lubir n Is use - 78 Name Chris Bell Benny Williams	F	Re Min 34:16 10:52 36:02	27-59 FG M-A 6-9 2-4 5-9 3-9	15-37 3P M-A 5-8 1-1	7 4-5 FT M-A 0-0 0-0	3 8 08 0 0 0	1 21 ebou 1 DR 3 3	4 29 Inds ToT 3 3	19 PF 1 0	10 FD 0 0	0 73 TP 17 5 13 14	21 To AS 0 1	2 5 echn TO 0 1	3 ical ST 0 0	3 Foul Blo BS 0	6 Is::No BA 0 0	-5 DNE +/- 9 -6	FT% Dear Shoo 1 st FG% 3PT% FT%	4-5 d Ball Reb ting By P 14-31 5-13 3-3 14-23	80.0 ounds: 0 eriod 45.2 38.5 100 60.9
10 2 Tearr Total Syracu NO. 0 13 14 3 11	Ven-Allen Lubir Is use - 78 Name Chris Bell Benny Williams Jesse Edwards Judah Mintz Joseph Girard	F	Re Min 34:16 10:52 36:02 37:57 31:23	27-59 FG M-A 6-9 2-4 5-9 3-9 2-9	15-37 3P M-A 5-8 1-1 0-0 0-3 1-5	FT M-A 0-0 0-0 3-4 8-10 2-2	3 8 08 0 0 0 0 4 0 0	1 21 bot 3 3 11 0 2	4 29 Inds ToT 3 3 15 0 2	19 PF 1 0 3 2 0	10 FD 0 5 9 1	0 73 TP 17 5 13 14 7	21 To AS 0 1 4 8 4	2 5 echn 0 1 2 1 2	3 ical ST 0 0	3 Foul BS 0 0 4 0 0	6 0 0 0 0 1 0 2	-5 DNE +/- 9 -6 2	FT% Dear Shoo 1 st FG% 3PT% FT% 2 nd FG%	4-5 d Ball Reb ting By P 14-31 5-13 3-3 14-23	80.0 ounds: 0 45.2 38.5 100 60.9 50.0
10 2 Team Total Syracu NO. 0 13 14 3 11 1 1	Ven-Allen Lubir h Is use - 78 Name Chris Bell Benny Williams Jesse Edwards Judah Mintz Joseph Girard I Malig Brown	F	Re 34:16 10:52 36:02 37:57 31:23 29:08	27-59 FG M-A 6-9 2-4 5-9 3-9 2-9 7-8	15-37 3P M-A 5-8 1-1 0-0 0-3 1-5 0-0	FT M-A 0-0 0-0 3-4 8-10 2-2 1-2	3 8 0R 0 0 0 4 0 0 3	1 21 b DR 3 3 11 0 2 3	4 29 Inds TOT 3 3 15 0 2 6	19 FC PF 1 0 3 2 0 2	10 FD 0 0 5 9 1 3	0 73 TP 17 5 13 14 7 15	21 To AS 0 1 4 8	2 5 echn 0 1 2 1 2 0	3 ical ST 0 0 0 0 0 1	3 Foul BS 0 0 4 0 2	6 ls::N BA 0 0 1 0 2 0	-5 DNE +/- 9 -6 2 6 -1 11	FT% Dear Shoo 1 st FG% 3PT% FT% 2 nd FG% 3PT%	4-5 d Ball Reb 14-31 5-13 3-3 14-23 3-6	80.0 bunds: 0 45.2 38.5 100 60.9 50.0 73.3
10 2 Team Total Syracu NO. 0 13 14 3 11 1 5	Ven-Allen Lubir n Is use - 78 Name Chris Bell Benry Williams Jesse Edwards Judah Mintz Joseph Girard Malig Brown Justin Taylor	F F G G H I G	Re 34:16 10:52 36:02 37:57 31:23 29:08 12:17	27-59 FG M-A 6-9 2-4 5-9 3-9 2-9 7-8 2-5	15-37 3P M-A 5-8 1-1 0-0 0-3 1-5 0-0 1-2	FT M-A 0-0 0-0 3-4 8-10 2-2 1-2 0-0	3 8 0R 0 0 0 4 0 0 3 0	1 21 B DR 3 3 11 0 2 3 2	4 29 Inds TOT 3 3 15 0 2 6 2	19 Fc PF 1 0 3 2 0 2 0	10 10 5 9 1 3 0	0 73 17 5 13 14 7 15 5	21 To AS 0 1 4 8 4 2 1	2 5 echn 0 1 2 1 2 0 0	3 ical 5T 0 0 0 0 0 0 0 1 0	3 Foul Blo BS 0 0 4 0 0 4 0 0 2 0	6 ls::N BA 0 0 1 0 2 0 0	-5 DNE +/- 9 -6 2 6 -1 11 2	FT% Dear Shoor 1 st FG% 3PT% FT% 2 nd FG% 3PT% FT%	4-5 il Ball Reb 14-31 5-13 3-3 14-23 3-6 11-15 28-54	80.0 bunds: 0 45.2 38.5 100 60.9 50.0 73.3 51.9 42.1
10 2 Team Total Syrace NO. 0 13 14 3 11 1 5 10	Ven-Allen Lubir h Is use - 78 Name Chris Bell Benny Williams Jesse Edwards Judah Mintz Joseph Girard I Maliq Brown Justin Taylor Symir Torrence	F F G G H I G	Re 34:16 10:52 36:02 37:57 31:23 29:08 12:17 04:07	27-59 cord: 12 FG M-A 6-9 2-4 5-9 3-9 2-9 7-8 2-5 0-0	15-37 3P M-A 5-8 1-1 0-0 0-3 1-5 0-0 1-2 0-0	FT M-A 0-0 0-0 3-4 8-10 2-2 1-2 0-0 0-0	3 8 00 0 0 0 4 0 0 3 0 0 0 0	1 21 b DR 3 3 11 0 2 3 2 0	4 29 Inds ToT 3 15 0 2 6 2 0	19 Fc PF 1 0 3 2 0 2 0 1	10 FD 0 0 0 5 9 1 3 0 1	0 73 17 5 13 14 7 15 5 0	21 T AS 0 1 4 8 4 2 1 0	2 5 echn 0 1 2 1 2 0 0 0 0 0 0	3 ical ST 0 0 0 0 0 0 1 0 0 0	3 Foul Blo Bs 0 0 4 0 0 2 0 0 0	6 bcks BA 0 0 1 0 2 0 0 0 0 0	-5 DNE +/- 9 -6 2 6 -1 11 2 -1	FT% Dear Shoo 1 st FG% 3PT% FT% 2 nd FG% 3PT% FT% GM FG%	4-5 il Ball Reb 14-31 5-13 3-3 14-23 3-6 11-15 28-54	80.0 ounds: 0 eriod 45.2 38.5 100
10 2 Team Total Syracu NO. 0 13 14 3 11 1 5 10 55	Ven-Allen Lubir h Is Use - 78 Name Chris Bell Benny Williams Josse Edwards Judah Mintz Joseph Girard I Malig Brown Justin Taylor Symir Torrence Mounir Hima	F F G G H I G	Re 34:16 10:52 36:02 37:57 31:23 29:08 12:17	27-59 FG M-A 6-9 2-4 5-9 3-9 2-9 7-8 2-5	15-37 3P M-A 5-8 1-1 0-0 0-3 1-5 0-0 1-2	FT M-A 0-0 0-0 3-4 8-10 2-2 1-2 0-0	3 8 0 0 0 0 0 4 0 0 3 0 0 1	1 21 B DR 3 3 11 0 2 3 2	4 29 unds ToT 3 3 15 0 2 6 2 0 1	19 Fc PF 1 0 3 2 0 2 0	10 10 5 9 1 3 0	0 73 17 17 5 13 14 7 15 5 0 2	21 To AS 0 1 4 8 4 2 1	2 5 echn 0 1 2 1 2 0 0 0 0 0 0 0 0	3 ical 5T 0 0 0 0 0 0 0 1 0	3 Foul Blo BS 0 0 4 0 0 4 0 0 2 0	6 ls::N BA 0 0 1 0 2 0 0	-5 DNE +/- 9 -6 2 6 -1 11 2	FT% Dear Shoo 1 st FG% 3PT% FT% 2 nd FG% 3PT% FT% GM FG% 3PT% FT%	4-5 d Ball Reb 14-31 5-13 3-3 14-23 3-6 11-15 28-54 8-19	80.0 ounds: 0 45.2 38.5 100 60.9 50.0 73.3 51.9 42.1 77.8
10 2 Team Total Syrace NO. 0 13 14 3 11 1 5 10	Ven-Allen Lubir h Is Name Chris Bell Benny Williams Jesse Edwards Judah Mintz Joseph Girard Joseph Girard Maliq Brown Justin Taylor Symir Torrence Mounir Hima n	F F G G H I G	Re 34:16 10:52 36:02 37:57 31:23 29:08 12:17 04:07	27-59 cord: 12 FG M-A 6-9 2-4 5-9 3-9 2-9 7-8 2-5 0-0	15-37 3P M-A 5-8 1-1 0-0 0-3 1-5 0-0 1-2 0-0 0-0 0-0	FT M-A 0-0 0-0 3-4 8-10 2-2 1-2 0-0 0-0 0-0 0-0	3 8 0R 0 0 0 4 0 0 3 0 0 1 1	1 21 b DR 3 3 11 0 2 3 2 0 0 0 1	4 29 Inds ToT 3 15 0 2 6 2 0	19 Fc PF 1 0 3 2 0 2 0 1 1	10 FD 0 0 0 5 9 1 3 0 1	0 73 17 5 13 14 7 15 5 0	21 T AS 0 1 4 8 4 2 1 0	2 5 echn 0 1 2 1 2 0 0 0 0 0 0	3 ical ST 0 0 0 0 0 0 1 0 0 0	3 Foul Blo Bs 0 0 4 0 0 2 0 0 0	6 bcks BA 0 0 1 0 2 0 0 0 0 0	-5 DNE +/- 9 -6 2 6 -1 11 2 -1	FT% Dear Shoo 1 st FG% 3PT% FT% 2 nd FG% 3PT% FT% GM FG% 3PT% FT%	4-5 d Ball Reb 14-31 5-13 3-3 14-23 3-6 11-15 28-54 8-19 14-18	80.0 ounds: 0 45.2 38.5 100 60.9 50.0 73.3 51.9 42.1 77.8

	ND	SYR							
		-	Points from	ND	SYR	Period	by P	eriod S	scoring
Biggest lead	12 (2 nd 12:54)	5 (2 nd 0:20)	Turnovers	5	7		1st	2nd	TOT
Best Scoring Run	6(1st 12:56)	7(2nd 7:36)	Paint	20	36				
Lead Changes	11		Second Chance	8	16	ND	40	33	73
Times Tied	8		Fast Breaks	5	4	SYB	36	42	78
Time with Lead	26:19	07:13	Bench	23	22	STR	30	42	/8

NOTRE DAME, 73

SYRACUSE, 78

10		F	LOR	IDA	ST,	84	1															ME				
1		N	OTR	ED	AMI	Ξ, 7	71															GAME				
an. 17, 2023 urcell Pavilion	(South B	end, I	N)																			Pu		21, 2023 Il Pavilion	(South	B
NCAA						Flor Purcel	ida S	St. at	t Not		ame	•	Dame		0.00	ciale-	Bart Srr	-ah	Bill Covingtor	Game Du Attend	me: 7:00 PM iration: 2:02 lance: 6,216	2	NC	аа		
Florida St 84		Re	cord: 6	-13 (4-4	4)										0		Duri Un		Dir Oovingioi		9 110113309		Bosto	n College - 84		
			FG	3P	FT	Re	ebou	nds	Fou	IIS T		IS 1	то	ST	Blo	ocks		ΙT	Shootin	ng By Pe	eriod	1 1				_
NO. Name		Min	M-A	M-A	M-A	OR	DR	тот	PF	FD	P 4	15	10	51	BS	BA	+/-	1	st FG%	14-31	45.2%		NO.	Name		
3 Cameron Cor			4-6	0-0	2-2	2	2	4		1 1			1	0	1	0	14		3PT%	4-12	33.3%			Prince Aligbe		
1 Jalen Warley	G		4-6	1-2	8-10	1	3	4		6 1			1	0	0	0	9		FT%	7-8	87.5%			Quinten Post		1
4 Caleb Mills	G		3-6	0-1	5-5	1	4	5		4 1			3	0	1	0	23	2	nd FG%	13-22	59.1%			Jaeden Zacke		C
22 Darin Green			6-13	4-8	4-4	0	2	2		2 2			2	0	0	0	4		3PT%	3-6	50.0%			DeMarr Langf		0
35 Matthew Clev			5-10	1-3	3-6	0	16	16		3 1			2	0	3	0	9		FT%	16-21	76.2%			Makai Ashton		C
5 De'Ante Gree	n	05:14	0-0	0-0	1-2	0	0	0		1 1			1	0	0	0	2	C	GM FG%	27-53	50.9%			T.J. Bickersta		
11 Baba Miller 0 Chandler Jacl		18:14 08:51	2-4 2-4	0-1	0-0	1	5 0	6 0		1 4			1	0	0	0	2		3PT%	7-18	38.9%			Devin McGloo Mason Madse		
0 Chandler Jack 12 Tom House	kson	02:32	0-2	0-2	0-0	0	0	0		0 0			0	0	0	0	-4	L	FT%	23-29	79.3%		45 Tean		ari -	_
24 Naheem McL	and	02:32	1-2	0-2	0-0	1	1	2		0 2			0	0	1	0	-4		Dead	Ball Rebo	ounds:4,0					_
Team	eou	05.57	1-2	0.0	0.0	1	2	3	U	0 2		0	1	0		0	-0						Tota	IS		_
Totals			27-53	7-18	23-29		35	42	13			14	12	0	6	0	13									
Totala			27-55	7-10	20.20	,	00	42	10	10 0							ONE					N N	lotre	Dame - 72		_
Notre Dame - 71			cord: 9	10 /1 -								rec		Cai	rou	151	ONE							Name		
Notre Dame - 71		ne	FG	3P	FT	Po	bou	ade	Fou	le					Blo	ocks		LΠ	Shooti	ng By Pe	ariod			Name Nate Laszews	dei .	-
NO. Name		Min	M·A	M-A	M-A		DR		PF I		A	ST	ю	ST	BS	BA	+/-		st FG%	11-31	35.5%			JJ Starling	anu -	c
14 Nate Laszews	ski F	26:32	2-5	1-3	2-2	0	3	3	4	4 7		1	0	0	0	1	-13	Ľ	3PT%	3-12	25.0%			Cormac Ryan		G
1 JJ Starling	G	30:20	5-12	1-3	1-2	0	1	1	2	1 13	2 (0	2	0	0	1	-4		FT%	4-6	66.7%			Marcus Hamr		C
3 Trey Wertz	G	28:44	5-14	1-7	4-4	1	2	3	3	3 1	5 5	5	0	2	0	1	-14	2	nd FG%	15-36	41.7%		23	Dane Goodwi	n	0
5 Cormac Ryar	n G	30:49	2-7	0-4	2-4	2	4	6	3	3 6	1	2	1	2	0	0	-3	١ſ	3PT%	6-20	30.0%		3	Trey Wertz		
23 Dane Goodwi	n G			1-3	0-0	4	4	8		1 1			0	2	0	0	-10		FT%	6-8	75%			Ven-Allen Lub	in	
10 Marcus Hami	mond	29:51	7-17	5-12	0-0	0	2	2		0 19	э.	1	0	1	0	2	-18	c	GM FG%	26-67	38.8%		25	Matt Zona		
2 Ven-Allen Lub	in	13:03	0-1	0-0	1-2	1	2	3		1 1	(1	0	0	1	-5		3PT%	9-32	28.1%		Tean	n		
25 Matt Zona		02:25	0-0	0-0	0-0	0	1	1	0	0 0			0	0	0	0	2		FT%	10-14	71.4%		Tota	ls		
Team						0	2	2		C		1	0						Dead	Ball Rebo	ounds: 2, 0		-			_
Totals			26-67	9-32	10-14	8	21	29	18	13 7	1 1	0	4	7	0	6	-13								BC	-
												Tec	hni	cal	Fou	ls::N	ONE					- L 5	Rigg	est lead	14 (2 nd 14	
	FSU	N	D	n : .			FOI			_						_						- I H				_
Biggest lead	24 (1 st 11:05)	0 (1 st 2	00.00		ts from		FSI		ID	Perie														Scoring Run	15(2 nd 14	
Best Scoring Run	13(1 st 16:17)		/	Turn	overs		10		14 30		-	1st	2n	nd	то	Т								Changes		1
Lead Changes	13(1**16:17)	. (o:∠3)		t Ind Cha				9	FSL	J 1	39	4	5	84	1								s Tied	07.50	
Lead Changes Times Tied					Breaks		8		9 7	L	_		-	_									Iime	with Lead	27:56	_
	-		00			•	12		20	ND		29	4	2	71											
Time with Lead	39:36	00:	UU	Benc	n		12	2	20	L																

BOSTON COLLEGE, 84 NOTRE DAME, 72

Bend, IN)

										etball												me: 2:04 PM tration: 1:52
							Bos															ance: 6.068
N	- 212					01	1/21/23 Pu			n at th 3 Mer				Notre	Dame	•						
									2022-1	.5 INCI	5 04	SKOL	Adu .					Officia	le- law	ie Luckie, A.J. E	arsi lam	al Spaarman
Bost	on College - 84			Re	cord: 9	-11 (3-6)												onnen		ine Louinne, reu. L	reate, dens	oropourman
	-				FG	3P	FT	Re	bou	nds	Fo	uls	тр		-		Blo	cks		Shooti	ng By Pe	eriod
NO	. Name			Min	M-A	M-A	M-A	OR	DR	тот	PF	FD	IP	AS	то	ST	BS	BA	+/-	1 st FG%	14-30	46.7%
10	Prince Aligbe		F	22:38	1-3	1-1	2-4	0	2	2	1	2	5	2	0	1	0	0	17	3PT%	7-11	63.6%
12	Quinten Post		F	30:23	10-14	4-5	5-5	4	10	14	3	5	29	0	4	0	2	0	19	FT%	1-2	50%
3	Jaeden Zacke	ry	G	30:52	1-3	0-1	2-2	0	4	4	5	1	4	з	2	1	0	1	7	2 nd FG%	15-21	71.4%
5	DeMarr Langf	ord Jr.	G	33:51	4-6	0-0	2-2	0	1	1	3	1	10	4	1	3	0	0	26	3PT%	4-8	50.0%
11	Makai Ashton	-Langford	G	35:11	6-14	4-8	4-4	0	2	2	1	5	20	7	1	1	1	0	18	FT%	14-15	93.3%
1	T.J. Bickersta	ff		17:22	3-3	0-0	0-0	0	3	3	2	0	6	1	3	1	0	0	-5	GM FG%	29-51	56.9%
21	Devin McGloo	kton		09:37	1-2	0-0	0-0	0	1	1	1	0	2	1	0	0	0	0	-7	3PT%	11-19	57.9%
45	Mason Madse	en		20:06	3-6	2-4	0-0	0	2	2	4	0	8	2	1	1	0	0	-15	FT%	15-17	88.2%
Tea	m							0	1	1			0		0					Dead	Ball Rebo	ounds: 2, 0
Tota	als				29-51	11-19	15-17	4	26	30	20	14	84	20	12	8	3	1	12			
-														Te	chn	ical	Fou	s: N	ONE			
Notre	e Dame - 72			Re	cord: 9	-11 (1-8)																
Notre	e Dame - 72			Re	cord: 9 FG	-11 (1-8) 3P	FT	Re	bou	nds	Fo	uls			-		Blo	cks		Shooti	ng By Pe	eriod
	Dame - 72			Re			FT M-A		bou DR		Fo PF		TP	AS	то	ST	Blo BS	CKS BA	+/-	Shooti 1 st FG%	ng By Pe 14-30	eriod 46.7%
	. Name	ski	F	Min 38:47	FG M-A 8-11	3P M-A 7-9	M-A 6-6	OR 0		тот 7	PF 3	FD 6	29	3	2	0		ва 1	-8	1 st FG% 3PT%	14-30 6-13	46.7% 46.2%
NO 14 1	. Name Nate Laszews JJ Starling		G	Min 38:47 25:39	FG M-A 8-11 1-5	3P M-A 7-9 0-3	M-A 6-6 1-2	0R 0	DR 7 1	тот 7 1	PF 3 3	FD 6 1	29 3	3	2	0	BS 1 0	ва 1 0	-8 -19	1 st FG%	14-30	46.7%
NO 14	. Name Nate Laszews	1	G	Min 38:47	FG M-A 8-11	3P M-A 7-9	M-A 6-6	OR 0	DR 7	тот 7	PF 3	FD 6	29	3	2	0	BS 1	ва 1	-8	1 st FG% 3PT%	14-30 6-13	46.7% 46.2%
NO 14 1	Name Nate Laszews JJ Starling Cormac Ryan Marcus Hamr	nond	GGG	Min 38:47 25:39 29:04 31:48	FG M-A 8-11 1-5 4-10 2-6	3P M-A 7-9 0-3	M-A 6-6 1-2 2-4 2-4	0R 0 1	DR 7 1 2 2	тот 7 1 3 3	PF 3 3 1 3	FD 6 1 2 2	29 3 13 7	3 0 4 1	2 0 3 1	0	BS 1 0	BA 1 0 0	-8 -19 -9 -8	1 st FG% 3PT% FT%	14-30 6-13 1-2	46.7% 46.2% 50%
NO 14 1 5	. Name Nate Laszews JJ Starling Cormac Ryan Marcus Hamr	nond	GGG	Min 38:47 25:39 29:04	FG M-A 8-11 1-5 4-10	3P M-A 7-9 0-3 3-7	M-A 6-6 1-2 2-4	0R 0 1	DR 7 1 2	тот 7 1 3	PF 3 3 1 3 2	FD 6 1 2	29 3 13	3 0 4 1 2	2 0 3	0 2 3	BS 1 0 0	BA 1 0 0	-8 -19 -9	1 st FG% 3PT% FT% 2 nd FG%	14-30 6-13 1-2 9-23	46.7% 46.2% 50% 39.1%
NO 14 1 5 10	Name Nate Laszews JJ Starling Cormac Ryan Marcus Hamr	nond	G G G	Min 38:47 25:39 29:04 31:48	FG M-A 8-11 1-5 4-10 2-6	3P M-A 7-9 0-3 3-7 1-4	M-A 6-6 1-2 2-4 2-4	0R 0 1	DR 7 1 2 2	тот 7 1 3 3	PF 3 3 1 3	FD 6 1 2 2	29 3 13 7	3 0 4 1	2 0 3 1	0 2 3 1	BS 1 0 0	BA 1 0 0	-8 -19 -9 -8	1 st FG% 3PT% FT% 2 nd FG% 3PT%	14-30 6-13 1-2 9-23 6-18	46.7% 46.2% 50% 39.1% 33.3%
NO 14 1 5 10 23 3 2	Name Nate Laszews JJ Starling Cormac Ryan Marcus Hamr Dane Goodwi Trey Wertz Ven-Allen Lub	nond	G G G G	Min 38:47 25:39 29:04 31:48 36:57 21:18 15:19	FG M-A 8-11 1-5 4-10 2-6 5-13 0-3 3-5	3P M-A 7-9 0-3 3-7 1-4 1-6 0-2 0-0	M-A 6-6 1-2 2-4 2-4 2-4 0-0 1-2	0R 0 1 1 1 0 4	DR 7 1 2 2 4	TOT 7 1 3 3 5 1 4	PF 3 3 1 3 2 2 0	FD 6 1 2 5 1 3	29 3 13 7 13 0 7	3 0 4 1 2 3 0	2 0 3 1 2 3 1	0 2 3 1 4 0 0	BS 1 0 0 0 0 0 0	BA 1 0 0 1 0 0 1 0	-8 -19 -9 -8 -5 -12 2	1 st FG% 3PT% FT% 2 nd FG% 3PT% FT%	14-30 6-13 1-2 9-23 6-18 13-20	46.7% 46.2% 50% 39.1% 33.3% 65%
NO 14 1 5 10 23 3 2	. Name Nate Laszews JJ Starling Cormac Ryan Marcus Hamr Dane Goodwii Trey Wertz	nond	G G G G	Min 38:47 25:39 29:04 31:48 36:57 21:18	FG M-A 8-11 1-5 4-10 2-6 5-13 0-3	3P M-A 7-9 0-3 3-7 1-4 1-6 0-2	M-A 6-6 1-2 2-4 2-4 2-4 2-4 0-0	0R 0 1 1 1 0	DR 7 1 2 2 4 1	TOT 7 1 3 3 5 1	PF 3 3 1 3 2 2	FD 6 1 2 2 5 1	29 3 13 7 13 0	3 0 4 1 2 3	2 0 3 1 2 3	0 2 3 1 4 0	BS 1 0 0 0 0 0	BA 1 0 0 1 0 0	-8 -19 -9 -8 -5 -12	1 st FG% 3PT% FT% 2 nd FG% 3PT% FT% GM FG%	14-30 6-13 1-2 9-23 6-18 13-20 23-53	46.7% 46.2% 50% 39.1% 33.3% 65% 43.4%
NO 14 1 5 10 23 3 2	. Name Nate Laszews JJ Starling Cormac Ryam Marcus Hamr Dane Goodwin Trey Wertz Ven-Allen Lub Matt Zona	nond	G G G G	Min 38:47 25:39 29:04 31:48 36:57 21:18 15:19	FG M-A 8-11 1-5 4-10 2-6 5-13 0-3 3-5	3P M-A 7-9 0-3 3-7 1-4 1-6 0-2 0-0	M-A 6-6 1-2 2-4 2-4 2-4 0-0 1-2	0R 0 1 1 1 0 4	DR 7 1 2 2 4 1 0	TOT 7 1 3 3 5 1 4	PF 3 3 1 3 2 2 0	FD 6 1 2 5 1 3	29 3 13 7 13 0 7	3 0 4 1 2 3 0	2 0 3 1 2 3 1	0 2 3 1 4 0 0	BS 1 0 0 0 0 0 0	BA 1 0 0 1 0 0 1 0	-8 -19 -9 -8 -5 -12 2	1 st FG% 3PT% FT% 2 nd FG% 3PT% FT% GM FG% 3PT% FT%	14-30 6-13 1-2 9-23 6-18 13-20 23-53 12-31 14-22	46.7% 46.2% 50% 39.1% 33.3% 65% 43.4% 38.7%
NO. 14 1 5 10 23 3 2 25	Name Nate Laszews JJ Starling Cormac Ryan Marcus Hamr Dane Goodwit Trey Wertz Ven-Allen Lub Matt Zona m	nond	G G G G	Min 38:47 25:39 29:04 31:48 36:57 21:18 15:19	FG M-A 8-11 1-5 4-10 2-6 5-13 0-3 3-5	3P M-A 7-9 0-3 3-7 1-4 1-6 0-2 0-0	M-A 6-6 1-2 2-4 2-4 2-4 0-0 1-2	OR 0 1 1 1 0 4 0	DR 7 1 2 2 4 1 0 1	TOT 7 1 3 3 5 1 4 1	PF 3 3 1 3 2 2 0	FD 6 1 2 2 5 1 3 0	29 3 13 7 13 0 7 0 7 0	3 0 4 1 2 3 0	2 0 3 1 2 3 1 0	0 2 3 1 4 0 0	BS 1 0 0 0 0 0 0	BA 1 0 0 1 0 0 1 0	-8 -19 -9 -8 -5 -12 2	1 st FG% 3PT% FT% 2 nd FG% 3PT% FT% GM FG% 3PT% FT%	14-30 6-13 1-2 9-23 6-18 13-20 23-53 12-31 14-22	46.7% 46.2% 50% 39.1% 33.3% 65% 43.4% 38.7% 63.6%
NO 14 1 5 10 23 3 2 25 Tea	Name Nate Laszews JJ Starling Cormac Ryan Marcus Hamr Dane Goodwit Trey Wertz Ven-Allen Lub Matt Zona m	nond	G G G G	Min 38:47 25:39 29:04 31:48 36:57 21:18 15:19	FG M-A 8-11 1-5 4-10 2-6 5-13 0-3 3-5 0-0	3P M-A 7-9 0-3 3-7 1-4 1-6 0-2 0-0 0-0 0-0	M-A 6-6 1-2 2-4 2-4 2-4 2-4 0-0 1-2 0-0	OR 0 1 1 1 0 4 0 0	DR 7 1 2 2 4 1 0 1 0	TOT 7 1 3 3 5 1 4 1 0	PF 3 3 1 3 2 2 0 0	FD 6 1 2 2 5 1 3 0	29 3 13 7 13 0 7 0 7 0	3 0 4 1 2 3 0 0 13	2 0 3 1 2 3 1 0 0 12	0 2 3 1 4 0 0 0	BS 1 0 0 0 0 0 0 0	BA 1 0 0 1 0 1 0 1 0 3	-8 -19 -9 -8 -5 -12 2 -1	1 st FG% 3PT% FT% 2 nd FG% 3PT% FT% GM FG% 3PT% FT%	14-30 6-13 1-2 9-23 6-18 13-20 23-53 12-31 14-22	46.7% 46.2% 50% 39.1% 33.3% 65% 43.4% 38.7% 63.6%
NO 14 1 5 10 23 3 2 25 Tea	Name Nate Laszews JJ Starling Cormac Ryan Marcus Hamr Dane Goodwit Trey Wertz Ven-Allen Lub Matt Zona m	nond	G G G G	Min 38:47 25:39 29:04 31:48 36:57 21:18 15:19	FG M-A 8-11 1-5 4-10 2-6 5-13 0-3 3-5 0-0 23-53	3P M-A 7-9 0-3 3-7 1-4 1-6 0-2 0-0 0-0 0-0 12-31	M-A 6-6 1-2 2-4 2-4 2-4 2-4 0-0 1-2 0-0 14-22	OR 0 1 1 1 0 4 0 0	DR 7 1 2 2 4 1 0 1 0 1 8	TOT 7 1 3 5 1 4 1 0 25	PF 3 3 1 3 2 2 0 0 0	FD 6 1 2 2 5 1 3 0 20	29 3 13 7 13 0 7 0 0 7 0 0 72	3 0 4 1 2 3 0 0 0 13	2 0 3 1 2 3 1 2 3 1 0 0 12 chn	0 2 3 1 4 0 0 0 0	BS 1 0 0 0 0 0 0 0 0 0 0 1 Fou	BA 1 0 1 0 1 0 1 0 3 Is::N	-8 -19 -9 -8 -5 -12 2 -1 -12	1 st FG% 3PT% FT% 2 nd FG% 3PT% FT% GM FG% 3PT% FT%	14-30 6-13 1-2 9-23 6-18 13-20 23-53 12-31 14-22	46.7% 46.2% 50% 39.1% 33.3% 65% 43.4% 38.7% 63.6%
NO. 14 1 5 10 23 3 2 25 Tea Tota	Name Nate Laszews JJ Starling Cormac Ryan Marcus Hamr Dane Goodwit Trey Wertz Ven-Allen Lub Matt Zona m	nond n in BC	G G G G	Min 38:47 25:39 29:04 31:48 36:57 21:18 15:19 01:08 NI	FG M-A 8-11 1-5 4-10 2-6 5-13 0-3 3-5 0-0 23-53 23-53	3P M-A 7-9 0-3 3-7 1-4 1-6 0-2 0-0 0-0 0-0 12-31 Points	M-A 6-6 1-2 2-4 2-4 2-4 2-4 0-0 1-2 0-0 1-2 0-0 14-22	OR 0 1 1 1 0 4 0 0	DR 7 1 2 4 1 0 1 0 1 8 0 8 C	TOT 7 1 3 5 1 4 1 0 25	PF 3 3 1 3 2 2 0 0 0 1 4	FD 6 1 2 2 5 1 3 0 20	29 3 13 7 13 0 7 0 0 7 0 0 72	3 0 4 1 2 3 0 0 13 Te	2 0 3 1 2 3 1 2 3 1 0 0 12 0 12 echn	0 2 3 1 4 0 0 0 0 10 ical	BS 1 0 0 0 0 0 0 0 0 1 Fou	BA 1 0 0 1 0 1 0 1 0 1 0 1 0 1 0 1 0 1 0 1 0 0 1 0 0 1 0 0 1 0 0 1 0 0 1 0 0 0 1 0 0 0 1 0 0 0 1 0 0 0 1 0 0 0 0 1 0 0 0 0 1 0 0 0 0 0 1 0 0 0 0 0 0 0 0 0 0 0 0 0	-8 -19 -9 -8 -5 -12 2 -1 -12	1 st FG% 3PT% FT% 2 nd FG% 3PT% FT% GM FG% 3PT% FT%	14-30 6-13 1-2 9-23 6-18 13-20 23-53 12-31 14-22	46.7% 46.2% 50% 39.1% 33.3% 65% 43.4% 38.7% 63.6%
NO 14 1 5 10 23 3 2 25 Tea Tota	Name Nate Laszews JJ Starling Cormac Ryan Marcus Hamr Dane Goodwin Trey Wertz Ven-Allen Lub Matt Zona m als	nond n in BC 14 (2 nd 14:5	G G G G 55)	Min 38:47 25:39 29:04 31:48 36:57 21:18 15:19 01:08 NI 9 (1 st)	FG M-A 8-11 1-5 4-10 2-6 5-13 0-3 3-5 0-0 23-53 23-53 0-0	3P M-A 7-9 0-3 3-7 1-4 1-6 0-2 0-0 0-0 12-31 12-31 Points Turnov	M-A 6-6 1-2 2-4 2-4 2-4 2-4 0-0 1-2 0-0 1-2 0-0 14-22	OR 0 1 1 1 0 4 0 0	DR 7 1 2 2 4 1 0 1 0 1 8	TOT 7 1 3 3 5 1 4 1 0 25 NI	PF 3 3 1 3 2 2 0 0 0 14	FD 6 1 2 2 5 1 3 0 20 Per	29 3 13 7 13 0 7 0 0 72	3 0 4 1 2 3 0 0 0 13 Te by P	2 0 3 1 2 3 1 0 0 12 2 nchn 2nc	0 2 3 1 4 0 0 0 10 ical	BS 1 0 0 0 0 0 0 0 0 0 0 0 0 0	BA 1 0 0 1 0 1 0 1 0 1 0 1 0 1 0 1 0 1 0 1 0 0 1 0 0 1 0 0 1 0 0 1 0 0 1 0 0 0 1 0 0 0 1 0 0 0 1 0 0 0 1 0 0 0 0 1 0 0 0 0 1 0 0 0 0 0 1 0 0 0 0 0 0 0 0 0 0 0 0 0	-8 -19 -9 -8 -5 -12 2 -1 -12	1 st FG% 3PT% FT% 2 nd FG% 3PT% FT% GM FG% 3PT% FT%	14-30 6-13 1-2 9-23 6-18 13-20 23-53 12-31 14-22	46.7% 46.2% 50% 39.1% 33.3% 65% 43.4% 38.7% 63.6%
NO 14 1 5 10 23 2 25 Tea Tota Bigg	Name Nate Laszews JJ Starling Cormac Ryan Marcus Hamr Dane Goodwi Trey Wertz Ven-Alien Lub Matt Zona m als gest lead	nond n in BC	G G G G 55)	Min 38:47 25:39 29:04 31:48 36:57 21:18 15:19 01:08 NI	FG M-A 8-11 1-5 4-10 2-6 5-13 0-3 3-5 0-0 23-53 23-53 23-53	3P M-A 7-9 0-3 3-7 1-4 1-6 0-2 0-0 0-0 12-31 12-31 Points Turnov Paint	M-A 6-6 1-2 2-4 2-4 2-4 2-4 0-0 1-2 0-0 1-2 0-0 14-22	0R 0 1 1 1 1 0 4 0 0 7	DR 7 1 2 2 4 1 0 1 0 1 8 0 18 8 C 11	TOT 7 1 3 5 1 4 1 0 25	PF 3 3 1 3 2 2 0 0 0 14 2 2 3 3 2 2 0 0 0 1 4 2 2 0 0 0 0 1 4 4 4 4 4 4 4 4 4 4 4 4 4	FD 6 1 2 2 5 1 3 0 20	29 3 13 7 13 0 7 0 0 72	3 0 4 1 2 3 0 0 13 Te	2 0 3 1 2 3 1 2 3 1 0 0 12 0 12 echn	0 2 3 1 4 0 0 0 10 ical	BS 1 0 0 0 0 0 0 0 0 0 1 Fou	BA 1 0 0 1 0 1 0 1 0 1 0 1 0 1 0 1 0 1 0 1 0 0 1 0 0 1 0 0 1 0 0 1 0 0 1 0 0 0 1 0 0 0 1 0 0 0 1 0 0 0 1 0 0 0 0 1 0 0 0 0 1 0 0 0 0 0 0 1 0 0 0 0 0 0 0 0 0 0 0 0 0	-8 -19 -9 -8 -5 -12 2 -1 -12	1 st FG% 3PT% FT% 2 nd FG% 3PT% FT% GM FG% 3PT% FT%	14-30 6-13 1-2 9-23 6-18 13-20 23-53 12-31 14-22	46.7% 46.2% 50% 39.1% 33.3% 65% 43.4% 38.7% 63.6%
NO. 14 1 5 10 23 2 25 Tea Tota Bigg Bes Lea	Name Nate Laszews JJ Starling Cormac Ryan Marcus Hamr Dane Goodwi Trey Wertz Ven-Allen Lub Matt Zona m als gest lead t Scoring Run	nond n in BC 14 (2 nd 14:5	G G G G G 55)	Min 38:47 25:39 29:04 31:48 36:57 21:18 15:19 01:08 NI 9 (1 st)	FG M-A 8-11 1-5 4-10 2-6 5-13 0-3 3-5 0-0 23-53 23-53 20 5:12) 3:52)	3P M-A 7-9 0-3 3-7 1-4 1-6 0-2 0-0 0-0 12-31 12-31 Points Turnov Paint	M-A 6-6 1-2 2-4 2-4 2-4 2-4 0-0 1-2 0-0 1-2 0-0 14-22 from vers	0R 0 1 1 1 1 0 4 0 0 7	DR 7 1 2 2 4 1 0 1 0 1 8 0 18 8 0 18 11 28	TOT 7 1 3 5 1 4 1 0 25 NI 12 16	PF 3 3 1 3 2 0 0 14 2 5 5	FD 6 1 2 2 5 1 3 0 20 Per	29 3 13 7 13 0 7 0 0 7 2 7 2	3 0 4 1 2 3 0 0 0 13 Te by P	2 0 3 1 2 3 1 0 0 12 2 nchn 2 nc	0 2 3 1 4 0 0 0 0 10 10 10 10 10 10	BS 1 0 0 0 0 0 0 0 0 0 0 0 0 0	BA 1 0 0 1 0 1 0 1 0 1 0 1 0 1 0 1 0 1 0 1 0 0 1 0 0 1 0 0 1 0 0 1 0 0 1 0 0 0 1 0 0 0 1 0 0 0 1 0 0 0 1 0 0 0 0 1 0 0 0 0 1 0 0 0 0 0 0 1 0 0 0 0 0 0 0 0 0 0 0 0 0	-8 -19 -9 -8 -5 -12 2 -1 -12	1 st FG% 3PT% FT% 2 nd FG% 3PT% FT% GM FG% 3PT% FT%	14-30 6-13 1-2 9-23 6-18 13-20 23-53 12-31 14-22	46.7% 46.2% 50% 39.1% 33.3% 65% 43.4% 38.7% 63.6%

RV/RV NC STATE, 85

NOTRE DAME 82

Jan. 24, 2023 PNC Arena (Raleigh, NC)

21

						c	Officia	I Bask	etball	Box	Sco	re - F	inal									me: 7:00 F
							Not	re D	ame	at	NC	Sta	te									ance: 15.1
NC	22							1/24/23													Attends	ince: 15,1
								2022-2	23 Mer	ris Ba	sket	ball										
	Dame - 82			cord: 9-												Offi	cials:	Ron G	roover	r, Raymie S	ityons, Lar	nar Simps
otre	Dame - 82		не	FG	12 (1-§) FT	D -	bour	. da	Fo	ula.				-	Blo	-1		-	Chasti	ng By Pe	and and
NO	Name		Min	M-A	3P M-A	FI M-A		DR		-	FD	ΤР	AS	то	ST	BIO	RA	+/-		t FG%	15-26	57.7%
14	Nate Laszewski	F	19:16	2-7	1-6	2-4	1	3	4	4	2	7	0	2	0	0	0		1-	3PT%	5-11	
	JJ Starling	G	36:43	7-14	0-2	2-4 4-4	0	7	4	4	2	18	3	2	0	0	1	4		3P1% FT%	5-11 7-7	45.5%
		G	36:43	6-8	5-6	2-2		4	4	4	3	19	2	3	0	0	1	5				
5	Cormac Ryan						0											-	2 ⁿ	d FG%	13-28	46.4%
10	Marcus Hammon Dane Goodwin		37:13	4-7	0-1	3-5	4	6	10	3	6	11	4	1	0	0	1	-10		3PT%	4-10	40.0%
		G		4-8		0-0	0	5	5	4	1	11	1	2	0	0	1	3		FT%	10-14	71.4%
	Trey Wertz		18:15		0-1		0		3	0	2	6	1	5		0	0	-10	GI	IFG%	28-54	51.9%
2	Ven-Allen Lubin		22:14	4-8	0-0	2-2	1	4	5	2	1	10	0	1	0	2	1	-14		3PT%	9-21	42.9%
Tean	n						2	1	3			0		0						FT%	17-21	81.0%
Total	ls			28-54	9-21	17-21	8	33	41	18	19	82	11	15	1	2	5	-3		Dead	Ball Rebo	ounds: 1,
													Te	echn	ical	Foul	s::N	ONF				
IC St	ate - 85		Re	cord: 16															_			
				FG	3P	FT		bour		Fo		тр	AS	то	ST	Blo		+/-	Г		ng By Pe	
NO.	Name		Min	FG M-A	3P M-A	FT M-A	OR	DR	тот	PF	FD		AS	-	ST	BS	BA	+/-	1 ⁵	FG%	14-36	38.9%
NO.		F		FG	3P	FT	OR 1	DR 1	тот 2	PF 2		ТР 0	AS 0	то 0	ST			+/- -11	1 ⁵		14-36 2-10	38.9%
NO. 23	Name Greg Gantt D.J. Burns Jr.	F	Min 09:54 24:25	FG M-A 0-1 7-15	3P M-A 0-0 0-0	FT M-A 0-0 0-0	OR 1 2	DR 1 2	тот 2 4	PF 2 2	FD 0	0 14	0	-	0	BS	ва 0 0	-11 -1	15	FG%	14-36	38.9% 20.0%
NO. 23	Name Greg Gantt D.J. Burns Jr. Terquavion Smith	F	Min 09:54 24:25 38:39	FG M-A 0-1 7-15 2-14	3P M-A 0-0 0-0 2-9	FT M-A 0-0 0-0 11-13	OR 1 2 0	DR 1 2 3	тот 2 4 3	PF 2 2	FD 0 1 6	0 14 17	0	0	0 1 3	BS 0 0 1	BA 0 0	-11 -1 2		FG% 3PT%	14-36 2-10	38.9% 20.0% 81.8%
NO. 23 30	Name Greg Gantt D.J. Burns Jr.	F	Min 09:54 24:25	FG M-A 0-1 7-15	3P M-A 0-0 0-0	FT M-A 0-0 0-0	OR 1 2	DR 1 2	тот 2 4	PF 2 2 1 2	FD 0 1 6 5	0 14	0	0	0	BS 0 0	ва 0 0	-11 -1		FG% 3PT% FT%	14-36 2-10 9-11	38.9% 20.0% 81.8% 43.8%
NO. 23 30 0 1	Name Greg Gantt D.J. Burns Jr. Terquavion Smith	F	Min 09:54 24:25 38:39	FG M-A 0-1 7-15 2-14	3P M-A 0-0 0-0 2-9	FT M-A 0-0 0-0 11-13	OR 1 2 0	DR 1 2 3	тот 2 4 3	PF 2 2 1 2 2 2	FD 0 1 6	0 14 17	0 3 6	0 0 1	0 1 3 1 0	BS 0 0 1	BA 0 0	-11 -1 2		FG% 3PT% FT% FG%	14-36 2-10 9-11 14-32	38.9% 20.0% 81.8% 43.8% 40.0%
NO. 23 30 0 1	Name Greg Gantt D.J. Burns Jr. Terquavion Smith Jarkel Joiner	F G G G	Min 09:54 24:25 38:39 37:57	FG M-A 0-1 7-15 2-14 9-18	3P M-A 0-0 0-0 2-9 2-5	FT M-A 0-0 0-0 11-13 8-8	OR 1 2 0 1	DR 1 2 3 5	тот 2 4 3 6	PF 2 2 1 2	FD 0 1 6 5	0 14 17 28	0 3 6 1	0 0 1	0 1 3 1	BS 0 0 1 0	BA 0 0 1	-11 -1 2 6	2 ⁿ	FG% 3PT% FT% FG% 3PT%	14-36 2-10 9-11 14-32 4-10	38.9% 20.0% 81.8% 43.8% 40.0% 87.5%
NO. 23 30 0 1 14 21	Name Greg Gantt D.J. Burns Jr. Terquavion Smith Jarkel Joiner Casey Morsell	F G G G	Min 09:54 24:25 38:39 37:57 37:53	FG M-A 0-1 7-15 2-14 9-18 4-10	3P M-A 0-0 2-9 2-5 2-6	FT M-A 0-0 0-0 11-13 8-8 1-2	OR 1 2 0 1 1	DR 1 2 3 5 2	TOT 2 4 3 6 3	PF 2 2 1 2 2 2	FD 0 1 6 5 2	0 14 17 28 11	0 3 6 1	0 0 1 1 0	0 1 3 1 0	BS 0 1 0 0	BA 0 0 0 1	-11 -1 2 6 -4	2 ⁿ	^d FG% 3PT% FT% ^d FG% 3PT% FT%	14-36 2-10 9-11 14-32 4-10 14-16	38.9% 20.0% 81.8% 43.8% 40.0% 87.5% 41.2%
NO. 23 30 0 1 14 21 24	Name Greg Gantt D.J. Burns Jr. Terquavion Smith Jarkel Joiner Casey Morsell Ebenezer Dowuor	F G G G	Min 09:54 24:25 38:39 37:57 37:53 15:35	FG M-A 0-1 7-15 2-14 9-18 4-10 3-4	3P M-A 0-0 2-9 2-5 2-6 0-0	FT M-A 0-0 0-0 11-13 8-8 1-2 1-1	OR 1 2 0 1 1 1	DR 1 2 3 5 2 0	TOT 2 4 3 6 3 1	PF 2 2 1 2 2 3	FD 0 1 6 5 2 1	0 14 17 28 11 7	0 3 6 1 1 0	0 0 1 1 0 0	0 1 3 1 0 1	BS 0 0 1 0 0 0 3	BA 0 0 0 1 0 0	-11 -1 2 6 -4 4	2 ⁿ	FG% 3PT% FT% d FG% 3PT% FT% M FG%	14-36 2-10 9-11 14-32 4-10 14-16 28-68	38.9% 20.0% 81.8% 43.8% 40.0% 87.5% 41.2% 30.0%
NO. 23 30 0 1 14 21 24 4	Name Greg Gantt D.J. Burns Jr. Terquavion Smith Jarkel Joiner Casey Morsell Ebenezer Dowuor Ernest Ross	F G G G	Min 09:54 24:25 38:39 37:57 37:53 15:35 15:35	FG M-A 0-1 7-15 2-14 9-18 4-10 3-4 3-6	3P M-A 0-0 2-9 2-5 2-6 0-0 0-0	FT M-A 0-0 11-13 8-8 1-2 1-1 0-1	OR 1 2 0 1 1 1 1 1	DR 1 2 3 5 2 0 2	TOT 2 4 3 6 3 1 3	PF 2 2 1 2 2 3 4	FD 0 1 6 5 2 1 1	0 14 17 28 11 7 6	0 3 6 1 1 0 1	0 0 1 1 0 0 0	0 1 3 1 0 1 0	BS 0 0 1 0 0 3 1	BA 0 0 1 0 0 1 0	-11 -1 2 6 -4 4 14	2 ⁿ	FG% 3PT% FT% 4FG% 3PT% FT% 4FG% 3PT% FT%	14-36 2-10 9-11 14-32 4-10 14-16 28-68 6-20	38.9% 20.0% 81.8% 43.8% 40.0% 87.5% 41.2% 30.0% 85.2%
NO. 23 30 0 1 14 21 24 4	Name Greg Gantt D.J. Burns Jr. Terquavion Smith Jarkel Joiner Casey Morsell Ebenezer Dowuor Ernest Ross LJ Thomas Breon Pass	F G G G	Min 09:54 24:25 38:39 37:57 37:53 15:35 15:35 15:49 05:48	FG M-A 0-1 7-15 2-14 9-18 4-10 3-4 3-6 0-0	3P M-A 0-0 2-9 2-5 2-6 0-0 0-0 0-0	FT M-A 0-0 0-0 11-13 8-8 1-2 1-1 0-1 0-1 0-0	OR 1 2 0 1 1 1 1 1 0	DR 1 2 3 5 2 0 2 2 2	2 4 3 6 3 1 3 2	PF 2 2 1 2 3 4 1	FD 0 1 6 5 2 1 1 0	0 14 17 28 11 7 6 0	0 3 6 1 1 0 1	0 0 1 1 0 0 0 0	0 1 3 1 0 1 0 2	BS 0 0 1 0 0 3 1 0	BA 0 0 1 0 0 1 0 1 0	-11 -1 2 6 -4 4 14 9	2 ⁿ	FG% 3PT% FT% 4FG% 3PT% FT% 4FG% 3PT% FT%	14-36 2-10 9-11 14-32 4-10 14-16 28-68 6-20 23-27	38.9% 20.0% 81.8% 43.8% 40.0% 87.5% 41.2% 30.0% 85.2%
NO. 23 30 0 1 14 21 24 4 10	Name Greg Gantt D.J. Burns Jr. Terquavion Smith Jarkel Joiner Casey Morsell Ebenezer Dowuor Ernest Ross LJ Thomas Breon Pass n	F G G G	Min 09:54 24:25 38:39 37:57 37:53 15:35 15:35 15:49 05:48	FG M-A 0-1 7-15 2-14 9-18 4-10 3-4 3-6 0-0 0-0	3P M-A 0-0 2-9 2-5 2-6 0-0 0-0 0-0	FT M-A 0-0 0-0 11-13 8-8 1-2 1-1 0-1 0-1 0-0	OR 1 2 0 1 1 1 1 0 0 0	DR 1 2 3 5 2 0 2 2 2	2 4 3 6 3 1 3 2 3	PF 2 2 1 2 3 4 1	FD 0 1 6 5 2 1 1 0 2	0 14 17 28 11 7 6 0 2	0 3 6 1 1 0 1	0 0 1 1 0 0 0 0 0	0 1 3 1 0 1 0 2	BS 0 0 1 0 0 3 1 0	BA 0 0 1 0 0 1 0 1 0	-11 -1 2 6 -4 4 14 9	2 ⁿ	FG% 3PT% FT% 4FG% 3PT% FT% 4FG% 3PT% FT%	14-36 2-10 9-11 14-32 4-10 14-16 28-68 6-20 23-27	38.9% 20.0% 81.8% 43.8% 40.0% 87.5% 41.2% 30.0% 85.2%
NO. 23 30 0 1 14 21 24 4 10 Tean	Name Greg Gantt D.J. Burns Jr. Terquavion Smith Jarkel Joiner Casey Morsell Ebenezer Dowuor Ernest Ross LJ Thomas Breon Pass n	F G G G	Min 09:54 24:25 38:39 37:57 37:53 15:35 15:35 15:49 05:48	FG M-A 0-1 7-15 2-14 9-18 4-10 3-4 3-6 0-0 0-0	3P M-A 0-0 2-9 2-5 2-6 0-0 0-0 0-0 0-0 0-0	FT M-A 0-0 0-0 11-13 8-8 1-2 1-1 0-1 0-0 2-2	OR 1 2 0 1 1 1 1 1 0 0 4	DR 1 2 3 5 2 0 2 2 2 3 1	TOT 2 4 3 6 3 1 3 2 3 5	PF 2 2 1 2 2 3 4 1 2 2 3 4 1 2 2	FD 0 1 6 5 2 1 1 0 2	0 14 17 28 11 7 6 0 2 0	0 3 6 1 1 0 1 1 0 1 1 3	0 0 1 1 0 0 0 0 0 0 0 2	0 1 3 1 0 1 0 2 1 9	BS 0 0 1 0 0 3 1 0 0 0	BA 0 0 1 0 0 1 0 0 1 0 0 2	-11 -1 2 6 -4 4 14 9 -4 3	2 ⁿ	FG% 3PT% FT% 4FG% 3PT% FT% 4FG% 3PT% FT%	14-36 2-10 9-11 14-32 4-10 14-16 28-68 6-20 23-27	38.9% 20.0% 81.8% 43.8% 40.0% 87.5% 41.2% 30.0% 85.2%
NO. 23 30 0 1 14 21 24 4 10 Tean	Name Greg Gantt D.J. Burns Jr. Terquavion Smith Jarkel Joiner Casey Morsell Ebenezer Dowoor Ernest Ross LJ Thomas Breon Pass n Is	F G G G	Min 09:54 24:25 38:39 37:57 37:53 15:35 15:35 15:49 05:48	FG M-A 0-1 7-15 2-14 9-18 4-10 3-4 3-6 0-0 0-0 28-68	3P M·A 0·0 2·9 2·5 2·6 0·0 0·0 0·0 0·0 0-0 0·0 0-0 0-0	FT M-A 0-0 0-0 11-13 8-8 1-2 1-1 0-1 0-1 0-0 2-2 23-27	OR 1 2 0 1 1 1 1 1 0 0 4	DR 1 2 3 5 2 0 2 2 3 1 21	TOT 2 4 3 6 3 1 3 2 3 5 32	PF 2 2 1 2 3 4 1 2 19	FD 0 1 6 5 2 1 1 0 2 18	0 14 17 28 11 7 6 0 2 0 85	0 3 6 1 1 0 1 1 0 1 1 0 1 3 7 6	0 0 1 1 0 0 0 0 0 0 0 2 2	0 1 3 1 0 1 0 2 1 9 9	BS 0 0 1 0 3 1 0 0 5 Foul	BA 0 0 0 1 0 0 1 0 0 1 0 0 2 (s::N	-11 -1 2 6 -4 4 14 9 -4 3	2 ⁿ	FG% 3PT% FT% 4FG% 3PT% FT% 4FG% 3PT% FT%	14-36 2-10 9-11 14-32 4-10 14-16 28-68 6-20 23-27	38.9% 20.0% 81.8% 43.8% 40.0% 87.5% 41.2% 30.0% 85.2%
NO. 23 30 1 14 21 24 4 10 Tean Tota	Name Greg Gantt D.J. Burns Jr. Terquavion Smith Jarkel Joiner Casey Morsell Ebenezer Dowoor Ernest Ross LJ Thomas Breon Pass n Is	na ND	Min 09:54 24:25 38:39 37:57 37:53 15:35 15:35 15:49 05:48 14:00	FG M-A 0-1 7-15 2-14 9-18 4-10 3-4 3-6 0-0 0-0 28-68	3P M·A 0·0 2·9 2·5 2·6 0·0 0·0 0·0 0·0 0-0 0·0 0-0 0-0	FT M-A 0-0 11-13 8-8 1-2 1-1 0-1 0-0 2-2 23-27 s from	OR 1 2 0 1 1 1 1 1 0 0 4	DR 1 2 3 5 2 0 2 2 2 3 1	TOT 2 4 3 6 3 1 3 2 3 5	PF 2 2 1 2 3 4 1 2 19 19	FD 0 1 6 5 2 1 1 0 2 18	0 14 17 28 11 7 6 0 2 0 85	0 3 6 1 1 1 0 1 1 0 1 1 3 T 6 by F	0 0 1 1 0 0 0 0 0 0 0 0 2 2 echn	0 1 3 1 0 1 0 2 1 9 9 ical	BS 0 0 1 0 0 3 1 0 0 0 5 Foul	BA 0 0 0 1 0 0 1 0 0 1 0 0 0 2 Is::N	-11 -1 2 6 -4 4 14 9 -4 3	2 ⁿ	FG% 3PT% FT% 4FG% 3PT% FT% 4FG% 3PT% FT%	14-36 2-10 9-11 14-32 4-10 14-16 28-68 6-20 23-27	38.9% 20.0% 81.8% 43.8% 40.0% 87.5% 41.2% 30.0% 85.2%
NO. 23 30 1 14 21 24 4 10 Tean Tota Bigg	Name Greg Gant D.J. Burns Jr. Terquavion Smith Jarkel Joiner Casey Morsell Ebenezer Dowuor Enest Ross LJ Thomas Breon Pass n Is est lead 7 (1	ND [1 st 1:22) 1	Min 09:54 24:25 38:39 37:57 37:53 15:35 15:35 15:49 05:48 14:00	FG M-A 0-1 7-15 2-14 9-18 4-10 3-4 3-6 0-0 0-0 28-68	3P M-A 0-0 2-9 2-5 2-6 0-0 0-0 0-0 0-0 0-0 0-0 0-0 0	FT M-A 0-0 11-13 8-8 1-2 1-1 0-1 0-0 2-2 23-27 s from	OR 1 2 0 1 1 1 1 1 0 0 4	DR 1 2 3 5 2 0 2 2 3 1 21 ND	TOT 2 4 3 6 3 1 3 2 3 5 32 5 32	PF 2 2 1 2 2 3 4 1 2 19 19	FD 0 1 6 5 2 1 1 0 2 18 Pe	0 14 17 28 11 7 6 0 2 0 85 riod	0 3 6 1 1 0 1 1 0 1 1 0 1 1 3 Te by F 1st	0 0 1 1 0 0 0 0 0 0 0 2 2 nechn 2 ne	0 1 3 1 0 1 0 2 1 9 9 iical d So	BS 0 0 1 0 0 3 1 0 0 0 5 Foul TOT	BA 0 0 0 1 0 0 1 0 0 1 0 0 0 2 Is::N	-11 -1 2 6 -4 4 14 9 -4 3	2 ⁿ	FG% 3PT% FT% 4FG% 3PT% FT% 4FG% 3PT% FT%	14-36 2-10 9-11 14-32 4-10 14-16 28-68 6-20 23-27	38.9% 20.0% 81.8% 43.8% 40.0% 87.5% 41.2% 30.0% 85.2%
NO. 23 30 0 1 14 21 24 4 10 Tean Tota Bigg Best	Name Greg Gant D.J. Burns Jr. Terquavion Smith Jarkel Joiner Casey Morsell Ebenezer Dowuor Enest Ross LJ Thomas Breon Pass n Is est lead 7 (1	ND [1 st 1:22) 1	Min 09:54 24:25 38:39 37:57 37:53 15:35 15:49 05:48 14:00 ST	FG M-A 0-1 7-15 2-14 9-18 4-10 3-4 3-6 0-0 0-0 28-68 28-68	3P M-A 0-0 2-9 2-5 2-6 0-0 0-0 0-0 0-0 0-0 0-0 0-0 0-0 0-0 0	FT M-A 0-0 11-13 8-8 1-2 1-1 0-1 0-0 2-2 23-27 s from	OR 1 2 0 1 1 1 1 1 1 0 0 4 11	DR 1 2 3 5 2 0 2 2 3 1 21 ND 0	TOT 2 4 3 6 3 1 3 2 3 5 32 18	PF 2 2 1 2 2 3 4 1 2 19 19 T 8 0 0	FD 0 1 6 5 2 1 1 0 2 18	0 14 17 28 11 7 6 0 2 0 85 riod	0 3 6 1 1 1 0 1 1 0 1 1 3 T 6 by F	0 0 1 1 0 0 0 0 0 0 0 2 2 echn	0 1 3 1 0 1 0 2 1 9 9 iical d So	BS 0 0 1 0 0 3 1 0 0 0 5 Foul	BA 0 0 0 1 0 0 1 0 0 1 0 0 0 2 Is::N	-11 -1 2 6 -4 4 14 9 -4 3	2 ⁿ	FG% 3PT% FT% 4FG% 3PT% FT% 4FG% 3PT% FT%	14-36 2-10 9-11 14-32 4-10 14-16 28-68 6-20 23-27	38.9% 20.0% 81.8% 43.8% 40.0% 87.5% 41.2% 30.0% 85.2%
NO. 23 30 0 1 14 21 24 4 10 Tean Tota Bigg Best Lead	Name Greg Gantt D.J. Burns Jr. Terquavion Smith Jarkel Joiner Casey Morseil Ebenezer Dowuor Ernest Ross Lu Thomas Breon Pass n Is set lead 7 (11 Scoring Run 10)	ND [1 ⁸¹ 1:22) 11 1 ⁸¹ 1:22) 11 1 ⁸¹ 7:13) 11	Min 09:54 24:25 38:39 37:57 37:53 15:35 15:49 05:48 14:00 ST	FG M-A 0-1 7-15 2-14 9-18 4-10 3-4 3-6 0-0 0-0 28-68 28-68	3P M-A 0-0 2-9 2-5 2-6 0-0 0-0 0-0 0-0 0-0 0-0 0-0 0-0 0-0 0	FT M-A 0-0 0-0 11-13 8-8 1-2 1-1 0-1 0-1 0-0 2-2 23-27 23-27 s from	OR 1 2 0 1 1 1 1 1 1 0 0 4 11	DR 1 2 3 5 2 0 2 2 3 1 21 ND 0 34	TOT 2 4 3 6 3 1 3 2 3 5 32 8 18 40	PF 2 2 1 2 2 3 4 1 2 1 9 1 9 1 9 1 9 1 9 1 9 1 9 1 9 1 9	FD 0 1 6 5 2 1 1 0 2 18 Pe	0 14 17 28 11 7 6 0 2 0 85 riod	0 3 6 1 1 0 1 1 0 1 1 0 1 1 3 Te by F 1st	0 0 1 1 0 0 0 0 0 0 0 2 2 nechn 2 ne	0 1 3 1 0 1 0 2 1 0 2 1 0 9 9 iical d Sc d	BS 0 0 1 0 0 3 1 0 0 0 5 Foul TOT	BA 0 0 0 1 0 0 1 0 0 1 0 0 0 2 Is::N	-11 -1 2 6 -4 4 14 9 -4 3	2 ⁿ	FG% 3PT% FT% 4FG% 3PT% FT% 4FG% 3PT% FT%	14-36 2-10 9-11 14-32 4-10 14-16 28-68 6-20 23-27	38.9% 20.0% 81.8% 43.8% 40.0% 87.5% 41.2% 30.0% 85.2%

22

LOUISVILLE, 62

NOTRE DAME, 76

GAME

Jan. 28, 2023 Purcell Pavilion (South Bend, IN)

								l Baskett			-								Game Tim	- 10.00
								I Baskett I isville											Game Du	ration: 1
NC	77				01			Pavilion a					e Dam	e					Attend	ance: 6,
	a							2022-23	Men's B	Bask	etball									
ouis	ville - 62		Re	cord: 2-	19 (0-10	0									01	ficial	: Roge	r Ayers, Jerry H	eater, Just	in Porter
				FG	3P	FT	Reb	ounds	Fo	uls					Blo	cks		Shooti	ng By Pe	riod
NO.	Name		Min	M-A	M-A	M-A	OR	DR TOT	PF	FD	TP	AS	то	ST	BS	BA	+/-	1 st FG%	10-30	33.3
1	Mike James	F	30:22	6-8	2-3	0-0	0	4 4	1	1	14	1	1	0	0	0	-17	3PT%	2-11	18.2
12	JJ Traynor	F	27:06	2-7	0-4	0-0	0	4 4	1	1	4	1	0	0	0	0	-19	FT%	2-4	50
21	Sydney Curry	, F	15:29	1-4	0-0	1-2	1	34	0	3	3	1	1	0	0	0	-7	2nd FG%	15-24	62.5
24	Jae'Lyn Withe	ers F	15:58	4-10	2-5	0-0	2	2 4	4	2	10	0	4	0	1	0	-15	3PT%	6-12	50.0
3	El Ellis	G	37:58	4-12	0-4	0-0	0	4 4	3	3	8	6	1	1	0	0	-16	FT%	2-3	66.7
34	Emmanuel OI	korafor	17:59	3-5	0-0	2-3	3	2 5	4	2	8	0	2	0	1	0	-9	GM FG%	25-54	46.3
22	Kamari Lands		20:31	3-3	2-2	0-0	0	1 1	1	0	8	2	2	0	1	0	10	3PT%	8-23	34.8
4	Roosevelt Wh	neeler	04:57	0-0	0-0	1-2	1	2 3	0	1	1	0	0	0	0	0	-1	FT%	4-7	57.19
15	Hercy Miller		03:13	0-0	0-0	0-0	0	0 0	0	0	0	0	0	0	0	0	1	Dead	Ball Rebo	unds: 2
0	Devin Ree		08:19	0-2	0-2	0-0	0	2 2	0	0	0	0	1	0	0	0	-5			
11	Fabio Basili		11:43	2-3	2-3	0-0	0	0 0	0	0	6	2	0	1	0	0	6			
23	Alexander Par	vne	06:25	0-0	0-0	0-0	0	1 1	0	0	0	0	0	0	0	0	2			
Tean		, -				-	0	2 2		-	0	-	0			-				
Tota	e			25-54	8-23	4-7	7 :	27 34	14	13	62	13	12	2	3	0	-14			
												T	echr	ical	Fou	s::N	ONE			
Notre	Dame - 76		Re	cord: 10	-12 (2-9	9														
				FG	3P	FT		ebound		oul		AS	то	ST		ocks	+/-		ng By Pe	
	Name		Min	M-A	M-A	M-A		DR TC		F	-				BS	BA		1 st FG%	18-35	51.4
	Nate Laszews			5-9	3-4	4-5	0	5 5				3	0	0	0	0	10	3PT%	7-16	43.8
1	JJ Starling	G		9-16	2-4	2-2	-	3 6				0	1	1	0	2	10	FT%	3-4	75
5	Cormac Ryan			4-8	2-5	1-1	0	4 4				8	1	3	0	0	18	2 nd FG%	11-29	37.9
10	Marcus Hamr		29:49	3-6	2-4	0-0	0	2 2			8	0	0	1	0	0	8	3PT%	3-12	25.0
	Dane Goodwi	n G	39:19	5-16	0-6	0-0	4	6 1	0 2			4	0	0	0	1	13	FT%	5-6	83.3
														0	0			GM EG%	29-64	45.3
3	Trey Wertz		19:48	2-7	1-5	1-2	0	0 0			6	1	1			0	6			
	Trey Wertz Dom Campbe	ell	19:48 04:25	2-7 1-2	1-5 0-0	1-2	-	1 1	0		2	1	0	0	0	0	6 5	3PT%	10-28	35.7
13 Tean	Dom Campbe n	ell .		1-2	0-0	0-0	0	1 1	0	0	2	0	0	0	0	0	5	3PT% FT%	10-28 8-10	35.7 80.0
13 Tean	Dom Campbe n	ÐI				0-0	0	1 1	0	0	2	0	0 0 3	0	0	0	5 14	3PT% FT%	10-28	35.7 80.0
13 Tean	Dom Campbe n	T	04:25	1-2	0-0	0-0	0	1 1	0	0	2	0	0 0 3	0	0	0	5	3PT% FT%	10-28 8-10	35.7 80.0
13 Tean Total	Dom Campbe n Is	UL	04:25	1-2 29-64	0-0	0-0 8-10	0	1 1	0	3 1	2 0 4 76	0 16 T	0 0 3 echr	0 5 ical	0 Fou	0 3 Is::N	5 14	3PT% FT%	10-28 8-10	35.7 80.0
13 Tean Total	Dom Campbe n Is est lead	UL 2 (1 st 16:41) (04:25	1-2 29-64 0	0-0	0-0 8-10	0	1 1 2 3 23 3	0	3 1	2	0 16 T	0 0 3 echr	0 5 ical	0 Fou	0 3 Is::N	5 14	3PT% FT%	10-28 8-10	35.7 80.0
13 Tean Total Bigg	Dom Campbe n Is est lead	UL 2 (1 st 16:41) (04:25	1-2 29-64 0	0-0 10-28 Point	0-0 8-10	0	1 1 2 3 23 3	0 1 10	3 1	0 4 76	0 16 To d by 1st	0 3 echr Per 2	0 5 ical iod 1	0 Fou Scor	0 3 Is::N Ing	5 14	3PT% FT%	10-28 8-10	35.7 80.0
13 Tean Total Bigg Best Lead	Dom Campbe n Is est lead Scoring Run Changes	UL 2 (1 st 16:41) (14(2 nd 8:19)	04:25 NE 30 (2 nd 13(1 st 1	1-2 29-64 0	0-0 10-28 Point Turno Paint Seco	8-10 s from	0 1) 8 n	1 1 2 3 23 3 UL 4 30 e 7	0 1 13 16 32 5	3 1	2 0 4 76	0 16 To od by	0 3 echr Per 2	0 5 ical	0 Fou	0 3 Is::N Ing	5 14	3PT% FT%	10-28 8-10	35.7 80.0
13 Tean Total Bigg Best Lead Time	Dom Campbe n Is est lead Scoring Run	UL 2 (1 st 16:41) (14(2 nd 8:19)	04:25 NE 30 (2 nd 13(1 st 1	1-2 29-64 17:12) 3:17)	10-28 Point Turno Paint	8-10 s from overs	0 1) 8 n	1 1 2 3 23 3 UL 4 30	0 1 13 10 16 32	3 1	0 4 76	0 16 To d by 1st	0 3 echr	0 5 ical iod 1	0 Fou Scor	0 3 Is::N Ing IT 2	5 14	3PT% FT%	10-28 8-10	35.7° 80.0°

Game Time: 7:00 PM Game Duration: 1:57 Attendance: 4.906

sell, Doug Sirmons, Brian O'C

 Shooting By Period

 1⁸¹ F0%
 14.28
 50.0%

 3PT%
 5-14
 35.7%

 FT%
 4.44
 100%

 2nd F0%
 9-28
 32.1%

 3PT%
 5-10
 30.0%

 FT%
 10-11
 90.9%

 GM F0%
 22-56
 41.1%

 3PT%
 5-24
 33.3%

 FT%
 14-15
 93.3%

 Dated Biel Bachmedie - 0.0
 23.3%

 Shooting By Period

 1st F0%
 15-32
 46.9%

 3PT%
 6-14
 42.9%

 FT%
 2-6
 33.3%

 2nd F0%
 12-28
 42.9%

 3PT%
 6-6
 100%

 FT%
 6-6
 100%

 GM F0%
 27-60
 45.0%

 3PT%
 8-21
 36.1%

 Dead Ball Rebundls.2.1
 38.1%
 Dead Ball Rebundls.2.1

Dead Ball Re

ds: 2.

WAK	E FOREST, 81			TRE DAME, 68
	re dame, 64		EW CEO	RGIA TECH, 70
eb. 4, 2023 urcell Pavilion (South Bend, IN)			Feb. 8, 2023 McCamish Pavilion (Atlanta, GA)	
NCAA	Official Basketball Box Score - Final Wake Forest at Notre Dame 02/04/29 Purcle Pavion at the skyce Center, Notre Dame 2022-23 Mer's Basketball Officials: Clarent	Game Time: 1:00 PM Game Duration: 1:48 Attendance: 6,152 ce Armstrong, Brent Hampton, Mike Palau	NCAA	Official Basketball Box Score - Final Notre Dame at Georgia Tech 008020 McCamber Pavinon, Attenta 2022-23 Men's Basketball Officialis: Lee Ca
Wake Forest - 81 Record:	15-9 (7-6)			I: 10-14 (2-11)
NO. Name Min M-A		Shooting By Period 1 st FG% 12-26 46.2%	NO. Name Min M-	
Notre Dame - 64 Record: NO. Name FC 14 Nata Laszewski 1 JJ Starling G 3 C Zarac Ryan G 29:24 5	1 2.6 6.6 0 9 2 8 16 7 2 1 0 1 17 2.6 0.6 6 4 4 0 6 0 1 0 0 1 17 2.6 0.0 0 6 6 4 0 6 0 1 0 0 1 10 0 1 11 0 0 1 10 0 1 10 0 1 12 0 0 0 1 0 0 0 1 0 0 0 1 0 0 0 1 0	2rd FG% 17:29 58:8% 3PT% 11-19 57:9% FT% 9-10 90% GM FG% 29:55 52:7% 3PT% 14:30 46:7% FT% 9-11 81.8% Dead Ball Rebounds: 1, 0 0 E 11 FG% 12:35 34.3% 3PT% 12:35 34.3% 37% 0.0% FT% 0:4 10:35 41.7% 0.0% FT% 0:2 100% 2/2 100%	Georgia Tech - 70 Record NO. Name Fi 4 Ja'von Franklin F Go555 0 Lance Terry G 4000 1 Kylo Sturdivant G 34:20	$ \begin{array}{ c c c c c c c c c c c c c c c c c c c$
10 Marcus Hammond G 28:05 4-1 23 Dane Goodwin G 28:43 2-1 3 Trey Wertz 30:04 3-6 25 Matl Zona 15:37 2-4 4 Alex Wade 00:51 0-0 12 Tony Sanders Jr. 00:51 0-0	$ \begin{smallmatrix} 2 & 1 & -1 & 1 & 3 & 4 & 7 & 1 & 2 & 6 & 3 & 0 & 0 & 1 & 1 & -1 & 3 \\ 0 & -1 & 0 & 0 & 0 & 2 & 2 & 0 & 1 & 6 & 4 & 1 & 1 & 0 & 0 & 1 & 2 \\ 0 & 0 & 0 & 0 & 2 & 2 & 4 & 1 & 0 & 4 & 0 & 0 & 0 & 0 & 0 & 1 & -2 \\ 0 & 0 & 0 & 0 & 0 & 0 & 0 & 0 & 0 & 0$	FT% 4-8 50% GM FG% 27-71 38.0%	13 Miles Kelly G 21:25 2- 5 Deivon Smith 32:18 3- 14 Jalon Moore 11:16 0- 24 Rodney Howard 09:05 0- Team	·9 1·2 1·2 2 7 9 2 3 8 7 0 2 1 0 3 -1 0·0 0 0 3 3 1 0 0 1 2 0 0 7 - -1 0·0 0·0 0 3 3 1 0 0 1 2 0 0 7 -1 0·0 0·0 0 1 0 1 0 0 0 7 - -1 0·0 0·2 0 0 1 0 0 0 0 1 0 3 -1 0·0 0·2 0·1 0 0 0 0 1 0 3
Team Totals 27-1	1 2 3 0 0 1 4-21 6-10 10 23 33 12 15 64 10 4 6 2 6 -17	-	Totals 27-	-60 8-21 8-12 8 28 36 14 14 70 15 9 3 3 2 2
	Technical Fouls::NON		ND GaTech	Technical Fouls:Terry 2 nd 14:34
WAKE ND	Points from WAKE ND Period by Period Scoring		Biggest lead 6 (2 nd 7:59) 7 (1 st 1:39)	Points from ND GaTech Period by Period Scoring
Biggest lead 17 (2 nd 4:27) 12 (1 st 12:45	Points from WAKE ND Period by Period Scoring Turnovers 8 14 1st 2nd TOT		Best Scoring Run 10(2 nd 7:59) 8(2 nd 2:58)	Turnovers 9 5 1st 2nd TOT Paint 26 34 1st 2nd TOT
Best Scoring Run 8(2 nd 17:47) 13(1 st 12:45) Lead Changes 6 Times Tied 1	Paint 28 40 Second Chance 3 6 Fast Breaks 3 8		Lead Changes 11 Times Tied 13 Time with Lead 08:52 21:33	Second Chance 8 6 Fast Breaks 8 7 Bench 2 8 GaTech 38 32 70
Time with Lead 24:00 14:57	Bench 18 10 ND 26 38 64			

2022-23 NOTRE DAME BASKETBALL NOTES

GAME

35



GAME

VIRGINIA TECH, 93

NOTRE DAME, 87

Feb. 11, 2023 Purcell Pavilion (South Bend, IN)

NC	ад				02		irgi		ech	at M	Not	re D Center	ame	Dam								iration: 1 lance: 6,6
/irgir	nia Tech - 93		Re	cord: 15	i-10 (5-9	9)										0	ficials	: Bert	smtr	h, Bill Coving	ton Jr, Lar	tar Simps
				FG	3P	FT	R	ebou	nds	Fo	ouls	TP	AS	то	ST	Blo	ocks	+/-	Г		ng By Pe	riod
NO.	Name		Min	M-A	M-A	M-A	OF	R DR	тот	PF	FD		~5	10	51	BS	BA	T /-	15	st FG%	15-28	53.65
21	Grant Basile	F	26:35	13-19	3-7	4-4	2		7	2	4	33	0	1	0	0	0	0		3PT%	7-14	50.0
25	Justyn Mutts	F	39:00	7-16	2-5	3-7	2	6	8	2	6	19	9	3	1	1	1	6		FT%	6-8	75
0	Hunter Cattoo	r G	35:49	2-3	2-3	2-2	0	4	4	2	2	8	3	0	1	0	0	4	21	nd FG%	17-28	60.7
2	MJ Collins	G	34:48	4-7	1-3	3-3	0	2	2	2	1	12	0	1	0	0	0	7		3PT%	2-7	28.6
3	Sean Pedulla	G	40:00	4-7	1-3	3-3	0	1	1	4	3	12	5	0	1	0	0	6		FT%	14-17	82.4
15	Lynn Kidd		07:09	2-2	0-0	2-2	1	1	2	1	1	6	1	0	0	0	0	9	G	M FG%	32-56	57.1
11	John Camden	1	09:23	0-1	0-0	0-0	0	1	1	0	0	0	0	0	0	0	0	1		3PT%	9-21	42.9
34	Mylyjael Potea	at	07:16	0-1	0-0	3-4	2	2	4	0	2	з	1	0	0	0	0	-3		FT%	20-25	80.0
Tear	n						0	0	0			0		0					-	Dead I	Ball Rebo	unds: 2
Tota	ls			32-56	9-21	20-25		22				93	19	5	3	1	1					
lotre	Dame - 87		Re	cord: 10	-15 (2-1	12)			29		19	50				Fou	I s: :N	6 ONE	_	Chastie	- D: D	ele d
	-		Re Min				Re	bour	nds	Fou PF	uls	TP	Te	echn			I s: :N		1	Shootir st FG%	1 g By P e	
	Dame - 87	in F		cord: 10 FG	-15 (2-1 3P	12) FT	Re	bour	nds	Fou	uls		Te	echn	ical	Fou	Is::N cks	ONE	1*			55.6
NO. 2	Dame - 87 Name		Min 22:52	COTC: 10 FG M-A	-15 (2-1 3P M-A	12) FT M-A	Re	bour	nds TOT	Fou	uls	TP	T AS	TO	ical ST	Fou Blo BS	IS::N cks BA	ONE +/-	1'	st FG%	15-27	55.6° 53.8'
NO. 2	Dame - 87 Name Ven-Allen Lub	ski F	Min 22:52	cord: 10 FG M-A 5-8	-15 (2-1 3P M-A 0-1	12) FT M-A 1-1	Re or	bour DR 2	nds TOT 5	Foi PF	uls FD 3	TP	T(AS 1	TO 0	ical ST 0	Fou Blo BS 0	IS::N cks BA 0	ONE +/- -6	Ľ	st FG% 3PT%	15-27 7-13	55.6° 53.8° 100°
NO. 2 14 5	Dame - 87 Name Ven-Allen Lub Nate Laszews	ski F n G	Min 22:52 35:48	Cord: 10 FG M-A 5-8 12-17	-15 (2-1 3P M-A 0-1 6-9	12) FT M-A 1-1 3-4	Re OR 3	bour DR 2 7	nds TOT 5 8	Fou PF 2 2	uls FD 3 6	TP 11 33	AS 1 0	TO 0 0	ST 0 1	Blo BS 0 1	cks BA 0	+/- -6 0	Ľ	st FG% 3PT% FT%	15-27 7-13 3-3	55.6 53.8 100 54.3
NO. 2 14 5 10	Dame - 87 Name Ven-Allen Lub Nate Laszews Cormac Ryan	ski F n G mond G	Min 22:52 35:48 37:18 25:35	Cord: 10 FG M-A 5-8 12-17 6-10	-15 (2-1 3P M-A 0-1 6-9 5-9	12) FT M-A 1-1 3-4 0-0	Re 0R 3 1 0	DR 2 7 2	nds ToT 5 8 2	Fot PF 2 2 2	uls FD 3 6 0	TP 11 33 17	AS 1 3	TO 0 2	ical ST 0 1 0	Fou BIO BS 0 1 0	cks BA 0 0 0	+/- -6 0 -6	Ľ	st FG% 3PT% FT% nd FG%	15-27 7-13 3-3 19-35	55.6 53.8 100 54.3 35.3
NO. 2 14 5 10	Dame - 87 Name Ven-Allen Lub Nate Laszews Cormac Ryan Marcus Hamr	ski F n G mond G	Min 22:52 35:48 37:18 25:35	Cord: 10 FG M-A 5-8 12-17 6-10 4-8	H-15 (2-1 3P M-A 0-1 6-9 5-9 1-4	FT M-A 1-1 3-4 0-0 0-0	Re 0R 3 1 0 0	DR 2 7 2 0	nds TOT 5 8 2 0	For PF 2 2 2 4	uls FD 3 6 0	TP 11 33 17 9	AS 1 0 3 4	TO 0 2 1	ical ST 0 1 0 0	Blo BS 0 1 0 0 0	cks BA 0 0 0 0	+/- -6 0 -6 -9	2"	st FG% 3PT% FT% nd FG% 3PT%	15-27 7-13 3-3 19-35 6-17	55.6° 53.8° 100° 54.3° 35.3° 75°
2 14 5 10 23	Dame - 87 Name Ven-Allen Lub Nate Laszews Cormac Ryan Marcus Hamr Dane Goodwi	ski F n G mond G	Min 22:52 35:48 37:18 25:35 28:44	cord: 10 FG M-A 5-8 12-17 6-10 4-8 2-6	-15 (2-1 3P M-A 0-1 6-9 5-9 1-4 0-2	12) FT M-A 1-1 3-4 0-0 0-0 1-1	Re 0R 3 1 0 0	DR 2 7 2 0 4	nds TOT 5 8 2 0 4	For PF 2 2 2 4 3 2 1	uls FD 3 6 0 1	TP 11 33 17 9 5	AS 1 0 3 4 3	TO 0 2 1 1	ical ST 0 1 0 0 0	Blo BS 0 1 0 0 0	Cks BA 0 0 0 0 1	+/- -6 0 -6 -9 -10	2"	st FG% 3PT% FT% and FG% 3PT% FT%	15-27 7-13 3-3 19-35 6-17 3-4	55.6° 53.8° 100° 54.3° 35.3° 75° 54.8°
NO. 2 14 5 10 23 1 3	Dame - 87 Name Ven-Allen Lub Nate Laszews Cormac Ryan Marcus Hamr Dane Goodwi JJ Starling	ski F n G mond G	Min 22:52 35:48 37:18 25:35 28:44 23:18	cord: 10 FG M-A 5-8 12-17 6-10 4-8 2-6 4-10	-15 (2-1 3P M-A 0-1 6-9 5-9 1-4 0-2 0-3	12) FT M-A 1-1 3-4 0-0 0-0 1-1 1-1	Re 0R 3 1 0 0 0 1	DR 2 7 2 0 4 3	nds TOT 5 8 2 0 4 4	For PF 2 2 2 4 3 2	uls FD 3 6 0 0 1 3	TP 11 33 17 9 5 9	AS 1 0 3 4 3 2	TO 0 2 1 1 0	ical ST 0 1 0 0 0 0	Blo BS 0 1 0 0 0 0 0	cks BA 0 0 0 0 1 0	+/- -6 -6 -9 -10 -2	2"	st FG% 3PT% FT% md FG% 3PT% FT% M FG%	15-27 7-13 3-3 19-35 6-17 3-4 34-62	55.6 53.8 100 54.3 35.3 75 54.8 43.3
NO. 2 14 5 10 23 1 3 25	Dame - 87 Name Ven-Allen Lub Nate Laszews Cormac Ryan Marcus Hamr Dane Goodwi JJ Starling Trey Wertz Matt Zona	ski F n G mond G	Min 22:52 35:48 37:18 25:35 28:44 23:18 18:11	Cord: 10 FG M-A 5-8 12-17 6-10 4-8 2-6 4-10 1-2	+15 (2-1 3P M-A 0-1 6-9 5-9 1-4 0-2 0-3 1-2	12) FT M-A 1-1 3-4 0-0 0-0 1-1 1-1 1-1 0-0	Re OR 3 1 0 0 0 1 0	DR 2 7 2 0 4 3 1	nds TOT 5 8 2 0 4 4 4 1	For PF 2 2 2 4 3 2 1	uls FD 3 6 0 1 3 0	TP 11 33 17 9 5 9 3	AS 1 0 3 4 3 2 1	TO 0 2 1 1 0 1	ical ST 0 1 0 0 0 0 0 0	Blo BS 0 1 0 0 0 0 0 0 0 0	Cks BA 0 0 0 0 1 0 0	+/- -6 0 -6 -9 -10 -2 -3	2"	** FG% 3PT% FT% 3PT% FT% MFG% 3PT% FT%	15-27 7-13 3-3 19-35 6-17 3-4 34-62 13-30	55.6' 53.8' 100' 54.3' 35.3' 75' 54.8' 43.3' 85.7'
NO. 2 14 5 10 23 1 3	Dame - 87 Name Ven-Allen Lub Nate Laszews Cormac Ryan Marcus Hamr Dane Goodwi JJ Starling Trey Wertz Matt Zona m	ski F n G mond G	Min 22:52 35:48 37:18 25:35 28:44 23:18 18:11	Cord: 10 FG M-A 5-8 12-17 6-10 4-8 2-6 4-10 1-2	+15 (2-1 3P M-A 0-1 6-9 5-9 1-4 0-2 0-3 1-2	12) FT M-A 1-1 3-4 0-0 0-0 1-1 1-1 1-1 0-0 0-0	Re OR 3 1 0 0 0 1 0 1 0 1	DR 2 7 2 0 4 3 1 0	nds TOT 5 8 2 0 4 4 1 1	For PF 2 2 2 4 3 2 1 3	uls FD 3 6 0 1 3 0	TP 11 33 17 9 5 9 3 0	AS 1 0 3 4 3 2 1	TO 0 2 1 1 0 1 0	ical ST 0 1 0 0 0 0 0 0	Blo BS 0 1 0 0 0 0 0 0 0 0	Cks BA 0 0 0 0 1 0 0	+/- -6 0 -6 -9 -10 -2 -3	2"	** FG% 3PT% FT% 3PT% FT% MFG% 3PT% FT%	15-27 7-13 3-3 19-35 6-17 3-4 34-62 13-30 6-7	55.6' 53.8' 100' 54.3' 35.3' 75' 54.8' 43.3' 85.7'
NO. 2 14 5 10 23 1 3 25 Tear	Dame - 87 Name Ven-Allen Lub Nate Laszews Cormac Ryan Marcus Hamr Dane Goodwi JJ Starling Trey Wertz Matt Zona m	ski F n G mond G	Min 22:52 35:48 37:18 25:35 28:44 23:18 18:11	cord: 10 FG M-A 5-8 12-17 6-10 4-8 2-6 4-10 1-2 0-1	H 5 (2-1 3P M-A 0-1 6-9 5-9 1-4 0-2 0-3 1-2 0-0	12) FT M-A 1-1 3-4 0-0 0-0 1-1 1-1 1-1 0-0 0-0	Re or 3 1 0 0 0 1 0 1 0	DR 2 7 2 0 4 3 1 0 1	nds TOT 5 8 2 0 4 4 1 1 1	For PF 2 2 2 4 3 2 1 3	uls FD 3 6 0 0 1 3 0 0 0	TP 11 33 17 9 5 9 3 0 0	AS 1 0 3 4 3 2 1 0 1 4 3 2 1 1 0	TO 0 0 2 1 1 0 1 0 1 6	ical ST 0 1 0 0 0 0 0 0 0 0 1	Blo BS 0 1 0 0 0 0 0 0 0 1 1 1 1 1 1 1 1 1 1 1 1 1	cks BA 0 0 0 0 1 0 0 1 1 1	+/- -6 0 -6 -9 -10 -2 -3 6	2"	** FG% 3PT% FT% 3PT% FT% MFG% 3PT% FT%	15-27 7-13 3-3 19-35 6-17 3-4 34-62 13-30 6-7	55.69 53.89 1009 54.39 35.39 54.89 54.89 43.39 85.79
NO. 2 14 5 10 23 1 3 25 Tean Tota	Dame - 87 Name Ven-Allen Lub Nate Laszews Cormac Ryan Marcus Hamr Dane Goodwi JJ Starling Trey Wertz Matt Zona n Is	ski F n G mond G n G	Min 22:52 35:48 37:18 25:35 28:44 23:18 18:11 08:14 ND	cord: 10 FG M-A 5-8 12-17 6-10 4-8 2-6 4-10 1-2 0-1 34-62	H 5 (2-1 3P M-A 0-1 6-9 5-9 1-4 0-2 0-3 1-2 0-0	12) FT M·A 1-1 3-4 0-0 0-0 1-1 1-1 0-0 0-0 0-0 0-0	Re or 3 1 0 0 0 1 0 1 0	DR 2 7 2 0 4 3 1 0 1	nds TOT 5 8 2 0 4 4 1 1 1	Fou PF 2 2 2 4 3 2 1 3 19	uls FD 3 6 0 0 1 3 0 0 0 1 3 0 0	TP 11 33 17 9 5 9 3 0 0 87	AS 1 0 3 4 3 2 1 0 14 14 Te	TO 0 2 1 1 0 1 0 1 6 echn	ical ST 0 1 0 0 0 0 0 0 0 0 1 1 ical	Blo BS 0 1 0 0 0 0 0 0 1 Foul	cks BA 0 0 0 0 0 0 1 0 0 1 1 s::N	+/- -6 0 -6 -9 -10 -2 -3 6 -6 -6 -6 -6 -6 -6 -6 -6 -7 -7 -6 -6 -6 -6 -6 -7 -7 -6 -6 -6 -6 -7 -7 -7 -7 -7 -7 -7 -7 -7 -7	2"	** FG% 3PT% FT% 3PT% FT% MFG% 3PT% FT%	15-27 7-13 3-3 19-35 6-17 3-4 34-62 13-30 6-7	55.6' 53.8' 100' 54.3' 35.3' 75' 54.8' 43.3' 85.7'
NO. 2 14 5 10 23 1 3 25 Tean Tota	Dame - 87 Name Ven-Allen Lub Nate Laszews Cormac Ryan Marcus Hamr Dane Goodwi JJ Starling Trey Wertz Matt Zona m	ski F n G mond G n G	Min 22:52 35:48 37:18 25:35 28:44 23:18 18:11 08:14	cord: 10 FG M-A 5-8 12-17 6-10 4-8 2-6 4-10 1-2 0-1 34-62	H15 (2-1 3P M-A 0-1 6-9 5-9 1-4 0-2 0-3 1-2 0-0 13-30	12) M-A 1-1 3-4 0-0 0-0 0-0 0-0 0-0 0-0 FT 6-7	Re or 3 1 0 0 0 1 0 1 0	bour 2 7 2 0 4 3 1 0 1 20	nds TOT 5 8 2 0 4 4 1 1 1 26	For PF 2 2 2 4 3 2 1 3 19 D	uls FD 3 6 0 0 1 3 0 0 0 1 3 0 0	TP 111 33 17 9 3 0 0 87	AS 1 0 3 4 3 2 1 0 14 14 Te by P	TO 0 2 1 1 0 1 0 1 6 echn erio	ical ST 0 1 0 0 0 0 0 0 0 1 1 ical	Fou Blo BS 0 1 0 0 0 0 0 0 0 1 Fou Fou	cks BA 0 0 0 0 0 0 1 0 0 1 1 s::N	+/- -6 0 -6 -9 -10 -2 -3 6 -6 -6 -6 -6 -6 -6 -6 -6 -7 -7 -6 -6 -6 -6 -6 -7 -7 -6 -6 -6 -6 -7 -7 -7 -7 -7 -7 -7 -7 -7 -7	2"	** FG% 3PT% FT% 3PT% FT% MFG% 3PT% FT%	15-27 7-13 3-3 19-35 6-17 3-4 34-62 13-30 6-7	55.69 53.89 1009 54.39 35.39 54.89 54.89 43.39 85.79
NO. 2 14 5 10 23 1 3 25 Tear Tota Bigg Best	Dame - 87 Name Ven-Allen Lub Nate Laszews Cormac Ryan Marcus Ham Dane Goodwi JJ Starling Trey Wertz Matt Zona n Is est lead Scoring Run	ski F n G mond G n G VT 10 (2 nd 3:49)	Min 22:52 35:48 37:18 25:35 28:44 23:18 18:11 08:14 ND	Cord: 10 FG M-A 5-8 12-17 6-10 4-8 2-6 4-10 1-2 0-1 34-62 34-62	-15 (2-1 3P M-A 0-1 6-9 5-9 1-4 0-2 0-3 1-2 0-0 13-30 Points Furnor	FT M-A 1-1 3-4 0-0 0-0 1-1 1-1 0-0 0-0 1-1 0-0 0-0 0-0 1-1 0-0 0-0 0-0 1-1 0-0 0-0 0-0 0-0 0-0 0-0 0-0	Re OR 3 1 0 0 1 0 1 0 6	bour DR 2 7 2 0 4 3 1 0 1 20 VT	nds TOT 5 8 2 0 4 4 1 1 1 26	For PF 2 2 2 4 3 2 1 3 19 D	uls FD 3 6 0 1 3 0 0 1 3 0 0	TP 11 33 17 9 5 9 3 0 0 87	AS 1 0 3 4 3 2 1 0 14 14 To by P 1st	TO 0 2 1 1 0 1 0 1 0 1 0 1 0 1 0 1 0 1 0 2 1 0 1 0	ical ST 0 1 0 0 0 0 0 0 0 1 1 ical	Fou BIO BS 0 1 0 0 0 0 0 0 0 0 0 0 0 0 0 0 0 0 0	cks BA 0 0 0 0 0 0 1 0 0 1 1 s::N	+/- -6 0 -6 -9 -10 -2 -3 6 -6 -6 -6 -6 -6 -6 -6 -6 -7 -7 -6 -6 -6 -6 -6 -7 -7 -6 -6 -6 -6 -7 -7 -7 -7 -7 -7 -7 -7 -7 -7	2"	** FG% 3PT% FT% 3PT% FT% MFG% 3PT% FT%	15-27 7-13 3-3 19-35 6-17 3-4 34-62 13-30 6-7	55.6' 53.8' 100' 54.3' 35.3' 75' 54.8' 43.3' 85.7'
NO. 2 14 5 10 23 1 3 25 Tear Tota Bigg Best	Dame - 87 Name Ven-Allen Lub Nate Laszews Cormac Ryan Marcus Hamr Dane Goodwi JJ Starling Trey Wertz Matt Zona m Is est lead	ski F n G mond G n G VT 10 (2 nd 3:49)	Min 22:52 35:48 37:18 25:35 28:44 23:18 18:11 08:14 08:14 ND 7 (1 st 9	Cord: 10 FG M-A 5-8 12-17 6-10 4-8 2-6 4-10 1-2 0-1 34-62 34-62	-15 (2-1 3P M-A 0-1 6-9 5-9 1-4 0-2 0-3 1-2 0-0 13-30 Points Urnov	FT M-A 1-1 3-4 0-0 0-0 1-1 1-1 0-0 0-0 1-1 0-0 0-0 0-0 1-1 0-0 0-0 0-0 1-1 0-0 0-0 0-0 0-0 0-0 0-0 0-0	Re OR 3 1 0 0 1 0 1 0 6	bour DR 2 7 2 7 2 0 4 3 1 0 1 20 VT 7	nds ror 5 8 2 0 4 4 1 1 26 NI 8	For PF 2 2 2 4 3 2 1 3 19 D	uls FD 3 6 0 0 1 3 0 0 0 1 3 0 0	TP 11 33 17 9 5 9 3 0 0 87	AS 1 0 3 4 3 2 1 0 14 14 Te by P	TO 0 2 1 1 0 1 0 1 6 echn erio	ical ST 0 1 0 0 0 0 0 0 0 1 1 ical	Fou Blo BS 0 1 0 0 0 0 0 0 0 1 Fou Fou	cks BA 0 0 0 0 0 0 1 0 0 1 1 s::N	+/- -6 0 -6 -9 -10 -2 -3 6 -6 -6 -6 -6 -6 -6 -6 -6 -7 -7 -6 -6 -6 -6 -6 -7 -7 -6 -6 -6 -6 -7 -7 -7 -7 -7 -7 -7 -7 -7 -7	2"	** FG% 3PT% FT% 3PT% FT% MFG% 3PT% FT%	15-27 7-13 3-3 19-35 6-17 3-4 34-62 13-30 6-7	55.69 53.89 1009 54.39 35.39 54.89 54.89 43.39 85.79
NO. 2 14 5 10 23 1 3 25 Tear Tota Bigg Best Lead	Dame - 87 Name Ven-Allen Lub Nate Laszews Cormac Ryan Marcus Ham Dane Goodwi JJ Starling Trey Wertz Matt Zona n Is est lead Scoring Run	ki F n G mond G n G <u>VT</u> 10 (2 nd 3:49) 10(1 st 2:34)	Min 22:52 35:48 37:18 25:35 28:44 23:18 18:11 08:14 08:14 ND 7 (1 st 9	cord: 10 FG M-A 5-8 12-17 6-10 4-8 2-6 4-10 1-2 0-1 34-62 (-15 (2-1 3P M-A 0-1 6-9 5-9 1-4 0-2 0-3 1-2 0-0 13-30 Points Furnor	12) FT M-A 1-1 3-4 0-0 0-0 1-1 1-1 0-0 0-0 0-0 from from from	Re OR 3 1 0 0 1 0 1 0 6	bour DR 2 7 2 0 4 3 1 0 4 3 1 0 1 20 VT 7 42	nds rot 5 8 2 0 4 4 1 1 26 NI 8 32 NI	For PF 2 2 2 4 3 2 1 3 19 0 1	uls FD 3 6 0 1 3 0 0 1 3 0 0	TP 11 33 17 9 5 9 3 0 0 87 riod	AS 1 0 3 4 3 2 1 0 14 14 To by P 1st	TO 0 2 1 1 0 1 0 1 0 1 0 1 0 1 0 1 0 1 0 2 1 0 1 0	ical ST 0 1 0 0 0 0 0 0 0 1 1 ical	Fou BIO BS 0 1 0 0 0 0 0 0 0 0 0 0 0 0 0 0 0 0 0	cks BA 0 0 0 0 0 0 1 0 0 1 1 s::N	+/- -6 0 -6 -9 -10 -2 -3 6 -6 -6 -6 -6 -6 -6 -6 -6 -7 -7 -6 -6 -6 -6 -6 -7 -7 -6 -6 -6 -6 -7 -7 -7 -7 -7 -7 -7 -7 -7 -7	2"	** FG% 3PT% FT% 3PT% FT% MFG% 3PT% FT%	15-27 7-13 3-3 19-35 6-17 3-4 34-62 13-30 6-7	55.69 53.89 1009 54.39 35.39 54.89 54.89 43.39 85.79

							l Basket													me: 7:01 F
							otre D													ration: 1 lance: 9.3
NCAA					02/14	/23 C:	ameron In 2022-23				ham, f	1.C.								
														0	ficials	: Ted	Valentir	ie, John G	iaffney, Ra	rymie Styc
lotre Dame - 64		Re	cord: 10														_			
			FG	3P	FT		ounds	Fo		TP	AS	то	ST		cks	+/-			ng By Pe	
NO. Name		Min	M-A 4-7	M-A	M-A		DR TOT		FD		-		-	BS	BA		1 st	FG%	10-28	35.79
2 Ven-Allen Lu 14 Nate Laszew			4-7	0-1	2-2		26 78	2	1	10 5	0	1	1	2	0	-3		3PT% FT%	1-11 2-2	9.19 1009
14 Nate Laszew 1 JJ Starling	/SKI F		1-4	1-2	0-0		/ 8 1 2	2	2	5	0	4	1	1	1	-5 -4	- 84	FI%	2-2	48.5%
5 Cormac Rya	-		2-8	2-6	1-2		4 4	1	2	7	2	0	1	2	1	2	2"	3PT%	16-33 5-10	48.5%
10 Marcus Harr			3-9	0-3	0-0		4 4	1	1	6	0	0	0	0	0	-10		5P1%	4-6	66.79
23 Dane Goody		33:59	11-13	2-3	1-2		4 4	0	2	25	1	0	2	0	1	-1	GN	IFG%	26-61	42.6%
3 Trey Wertz		22:46	1-7	0-3	0-0	1	34	1	1	2	2	2	0	0	0	1	· · · ·	3PT%	6-21	28.69
Team						1	1 2			0		1	- 1					FT%	6-8	75.09
Totals			26-61	6-21	6-8	8 2	26 34	12	10	64	6	10	6	5	3	-4	-	Dead	Ball Rebo	ounds: 1.
NO. Name		Min	FG M-A	3P M-A	FT M-A	OB	DR TO	- 1 -	ouls	ITE	P AS	то	ST	BIG	DCKS RA	+/-	1 st	FG%	ng By Pe 13-29	44.8%
25 Mark Mitche	I F	14:53	2-4	2-3	2-2	0	2 2			_										
1 Dereck Livel								2 0	1	8	0	0	0	0	0	-1		3PT%	3-10	30.0%
I Dereck Liver	yll C	26:31	3-5	0-1	0-0	3	3 6			8	0	0	0	0	0	1 1		3PT% FT%	3-10 2-3	
30 Kyle Filipows		26:31 30:53	3-5 9-16					5 2	1		0						2 nd			66.79
30 Kyle Filipows 3 Jeremy Road	ski C ch G	30:53 36:49	9-16 3-12	0-1 0-3 0-5	0-0 4-4 3-4	3 0 1	3 6 6	5 2 5 3 2 0	1 4	6 22 9	03	0 2 1	001	2 1 0	03	-1 10 9	2 ^{nc}	FT% FG% 3PT%	2-3 12-29 2-10	66.79 41.49 20.09
30 Kyle Filipows 3 Jeremy Roar 5 Tyrese Proc	ski C ch G tor G	30:53 36:49 35:02	9-16 3-12 2-6	0-1 0-3 0-5 0-1	0-0 4-4 3-4 2-2	3 0 1 0	3 6 6 6 1 2 3 3	5 2 5 3 2 0 8 1	1 4 2	6 22 9 6	0 3 3 4	0 2 1 2	0 0 1	2 1 0 0	0 3 1 0	-1 10 9 2	-	FT% FG% 3PT% FT%	2-3 12-29 2-10 11-12	66.79 41.49 20.09 91.79
 Kyle Filipows Jeremy Roar Tyrese Proct Dariq Whiteh 	ski C ch G tor G ead	30:53 36:49 35:02 27:21	9-16 3-12 2-6 3-7	0-1 0-3 0-5 0-1 3-4	0-0 4-4 3-4 2-2 0-0	3 0 1 0 0	3 6 6 6 1 2 3 3	5 2 5 3 2 0 5 1 5 2	1 4 1 1	6 22 9 6 9	0 3 3 4 2	0 2 1 2 1	0 0 1 1	2 1 0 0	0 3 1 0	-1 10 9 2 -3	-	FT% FG% 3PT% FT% FG%	2-3 12-29 2-10 11-12 25-58	66.79 41.49 20.09 91.79 43.19
 Kyle Filipows Jeremy Road Tyrese Proct Dariq Whiteh Jacob Grand 	ski C ch G tor G ead	30:53 36:49 35:02 27:21 14:52	9-16 3-12 2-6 3-7 0-2	0-1 0-3 0-5 0-1 3-4 0-2	0-0 4-4 3-4 2-2 0-0 2-2	3 0 1 0 0 0 0	3 6 6 6 1 2 3 3 3 3	5 2 5 3 2 0 8 1 8 2 8 0	1 4 1 1 0	6 22 9 6 9 2	0 3 3 4 2 4	0 2 1 2 1 1 1	0 0 1 1 1 2	2 1 0 0 0 0	0 3 1 0 1 0	-1 10 9 2 -3 -5	-	FT% FG% 3PT% FT% FG% 3PT%	2-3 12-29 2-10 11-12 25-58 5-20	66.7% 41.4% 20.0% 91.7% 43.1% 25.0%
 30 Kyle Filipows 3 Jeremy Road 5 Tyrese Proct 0 Dariq Whiteh 13 Jacob Grand 15 Ryan Young 	ski C ch G tor G ead lison	30:53 36:49 35:02 27:21 14:52 09:10	9-16 3-12 2-6 3-7 0-2 3-4	0-1 0-3 0-5 0-1 3-4 0-2 0-0	0-0 4-4 3-4 2-2 0-0 2-2 0-1	3 0 1 0 0 0 0 4	3 6 6 6 1 2 3 3 3 3 3 3 4 8	6 2 6 3 2 0 8 1 8 2 8 0 8 1	1 4 1 1 0	6 22 9 6 9 2 6	0 3 3 4 2 4 0	0 2 1 2 1 1 1 1	0 0 1 1 1 2 0	2 1 0 0 0 0 0 0	0 3 1 0 1 0 0	-1 10 9 2 -3 -5 6	-	FT% FG% 3PT% FT% FG% 3PT% FT%	2-3 12-29 2-10 11-12 25-58 5-20 13-15	66.7% 41.4% 20.0% 91.7% 43.1% 25.0% 86.7%
 Kyle Filipows Jeremy Road Tyrese Proct Dariq Whiteh Jacob Grand 	ski C ch G tor G ead lison	30:53 36:49 35:02 27:21 14:52	9-16 3-12 2-6 3-7 0-2	0-1 0-3 0-5 0-1 3-4 0-2	0-0 4-4 3-4 2-2 0-0 2-2	3 0 1 0 0 0 0	3 6 6 6 1 2 3 3 3 3	6 2 6 3 2 0 8 1 8 2 8 0 8 1 8 1 9 1	1 4 1 1 0	6 22 9 6 9 2	0 3 3 4 2 4	0 2 1 2 1 1 1	0 0 1 1 1 2	2 1 0 0 0 0	0 3 1 0 1 0	-1 10 9 2 -3 -5	-	FT% FG% 3PT% FT% FG% 3PT% FT%	2-3 12-29 2-10 11-12 25-58 5-20	30.0% 66.7% 41.4% 20.0% 91.7% 43.1% 25.0% 86.7% ounds: 0,
 Kyle Filipows Jeremy Roar Tyrese Proct Dariq Whiteh Jacob Grand Ryan Young Jaylen Blake 	ski C ch G tor G ead lison	30:53 36:49 35:02 27:21 14:52 09:10	9-16 3-12 2-6 3-7 0-2 3-4	0-1 0-3 0-5 0-1 3-4 0-2 0-0	0-0 4-4 3-4 2-2 0-0 2-2 0-1	3 0 1 0 0 0 4 0 1	3 6 6 6 3 3 3 3 4 8 0 0	6 2 6 3 2 0 8 1 8 2 8 0 8 1 8 1 8 1 1 8 1 1 1	1 4 1 1 0	6 22 9 6 9 2 6 0	0 3 3 4 2 4 0 0	0 2 1 2 1 1 1 1 0 0	0 0 1 1 1 2 0	2 1 0 0 0 0 0 0	0 3 1 0 1 0 0	-1 10 9 2 -3 -5 6	-	FT% FG% 3PT% FT% FG% 3PT% FT%	2-3 12-29 2-10 11-12 25-58 5-20 13-15	66.7% 41.4% 20.0% 91.7% 43.1% 25.0% 86.7%
30 Kyle Filipows 3 Jeremy Roar 5 Tyrese Proct 0 Dariq Whiteh 13 Jacob Grand 15 Ryan Young 2 Jaylen Blake	ski C ch G tor G ead lison	30:53 36:49 35:02 27:21 14:52 09:10	9-16 3-12 2-6 3-7 0-2 3-4 0-2	0-1 0-3 0-5 0-1 3-4 0-2 0-0 0-1	0-0 4-4 3-4 2-2 0-0 2-2 0-1 0-0	3 0 1 0 0 0 4 0 1	3 6 6 6 1 2 3 3 3 3 3 3 4 8 0 0 3 4	6 2 6 3 2 0 8 1 8 2 8 0 8 1 8 1 8 1 1 8 1 1 1	1 4 2 1 0 1 1	6 22 9 6 9 2 6 0	0 3 3 4 2 4 0 0 0	0 2 1 2 1 1 1 1 1 0 0 8	0 0 1 1 1 2 0 0 0 5	2 1 0 0 0 0 0 0 0 3	0 3 1 0 1 0 0 0 0	-1 10 9 2 -3 -5 6 3	GN	FT% FG% 3PT% FT% FG% 3PT% FT%	2-3 12-29 2-10 11-12 25-58 5-20 13-15	66.79 41.49 20.09 91.79 43.19 25.09 86.79
30 Kyle Filipows 3 Jeremy Roar 5 Tyrese Proct 0 Dariq Whiteh 13 Jacob Grand 15 Ryan Young 2 Jaylen Blake	ski C ch G tor G ead lison	30:53 36:49 35:02 27:21 14:52 09:10	9-16 3-12 2-6 3-7 0-2 3-4 0-2 25-58	0-1 0-3 0-5 0-1 3-4 0-2 0-0 0-1 5-20	0-0 4-4 3-4 2-2 0-0 2-2 0-1 0-0 13-15	3 0 1 0 0 4 0 1 5 9	3 6 6 6 1 2 3 3 3 3 3 3 3 3 4 8 0 0 3 4 28 3	6 2 6 3 7 1 8 2 8 0 8 1 8 2 8 0 8 1 9 1 1 7 10	: 1 4 1 2 1 1 1 1 1 1 1 1 1 1 1 1 1	6 22 9 6 9 2 6 0 0 2 6 8	0 3 3 4 2 4 0 0 0 16	0 2 1 2 1 1 1 1 0 0 8 6 8	0 0 1 1 1 2 0 0 0 5	2 1 0 0 0 0 0 0 0 0 0 7 8	0 3 1 0 1 0 0 0 5 Is: :N	-1 10 9 2 -3 -5 6 3 4	GN	FT% FG% 3PT% FT% FG% 3PT% FT%	2-3 12-29 2-10 11-12 25-58 5-20 13-15	66.7% 41.4% 20.0% 91.7% 43.1% 25.0% 86.7%
30 Kyle Filipows 3 Jeremy Roau 5 Tyrese Proct 0 Darig Whiteh 13 Jacob Grand 15 Ryan Young 2 Jaylen Blake Team Totals	iki C ch G ead lison s	30:53 36:49 35:02 27:21 14:52 09:10 04:29	9-16 3-12 2-6 3-7 0-2 3-4 0-2 25-58	0-1 0-3 0-5 0-1 3-4 0-2 0-0 0-1 5-20	0-0 4-4 3-4 2-2 0-0 2-2 0-1 0-0 13-15 s from	3 0 1 0 0 4 0 1 5 9	3 6 6 6 1 2 3 3 3 3 3 3 3 3 4 8 0 0 3 4 28 3 ND	6 2 6 3 2 0 8 1 8 2 8 0 8 1 9 1 1 1 7 10	: 1 4 1 2 1 1 1 1 1 1 1 1 1 1 1 1 1	6 22 9 6 9 2 6 0 0 2 6 8	0 3 3 4 2 4 4 0 0 0 16 T	0 2 1 2 1 1 1 1 0 0 8 'echr	0 0 1 1 1 1 2 0 0 0 5 nical	2 1 0 0 0 0 0 0 0 0 0 0 7 8 7 8 7 8 7 8 7 8	0 3 1 0 1 0 0 0 5 Is:: N	-1 10 9 2 -3 -5 6 3 4	GN	FT% FG% 3PT% FT% FG% 3PT% FT%	2-3 12-29 2-10 11-12 25-58 5-20 13-15	66.79 41.49 20.09 91.79 43.19 25.09 86.79
30 Kyle Filipows 3 Jeremy Roa 5 Tyrese Proci 0 Dariq Whiteh 13 Jacob Grand 15 Ryan Young 2 Jaylen Blake Totals Biggest lead	ki C ch G ior G ead lison s <u>ND</u> 3 (1 st 15:38) 1	30:53 36:49 35:02 27:21 14:52 09:10 04:29 Dul	9-16 3-12 2-6 3-7 0-2 3-4 0-2 25-58 25-58	0-1 0-3 0-5 0-1 3-4 0-2 0-0 0-1 5-20	0-0 4-4 3-4 2-2 0-0 2-2 0-1 0-0 13-15 s from	3 0 1 0 0 4 0 1 5 9	3 6 6 6 1 2 3 3 3 3 3 3 3 3 4 8 0 0 3 4 28 3	6 2 6 3 7 1 8 2 8 0 8 1 8 2 8 0 8 1 9 1 1 7 10	: 1 4 1 2 1 1 1 1 1 1 1 1 1 1 1 1 1	6 22 9 6 9 2 6 0 0 0 2 68	0 3 3 4 2 4 0 0 0 5 16 T	0 2 1 2 1 1 1 1 1 1 0 0 8 7 echr 1 st	0 0 1 1 1 2 0 0 0 5 5 inical iod \$ 2nd	2 1 0 0 0 0 0 0 0 0 0 7 8	0 3 1 0 1 0 0 0 5 Is:: N	-1 10 9 2 -3 -5 6 3 4	GN	FT% FG% 3PT% FT% FG% 3PT% FT%	2-3 12-29 2-10 11-12 25-58 5-20 13-15	66.7% 41.4% 20.0% 91.7% 43.1% 25.0% 86.7%
30 Kyle Filipows 3 Jeremy Roa 5 Tyrese Proci 0 Dariq Whiteh 13 Jacob Grand 15 Ryan Young 2 Jaylen Blake Team Totals Biggest lead Best Scoring Run	ki C ch G ior G ead iison s ND 3 (1 st 15:38) 1 9 7(1 st 15:38)	30:53 36:49 35:02 27:21 14:52 09:10 04:29 Dul 4 (2 nd 7(1 st 7	9-16 3-12 2-6 3-7 0-2 3-4 0-2 25-58 25-58	0-1 0-3 0-5 0-1 3-4 0-2 0-0 0-1 5-20 Point Turne Paint	0-0 4-4 3-4 2-2 0-0 2-2 0-1 0-0 13-15 s from	3 0 1 0 0 0 0 4 0 0 4 0 0 1 1 5 9	3 6 6 6 1 2 3 3 3 3 4 8 0 0 3 4 28 3 8 ND 3 32	2 2 3 3 3 2 0 0 3 1 1 1 1 1 1 1 1 1 1 1 1 1 1 1 1 1	: 1 4 1 2 1 1 1 1 1 1 1 1 1 1 1 1 1	6 22 9 6 9 2 6 0 0 2 6 8	0 3 3 4 2 4 0 0 0 5 16 T	0 2 1 2 1 1 1 1 0 0 8 'echr	0 0 1 1 1 1 2 0 0 0 5 nical	2 1 0 0 0 0 0 0 0 0 0 0 0 0 0 0 0 0 0 0	0 3 1 0 1 0 0 0 5 Is:: N	-1 10 9 2 -3 -5 6 3 4	GN	FT% FG% 3PT% FT% FG% 3PT% FT%	2-3 12-29 2-10 11-12 25-58 5-20 13-15	66.7% 41.4% 20.0% 91.7% 43.1% 25.0% 86.7%
30 Kyle Filipows 3 Jeremy Roa 5 Tyrese Proci 0 Dariq Whiteh 13 Jacob Grand 15 Ryan Young 2 Jaylen Blake Totals Biggest lead	ki C ch G ior G ead lison s <u>ND</u> 3 (1 st 15:38) 1	30:53 36:49 35:02 27:21 14:52 09:10 04:29 Dul 4 (2 nd 7(1 st 7	9-16 3-12 2-6 3-7 0-2 3-4 0-2 25-58 25-58	0-1 0-3 0-5 0-1 3-4 0-2 0-0 0-1 5-20 Point Turne Paint Seco	0-0 4-4 3-4 2-2 0-0 2-2 0-1 0-0 13-15 s from	3 0 1 0 0 0 4 0 0 4 0 0 1 1 1 5 9	3 6 6 6 1 2 3 3 3 3 4 8 0 0 3 4 28 3 8 ND 3 32	2 3 3 2 0 3 1 3 2 0 3 1 3 1 1 1 1 1 1 1 1 1 1 1 1 1	: 1 4 1 2 1 1 1 1 1 1 1 1 1 1 1 1 1	6 22 9 6 9 2 6 0 0 2 6 8 0 0 2 6 8	0 3 3 4 2 4 0 0 0 0 T	0 2 1 2 1 1 1 1 1 1 0 0 8 7 echr 1 st	0 0 1 1 1 2 0 0 0 5 5 inical iod \$ 2nd	2 1 0 0 0 0 0 0 0 0 0 0 0 0 0 0 0 0 0 0	0 3 1 0 1 0 0 0 5 is:: N ing DT	-1 10 9 2 -3 -5 6 3 4	GN	FT% FG% 3PT% FT% FG% 3PT% FT%	2-3 12-29 2-10 11-12 25-58 5-20 13-15	66.7% 41.4% 20.0% 91.7% 43.1% 25.0% 86.7%

NOTRE DAME, 64 DUKE, 68

26

28

GAME

Feb. 22, 2023

GAME



NOTRE DAME, 55 #7/6 VIRGINIA, 57

	18, 2023 ena (Charlottes)	ville,	VA)																		
						(Officia	al Bas	ketba	II Bo	x Sco	re - F	inal							Game Tim	ne: 12:00
							No	otre	Dam	e a	t Vir	aini	a							Game Du Attenda	
M	24								aul Jor											Attenda	ince: 14
	(C)					No.	7 Virg	ginia ve	s Notre	Dan	ie Me	n's Ba	sketba	dl .							
lotre	Dame - 55		Re	cord: 10	17 (2.	14)											Offici	als: Pi	at Driscoll, Doug	Sirmons, J	eb Har
totie	Dame - 55		ne	FG	3P	FT	Re	bou	nds	Fo	uls					Blo	rks		Shooti	ng By Pe	prind
NO	Name		Min	M-A	M-A	M-A		DR			FD	TP	AS	то	ST	BS	BA	+/-	1 st FG%	9-23	39.
2	Ven-Allen Lubin	F	07:06	0-1	0-0	0-0	0	0	0	1	0	0	0	0	0	0	1	-6	3PT%	5-15	33.
14	Nate Laszewski	Ē	36:08	6-14	2-7	4-4	1	7	8	0	3	18	2	0	0	1	1	-1	FT%	2-2	10
1	JJ Starling	G	14:28	0-2	0-0	0-0	0	1	1	2	1	0	0	2	0	0	0	1	2nd FG%	11-28	39.
5	Cormac Ryan		35:17	3-7	2-6	0-0	0	2	2	1	0	8	2	0	2	0	0	2	2 3PT%	2-11	18.
10	Marcus Hammond	G	28:47	4-6	0-1	2-2	0	5	5	2	4	10	2	2	0	0	ō	3	ET%	6-8	7
23	Dane Goodwin		36:26	5-13	2-7	0-0	0	4	4	4	1	12	0	1	2	0	0	-3	GM EG%	20-51	39
3	Trey Wertz		26:00	1-5	0-2	2-4	1	2	3	1	4	4	5	1	0	0	0	-2	3PT%	7-26	26
25	Matt Zona		15:48	1-3	1-3	0-0	1	5	6	1	1	3	0	1	0	0	0	-4	FT%	8-10	80.
Tear	n						0	1	1			0		1					Dead	Ball Rebo	ounds:
Tota	ls			20-51	7-26	8-10	3	27	30	12	14	55	11	8	4	1	2	-2			
													Т	chn	ical	Foul	s::N	ONE			
/iraiı	nia - 57		Re	cord: 21	-4 (13-3	3)															
				FG	3P	FT	R	ebou	unds	Fo	ouls					Blo	cks		Shooti	ng By Pe	eriod
NO.	Name		Min	M-A	M-A	M-A	OF	DR	тот	PF	FD	TP	AS	то	ST	BS	BA	+/-	1 st FG%	10-26	38.
1	Jayden Gardner	F	26:41	3-8	0-0	2-3	4	8	12	3	4	8	2	2	0	1	0	6	3PT%	4-15	26.
5	Ben Vander Plas	F	28:35	3-8	2-6	0-0	0	4	4	3	0	8	1	1	1	1	0	-9	FT%	5-7	71.
0	Kihei Clark	G	31:58	4-7	1-2	6-8	0	1	1	2	4	15	4	3	1	0	0	-4	2 nd FG%	9-26	34.
2	Reece Beekman	G	36:16	4-12	2-5	1-2	1	3	4	1	2	11	5	0	1	0	1	2		3-9	33.
4	Armaan Franklin	G	35:54	4-11	2-7	2-2	0	4	4	0	1	12	2	0	0	0	0	-3	FT%	7-9	77.
21	Kadin Shedrick		10:04	0-0	0-0	0-0	1	2	3	3	0	0	0	0	1	0	0	5	GM FG%	19-52	36.
11	Isaac McKneely		20:29	1-5	0-3	1-1	1	3	4	1	1	3	0	0	0	0	0	6	3PT%	7-24	29.
13	Ryan Dunn		10:03	0-1	0-1	0-0	0	1	1	1	0	0	0	0	2	0	0	7	FT%	12-16	75.
Tear	n		_		_		0	2	2	1		0		0					Dead	Ball Rebo	ounds:
	ils			19-52			7	28	35		12	57	14	6	6	2	1	2			

2-16 7 28 35 14 12 57 14 6 6 2 1 2 Technical Fouls::NONE

								ecnnic	ai rouis	5
	UND	UVA	Points from		UVA	Dealerd		unio d C		1
Biggest lead	2 (2 nd 18:09)	9 (1 st 4:24)	Turnovers	4	3	Period	1st	2nd	TOT	
Best Scoring Run	8(2 nd 18:09)	7(1st 4:24)	Paint	22	14				-	
Lead Changes	8		Second Chance	4	3	UND	25	30	55	
Times Tied	5		Fast Breaks	6	0	UVA	29	28	57	
Time with Lead	01:45	33:40	Bench	19	3	UVA	29	28	5/	

NC	AA.				02/2		orth	Car	sketbal rolina n at the -23 Me	Joy	Not	nter, N)ame		Ind.						Game Du Attend	me: 9:00 i uration: 1 dance: 8,1
lorth	Carolina - 63		Re	cord: 1	7-11 (9-	8)										Offic	als:	Bill Cov	ington,	Jr., Jetter	y Clark, I	ony Chiaz
	Name		Min	FG M-A	3P M-A	FT M-A	R		unds TOT		ouls F FD	ΤР	AS	то	ST	Blo	BA	+/-		Shootin FG%	ng By Pe 5-27	eriod 18.5%
5	Armando Bacot	F	33.04	7-15	0-0	2-5	6	5	11	2		16	1	1	1	1	1	-2		3PT%	0-11	0.09
32	Pete Nance	F	32:48	3-12	0-3	5-5	5		10	2	4	11	5	1	0	0	0	7		FT%	9-11	81.89
1	Leaky Black	G	38:54	2-11	0-3	2-2	6		11	2	1	6	1	0	0	1	2	1	2nd	FG%	18-42	42.93
2	Caleb Love	G	32:32	5-11	2-6	4-4	1	4	5	1	4	16	0	3	2	0	0	5	-	3PT%	2-12	16.79
4	RJ Davis	G	33:12	5-10	0-4	2-2	0	8	8	4	3	12	1	1	2	0	0	8		FT%	6-7	85.79
14	Puff Johnson		12:42	1-5	0-4	0-0	0	0	0	3	0	2	0	1	0	0	0	4	GM	FG%	23-69	33.35
11	D'Marco Dunn		09:23	0-4	0-3	0-0	0	2	2	0	0	0	0	1	0	1	0	-2	-	3PT%	2-23	8.79
0	Seth Trimble		04:17	0-0	0-0	0-0	0	0	0	2	0	0	0	0	0	0	0	-2		FT%	15-18	83.39
13	Jalen Washington		01:19	0-1	0-0	0-0	0	0	0	0	0	0	0	0	0	0	0	2	_	Dead	Ball Rebo	ounds: 1.
24	Tyler Nickel		01:49	0-0	0-0	0-0	0	0	0	0	0	0	0	0	0	0	0	-1				
l ear	n						5	0	5			0		1								
fota	lls			23-69	2-23	15-1	8 23	3 29	52	16	5 16	63	8	9	5	3	3	4				
													Т	echr	nical	Foul	s::N	ONE				
lotre	Dame - 59		Re	FG	0-18 (2- 3P	15) FT	Pol	bour	do	Foi	مار	-	-			Blo	aka		_	Shootin	ng By Pe	oriod
NO	Name		Min	M-A	M-A	M-A	OR				FD	TP	AS	то	ST	BS	BA	+/-		FG%	10-32	31.39
2	Ven-Allen Lubin	F	17:39	1-1	0-0	0-0	0	5		3	0	2	0	0	0	1	0	7		3PT%	5-16	31.35
14	Nate Laszewski	F	32:31	1-5	0-3	2-2	0	9		4	6	4	1	1	1	1	0	-20		FT%	2-3	66.79
5	Cormac Ryan	G	37:59	6-18		0-0	2	5		2	0	14	3	3	2	0	1	-3	ond	FG%	13-26	50.05
10	Marcus Hammon		16:39	3-5	1-2	2-2	0	1		1	2	9	0	2	1	1	0	1	2	3PT%	2-7	28.69
23	Dane Goodwin	G	36:48	3-6	1-2	0-0	1	2		1	3	7	2	1	0	0	0	0		FT%	4-6	66.79
1	JJ Starling		19:44	4-9	0-1	2-4	0	1		3	2	10	0	2	0	0	2	-12	GM	FG%	23-58	39.75
3	Trev Wertz		34:07	5-14	3-7	0-1	1	2		1	3	13	3	0	0	0	0	7		3PT%	7-23	30.49
25	Matt Zona		04:33	0-0	0.0	0-0	1	0	1	1	0	0	1	0	0	0	0	0		FT%	6-9	66.79
Tear	n					1.0.0	3	0	3	-		0		0	-				-		Ball Rebo	
Fota	lls			23-58	3 7-23	6-9	8	25	33	16	16	59	10	9	4	3	3	-4				
													Te	echr	nical	Foul	s::N	ONE				
		UNC	UND		Points			UNC			_											
	est lead 6 (1	st 12:48) 8	3 (1 st 1:4		urnov			11	9	U	Per	iod b	by Pe									
Bigg	- (^{id} 15:30) 1		~	Paint	ers		34	26			_	1st	2n	d	TOT	-					
					Second	Cho		23	9		UN	IC	19	44	1	63						
Bes	d Changes	10		12	second																	
Best		10 3			ast Br		nce	9	4		UN		27	32		59	1					

NORTH CAROLINA, 63

NOTRE DAME, 59

2022-23 NOTRE DAME MEN'S BASKETBALL

NOTRE DAME, 58 WAKE FOREST, 66

Feb. 25, 2023 LJVM Coliseum (Winston-Salem, NC)

						0	fficia	l Roel	ethall	Box	Scon	e - Fi	nal								Game Tir	me: 7:00
									ne at												Game Du	
NC	24					02/			A Colisi 23 Mer				lem								Attenu	ance. 5,
	8							2022-	23 Men	's Bas	skelb	all					Of	ficials:	Lee	Cassell, Ra	wmie Stvor	ns. AJ D
lotre	Dame - 58		Re	cord: 10	0-19 (2-	16)																
				FG	3P	FT	Re	bou	nds	Fou	IIS .	ΤР	AS	то	ST	Blo	cks	+/-		Shooti	ng By Pe	eriod
	Name		Min	M-A	M-A	M-A		DR	тот	PF	FD	11	AB	10	31	BS	BA	+/-	15	t FG%	12-25	48.0
	Ven-Allen Lub			9-13	0-1	1-1	2	6	8	2		19	0	1	1	3	3	-8		3PT%	5-11	45.5
	Nate Laszews	ski F	34:56	2-7	1-4	3-4	0	6	6	2	3	8	0	3	1	1	0	-2		FT%	7-8	87.5
	Trey Wertz	G		3-10	2-5	4-4	0	6	6	3		12	5	3	1	0	2	-10	2 ⁿ	nd FG%	9-28	32.1
	Cormac Ryan			4-12	1-7	3-5	0	4	4	5		12	2	1	4	1	0	-1		3PT%	0-9	0.0
	Dane Goodwi	in G		2-9	1-3	0-0	3	3	6	3	1	5	2	1	0	1	1	-8		FT%	4-6	66.7
	Matt Zona		15:42	1-2	0-0	0-0	0	2	2	3	4	2	0	1	0	1	0	-8	GI	M FG%	21-53	39.6
24	Robby Carmo	ody	03:11	0-0	0-0	0-0	0	0	0	3	0	0	0	0	0	0	0	-3		3PT%	5-20	25.0
Tean	n						0	0	0			0		1						FT%	11-14	78.6
Total	ls			21-53	5-20	11-14	5	27	32	21	18	58	9	11	7	7	6	-8		Dead	Ball Rebo	unds: 2
	Forest - 66		Re	cord: 18	B-11 (10	H8)							Те	chni	ical	Fou	ls::N	ONE				
Vake				FG	3P	FT	1		unds	Fo		ТР			cal ST	Blo	ocks				ng By Pe	
Vake NO.	Name		Min	FG M-A	3P M-A	FT M-A	OF	RDR	тот	PF	FD		AS	то	ST	Blo	DCKS BA	+/-	1 ⁵	t FG%	12-28	42.9
Wake NO. 11	Name Andrew Carr	F	Min 34:32	FG M-A 3-8	3P M-A 1-3	FT M-A 4-4	0F 3	R DR	тот 7	PF 5	FD 2	11	AS 0	то 3	ST	Blo BS 3	BA 1	+/- 6	1 ⁵	# FG% 3PT%	12-28 8-18	42.9 44.4
NO. 11 34	Name Andrew Carr Bobi Klintman	ı F	Min 34:32 35:12	FG M-A 3-8 4-12	3P M-A 1-3 2-6	FT M-A 4-4 0-0	0F 3 2	A DR	тот 7 12	PF 5	FD 2	11 10	AS 0 2	TO 3	ST	Blo BS 3 2	BA 1	+/- 6 5	Ĺ	fG% 3PT% FT%	12-28 8-18 7-11	42.9 44.4 63.6
NO. 11 34 33	Name Andrew Carr Bobi Klintman Matthew Mars	ı F sh C	Min 34:32 35:12 16:39	FG M-A 3-8 4-12 3-3	3P M-A 1-3 2-6 0-0	FT M-A 4-4 0-0 1-4	0F 3 2 0	4 10 5	тот 7 12 5	PF 5 1 2	FD 2 0 6	11 10 7	AS 0 2 2	TO 3 1 0	ST 1 0 0	Blc BS 3 2 1	DCKS BA 1 1 0	+/- 6 5 6	Ĺ	FG% 3PT% FT%	12-28 8-18 7-11 9-31	42.9 44.4 63.6 29.0
NO. 11 34 33 1	Name Andrew Carr Bobi Klintman Matthew Mars Tyree Appleby	ı F sh C y G	Min 34:32 35:12 16:39 36:49	FG M-A 3-8 4-12	3P M-A 1-3 2-6	FT M-A 4-4 0-0	0F 3 2 0 0	4 10 5 0	тот 7 12	PF 5 1 2 4	FD 2 0 6 4	11 10	AS 0 2 2 6	TO 3 1 0 2	ST 1 0 4	Blo BS 3 2	DCKS BA 1 1 0 1	+/- 6 5 6 11	Ĺ	FG% 3PT% FT% FT% FG% 3PT%	12-28 8-18 7-11 9-31 4-15	42.9 44.4 63.6 29.0 26.7
NO. 11 34 33 1 2	Name Andrew Carr Bobi Klintman Matthew Mars	ı F sh C y G Ireth G	Min 34:32 35:12 16:39 36:49	FG M-A 3-8 4-12 3-3 7-18	3P M-A 1-3 2-6 0-0 5-12	FT M-A 4-4 0-0 1-4 2-4	0F 3 2 0	4 10 5 0 5	тот 7 12 5 0	PF 5 1 2	FD 2 0 6	11 10 7 21	AS 0 2 2	TO 3 1 0	ST 1 0 0	Blc BS 3 2 1 0	DCKS BA 1 1 0	+/- 6 5 6	2"	4 FG% 3PT% FT% 4 FG% 3PT% FT%	12-28 8-18 7-11 9-31 4-15 5-8	42.9 44.4 63.6 29.0 26.7 62.5
NO. 11 34 33 1 2 4	Name Andrew Carr Bobi Klintman Matthew Mars Tyree Appleby Cameron Hild	ı F sh C y G Ireth G	Min 34:32 35:12 16:39 36:49 31:21	FG M-A 3-8 4-12 3-3 7-18 1-9	3P M-A 1-3 2-6 0-0 5-12 1-4	FT M-A 4-4 0-0 1-4 2-4 1-3	0F 3 2 0 0 2	A DR 4 10 5 0 5 0 0	тот 7 12 5 0 7	PF 5 1 2 4 2	FD 2 0 6 4 5	11 10 7 21 4	AS 0 2 2 6 0	TO 3 1 0 2 3	ST 1 0 4 0	Blc BS 3 2 1 0 0	DCks BA 1 1 0 1 3	+/- 6 5 6 11 1	2"	FG% 3PT% FT% FT% FG% 3PT%	12-28 8-18 7-11 9-31 4-15	42.9 44.4 63.6 29.0 26.7 62.5 35.6
NO. 11 34 33 1 2 4 25	Name Andrew Carr Bobi Klintman Matthew Mars Tyree Appleby Cameron Hild Daivien Williar	ı F sh C y G Ireth G	Min 34:32 35:12 16:39 36:49 31:21 25:32	FG M-A 3-8 4-12 3-3 7-18 1-9 1-4	3P M-A 1-3 2-6 0-0 5-12 1-4 1-4	FT M-A 4-4 0-0 1-4 2-4 1-3 2-2	0F 3 2 0 0 2 1	A DR 4 10 5 0 5 0 0	тот 7 12 5 0 7 1	PF 5 1 2 4 2 1	FD 2 0 6 4 5 3	11 10 7 21 4 5	AS 0 2 2 6 0 1	TO 3 1 0 2 3 1	ST 1 0 4 0 0	Bk BS 3 2 1 0 0 0	DCks BA 1 1 0 1 3 0	+/- 6 5 6 11 1 5	2"	* FG% 3PT% FT% ** FG% 3PT% FT% M FG%	12-28 8-18 7-11 9-31 4-15 5-8 21-59	42.9 44.4 63.6 29.0 26.7 62.5 35.6 36.4
NO. 11 34 33 1 2 4 25	Name Andrew Carr Bobi Klintman Matthew Mars Tyree Appleby Cameron Hild Daivien Williar Zach Keller Lucas Taylor	ı F sh C y G Ireth G	Min 34:32 35:12 16:39 36:49 31:21 25:32 01:50	FG M-A 3-8 4-12 3-3 7-18 1-9 1-4 0-0	3P M-A 1-3 2-6 0-0 5-12 1-4 1-4 1-4 0-0	FT M-A 4-4 0-0 1-4 2-4 1-3 2-2 2-2	0F 3 2 0 2 1 1	R DR 4 10 5 0 5 0 0 1	тот 7 12 5 0 7 1 1	PF 5 1 2 4 2 1 2	FD 2 0 6 4 5 3 1	11 10 7 21 4 5 2	AS 0 2 2 6 0 1 0	TO 3 1 0 2 3 1 0	ST 1 0 4 0 0 0	Blc BS 3 2 1 0 0 0 0	DCks BA 1 1 0 1 3 0 0	+/- 6 5 6 11 1 5 -3	2"	FG% 3PT% FT% FG% 3PT% FT% MFG% 3PT% FT%	12-28 8-18 7-11 9-31 4-15 5-8 21-59 12-33	42.9 44.4 63.6 29.0 26.7 62.5 35.6 36.4 63.2
NO. 11 34 33 1 2 4 25 0	Name Andrew Carr Bobi Klintman Matthew Mars Tyree Appleby Cameron Hild Daivien Williar Zach Keller Lucas Taylor n	ı F sh C y G Ireth G	Min 34:32 35:12 16:39 36:49 31:21 25:32 01:50	FG M-A 3-8 4-12 3-3 7-18 1-9 1-4 0-0	3P M-A 1-3 2-6 0-0 5-12 1-4 1-4 1-4 0-0	FT M-A 4-4 0-0 1-4 2-4 1-3 2-2 2-2 2-2 0-0	0F 3 2 0 2 1 1 1 5	R DR 4 10 5 0 5 0 0 1 2	тот 7 12 5 0 7 1 1 1 2	PF 5 1 2 4 2 1 2	FD 2 0 6 4 5 3 1 0	11 10 7 21 4 5 2 6	AS 0 2 2 6 0 1 0	TO 3 1 0 2 3 1 0 2	ST 1 0 4 0 0 0	Blc BS 3 2 1 0 0 0 0	DCks BA 1 1 0 1 3 0 0	+/- 6 5 6 11 1 5 -3	2"	FG% 3PT% FT% FG% 3PT% FT% MFG% 3PT% FT%	12-28 8-18 7-11 9-31 4-15 5-8 21-59 12-33 12-19	42.9 44.4 63.6 29.0 26.7 62.5 35.6 36.4 63.2
Vake 11 34 33 1 2 4 25 0 Tean	Name Andrew Carr Bobi Klintman Matthew Mars Tyree Appleby Cameron Hild Daivien Williar Zach Keller Lucas Taylor n	ı F sh C y G Ireth G	Min 34:32 35:12 16:39 36:49 31:21 25:32 01:50	FG M-A 3-8 4-12 3-3 7-18 1-9 1-4 0-0 2-5	3P M-A 1-3 2-6 0-0 5-12 1-4 1-4 1-4 0-0 2-4	FT M-A 4-4 0-0 1-4 2-4 1-3 2-2 2-2 2-2 0-0	0F 3 2 0 2 1 1 1 5	R DR 4 10 5 0 5 0 0 1 2	TOT 7 12 5 0 7 1 1 2 7	PF 5 1 2 4 2 1 2 1	FD 2 0 6 4 5 3 1 0	11 10 7 21 4 5 2 6 0	AS 0 2 2 6 0 1 0 2 13	TO 3 1 0 2 3 1 0 2 1 1 13	ST 1 0 4 0 0 1 1 6	Blc BS 3 2 1 0 0 0 0 0 0 0	DCks BA 1 1 0 1 3 0 0 1	+/- 6 5 6 11 1 5 -3 9	2"	FG% 3PT% FT% FG% 3PT% FT% MFG% 3PT% FT%	12-28 8-18 7-11 9-31 4-15 5-8 21-59 12-33 12-19	42.9 44.4 63.6 29.0 26.7 62.5 35.6 35.6 36.4 63.2
Vake 11 34 33 1 2 4 25 0 Tean	Name Andrew Carr Bobi Klintman Matthew Mars Tyree Appleby Cameron Hild Daivien Williar Zach Keller Lucas Taylor n	ı F sh C y G Ireth G	Min 34:32 35:12 16:39 36:49 31:21 25:32 01:50	FG M-A 3-8 4-12 3-3 7-18 1-9 1-4 0-0 2-5 21-59	3P M-A 1-3 2-6 0-0 5-12 1-4 1-4 1-4 0-0 2-4 12-33	FT M-A 4-4 0-0 1-4 2-4 1-3 2-2 2-2 2-2 0-0 12-19	0F 3 2 0 2 1 1 1 5	R DR 4 10 5 0 5 0 0 1 2 5 27	TOT 7 12 5 0 7 1 1 2 7 42	PF 5 1 2 4 2 1 2 1 1 8	FD 2 0 6 4 5 3 1 0 21	11 10 7 21 4 5 2 6 0 66	AS 0 2 2 6 0 1 0 2 13 Te	TO 3 1 0 2 3 1 0 2 1 1 13 chni	ST 1 0 4 0 0 1 6 ical	Blc BS 3 2 1 0 0 0 0 0 0 6 Foul	DCks BA 1 1 1 0 1 3 0 0 1 7 7 Is::N	+/- 6 5 6 11 1 5 -3 9	2"	FG% 3PT% FT% FG% 3PT% FT% MFG% 3PT% FT%	12-28 8-18 7-11 9-31 4-15 5-8 21-59 12-33 12-19	42.9 44.4 63.6 29.0 26.7 62.5 35.6 35.6 36.4 63.2
NO. 11 34 33 1 2 4 25 0 Tean Tota	Name Andrew Carr Bobi Klintman Matthew Mars Tyree Appleby Cameron Hild Daivien Williar Zach Keller Lucas Taylor n	sh C y G ireth G mson	Min 34:32 35:12 16:39 36:49 31:21 25:32 01:50 18:05	FG M-A 3-8 4-12 3-3 7-18 1-9 1-4 0-0 2-5 21-59	3P M-A 1-3 2-6 0-0 5-12 1-4 1-4 0-0 2-4 12-33 Points	FT M-A 4-4 0-0 1-4 2-4 1-3 2-2 2-2 2-2 0-0 12-19	0F 3 2 0 2 1 1 1 5	R DR 4 4 5 0 5 0 0 0 1 2 5 27	TOT 7 12 5 0 7 1 1 2 7 42 WF	PF 5 1 2 4 2 1 2 1 1 8	FD 2 0 6 4 5 3 1 0 21	11 10 7 21 4 5 2 6 0 66	AS 0 2 2 6 0 1 0 2 13 Te	TO 3 1 0 2 3 1 0 2 1 1 13 chni eriod	ST 1 0 4 0 0 1 6 ical d Sc	Blc BS 3 2 1 0 0 0 0 0 0 0 6 Fou	00000000000000000000000000000000000000	+/- 6 5 6 11 1 5 -3 9	2"	FG% 3PT% FT% FG% 3PT% FT% MFG% 3PT% FT%	12-28 8-18 7-11 9-31 4-15 5-8 21-59 12-33 12-19	42.9 44.4 63.6 29.0 26.7 62.5 35.6 35.6 36.4 63.2
No. 11 34 33 1 2 4 25 0 Tean Tota Bigg	Name Andrew Carr Bobi Klintman Matthew Mars Tyree Appleby Cameron Hild Daivien Willian Zach Keller Lucas Taylor m Is	h F sh C y G ireth G mson 7 (1 st 13:50) 1	Min 34:32 35:12 16:39 36:49 31:21 25:32 01:50 18:05 WFU	FG M-A 3-8 4-12 3-3 7-18 1-9 1-4 0-0 2-5 21-59 J 7:26)	3P M-A 1-3 2-6 0-0 5-12 1-4 1-4 0-0 2-4 12-33 Points Turno	FT M-A 4-4 0-0 1-4 2-4 1-3 2-2 2-2 2-2 0-0 12-19	0F 3 2 0 2 1 1 1 5	R DR 4 10 5 0 0 1 2 5 27 UNI	TOT 7 12 5 0 7 1 1 2 7 42 0 WF 4	PF 5 1 2 4 2 1 2 1 2 1 1 8	FD 2 0 6 4 5 3 1 0 21	11 10 7 21 4 5 2 6 0 66	AS 0 2 2 6 0 1 0 2 13 Te	TO 3 1 0 2 3 1 0 2 1 1 13 chni	ST 1 0 4 0 0 1 6 ical d Sc	Blc BS 3 2 1 0 0 0 0 0 0 6 Foul	00000000000000000000000000000000000000	+/- 6 5 6 11 1 5 -3 9	2"	FG% 3PT% FT% FG% 3PT% FT% MFG% 3PT% FT%	12-28 8-18 7-11 9-31 4-15 5-8 21-59 12-33 12-19	42.9 44.4 63.6 29.0 26.7 62.5 35.6 36.4 63.2
NO. 11 34 33 1 2 4 25 0 Tean Tota Bigg Best	Name Andrew Carr Bobi Klintman Matthew Mars Tyree Appleby Cameron Hild Daivien Williar Zach Keller Lucas Taylor n Is est lead Scoring Run	h F sh C y G ireth G mson 7 (1 st 13:50) 1	Min 34:32 35:12 16:39 36:49 31:21 25:32 01:50 18:05 WFU 4 (2 nd 8(1 st 5:	FG M-A 3-8 4-12 3-3 7-18 1-9 1-4 0-0 2-5 21-59 21-59 J 7:26) 02)	3P M-A 1-3 2-6 0-0 5-12 1-4 1-4 1-4 0-0 2-4 12-33 Points Turno Paint	FT M-A 4-4 0-0 1-4 2-4 1-3 2-2 2-2 2-2 0-0 12-19	0F 3 2 0 0 2 1 1 1 5 5	R DR 4 4 5 0 5 0 0 0 1 2 5 27	TOT 7 12 5 0 7 1 1 2 7 42 WF	PF 5 1 2 4 2 1 2 1 2 1 1 8	FD 2 0 6 4 5 3 1 0 21	11 10 7 21 4 5 2 6 0 66 66	AS 0 2 2 6 0 1 0 2 13 Te	TO 3 1 0 2 3 1 0 2 1 1 13 chni eriod	ST 1 0 4 0 0 1 6 ical d So id	Blc BS 3 2 1 0 0 0 0 0 0 0 6 Fou	00000000000000000000000000000000000000	+/- 6 5 6 11 1 5 -3 9	2"	FG% 3PT% FT% FG% 3PT% FT% MFG% 3PT% FT%	12-28 8-18 7-11 9-31 4-15 5-8 21-59 12-33 12-19	42.9 44.4 63.6 29.0 26.7 62.5 35.6 35.6 36.4 63.2
NO. 11 34 33 1 2 4 25 0 Tean Tota Bigg Best Lead	Name Andrew Carr Bobi Klintman Matthew Mars Tyree Appleby Cameron Hild Daivien Willian Zach Keller Lucas Taylor m Is	UND 7 (1 st 13:50) 8(1 st 13:50)	Min 34:32 35:12 16:39 36:49 31:21 25:32 01:50 18:05 WFU 4 (2 nd 8(1 st 5:	FG M-A 3-8 4-12 3-3 7-18 1-9 1-4 0-0 2-5 21-59 21-59 J 7:26) 02)	3P M-A 1-3 2-6 0-0 5-12 1-4 1-4 1-4 0-0 2-4 12-33 Points Turno Paint	FT M-A 4-4 0-0 1-4 2-4 1-3 2-2 2-2 0-0 12-19 5 from vers	0F 3 2 0 0 2 1 1 1 5 5	R DR 4 10 5 0 0 1 2 5 27 UNI 15 24	TOT 7 12 5 0 7 1 1 2 7 42 WF 4 4 1 6	PF 5 1 2 4 2 1 2 1 2 1 1 8	FD 2 0 6 4 5 3 1 0 21 21	11 10 7 21 4 5 2 6 0 66 66	AS 0 2 2 6 0 1 0 2 13 Te by P 1st	TO 3 1 0 2 3 1 0 2 1 1 3 chni erioc 2n 2n	ST 1 0 4 0 0 1 6 ical d Sc id Sc 2	Blc BS 3 2 1 0 0 0 0 0 0 0 5 6 Fou	00000000000000000000000000000000000000	+/- 6 5 6 11 1 5 -3 9	2"	FG% 3PT% FT% FG% 3PT% FT% MFG% 3PT% FT%	12-28 8-18 7-11 9-31 4-15 5-8 21-59 12-33 12-19	42.9 44.4 63.6 29.0 26.7 62.5 35.6 35.6 36.4 63.2

30 PITT

NOTRE DAME

March, 1, 2023 Purcell Pavilion (South Bend, IN)

GAME





GAME

NOTRE DAME

CLEMSON

March 4, 2023 Littlejohn Arena (Clemson, SC)

31

GAME

March 7, 2023 Greensboro Coliseum (Greensboro, NC)

GAME

29

NOTRE DAME GAME BY GAME COMPARISON

				Total		3-Point	ers	Free th	rows		Reb	ounds								
Opponent	Date	Score		FG-FGA	PCT	3FG-3FGA	РСТ	FT-FTA	РСТ	OFF	DEF	тот	AVG	PF	Α	то	BLK	STL	PTS	AVG
Radford	11/10/2022	79-76	W	25-48	.521	8-22	.364	21-25	.840	6	26	32	32.0	15	11	10	1	3	79	79.0
Youngstown St.	11/13/2022	88-81	W	33-55	.600	8-15	.533	14-15	.933	7	25	32	32.0	11	11	14	3	4	88	83.5
Southern Ind.	11/16/2022	82-70	W	25-53	.472	9-26	.346	23-28	.821	5	30	35	33.0	14	12	10	4	3	82	83.0
Lipscomb	11/18/2022	66-65	W	25-56	.446	12-30	.400	4-5	.800	5	19	24	30.8	6	11	7	3	5	66	78.8
Bowling Green	11/22/2022	82-66	W	31-56	.554	7-20	.350	13-16	.813	3	28	31	30.8	8	16	5	4	7	82	79.4
vs St. Bonaventure	11/25/2022	51-63	L	19-55	.345	2-17	.118	11-15	.733	9	23	32	31.0	12	6	9	2	5	51	74.7
Michigan St.	11/30/2022	70-52	W	27-54	.500	11-26	.423	5-8	.625	4	26	30	30.9	12	13	6	3	2	70	74.0
Syracuse	12/03/2022	61-62	L	23-60	.383	11-33	.333	4-5	.800	12	25	37	31.6	6	15	10	3	4	61	72.4
Boston U.	12/07/2022	81-75	W	26-53	.491	9-17	.529	20-24	.833	5	26	31	31.6	16	13	8	6	8	81	73.3
Marquette	12/11/2022	64-79	L	23-55	.418	10-25	.400	8-12	.667	9	23	32	31.6	16	13	10	4	1	64	72.4
vs Georgia	12/18/2022	62-77	L	23-54	.426	11-23	.478	5-6	.833	5	20	25	31.0	18	12	15	4	7	62	71.5
at Florida St.	12/21/2022	72-73	L	28-55	.509	9-19	.474	7-9	.778	5	23	28	30.8	9	12	7	2	2	72	71.5
Jacksonville	12/27/2022	59-43	W	25-62	.403	7-27	.259	2-4	.500	6	26	32	30.8	8	13	7	4	7	59	70.5
Miami (FL)	12/30/2022	65-76	L	25-56	.446	9-24	.375	6-7	.857	8	23	31	30.9	15	11	17	4	2	65	70.1
at Boston College	01/03/2023	63-70	L	24-60	.400	10-29	.345	5-10	.500	6	22	28	30.7	17	10	5	1	5	63	69.7
at North Carolina	01/07/2023	64-81	L	25-60	.417	7-18	.389	7-14	.500	7	25	32	30.8	16	11	8	1	5	64	69.3
Georgia Tech	01/10/2023	73-72	Wot	25-59	.424	9-24	.375	14-19	.737	7	26	33	30.9	15	12	14	6	7	73	69.5
at Syracuse	01/14/2023	73-78	L	27-59	.458	15-38	.395	4-5	.800	8	21	29	30.8	19	21	5	3	3	73	69.7
Florida St.	01/17/2023	71-84	L	26-67	.388	9-32	.281	10-14	.714	8	21	29	30.7	18	10	4	0	7	71	69.8
Boston College	01/21/2023	72-84	L	23-53	.434	12-31	.387	14-22	.636	7	18	25	30.4	14	13	12	1	10	72	69.9
at NC State	01/24/2023	82-85	L	28-54	.519	9-21	.429	17-21	.810	8	33	41	30.9	18	11	15	2	1	82	70.5
Louisville	01/28/2023	76-62	W	29-64	.453	10-28	.357	8-10	.800	8	23	31	30.9	13	16	3	0	5	76	70.7
Wake Forest	02/04/2023	64-81	L	27-71	.380	4-21	.190	6-10	.600	10	23	33	31.0	12	10	4	2	6	64	70.4
at Georgia Tech	02/08/2023	68-70	L	23-56	.411	8-24	.333	14-15	.933	5	27	32	31.0	14	11	7	2	4	68	70.3
Virginia Tech	02/11/2023	87-93	L	34-62	.548	13-30	.433	6-7	.857	6	20	26	30.8	19	14	6	1	1	87	71.0
at Duke	02/14/2023	64-68	L	26-61	.426	6-21	.286	6-8	.750	8	26	34	31.0	12	6	10	5	6	64	70.7
at Virginia	02/18/2023	55-57	L	20-51	.392	7-26	.269	8-10	.800	3	27	30	30.9	12	11	8	1	4	55	70.1
North Carolina	02/22/2023	59-63	L	23-58	.397	7-23	.304	6-9	.667	8	25	33	31.0	16	10	9	3	4	59	69.8
at Wake Forest	02/25/2023	58-66	L	21-53	.396	5-20	.250	11-14	.786	5	27	32	31.0	21	9	11	7	7	58	69.3
Total		2011		739-1660	.445	254-710	.358	279-367	.760	193	707	900	31.0	402	344	256	82	135	2011	69.3
Opponents		2072		772-1690	.457	204-603	.338	324-422	.768	256	775	1031	35.6	411	400	261	91	140	2072	71.4

Notre Dame Averages

Games Played	Points/ game	FG Pct	3FG Pct	FT Pct	Rebounds/ game	Assists/ game	Turnovers/ game	Assist/Turnover ratio	Steals/ game	Blocks/ game
29	69.3	44.5	35.8	76.0	31.0	11.9	8.8	1.3	4.7	2.8

OPPONENT GAME BY GAME COMPARISON

				Total		3-Pointe	ers	Free th	rows		Reb	ounds								
Opponent	Date	Score		FG-FGA	РСТ	3FG-3FGA	РСТ	FT-FTA	РСТ	OFF	DEF	тот	AVG	PF	Α	то	BLK	STL	PTS	AVG
Radford	11/10/2022	79-76	W	30-65	.462	8-20	.400	8-12	.667	10	19	29	29.0	21	12	6	1	6	76	76.0
Youngstown St.	11/13/2022	88-81	W	33-65	.508	7-22	.318	8-10	.800	8	16	24	26.5	17	14	9	4	6	81	78.5
Southern Ind.	11/16/2022	82-70	W	26-63	.413	7-21	.333	11-15	.733	8	27	35	29.3	21	14	7	0	7	70	75.7
Lipscomb	11/18/2022	66-65	W	29-53	.547	6-13	.462	1-1	1.000	5	27	32	30.0	10	13	10	2	3	65	73.0
Bowling Green	11/22/2022	82-66	W	26-60	.433	6-21	.286	8-9	.889	6	24	30	30.0	13	8	8	3	3	66	71.6
vs St. Bonaventure	11/25/2022	51-63	L	22-54	.407	10-24	.417	9-10	.900	9	29	38	31.3	14	15	11	2	3	63	70.2
Michigan St.	11/30/2022	70-52	W	21-54	.389	4-12	.333	6-6	1.000	3	26	29	31.0	12	8	8	2	4	52	67.6
Syracuse	12/03/2022	61-62	L	28-58	.483	3-18	.167	3-4	.750	5	25	30	30.9	9	14	4	0	7	62	66.9
Boston U.	12/07/2022	81-75	W	26-59	.441	12-29	.414	11-16	.688	10	25	35	31.3	19	15	11	2	5	75	67.8
Marquette	12/11/2022	64-79	L	32-67	.478	6-23	.261	9-13	.692	15	26	41	32.3	12	13	3	3	3	79	68.9
vs Georgia	12/18/2022	62-77	L	27-54	.500	4-17	.235	19-22	.864	8	27	35	32.5	11	14	14	3	8	77	69.6
at Florida St.	12/21/2022	72-73	L	27-57	.474	7-22	.318	12-14	.857	7	22	29	32.3	9	15	5	1	5	73	69.9
Jacksonville	12/27/2022	59-43	W	17-49	.347	4-15	.267	5-6	.833	6	33	39	32.8	11	6	17	4	5	43	67.8
Miami (FL)	12/30/2022	65-76	L	29-57	.509	5-17	.294	13-20	.650	9	23	32	32.7	11	10	9	3	11	76	68.4
at Boston College	01/03/2023	63-70	L	28-54	.519	2-12	.167	12-19	.632	8	33	41	33.3	12	17	9	3	1	70	68.5
at North Carolina	01/07/2023	64-81	L	31-65	.477	8-19	.421	11-19	.579	13	32	45	34.0	15	19	8	6	7	81	69.3
Georgia Tech	01/10/2023	73-72	Wot	27-66	.409	8-27	.296	10-12	.833	14	28	42	34.5	18	14	14	5	7	72	69.5
at Syracuse	01/14/2023	73-78	L	28-55	.509	8-19	.421	14-18	.778	10	25	35	34.5	10	20	6	6	1	78	69.9
Florida St.	01/17/2023	71-84	L	27-53	.509	7-18	.389	23-29	.793	7	35	42	34.9	13	14	12	6	0	84	70.7
Boston College	01/21/2023	72-84	L	29-51	.569	11-19	.579	15-17	.882	4	26	30	34.7	20	20	12	3	8	84	71.4
at NC State	01/24/2023	82-85	L	28-68	.412	6-20	.300	23-27	.852	11	21	32	34.5	19	13	2	5	9	85	72.0
Louisville	01/28/2023	76-62	W	25-54	.463	8-23	.348	4-7	.571	7	27	34	34.5	14	13	12	3	2	62	71.5
Wake Forest	02/04/2023	64-81	L	29-55	.527	14-30	.467	9-11	.818	4	37	41	34.8	15	14	14	6	1	81	72.0
at Georgia Tech	02/08/2023	68-70	L	27-60	.450	8-21	.381	8-12	.667	8	28	36	34.8	14	15	9	3	3	70	71.9
Virginia Tech	02/11/2023	87-93	L	32-56	.571	9-21	.429	20-25	.800	7	22	29	34.6	13	19	5	1	3	93	72.7
at Duke	02/14/2023	64-68	L	25-58	.431	5-20	.250	13-15	.867	9	28	37	34.7	10	16	8	3	5	68	72.5
at Virginia	02/18/2023	55-57	L	19-52	.365	7-24	.292	12-16	.750	7	28	35	34.7	14	14	6	2	6	57	72.0
North Carolina	02/22/2023	59-63	L	23-69	.333	2-23	.087	15-18	.833	23	29	52	35.3	16	8	9	3	5	63	71.6
at Wake Forest	02/25/2023	58-66	L	21-59	.356	12-33	.364	12-19	.632	15	27	42	35.6	18	13	13	6	6	66	71.4
Total		2072		772-1690	.457	204-603	.338	324-422	.768	256	775	1031	35.6	411	400	261	91	140	2072	71.4
Notre Dame		2011		739-1660	.445	254-710	.358	279-367	.760	193	707	900	31.0	402	344	256	82	135	2011	69.3

Opponents Averages

Games Played	Points/ game	FG Pct	3FG Pct	FT Pct	Rebounds/ game	Assists/ game	Turnovers/ game	Assist/Turnover ratio	Steals/ game	Blocks/ game
29	71.4	45.7	33.8	76.8	35.6	13.8	9.0	1.5	4.8	3.1



2022-23 Notre Dame Men's Basketball Combined Team Statistics All games

Page 1/1 as of Feb 26, 2023

Game Records					Score by Periods				
Record	Overall	Home	Away	Neutral	Team	1st	2nd	ОТ	тот
ALL GAMES	10-19	10-8	0-9	0-2	Notre Dame	990	1013	0	2011
CONFERENCE	2-16	2-7	0-9	0-0				0	
NON-CONFERENCE	8-3	8-1	0-0	0-2	Opponents	951	1114	7	2072

Теа	m Box Score																					
No	Player				Total		3-Poir	nt	F-Thre	w		Reb	ounds									
NO.	Player	GP-GS	MIN	AVG	FG-FGA	FG%	3FG-3FGA	3FG%	FT-FTA	FT%	OFF	DEF	тот	AVG	PF	DQ	Α	то	BLK	STL	PTS	AVG
14	LASZEWSKI, Nate	29-29	993:24	34.3	134-259	.517	54-133	.406	86-99	.869	24	183	207	7.1	71	1	40	37	19	12	408	14.1
23	GOODWIN, Dane	29-27	1038:29	35.8	132-299	.441	42-109	.385	33-40	.825	33	116	149	5.1	59	1	62	28	8	25	339	11.7
5	RYAN, Cormac	29-29	981:12	33.8	114-279	.409	57-158	.361	51-64	.797	21	98	119	4.1	64	1	73	40	13	37	336	11.6
1	STARLING, JJ	28-24	830:52	29.7	125-297	.421	26-87	.299	37-58	.638	15	64	79	2.8	54	0	32	41	7	20	313	11.2
10	HAMMOND, Marcus	21-11	505:56	24.1	69-156	.442	31-80	.388	17-25	.680	8	47	55	2.6	36	0	32	21	6	9	186	8.9
3	WERTZ, Trey	29-19	883:28	30.5	84-222	.378	42-128	.328	33-44	.750	8	75	83	2.9	52	0	92	46	3	22	243	8.4
2	LUBIN, Ven-Allen	25-6	447:33	17.9	72-121	.595	1-11	.091	19-28	.679	42	71	113	4.5	40	0	10	20	23	8	164	6.6
25	ZONA, Matt	17-0	98:44	5.8	7-16	.438	1-4	.250	0-0	.000	6	13	19	1.1	15	0	2	5	2	1	15	0.9
13	CAMPBELL, Dom	9-0	28:51	3.2	2-9	.222	0-0	.000	2-4	.500	4	6	10	1.1	8	1	1	0	1	0	6	0.7
4	WADE, Alex	4-0	04:20	1.1	0-1	.000	0-0	.000	1-3	.333	0	0	0	0.0	0	0	0	1	0	0	1	0.3
12	SANDERS JR., Tony	4-0	04:27	1.1	0-0	.000	0-0	.000	0-2	.000	1	0	1	0.3	0	0	0	1	0	0	0	0.0
24	CARMODY, Robby	4-0	07:43	1.9	0-1	.000	0-0	.000	0-0	.000	0	0	0	0.0	3	0	0	0	0	1	0	0.0
Теа	im										31	34	65					16				
Tot	al	29	5825		739-1660	.445	254-710	.358	279-367	.760	193	707	900	31.0	402	4	344	256	82	135	2011	69.3
Op	ponents	29	5825		772-1690	.457	204-603	.338	324-422	.768	256	775	1031	35.6	411	5	400	261	91	140	2072	71.4

Team Statistics

Team Results

	ND	OPP	Date	Opponent		Score	Att.
Scoring	2011	2072	11/10/2022	Radford	W	79-76	4698
Points per game	69.3	71.4	11/13/2022	Youngstown St.	W	88-81	4940
Scoring margin	-2.1	-	11/16/2022	Southern Ind.	w	82-70	4433
Field goals-att	739-1660	772-1690	11/18/2022	Lipscomb	W	66-65	6552
Field goal pct	.445	.457	11/22/2022	Bowling Green	w	82-66	4863
3 point fg-att	254-710	204-603	11/25/2022	vs St. Bonaventure	L	51-63	5178
3-point FG pct	.358	.338	11/30/2022	Michigan St.	W	70-52	7854
3-pt FG made per game	8.8	7.0	12/03/2022	Syracuse	L	61-62	5702
Free throws-att	279-367	324-422	12/07/2022	Boston U.	W	81-75	4986
Free throw pct	.760	.768	12/11/2022	Marquette	L	64-79	7098
F-Throws made per game	9.6	11.2	12/18/2022	vs Georgia	L	62-77	3087
Rebounds	900	1031	12/21/2022	at Florida St.	L	72-73	6394
Rebounds per game	31.0	35.6	12/27/2022	Jacksonville	W	59-43	6151
Rebounding margin	-4.5	-	12/30/2022	Miami (FL)	L	65-76	6105
Assists	344	400	01/03/2023	at Boston College	L	63-70	4194
Assists per game	11.9	13.8	01/07/2023	at North Carolina	L	64-81	21750
Turnovers	256	261	01/10/2023	Georgia Tech	Wot	73-72	4502
Turnovers per game	8.8	9.0	01/14/2023	at Syracuse	L	73-78	20666
Turnover margin	+0.2	-	01/17/2023	Florida St.	L	71-84	6216
Assist/turnover ratio	1.3	1.5	01/21/2023	Boston College	L	72-84	6068
Steals	135	140	01/24/2023	at NC State	L	82-85	15144
Steals per game	4.7	4.8	01/28/2023	Louisville	W	76-62	6531
Blocks	82	91	02/04/2023	Wake Forest	L	64-81	6152
Blocks per game	2.8	3.1	02/08/2023	at Georgia Tech	L	68-70	4906
Winning streak	0	5.1	02/11/2023	Virginia Tech	L	87-93	6632
Home win streak	0		02/14/2023	at Duke	L	64-68	9314
Attendance	107666	106496	02/18/2023	at Virginia	L	55-57	14230
Home games-Avg/Game	18-5981	9-11833	02/22/2023	North Carolina	L	59-63	8183
5 5	10-2901		02/25/2023	at Wake Forest	L	58-66	9898
Neutral site-Avg/Game	-	2-4133					



2022-23 Notre Dame Men's Basketball Combined Team Statistics In Conference games

Page 1/1 as of Feb 26, 2023

Game Records					Score by Periods				
Record	Overall	Home	Away	Neutral	Team	1st	2nd	ОТ	тот
ALL GAMES	2-16	2-7	0-9	0-0	Notre Dame	610	609	8	
CONFERENCE	2-16	2-7	0-9	0-0				0	1227
NON-CONFERENCE	0-0	0-0	0-0	0-0	Opponents	610	708	7	1325

Геа	m Box Score																					
No	Player				Tota		3-Poir	nt	F-Thre	ow		Rebo	ounds	6								
NO.	Flayer	GP-GS	MIN	AVG	FG-FGA	FG%	3FG-3FGA	3FG%	FT-FTA	FT%	OFF	DEF	тот	AVG	PF	DQ	Α	то	BLK	STL	PTS	AVG
14	LASZEWSKI, Nate	18-18	604:37	33.6	78-158	.494	35-87	.402	45-52	.865	15	105	120	6.7	51	1	25	24	12	10	236	13.1
23	GOODWIN, Dane	18-16	641:02	35.6	85-190	.447	25-70	.357	16-21	.762	27	77	104	5.8	36	0	41	17	3	18	211	11.7
5	RYAN, Cormac	18-18	610:33	33.9	72-189	.381	37-109	.339	23-32	.719	11	64	75	4.2	36	1	51	23	10	25	204	11.3
1	STARLING, JJ	17-13	466:39	27.4	69-167	.413	13-47	.277	19-30	.633	7	33	40	2.4	34	0	18	22	1	11	170	10.0
10	HAMMOND, Marcus	17-11	427:40	25.2	58-133	.436	26-70	.371	17-24	.708	7	38	45	2.6	31	0	25	15	4	7	159	9.4
3	WERTZ, Trey	18-8	510:26	28.4	44-130	.338	23-73	.315	18-25	.720	7	47	54	3.0	32	0	49	30	2	7	129	7.2
2	LUBIN, Ven-Allen	14-6	248:15	17.7	43-70	.614	0-3	.000	14-21	.667	28	35	63	4.5	21	0	3	10	11	3	100	7.1
13	CAMPBELL, Dom	4-0	19:24	4.9	2-8	.250	0-0	.000	1-2	.500	4	3	7	1.8	7	1	0	0	0	0	5	1.3
25	ZONA, Matt	11-0	88:32	8.0	6-14	.429	1-3	.333	0-0	.000	5	12	17	1.5	15	0	1	4	1	1	13	1.2
12	SANDERS JR., Tony	2-0	02:21	1.2	0-0	.000	0-0	.000	0-2	.000	1	0	1	0.5	0	0	0	0	0	0	0	0.0
4	WADE, Alex	1-0	00:51	0.9	0-0	.000	0-0	.000	0-0	.000	0	0	0	0.0	0	0	0	0	0	0	0	0.0
24	CARMODY, Robby	2-0	04:41	2.3	0-0	.000	0-0	.000	0-0	.000	0	0	0	0.0	3	0	0	0	0	1	0	0.0
Теа	m										17	21	38					10				
Tot	al	18	3625	- - - - - - - - - - - - - - - - - - -	457-1059	.432	160-462	.346	153-209	.732	129	435	564	31.3	266	3	213	155	44	83	1227	68.2
Op	ponents	18	3625		483-1047	.461	130-386	.337	229-302	.758	168	496	664	36.9	250	2	268	157	65	87	1325	73.6

Team Statistics

	ND	OPP
Scoring	1227	1325
Points per game	68.2	73.6
Scoring margin	-5.4	-
Field goals-att	457-1059	483-1047
Field goal pct	.432	.461
3 point fg-att	160-462	130-386
3-point FG pct	.346	.337
3-pt FG made per game	8.9	7.2
Free throws-att	153-209	229-302
Free throw pct	.732	.758
F-Throws made per game	8.5	12.7
Rebounds	564	664
Rebounds per game	31.3	36.9
Rebounding margin	-5.6	-
Assists	213	268
Assists per game	11.8	14.9
Turnovers	155	157
Turnovers per game	8.6	8.7
Turnover margin	+0.1	-
Assist/turnover ratio	1.4	1.7
Steals	83	87
Steals per game	4.6	4.8
Blocks	44	65
Blocks per game	2.4	3.6
Winning streak	0	-
Home win streak	0	-
Attendance	56091	106496
Home games-Avg/Game	9-6232	9-11833
Neutral site-Avg/Game	-	0-0

Team Results				
Date	Opponent		Score	Att.
12/03/2022	Syracuse	L	61-62	5702
12/21/2022	at Florida St.	L	72-73	6394
12/30/2022	Miami (FL)	L	65-76	6105
01/03/2023	at Boston College	L	63-70	4194
01/07/2023	at North Carolina	L	64-81	21750
01/10/2023	Georgia Tech	Wot	73-72	4502
01/14/2023	at Syracuse	L	73-78	20666
01/17/2023	Florida St.	L	71-84	6216
01/21/2023	Boston College	L	72-84	6068
01/24/2023	at NC State	L	82-85	15144
01/28/2023	Louisville	w	76-62	6531
02/04/2023	Wake Forest	L	64-81	6152
02/08/2023	at Georgia Tech	L	68-70	4906
02/11/2023	Virginia Tech	L	87-93	6632
02/14/2023	at Duke	L	64-68	9314
02/18/2023	at Virginia	L	55-57	14230
02/22/2023	North Carolina	L	59-63	8183
02/25/2023	at Wake Forest	L	58-66	9898



2022-23 Notre Dame Men's Basketball **Combined Team Statistics** Won games

Page 1/1 as of Jan 28, 2023

Game Records					Score by Periods				
Record	Overall	Home	Away	Neutral	Team	1st	2nd	ОТ	тот
ALL GAMES	10-0	10-0	0-0	0-0		371	277	0	756
CONFERENCE	2-0	2-0	0-0	0-0	Notre Dame	-	577	Ö	
NON-CONFERENCE	8-0	8-0	0-0	0-0	Opponents	288	367	7	662

Team Box Score

	Disver				Tota	al	3-Poir	nt	F-Thro	w		Reb	ounds	5								
NO.	Player	GP-GS	MIN	AVG	FG-FGA	FG%	3FG-3FGA	3FG%	FT-FTA	FT%	OFF	DEF	тот	AVG	PF	DQ	Α	то	BLK	STL	PTS	AVG
14	LASZEWSKI, Nate	10-10	363:47	36.4	48-86	.558	16-37	.432	40-46	.870	4	76	80	8.0	18	0	17	11	7	3	152	15.2
1	STARLING, JJ	10-9	336:19	33.6	58-119	.487	13-37	.351	19-26	.731	10	30	40	4.0	21	0	15	17	3	8	148	14.8
23	GOODWIN, Dane	10-10	373:35	37.4	51-109	.468	16-40	.400	21-24	.875	10	50	60	6.0	19	0	19	10	6	7	139	13.9
5	RYAN, Cormac	10-10	352:18	35.2	40-88	.455	18-46	.391	25-28	.893	9	28	37	3.7	25	0	27	13	5	16	123	12.3
3	WERTZ, Trey	10-9	336:29	33.6	39-86	.453	19-52	.365	11-16	.688	1	25	26	2.6	20	0	37	11	2	12	108	10.8
10	HAMMOND, Marcus	4-2	89:37	22.4	12-27	.444	7-16	.438	1-2	.500	0	6	6	1.5	3	0	4	4	2	3	32	8.0
2	LUBIN, Ven-Allen	8-0	141:12	17.7	21-37	.568	1-7	.143	5-7	.714	7	22	29	3.6	11	0	7	9	8	2	48	6.0
13	CAMPBELL, Dom	5-0	14:26	2.9	1-5	.200	0-0	.000	1-2	.500	2	4	6	1.2	0	0	1	0	0	0	3	0.6
25	ZONA, Matt	4-0	09:34	2.4	1-1	1.000	0-0	.000	0-0	.000	1	1	2	0.5	1	0	1	2	1	0	2	0.5
4	WADE, Alex	2-0	03:02	1.5	0-1	.000	0-0	.000	1-3	.333	0	0	0	0.0	0	0	0	1	0	0	1	0.5
12	SANDERS JR., Tony	1-0	01:38	1.6	0-0	.000	0-0	.000	0-0	.000	0	0	0	0.0	0	0	0	1	0	0	0	0.0
24	CARMODY, Robby	2-0	03:02	1.5	0-1	.000	0-0	.000	0-0	.000	0	0	0	0.0	0	0	0	0	0	0	0	0.0
Теа	m										12	13	25					5				
Tot	al	10	2025		271-560	.484	90-235	.383	124-154	.805	56	255	311	31.1	118	0	128	84	34	51	756	75.6
Op	ponents	10	2025		260-588	.442	70-203	.345	72-94	.766	77	252	329	32.9	156	2	117	102	26	48	662	66.2

Team Statistics

Те

	ND	OPP
Scoring	756	662
Points per game	75.6	66.2
Scoring margin	+9.4	-
Field goals-att	271-560	260-588
Field goal pct	.484	.442
3 point fg-att	90-235	70-203
3-point FG pct	.383	.345
3-pt FG made per game	9.0	7.0
Free throws-att	124-154	72-94
Free throw pct	.805	.766
F-Throws made per game	12.4	7.2
Rebounds	311	329
Rebounds per game	31.1	32.9
Rebounding margin	-1.8	-
Assists	128	117
Assists per game	12.8	11.7
Turnovers	84	102
Turnovers per game	8.4	10.2
Turnover margin	+1.8	-
Assist/turnover ratio	1.5	1.1
Steals	51	48
Steals per game	5.1	4.8
Blocks	34	26
Blocks per game	3.4	2.6
Winning streak	10	-
Home win streak	10	-
Attendance	55510	0
Home games-Avg/Game	10-5551	0-0
Neutral site-Avg/Game	-	0-0

Team Results				
Date	Opponent		Score	Att.
11/10/2022	Radford	W	79-76	4698
11/13/2022	Youngstown St.	w	88-81	4940
11/16/2022	Southern Ind.	w	82-70	4433
11/18/2022	Lipscomb	w	66-65	6552
11/22/2022	Bowling Green	w	82-66	4863
11/30/2022	Michigan St.	w	70-52	7854
12/07/2022	Boston U.	w	81-75	4986
12/27/2022	Jacksonville	w	59-43	6151
01/10/2023	Georgia Tech	Wot	73-72	4502
01/28/2023	Louisville	w	76-62	6531



2022-23 Notre Dame Men's Basketball Combined Team Statistics Lost games

Page 1/1 as of Feb 26, 2023

Game Records					Score by Periods				
Record	Overall	Home	Away	Neutral	Team	1st	2nd	ОТ	тот
ALL GAMES	0-19	0-8	0-9	0-2	Notre Dame	619	636	0	-
CONFERENCE	0-16	0-7	0-9	0-0				0	1255
NON-CONFERENCE	0-3	0-1	0-0	0-2	Opponents	663	747	0	1410

Team Box Score

rea	m Box Score																					
No	Player				Total		3-Poir	nt	F-Thre	ow		Rebo	ounds	6								
NO.	Player	GP-GS	MIN	AVG	FG-FGA	FG%	3FG-3FGA	3FG%	FT-FTA	FT%	OFF	DEF	тот	AVG	PF	DQ	Α	то	BLK	STL	PTS	AVG
14	LASZEWSKI, Nate	19-19	629:37	33.1	86-173	.497	38-96	.396	46-53	.868	20	107	127	6.7	53	1	23	26	12	9	256	13.5
5	RYAN, Cormac	19-19	628:54	33.1	74-191	.387	39-112	.348	26-36	.722	12	70	82	4.3	39	1	46	27	8	21	213	11.2
23	GOODWIN, Dane	19-17	664:54	35.0	81-190	.426	26-69	.377	12-16	.750	23	66	89	4.7	40	1	43	18	2	18	200	10.5
1	STARLING, JJ	18-15	494:34	27.5	67-178	.376	13-50	.260	18-32	.563	5	34	39	2.2	33	0	17	24	4	12	165	9.2
10	HAMMOND, Marcus	17-9	416:19	24.5	57-129	.442	24-64	.375	16-23	.696	8	41	49	2.9	33	0	28	17	4	6	154	9.1
3	WERTZ, Trey	19-10	546:59	28.8	45-136	.331	23-76	.303	22-28	.786	7	50	57	3.0	32	0	55	35	1	10	135	7.1
2	LUBIN, Ven-Allen	17-6	306:21	18.0	51-84	.607	0-4	.000	14-21	.667	35	49	84	4.9	29	0	3	11	15	6	116	6.8
25	ZONA, Matt	13-0	89:10	6.9	6-15	.400	1-4	.250	0-0	.000	5	12	17	1.3	14	0	1	3	1	1	13	1.0
13	CAMPBELL, Dom	4-0	14:25	3.6	1-4	.250	0-0	.000	1-2	.500	2	2	4	1.0	8	1	0	0	1	0	3	0.8
12	SANDERS JR., Tony	3-0	02:49	0.9	0-0	.000	0-0	.000	0-2	.000	1	0	1	0.3	0	0	0	0	0	0	0	0.0
4	WADE, Alex	2-0	01:18	0.7	0-0	.000	0-0	.000	0-0	.000	0	0	0	0.0	0	0	0	0	0	0	0	0.0
24	CARMODY, Robby	2-0	04:41	2.3	0-0	.000	0-0	.000	0-0	.000	0	0	0	0.0	3	0	0	0	0	1	0	0.0
Теа	im										19	21	40					11				
Tot	:al	19	3800		468-1100	.425	164-475	.345	155-213	.728	137	452	589	31.0	284	4	216	172	48	84	1255	66.1
Op	ponents	19	3800		512-1102	.465	134-400	.335	252-328	.768	179	523	702	36.9	255	3	283	159	65	92	1410	74.2

Team Statistics

Team Results

	ND	OPP	Date	Opponent
Scoring	1255	1410	11/25/2022	vs St. Bona
Points per game	66.1	74.2	12/03/2022	Syracuse
Scoring margin	-8.2	-	12/11/2022	Marquette
Field goals-att	468-1100	512-1102	12/18/2022	vs Georgia
Field goal pct	.425	.465	12/21/2022	at Florida S
3 point fg-att	164-475	134-400	12/30/2022	Miami (FL)
3-point FG pct	.345	.335	01/03/2023	at Boston C
3-pt FG made per game	8.6	7.1	01/07/2023	at North Ca
Free throws-att	155-213	252-328	01/14/2023	at Syracuse
Free throw pct	.728	.768	01/17/2023	Florida St.
F-Throws made per game	8.2	13.3	01/21/2023	Boston Coll
Rebounds	589	702	01/24/2023	at NC State
Rebounds per game	31.0	36.9	02/04/2023	Wake Fores
Rebounding margin	-5.9	-	02/08/2023	at Georgia
Assists	216	283	02/11/2023	Virginia Teo
Assists per game	11.4	14.9	02/14/2023	at Duke
Turnovers	172	159	02/18/2023	at Virginia
Turnovers per game	9.1	8.4	02/22/2023	North Carol
Turnover margin	-0.7	-	02/25/2023	at Wake Fo
Assist/turnover ratio	1.3	1.8		
Steals	84	92		
Steals per game	4.4	4.8		
Blocks	48	65		
Blocks per game	2.5	3.4		
Winning streak	0	-		
Home win streak	0	-		
Attendance	52156	106496		
Home games-Avg/Game	8-6520	9-11833		
Neutral site-Avg/Game	-	2-4133		

m Results				
ate	Opponent		Score	Att.
1/25/2022	vs St. Bonaventure	L	51-63	5178
2/03/2022	Syracuse	L	61-62	5702
2/11/2022	Marquette	L	64-79	7098
2/18/2022	vs Georgia	L	62-77	3087
2/21/2022	at Florida St.	L	72-73	6394
2/30/2022	Miami (FL)	L	65-76	6105
1/03/2023	at Boston College	L	63-70	4194
1/07/2023	at North Carolina	L	64-81	21750
1/14/2023	at Syracuse	L	73-78	20666
1/17/2023	Florida St.	L	71-84	6216
1/21/2023	Boston College	L	72-84	6068
1/24/2023	at NC State	L	82-85	15144
2/04/2023	Wake Forest	L	64-81	6152
2/08/2023	at Georgia Tech	L	68-70	4906
2/11/2023	Virginia Tech	L	87-93	6632
2/14/2023	at Duke	L	64-68	9314
2/18/2023	at Virginia	L	55-57	14230
2/22/2023	North Carolina	L	59-63	8183
2/25/2023	at Wake Forest	L	58-66	9898

TV/RADIO ROSTER



#1 JJ Starling Fr. // G // 6-4 Baldwinsville, NY La Lumiere



#3 Trey Wertz Gr. // G // 6-5 Charlotte, NC Providence Day/Santa Clara



#4 Alex Wade So. // G // 6-0 San Diego, CA Cathedral Catholic

Gr. // F // 6-10

Northfield Mount Herman

Jupiter, FL



#5 Cormac Ryan Gr. // G // 6-5 New York, NY Milton Academy/Stanford



#20 J.R. Konieczny So. // G // 6-7 South Bend, IN St. Joseph




#13 Dom Campbell Fr. // F // 6-9 Scarborough, ME Phillips Exeter Academy











#2 Ven-Allen Lubin

Orlando Christian Prep

Fr. // F // 6-8

Orlando, FL



Glenn & Stacey Murphy Head Coach



23rd Overall Season at ND 28th Season as Head Coach



Jr. // F // 6-9 Blauvelt, NY **Bergen Catholic**



#24 Robby Carmody Gr. // G // 6-4 Mars, PA Mars Area



#10 Marcus Hammond

Gr. // G // 6-4

Cardozo/Niagara

Queens, NY

Gr. // G // 6-6 Upper Arlington, OH Upper Arlington



Ryan Greer Development & Recruiting Coordinator 1st Season



Pat Rogers Director of Ops 2nd Season 5th year at ND



Hamlet Tibbs Assistant Coach 1st Season



Assistant Coach 2nd Season at ND



Anthony Solomon Associate Head Coach 13th Season at ND