

# NOTRE DAME

**Fighting Irish Media** 

Alyson Prigge • aprigge@nd.edu

419-591-9329 (cell)

## GAMES NO. 19-21

## NOTRE DAME (10-8, 2-4 ACC) VS. NO. 2 LOUISVILLE (18-2, 2-1 ACC)

No. 2 Louisville Comes to South Rend for First ACC Series at Home

	SERIES AT-A-GLANCE													
Date	Time	Opponent	Location	Probable Starters	ти									
March 24	3:00 PM	Louisville	Frank Eck Stadium	RHP Jackson Dennies (0-2, 4.40 ERA) vs. RHP Ryan Hawks (4-0, 3.00 ERA)	ACCN									
March 25	3:00 PM	Louisville	Frank Eck Stadium	LHP Jack Findlay (3-0, 1.99 ERA) vs. LHP Greg Farone (1-1, 3.98 ERA)	ACCNX									
March 26	1:00 PM	Louisville	Frank Eck Stadium	TBD vs. RHP Carson Liggett (4-0, 1.75 ERA)	ACCNX									

	BY THE NUMBERS	<ul> <li>No. 2 Louisville Comes to South Bend for First ACC Series at Home</li> <li>The Irish are coming off of a win over Valparaiso in their home opener at Frank</li> </ul>
.980	The Irish finished the 2022 season with a .980 fielding percentage, the second-highest fielding percentage in a single season in program history. They surpassed the previous record of .982 from the season prior in 2021.	<ul> <li>Eck on Tuesday and a win over No. 4 Wake Forest on the road on Sunday, giving the Demon Deacons their first loss at home this season.</li> <li>This will be the 46th matchup between Notre Dame and Louisville as the Irish</li> </ul>
1	Shawn Stiffler is in his first season with the Irish and comes to South Bend after spending the last 10 seasons at the helm of the VCU program where he accrued a 340-198 overall record, and dominated the Atlantic 10 with a record of 146-71.	<ul> <li>trail 9-36 in the overall series.</li> <li>After being swept on the road in 2022, the last Notre Dame win over the Cardinals was March 27, 2021 at Frank Eck where the Irish won 5-3.</li> </ul>
2.17	Sophomore Jack Findlay returns to the Irish to take the mound for his second season after leading the team with a 2.17 ERA and four saves in the 2022 season.	<ul> <li>At the time, the No. 12 Notre Dame and No. 6 Louisville game two matchup was back and forth as it came down to the final inning.</li> <li>With Louisville tying the game in the top of the ninth, 2022 graduate Ryan Colourant it came with another work. <i>Affects and the link defeated No. 6</i></li> </ul>
3	Danny Neri, Jack Penney, Carter Putz are leading the Irish so far this season with three home runs a piece, with all three of them recording their third home runs of the year in the midweek win over Saint Joseph's.	Cole was at it again with another walk-off home run as the Irish defeated No. 6 Louisville 5-3 to tie the weekend series.
4	Brooks Coetzee was HBP four times in game two against Saint Joseph's with the final one coming as it was a tied ballgame at 9-9. The Irish finished the game with a bases loaded walk-off HBP as Coetzee was HBP for the fourth time that game for the walk-off win. He has been hit 16 times so far this season.	<ul> <li>Notre Dame Opens up at Home Against Valparaiso</li> <li>The Notre Dame Fighting Irish took down the Beacons in the 106<sup>th</sup> matchup between Valpo and Notre Dame as the Irish lead the overall series 86-21 with the very first game taking place on May 14, 1918.</li> </ul>
5	Junior Jackson Dennies finished with a career high five strikeouts in three innings against Lipscomb on Sunday, Feb. 19.	<ul> <li>The Irish defeated Valpo in a 8-4 victory in their home opener on Tuesday, March 21 at Frank Eck.</li> <li>Both graduate students, Zack Prajzner and Jack Zyska both recorded their first</li> </ul>
10	Sophomore Jack Findlay brought the heat last weekend as he finished with a career-high ten strikeouts in 5.2 innings in the win over No. 4 Wake Forest on the road (3/19/23).	home runs of the season in Tuesday's win. Prajzner's homer to left field came in the bottom of the third and Zyska followed with his left field home run in the bottom of the fourth.
10.7	The Irish finished eighth in the NCAA in strikeouts per nine innings with 10.7 in the 2022 season.	<ul> <li>David Lally Jr. made his second career start on the mound, throwing 2.1 innings before he was relieved in the third inning by Carter Bosch. Bosch</li> </ul>
14	The Irish introduce 14 newcomers, featuring 10 freshmen and four grad transfers to the 2023 roster.	recorded a season-high six strikeouts across 3.2 innings and gave up no runs while allowing only two hits. Sammy Cooper came in to close in the top of the
41	The Fighting Irish finished the season with a 41-17 overall record in 2022 as the Irish eclipsed the 40-win plateau for the first time since 2006.	seventh, taking home his second win of the season. Irish Resume Conference Play at No. 4 Wake Forest
79	The Irish set a program record for most home runs in a single season with 79 homers in 2022. Notre Dame had 75 homeruns heading into the College World Series last year, while the previous record of 73 was broken in the final game of the Knoxville Super Regional on June 12.	<ul> <li>The Notre Dame Fighting Irish finished the series 2-1 at no. 4 Wake Forest last weekend after falling in both doubleheader games on Saturday, but taking home Sunday's game in a 3-1 victory.</li> <li>The Irish are now 9-8 on the year and 2-4 in the ACC after the road series.</li> <li>Due to Friday's game being postponed for inclement weather, the Irish and</li> </ul>
	ЛГГ	Demon Deacons played a doubleheader on Saturday, March 18.



Wake Forest took game one 4-1 and game two 12-3.



**F** NDBASEBALL

## 2023 ACC STANDINGS

2020	AUC JIAN	
Atlantic	ACC	Overall
Wake Forest	4-2	19-3
Boston College	4-2	15-4
Louisville	2-1	18-2
Florida State	3-3	12-9
NC State	2-4	16-5
Notre Dame	2-4	10-8
Clemson	1-2	14-8
Coastal	ACC	Overall
<b>Coastal</b> Miami	5-1	<b>Overall</b> 15-6
	<u>5-1</u> 4-2	<u>15-6</u> 19-2
Miami	5-1 4-2 3-3	15-6
Miami Virginia Duke Georgia Tech	5-1 4-2 3-3 3-3	<u>15-6</u> 19-2
Miami Virginia Duke	5-1 4-2 3-3	15-6 19-2 14-7
Miami Virginia Duke Georgia Tech	5-1 4-2 3-3 3-3	15-6 19-2 14-7 14-7

0000		
2022 /	ACC STAN	IDINGS
Atlantic	ACC	Overall
Louisville	18-11-1	42-21-1
Notre Dame	16-11	41-17
Wake Forest	15-14-1	41-19-1
Florida State	15-15	34-25
NC State	14-15	36-21
Clemson	13-16	35-23
Boston College	5-25	19-34
Coastal	ACC	Overall
Virginia Tech	19-9	45-14
Miami	20-10	40-19
Virginia	17-13	39-19
North Carolina	15-15	42-22
Georgia Tech	15-15	36-24
Pitt	13-16	29-27
Duke	10-20	22-32

## AT A GLANCE

- Jackson Dennies started on the mound for the Irish in game one, finishing the day with three strikeouts while allowing two runs and five hits across 3.2 innings pitched.
- Aidan Tyrell came in relief with two outs in the bottom of the fourth, throwing 3.1 innings, recording four strikeouts, and giving up just one run and one hit.
- Trailing 1-0 heading into the top of the third, Danny Neri led off for the Irish with a double down the left field line and advanced to third on a sac bunt from TJ Williams. Estevan Moreno followed with his first hit of the day as he singled through the left side to score Neri for Notre Dame's only run of the game
- The Irish struggled to score in game two on Saturday. Trailing 12-1 heading into the top of the ninth, Connor Hincks singled to center field for his first career hit and was sent home on a two-run home run from Tony Lindwedel. Lindwedel's first career home run would close the gap to 12-3 as Wake Forest took home the second game of the series.
- Wake Forest was undefeated 14-0 at home so far this season until Notre Dame took game three with a score of 3-1.
- The Irish offense sparked in the top of the second with a double to right center from Carter Putz, who scored after Jack Zyska hit a single to left field.
- The Irish posted an early 1-0 lead, while Findlay continued to shut down the Demon Deacons from the mound as he closed the first two innings with three strikeouts.
- DM Jefferson started the third with a lead-off single to center field and advanced to second on a passed ball with TJ Williams up to bat. Jefferson was able to score and tack on another run for the Irish as an RBI single from Brooks Coetzee brought Jefferson home for the 2-0 lead.
- Coetzee led off the sixth with a double to right center field, which was followed by a walk from Putz. With runners on first and second and Jack Penney up to bat, Coetzee was able to steal third on a wild pitch. Penney reached on a fielder's choice, recording an RBI as Coetzee ran home to give the Irish a 3-0 edge heading into the bottom of the sixth.
- Findlay recorded his 10th strikeout of the day before he was relieved by Blake Hely with two outs in the sixth. Findlay absolutely dominated from the mound, throwing 10 strikes across 5.2 innings and allowing just two hits and no runs.

#### Midweek matchup in Holly Springs

The Irish took down the Hawks on Tuesday, March 14, and Wednesday, March 15, in their first midweek matchup of the year.

- Notre Dame defeated Saint Joseph's 6-3 on Tuesday and 10-9 on Wednesday at Ting Stadium in Holly Springs, NC..
- Matt Bedford made his first start of the year in • game one and freshman David Lally Jr. made his first career start on the mound in game two.
- Carter Putz recorded his second home run of the • year in game one with a 440' rocket to right field in the game one win.
- The Irish took game two in a close 10-9 win, finishing the game with a bases loaded walk-off HBP as Coetzee was hit by the pitch for the fourth time that game for the walk-off win.
- Putz, Penney, and Neri each recorded their third • home runs of the year in game two against Saint Joseph's.

#### **Conference Play Opens Up at Georgia Tech**

- The Notre Dame Fighting Irish start the 2023 conference season 1-2 in the ACC after falling in games one and two, but taking home game three against the Yellow Jackets on the road.
- The Irish fell in a close one on Friday night • (March 10) at Russ Chandler Stadium. While the Irish trailed 2-0 early, a strong fifth inning that included five singles allowed Notre Dame to put four runs on the board to take the lead 4-3. However, the bottom of the seventh inning would lift the Yellow Jackets to the 7-4 victory in game one.
- Due to Sunday's weather, a double header was played on Saturday where the Yellow Jackets took the first game of the day 15-2.
- While the Irish struggled to find the strike zone, • the Yellow Jackets were hot from the plate, bringing in nine runs in the first three innings.
- The Fighting Irish scored their first run of the • day in the top of the third after Estevan Moreno singled up the middle and was sent home from an RBI double down the right field line from Jack Penney.
- The Yellow Jackets would tack on another two runs in the bottom of the fourth to extend the lead 11-1 and wouldn't score again until the bottom of the seventh.
- Freshman Caden Spivey made his debut on the • mound in the bottom of the fourth, striking out his very first batter faced. Spivey allowed only one hit and gave up no runs in his two innings pitched.
- Norte Dame wasn't going anywhere though, as they came out strong to start the second game of the day and went on to take the final game 17-4. The Irish finished with 16 hits, their best offensive outing of the season.
- Zack Prajzner started the Irish offense with a double to left field, followed by a base hit from



## AT A GLANCE

Brooks Coetzee. Nick Juaire reached first after being hit by a pitch and it was bases loaded for the Irish. Jack Zyska was walked in his first at bat of the game, which scored Prajzner and put Notre Dame on the board 1-0.

- Jack Penney stepped up to the plate with bases loaded and two outs and crushed a ball down the right field line for a grand slam. Penney's second home run of the season scored Coetzee, Juaire, and Zyska to give the Irish the 5-0 advantage after one.
- Leading 5-2 heading into the third, Carter Putz led
  off and started the inning with his first home run
  of the season with a 418' homer to deep center
  field. Juaire followed with a base hit to left field
  and scored on an RBI double from Penny, his fifth
  RBI of the game.
- Jackson Dennies started on the mound for the Irish, pitching 2.2 innings, throwing three strikeouts, and giving up three runs.
- Dennies would give up one run in the bottom of the third before he was relieved by Aidan Tyrell, who finished with a game-high five strikeouts. Tyrell allowed no runs and only gave two hits across four innings pitched.
- Vinny Martinez kept the offense going with a 434' rocket out to left field, his first home run of the season with the Irish in the top of the seventh. Notre Dame tacked on another five runs in the seventh to take home the 17-4 victory.

#### Irish Travel to UAB

- The Irish took home their second series win of the season after taking down the Blazers 2-1 last weekend in Birmingham, AL.
- Danny Neri led the Irish against UAB, batting .500 (4-8 at the plate) and scoring three runs. Neri finished with a triple, a home run, and three RBI.
- Zack Prajzner batted .333 on the weekend recorded three hits and two runs. Pinch hitter Nick Juaire came in and went 2-2 at the plate and scored one run while also recording two RBI.
- The Irish took home game one of the series 7-2 on Friday, March 3 at Young Memorial Field after tallying runs in each of the first three innings and out-hitting the Blazers 10-5 on Friday. Jack Findlay (2-0) took home his second win of the season, finishing with six strikeouts on the day.
- Game two went to the Irish 7-3 after trailing 3-0 to start the top of the sixth. Notre Dame scored six runs in the top of the sixth, including a first career home run from Estevan Moreno. Will Mercer took home his first win of the season in game two.
- The Irish fell 5-2 in game three, falling to 5-4 on the season.

#### Notre Dame Wins First Series of the Year at UNCG

- The Notre Dame baseball team won their first series of the 2023 season after taking down UNCG on the road.
- Carter Putz led the way for the Irish, batting .400 on the weekend, finishing with four hits and three runs.
- The Irish took home game one on Friday, Feb. 17 in a 6-5 win after Danny Neri stepped up to the plate and homered to right field. After an even ballgame at 4-4 heading into the top of the ninth, Neri's homerun scored Putz and added two more runs to the board.
- Findlay's three strikeouts in the bottom of the ninth closed out Notre Dame's game one win.
- Despite falling 12-0 to UNCG on Saturday, the Irish responded with a game three win 7-4 over Sunday to take the series.
- The Irish struck first as grad students Zack Prajzner and Brooks Coetzee got the Notre Dame offense rolling. Coetzee recorded an RBI single to send Prajzner home and put the Irish on the board. Notre Dame held the Spartans scoreless the first three innings and led 1-0 to start the fourth.
- Notre Dame scored another four runs in the top of the fourth with runs from Prajzner, Putz, Penney, and Martinez.
- Bedford, who got the win for Notre Dame, dominated at the hill for the Irish. He threw four strikeouts over three innings and allowed no runs and only one hit.

#### Irish Open Campaign at Lipscomb

- The Notre Dame baseball team took on the Lipscomb Bisons for just the second time in program history Feb. 17-19 in Nashville, Tennessee.
- The Irish fell 5-4 in game one despite scoring two runs in the top of the ninth to close the gap within one.
- Norte Dame bounced back in game two, defeating the Bison 8-4 after a big seven-run inning in the top of the seventh.
- Despite taking home game two, the Irish struggled to connect at the plate and fell in game three 4-2, falling to 1-2 to start the 2023 season.
- With only 10 hits as a team on the weekend, TJ Williams and Jack Penney both hit their first home runs of the 2023 season.
- Freshmen Rory Fox and David Lally Jr. made their debuts on the mound on Sunday, as well as graduate transfers Carter Bosch and Blake Hely who pitched in an Irish uniform for the first time.

#### Lethal Lineup is Back for 2022

 Coming off the most successful season in almost 20 years, a strong portion of the 2022 leadership returns as seven graduate students are back for another year with the Irish, four of which were every day starters.

- Graduate students Carter Putz, Zack Prajzner, Jack Zyska, and Brooks Coetzee all return to the field for the Irish.
- Putz started all 58 games and was a big piece of Notre Dame's success last season. He also led the team in hits (81) and runs (55) and was second on the squad in doubles (13) and batting average (.339).
- Putz's 81 hits were the most hits in a single season since 2013 when World Series Champion Trey Mancini had 89 hits on the year.
- Prajzner returns to the Irish after starting all 58 games and setting career highs in runs, hits, doubles, home runs and RBIs last season. He was also fourth on the team in hits and runs as he finished with 44 runs and 58 hits.
- Prajzner was named to the 2022 Statesboro Regional All-Tournament Team after hitting the game-tying home run in the 6-4 win over No. 22 Georgia Southern to advance to the Statesboro Regional Championship.
- Both Putz and Prajzner were also recognized by Perfect Game as two of the top 50 seniors in the country heading into the 2023 season.
- Zyska made 38 starts on the season and was a big piece of the Super Regional win over No. 1 Tennessee as he hit one of four home runs in the 8-6 win over the Volunteers in game one and set a career-high four hits against Tennessee in game two.
- He finished with 34 runs, 45 hits, 12 doubles, 13 home runs, and seven stolen bases.
- Coetzee started all 58 games and had a big year with the Irish as he set career highs in runs (42), hits (59), home runs (12), and RBI (43).
- He finished second on the team in home runs and was one of three Irish players to hit double-digit home runs last season as the Irish set the program record for home runs in a single season with 79 homers.

#### Findlay, Tyrell, and Mercer Return

- While the Irish lost main starters John Bertrand and Austin Temple, the Irish return Freshman All-American LHP Jack Findlay.
- Findlay capped off his freshman season as a pivotal piece of Notre Dame's postseason success.
   He made 20 appearances, including eight starts, but was recognized as a big-time closer for the lrish.
- Findlay led the Irish in ERA and saves, was second in wins and third on the team in innings pitched after finishing the 2022 season with a 2.17 ERA, 54 strikeouts, and 6-2 record with four saves through 49.2 innings.

## AT A GLANCE

- Findlay was named a 2022 Perfect Game Second Team Freshman All-American and a 2022 Freshman All-American by Collegiate Baseball Newspaper.
- At the beginning of this year, Findlay was also recognized by Perfect Game as one of the top 50 sophomores in the country.
- Graduate student Aidan Tyrell also returns to the mound for Notre Dame.
- Tyrell made 26 appearances and had five starts for the Irish as he finished the year with a 3.75 ERA, 37 strikeouts, and a 5-2 record with two saves through 48.0 innings pitched.
- Tyrell won his first three starts of the season after allowing just one run in 16.0 innings pitched and had a string of four and five-straight appearances out of the bullpen without allowing a run.
- Graduate student Will Mercer returns for his fifth season after making 13 appearances and 3 starts in 2022.
- Mercer finished his senior year with a 4.18 ERA and a 2-1 record with one save through 23.2 innings pitched along with 24 strikeouts. He tossed a season-best 3.2 innings pitched and did not allow a run against #5 Texas A&M at the College World Series.

#### Newcomers

- The Irish also have 14 newcomers, featuring 10 freshmen and four grad transfers.
- Blake Hely is a graduate transfer that joined the Irish this fall after spending four years at Davidson.
- He was another Notre Dame player recognized by Perfect Game this year as one of the top 50 impact transfers in the nation. Hely was a weekend starter for the Wildcats, appearing in and starting 15 games with a 3.80 ERA and a 9-2 record after leading Davidson in 2022 with 85.1 innings pitched.
- Hely was also named Atlantic 10 Pitcher of the Year, Atlantic 10 First Team, and ABCA All-Atlantic Region Team this past season.
- Hely held opponents to a .207 batting average, led the A-10 with 6.86 hits allowed per nine innings and was second in the league with 97 strikeouts.
- Graduate transfers Vincent Martinez (C) and Justin Moore (RHP) joined the Irish this fall after each of them spent four years at Stanford.
- RHP Carter Bosch is another graduate transfer who joins the Irish from Georgetown.
- David Lally Jr., of Grand Blanc, Michigan, is predicted to be a force on the mound as he helped guide his high school to a 2021 State Championship, is a two-time Collegiate Baseball First Team All-American and was recognized this year as one of the top 100 freshmen in the country

#### by Perfect Game.

#### Season to Remember in 2022

- Notre Dames run at the College World Series came to a close on June 21, 2022 after a 5-1 loss to Texas A&M in the Bracket 1 elimination game.
- The Fighting Irish finished the season with a 41-17 overall record after making the program's third trip to Omaha for the College World Series.
- The Irish reached the Super Regional round in consecutive seasons for the first time in program history and were the only ACC team that advanced to Omaha after four ACC squads were in the Super Regionals last year.
- They eclipsed the 40-win plateau for the first time since 2006 and knocked off the No. 1 overall seed Tennessee in the Super Regionals.
- Heading into the contest, Tennessee was 37-3 at home and had won 11-straight games.
- The Irish hit four home runs in the win, the most home runs Tennessee had allowed all season.
- The Irish handed Tennessee their first loss at home in the postseason since 2001.
- Left-handed pitcher John Michael Bertrand, infielder/right-handed pitcher Jack Brannigan and left-handed pitcher Jack Findlay all earned All-American honors.
- Bertrand was named a second team All-American by the NCBWA, Brannigan was named to the third team by Perfect Game and Findlay was a second team freshman All-American from Perfect Game.
- It was Bertrand's third postseason All-American honor this year (Collegiate Baseball & CoSIDA), Findlay's second of the season (Collegiate Baseball) and Brannigan earned his first of the season.
- Bertrand was also named the NCBWA District Five Player of the Year, ABCA All-Region First Team, and was named the Statesboro Regional Most Outstanding Player as he helped pave the way on the Irish's run to the College World Series

#### 2022 MLB Draft

- The Irish saw four of Irish drafted on the second day of the Major League Baseball Draft in 2022.
- It marks the second-straight season that Notre Dame has had a pair of players taken in the MLB Draft, and the 37th-consecutive season the Irish have had at least one player selected.
- Infielder Jack Brannigan was selected in the third round by the Pittsburgh Pirates.
- Brannigan's third round selection is the highest pick for a Notre Dame player since Eric Jagielo was taken in the first round in 2013.
- Last season Brannigan started 56 games and appeared in 11 games on the hill with one start. Brannigan slashed .291/.360/.540 as he led the Irish in doubles (15) and was second on the team

in homers (12).

- Right-handed pitcher Liam Simon was picked by the San Francisco Giants in the fifth round.
- Simon appeared in 16 games and made seven starts on the hill in 2022. He threw 30.2 innings, striking out 56 hitters as opponents hit just .188 against him.
- Right-handed pitcher Alex Rao was selected by the Philadelphia Phillies in the eighth round.
- Rao threw 47.0 innings and struck out 57 hitters, while also picking up three saves, and earning a 3-1 record. He held opponents to a .188 average against.
- John Michael Bertrand was the final pick of the 10th round by the Giants.
- In the 2022 season, Bertrand started 18 games for Notre Dame, leading the team in innings pitched (109.0), strikeouts (111) and wins (10). He earned a 2.81 ERA and limited opponents to a .234 average against.

#### John P. And Catherine Murphy Head Baseball Coach

- Shawn Stiffler is in his first season with the Irish and comes to South Bend after spending the last 10 seasons at the helm of the VCU program where he accrued a 340-198 overall record, and dominated the Atlantic 10 with a record of 146-71.
- He was a monumental piece in VCU's success where he turned the Rams into one of the most consistent programs in the country, as it is one of just seven programs nationally to earn 34 or more wins in each of the last eight full seasons.
- In Stiffler's 10-seasons at the helm of the VCU program, the Rams won Atlantic 10 Regular Season Championships in 2017, 2019 and 2021. The 2017 A-10 Regular Season Championship was the first in program history at VCU.
- Stiffler also led VCU to the NCAA Championship Tournament in 2015, 2021 and 2022.
- Stiffler earned American Baseball Coaches' Association (ABCA) East-Region Coach of the Year honors following the 2015 season in which he led VCU to the A-10 Championship and its first-ever Super Regional..
- The 2019 A-10 Coach of the Year guided four Rams to All-American honors, five Freshman All-Americans, 20 ABCA All-Region honorees and 48 All A-10 selections.

#### **Meet the Assistants**

- Assistant coach Logan Robbins joined the Irish after spending seven seasons at Old Dominion in Norfolk, Virginia.
- Robbins led the Monarch offense to new heights as hitters finished second in Conference USA in 2021 and 2022, hitting a .301 and a .296 team average, respectively.

## AT A GLANCE

- In 2021, the Monarchs finish second in the country with 105 home runs, smashing the previous home run record of 67, followed by a 2022 squad that hit 128 home runs as a team, finishing third nationally.
- Robbins's offense finished in the top 15 nationally in home runs, home runs per game, scoring and slugging percentage.
- Robbins played at Western Kentucky University and was a 10th round draft pick by the Atlanta Braves in 2011.
- Seth Voltz joins the Fighting Irish after spending the 2022 season under Stiffler at VCU, and previously worked as an assistant coach at Wofford College.
- Voltz led the Rams to the 2022 Atlantic 10 Championship, winning 17-consecutive games and earning the three-seed at the NCAA Chapel Hill Regional where they notched wins over North Carolina and Georgia.
- VCU finished the 2022 campaign with a 42-20 record, and ranked in the top 20 in Division I in ERA (3.91 – 9th), WHIP (1.29 – 12th) and walks allowed per nine innings (3.12 – 10th).
- Voltz was an assistant coach with the Wofford Terriers from 2017-20.
- He helped the Terriers win the first Southern Conference Regular Season Championship in program history in 2021, after a 36-21 regular season and a 21-9 SoCon record.
- The 492 strikeouts in the 2021 campaign is the second-most in SoCon history and the third-most in program history.
- After graduating from VCU in 2012, where he was a four-year letterwinner under Stiffler, he began his coaching career as the Rams' volunteer coach and then coached as an assistant at UT Martin from 2015-16.
- Stiffler completed his staff with the hiring of Duke alum Ryan Munger from Davidson College as his volunteer coach. Munger has served as an assistant coach for the past seven seasons, and was elevated to recruiting coordinator in July of 2018.

	2023 ROSTER												
Hometown/Previous Schoo	B/T	Wt.	Ht.	Pos.	Cl.	Pronunciation	Name	No.					
Savannah, TN/Hardin Count	L/R	180	5-10	INF	Fr.		Cooper Clapp	1					
Hanover Park, IL /Montini Cathol	R/R	200	6-2	INF	Fr.		Estevan Moreno	3					
Belton, MO/Bishop Mieg	R/R	210	6-0	INF	Gr.		Carter Putz	4					
Germantown, MD/Georgetown Pre	R/L	185	5-11	OF	Jr.		TJ Williams	6					
Berkeley Heights, NJ/Seton Hall Pre	R/R	180	5-11	OF	Gr.	ZIS-ka	Jack Zyska	7					
Macclenny, FL/ Bishop John J. Snyde	L/R	195	6-1	C	Jr.	knee-RYE	Danny Neri	8					
Coatesville, PA/Coatesville Are	L/R	190	5-11	C	Fr.		RJ Rickabaugh	9					
Waukesha, WI Catholic Memori	L/R	185	6-2	INF/RHP	Fr.		Rory Fox	10					
Wakefield, MA/Phillips Academ	L/R	185	6-0	INF	So.		Jack Penney	11					
Western Springs, IL/Benet Academy/Virgin	L/R	180	6-2	INF	Jr.	HINKS	Connor Hincks	12					
West Bend, IN/West Bend Ea	L/R	195	6-0	С	So.		Joey Spence	13					
Carlsbad, CA/San Marco	R/R	200	6-0	INF	Gr.	PRIZE-ner	Zack Prajzner	14					
Merrillville, IN/ Andrea	R/R	225	6-2	INF	Fr.	Drake	Drayk Bowen	16					
Joliet, IL/Joliet Catholic Academ	L/L	165	6-0	LHP	Gr.	TAIR-uhl	Aidan Tyrell	17					
Farmington, MN/Iowa Western JC / TC	S/R	180	5-8	C/OF	Gr.	JU-AIR	Nick Juaire	18					
Arlington Heights, IL/St. Viato	R/R	210	5-10	INF	RS Jr.		Casey Kmet	19					
St. Charles, IL/St. Charles Nort	R/R	185	5-11	INF/RHP	So.		Nick DeMarco	20					
South Bend, IN/St. Josep	R/R	195	6-1	OF	Jr.		Brady Gumpf	21					
Harrison, NY/Iona Pre	L/R	195	6-2	INF	Fr.		Peter Fasciglione	22					
McLean, VA/Potoma	R/R	205	6-2	RHP	Gr.		Carter Bosch	23					
Ledgewood, NJ/Roxbu	L/L	200	6-3	LHP	So.	FIN-dlay	Jack Findlay	24					
Granger, IN/Pen	R/L	200	6-2	LHP	Jr.		Ryan Lynch	25					
Soperton, GA/Vidalia Comprehensiv	R/R	180	6-1	RHP	Fr.		Caden Spivey	26					
Williamstown, NJ/St. Augustine Pre	S/R	200	6-3	RHP	RS Jr.		Gerry Peacock	27					
Jacksonville, FL/Episcop	L/R	190	6-3	INF	Fr.		Hunter Russell	28					
Grand Blanc, MI/Grand Blanc Communi	R/R	210	6-4	RHP	Fr.		David Lally Jr.	29					
Washington, DC/St. John	L/R	200	6-0	OF	So.		DM Jefferson	30					
Staten Island, NY/St. Peter's Boys H	R/R	200	6-1	RHP	Jr.		Matt Bedford	32					
Highlands Ranch, CO/Valor Christia	R/R	200	6-0	RHP	So.	RAD-ick	Radek Birkholz	33					
San Marcos, CA/San Marco	R/R	235	6-2	C	Gr.		Vinny Martinez	34					
St. Charles, IL/St. Charles Nort	R/R	185	6-1	RHP	So.	kemp	Zach Kempe	36					
Mansfield, TX/Mansfiel	L/R	185	6-5	RHP	Fr.	Kemp	Xavier Hirsch	38					
River Forest, IL/Oak Park & River Forest	R/R	220	6-3	RHP	So.		Aidan Krupp	40					
New Orleans, LA/Archbishop Rumm	R/R	240	6-4	RHP	Jr.		Jackson Dennies	40					
· · ·	R/R			OF	Gr.	COAT-zee							
Mahomet, IL/Mahomet-Seymou		210	6-1			CUAI-200	Brooks Coetzee III	42					
Houston, TX/Strake Jesuit Pre	L/L	210	6-1		Gr.		Will Mercer	43					
Coral Springs, FL/St. Thomas Aquina	R/R	190	6-1	RHP	Gr.		Blake Hely	44					
Austin, TX/Vandergri	R/R	235	6-5	RHP	Gr.		Justin Moore	45					
St. Louis, MO/St. Louis University H	R/R	185	5-11	C	Jr.	LIND-wed-uhl	Tony Lindwedel	47					
Windermere, FL/West Orang	L/R	190	6-2	RHP	So.		Ricky Reeth	49					

John P. and Catherine Murphy Head Baseball Coach - 5 Shawn Stiffler (George Mason '01)

Assistant Coach - 2 Logan Robbins (Western Kentucky University '12)

Assistant Coach - 5 Seth Voltz (Virginia Commonwealth University '12)

Volunteer Assistant Coach - 37 Ryan Munger (Duke '13)

6

			2023 SC	HEDULE			
Day	Date	Opponent	Site	Video	Time (Eastern)	Results	Decision
Friday	Feb. 17	Lipscomb	Nashville, TN	ESPN+	3:00 p.m.	L, 5-4	L: Hely (0-1)
Saturday	Feb. 18	Lipscomb	Nashville, TN	ESPN+	3:00 p.m.	W, 8-4	W: Tyrell (1-0)
Sunday	Feb. 19	Lipscomb	Nashville, TN	ESPN+	2:00 p.m.	L, 4-2	L: Fox (0-1)
Friday	Feb. 24	UNCG	Greensboro, NC	ESPN+	4:00 p.m.	W, 6-5	W: Findlay (1-0)
Saturday	Feb. 25	UNCG	Greensboro, NC	ESPN+	2:00 p.m.	L, 12-0	L: Dennies (0–1)
Sunday	Feb. 26	UNCG	Greensboro, NC	ESPN+	12:00 p.m.	W, 7-4	W: Bedford (1-0)
Friday	March 3	UAB	Birmingham, AL	CUSATV	5:00 p.m.	W, 7-2	W: Findlay (2-0)
Saturday	March 4	UAB	Birmingham, AL	ESPN+	3:00 p.m.	W, 7-3	W: Mercer (1-0)
Sunday	March 5	UAB Connector Toulot	Birmingham, AL	CUSATV	2:00 p.m.	L, 5-2	L: Tyrell (1-1)
Friday	March 10	Georgia Tech*	Atlanta, GA	ACCNX	6:00 p.m.	L, 7-4	L: Bedford (1-1)
Saturday	March 11	Georgia Tech*	Atlanta, GA	ACCNX	2:00 p.m.	L, 15-2	L: Birkholz (0-1)
Saturday	March 11	Georgia Tech*	Atlanta, GA	ACCNX	6:00 p.m.	W, 17-4	W: Tyrell (2-1)
Tuesday	March 14 March 15	Saint Joseph	Holly Springs, NC		3:00 p.m.	W, 6-3 W, 10-9	W: Hely (1-1)
Wednesday Saturday	March 18	Saint Joseph Wake Forest*	Holly Springs, NC Winston-Salem, NC	ACCNX	1:00 p.m. 12:00 p.m.	,	W: Cooper (1-0) L: Dennies (0-2)
Saturday	March 18	Wake Forest*	Winston-Salem, NC	ACCNA	4:00 p.m.	L, 4-1 L, 12-3	L: Bedford (1-2)
Sunday	March 19	Wake Forest*	Winston-Salem, NC	ACCNX	4:00 p.m.	W, 3-1	W: Findlay (3–0)
Tuesday	March 21	Valparaiso	Notre Dame, IN	ESPN+	<b>4:00 p.m.</b>	<b>W, 3-1</b> <b>W, 8-4</b>	W: Cooper (2-0)
Friday	March 24	Louisville*	Notre Dame, IN	ACCN	3:00 p.m.	1,04	W. Cooper (2 0)
Saturday	March 25	Louisville*	Notre Dame, IN	ACCNX	3:00 p.m.		
Sunday	March 26	Louisville*	Notre Dame, IN	ACCNX	1:00 p.m.		
Tuesday	March 28	Butler	Notre Dame, IN	ESPN+	5:00 p.m.		
Friday	March 31	North Carolina*	Notre Dame, IN	ACCNX	6:00 p.m.		
Saturday	April 1	North Carolina*	Notre Dame, IN	ACCNX	3:00 p.m.		
Sunday	April 2	North Carolina*	Notre Dame, IN	ACCNX	1:00 p.m.		
Thursday	April 4	Northwestern	Notre Dame, IN	ESPN+	4:00 p.m.		
Thursday	April 6	Pitt*	Pittsburgh, PA	ACCNX	6:00 p.m.		
Friday	April 7	Pitt*	Pittsburgh, PA	ACCNX	4:00 p.m.		
Saturday	April 8	Pitt*	Pittsburgh, PA	ACCNX	1:00 p.m.		
Tuesday	April 11	Michigan State	Notre Dame, IN	ESPN+	6:00 p.m.		
Friday	April 14	Clemson*	Clemson, SC	ACCN	8:00 p.m.		
Saturday	April 15	Clemson*	Clemson, SC	ACCNX	4:00 p.m.		
Sunday	April 16	Clemson*	Clemson, SC	ACCNX	1:00 p.m.		
Tuesday	April 18	Valparaiso	Notre Dame, IN	ESPN+	6:00 p.m.		
Wednesday	April 19	Western Michigan	Notre Dame, IN	ESPN+	6:00 p.m.		
Friday	April 21 April 22	Virginia* Virginia*	Notre Dame, IN	ACCNX ACCNX	6:00 p.m.		
Saturday Sunday	April 22 April 23	Virginia* Virginia*	Notre Dame, IN Notre Dame, IN	ACCNX	3:00 p.m. 1:00 p.m.		
Tuesday	April 25	Michigan State	Lansing, MI	ACCINA	6:00 p.m.		
Friday	April 28	Florida State*	Notre Dame, IN		<b>6:00 p.m.</b>		
Saturday	April 29	Florida State*	Notre Dame, IN	ACCN	4:00 p.m.		
Sunday	April 30	Florida State*	Notre Dame, IN	ESPN2	3:00 p.m.		
Tuesday	May 2	Bowling Green	Notre Dame, IN		6:00 p.m.		
Thursday	May 4	NC State*	Notre Dame, IN	ACCN	7:00 p.m.		
Friday	May 5	NC State*	Notre Dame, IN	ACCNX	5:00 p.m.		
Saturday	May 6	NC State*	Notre Dame, IN	ACCNX	2:00 p.m.		
Friday	May 12	Akron	Notre Dame, IN	ESPN+	7:00 p.m.		
Saturday	May 13	Akron	Notre Dame, IN	ESPN+	3:00 p.m.		
Sunday	May 14	Akron	Notre Dame, IN	ESPN+	1:00 p.m.		
Tuesday	May 16	Northwestern	Evanston, IL		TBA		
Thursday	May 18	Boston College*	Boston, MA	ACCNX	6:00 p.m.		
Friday	May 19	Boston College*	Fenway Park	ACCN	7:00 p.m.		
Saturday	May 20	Boston College*	Boston, MA	ACCNX	1:00 p.m.		

\*Atlantic Coast Conference Games // All times Eastern // All dates, times and broadcast schedules subject to change Home games in **BOLD** played at Frank Eck Stadium ACC Network Extra games available on ESPN apps and watchespn.com

VDBASEBALL

**7** 

## 2023 OVERALL STATISTICS



Record: 10-8 Home: 1-0 Away: 7-8 Neutral: 2-0 ACC: 2-4

Player	avg	gp-gs	ab	r	h	2b	3b	hr	rbi	tb	slg%	bb	hp	SO	gdp	ob%	sf	sh	sb-att	ро	а	е	fld%
18 Nick Juaire	.294	15-10	34	4	10	0	0	0	10	10	.294	5	2	5	0	.415	0	1	0-0	0	0	0	.000
14 Zack Prajzner	.277	18-18	65	15	18	4	0	1	5	25	.385	11	6	12	0	.427	0	0	2-2	25	46	2	.973
4 Carter Putz	.277	18-18	65	12	18	2	0	3	13	29	.446	6	2	14	0	.351	1	0	0-0	141	10	4	.974
8 Danny Neri	.261	14-12	46	7	12	2	1	3	11	25	.543	3	1	12	0	.320	0	1	0-0	106	9	2	.983
42 Brooks Coetzee	.250	18-18	56	13	14	3	1	0	8	19	.339	6	18	15	0	.475	0	0	1-3	22	1	1	.958
30 DM Jefferson	.185	12-8	27	3	5	1	0	0	2	6	.222	4	0	5	0	.281	1	0	2-2	9	0	1	.900
11 Jack Penney	.183	18-18	60	13	11	3	1	3	13	25	.417	15	0	16	1	.347	0	2	5-5	18	39	1	.983
6 TJ Williams	.172	18-18	64	11	11	3	0	1	4	17	.266	4	6	19	0	.284	0	4	4-7	40	2	2	.955
3 Estevan Moreno	.155	17-17	58	4	9	1	0	1	8	13	.224	6	3	24	0	.265	1	0	2-3	26	38	3	.955
34 Vinny Martinez	.107	9-9	28	3	3	1	0	1	3	7	.250	3	0	13	0	.194	0	1	0-0	42	2	0	1.000
7 Jack Zyska	.107	10-9	28	4	3	1	0	1	7	7	.250	5	0	12	0	.242	0	0	1-1	5	0	0	1.000
47 Tony Lindwedel	.500	2-0	2	2	1	0	0	1	2	4	2.000	0	0	0	0	.500	0	0	0-0	0	0	0	.000
12 Connor Hincks	.500	4-0	2	1	1	0	0	0	1	1	.500	2	0	0	0	.750	0	0	0-0	3	0	0	1.000
13 Joey Spence	.333	5-0	6	0	2	0	0	0	0	2	.333	1	0	2	0	.429	0	0	0-0	1	0	0	1.000
19 Casey Kmet	.158	12-4	19	2	3	0	0	0	1	3	.158	1	1	4	0	.238	0	1	1-1	8	1	2	.818
21 Brady Gumpf	.143	10-0	7	0	1	1	0	0	0	2	.286	0	0	5	0	.143	0	0	1-1	4	0	0	1.000
20 Nick DeMarco	.056	10-3	18	3	1	0	0	0	0	1	.056	0	2	10	0	.150	0	0	0-0	1	4	0	1.000
10 Rory Fox	.000	1-0	1	0	0	0	0	0	0	0	.000	1	0	0	0	.500	0	0	0-0	0	0	0	.000
Totals	.210	18	586	97	123	22	3	15	88	196	.334	73	41	168	1	.337	3	10	19-25	462	168	20	.969
Opponents	.243	18	589	103	143	37	3	17	92	237	.402	66	23	155	7	.339	7	5	10-15	478	148	18	.972

LOB - Team (138), Opp (125). DPs turned - Team (10), Opp (6). IBB - Team (1), Z Prajzner 1, Opp (1). Picked off - E Moreno 1, B Coetzee 1.

(All games Sorted by Earned run avg)	(All	games	Sorted	by	Earned	run	avg)
--------------------------------------	------	-------	--------	----	--------	-----	------

Player	era	w-l	app	gs	cg	sho	sv	ip	h	r	er	bb	so	2b	3b	hr	b/avg	wp	hp	bk	sfa	sha
24 Jack Findlay	1.99	3-0	6	1	0	0/0	0	22.2	13	6	5	4	35	6	0	0	.163	2	5	0	1	0
44 Blake Hely	3.93	1-1	6	4	0	0/0	0	18.1	16	9	8	10	12	6	0	2	.229	2	2	0	0	0
27 Gerry Peacock	0.00	0-0	1	0	0	0/0	0	1.0	1	1	0	1	0	0	0	0	.200	1	1	0	0	0
23 Carter Bosch	1.04	0-0	6	0	0	0/0	2	8.2	6	1	1	3	11	2	0	0	.207	0	1	0	1	0
26 Caden Spivey	1.50	0-0	3	0	0	0/0	0	6.0	4	1	1	0	6	0	0	1	.182	1	0	0	0	0
17 Aidan Tyrell	1.56	2-1	5	0	0	0/0	0	17.1	9	9	3	6	17	1	0	3	.150	1	2	0	1	1
43 Will Mercer	4.15	1-0	5	0	0	0/0	1	8.2	8	4	4	2	14	0	0	1	.242	1	0	0	0	0
41 Jackson Dennies	4.40	0-2	5	5	0	0/0	0	14.1	12	8	7	7	13	3	1	2	.218	0	5	0	0	1
50 Sammy Cooper	5.25	2-0	7	0	0	0/0	1	12.0	15	7	7	3	5	2	0	1	.313	0	0	0	0	1
45 Justin Moore	6.00	0-0	3	0	0	0/0	0	3.0	1	3	2	5	1	0	0	0	.167	0	2	0	0	2
33 Radek Birkholz	8.16	0-1	6	4	0	0/0	0	14.1	15	16	13	8	14	5	0	1	.254	1	2	0	1	0
29 David Lally Jr.	8.59	0-0	5	2	0	0/0	0	7.1	10	7	7	8	4	2	0	0	.333	0	1	2	1	0
32 Matt Bedford	9.82	1-2	6	2	0	0/0	0	11.0	16	14	12	4	13	4	2	2	.340	4	2	1	1	0
10 Rory Fox	12.60	0-1	3	0	0	0/0	0	5.0	10	9	7	1	6	4	0	3	.400	2	0	0	0	0
49 Ricky Reeth	15.75	0-0	3	0	0	0/0	0	4.0	6	7	7	3	3	2	0	1	.333	0	0	0	1	0
25 Ryan Lynch	27.00	0-0	2	0	0	0/0	0	0.1	1	1	1	1	1	0	0	0	.500	0	0	0	0	0
Totals	4.97	10-8	18	18	0	0/0	4	154.0	143	103	85	66	155	37	3	17	.243	15	23	3	7	5
Opponents	4.86	8-10	18	18	0	1/1	5	159.1	123	97	86	73	168	22	3	15	.210	18	41	2	3	10

PB - Team (2), D Neri 1, V Martinez 1, Opp (8). Pickoffs - Team (2), M Bedford 1, D Lally 1, Opp (2). SBA/ATT - D Neri (8-11), A Tyrell (2-4), V Martinez (2-3), J Findlay (2-3), B Hely (1-2), R Fox (1-1), R Reeth (1-1), C Bosch (1-1), D Lally (1-1), J Dennies (1-1), J Moore (0-1).

## 2023 FIELDING STATISTICS

## 2023 Notre Dame Baseball Overall Statistics for Notre Dame (as of Mar 23, 2023) (All games Sorted by Fielding pct)

Player	c	ро	а	е	fld%	dp	sba	csb	sba%	pb	ci
34 Vinny Martinez	44	42	2	0	1.000	0	2	1	.667	1	0
44 Blake Hely	7	4	3	0	1.000	0	1	1	.500	0	0
7 Jack Zyska	5	5	0	0	1.000	0	0	0		0	0
20 Nick DeMarco	5	1	4	0	1.000	0	0	0		0	0
21 Brady Gumpf	4	4	0	0	1.000	0	0	0		0	0
50 Sammy Cooper	3	2	1	0	1.000	0	0	0		0	0
41 Jackson Dennies	3	2	1	0	1.000	0	1	0	1.000	0	0
12 Connor Hincks	3	3	0	0	1.000	0	0	0		0	0
33 Radek Birkholz	2	2	0	0	1.000	0	0	0		0	0
29 David Lally Jr.	2	0	2	0	1.000	0	1	0	1.000	0	0
23 Carter Bosch	2	0	2	0	1.000	0	1	0	1.000	0	0
13 Joey Spence	1	1	0	0	1.000	0	0	0		0	0
26 Caden Spivey	1	0	1	0	1.000	0	0	0		0	0
45 Justin Moore	1	1	0	0	1.000	0	0	1	.000	0	0
24 Jack Findlay	1	0	1	0	1.000	0	2	1	.667	0	0
32 Matt Bedford	1	0	1	0	1.000	0	0	0		0	0
8 Danny Neri	117	106	9	2	.983	0	8	3	.727	1	0
11 Jack Penney	58	18	39	1	.983	3	0	0		0	0
4 Carter Putz	155	141	10	4	.974	10	0	0		0	0
14 Zack Prajzner	73	25	46	2	.973	5	0	0		0	0
42 Brooks Coetzee	24	22	1	1	.958	1	0	0		0	0
3 Estevan Moreno	67	26	38	3	.955	7	0	0		0	0
6 TJ Williams	44	40	2	2	.955	0	0	0		0	0
30 DM Jefferson	10	9	0	1	.900	0	0	0		0	0
19 Casey Kmet	11	8	1	2	.818	0	0	0		0	0
17 Aidan Tyrell	4	0	3	1	.750	0	2	2	.500	0	0
43 Will Mercer	2	0	1	1	.500	0	0	0		0	0
10 Rory Fox	0	0	0	0	.000	0	1	0	1.000	0	0
47 Tony Lindwedel	0	0	0	0	.000	0	0	0		0	0
49 Ricky Reeth	0	0	0	0	.000	0	1	0	1.000	0	0
27 Gerry Peacock	0	0	0	0	.000	0	0	0		0	0
18 Nick Juaire	0	0	0	0	.000	0	0	0		0	0
25 Ryan Lynch	0	0	0	0	.000	0	0	0		0	0
Totals	650	462	168	20	.969	10	10	5	.667	2	0
Opponents	644	478	148	18	.972	6	19	6	.760	8	0

## 2023 MISCELLANEOUS STATISTICS

Score by innings	1	2	3	4	5	6	7	8	9	Total
Notre Dame	14	3	9	12	14	11	19	7	8	97
Opponents	9	10	18	13	9	13	17	12	2	103

Multiple Hit Games	2	3	4	5+	Total
4 Carter Putz	2	3	- 1	-	5
14 Zack Prajzner	4	1	-	-	5
42 Brooks Coetzee	3	1	-	-	4
11 Jack Penney	2	1	-	-	3
18 Nick Juaire	2	-	-	-	2
8 Danny Neri	1	1	-	-	2
30 DM Jefferson	1	-	-	-	1
6 TJ Williams	1	-	-	-	1
3 Estevan Moreno	1	-	- 1	-	1
TEAM	17	7	0	0	24

Multiple RBI Games	2	3	4	5+	Total
8 Danny Neri	3	1	-	-	4
4 Carter Putz	3	-	1	-	4
18 Nick Juaire	2	1	-	-	3
11 Jack Penney	1	-	-	1	2
7 Jack Zyska	1	1	-	-	2
14 Zack Prajzner	1	-	-	-	1
6 TJ Williams	1	-	-	-	1
3 Estevan Moreno	-	1	-	-	1
47 Tony Lindwedel	1	-	-	-	1
42 Brooks Coetzee	1	-	-	-	1
TEAM	14	4	1	1	20

Hitting Streaks	Longest	Current
18 Nick Juaire	5	1
14 Zack Prajzner	5	1
8 Danny Neri	4	-
4 Carter Putz	3	2
42 Brooks Coetzee	3	-
3 Estevan Moreno	3	-
6 TJ Williams	3	1
30 DM Jefferson	2	1
7 Jack Zyska	2	2
19 Casey Kmet	2	2
13 Joey Spence	2	2
11 Jack Penney	2	1
20 Nick DeMarco	1	-
34 Vinny Martinez	1	-
21 Brady Gumpf	1	-
12 Connor Hincks	1	1
47 Tony Lindwedel	1	1

Reached Base Streaks	Longest	Current
42 Brooks Coetzee	18	18
14 Zack Prajzner	16	1
11 Jack Penney	14	1
18 Nick Juaire	7	1
6 TJ Williams	6	1
3 Estevan Moreno	4	-
4 Carter Putz	4	2
8 Danny Neri	4	-
13 Joey Spence	3	3
30 DM Jefferson	3	1
19 Casey Kmet	3	3
7 Jack Zyska	2	2
12 Connor Hincks	2	2
34 Vinny Martinez	2	-
10 Rory Fox	1	1
47 Tony Lindwedel	1	1
20 Nick DeMarco	1	1
21 Brady Gumpf	1	-

## #1 COOPER CLAPP



Freshman | INF **Career Highs** Hits: Runs: **RBI:** SB:

News & Notes

#### **CAREER SUMMARY**

## **#3 ESTEVAN MORENO**

AN CONTRACTOR	Freshman   INF Career Highs Hits: 1 (2/26/2: Runs: 1 (2/26/2 RBI: 1 (2/18/23 HR: 1 (3/4/23 v	3 vs. UNCO 23 vs. UNC 5 vs. Lipsco	G)	N( •	R		d his fi				against Greensk												
							(	CARE	ER S	UMN	IARY												
Year	avg	gp-gs	ab	r	h	2b	3b	hr	rbi	tb	slg%	bb	hbp	SO	gdp	ob%	sf	sh	sb-att	ро	а	e	fld%
2023	.155	17-17	58	4	9	1	0	1	8	13	.224	6	3	24	0	.265	1	0	2-3	26	38	3	.955
TOTAL	.155	17-17	58	4	9	1	0	1	8	13	.224	6	3	24	0	.265	1	0	2-3	26	38	3	.955

Date Feb 17	Opponent	*2b	AB 3	<b>R</b> 0	н 0	RBI	<b>2B</b> 0	3B 0	HR	BB	SB	cs 0	HBP	SAC	SF	GDP	<b>K</b> 2	PO	A 3	Е 0	Avg .000
Feb 18	at Lipscomb at Lipscomb	*2b	4	Ő	0	1	Ő	0	Ő	0	0	0	1	Ő	0	0	2	1	5	0	.000
Feb 24	at UNC Greensboro	20 *2b	4	0	0	0	0	ő	Ő	1	1	0	1	0	1	0	2	2	2	0	.000
Feb 24	at UNC Greensboro	*2b *2b	2	0	ŏ	0	Ő	Ő	ŏ	6	4	0	4	Ő	4	Ň	2	3	2	Ő	.000
Feb 25	at UNC Greensboro	20 *2b	2	1	1	0	1	0	0	0	1	0	0	0	0	0	1	20	4	0	.000
		20 *2h	4			1		0	N N	0		0	0	0	N N	0	5	0	3	1	.067
Mar 03	at UAB	*2b *2b *2b	4	0		1	0	0	0	0	0	0	0	0	0	0	4	0			.105
Mar 04	at UAB	*2D	3			3					0		0	0	0	0	2	4	4	0	.136
Mar 05	at UAB	*2b *2b *2b	4	U U	0	1	0	0	Ŭ	U U	U	0	U U	Ŭ	0	Ŭ	3	2	2	0	.115
Mar 10	at Georgia Tech	^2b	4	Q	0	0	0	0	0	0	0	0	0	0	0	Q	3	1	1	0	.100
Mar 11	at Georgia Tech-1	*2b	2	1	1	0	0	0	0	0	0	0	0	0	0	0	0	1	2	0	.125
Mar 11	at Georgia Tech-2	*2b	4	1	1	0	0	0	0	2	0	0	0	0	0	0	1	3	3	1	.139
Mar 14	vs Saint Joseph's	*2Ď	4	0	0	0	0	0	0	0	0	0	0	0	0	0	0	1	1	0	.125
Mar 15	vs Saint Joseph's	*2b	3	0	1	1	0	0	0	1	0	0	1	0	0	0	1	4	0	0	.140
Mar 18	at Wake Forest-1	*2b	4	0	2	1	0	0	0	0	0	0	0	0	0	0	1	1	3	0	.170
Mar 18	at Wake Forest-2	*2b/ss	4	0	1	0	0	0	0	0	0	0	0	0	0	0	2	4	3	1	.176
Mar 19	at Wake Forest	*2b	3	0	0	0	0	0	0	1	0	0	0	0	0	0	3	0	1	0	.167
Mar 21	VALPARAISO	*2b	4	0	0	0	0	0	0	0	0	0	0	0	0	0	0	0	1	0	.155
Totals		17gs	58	4	9	8	1	Ō	1	6	2	1	3	0	1	Ö	24	26	38	3	.155

Graduate Student | INF

Career Highs

## **#4 CARTER PUTZ**



#### News & Notes

- · Leads the Irish with three home runs this season
- Started all 58 games last season Hits: 4 (3x, MR 6/19/22 vs. OU)
  - Lled the team in hits (81) and runs (55) and was second on the squad in doubles (13) and batting average (.339) • His 81 hits last season were the most hits in a single season since 2013
- HR: 2 (6/6/21 vs. CMU) RBI: 5 (2x, MR 4/9/22 vs. CU)

Runs: 3 (11x, MR 5/10/22 vs. MSU)

• Recognized by Perfect Game as one of the top 50 seniors in the country heading into the 2023 season

#### **CAREER SUMMARY**

Year	avg	gp-gs	ab	r	h	2b	3b	hr	rbi	tb	slg%	bb	hbp	S0	gdp	ob%	sf	sh	sb-att	ро	а	e	fld%
2019	.264	52-47	174	27	46	8	1	1	19	59	.339	19	1	41	4	.335	3	6	5-6	21	15	2	.947
2020	.438	4-4	16	4	7	2	1	0	3	11	.688	2	0	3	0	.500	0	0	0-0	0	0	0	.000
2021	.305	47-47	187	40	57	11	3	6	45	92	.492	17	5	32	3	.369	5	1	3-3	0	0	0	.000
2022	.345	57-57	235	55	81	13	3	8	48	124	.528	21	2	51	7	.398	3	0	2-2	476	20	5	.990
2023	.277	18-18	65	12	18	2	0	3	13	29	.446	6	2	14	0	.351	1	0	0-0	141	10	4	.974
TOTAL	.309	178-173	677	138	209	36	8	18	128	315	.465	65	10	141	14	.372	12	7	10-11	638	45	11	.984

				#4	Cart	er Pu	tz - 1	8 gar	nes (	All ga	ames	)									
Date	Opponent	Pos	AB	R	Н	RBI	2B	3B	HR	BB	SB	CS	HBP	SAC	SF	GDP	κ	PO	Α	E	Avg
Feb 17	at Lipscomb	*1b	4	0	0	0	0	0	0	0	0	0	0	0	0	0	2	4	0	0	.000
Feb 18	at Lipscomb	*1b	5	1	1	0	0	0	0	0	0	0	0	0	0	0	2	8	0	0	.111
Feb 19	at Lipscomb	*1b	3	1	0	0	0	0	0	1	0	0	0	0	0	0	0	4	0	0	.083
Feb 24	at UNC Greensboro	*1b	4	2	3	1	0	0	0	0	0	0	1	0	0	0	0	7	1	0	.250
Feb 25	at UNC Greensboro	*1b	3	0	0	0	0	0	0	0	0	0	0	0	0	0	1	8	0	2	.211
Feb 26	at UNC Greensboro	*1b	3	1	1	0	0	0	0	1	0	0	0	0	0	0	1	7	2	0	.227
Mar 03	at UAB	*1b	3	0	0	2	0	0	0	0	0	0	0	0	1	0	1	11	1	1	.200
Mar 04	at UAB	*1b	4	1	1	0	0	0	0	0	0	0	0	0	0	0	1	11	0	0	.207
Mar 05	at UAB	*1b	4	0	0	0	0	0	0	0	0	0	0	0	0	0	0	6	0	0	.182
Mar 10	at Georgia Tech	*1b	4	0	2	1	0	0	0	0	0	0	1	0	0	0	1	10	1	0	.216
Mar 11	at Georgia Tech-1	*1b	3	0	0	0	0	0	0	0	0	0	0	0	0	0	0	11	0	0	.200
Mar 11	at Georgia Tech-2	*1b	5	1	3	2	1	0	1	0	0	0	0	0	0	0	1	8	0	0	.244
Mar 14	vs Saint Joseph's	*1b	4	1	3	4	0	0	1	0	0	0	0	0	0	0	1	9	0	0	.286
Mar 15	vs Saint Joseph's	*1b	4	1	2	2	0	0	1	1	0	0	0	0	0	0	0	8	0	0	.302
Mar 18	at Wake Forest-1	*1b	3	0	0	0	0	0	0	1	0	0	0	0	0	0	0	9	2	0	.286
Mar 18	at Wake Forest-2	*1b	3	0	0	0	0	0	0	0	0	0	0	0	0	0	1	4	0	1	.271
Mar 19	at Wake Forest	*1b	3	1	1	0	1	0	0	1	0	0	0	0	0	0	2	5	2	0	.274
Mar 21	VALPARAISO	*1b	3	2	1	1	0	0	0	1	0	0	0	0	0	0	0	11	1	0	.277
Totals	5464 S	18gs	65	12	18	13	2	0	3	6	0	0	2	0	1	0	14	141	10	4	.277
		85. - A-17.774																			
On base	pct351 · Slugging pct	446																			
		101101111111111111111																			

Hits: 2 (5x, MR 3/29/22 vs. NIU) Runs:2 (6x, MR 3/29/22 vs. NIU) HR: 1 (2x MR 2/17/23 vs. LU9) RBI: 2 (2x, MR 2/25/22 vs. MC) SB: 1 (2x, MR 3/15/22 vs. Valpo)

## #6 TJ WILLIAMS



### Junior | OF

**Career Highs** 

News & Notes

• Hit the first homerun of the 2023 season in the first game of the year at Lipscomb (2/17/23)

#### **CAREER SUMMARY**

fear 🛛 👘	avg	gp-gs	ab	r	h	2b	3b	hr	rbi	tb	slg%	bb	hbp	SO	gdp	ob%	sf	sh	sb-att	ро	а	e	fld
2021	.333	12-0	6	7	2	0	0	0	3	2	.333	3	0	3	0	.556	0	0	0-0	4	0	1	.80
2022	.254	28-14	71	16	18	3	2	1	10	28	.394	3	1	17	0	.289	1	4	2-2	41	1	2	.9
2023	.172	18-18	64	11	11	3	0	1	4	17	.266	4	6	19	0	.284	0	4	4-7	40	2	2	.9
TOTAL	.220	58-32	141	34	31	6	2	2	17	47	.333	10	7	39	0	.302	1	8	6-9	85	3	5	.9

Date	Opponent	Pos	AB	R	H	RBI	2B	3B	HR	BB	SB	CS	HBP	SAC		GDP	<b>K</b> 2	PO	<b>A</b> 0	E	Avg .250
Feb 17	at Lipscomb	*of	4		1	2	0	0	1	0	0	0	0	0	0	0	2	2		0	.250
Feb 18	at Lipscomb	*of	4	1	1	0	0	0	0	0	0	0	1	0	0	0	3	4	0	0	.250
Feb 19	at Lipscomb	*of	3	0	0	0	0	0	0	Ŭ,	U U	0	0	ų	0	0	1	1	0	0	.182
Feb 24	at UNC Greensboro	*of	5	1	0	0	0	0	0	0	0	0	0	1	0	0	0	5	0	0	.125
Feb 25	at UNC Greensboro	*of	4	Q	1	Q	1	0	0	0	Q	Q	0	0	0	0	1	1	1	1	.150
Feb 26	at UNC Greensboro	*of	55	1	2	1	0	0	0	0	1	1	0	0	0	0	0	2	0	0	.200
Mar 03	at UAB	*of	5	1	1	0	1	0	0	0	1	0	0	0	0	0	1	4	0	0	.200
Mar 04	at UAB	*of	4	0	0	0	0	0	0	0	1	0	1	0	0	0	1	2	0	0	.176
Mar 05	at UAB	*of	4	0	1	0	0	0	0	0	0	0	0	0	0	0	0	2	1	0	.184
Mar 10	at Georgia Tech	*of	1	0	0	0	0	0	0	1	0	1	1	1	0	0	1	0	0	0	.179
Mar 11	at Georgia Tech-1	*of	2	03	0	0	0	0	0	0	0	0	0	0	0	0	0	3 2	0	0	.171
Mar 11	at Georgia Tech-2	*of	3	3	1	Ő	Ō	0	Ő	1	0	Ő	1	1	0	0	1	2	0	Ő	.182
Mar 14	vs Saint Joseph's	*of	3	2	0	Ő	Ō	Ő	Ő	2	1	Õ	Ó	Ó	Õ	Ō	1	4	Õ	Ō	.170
Mar 15	vs Saint Joseph's	*of	5	1	1	Ĭ	Ĭ	Ŏ	Õ	ō	Ó	Õ	Õ	Ŏ	Ŏ	Ŏ	2	2	Ŏ	Õ	.173
Mar 18	at Wake Forest-1	*of	ž	Ó	1	Ó	Ó	ŏ	ŏ	ŏ	ŏ	ŏ	Ĭ.	ĭ	ŏ	ŏ	ō	1	ŏ	ŏ	.185
Mar 18	at Wake Forest-2	*of	2 3	ŏ	Ó	ŏ	ŏ	ŏ	ŏ	ŏ	ŏ	ŏ	Ó	Ó	ŏ	ŏ	Ž	ż	ŏ	ŏ	.175
Mar 19	at Wake Forest	*of	ŭ	ŏ	ŏ	ŏ	ŏ	ŏ	ŏ	ŏ	ŏ	ŏ	ŏ	ŏ	ň	ŏ	3	1	ŏ	ĭ	.164
Mar 21	VALPARAISO	*of	3	ň	1	ŏ	ŏ	ŏ	ň	ŏ	ŏ	1	1	ŏ	ň	ŏ	ň	2	ŏ	ó	.172
Totals		18gs	64	11	11	- 1	3	0	1	- 1	1	- 2	6	- 1	0	- Ň	19	40	2	2	.172
101015		logs	04	11		4	5	0	1	4	4	5	0	4	U	0	19	40	2	2	.172

Graduate Student | OF

Hits: 4 (6/11/22 at UT)

Runs: 3 (2x, MR 5/17/22 at NU) HR: 2 (4/24/22 vs. WF) RBI: 4 (3x, MR 5/1/22 vs. BC)

**Career Highs** 

## **#7 JACK ZYSKA**



#### News & Notes

• Recorded his first home run of the 2023 season in win over Valpo (3/21/23)

- Hit one of four home runs in the 8-6 win over #1 Tennessee in game one last season (6/10/22)
- Also set a career high with 4 hits against #1 Tennessee (6/11/22)

#### **CAREER SUMMARY**

Year	avg	gp-gs	ab	r	h	2b	3b	hr	rbi	tb	slg%	bb	hbp	SO	gdp	ob%	sf	sh	sb-att	ро	а	e	fld%
2019	.211	44-30	114	15	24	6	1	2	21	38	.333	12	1	26	2	.285	3	3	2-3	38	0	3	.927
2020	.300	4-2	10	2	3	1	0	1	2	7	.700	0	0	1	0	.300	0	0	0-0	0	0	0	.000
2021	.189	20-11	37	4	7	1	0	0	0	8	.216	8	0	14	0	.333	0	1	5-5	17	1	1	.947
2022	.298	44-37	151	34	45	12	0	13	38	96	.636	19	3	42	2	.385	1	0	7-8	29	0	0	1.000
2023	.107	10-9	28	4	3	1	0	1	7	7	.250	5	0	12	0	.242	0	0	1-1	5	0	0	1.000
TOTAL	.241	122-89	340	59	82	21	1	17	68	156	.459	44	4	95	4	.332	4	4	15-17	89	1	4	.957

Date Feb 17	Opponent	Pos *dh	<b>АВ</b> 3	R	H	RBI	2B	3B	HR	BB	SB	CS	HBP	SAC	SF	GDP	K	PO	<b>A</b> 0	E	Avg .000
Feb 17	at Lipscomb at Lipscomb	*of	3	1	1	2	1	0	0	1	0	0	0	0	0	0	2	0	0	0	.000
Feb 19	at Lipscomb	*of	4	0	6	2		0	0	0	0	0	0	0	0	0	4	2	0	0	.143
Mar 11	at Georgia Tech-1	*of of	1	0	0	0	Ő	ő	ŏ	Ő	ő	ő	Ő	ő	ň	Ő	1	6	ő	0	.125
Mar 11	at Georgia Tech-2	*of	4	1	ŏ	1	ŏ	ŏ	ŏ	1	ŏ	ŏ	ŏ	ŏ	ŏ	ŏ	2	ŏ	ŏ	ŏ	.077
Mar 14	vs Saint Joseph's	*of *of	3	Ó	Ŏ	Ó	Ŏ	Ŏ	Ŏ	Ó	Ŏ	Ŏ	Ŏ	Ŏ	Ŏ	Ŏ	1	Ž	Ŏ	Ŏ	.062
Mar 18	at Wake Forest-1	*of	4	Ő	Ő	Ő	Õ	Ő	Ő	Ő	Ő	Ő	Ő	Ő	Õ	Ő	2	0	Ő	Ő	.050
Mar 18	at Wake Forest-2	*of	2	Ő	Ő	Ő	0	Ő	Ő	0	Ő	0	Ő	0	0	Ő	1	0	Ő	0	.045
Mar 19	at Wake Forest	*of	3	0	1	1	0	0	0	1	0	0	0	0	0	0	1	1	0	0	.080
Mar 21	VALPARAISO	*dh	3	2	1	3	0	0	1	1	1	0	0	0	0	0	0	0	0	0	.107
Totals		9gs	28	4	3	7	1	0	1	5	1	0	0	0	0	0	12	5	0	0	.107
	pct242 • Slugging pct	-																			

Hits: 3 (2x, MR 4/10/22 vs. CU)

Runs: 2 (4/5/21 at UP) HR: 1 (4x MR 3/5/23 vs UAB) RBI: 3 (2/26/22~2 vs. MU)

Junior | C

**Career Highs** 

## **#8 DANNY NERI**



#### News & Notes

•

.

• Leads the Irish with three home runs this season

- Recorded his second homerun of the season at UAB on 3/5/23
- Hit his first homer of the season in the top of the ninth to give the Irish the 6-5 win over UNCG (2/24/23)

#### **CAREER SUMMARY**

fear	avg	gp-gs	ab	r	h	2b	3b	hr	rbi	tb	slg%	bb	hbp	<b>S</b> 0	gdp	ob%	sf	sh	sb-att	ро	а	е	fld%
2021	.261	13-8	23	3	6	0	0	0	1	6	.261	1	2	4	0	.346	0	0	1-1	60	5	0	1.000
2022	.266	26-17	64	10	17	3	1	2	11	28	.438	5	2	14	0	.333	1	0	1-1	175	29	1	.995
2023	.261	14-12	46	7	12	2	1	3	11	25	.543	3	1	12	0	.320	0	1	0-0	106	9	2	.983
OTAL	.263	53-37	133	20	35	5	2	5	23	59	.444	9	5	30	0	.331	1	1	2-2	341	43	3	.992

				#0	Dan	ny Ne	11 - 1	+ gai	103 (	All ge	inco	,									
Date Feb 18	Opponent at Lipscomb	Pos *c	AB 2	R 1	H 1	RBI 1	2B 1	3B	HR	BB 2	SB	CS	HBP 1	SAC	SF	GDP	К 1	<b>PO</b> 9	A 2	E	Avg .500
Feb 19	at Lipscomb	*c	3	ó	ó	Ó	ó	ŏ	ŏ	Ő	ŏ	ŏ	ó	ő	ŏ	ő	ó	12	1	ŏ	.200
Feb 24	at UNC Greensboro	C	1	1	1	ž	ŏ	ŏ	1	ŏ	ŏ	ŏ	ŏ	ŏ	ŏ	ŏ	ŏ	4	ó	ő	.333
Feb 25	at UNC Greensboro	*c	3	ó	ó	ō	ŏ	ŏ	ó	ŏ	ŏ	ŏ	ŏ	ŏ	ŏ	ŏ	ĭ	7	4	2	.222
Feb 26	at UNC Greensboro	*c	4	ő	1	2	ő	ő	ŏ	ő	õ	ő	ŏ	ŏ	ő	ŏ	1	10	Ō	0	.231
Mar 03	at UAB	*c	4	1	1	2	ő	ő	ŏ	ŏ	ő	ŏ	ŏ	ŏ	ŏ	ŏ	1	7	1	ő	.235
Mar 05	at UAB	*c	Ā	2	à	1	õ	1	1	ŏ	õ	ŏ	ŏ	ŏ	ŏ	ŏ	0	7	0	õ	.333
Mar 10	at Georgia Tech	*c	5	ō	1	ó	ő	ó	ó	ŏ	õ	ŏ	ŏ	ŏ	ŏ	ŏ	1	6	ő	ő	.308
Mar 11	at Georgia Tech-1	*c	3	ŏ	0	ŏ	ő	ő	ŏ	ŏ	ŏ	ŏ	ŏ	ŏ	ő	ŏ	1	6	ő	ő	.276
Mar 14	vs Saint Joseph's	C	1	ŏ	ŏ	ŏ	ň	ň	ŏ	ŏ	ň	ŏ	ŏ	ŏ	ň	ŏ	1	š	1	ň	.267
Mar 15	vs Saint Joseph's	*c	4	1	2	ă	ő	ő	1	1	õ	ŏ	ŏ	ŏ	ŏ	ŏ	0	ĕ	0	ő	20/
Mar 18	at Wake Forest-1	*c	Ā	1	1	ŏ	1	ň	0	ó	ň	ň	ŏ	ŏ	ň	ŏ	2	7	ň	ň	.294
Mar 19	at Wake Forest	*c	Ā	6	1	ŏ	0	ő	ŏ	ŏ	ŏ	ŏ	ŏ	ŏ	ŏ	ŏ	2	15	ő	ő	.286
Mar 21	VALPARAISO	*c	4	ő	0	ŏ	ő	ő	ŏ	Ő	ő	ŏ	ŏ	1	ő	ŏ	1	7	ň	Ő	.261
Totals		12gs	46	7	12	11	2	1	3	3	0	0	1	1	0	0	12	106	9	2	.261
		-90		·			-	•	Ŭ	•	•	Ŭ		•	Ũ	•				-	
On base	pct320 • Slugging pct.	543																			

(	TND	
and	-24	
1	2.	P
(C	E	P
K	×	
123	1	AG

Freshman | C Career Highs Hits: Runs: RBI:

## **#9 RJ RICKABAUGH**

News & Notes

CAREER SUMMARY



## **#10 RORY FOX**

• Threw a career-high four strikeouts against UNCG (2/25/23)

News & Notes



ſ

#### Freshman | INF/RHP

Career Highs IP: 2.0 (2/25/23 vs. UNCG) Strikeouts: 4 (2/25/23) vs. UNCG)

#### **CAREER SUMMARY**

Year	avo	gp-gs	ab	r	h	2ь	3Ь	hr	rbi	tb	sla%	bb	hbo	50	ado	ob%	sf	sh	sb-att		DO	a	8	fid?
2023	.000	1-0	1	0	0	0	0	0	0	0	.000	1	0	0	0	.500	0	0	0-0		0	0	0	.000
TOTAL	.000	1-0	1	0	0	0	0	0	0	0	.000	1	0	0	0	.500	0	0	0-0		0	0	0	.000
Year	era	w-l	арр	gs	cg	sho	sv	ip	h		r er	bb	50	28	b 3b	hr		Ы	bavg	wp	hbp	bk	sfa	sha
2023	12.60	0-1	3	0	0	0/0	0	5.0	10	ş	3 7	1	6	4	1 0	3	2	26	.400	2	0	0	0	(
2020																								

					#10	Rory	y Fox	-1 ga	me (A	ll gam	es)									
Date Mar 18 Totals	Opponent at Wake Forest-2	Pos ph/dh Ogs	AB	B R 1 () 1 ()	<b>?</b> )	н RI 0 0	BI 2 0 0	1 <b>B 3B</b> 0 0 0 0	HR 0 0	BB 1	sв с 0 0	с <b>з нв</b> р 0 0 0 0	5AC 0 0	SF 0	GDP 0	к 0 0	<b>PO</b> 0	A 0 0	е 0 0	Avg .000 .000
On base	pct500 · Slugging pct	000																		
On base	pct500 • Slugging pct	000			_	_														
On base	pct500 • Slugging pct	000		#10	Ro	ry Fo	x - 3	appea	rances	s (All g	ames)	)								
Date	Opponent	000 GS	IP	н	R	ER	ж - 3 ВВ	appea so	rance: 2B	3B H	R W	VP BK	нвр	IBB	Score		4	Sv	ERA	
Date Feb 19	Opponent at Lipscomb	GS	1.2	н 2	R 3	ER 2	вв 1	<b>so</b> 1	2B 1	зв н 0	r w	VP BK	0	IBB 0	2-4	0	-1	0	10.80	35
Date	Opponent	GS		н	R	ER				3B H	<b>r w</b> 0 3	VP BK	0	IBB 0 0			-1 -1			35 44

Hits: 2 (7x, MR 5/27/22 vs. UVA)

Runs:2 (3x, MR 5/17/22 at NU) HR: 1 (3x, MR 5/21/22 at UM) RBI: 3 (5/17/22 at NU)

Sophomore | INF

**Career Highs** 

## **#11 JACK PENNEY**



#### News & Notes

• Leads the Irish with three home runs this season

• Made his collegiate debut against Manhattan (2/18/22)

• Hit his first career home run and tied a career high with 2 RBI against Valpo (4/19/22)

#### **CAREER SUMMARY**

Year	avg	gp-gs	ab	r	h	2b	3b	hr	rbi	tb	slg%	bb	hbp	<b>S</b> 0	gdp	ob%	sf	sh	sb-att	ро	а	е	fld%
2022	.288	39-18	73	16	21	6	2	4	19	43	.589	12	4	23	1	.407	2	3	4-4	26	49	3	.962
2023	.183	18-18	60	13	11	3	1	3	13	25	.417	15	0	16	1	.347	0	2	5-5	18	39	1	.983
TOTAL	.241	57-36	133	29	32	9	3	7	32	68	.511	27	4	39	2	.380	2	5	9-9	44	88	4	.971

Date	Opponent	Pos *3b	AB 4	R	н 0	RBI 0	2B 0	3B 0	HR 0	BB	SB	CS 0	HBP 0	SAC	SF 0	GDP 0	K	PO 2	A	E 0	Avg .000
Feb 17 Feb 18	at Lipscomb	*3b	3	1	0	ő	0	ő	0	1	1	0	0	1	0	1	6	2	Ó	1	.000
Feb 19	at Lipscomb	*3b	0	1	1	2	0	ő	1	1	6	0	0		0		1	2	1	ó	.100
Feb 24	at Lipscomb at UNC Greensboro	*3b	3		Ó	ő	ŏ	ŏ	ó	-	Ň	Ő	Ő	ŏ	Ő	ŏ		0	3	ŏ	.071
Feb 24	at UNC Greensboro	*3b	3		0	0	0	0	0	1	0	0	Ő	0	0	Ő		2	3	ő	
Teb 25		*3b	3	1	Ő	1	0	0	0		0	0		0			0	1	3		.059
Feb 26	at UNC Greensboro	3D *2b	3		1		0	1	0		0	0	0	0	0	0	0		5	0	.050
Mar 03 Mar 04	at UAB	*3b *3b	2	-		1	0		ő	2	0	0	0	0	0		1	0	3		.087 .080
	at UAB	3D *2b	4		0		0	0	0	4	0	0	0	0	0	0	1	0	3	0	
Mar 05	at UAB	*3b	3	1	U U	ő	Ő	0	0		0	U U	0	0	0	Ő	2	4		0	.071
Mar 10	at Georgia Tech	*3b	4		0	0	0	0	0		0	0	0	0	0	0	3	2	4	0	.062
Mar 11	at Georgia Tech-1	*3b	5	U U	1	1		Ŭ	Ų	U U	Ŭ,	U U	Ŭ,	Ŭ,	Ŭ,	0	U U	0	2	0	.081
Mar 11	at Georgia Tech-2	*3b	5	2	3	5	1	0	1	1	0	0	0	0	0	0	2	0	2	0	.143
Mar 14	vs Saint Joseph's	*3b	2	0	0	1	0	0	0	2	0	0	0	Q	0	0	0	1	3	0	.136
Mar 15	vs Saint Joseph's	*3b	4	1	2	1	U U	0	1	1	1	0	0	1	0	0	0	0	1	0	.167
Mar 18	at Wake Forest-1	*3b	4	0	1	0	0	0	0	0	0	0	0	0	0	0	2	0	3	0	.173
Mar 18	at Wake Forest-2	*3b	1	0	0	0	0	0	0	0	0	0	0	0	0	0	1	1	0	0	.170
Mar 19	at Wake Forest	*3b	4	0	0	1	0	0	0	Q	1	0	0	0	0	0	2	1	1	0	.158
Mar 21	VALPARAISO	*3b	3	2	2	0	1	0	0	1	1	0	0	0	0	0	0	3	3	0	.183
Totals		18gs	60	13	11	13	3	1	3	15	5	0	0	2	0	1	16	18	39	1	.183
	pct347 • Slugging pct.																				

## **#12 CONNOR HINCKS**



Junior | INF Career Highs Hits: -Runs: -

HR: -RBI: - News & Notes

Transfer from Virginia (2021)

#### **CAREER SUMMARY**

Year	avg	gp-gs	ab	r	h	2b	3b	hr	rbi	tb	sig%	bb	hbp	50	gdp	ob%	sf	sh	sb-att	ро	а	e	fid%
2022	.000	3-0	2	0	0	0	0	0	0	0	.000	0	0	1	0	.000	0	0	0-0	2	0	0	1.000
2023	.500	4-0	2	1	1	0	0	0	1	1	.500	2	0	0	0	.750	0	0	0-0	3	0	0	1.000
TOTAL	.250	7-0	4	1	1	0	0	0	1	1	.250	2	0	1	0	.500	0	0	0-0	5	0	0	1.000

nte	Opponent	Pos	AB	R	н	RBI	2B	3B	HR	BB	SB	CS	HBP	SAC	SF	GDP	ĸ	PO	Α	E	Av .00
ab 25	at UNC Greensboro	ph	0	0	0	0	0	0	0	1	0	0	0	0	0	0	0	0	0	0	.00
ar 11	at Georgia Tech-1	ph/1b ph/1b	1	0	0	0	0	0	0	0	0	0	0	0	0	0	0	1	0	0	.00
ar 11	at Georgia Tech-2	ph/1b	0	0	0	1	0	0	0	1	0	0	0	0	0	0	0	1	0	0	.00
ar 18	at Wake Forest-2	1b	1	1	1	0	0	0	0	0	0	0	0	0	0	0	0	1	0	0	.50
otals		0gs	2	1	1	1	0	0	0	2	0	Ó	0	0	0	0	Ó	3	0	0	.50

## **#13 JOEY SPENCE**



Sophomore | C

Career Highs

News & Notes

• Made his collegiate debut against Manhattan (2/18/22)

Hits: 1 (3x, MR 3/29/22 vs. NIU) Runs:1 (2/25/22 vs. MC) HR: -RBI: 1 (3x, MR 3/29/22 vs. NIU)

#### **CAREER SUMMARY**

Year	avg	gp-gs	ab	r	h	2b	3b	hr	rbi	tb	sig%	bb	hbp	50	gdp	ob%	sf	sh	sb-att	po	а	e	fid%
2022	.231	14-1	13																	7	1	0	1.000
2023	.333	5-0	6	0	2	0	0	0	0	2	.333	1	0	2	0	.429	0	0	0-0	1	0	0	1.000
TOTAL	.263	19-1	19	1	5	3	0	0	3	8	.421	3	0	7	0	.348	1	0	0-0	8	1	0	1.000

				#13	Joe	y Spe	nce -	5 ga	mes	(All g	james	s)									
Date Feb 25 Mar 04 Mar 11 Mar 11 <u>Mar 18</u> Totals	Opponent at UNC Greensboro at UAB at Georgia Tech-1 at Georgia Tech-2 at Wake Forest-2	Pos ph dh/ph c ph <u>ph/c</u> 0gs	AB 1 2 1 0 2 6	R 0 0 0 0 0	H 0 1 0 1 2	<b>RBI</b> 0 0 0 0	2B 0 0 0 0 0	3B 0 0 0 0 0	HR 0 0 0 0 0	BB 0 0 1 0	SB 0 0 0 0 0	CS 0 0 0 0 0	HBP 0 0 0 0 0	SAC 0 0 0 0 0	SF 0 0 0 0 0	GDP 0 0 0 0 0	к 0 1 0 1 2	PO 0 1 0 0	A 0 0 0 0 0 0	E0000000000000000000000000000000000000	Avg .000 .250 .250 .333 .333
On base	pct429 • Slugging pct.																				

## **#14 ZACK PRAJZNER**

14 JEE	Graduate Student   INF Career Highs Hits: 4 (5/26/21 vs. VT) Runs: 3 (6x, MR 4/24/22 vs. WF) HR: 1 (16x, MR 3/21/23 vs Valpo) RBI: 4 (3x, MR 5/17/22 at NU)	<ul> <li>News &amp; Notes</li> <li>Recorded his first home run of the 2023 season in win over Valpo (3/21/23)</li> <li>2022 Statesboro Regional All-Tournament Team</li> <li>Fourth on the team in hits (58) and runs (44) in 2022 season</li> <li>Recognized by Perfect Game as one of the top 50 seniors in the country heading into the 2023 season</li> </ul>
		CAREER SUMMARY

#### CAREER SUMMARY


Year	avg	gp-gs	ab	r	h	2b	3b	hr	rbi	tb	slg%	bb	hbp	SO	gdp	ob%	sf	sh	sb-att	ро	а	е	fld%
2019	.261	43-30	92	11	24	5	0	1	8	32	.348	8	10	23	5	.382	0	5	2-3	45	80	10	.926
2020	.200	6-6	20	4	4	0	0	1	4	7	.350	5	0	4	0	.360	0	1	0-0	7	12	2	.905
2021	.280	47-47	157	32	44	8	0	6	23	70	.446	21	6	42	1	.380	3	5	3-6	63	135	8	.961
2022	.287	57-57	202	44	58	8	0	6	35	84	.416	18	5	39	3	.355	3	2	2-5	67	145	10	.955
2023	.277	18-18	65	15	18	4	0	1	5	25	.385	11	6	12	0	.427	0	0	2-2	25	46	2	.973
TOTAL	.276	171-158	536	106	148	25	0	15	75	218	.407	63	27	120	9	.377	6	13	9-16	207	418	32	.951

#### 2023 GAME-BY-GAME

Date Feb 17	Opponent at Lipscomb	Pos *SS	AB	R	H	RBI 0	<b>2B</b> 0	3B 0	HR 0	BB 1	<b>SB</b> 0	cs 0	HBP	SAC	<b>SF</b> 0	GDP 0	<b>к</b> 2	PO 1	<b>A</b> 0	Е 0	Avg .000
Feb 18	at Lipscomb	*SS	3	1	ŏ	ő				1	ŏ	ő	1	ő	ŏ	-	2	1	2	ŏ	.000
Feb 19	at Lipscomb	*SS	3	ò	Ĭ	ŏ	0	0	0	ò	ŏ	ŏ	Ó	ŏ	ŏ	0	2 0	2	1	0	.111
eb 24	at UNC Greensboro	*ss	ž	Ĭ	2	ŏ	ŏ	ŏ	ŏ	ž	Ĭ	ŏ	Ĭ	ŏ	ŏ	ŏ	ŏ	3	4	Ĭ	.273
eb 25	at UNC Greensboro	*ss	4	Ò	1	ŏ	Ĭ	ŏ	ŏ	ō	Ó	ŏ	Ó	ŏ	ŏ	ŏ	ŏ	ŏ	2	Ó	.267
eb 26	at UNC Greensboro	*ss	3	Ž	Ó	Ŏ	Ó	Ŏ	Ŏ	1	1	Ŏ	Ŏ	Ŏ	Ŏ	Ŏ	1	Ĭ	1	Ŏ	.222
/ar 03	at UAB	*ss	4	1	2	Ő	Ő	Ő	Ő	Ó	Ó	Ő	1	0	Ő	0	Ó	3	4	Ő	.273
/lar 04	at UAB	*SS	5	1	2	0	Ő	Ő	0	0	0	0	0	0	0	0	0		1	0	.296
/lar 05	at UAB	*ss	3	0	0	0	0	0	0	0	0	0	1	0	0	0	0	0	2	0	.267
/lar 10	at Georgia Tech	*SS	5	1	1	1	Ő	Ő	0	Ő	Ő	Ő	0	Ő		Ő	1		4	0	.257
Mar 11	at Georgia Tech-1	*ss	3	0	1	0	0	0	0	1	0	0	0	0	0	0	1	0	4	0	.263
Mar 11	at Georgia Tech-2	*ss	6	2	3	2	1	0	0	0	0	0	1	0	0	0	0	0	4	0	.295
Mar 14	vs Saint Joseph's	*ss	3	3	1	0	0	0	0	2	0	0	0	0	0	0	0	1	4	0	.298
Mar 15	vs Saint Joseph's	*ss	5	1	2	0	1	0	0	1	0	0	0	0	0	0	2	2	7	0	.308
/lar 18	at Wake Forest-1	*ss	3	0	0	0	0	0	0	1	0	0	0		0		0	3	1	0	.291
Mar 18	at Wake Forest-2	*SS	3	0	1	1	1	0	0	0	0	0	0	0	0	0	2	3	2	1	.293
Mar 19	at Wake Forest	*ss	4	0	0	0	0	0	0	0	0	0	0	0	0	0	0	1	1	0	.274
Mar 21	VALPARAISO	*ss	3	2	1	1	0	0	1	1	0	0	1	0	0	0	1	1	2	0	.277
Totals		18gs	65	15	18	5	4	0	1	11	2	0	6	0	0	0	12	25	46	2	.277
	pct427 • Slugging pct	•	65	15	18	5	4	0	1	11	2	0	6	0	0	0	12	25	46	2	.21

Г

## **#16 DRAYK BOWEN**



Freshman | INF Career Highs Hits: --Runs: --RBI: --

#### News & Notes

• Also a member of the Notre Dame football team

**CAREER SUMMARY** 

## **#17 AIDAN TYRELL**



#### Senior/LHP

IP: 8.0 (6/6/21 vs. CMU) Strikeouts: 6 (3x, MR 2/18/22

**Career Highs** 

vs. MU)

News & Notes

- Tied a career high with 6 strikeouts against Manhattan (2/18/22)
  - Led the Irish starters in 2021 with a 2.70 ERA

#### **CAREER SUMMARY**

Year	avg	gp-gs	ab	r	h	2b	3b	hr	rbi	tb	sig%	bb	hbp	90	gdp	ob%	sf	sh	sb-att		ро	8	e	fid%
2019	.000	0-0	0	0	0	0	0	0	0	0	.000	0	0	0	0	.000	0	0	0-0		1	0	0	1.000
2020	.000	0-0	0	0	0	0	0	0	0	0	.000	0	0	0	0	.000	0	0	0-0		0	2	0	1.000
2021	.000	0-0	0	0	0	0	0	0	0	0	.000	0	0	0	0	.000	0	0	0-0		1	8	0	1.000
2022	.000	0-0	0	0	0	0	0	0	0	0	.000	0	0	0	0	.000	0	0	0-0		5	10	1	.938
2023	.000	0-0	0	0	0	0	0	0	0	0	.000	0	0	0	0	.000	0	0	0-0		0	3	1	.750
TOTAL	.000	0-0	0	0	0	0	0	0	0	0	.000	0	0	0	0	.000	0	0	0-0		7	23	2	.938
Year	era	w-l	app	gs	cg	sho	sγ	ip	h		r er	bb	50	2b	3b	hr		bf	bavg	wp	hbp	bk	sfa	sha
2019	15.00	0-1	9	1	0	0/0	0	6.0	6	12	2 10	12	5	2	0	1	3	38	.240	1	1	0	0	0
2020	6.75	0-0	2	0	0	0/0	0	2.2	1	2	2 2	2	3	0	0	0	1	11	.125	1	0	0	0	1
2021	2.70	5-1	17	8	0	0/2	2	60.0	50	- 19	9 18	19	43	5	2	6	24	15	.230	3	5	0	2	2
2022	3.75	5-2	26	5	0	0/2	2	48.0	55	- 28	3 20	15	37	9	0	4	21	16	.285	6	5	0	1	2
	1.56	2-1	5	0	0	0/0	0	17.1	9	9	3 3	6	17	1	0	3	7	70	.150	1	2	0	1	1
2023	1.00	2-1	~																	-	_		-	

				#1	7 A	idan	Tyre	ll - 3 ga	ames	(All g	james	5)								
Date Feb 18 Mar 05 <u>Mar 18</u> Totals	Opponent at Lipscomb at UAB at Wake Forest-1	Pos p p Ogs	AB 0 0 0 0			0	0	<b>B 3B</b> 0 0 0 0 0 0 0 0	HR 0 0 0	<b>BB</b> 0 0 0	SB 0 0 0	<b>CS</b> 0 0 0	НВР 0 0 0	5AC 0 0 0	SF 0 0 0	GDP 0 0 0	K PC 0 0 0 0	<b>D</b> A D 1 D 1 D 1 D 3	E 0 1 0	Avg .000 .000 .000
On base	pct000 • Slugging pct	000		#17	Aida	n Ty	rell -	5 appe	arano	ces (#	All gar	nes)								
Date Feb 18	Opponent at Lipscomb at UNC Greensboro	GS	∎P 4.0	H	R	ER 0	BB	<b>so</b> 3	2B 0	3B 0	HR	WP	вк	HBP	IBB 0	Score 8-4	W-L 1-0	Sv 0	ERA 0.00	

## **#18 NICK JUAIRE**

News & Notes



## Redshirt Junior | C

RBI: 2 (3x, MR 3/4/23 vs. UAB)

**Career Highs** Hits: 3 (4/29/22 vs. BC) Runs: 2 (2x, MR 5/1/22 vs. BC)

• Junior college transfer from Iowa Western JC. Originally began his career at TCU

#### **NOTRE DAME CAREER SUMMARY**

Year	avg	gp-gs	ab	r	h	2b	3b	hr	rbi	tb	slg%	bb	hbp	<b>SO</b>	gdp	ob%	sf	sh	sb-att	ро	а	e	fld%
2021	.286	13-0	14	1	4	0	0	0	0	4	.286	1	0	6	0	.333	0	0	0-0	4	0	0	1.000
2022	.355	27-12	62	11	22	5	1	1	10	32	.516	4	0	10	1	.388	1	0	1-1	0	0	0	.000
2023	.294	15-10	34	4	10	0	0	0	10	10	.294	5	2	5	0	.415	0	1	0-0	0	0	0	.000
TOTAL	.327	55-22	110	16	36	5	1	1	20	46	.418	10	2	21	1	.390	1	1	1-1	4	0	0	1.000

				#18	Nic	k Jua	ire - 1	l5 ga	mes	(All g	ames	5)									
Date Feb 17	Opponent at Lipscomb	Pos ph	AB	R	H	RBI	2B	3B	HR	BB 1	SB	CS H	HBP	SAC	SF	GDP	ĸ	<b>PO</b>	A	E	Avg .000
Feb 18	at Lipscomb	*dh	3	ŏ	1	ŏ	ŏ	ŏ	ŏ	1	ŏ	ŏ	ŏ	ŏ	ŏ	ŏ	ĭ	ŏ	ŏ	ŏ	.333
Feb 19	at Lipscomb	*dh	2	ŏ	ò	ŏ	ŏ	ŏ	ŏ	ò	ŏ	ŏ	ŏ	ŏ	ŏ	ŏ	ò	ŏ	ŏ	ŏ	.200
Feb 24	at UNC Greensboro	ph	1	Ŏ	Ĭ	Ŏ	Ŏ	Ŏ	Ŏ	Ŏ	Ŏ	Ŏ	Ŏ	Ŏ	Ŏ	Ŏ	Ŏ	Ŏ	Ŏ	Ŏ	.333
Feb 25	at UNC Greensboro	ph *dh	3	Ō	0	Ō	Ō	Ō	Ō	Ō	Ő	Ő	0	Ō	Ő	Ő	1	Ō	Ō	0	.222
Mar 04	at UAB	pr/ph	1	1	1	2	0	0	0	0	0	0	0	0	0	0	0	0	0	0	.300
Mar 05	at UAB	dh	1	0	1	0	0	0	0	0	0	0	0	0	0	0	0	0	0	0	.364
Mar 10	at Georgia Tech	*dh	4	0	2	1	0	0	0	0	0	0	1	0	0	0	1	0	0	0	.400
Mar 11	at Georgia Tech-1	*dh	3	0	1	0	0	0	0	0	0	0	0	0	0	0	0	0	0	0	.389
Mar 11	at Georgia Tech-2	*dh	3	2	2	3	0	0	0	0	0	0	1	1	0	0	0	0	0	0	.429
Mar 14	vs Saint Joseph's	*dh	3	0	0	1	0	0	0	1	0	0	0	0	0	0	0	0	0	0	.375
Mar 15	vs Saint Joseph's	*dh	3	1	0	1	0	0	0	2	0	0	0	0	0	0	0	0	0	0	.333
Mar 18	at Wake Forest-1	*dh	4	0	0	0	0	0	0	0	0	0	0	0	0	0	0	0	0	0	.290
Mar 18	at Wake Forest-2	*dh	2	0	0	0	0	0	0	0	0	0	0	0	0	0	2	0	0	0	.273
Mar 21	VALPARAISO	ph		0	1	2	0	0	0	0	0	0	0	0	0	0	0	0	0	0	.294
Totals		10gs	34	4	10	10	0	0	0	5	0	0	2	1	0	0	5	0	0	0	.294
On base	pct 415 · Slugging pct	294																			

## **#19 CASEY KMET**



Redshirt Junior | INF

News & Notes

Career Highs Hits: 1 (2/25/22 vs. MC) Runs: -1 (2/17/23 vs. Lipscomb) RBI: 1 (2/25/22 vs. MC)

#### **CAREER SUMMARY**

Year	avg	gp-gs	ab	r	h	2b	3b	hr	rbi	tb	slg%	bb	hbp	SO	gdp	ob%	sf	sh	sb-att	ро	а	е	fld%
2021	.000	6-0	2	0	0	0	0	0	0	0	.000	0	0	1	0	.000	0	0	0-0	1	0	0	1.000
2022	.200	4-0	5	1	1	1	0	0	1	2	.400	0	0	2	0	.200	0	0	0-0	0	2	1	.667
2023	.158	12-4	19	2	3	0	0	0	1	3	.158	1	1	4	0	.238	0	1	1-1	8	1	2	.818
TOTAL	.154	22-4	26	3	4	1	0	0	2	5	.192	1	1	7	0	.214	0	1	1-1	9	3	3	.800

				#19	Case	ey Kn	net -	12 ga	mes	(All g	ame	s)									
Date Feb 17 Feb 18 Feb 19	Opponent at Lipscomb at Lipscomb at Lipscomb	Pos *of of of	<b>АВ</b> 3 1 3	R 1 0	H 0 1	<b>RBI</b> 0 0	2B 0 0	3B 0 0	HR 0 0	BB 1 0 0	<b>SB</b> 0 0	<b>cs</b> 0 0	нвр 0 0	<b>SAC</b> 0 0	SF 0 0	<b>GDP</b> 0 0	<b>K</b> 0 1 0	<b>PO</b> 2 0	<b>A</b> 0 1	E 0 1	Avg .000 .000 .143
Feb 24 Feb 26 Mar 04 Mar 10	at UNC Greensboro at UNC Greensboro at UAB at Georgia Tech	pr/of *of *of ph/of	0 3 2 1	0000	0000	0 1 0	0	0000	0000	0000	000	0000	0000	0 1 0	0000	0	0 1 0 0	0 2 1	0000	0000	.143 .100 .083 .077
Mar 11 Mar 14 Mar 15	at Georgia Tech-2 vs Saint Joseph's vs Saint Joseph's	ph/of of of of 3b	0 1 1	0 0 1	000	0 0 0	0 0 0	0000	0 0 0	0 0 0	0 0 0	0 0 0	0 0 1	000	0 0 0	0000	0 0 0	0 0 0	0 0 0	0 0 0	.077 .071 .067
Mar 18 Mar 21 Totals	at Wake Forest-2 VALPARAISO	3b *of 4gs	1 3 19	0 0 2	1 1 3	0 0 1	0 0 0	0 0 0	0 0 0	0 0 1	0 0 1	0 0 0	0 0 1	0 0 1	0 0 0	0 0 0	0 2 4	0 1 8	0 0 1	1 0 2	.125 .158 .158
On base	pct238 · Slugging pct.	.158																			

## **#20 NICK DEMARCO**



## Sophomore | INF/RHP **Career Highs**

News & Notes • 2021 Gatorade Illinois Player of the Year

- Hit his first career home run against #9 Miami (5/21/22)
- Made his collegiate debut against Manhattan (2/18/22)

#### **CAREER SUMMARY**

Year	สงฐ	gp-gs	ab	r	h	2b	3b	hr	rbi	tb	slg%	bb	hbp	50	gdp	ob%	sf	sh	sb-att		ро	а	9	fidS
2022	.333	12-0	9	4	3	0	0	1	1	6	.667	1	0	2	0	.400	0	0	0-0		2	2	1	.80
2023	.056	10-3	18	3	1	0	0	0	0	1	.056	0	2	10	0	.150	0	0	0-0		1	4	0	1.00
TOTAL	.148	22-3	27	7	4	0	0	1	1	7	.259	1	2	12	0	.233	0	0	0-0		3	6	1	.90
Year	era	w-l	app	gs	cg	sho	sv	ip	5 F	1	r e	r bi	) 50	28	b 3b	hr		bf	bavg	wp	hbp	bk	sfa	a sh
2022	27.00	0-0	1	0	0	0/0	0	1.0	) 4	4	3	3 (	) 1	1	1 0	0		8	.571	0	1	0	0	)
		0-0	1	0	0	0/0	0	1.0	) 4		3 3	3 (			1 0	0		8	.571			0	0	)

			;	#20 N	lick	DeMa	irco -	10 g	ames	s (All	game	es)									
Date Feb 17 Feb 18 Feb 29 Feb 24 Feb 25 Mar 03 Mar 04 Mar 11 Mar 11 Mar 18 Totals	Opponent at Lipscomb at Lipscomb at UNC Greensboro at UNC Greensboro at UAC Greensboro at UAB at UAB at Georgia Tech-1 at Georgia Tech-2 at Wake Forest-2	Pos pr ph *2b *dh 2b pr/dh *dh ph/2b ph ph/3b 3gs	AB 0 4 5 1 2 2 1 2 1 8	R 1 0 0 0 1 0 0 1 3	H 0 0 0 0 0 0 0 0 0 0 0 0 0 0	<b>RBI</b> 0 0 0 0 0 0 0 0 0 0 0 0	21B 0 0 0 0 0 0 0 0 0 0 0 0 0 0 0	3B 0 0 0 0 0 0 0 0 0 0 0 0 0 0 0	HR 0 0 0 0 0 0 0 0 0 0 0	BB 0 0 0 0 0 0 0 0 0 0 0 0 0 0 0	SB 0 0 0 0 0 0 0 0 0 0 0 0 0 0	<b>cs</b> 0 0 0 0 0 0 0 0 0 0 0 0 0 0	HBP 0 1 0 0 0 0 0 0 1 2	SAC 0 0 0 0 0 0 0 0 0 0 0 0 0 0	SF 0 0 0 0 0 0 0 0 0 0 0 0	GDP 0 0 0 0 0 0 0 0 0 0 0 0 0 0 0	K0022102210	PO 0 1 0 0 0 0 0 0 0 0	A 0020000101 4	E0000000000000000000000000000000000000	Avg .000 .000 .000 .000 .091 .077 .067 .062 .056
On base	pct150 • Slugging pct	_																			

## #21 BRADY GUMPF

	Junior   OF Career Highs Hits: 1 (3x, MR 4/23/22 vs. WF) Runs: 2 (4/23/22 vs. WF) HR: 1 (4/23/22 vs. WF) RBI: 2 (2x, MR 4/23/22 vs. WF)	<ul> <li>News &amp; Notes</li> <li>Hit his first career home run against Wake Forest (4/23/22)</li> <li>Made his collegiate debut against Manhattan (2/18/22)</li> <li>Son of longtime Notre Dame softball coach Deanna Gumpf</li> </ul>	
		CAREER SUMMARY	

Year	avg	gp-gs	ab	r	h	2b	3b	hr	rbi	tb	slg%	bb	hbp	SO	gdp	ob%	sf	sh	sb-att	ро	а	e	fld%
2022	.375	8-0	8	3	3	2	0	1	5	8	1.000	1	0	1	0	.444	0	0	0-0	0	0	0	.000
2022 2023	.143	10-0	7	0	1	1	0	0	0	2	.286	0	0	5	0	.143	0	0	1-1	4	0	0	1.000
TOTAL	.267	18-0	15	3	4	3	0	1	5	10	.667	1	0	6	0	.313	0	0	1-1	4	0	0	1.000

				#21 I	Brad	y Gu	npf -	10 g	ames	(All	game	es)									
Date Feb 17	Opponent at Lipscomb	Pos ph	AB 1	<b>R</b> 0	H	RBI 0	<b>2B</b>	3B 0	HR 0	<b>BB</b> 0	<b>SB</b> 0	cs 0	нвр 0	SAC	SF 0	GDP 0	<b>к</b> 1	<b>PO</b>	<b>A</b> 0	E O	Avg
Feb 19 Feb 25 Mar 05	at Lipscomb at UNC Greensboro at UAB	ph ph dh	1	0	0	Ő	0	0	Ő	0	Ö	0	0	0	0	0	0	0	0	0	.000 .000 .000
Mar 11 Mar 11	at Georgia Tech-1 at Georgia Tech-2	pr ph/of of	2	ŏ	1	ŏ	1	0	00	0	0	0	0	Ő	0	Ö	1	1	0	0	.200
Mar 15 Mar 18	vs Saint Joseph's at Wake Forest-2	pr	0 1	Ŏ	Ŭ 0	Ŏ	Ŭ 0	Ŏ	Ŏ	Ŏ	Ŏ	Ŏ	Ŏ	Ŭ 0	Ŏ	Ŏ	0 1	0 1	Ŏ	Ŭ 0	.167 .143
Mar 19 Mar 21	at Wake Forest VALPARAISO	of pr/of	0	0	0	0	0	0	0	0	0	0	0	0	0	0	0	0	0	0	.143
Totals	ant 112 Olympics ant	Ogs	7	0	1	0	1	0	0	0	1	0	0	0	0	0	5	4	0	0	.143
On base	pct143 • Slugging pct.	.286																			

# **#22 PETER FASCIGLIONE**



Freshman | INF

Career Highs Hits: --Runs: --RBI: -

#### News & Notes

NOTRE DAME CAREER SUMMARY



## **#23 CARTER BOSCH**



## Graduate Student | RHP

Graduate transfer from Georgetown

News & Notes

Career Highs IP: 6.2 ( 2x 4/23/22 vs. Xavier, 4/30/22 vs. Seton Hall) Strikeouts: 11 (4/23/22 vs. Xavier)

#### **CAREER SUMMARY (Notre Dame)**

Year	avg	gp-gs	ab	r	h	2b	3b	hr	rbi	tb	slg%	bb	hbp	so	gdp	ob%	sf	sh	sb-att		ро	а	e	fld%
2023	.000	0-0	0	0	0	0	0	0	0	0	.000	0	0	0	0	.000	0	0	0-0		0	2	0	1.000
TOTAL	.000	0-0	0	0	0	0	0	0	0	0	.000	0	0	0	0	.000	0	0	0-0		0	2	0	1.000
Year	era	w-l	арр	gs	cg	sho	sv	ip	h		r er	bb	so	2b	3b	hr		bf	bavg	wp	hbp	bk	sfa	a sha
2023	1.04	0-0	6	0	0	0/0	2	8.2	6	1	1	3	11	2	0	0	3	34	.207	0	1	0	1	0
		0-0	6	0	0	0/0	2		6			~				•			007	~	1	~		

									32	`		×	2	•						
				#23	Carte	r Bos	ch - 2 g	ames	(All g	game	s)									
Date Mar 05 <u>Mar 21</u> Totals	Opponent at UAB VALPARAISO	Pos p Dgs	<b>AB</b> 0 0 0	R 0 0	H 0 0	RBI 2 0 0 0	2B 3B 0 0 0 0 0 0	HR 0 0	<b>BB</b> 0 0	<b>SB</b> 0 0	<b>cs</b> 0 0	HBP \$ 0 0	5AC 0 0	SF 0 0	<b>GDP</b> 0 0	к 0 0	<b>PO</b> 0 0	A 1 1 2	Е 0 0	Avg .000 .000 .000
On base	pct000 • Slugging pct.	.000	±	23 C	arter B	osch -	• 6 app	earan	ces (/	All da	mes									
Date Feb 19 Feb 26 Mar 05 Mar 11 Mar 14 Mar 21 Totals	Opponent at Lipscomb at UNC Greensboro at UAB at Georgia Tech-2 vs Saint Joseph's VALPARAISO	<b>GS</b>	IP 1.0 0.1 1.2 1.0 1.0 3.2 8.2	H 1 0 2 0 1 2 6	R         ER           1         1           0         0           0         0           0         0           0         0           0         0           1         1	вв 1	<b>so</b> 1 2 1 0 6 11	2B 1 0 0 0 1 2	3B 0 0 0 0 0 0	HR 0 0 0 0 0 0	WP 0 0 0 0 0 0	вк н 0 0 0 0 0	HBP 1 0 0 0 0 1	IBB 0 0 0 0 0 0	Score 2-4 7-4 2-5 17-4 6-3 8-4 42-24		L 	<b>Sv</b> 0 1 1 2 2	ERA 9.00 6.75 3.00 2.25 1.80 1.04 1.04	NP 27 8 16 11 26 54

## **#24 JACK FINDLAY**

Sophomore   LHP Career Highs IP: 5.0 (6/13/22 at UT) Strikeouts: 8 (5/10/22 vs. MSU)	<ul> <li>News &amp; Notes</li> <li>Threw career-high 10 strikeouts in win over No. 4 Wake Forest (3/19/23)</li> <li>Recognized by Perfect Game as one of the top 50 sophomores in the country.</li> <li>2022 Perfect Game Second Team Freshman All-American</li> <li>Set a career high 5.0 innings pitched against #1 Tennessee (6/13/22)</li> <li>2022 Collegiate Baseball Freshman All-American</li> </ul>
	2022 Collegiate Baseball Freshman All-American     No. 61 on Perfect Game's Top-75 Freshmen List

#### **CAREER SUMMARY**

Year	avg	gp-gs	ab	r	h	2b	3b	hr	rbi	tb s	lg%	bb	hbp	<b>S</b> 0	gdp	ob%	sf	sh	sb-att		ро	8	e	fid%
2022	.000	0-0	0	0	0	0	0	0	0	ο.	000	0	0	0	0	.000	0	0	0-0		0	3	2	.600
2023	.000	0-0	0	0	0	0	0	0	0	0.	000	0	0	0	0	.000.	0	0	0-0		0	1	0	1.000
TOTAL	.000	0-0	0	0	0	0	0	0	0	0.	000	0	0	0	0	.000	0	0	0-0		0	4	2	.667
Year	era	w-l	app	gs	cg	sho	s٧	ip	h	r	ər	bb	50	2b	3b	hr		of I	bavg	wp	hbp	bk	sfa	a sh
<u>Year</u> 2022	era 1.89	w-l 6-2	арр 19	gs 8		<del>sho</del> 0/0	<u>sγ</u> 4	ip 47.2		r 12	er 10	bb 15		<u>2b</u> 2	31b 0		18		bavg .175	wp 5	hbp 3	bk 0	sfa (	
					0								53	26 2 6	0	4		7				bk 0 0		

Date Vlar 10 Fotals	Opponent at Georgia Tech	Pos p Ogs	AE (		R 0 0	H RE 0 1	W 21B 0 0 0 0	3В Н 0 0	<b>R BB</b> 00000000000000000000000000000000000	SB 0 0	0 0	HBP 0	<b>SAC</b> 0	SF 0	GDP 0 0	к I 0	0 0	A 1 1	Е 0	Avg .000
)n base	pct000 · Slugging pct.	000																		
			ł	#24	Jack		-	appeara	nces (/	-	-									
	Opponent at Linescomb	GS	IP	н	R	ER	BB S	SO 2B	3B	All ga	WP	вк	HBP	IBB	Score	W-I		Sv 0	ERA 6.00	NP 67
eb 17	at Lipscomb	GS	IP 3.0 3.1	H			BB S	50 2B 7 0	3B 0	-	-	вк 0	HBP 3	0	4-5	0-0	)	0	6.00	67
eb 17 eb 24		GS	IP 3.0 3.1	H	R	ER	BB 8 3 0	<b>50 2B</b> 7 0 5 1	3B	-	WP	вк 0	нвр 3 1 0			0-0	)		6.00 4.26	67 47
eb 17 eb 24 Aar 03	at Lipscomb at UNC Greensboro at UAB	GS	IP 3.0 3.1	H 0 3 3	R	<b>ER</b> 2	BB S	<b>50 28</b> 7 0 5 1 6 1 4 2	3B 0	-	WP	вк	HBP 3 1 0	0	4-5 6-5	0-0 1-0 2-0 2-0	) ) )	0	6.00 4.26 2.61	67 47 55
Date Feb 17 Feb 24 Mar 03 Mar 10 Mar 14	at Lipscomb at UNC Greensboro	GS	IP 3.0	H	R	<b>ER</b> 2	BB 8 3 0 0 1	<b>50 2B</b> 7 0 5 1 6 1	3B 0	-	WP	<b>вк</b> 0 0	HBP 3 1 0 1 0	0 0 0	4-5 6-5 7-2	0-0	) ) ) )	0	6.00 4.26	67 47

## #25 RYAN LYNCH



Sophomore | LHP

Career Highs IP: 0.2 (4/9/21 vs. GT) Strikeouts: 1 (4/9/21 vs. GT) News & Notes

#### **CAREER SUMMARY**

Year	era	w-l	app	gs	cg	sho	sv	ip	h	r	er	bb	so	2b	3b	hr	bf	bavg	wp	hbp	bk	sfa	sha
2021	27.00	0-0	1	0	0	0/0	0	0.2	1	2	2	3	1	1	0	0	6	.333	3	0	0	0	0
2022	99.00	0-0	1	0	0	0/0	0	0.0	2	2	2	0	0	0	0	1	2	1.000	0	0	0	0	0
2023	27.00	0-0	2	0	0	0/0	0	0.1	1	1	1	1	1	0	0	0	3	.500	0	0	0	0	0
TOTAL	45.00	0-0	4	0	0	0/0	0	1.0	4	5	5	4	2	1	0	1	11	.571	3	0	0	0	0

				#25	Ryaı	n Lyr	ich -	2 app	earan	ces (	All ga	mes)								
Date Mar 11 Mar 15	Opponent at Georgia Tech-1 vs Saint Joseph's	GS	IP 0.0 0.1	н 1 0	R 1 0	<b>ER</b> 1	вв 1 0	<b>so</b> 0 1	2B 0 0	3B 0 0	н <b>г</b> 0	<b>WP</b> 0	вк 0 0	нвр 0 0	<b>IBB</b> 0	Score 2-15 10-9	<b>w-L</b> 0-0 0-0	Sv EF 0 999.0 0 27.0	0 1	NР 11 3
Totals		0	0.1	Ĩ	Ĩ	1	Ĩ	1	Ō	Ō	Ō	Ō	Ō	Ō	Ō	12-24	0-0	0 27.0		-

## **#26 CADEN SPIVEY**



Freshman | RHP

Strikeouts: 2 (3x)

Career Highs IP: 3.0 (3/18/23 at Wake Forest) News & Notes • Made his debut at Georgia Tech on March 11, 2023

#### **CAREER SUMMARY**

avg	gp-gs	ab	r	h	2b	3b	hr	rbi t	b s	g%	bb	hbp	50	gdp	ob%	sf	sh	sb-at	:	ро	8	e	fid%
.000	0-0	0	0	0	0	0	0	0	0.0	000	0	0	0	0	.000	0	0	0-0		0	1	0	1.000
.000	0-0	0	0	0	0	0	0	0	0.0	000	0	0	0	0	.000	0	0	0-0		0	1	0	1.000
era	w-i	app	gs	cg	sho	57	ip	h	r	ər	bb	50	2b	3b	hr		bf	bavg	wp	hbp	bk	sfa	sha
1.50	0-0	3	0	0	0/0	0	6.0	4	1	1	0	6	0	0	1	2	22	.182	1	0	0	0	0
1.00	~ ~	~																					
	.000 .000 era	.000 0-0 era w-l	.000 0-0 0 .000 0-0 0 era w-1 app	.000 0-0 0 0 .000 0-0 0 0 era w-l app gs	.000 0-0 0 0 0 .000 0-0 0 0 0 era wr-1 app gs cg	.000 0-0 0 0 0 0 0 .000 0-0 0 0 0 0 0 era w-l app gs cg sho	.000 0-0 0 0 0 0 0 0 .000 0-0 0 0 0 0 0 0 era w-l app gs cg sho sv	.000 0-0 0 0 0 0 0 0 0 .000 0-0 0 0 0 0 0 0 0 era w-l app gs cg sho sv ip	.000 0-0 0 0 0 0 0 0 0 0 .000 0-0 0 0 0 0 0 0 0 0 0 era w-l app gs cg sho sv ip h	.000 0-0 0 0 0 0 0 0 0 0 0 0 0 0 .000 0-0 0 0 0 0 0 0 0 0 0 0 0 0 0 0 0 0	.000 0-0 0 0 0 0 0 0 0 0 0 .000 .000 0-0 0 0 0 0 0 0 0 0 0 0 .000 era w-l app gs cg sho sv ip h r er	.000 0-0 0 0 0 0 0 0 0 0 0 0 0 0 0 .000 0-0 0 0 0 0 0 0 0 0 0 0 0 0 0 0 era w-l app gs cg sho sv ip h r er bb	.000 0-0 0 0 0 0 0 0 0 0 0 .000 0 0 .000 0-0 0 0 0 0 0 0 0 0 0 0 0 0 0 era w-l app gs cg sho sv ip h r er bb so	.000 0-0 0 0 0 0 0 0 0 0 0 0 0 0 0 0 0 0	.000 0-0 0 0 0 0 0 0 0 0 0 0 0 0 0 0 0 0	.000 0-0 0 0 0 0 0 0 0 0 0 0 0 0 0 0 0 0	.000 0-0 0 0 0 0 0 0 0 0 0 0 0 0 0 0 0 0	.000 0-0 0 0 0 0 0 0 0 0 0 0 0 0 0 0 0 0	.000 0-0 0 0 0 0 0 0 0 0 0 0 0 0 0 0 0 0	.000 0-0 0 0 0 0 0 0 0 0 0 0 0 0 0 0 0 0	.000 0-0 0 0 0 0 0 0 0 0 0 0 0 0 0 0 0 0	.000 0-0 0 0 0 0 0 0 0 0 0 0 0 0 0 0 0 0	.000 0-0 0 0 0 0 0 0 0 0 0 0 0 0 0 0 0 0

				#2	26 C	aden	Spiv	ey - 1	game	(All ç	garne	s)									
Date <u>Mar 11</u> Totals	Opponent at Georgia Tech-1	Pos p Ogs	<b>AB</b> 0	3 F ) (	<b>?</b> )	н RI 0 0	BI 2 0 0	18 38 0 0 0 0	B HR 0 0	<b>BB</b> 0	<b>SB</b> 0	<b>cs</b> 0	нвр 0 0	SAC 0	SF 0	GDP 0	к 0 0	<b>PO</b> 0	A 1 1	е 0 0	Avg .000 .000
		+ 000																			
On base p	oct000 · Slugging po																				
On base p	<ul> <li>Slugging pr</li> </ul>		#	26 0	Cade	n Spi	ivey -	3 app	earan	ices (J	All ga	ames)									
Date	Opponent	GS	IP	26 C	R	ER	BB	3 app	2B	3B	HR	ames) WP		HBP	IBB	Score	w		\$v	ERA	NP 21
Date Mar 11 Mar 15							-				-			HBP 0 0	IBB 0 0	Score 2-15 10-9 3-12	<b>W</b> - 0- 0-	-0 -0	Sv 0 0	ERA 0.00 0.00 1.50	NP 21 15 42

IP: -- 1.0 (2/18/22 vs. Manhattan) Strikeouts: -- 2 (2/18/22 vs.

## **#27 GERRY PEACOCK**



## Junior/RHP

**Career Highs** 

Manhattan)

News & Notes

Missed the 2021 season due to injury

#### **CAREER SUMMARY**

Year	era	w-i	app	gs	cg	sho	s٧	ip	h	r	er	bb	50	2b	3b	hr	bf	bavg	wp	hbp	bk	sfa	sha
2022	18.00	0-0	1	0	0	0/0	0	1.0	2	2	2	4	2	1	0	0	8	.500	1	0	0	0	0
2023	0.00	0-0	1	0	0	0/0	0	1.0	1	1	0	1	0	0	0	0	7	.200	1	1	0	0	0
TOTAL	9.00	0-0	2	0	0	0/0	0	2.0	3	3	2	5	2	1	0	0	15	.333	2	1	0	0	0

Date	Opponent	GS	<b>IР</b>	н	<b>R</b>	er	<b>ВВ</b>	<b>so</b>	2B	3B	HR	WP	вк	нвр	<b>ВВ</b>	Score	<b>W-L</b>	Sv	<b>ERA</b>	NP
Mar 18	at Wake Forest-2		1.0	1	1	0	1	0	0	0	0	1	0	1	0	3-12	0-0	0	0.00	26
Totals		0	1.0	1	1	0	1	0	0	0	0	1	0	1	0	3-12	0-0	0	0.00	-



## **#28 HUNTER RUSSELL**

News & Notes



Freshman | INF Career Highs Hits: --Runs: --RBI: -

#### **NOTRE DAME CAREER SUMMARY**

## #29 DAVID LALLY JR.



## Freshman | RHP

**IP:** 1.0 (2/25/23 vs. UNCG) Strikeouts: 1 (2x MR 2/25/23 vs.

**Career Highs** 

UNCG)

News & Notes • Made his first start against Saint Joseph's (3/15/23)

- Recognized this year as one of the top 100 freshmen in the country by Perfect Game

#### **CAREER SUMMARY**

Year	avg	gp-gs	ab	r	h	2b	3b	hr	rbi	tb	slg%	bb	hbp	SO	gdp	ob%	sf	sh	sb-att		ро	а	е	fld%
2023	.000	0-0	0	0	0	0	0	0	0	0	.000	0	0	0	0	.000	0	0	0-0		0	2	0	1.000
TOTAL	.000	0-0	0	0	0	0	0	0	0	0	.000	0	0	0	0	.000	0	0	0-0		0	2	0	1.000
Veer																								
Year	era	w-l	app	gs	cg	sho	SV	ip	h	1	r er	bb	<b>SO</b>	2b	3b	hr	b	f	bavg	wp	hbp	bk	sfa	sha
2023	era 8.59			gs 2			sv 0				r <u>er</u> 777								bavg .333		-	bk 2	sfa 1	sha 0

				#2	29 D	avid	Lally	Jr 1	game	(All	game	es)									
Date Mar 15 Totals	Opponent vs Saint Joseph's	Pos *p 1gs	AE (	B   )	<b>R</b> 0	H RI 0	<b>BI 2</b> 0	B 3B 0 0	HR 0	<b>BB</b> 0	<b>SB</b> 0	<b>cs</b> 0	HBP 0	SAC 0	<b>SF</b> 0	GDP 0	к 0	<b>PO</b> 0	A 2 2	Е 0	Avg .000 .000
On base	pct000 · Slugging pct	000																			
on buoo	pen 1000 010353 per																				
0.1.5000	Ferries 61633.13 Fer		#	‡29 [	David	Lall	y Jr. ·	- 5 app	earan	ices (	All g	ames)	)								
Date	Opponent	GS	IP	<b>#29</b> [ н 1	David R	ER	BB	- 5 app so	earan 2B	ices ( 3B	All g	WP		HBP	IBB	Score		-L	Sv	ERA	NP 7
Date Feb 19	<b>Opponent</b> at Lipscomb		<b>IР</b> 0.1			ER 0	<b>вв</b> 0				HR 0	<b>WP</b> 0	<b>вк</b> 0	<b>НВР</b> 0 0	0	2-4	0	-0	<b>Sv</b> 0	0.00	7
Date	Opponent at Lipscomb at UNC Greensboro		IP 0.1 1.0 1.0			ER	BB					WP		HBP 0 0			0				7 41
Date Feb 19 Feb 25 Mar 11 Mar 15	Opponent at Lipscomb at UNC Greensboro at Georgia Tech-1 vs Saint Joseph's		IP 0.1 1.0 1.0 2.2			ER 0	<b>вв</b> 0				HR 0	<b>WP</b> 0	<b>вк</b> 0	HBP 0 0 0	0	2-4 0-12	0	-0 -0		0.00 20.25	7 41 20 43
Date Feb 19 Feb 25 Mar 11	Opponent at Lipscomb at UNC Greensboro at Georgia Tech-1		IP 0.1 1.0 1.0	н 1 1		ER 0	<b>вв</b> 0				HR 0	<b>WP</b> 0 0	<b>ВК</b> 0 0	HBP 0 0 0 1	0000	2-4 0-12 2-15	0.00	-0 -0 -0	0 0 0	0.00 20.25 15.43	7 41 20 43 44

## **#30 DM JEFFERSON**



#### Career Highs Hits: 2 (3x, MR 23/15/22 vs. Valpo) Runs: 2 (2/18/22 vs. MC) RBI: 3 (2/25/22 vs. MC)

SB: 1 (3/15/22 vs. Valpo)

Sophomore | OF

News & Notes

Set a career high with 3 RBI against Marist (2/25/22)

• Set career bests in hits (2), runs (2) and RBI (2) against Manhattan (2/18/22)

• Made his collegiate debut against Manhattan (2/18/22)

#### **CAREER SUMMARY**

Year	avg	gp-gs	ab	r	h	2b	3b	hr	rbi	tb	sig%	bb	hbp	50	gdp	ob%	sf	sh	sb-att	ро	а	e	fid%
2022	.220	22-9	41	7	9	0	0	0	8	9	.220	3	0	9	0	.273	0	0	2-2	0	0	0	.000
2023	.185	12-8	27	3	5	1	0	0	2	6	.222	4	0	5	0	.281	1	0	2-2	9	0	1	.900
TOTAL	.206	34-17	68	10	14	1	0	0	10	15	.221	7	0	14	0	.276	1	0	4-4	9	0	1	.900

			1	#30	DM J	effer	son -	12 g	ames	(All )	game	es)									
Date Feb 17	Opponent at Lipscomb	Pos ph	AB 0	R 0	Н 0	RBI 0	2B 0	3B 0	HR 0	88 0	SB O	cs 0	HBP 0	SAC	SF 0	GDP 0	ĸ	<b>PO</b> 0	<b>A</b> 0	Е 0	Avg .000
Feb 19 Feb 24	at Lipscomb at UNC Greensboro	ph ph fof	1	0	0	0	0	Ő	Ö	Ŭ Ŭ	0 0	Ó	0 0	0 0	Ó	0	0	0	0	Ő	.000
Feb 25 Mar 03	at UNC Greensboro at UAB	*of *of	2	Ŏ	1	Ó	Ó	Ő	Ő	1	Ŭ	Ö	Ő	Ö	Ŏ	Ŏ	Ó	2	Ő	ŏ	.286
Mar 04	at UAB	of	1	ŏ	ŏ	0	Ő	Ő	Ő	Û	Ó	Ö	Ö	Ö	Ő	ŏ	1	Ó	ŏ	ŏ	.167
Mar 05 Mar 10	at UAB at Georgia Tech	*of *of	3	1	2	0	0	0	0	0 Q	0	0	0	0	Ū,	0	0	2	0	0	.133
Mar 11 Mar 15	at Georgia Tech-1 vs Saint Joseph's	*of/of *of	2	0	0	0	0	0	0	2	1	0	0	0	1	0	0	0	0	0	.200
Mar 18 Mar 19	at Wake Forest-2 at Wake Forest	ph/of *dh	2 4	0	0	0	0	0	0	0	0	0	0	0	0	0	0	0	0	0	.174 .185
Totals		8gs	27	3	5	2	1	Õ	Õ	4	Ž	Õ	Õ	Õ	1	Õ	5	9	Õ	1	.185
On base	pct281 · Slugging pct	.222																			

## **#32 MATT BEDFORD**

• Threw a career-high four strikeoutsim win over UNCG (2/26/23)



## Sophomore/RHP

Career Highs IP: 3.0 (2/26/23 vs. UNCG) Strikeouts: 4 (2/26/23 vs. UNCG)

Made his first career appearance against Michigan State (5/10/22)

• Made his first career start at Saint Joseph's (3/14/23)

Missed the 2021 season due to injury

News & Notes

#### **CAREER SUMMARY**

Year	avg	gp-gs	ab	r	h	2b	3b	hr	rbi	tb	sig%	bb	hbp	50	gdp	ob%	sf	sh	sb-att		ро	a	8	fld%
2022	.000	0-0	0	0	0	0	0	0	0	0	.000	0	0	0	0	.000	0	0	0-0		0	1	0	1.000
2023	.000	0-0	0	0	D	0	0	0	0	0	.000	0	0	0	0	.000	0	0	0-0		0	1	0	1.000
TOTAL	.000	0-0	0	0	0	0	0	0	0	0	.000	0	0	0	0	.000	0	0	0-0		0	2	0	1.000
Year	era	w-l	app	gs	cg	sho	sv	ip	h		r er	bb	50	2E	3b	hr		bf	bavg	wp	hbp	bk	sfa	sha
2022	6.10	1-0	10	0	0	0/2	0	10.1	15		7 7	4	13	1	0	0	5	50	.341	3	2	0	0	0
2023	9.82	1-2	6	2	D	0/0	0	11.0	16	1	4 12	4	13	- 4	2	2	5	54	.340	4	2	1	1	0
TOTAL	8.02	2-2	16	2	0	0/2	0	21.1	31	2	21 19	8	3 26	5	2	2	10	)4	.341	7	4	1	1	0

#32 Matt Bedford - 1 game (All games)																					
Date Opponent Pos AB R H RBI 2B 3B HR BB SB CS HBP SAC SF GDP K PO A E															Avg .000						
On base pct000 • Slugging pct000																					
On base pct000 • Slugging pct000 #32 Matt Bedford - 6 appearances (All games)																					
#32 Matt Bedford - 6 appearances (All games) Date Opponent GS IP H R ER BB SO 2B 3B HR WP BK HBP IBB Score W-L Sy ERA NP															NP						
Date Opponent GS IP H R ER BB SO 2B 3B HR WP BK HBP IBB Score W-L Sv ERA N															30 39 25 35 14 56						
Mar 03	at UAB		2.0	2	ĭ	ĭ	ŏ	1	ŏ	ĭ	ŏ	ĭ	ŏ	ó	ŏ	7-2	1	1-0	ŏ	1.29	25
Mar 10	at Georgia Tech		1.0 1.0	3	4	4	1	2	1	0	1	2	1	1	1	4-7 6-3		1-1	0	5.62	35
Mar 14	vs Saint Joseph's		1.0	2	2	2	0	1	- 1	1	0	ō	0	0	0	6-3		1-1	0	7.00	14
Mar 18 Totals	at Wake Forest-2	2	2.0	16	14	12	4	13	4	2	2	4	0	2	0	3-12 35-32		1-2 1-2	0	9.82 9.82	56

## **#33 RADEK BIRKHOLZ**



#### Sophomore | RHP

Career Highs IP: 4.0 (4/29/22 vs. BC) Strikeouts: 7 (4/29/22 vs. BC) • Set a career high with 4.0 innings pitched and 7 strikeouts against Boston College (4/29/22)

- Made his collegiate debut against Monmouth (2/26/22~1)
- 2021 Gatorade Colorado Player of the Year

News & Notes

#### **CAREER SUMMARY**

Year	avo	gp-gs	ab	r	h	2b	3b	hr	rbi	tb	sig%	bb	hbp	50	gdp	ob%	sf	sh	sb-att		po	а	e	fid%
2022	.000	0-0	0	0	0		0	0	0	0	.000	0	0	0	0	.000	0	0			1	1		1.000
2023	.000	0-0	0	0	0	0	0	0	0	0	.000	0	0	0	0	.000	0	0	0-0		2	0	0	1.000
TOTAL	.000	0-0	0	0	0	0	0	0	0	0	.000	0	0	0	0	.000	D	0	0-0		3	1	0	1.000
Year	era	w-l	app	gs	cg	sho	۶V	ip	h		r er	bb	50	2b	b 3b	hr		bf	bavg	wp	hbp	bk	sfi	a sha
2022	4.98	1-0	21	1	D	0/0	0	21.2	24	- 16	6 12	14	29	6	3 0	) 2	10	)5	.282	D	3	0	2	1
	0.42	0-1	6	4	0	0/0	0	14.1	15	10	6 13	8	14	5	5 0	1	7	70	.254	1	2	0	1	0
2023	8.16	V-1	· ·	-	· ·	010	~																	

#33 Radek Birkholz - 2 games (All games) Date Opponent Pos AB R H RB 28 38 HR BB SB CS HBP SAC SF GDP K PO A E Avg																			
Date Opponent Feb 18 at Lipscomb Feb 24 at UNC Greensboro Totals	Pos *p 2gs	AB 0 0	R 0 0	H 0 0	RBI 2 0 0 0	0 0	) ()	88 0 0	<b>SB</b> 0 0	<b>cs</b> 0 0	HBP 0 0 0	SAC 0 0	SF 0 0	GDP 0 0	к 0 0	P0 1 1 2	A 0 0	е 0 0	Avg .000 .000 .000
On base pct000 · Slugging pc	L000																		
On base pct000 • Slugging pct000 #33 Radek Birkholz - 6 appearances (All games)																			
Date Opponent Feb 18 at Lipscomb Feb 24 at UNC Greensboro Mar 05 at UAB	GS ,	IP 3.0 3.0 3.0	н 1 2 3	R ER 3 3 0 0 2 2	1	<b>SO</b> 5 2	2B 1 0 2	3B 0 0	HR 0 0	WP 0 0 0	вк 0 0	HBP 2 0 0 0	188 0 0 0	Score 8-4 6-5 2-5 2-15	0	-0 -0 -0 -1	Sv 0 0	ERA 9.00 4.50 5.00 8.71	NP 51 49 12 44 20

## **#34 VINNY MARTINEZ**



## Graduate Student | C

Graduate transfer from Stanford

News & Notes

Career Highs Hits: 4 (9x MR 5/15/22 vs Utah) Runs: 2 (3x 4/22/22 vs Grand Canyon) RBI: 6 (4/10/22 vs Arizona State)

#### **CAREER SUMMARY (NOTRE DAME)**

Year	avg	gp-gs	ab	r	h	2b	3b	hr	rbi	tb	sig%	bb	hbp	50	gdp	ob%	sf	sh	sb-att	ро	a	8	fld%
2023	.107	9-9	28	3	3	1	0	1	3	7	.250	3	0	13	0	.194	0	1	0-0	42	2	0	1.000
TOTAL	.107	9-9	28	з	3	1	0	1	3	7	.250	3	0	13	0	.194	D	1	0-0	42	2	0	1.000

Date Feb 17	Opponent at Lipscomb	Pos	АВ 2	R 0	H 0	RBI 0	2B 0	3B 0	HR 0	вв 1	8B 0	CS 0	HBP	SAC	SF	GDP 0	к 2	<b>PO</b> 9	A 1	Е 0	Αν .00
Feb 24	at UNC Greensboro	*C	4	Q	1	1	1	0	0	Q	0	0	0	0	0	Ó	2	3	0	Ő	.16
Feb 26	at UNC Greensboro	*dh	4	1	0	0	0	0	0	0	0	0	0	0	0	0	2	0	0	0	.10
Mar 03	at UAB	*dh	3	0	1	0	0	0	0	0	0	0	0	0	0	0	1	0	0	0	.15
Mar 04	at UAB	*c	3	1	0	1	0	0	0	0	0	0	0	1	0	0	0	9	1	0	.12
Mar 05	at UAB	*dh	3	0	0	0	0	0	0	0	0	0	0	0	0	0	2	0	0	0	.10
Mar 11	at Georgia Tech-2	*c	5	1	1	1	0	0	1	1	0	0	0	0	0	0	2	10	0	0	.12
Mar 14	vs Saint Joseph's	*c	2	0	0	0	0	0	0	1	0	0	0	0	0	0	0	4	0	0	.11
Mar 18	at Wake Forest-2	*c	2	0	0	0	0	0	0	0	0	0	0	0	0	0	2	7	0	0	.10
Totals		9gs	28	3	3	3	1	0	1	3	0	0	0	1	0	0	13	42	2	0	.10



Sophomore | RHP Career Highs IP: --ERA: --Strikeouts: --

## **#36 ZACH KEMPE**

News & Notes

**CAREER SUMMARY** 

## **#38 XAVIER HIRSCH**

News & Notes




#### Freshman RHP

Career Highs IP: Strikeouts:

#### **NOTRE DAME CAREER SUMMARY**





#### Sophomore | RHP

Career Highs IP: --Strikeouts: --

## **#40 AIDAN KRUPP**

News & Notes

**CAREER SUMMARY** 



## **#41 JACKSON DENNIES**



Junior | RHP

News & Notes

• Threw a career-high five strikeouts at Lipscomb (2/19/23)

Career Highs IP: 3.0 (2/19/23 vs. Lipscomb) Strikeouts: 5 (2/19/23 vs. Lipscomb)

#### **CAREER SUMMARY**

Year	avg	gp-gs	ab	r	h	2b	3b	hr	rbi	tb	sig%	bb	hbp	50	gdp	ob%	sf	sh	sb-att		ро	a	8	fld%
2022	.000	0-0	0	0	D	0	0	0	0	0	.000	0	0	0	0	.000	D	0	0-0		1	1	0	1.000
2023	.000	0-0	0	0	0	0	0	0	0	0	.000	0	0	0	0	.000	0	0	0-0		2	1	0	1.000
TOTAL	.000	0-0	0	0	D	0	0	0	0	0	.000	0	0	0	0	.000	D	0	0-0		3	2	0	1.000
Year	era	w-l	app	gs	cg	sho	۶V	ip	h		r ei	bb	o 50	2b	3Ь	hr		bf	bavg	wp	hbp	bk	sfa	sha
2021	15.00	0-0	3	0	0	0/0	0	3.0	7		5 5	2	2 2	1	1	0		16	.500	0	0	0	0	0
2022	6.35	1-1	20	0	D	0/0	0	17.0	18	1	4 12	11	1 20	5	0	1	E	82	.277	2	2	1	4	0
2023	4.40	0-2	5	5	0	0/0	0	14.1	12		87	7	7 13	3	1	2	- 6	68	.218	0	5	0	0	1
TOTAL	6.29	1-3	28	5	D	0/0	0	34.1	37	2	7 24	20	) 35	9	2	3	16	66	.276	2	7	1	4	1

#41 Jackson Dennies - 1 game (All games)																			
	ponent Wake Forest-1	Pos *p 1gs	АВ 0 0	R 0 0	н 0 0	RBI 0	2B 3 0	вня 000	вв 0 0	88 0 0	<b>cs</b> 0	нвр 0 0	SAC 0	SF O	GDP 0 0	к ро 0 2 0 2	A 1 1	е 0 0	Avg .000 .000
On base pct.	.000 · Slugging pct00	0																	
On base pct000 • Slugging pct000 #41 Jackson Dennies - 5 appearances (All games)																			
Date Opp	ponent	3ş	IP	н	R EF	<b>х в</b> в		2B		HR	WP	вк							

Graduate Student | OF

Hits: 4 (2/18/22 vs. MC)

**Career Highs** 

## **#42 BROOKS COETZEE**



#### News & Notes

• Second on the team for homeruns (12) last season

• Tied a career high with 5 RBI against Elon (3/8/22)

• Set a career high with 2 home runs and 4 hits against Manhattan (2/18/22)

MSU) HR: 2 (2/18/22 vs. MC) RBI: 5 (2x, MR 3/8/22 at EU)

Runs: 3 (3x, MR 5/10/22 vs.

#### **CAREER SUMMARY**

Year	avg	gp-gs	ab	r	h	2b	3b	hr	rbi	tb	slg%	bb	hbp	SO	gdp	ob%	sf	sh	sb-att	po	а	e	fld%
2019		20-13	46	5	10	2	0	0	4	12	.261	3	3	12	0	.308	0	1	0-0	20	0	2	.909
2020	.316	6-6	19	5	6	1	0	0	3	7	.368	5	3	6	0	.519	0	0	2-2	10	0	0	1.000
2021	.274	44-37	146	25	40	8	1	6	29	68	.466	9	6	38	3	.337	2	1	11-13	73	3	1	.987
2022	.266	57-57	218	41	58	8	0	11	42	99	.454	16	16	42	3	.354	4	0	6-10	69	3	0	1.000
2023	.250	18-18	56	13	14	3	1	0	8	19	.339	6	18	15	0	.475	0	0	1-3	22	1	1	.958
TOTAL	.264	145-131	485	89	128	22	2	17	86	205	.423	39	46	113	6	.370	6	2	20-28	194	7	4	.980

Career Highs IP: 7.0 (6/5/21 vs. UC) Strikeouts: 5 (2x, MR 3/23/21 at

Valpo)

## #43 WILL MERCER



Graduate Student | LHP

News & Notes

Threw a season-high four strikeouts at Lipscomb (4/19/23)

#### **CAREER SUMMARY**

Year	avg	gp-gs	ab	r	h	2b	3b	hr	rbi	tb	sig%	bb	hbp	50	gdp	ob%	sf	sh	sb-att		ро	а	e	fid%
2020	.000	0-0	0	0	D	0	0	0	0	0	.000	0	0	0	0	.000	D	0	0-0		1	0	0	1.000
2021	.000	0-0	0	0	0	0	0	0	0	0	.000.	0	0	0	0	.000	0	0	0-0		2	6	0	1.000
2022	.000	0-0	0	0	0	0	0	0	0	0	.000	0	0	0	0	.000	D	0	0-0		0	3	0	1.000
2023	.000	0-0	0	0	0	0	0	0	0	0	.000.	0	0	0	0	.000	0	0	0-0		0	1	1	.500
TOTAL	.000	0-0	0	0	D	0	0	0	0	0	.000	0	0	0	0	.000	0	0	0-0		3	10	1	.929
Year	era	w-l	app	gs	cg	sho	۶V	ip	h	r	er er	bb	50	2b	3Ь	hr		bf	bavg	wp	hbp	bk	sfa	sha
2020	7.94	0-0	2	2	D	0/0	0	5.2	5	5	5	1	6	1	0	0	2	26	.238	D	4	0	D	0
2021	4.92	4-3	18	11	0	0/2	2	56.2	63	33	31	19	44	7	0	6	25	51	.278	0	3	1	1	1
2022	4.95	2-1	12	3	D	0/1	1	20.0	21	11	11	8	20	4	0	2	6	36	.284	2	2	0	1	1
2023	4.15	1-0	5	0	0	0/0	1	8.2	8	4	4	2	14	0	0	1	3	35	.242	1	0	0	0	0
TOTAL	5.04	7-4	37	16	D	0/3	4	91.0	97	53	51	30	84	12	0	9	39	BR .	.273	3	9	1	2	2

				#	43	Will P	lerce	r - 1 ga	ame (/	All ga	mes)										
Date Mar 04	Opponent at UAB	Pos D	AB 0	R		H RI 0		B 3B 0 0	HR 0	88 0	SB O	cs 0	HBP 0	SAC	SF 0	GDP 0	к 0	PO 0	A 1	Е 1	Avg .000
Totals		Ogs	Õ	Ő		Õ	Õ I	ÕÕ	Ő	Ö	Ō	Õ	Ő	Ō	Ō	Ő	Ő	Ő	1	1	.000
On base	pct000 • Slugging pct.	000																			
On base	per .000 • Siugging per		1	#43	Will	Merc	er - 5	appea	arance		-	nes)									
Date	Opponent	000 GS	IP	#43 H	Will	ER	er - 5 BB 1	\$0	2B		l gan	WP	BK	HBP	IBB 0	Score 2-4		4L	Sv 0	ERA 0.00	
Date Feb 19 Feb 26	Opponent at Lipscomb at UNC Greensboro		IР 2.0 1.1			ER 0 0					-	WP 0	<b>ВК</b> 0	HBP 0	IBB O	2-4 7-4	0	-0	0	0.00	30 25
Date Feb 19 Feb 26 Mar 04	Opponent at Lipscomb at UNC Greensboro at UAB		11 2.0 1.1 2.1	H 1 2 2	R	ER 0	BB 1 0 1	\$0	2B 0 0	3B 0	HR	WP 0	<b>ВК</b> 0 0	HBP 0 0	0	2-4 7-4 7-3	0	-0 -0 -0	0	0.00	30 25 28
Date Feb 19 Feb 26	Opponent at Lipscomb at UNC Greensboro		IР 2.0 1.1	н 1	R	ER 0 0	вв 1	\$0	2B 0	3B 0	HR	WP 0	<b>BK</b> 0 0 0	HBP 0 0 0	0	2-4 7-4	0 0 1	-0	0	0.00	30 25 28 35

Graduate Student | RHP

**IP:** 9 (5/13/22 vs Saint Joseph's)

Career Highs

## **#44 BLAKE HELY**



#### News & Notes

Graduate transfer from Davidson

- Atlantic 10 Pitcher of the Year (2022)
- Atlantic 10 First Team (2022) Strikeouts: 14 (2/26/22 vs Bryant)
  - ABCA All-Atlantic Region Team (2022)

• Held opponents to a .207 batting average, led the A-10 with 6.86 hits allowed per nine innings and was second in the league with 97 strikeouts

#### **CAREER SUMMARY (NOTRE DAME)**

Year	avg	gp-gs	ab	r	h	2b	3b	hr	rbi	tb	sig%	bb	hbp	50	gdp	ob%	sf	sh	sb-att		ро	a	θ	fid%
2023	.000	0-0	0	0	0	0	0	0	0	0	.000	0	0	0	0	.000	0	0	0-0		4	3	0	1.000
TOTAL	.000	0-0	0	0	D	0	0	0	0	0	.000	0	0	0	0	.000	D	0	D-0		4	3	0	1.000
Year	era	w-l	app	gs.	cg	sho	۶V	ip	h		r er	bb	50	2b	3Ь	hr		bf	bavg	wp	hbp	bk	sfa	a sha
2023	3.93	1-1	6	4	0	0/0	0	18.1	16		9 B	10	) 12	6	; 0	2	6	32	.229	2	2	0	C	0 0
TOTAL		1-1	6		0	0/0	0		16		98		12		0	2		32	.229	2	-			0 (

Date	Opponent	Pos	A	B F	2	I RE	31 2	B 3B	HR	BB	SB	CS	HBP	SAC	SF	GDP	к	PO	A	E	Αν
Feb 17	at Lipscomb		(	0 0	) (	)	0	0 0	0	0	0	0	0	Ō	0	0	0	1	0	6 0	.000
Feb 26	at UNC Greensboro	*D	(	0 0	) (	)	Ó	0 0	0	0	0	0	0	0	0	Ő	Ó	1	Ó	Ó	.00
Mar 04	at UAB	•р •р •р	(		) (	)	0 0 0	0 0 0 0	0	0	0	0	0	0	0	0	0	Ó	1	Ő	.00
Mar 10	at Georgia Tech	*p	(	) (	) (	)	0	0 0	0	0	0	0	0	0	0	0	0	0	1	0	.00
Mar 14	vs Saint Joseph's	p	(	) (	) (	)	0	0 0	0	0	0	0	0		0	0	0	0	1	0	.00
Mar 19	at Wake Forest	p		) (			0	0 0	0	0	0	0	0	0	0	0	0	2	0	0	.00
Tatala		4ġs	- (	) (	) (	)	0	0 0	0	0	0	0	0	0	0	0	0	4	3	0	- 00
Totals On base	pct000 • Slugging pct					e He	ly - 6	appea	irance	es (Al	l gam	ies)									
On base		000																			
On base Date	Opponent	000	IP	#44	Blak			appea	rance 2B		l gam HR	WP			вв	Score	W	4	Sv	ERA	N
On base Date Feb 17	Opponent at Lipscomb		IP 3.0	#44	Blak		BB 3			3B 0		WP 0	0	НВР	0	4-5	0	-1	Sv 0	9.00	N
On base Date Feb 17 Feb 26	Opponent at Lipscomb at UNC Greensboro	000 Gş	IP 3.0 3.2	#44	Blak		BB 3	\$0 1 1		3B 0	HR 1 1	WP 0	0	0	0	4-5 7-4	0	-1 -1	0	9.00 8.10	N 6 7
On base Date Feb 17 Feb 26 Mar 04	Opponent at Lipscomb at UNC Greensboro at UAB	000	IP 3.0 3.2 3.2	#44	Blak			\$0 1 1	2B 1 0	3B 0	HR 1 1	WP 0	0		0	4-5 7-4 7-3	0	-1 -1 -1	0	9.00 8.10	N 6 7
On base Date Feb 17 Feb 26 Mar 04 Mar 10	Opponent at Lipscomb at UNC Greensboro at UAB at Georgia Tech	000 Gş	IP 3.0 3.2 3.2 2.1			ER 3 0 2	BB 3	\$0 1 1		3B 0 0 0		WP 0	0 0 0	0 1 0 1	0 0 0	4-5 7-4 7-3 4-7	0	-1 -1 -1 -1	Sv 0 0 0	9.00 8.10 5.23 5.68	N 67 65
On base Date Feb 17 Feb 26 Mar 04	Opponent at Lipscomb at UNC Greensboro at UAB	000 Gş	IP 3.0 3.2 2.1 4.0	#44	Blak		BB 3	\$0 1 1	2B 1 0	3B 0	HR 1 1	WP	0	0	0	4-5 7-4 7-3	0 0 0 1	-1 -1 -1	0	9.00 8.10	N 67 6 5

# #45 JUSTIN MOORE



#### Graduate Student | RHP

Graduate transfer from Stanford

News & Notes


Career Highs IP: 3 (2/19/22 vs Cal St. Fullerton) Strikeouts: 3 (4/5/22 vs St. Mary's (CA))

#### **CAREER SUMMARY (NOTRE DAME)**

Year	avg	gp-gs	ab	r	h	2b	3b	hr	rbi	tb	sig%	bb	hbp	50	gdp	ob%	sf	sh	sb-att		ро	a	8	fld%
2023	.000	0-0	0	0	0	0	0	0	0	0	.000	0	0	0	0	.000	D	0	0-0		1	0	0	1.000
TOTAL	.000	0-0	0	0	0	0	0	0	0	0	.000	0	0	0	0	.000	0	0	0-0		1	0	0	1.000
Year	era	w-l	app	gs	cg	sho	sv	ip		1	r e	r bl	5 50	21	5 3b	hr		ы	bavg	wp	hbp	bk	sfa	a sha
2023	6.00	0-0	3	0	D	0/0	0	3.0	) 1	1	3	2 :	5 1	C	0 0	0		15	.167	D	2	0	C	2
TOTAL	6.00	0-0	3	0	0	0/0	0	3.0	) 1	1	3	2	51	0	) ()	0		15	.167	0	2	0	0	2

								•••••	Janno	1/-111 8	ames	·/								
Date <u>Mar 10</u> Totals	Opponent at Georgia Tech	Pos D Ogs	AB 0 0	3 F ) ( ) (	2 ) )	н Ri 0 0	BI 2 0 0	в зе 0 ( 0 (	ня 0 0	вв 0 0	SB 0 0	cs 0 0	нвр 0 0	SAC 0	SF 0 0	GDP 0 0	к ро 0 1	<b>A</b> 1 0 1 0	е 0 0	Avg .000
On base	pct000 · Slugging pct.	.000																		
			#	<b>#45</b> .	Justi	n Mo	ore -	3 арр	earan	ces (/	All ga	mes)								
Date	Opponent	GS	IP	#45. ∦	Justi R	ER	ore - BB	3 app so	2B	3B	HR	WP	вк	HBP	IBB	Score	W-L	Sv	ER/	NI 20
Date Feb 25 Mar 10	Opponent at UNC Greensboro at Georgia Tech		IP 2.0								-			HBP 2 0	188 0 0	0-12 4-7	0-0	Sv 0	0.00	) 29 ) 20
Date Feb 25	Opponent at UNC Greensboro		IP		R 1	ER Q			2B	3B	HR	WP 0	вк	HBP 2 0 0	IBB 0 0 0	0-12	0-0 0-0 0-0	0	0.00	

## **#47 TONY LINDWEDEL**



## Junior | C

Career Highs

News & Notes

• Hit his first career home run against No. 4 Wake Forest (3/18/23)

#### Forest) Runs: 2 (2/25/22 vs. Marist) RBI: 1 (4/23/22 vs. Wake Forest)

Hits: 1 (2x MR 4/23/22 vs Wake

#### **CAREER SUMMARY**

Year	avg	qp-gs	ab	r	h	2b	3b	hr	rbi	tb	sig%	bb	hbp	50	gdp	ob%	sf	sh	sb-att	ро	а	e	fid%
2022	.500	7-0																		12			
2023	.500	2-0	2	2	1	0	0	1	2	4	2.000	0	0	0	0	.500	0	0	0-0	0	0	0	.000
TOTAL	.500	9-0	6	5	3	1	0	1	3	7	1.167	1	0	1	0	.571	D	0	D-0	12	0	0	1.000

#### 2023 GAME-BY-GAME

			#	47 T	ony	Lind	wede	1 - 2	game	s (All	gam	es)									
Date Mar 11 <u>Mar 18</u> Totals	Opponent at Georgia Tech-1 at Wake Forest-2	Pos ph ph/of Ogs	АВ 1 1 2	R 1 2	H 0 1	RBI 0 2 2	2B 0 0	3B 0 0	HR 0 1	88 0 0	88 0 0	cs 0 0	HBP : 0 0 0	SAC 0 0	SF 0 0	GDP 0 0	к 0 0	PO 0 0	A 0 0	е 0 0	Avg .000 .500 .500
On base	pct500 • Slugging pct.	2.000																			

49

IP: 1.0 (2/25/23 vs. UNCG) Strikeouts: 2.0 (2/25/23 vs.

**Career Highs** 

UNCG)

## **#49 RICKY REETH**



#### Sophomore | RHP

News & Notes

Threw a career-high two strikeouts in his debut against UNCG (2/25/23)

#### **NOTRE DAME CAREER SUMMARY**

Year	era	w-l	app	gs	cg	sho	sv	ip	h	r	er	bb	\$0	2b	3b	hr	bf	bavg	wp	hbp	bk	sfa	sha
2023 TOTAL			3																				
TOTAL	15.75	0-0	3	0	0	0/0	0	4.0	6	7	7	3	3	2	0	1	22	.333	D	0	0	1	0

				#49	Rick	y Re	eth -	3 app	earan	ces (A	All ga	mes)								
Date Feb 25	Opponent at UNC Greensboro	GS	<b>іР</b> 1.0	н 1	R 1	ER 1	вв 1	so 2	2B 1	3B 0	HR 0	WP 0	BK O	HBP 0	IBB Û	Score 0-12	W-L 0-0	Sv 0	<b>ERA</b> 9.00	NP 21
Mar 11 Mar 15	at Georgia Tech-1 vs Saint Joseph's		1.0 2.0	2	3	3	2	1	1	0	0	0	0	0	0	2-15 10-9	0-0 0-0	0	18.00 15.75	31 28
Totals		0	4.0	6	7	7	3	3	2	0	1	0	0	0	0	12-36	0-0	0	15.75	-

Junior | RHP

# #50 SAMMY COOPER



#### Career Highs IP: 2.0 (2x MR 2/17/23 vs. LU) Strikeouts: 3 (2/25/22 vs. MC)

Made his collegiate debut against Marist (2/25/22)
Missed the 2021 season due to injury

News & Notes

#### **CAREER SUMMARY**

Year	avg	gp-gs	ab	r	h	2b	3b	hr	rbi	tb	slg%	bb	hbp	<b>S</b> 0	gdp	ob%	sf	sh	sb-att		ро	а	e	fld%
2022	.000	0-0	0	0	0	0	0	0	0	0	.000	0	0	0	0	.000	0	0	0-0		1	0	0	1.000
2023	.000	0-0	0	0	0	0	0	0	0	0	.000	0	0	0	0	.000	0	0	0-0		2	1	0	1.000
TOTAL	.000	0-0	0	0	0	0	0	0	0	0	.000	0	0	0	0	.000	0	0	0-0		3	1	0	1.000
Year	era	w-l	арр	gs	cg	sho	sv	ip	h		r er	bt	50 SO	21	) 3b	hr		bf	bavg	wp	hbp	bk	sfa	sha
2022	6.75	0-0	6	0	0	0/1	0	5.1	5	;	4 4	. 4	4 5	(	0 (	1	1	26	.227	2	0	0	0	0
2023	5.25	2-0	7	0	0	0/0	1	12.0	15	;	7 7	3	3 5	2	2 0	1	5	52	.313	0	0	0	0	1
TOTAL	5.71	2-0	13	0	0	0/1	1	17.1	20	) 1	1 11	7	7 10	2	2 0	2	7	78	.286	2	0	0	0	1

				#50	San	nmy	Coop	oer - 3	game	s (Al	l gam	ies)									
Date Feb 17 Feb 26 <u>Mar 04</u> Totals	Opponent at Lipscomb at UNC Greensboro at UAB	Pos p p Ogs	AB 0 0 0	R 0 0 0		)	0	B 3E 0 0 0 0 0 0 0 0	0	<b>BB</b> 0 0 0	<b>SB</b> 0 0 0	<b>CS</b> 0 0 0	HBP 0 0 0	<b>SAC</b> 0 0 0	SF 0 0 0	<b>GDP</b> 0 0 0	к I 0 0 0	PO 1 1 0 2	A 0 1	E 0 0 0	Avg .000 .000 .000 .000
On base	pct000 · Slugging pct	.000																			
			#5	50 Sa	amm	y Co	oper	- 7 ap	peara	nces	(All g	james	;)								

# THE LAST TIME

PLAYER HIT A GRAND SLAM	Jack Penney, March 11, 2023 at Georgia Tech (17-4 win)
PLAYER LED OFF A GAME WITH A HR	Nick Podkul, April 21, 2017 at #19 Virginia (14-4 loss/game one of DH)
PLAYER HAD A FIRST INNING HR (NOT LEAD OFF)	Jack Penney, March 11, 2023 at Georgia Tech (17-4 win)
PLAYER HAD A FIRST INNING HK (NOT LEAD OFF)	Jack Brannigan, May 28, 2022 vs. North Carolina (2-7 loss)
PLAYER HIT FOR THE CYCLE	Zak Kutsulis, March 11, 2016 at #4 Louisville (4-5; 1B, HR, 3B, RBI 2B)
PLAYER HIT TWO HOME RUNS IN ONE GAME	Ryan Cole, May 19, 2022 at #9 Miami (4-6 loss)
PLAYER HIT THREE HOME RUNS IN A GAME	Jake Shepski, March 24, 2016 at Virginia Tech (5-6, 3 HR, 2B, 3B, 9 RBI, 4 R, 17 TB)
PLAYER HIT AN INSIDE-THE-PARK HOME RUN	Ryan Cole, May 1, 2022, vs. Boston College
PLAYER HAD 8 AT BATS IN A GAME	Frank DeSico & Charlie Markson, May 3, 2013 vs USF (8-2 loss in 19)
PLAYER SCORED FOUR RUNS IN A GAME	Jared Miller, February 28, 2021 at No. 16 Wake Forest (3-5, 4 R, 1 RBI)
PLAYER SCORED FIVE RUNS IN A GAME	Niko Kavadas, June 5, 2021 vs UConn (3-4, 2 HR, 2 BB, 8 RBI, 5 R)
PLAYER HAD 4 HITS IN A GAME	Jack Zyska, June 11, 2022 at #1 Tennessee (4-4, 1 HR, 2 RBI)
PLAYER HAD 5 HITS IN A GAME	Jake Johnson, May 16, 2017 vs. Western Michigan (5-5, 2 RBI, R)
PLAYER HAD 6 HITS IN A GAME	Steve Sollmann, June 1, 2002 vs South Alabama NCAAs (6-7; 25-1 win)
PLAYER HAD 6 RBI IN A GAME	Ryan Cole, June 5, 2021 vs. UConn (26-3 win)
PLAYER HAD 7 RBI IN A GAME	Eric Gilgenbach, Feb. 18, 2018 at #9 LSU (11-3 win)
PLAYER HAD 8+ RBI IN A GAME	Niko Kavadas, June 5, 2021 vs UConn (3-4, 2 HR, 2 BB, 5 R, 8 RBI)
PLAYER HAD 2 GROUND-RULE DOUBLES IN A GAME	Kyle Fiala, April 28, 2015 vs. Michigan State (9-6 loss in 12)
PLAYER HAD 3 DOUBLES IN A GAME	Robert Youngdahl, March 14, 2015 at Clemson (11-6 win)
PLAYER HIT 2 TRIPLES IN A GAME	Jake Shepski, Apr. 22, 2015 vs Chicago State (3-4, 2 3B, 1 2B, 3 RBI, 2 R in 10-0 win)
PLAYER HIT 3 TRIPLES IN A GAME	Bob Roemer, Apr. 15, 1973 vs Xavier (11-3 win)
PLAYER RECORDED 10-14 TOTAL BASES	Brooks Coetzee III vs. Manhattan (4-5, 2 HR, 2 1B - 10 TB)
PLAYER RECORDED 15+ TOTAL BASES	Jake Shepski, March 24, 2016 at Virginia Tech (5-6, 3 HR, 2B, 3B, 9 RBI, 4 R, 17 TB)
PLAYER WALKED THREE TIMES IN A GAME	Jack Brannigan, April 27, 2021 vs. Valpo (8-7 win)
PLAYER WALKED FOUR TIMES IN A GAME	Jared Miller, February 26, 2022 vs. Monmouth ~1 (2-2, 4 BB, 1 RBI in 16-2 win)
PLAYER WAS HIT BY A PITCH THREE OR MORE TIMES	Brooks Coetzee, March 15, 2023 vs. Holly Springs (1-2, 4 HBP, 2 R, RBI, in 10-9 win with walk-off HBP)
PLAYER STRUCK OUT FIVE OR MORE TIMES IN A GAME	Ross Brezovsky, June 2, 2006 vs Coll. of Charleston in NCAA Lexington, Ky. Regional (2-8, 6 K)
PLAYER HAD TWO SAC BUNTS IN A GAME	Daniel Jung, April 26, 2017 vs. Eastern Michigan (0-2, 2 SAC)
PLAYER HAD TWO SAC FLIES IN A GAME	Daniel Jung, April 2, 2017 vs. NC State (9-2 loss)
PLAYER STOLE 3 BASES IN A GAME	Ryan Cole, May 1, 2022 vs. Boston College (16-10 win)
PLAYER STRANDED 6-9 RUNNERS ON BASE	Patrick McDonald, March 21, 2017 vs. Northern Illinois (1-5, 1 RBI, 2 R, 6 LOB)
PLAYER STRANDED 10 OR MORE RUNNERS ON BASE	Evan Sharpley, May 19, 2009 vs St. John's (1-6, RBI, 10 LOB)
NOTRE DAME STOLE FOUR OR MORE BASES IN A GAME	5, June 3, 2022 vs. #24 Texas Tech (3-2 win)
NOTRE DAME STOLE EIGHT OR MORE BASES IN A GAME	14, March 26, 2019 vs. Chicago State (6-3 win)
NOTRE DAME WAS WALKED 10 OR MORE TIMES IN A GAME	10, May 17, 2022 at Northwestern (14-4 win)
NOTRE DAME WAS HIT BY FIVE OR MORE PITCHES IN A GAME	6, March 15, 2023 vs Holly Springs (10-9 win)
NOTRE DAME HIT THREE HOMERS IN AN INNING	6th inning vs. Boston College (Jared Miller, Ryan Cole, Jack Zyska), May 1, 2022
NOTRE DAME HIT THREE HOMERS IN A GAME	at Georgia Tech (Jack Penney, Carter Putz, Vinny Martinez), March 11, 2023
NOTRE DAME HIT FOUR HOMERS IN A GAME	at #1 Tennessee (Carter Putz, Jared Miller, Jack Zyska, Jack Brannigan); June 10, 2022
NOTRE DAME HIT FIVE HOMERS IN A GAME	vs. Central Michigan (Carter Putz (2), Ryan Cole, Brooks Coetzee, Niko Kavadas), June 6, 2021
NOTRE DAME HIT FIVE HOMEIS IN A GAME	vs. UConn (Niko Kavadas (2), Ryan Cole, Carter Putz, Brooks Coetzee & David LaManna), June 5, 2021
NOTRE DAME HIT SIX HOMERS IN A GAME	David LaManna & Jack Brannigan, June 13, 2022 (7-3 win over #1 Tennessee)
NOTRE DAME WON ON A WALK-OFF HIT (NOT HR)	Carter Putz, April 23, 2022 (13-12 win over Wake Forest, walk-off single)
NOTRE DAME WON ON A WALK-OFF WILD PITCH	vs. Akron (Macon, Ga.), Feb. 28, 2015 (5-4 win)
	א. אוטון (ויומנטון, טמ.), ו כט. 20, 2013 (ג'-4 Will)

**MDBASEBALL** 

**\*** 52

#### UND.COM/NDBASEBALL

# THE LAST TIME

NOTRE DAME WON ON A WALK-OFF HOME RUN	Ryan Cole (3/27/21 vs. No. 6 Louisville; 2-run homer in the 9th; 5-3 win)
NOTRE DAME WON ON A WALK-OFF ERROR	vs. Wake Forest, April 1, 2016 (E6 on Throw, 6-5 win)
NOTRE DAME WON ON A WALK-OFF WALK	Niko Kavadas, May 11, 2019 (5-4 win over Canisius)
NOTRE DAME WON ON A WALK-OFF BALK	Daniel Jung, May 12, 2019 (3-2 win (11) over Canisius)
AN OPPONENT HIT THREE HOME RUNS IN ONE GAME	Adam Duvall (at Louisville), Apr. 26, 2009 (4-4, 3 HR, 7 RBI in 13-12 ND win)
AN OPPONENT HIT A WALK-OFF HOME RUN	Aidan Kane (Delaware), February 20, 2022 in DeLand, Fla. (Solo HR in 9th; DU 5 - ND 4)
Pitching Categories	
PITCHER THREW A NO-HITTER	Brian Piotrowicz, May 11, 1988 vs Ball State (2-0 win)
PITCHER THREW A PERFECT GAME	Never
PITCHER(S) THREW A ONE-HITTER	Austin Temple (W, 7 IP, 1 H) & Will Mercer (2 IP, 0 H), March 6, 2022 at Minnesota (3-1 win)
PITCHER(S) THREW A TWO-HITTER	Jack Findlay (5.2 IP, 2 H, 0 R, 0 ER, 0 BB, 10 K) March 19, 2023 at No, 4 Wake Forest (3-1 win)
PITCHER(S) THREW A THREE-HITTER	M. Hearne (7.0 IP, 3 H, 1 R, 1 ER, 2 BB, 4 SO) & S. Guenther (2.0 IP, 2 SO) May 14, 2016 at #16 UNC (3-1 win)
PITCHER THREW A COMPLETE GAME	John Michael Bertrand (9.0 IP, 5 H, 0 R, 0 ER, 1 BB, 6 K, 108 pitches) June 4, 2021 vs. Central Michigan (10-0 win)
PITCHER THREW A COMPLETE GAME (9-innings)	John Michael Bertrand (9.0 IP, 5 H, 0 R, 0 ER, 1 BB, 6 K, 108 pitches) June 4, 2021 vs. Central Michigan (10-0 win)
PITCHER THREW A COMPLETE GAME (9-IIIIIIIgs)	Adam Norton (10 IP, 12 H, 2 ER, 6 K, 1 BB), May 4, 2013 vs USF (4-3 loss)
PITCHER THREW A HOME COMPLETE GAME	John Michael Bertrand (9.0 IP, 5 H, 0 R, 0 ER, 1 BB, 6 K, 108 pitches) June 4, 2013 vs. Central Michigan (10-0 win)
PITCHER THREW A HOME COMPLETE GAME PITCHER THREW A HOME COMPLETE GAME (10-innings)	Adam Norton (10 IP, 12 H, 2 ER, 6 K, 1 BB), May 4, 2013 vs USF (4-3 loss)
PITCHER THREW A ROAD COMPLETE GAME (10-IIIIIIIgs)	John Michael Bertrand (9.0 IP, 2 H, 2 R, 1 ER, 0 BB, 8 K, 95 pitches) May 20, 2021 vs. Virginia Tech (8-2 win)
	Michael Hearne (9.0 IP, 7 H, 0 R, 0 EB, 0 BB, 2 K, 91 pitches) May 20, 2021 vs. viiginia reci (6-2 wiii) Michael Hearne (9.0 IP, 7 H, 0 R, 0 ER, 0 BB, 2 K, 91 pitches) April 19, 2016 at #21 Mich. St. (1-0 win)
PITCHER THREW A MIDWEEK COMPLETE GAME	
PITCHER THREW A MIDWEEK COMPLETE GAME SHUTOUT	Michael Hearne (9.0 IP, 7 H, 0 R, 0 ER, 0 BB, 2 K, 91 pitches) April 19, 2016 at #21 Mich. St. (1-0 win)
PITCHER THREW 9.0+ INNINGS	Adam Norton (10 IP, 12 H, 2 ER, 6 K, 1 BB), May 4, 2013 vs USF (4-3 loss)
PITCHER THREW A COMPLETE GAME SHUTOUT	John Michael Bertrand (9.0 IP, 5 H, 0 R, 0 ER, 1 BB, 6 K, 108 pitches) June 4, 2021 vs. Central Michigan (10-0 win)
PITCHER THREW A COMPLETE GAME ACC SHUTOUT	Michael Hearne (9.0 IP, 7 H, 0 R, 0 ER, 0 BB, 5 K) April 12, 2014 vs Boston Coll. (@ Chicago St.) (7-0 win)
PITCHER THREW A COMPLETE GAME HOME SHUTOUT	John Michael Bertrand (9.0 IP, 5 H, 0 R, 0 ER, 1 BB, 6 K, 108 pitches) June 4, 2021 vs. Central Michigan (10-0 win)
PITCHER THREW A COMPLETE GAME ROAD SHUTOUT	Michael Hearne (9.0 IP, 7 H, 0 R, 0 ER, 0 BB, 2 K, 91 pitches) April 19, 2016 at #21 Michigan State (1-0 win)
PITCHER THREW BACK-TO-BACK COMPLETE GAMES (9-innings)	Michael Hearne, April 13, 2016 vs. Valparaiso (3-1 win) & April 19, 2016 at #21 Michigan State (1-0 win)
AN OPPOSING PITCHER NO-HIT NOTRE DAME	Mar. 26, 2010 at USF, Randy Fontanez (12K) (4-0 loss)
AN OPPOSING PITCHER THREW A COMPLETE GAME	Brian Brown, April 14, 2018, Game One (9.0 IP, 12-2 win for #2 NC State)
PITCHER ALLOWED 12-13 HITS IN A GAME	Sean Guenther, March 19, 2016 at #13 NC State, 7.0 IP, 12 H, 4 ER, 5 K
PITCHER ALLOWED 14+ HITS IN A GAME	Eric Maust, May 10, 2009 vs USF, 7.1 IP, 14 H, 4 ER, 4 K
PITCHER ALLOWED 10 ER IN A GAME	Ryan Richter, Apr. 10, 2010 vs Rutgers, 3.0 IP, 11 H, 10 ER, 2 K
PITCHER ALLOWED 11 ER IN A GAME	Cole Johnson, Apr. 17, 2009 vs West Virginia, 5.0 IP, 10 H, 11 ER, 3 K
PITCHER ALLOWED 12 ER IN A GAME	David Phelps, May 21, 2008 vs West Virginia, 5.2 IP, 10 H, 12 ER, 3 K
PITCHER WALKED 6 IN A GAME	John Michael Bertrand, March 19, 2022 at Louisville
PITCHER WALKED 7 IN A GAME	Pat Connaughton, Apr. 6, 2014 at #1 Florida State, 5.2 IP, 7 H, 4 ER, 7 BB, 5 K
PITCHER WALKED 8 OR MORE IN A GAME	Pat Connaughton, May 9, 2014 vs #22 Clemson, 8.0 IP, 3 H, 1 ER, 8 BB, 0 K
PITCHER STRUCK OUT 10-11 BATTERS IN A GAME	Jack Findlay (5.2 IP, 2 H, 0 R, 0 ER, 0 BB, 10 K) March 19, 2023 at No, 4 Wake Forest (3-1 win)
PITCHER STRUCK OUT 12-14 BATTERS IN A GAME	John Michael Bertrand, April 1, 2022 at Florida State (7.2 IP. 12K)
PITCHER STRUCK OUT 15+ BATTERS IN A GAME	Aaron Heilman, Apr. 15, 2000 at West Virginia, 10 IP, 2 BB, 18 K
AN OPPOSING STARTING PITCHER PITCHED LESS THAN 1.0 INNING	North Carolina's Caden O'Brien, May 2, 2021 (0.0 IP, 1 H, 4 R, 4 ER, 3 BB, 19 pitches, No Decision)
AN OPPOSING PITCHER STRUCK OUT 10 OR MORE BATTERS IN A GAME	Chase Hampton - 12, June 3, 2022 vs. #24 Texas Tech (3 H, 1 R, 0 ER, 2 BB, 6.0 IP in 3-2 ND win)
AN OPPOSING PITCHER STRUCK OUT 15 OR MORE BATTERS IN A GAME	Kyle Hansen - 15 (St. John's-1), Apr. 21, 2011 (6-0 St. John's win)
PITCHER ALLOWED 3 HOME RUNS IN A GAME	John Michael Bertrand - 3 at #1 Tennessee, June 11, 2022 (12-4 Tennessee win)
PITCHER ALLOWED 4 HOME RUNS IN A GAME	David Phelps, Apr. 25, 2008 vs St. John's, 6.2 IP, 12 H, 6 ER, 1 K

**MDBASEBALL** 

**\*** 53

# THE LAST TIME

PITCHER STARTED SEASON 5-0 OR BETTER	John Michael Bertrand (6-0) & Jack Findlay (5-0), 2022
PITCHER RECORDED 10 WINS IN A SEASON	
	Adam Norton, 2013 (10-5)
PITCHER RECORDED 15 WINS IN A SEASON PITCHER HIT THREE OR MORE BATTERS IN A GAME	Aaron Heilman, 2001 (15-0)
	Nick McCarty, March 29, 2015 vs. Virginia (3 HBP in 6.1 IP)
NOTRE DAME SHUT OUT AN OPPONENT (1 OR MORE PITCHERS)	May 27, 2022 (3-0 vs. #15 Virginia) (Simon 5.0 IP, Bedford 2.2 IP, Cooper 0.1 IP, Tyrell 1.0 IP)
NOTRE DAME WAS SHUT OUT	April 23, 2021 at Boston College (10-0)
NOTRE DAME WAS SHUT OUT IN CONSECUTIVE GAMES	March 9-10, 2018 at Miami (3-0, 9-0)
NOTRE DAME WAS SHUT OUT IN THREE STRAIGHT GAMES	Mar. 2-4, 2012 at Texas State (6-0, 6-0, 5-0)
NOTRE DAME DID NOT WALK A BATTER	April 19, 2022 (Jack Brannigan, Roman Kimball and Aidan Tyrell in 5-1 win over Valpo)
Fielding Categories	
PLAYER HAD 20 OR MORE FIELDING CHANCES IN A GAME	Trey Mancini (22), May 3, 2013 vs USF (8-2 loss, 19)
PLAYER HAD 15 OR MORE PUTOUTS IN A GAME	Carter Putz (16), June 5, 2022 vs. #24 Texas Tech (2-1 win)
PLAYER HAD 18 OR MORE PUTOUTS IN A GAME	Zak Kutsulis (19), March 21, 2015 vs Louisville (6-4 loss in 18)
PLAYER HAD 10 OR MORE ASSISTS IN A GAME	Mick Doyle (10), Apr. 18, 2010 at Seton Hall (7-4 win)
PLAYER COMMITTED THREE ERRORS IN A GAME	Lane Richards, Feb. 14, 2015 at Oklahoma (3 errors in 10-9 win)
PLAYER COMMITTED FOUR OR MORE ERRORS IN A GAME	Tommy Chase, Feb. 19, 2012 vs Purdue (4 errors in 15-8 loss)
NOTRE DAME HAD NO ERRORS IN A SERIES	March 19-21, 2021 vs. Duke; March 27-28, 2018 vs. Kent State (2 games)
NOTRE DAME COMMITTED FOUR ERRORS IN A GAME	June 12, 2021 at Mississippi State (9-8 loss)
NOTRE DAME COMMITTED FIVE ERRORS IN A GAME	Feb. 23, 2017 at UC Irvine (18-4 loss)
NOTRE DAME COMMITTED SIX ERRORS IN A GAME	Feb. 15, 2014 at Florida Atlantic (16-6 loss)
NOTRE DAME COMMITTED SEVEN OR EIGHT ERRORS IN A GAME(7)	Apr. 5, 2012 at Seton Hall-1 (5-4 loss)
NOTRE DAME COMMITTED NINE OR MORE ERRORS IN A GAME(9)	Feb. 19, 2012 vs Purdue (15-8 loss)
NOTRE DAME HAD TWO PLAYERS WITH 10 OR MORE PUTOUTS	Zak Kutsulis (11) & Ryan Lidge (10), April 26, 2015 at Wake Forest (5-4 loss, 11 innings)
Scoring & Miscellaneous Categories	
NOTRE DAME RECORDED 20 OR MORE HITS	20, Feb. 25, 2022 vs. Marist (20-2 win)
NOTRE DAME SCORED 20 OR MORE RUNS	21, April 23, 2022 vs. Wake Forest (21-3 win)
NOTRE DAME SCORED 30 OR MORE RUNS	34, May 25, 1900 vs Indiana (34-7 win)
NOTRE DAME SCORED 10 OR MORE RUNS IN AN INNING	May 1, 2022 vs. Boston College (11 run 6th inning in 16-10 win)
NOTRE DAME LEFT 15 OR MORE RUNNERS ON BASE	March 19, 2016 at #13 NC State (17 LOB in 8-4 win in 12 innings)
NOTRE DAME SURRENDERED A NINTH INNING LEAD	March 25, 2022 vs. Virginia Tech (led 5-4 in the ninth and lost 10-5)
NOTRE DAME SURRENDERED AN EXTRA-INNING LEAD	March 11, 2016 at #4 Louisville (led 2-1 in 10th & 3-2 in 11th), gave up 1 in 10th & 2 in 11th, 4-3 loss in 11)
NOTRE DAME BEAT A RANKED TEAM	June 13, 2022 at #1 Tennessee (7-3)
NOTRE DAME BEAT A RANKED TEAM ON THE ROAD	June 13, 2022 at #1 Tennessee (7-3)
NOTRE DAME BEAT A TOP-5 TEAM AT HOME	#2 Miami, May 12, 1999 (1-0)
NOTRE DAME BEAT A TOP-5 TEAM ON THE ROAD	June 13, 2022 at #1 Tennessee (7-3)
NOTRE DAME WON A SERIES AGAINST A RANKED TEAM	June 10-12, 2022 at #1 Tennessee (8-6, 4-12, 7-3)
NOTRE DAME WON A SERIES AGAINST A RANKED TEAM ON THE ROAD	June 10-12, 2022 at #1 Tennessee (8-6, 4-12, 7-3)
NOTRE DAME SWEPT A SERIES AGAINST A RANKED TEAM	April 1-3, 2022 at #5 Florida State (2-0 (12), 5-4, 9-7)
NOTRE DAME SWEPT A SERIES AGAINST A TOP-10 TEAM	April 1-3, 2022 at #5 Florida State (2-0 (12), 5-4, 9-7)
NOTRE DAME SWEPT A 3-GAME CONFERENCE SERIES	April 22-24, 2022 vs. Wake Forest (8-3, 21-3, 13-12)
NOTRE DAME SWEPT A 3-GAME CONFERENCE SERIES (HOME)	April 22-24, 2022 vs. Wake Forest (8-3, 21-3, 13-12)
NOTRE DAME SWEPT A 3-GAME CONFERENCE SERIES (ROAD)	April 1-3, 2022 at #5 Florida State (2-0 (12), 5-4, 9-7)
NOTRE DAME SWEPT A 3-GAME NON-CONFERENCE SERIES	Feb. 28-March 1, 2020 at Presbyterian (13-5, 10-4, 9-0)
NOTRE DAME SWEPT A 3-GAME NON-CONFERENCE SERIES (HOME)	May 11-12, 2019 vs Canisius (3-0, 5-4, 3-2)

**MDBASEBALL** 

**\*** 54

# THE LAST TIME

NOTRE DAME SWEPT A 3-GAME NON-CONFERENCE SERIES (ROAD)	Feb. 28-March 1, 2020 at Presbyterian (13-5, 10-4, 9-0)
NOTRE DAME SWEPT A 3-GAME NON-CONFERENCE WEEKEND	March 4-6 (Cambria College Classic) Illinois (W, 6-1), Michigan State (2-1) & Minnesota (3-1)
NOTRE DAME SWEPT A 4-GAME NON-CONFERENCE WEEKEND	Feb. 19-22, 2015 (Alamo Irish Classic) Incarnate Word (W, 14-1 & 11-1), Villanova (8-1) & Northwestern (7-3)
NOTRE DAME WAS SWEPT IN A CONFERENCE SERIES	April 14-16, 2022, at Duke (5-15, 3-4 (11), 2-6)
NOTRE DAME WAS SWEPT IN A 3-GAME CONFERENCE SERIES	April 14-16, 2022, at Duke (5-15, 3-4 (11), 2-6)
NOTRE DAME WAS SWEPT IN A CONFERENCE SERIES (HOME)	May 3-5, 2019, vs Louisville (0-2, 1-3, 2-8)
NOTRE DAME WAS SWEPT IN A 3-GAME CONFERENCE SERIES (HOME)	May 3-5, 2019, vs Louisville (0-2, 1-3, 2-8)
NOTRE DAME WAS SWEPT IN A 3-GAME NON-CONFERENCE SERIES	Feb. 15-17, 2019 at Arizona State (1-10, 7-21, 5-16)
NOTRE DAME WAS SWEPT IN 3-GAME NON-CONF. SERIES (HOME)	Mar. 20-21, 2010 vs Michigan State (0-13, 4-7, 0-3)
NOTRE DAME WAS SWEPT IN A 3-GAME NON-CONF. SERIES (ROAD)	Feb. 15-17, 2019 at Arizona State (1-10, 7-21, 5-16)
THE IRISH PLAYED EXTRA INNINGS	April 15, 2022 at Duke (Lost 4-3 in 11 innings)
THE IRISH PLAYED IN A 0-0 GAME THAT WENT TO EXTRA INNINGS	April 1, 2022 at #5 Florida State (0-0 into the 12th, ND won 2-0 in 12)
THE IRISH PLAYED 14 OR MORE INNINGS	April 18, 2015 vs. NC State (4-2 loss in 14)
THE IRISH PLAYED 18 OR MORE INNINGS	March 21, 2015 vs. #8 Louisville (6-4 loss in 18)
THE IRISH PLAYED 19 OR MORE INNINGS	May 3, 2012 vs USF (8-2 loss in 19)
THE IRISH PLAYED TWO CONSECUTIVE EXTRA-INNING GAMES	March 19, 2017 at Pitt (won 4-3 in 11 innings and lost 2-1 in 12 innings of doubleheader)
THE IRISH PLAYED THREE CONSECUTIVE EXTRA-INNING GAMES	Mar. 13-15, 2001 in Fresno, CA vs Navy (4-4/10) & vs Fresno State (5-4 win/10) & vs Miami (0H) (3-2 win/11)
NOTRE DAME PLAYED A GAME OVER 4 HOURS	March 19, 2021 vs. Duke (6-4 win in 13 innings; 4:16)
NOTRE DAME PLAYED A GAME UNDER 2 HOURS	April 19, 2022 vs. Valpo (5-1 win in 9 innings and 1:56)
NOTRE DAME PLAYED CONSECUTIVE GAMES UNDER 2 HOURS	April 3, 2009 vs Villanova (3-1 win in 9 innings; 1:41) & April 4, 2009 vs Villanova (9-3 win in 9 innings; 1:43)