

NOTRE DAME

Fighting Irish Media

Alyson Prigge • aprigge@nd.edu

419-591-9329 (cell)

GAMES NO. 15-17

NOTRE DAME (8-6) VS. WAKE FOREST (16-2)

	SERIES AT-A-GLANCE												
Date	Time	Opponent	Location	Probable Starters	τν								
March 15	12 p.m. ET	at Wake Forest	David F. Couch Ballpark	RHP Jackson Dennies (0-1, 4.22 ERA) vs. RHP Rhett Lowder (3-0, 1.88 ERA)	ACCNX								
March 16	4 p.m. ET	at Wake Forest	David F. Couch Ballpark	TBA vs. LHP Sean Sullivan (2-1, 1.83 ERA)	ACCN								
March 17	1 p.m. ET	at Wake Forest	David F. Couch Ballpark	RHP Blake Hely (0-1, 4.32 ERA) vs. LHP Josh Hartle (4-0, 1.52 ERA)	ACCNX								

	BY THE NUMBERS	 Irish Resume Conference Play at Wake Forest This will be the 31st contest between the Irish and the Demon Deacons as Notre
.980	The Irish finished the 2022 season with a .980 fielding percentage, the second-highest fielding percentage in a single season in program history. They surpassed the previous record of .982 from the season prior in 2021.	 This will be the 31st contest between the firsh and the benom beacons as notre Dame trails in the overall series 14-16. The Irish are 7-7 at Frank Eck, are 5-9 on the road at Wake Forest, and are 2-0 at neutral sites.
1	Shawn Stiffler is in his first season with the Irish and comes to South Bend after spending the last 10 seasons at the helm of the VCU program where he accrued a 340-198 overall record, and dominated the Atlantic 10 with a record of 146-71.	 Notre Dame has taken the last five matchups against the Demon Deacons, including a series sweep in South Bend, IN last April. The Irish also won the 2021 series in a 2-1 victory on the road.
2.17	Sophomore Jack Findlay returns to the Irish to take the mound for his second season after leading the team with a 2.17 ERA and four saves in the 2022 season.	 Last season, the Irish took game one 8-3 with Jack Zyska leading the way as he finished with three hits, two runs, and an RBI. The Notre Dame offense blew up in game two, taking home a 21-3 win over Wile Exercise to Exercise Data Gailed with a term high forwhite three black.
3	Danny Neri, Jack Penney, Carter Putz are leading the Irish so far this season with three home runs a piece, with all three of them recording their third home runs of the year in the midweek win over Saint Joseph's.	 Wake Forest at Frank Eck. Carter Putz finished with a team-high four hits, three runs, and two RBI, where he also recorded his second home run of the 2022 season. Brady Gumpf tallied his career home run in the sixth inning of game two,
4	Brooks Coetzee was HBP four times in game two against Saint Joseph's with the final one coming as it was a tied ballgame at 9-9. The Irish finished the game with a bases loaded walk-off HBP as Coetzee was HBP for the fourth time that game for the walk-off win. He has been hit 16 times so far this season.	 The sweep was completed with a 13-12 win over the Demon Deacons in game three. The lrish faced a six-run deficit and never led in the game until Carter Putz hit a
5	Junior Jackson Dennies finished with a career high five strikeouts in three innings against Lipscomb on Sunday, Feb. 19.	 walk-off single in the ninth to complete the comeback. The Irish faced an 8-2 deficit heading into the bottom of the fifth and a 12-8
7	Sophomore Jack Findlay brought the heat opening weekend as he finished just one shy of career-high with seven strikeouts in three innings against Lipscomb (2/17/22).	 deficit heading into the bottom of the second but ended up tying the game in the seventh. Jack Zyska hit his second home run of the afternoon, a three-run blast, over the
10.7	The Irish finished eighth in the NCAA in strikeouts per nine innings with 10.7 in the 2022 season.	wall in left center to put the game level for the first time since it began. After two shut-down innings from Aidan Tyrell, Putz walked it off in the ninth, as his single scored Brooks Coetzee III from second to seal the win and the series
14	The Irish introduce 14 newcomers, featuring 10 freshmen and four grad transfers to the 2023 roster.	sweep. Midweek matchup in Holly Springs
41	The Fighting Irish finished the season with a 41-17 overall record in 2022 as the Irish eclipsed the 40-win plateau for the first time since 2006.	 The Irish took down the Hawks on Tuesday, March 14, and Wednesday, March 15, in their first midweek matchup of the year. Notre Dame defeated Saint Joseph's 6-3 on Tuesday and 10-9 on Wednesday at
79	The Irish set a program record for most home runs in a single season with 79 homers in 2022. Notre Dame had 75 homeruns heading into the College World Series last year, while the previous record of 73 was broken in the final game of the Knoxville Super Regional on June 12.	 Ting Stadium in Holly Springs, NC Matt Bedford made his first start of the year in game one and freshman David Lally Jr. made his first career start on the mound in game two. Carter Putz recorded his second home run of the year in game one with a 440'
	ACC	 rocket to right field in the game one win. The Irish took game two in a close 10-9 win, finishing the game with a bases loaded



NDBASEBALL

2023 ACC STANDINGS

		211100
Atlantic	ACC	Overall
Wake Forest	2-1	16-2
Boston College	2-1	12-2
Florida State	2-1	11-6
NC State	1-2	14-3
Notre Dame	1-2	8-6
Louisville	0-0	15-1
Clemson	0-0	11-6
Coastal	ACC	Overall
Virginia	ACC 2-1	Overall 15-1
Virginia		
Virginia Georgia Tech Miami		15-1 13-4 11-6
Virginia Georgia Tech Miami Virginia Tech	2-1 2-1 2-1 1-2	<u>15-1</u> 13-4
Virginia Georgia Tech Miami	2-1 2-1 2-1 1-2 1-2	15-1 13-4 11-6 12-4 14-5
Virginia Georgia Tech Miami Virginia Tech	2-1 2-1 2-1 1-2	15-1 13-4 11-6 12-4

2022 /	ACC STAN	IDINGS
Atlantic	ACC	Overall
Louisville	18-11-1	42-21-1
Notre Dame	16-11	41-17
Wake Forest	15-14-1	41-19-1
Florida State	15-15	34-25
NC State	14-15	36-21
Clemson	13-16	35-23
Boston College	5-25	19-34
Coastal	ACC	Overall
Virginia Tech	19-9	45-14
Miami	20-10	40-19
Virginia	17-13	39-19
North Carolina	15-15	42-22
Georgia Tech	15-15	36-24
Pitt	13-16	29-27
Duke	10-20	22-32

walk-off HBP as Coetzee was hit by the pitch for the fourth time that game for the walk-off win.

AT A GLANCE

 Putz, Penney, and Neri each recorded their third home runs of the year in game two against Saint Joseph's.

Conference Play Opens Up at Georgia Tech

- The Notre Dame Fighting Irish start the 2023 conference season 1-2 in the ACC after falling in games one and two, but taking home game three against the Yellow Jackets on the road.
- The Irish fell in a close one on Friday night (March 10) at Russ Chandler Stadium. While the Irish trailed 2-0 early, a strong fifth inning that included five singles allowed Notre Dame to put four runs on the board to take the lead 4-3. However, the bottom of the seventh inning would lift the Yellow Jackets to the 7-4 victory in game one.
- Due to Sunday's weather, a double header was played on Saturday where the Yellow Jackets took the first game of the day 15-2.
- While the Irish struggled to find the strike zone, the Yellow Jackets were hot from the plate, bringing in nine runs in the first three innings.
- The Fighting Irish scored their first run of the day in the top of the third after Estevan Moreno singled up the middle and was sent home from an RBI double down the right field line from Jack Penney.
- The Yellow Jackets would tack on another two runs in the bottom of the fourth to extend the lead 11-1 and wouldn't score again until the bottom of the seventh.
- Freshman Caden Spivey made his debut on the mound in the bottom of the fourth, striking out his very first batter faced. Spivey allowed only one hit and gave up no runs in his two innings pitched.
- Norte Dame wasn't going anywhere though, as they came out strong to start the second game of the day and went on to take the final game 17-4. The Irish finished with 16 hits, their best offensive outing of the season.
- Zack Prajzner started the Irish offense with a double to left field, followed by a base hit from Brooks Coetzee. Nick Juaire reached first after being hit by a pitch and it was bases loaded for the Irish. Jack Zyska was walked in his first at bat of the game, which scored Prajzner and put Notre Dame on the board 1-0.
- Jack Penney stepped up to the plate with bases loaded and two outs and crushed a ball down the right field line for a grand slam. Penney's second home run of the season scored Coetzee, Juaire, and Zyska to give the Irish the 5-0 advantage after one.
- Leading 5-2 heading into the third, Carter Putz led off and started the inning with his first home run

of the season with a 418' homer to deep center field. Juaire followed with a base hit to left field and scored on an RBI double from Penny, his fifth RBI of the game.

- Jackson Dennies started on the mound for the Irish, pitching 2.2 innings, throwing three strikeouts, and giving up three runs.
- Dennies would give up one run in the bottom of the third before he was relieved by Aidan Tyrell, who finished with a game-high five strikeouts. Tyrell allowed no runs and only gave two hits across four innings pitched.
- Vinny Martinez kept the offense going with a 434' rocket out to left field, his first home run of the season with the Irish in the top of the seventh. Notre Dame tacked on another five runs in the seventh to take home the 17-4 victory.

Irish Travel to UAB

- The Irish took home their second series win of the season after taking down the Blazers 2-1 last weekend in Birmingham, AL.
- Danny Neri led the Irish against UAB, batting .500 (4-8 at the plate) and scoring three runs. Neri finished with a triple, a home run, and three RBI.
- Zack Prajzner batted .333 on the weekend recorded three hits and two runs. Pinch hitter Nick Juaire came in and went 2-2 at the plate and scored one run while also recording two RBI.
- The Irish took home game one of the series 7-2 on Friday, March 3 at Young Memorial Field after tallying runs in each of the first three innings and out-hitting the Blazers 10-5 on Friday. Jack Findlay (2-0) took home his second win of the season, finishing with six strikeouts on the day.
- Game two went to the Irish 7-3 after trailing 3-0 to start the top of the sixth. Notre Dame scored six runs in the top of the sixth, including a first career home run from Estevan Moreno. Will Mercer took home his first win of the season in game two.
- The Irish fell 5-2 in game three, falling to 5-4 on the season.

Notre Dame Wins First Series of the Year at UNCG

- The Notre Dame baseball team won their first series of the 2023 season after taking down UNCG on the road.
- Carter Putz led the way for the Irish, batting .400 on the weekend, finishing with four hits and three runs.
- The Irish took home game one on Friday, Feb. 17 in a 6-5 win after Danny Neri stepped up to the plate and homered to right field. After an even ballgame at 4-4 heading into the top of the ninth, Neri's homerun scored Putz and added two more runs to the board.
- Findlay's three strikeouts in the bottom of the



AT A GLANCE

ninth closed out Notre Dame's game one win.

- Despite falling 12-0 to UNCG on Saturday, the Irish responded with a game three win 7-4 over Sunday to take the series.
- The Irish struck first as grad students Zack Prajzner and Brooks Coetzee got the Notre Dame offense rolling. Coetzee recorded an RBI single to send Prajzner home and put the Irish on the board. Notre Dame held the Spartans scoreless the first three innings and led 1-0 to start the fourth.
- Notre Dame scored another four runs in the top of the fourth with runs from Prajzner, Putz, Penney, and Martinez.
- Bedford, who got the win for Notre Dame, dominated at the hill for the Irish. He threw four strikeouts over three innings and allowed no runs and only one hit.

Irish Open Campaign at Lipscomb

- The Notre Dame baseball team took on the Lipscomb Bisons for just the second time in program history Feb. 17-19 in Nashville, Tennessee.
- The Irish fell 5-4 in game one despite scoring two runs in the top of the ninth to close the gap within one.
- Norte Dame bounced back in game two, defeating the Bison 8-4 after a big seven-run inning in the top of the seventh.
- Despite taking home game two, the Irish struggled to connect at the plate and fell in game three 4-2, falling to 1-2 to start the 2023 season.
- With only 10 hits as a team on the weekend, TJ Williams and Jack Penney both hit their first home runs of the 2023 season.
- Freshmen Rory Fox and David Lally Jr. made their debuts on the mound on Sunday, as well as graduate transfers Carter Bosch and Blake Hely who pitched in an Irish uniform for the first time.

Lethal Lineup is Back for 2022

- Coming off the most successful season in almost 20 years, a strong portion of the 2022 leadership returns as seven graduate students are back for another year with the lrish, four of which were every day starters.
- Graduate students Carter Putz, Zack Prajzner, Jack Zyska, and Brooks Coetzee all return to the field for the Irish.
- Putz started all 58 games and was a big piece of Notre Dame's success last season. He also led the team in hits (81) and runs (55) and was second on the squad in doubles (13) and batting average (.339).
- Putz's 81 hits were the most hits in a single season since 2013 when World Series Champion Trey Mancini had 89 hits on the year.

- Prajzner returns to the Irish after starting all 58 games and setting career highs in runs, hits, doubles, home runs and RBIs last season. He was also fourth on the team in hits and runs as he finished with 44 runs and 58 hits.
- Prajzner was named to the 2022 Statesboro Regional All-Tournament Team after hitting the game-tying home run in the 6-4 win over No. 22 Georgia Southern to advance to the Statesboro Regional Championship.
- Both Putz and Prajzner were also recognized by Perfect Game as two of the top 50 seniors in the country heading into the 2023 season.
- Zyska made 38 starts on the season and was a big piece of the Super Regional win over No. 1 Tennessee as he hit one of four home runs in the 8-6 win over the Volunteers in game one and set a career-high four hits against Tennessee in game two.
- He finished with 34 runs, 45 hits, 12 doubles, 13 home runs, and seven stolen bases.
- Coetzee started all 58 games and had a big year with the Irish as he set career highs in runs (42), hits (59), home runs (12), and RBI (43).
- He finished second on the team in home runs and was one of three Irish players to hit double-digit home runs last season as the Irish set the program record for home runs in a single season with 79 homers.

Findlay, Tyrell, and Mercer Return

- While the Irish lost main starters John Bertrand and Austin Temple, the Irish return Freshman All-American LHP Jack Findlay.
- Findlay capped off his freshman season as a pivotal piece of Notre Dame's postseason success. He made 20 appearances, including eight starts, but was recognized as a big-time closer for the Irish.
- Findlay led the Irish in ERA and saves, was second in wins and third on the team in innings pitched after finishing the 2022 season with a 2.17 ERA, 54 strikeouts, and 6-2 record with four saves through 49.2 innings.
- Findlay was named a 2022 Perfect Game Second Team Freshman All-American and a 2022 Freshman All-American by Collegiate Baseball Newspaper.
- At the beginning of this year, Findlay was also recognized by Perfect Game as one of the top 50 sophomores in the country.
- Graduate student Aidan Tyrell also returns to the mound for Notre Dame.
- Tyrell made 26 appearances and had five starts for the Irish as he finished the year with a 3.75 ERA, 37 strikeouts, and a 5-2 record with two saves through 48.0 innings pitched.

- Tyrell won his first three starts of the season after allowing just one run in 16.0 innings pitched and had a string of four and five-straight appearances out of the bullpen without allowing a run.
- Graduate student Will Mercer returns for his fifth season after making 13 appearances and 3 starts in 2022.
- Mercer finished his senior year with a 4.18 ERA and a 2-1 record with one save through 23.2 innings pitched along with 24 strikeouts. He tossed a season-best 3.2 innings pitched and did not allow a run against #5 Texas A&M at the College World Series.

Newcomers

- The Irish also have 14 newcomers, featuring 10 freshmen and four grad transfers.
- Blake Hely is a graduate transfer that joined the Irish this fall after spending four years at Davidson.
 - He was another Notre Dame player recognized by Perfect Game this year as one of the top 50 impact transfers in the nation. Hely was a weekend starter for the Wildcats, appearing in and starting 15 games with a 3.80 ERA and a 9-2 record after leading Davidson in 2022 with 85.1 innings pitched.
 - Hely was also named Atlantic 10 Pitcher of the Year, Atlantic 10 First Team, and ABCA All-Atlantic Region Team this past season.
- Hely held opponents to a .207 batting average, led the A-10 with 6.86 hits allowed per nine innings and was second in the league with 97 strikeouts.
- Graduate transfers Vincent Martinez (C) and Justin Moore (RHP) joined the Irish this fall after each of them spent four years at Stanford.
- RHP Carter Bosch is another graduate transfer who joins the Irish from Georgetown.
- David Lally Jr., of Grand Blanc, Michigan, is predicted to be a force on the mound as he helped guide his high school to a 2021 State Championship, is a two-time Collegiate Baseball First Team All-American and was recognized this year as one of the top 100 freshmen in the country by Perfect Game.

Season to Remember in 2022

- Notre Dames run at the College World Series came to a close on June 21, 2022 after a 5-1 loss to Texas A&M in the Bracket 1 elimination game.
- The Fighting Irish finished the season with a 41-17 overall record after making the program's third trip to Omaha for the College World Series.
- The Irish reached the Super Regional round in consecutive seasons for the first time in program history and were the only ACC team that advanced to Omaha after four ACC squads were in the Super

AT A GLANCE

Regionals last year.

- They eclipsed the 40-win plateau for the first time since 2006 and knocked off the No. 1 overall seed Tennessee in the Super Regionals.
- Heading into the contest, Tennessee was 37-3 at home and had won 11-straight games.
- The Irish hit four home runs in the win, the most home runs Tennessee had allowed all season.
- The Irish handed Tennessee their first loss at home in the postseason since 2001.
- Left-handed pitcher John Michael Bertrand, infielder/right-handed pitcher Jack Brannigan and left-handed pitcher Jack Findlay all earned All-American honors.
- Bertrand was named a second team All-American by the NCBWA, Brannigan was named to the third team by Perfect Game and Findlay was a second team freshman All-American from Perfect Game.
- It was Bertrand's third postseason All-American honor this year (Collegiate Baseball & CoSIDA), Findlay's second of the season (Collegiate Baseball) and Brannigan earned his first of the season.
- Bertrand was also named the NCBWA District Five Player of the Year, ABCA All-Region First Team, and was named the Statesboro Regional Most Outstanding Player as he helped pave the way on the Irish's run to the College World Series

2022 MLB Draft

- The Irish saw four of Irish drafted on the second day of the Major League Baseball Draft in 2022.
- It marks the second-straight season that Notre Dame has had a pair of players taken in the MLB Draft, and the 37th-consecutive season the Irish have had at least one player selected.
- Infielder Jack Brannigan was selected in the third round by the Pittsburgh Pirates.
- Brannigan's third round selection is the highest pick for a Notre Dame player since Eric Jagielo was taken in the first round in 2013.
- Last season Brannigan started 56 games and appeared in 11 games on the hill with one start. Brannigan slashed .291/.360/.540 as he led the Irish in doubles (15) and was second on the team in homers (12).
- Right-handed pitcher Liam Simon was picked by the San Francisco Giants in the fifth round.
- Simon appeared in 16 games and made seven starts on the hill in 2022. He threw 30.2 innings, striking out 56 hitters as opponents hit just .188 against him.
- Right-handed pitcher Alex Rao was selected by the Philadelphia Phillies in the eighth round.
- Rao threw 47.0 innings and struck out 57 hitters, while also picking up three saves, and earning a 3-1 record. He held opponents to a .188 average against.

- John Michael Bertrand was the final pick of the 10th round by the Giants.
- In the 2022 season, Bertrand started 18 games for Notre Dame, leading the team in innings pitched (109.0), strikeouts (111) and wins (10). He earned a 2.81 ERA and limited opponents to a .234 average against.

John P. And Catherine Murphy Head Baseball Coach

- Shawn Stiffler is in his first season with the Irish and comes to South Bend after spending the last 10 seasons at the helm of the VCU program where he accrued a 340-198 overall record, and dominated the Atlantic 10 with a record of 146-71.
- He was a monumental piece in VCU's success where he turned the Rams into one of the most consistent programs in the country, as it is one of just seven programs nationally to earn 34 or more wins in each of the last eight full seasons.
- In Stiffler's 10-seasons at the helm of the VCU program, the Rams won Atlantic 10 Regular Season Championships in 2017, 2019 and 2021. The 2017 A-10 Regular Season Championship was the first in program history at VCU.
- Stiffler also led VCU to the NCAA Championship Tournament in 2015, 2021 and 2022.
- Stiffler earned American Baseball Coaches' Association (ABCA) East-Region Coach of the Year honors following the 2015 season in which he led VCU to the A-10 Championship and its first-ever Super Regional..
- The 2019 A-10 Coach of the Year guided four Rams to All-American honors, five Freshman All-Americans, 20 ABCA All-Region honorees and 48 All A-10 selections.

Meet the Assistants

- Assistant coach Logan Robbins joined the Irish after spending seven seasons at Old Dominion in Norfolk, Virginia.
- Robbins led the Monarch offense to new heights as hitters finished second in Conference USA in 2021 and 2022, hitting a .301 and a .296 team average, respectively.
- In 2021, the Monarchs finish second in the country with 105 home runs, smashing the previous home run record of 67, followed by a 2022 squad that hit 128 home runs as a team, finishing third nationally.
- Robbins's offense finished in the top 15 nationally in home runs, home runs per game, scoring and slugging percentage.
- Robbins played at Western Kentucky University and was a 10th round draft pick by the Atlanta Braves in 2011.
- Seth Voltz joins the Fighting Irish after spending the 2022 season under Stiffler at VCU, and previously worked as an assistant coach at Wofford College.

- Voltz led the Rams to the 2022 Atlantic 10 Championship, winning 17-consecutive games and earning the three-seed at the NCAA Chapel Hill Regional where they notched wins over North Carolina and Georgia.
- VCU finished the 2022 campaign with a 42-20 record, and ranked in the top 20 in Division I in ERA (3.91 – 9th), WHIP (1.29 – 12th) and walks allowed per nine innings (3.12 – 10th).
- Voltz was an assistant coach with the Wofford Terriers from 2017-20.
- He helped the Terriers win the first Southern Conference Regular Season Championship in program history in 2021, after a 36-21 regular season and a 21-9 SoCon record.
- The 492 strikeouts in the 2021 campaign is the second-most in SoCon history and the third-most in program history.
- After graduating from VCU in 2012, where he was a four-year letterwinner under Stiffler, he began his coaching career as the Rams' volunteer coach and then coached as an assistant at UT Martin from 2015-16.
- Stiffler completed his staff with the hiring of Duke alum Ryan Munger from Davidson College as his volunteer coach. Munger has served as an assistant coach for the past seven seasons, and was elevated to recruiting coordinator in July of 2018.

2023 ROSTER												
No.	Name	Pronunciation	CI.	Pos.	Ht.	Wt.	B/T	Hometown/Previous School				
1	Cooper Clapp		Fr.	INF	5-10	180	L/R	Savannah, TN/Hardin County				
3	Estevan Moreno		Fr.	INF	6-2	200	R/R	Hanover Park, IL /Montini Catholic				
4	Carter Putz		Gr.	INF	6-0	210	R/R	Belton, MO/Bishop Miege				
6	TJ Williams		Jr.	OF	5-11	185	R/L	Germantown, MD/Georgetown Prep				
7	Jack Zyska	ZIS-ka	Gr.	OF	5-11	180	R/R	Berkeley Heights, NJ/Seton Hall Prep				
8	Danny Neri	knee-RYE	Jr.	С	6-1	195	L/R	Macclenny, FL/ Bishop John J. Snyder				
9	RJ Rickabaugh		Fr.	С	5-11	190	L/R	Coatesville, PA/Coatesville Area				
10	Rory Fox		Fr.	INF/RHP	6-2	185	L/R	Waukesha, WI Catholic Memorial				
11	Jack Penney		So.	INF	6-0	185	L/R	Wakefield, MA/Phillips Academy				
12	Connor Hincks	HINKS	Jr.	INF	6-2	180	L/R	Western Springs, IL/Benet Academy/Virginia				
13	Joey Spence		So.	С	6-0	195	L/R	West Bend, IN/West Bend East				
14	Zack Prajzner	PRIZE-ner	Gr.	INF	6-0	200	R/R	Carlsbad, CA/San Marcos				
16	Drayk Bowen	Drake	Fr.	INF	6-2	225	R/R	Merrillville, IN/ Andrean				
17	Aidan Tyrell		Gr.	LHP	6-0	165	L/L	Joliet, IL/Joliet Catholic Academy				
18	Nick Juaire	JU-AIR	Gr.	C/OF	5-8	180	S/R	Farmington, MN/Iowa Western JC / TCU				
19	Casey Kmet		RS Jr.	INF	5-10	210	R/R	Arlington Heights, IL/St. Viator				
20	Nick DeMarco		So.	INF/RHP	5-11	185	R/R	St. Charles, IL/St. Charles North				
21	Brady Gumpf		Jr.	OF	6-1	195	R/R	South Bend, IN/St. Joseph				
22	Peter Fasciglione		Fr.	INF	6-2	195	L/R	Harrison, NY/Iona Prep				
23	Carter Bosch		Gr.	RHP	6-2	205	R/R	McLean, VA/Potomac				
24	Jack Findlay	FIN-dlay	So.	LHP	6-3	200	L/L	Ledgewood, NJ/Roxbury				
25	Ryan Lynch	· ·	Jr.	LHP	6-2	200	R/L	Granger, IN/Penn				
26	Caden Spivey		Fr.	RHP	6-1	180	R/R	Soperton, GA/Vidalia Comprehensive				
27	Gerry Peacock		RS Jr.	RHP	6-3	200	S/R	Williamstown, NJ/St. Augustine Prep.				
28	Hunter Russell		Fr.	INF	6-3	190	L/R	Jacksonville, FL/Episcopal				
29	David Lally Jr.		Fr.	RHP	6-4	210	R/R	Grand Blanc, MI/Grand Blanc Community				
30	DM Jefferson		So.	OF	6-0	200	L/R	Washington, DC/St. John's				
32	Matt Bedford		Jr.	RHP	6-1	200	R/R	Staten Island, NY/St. Peter's Boys HS				
33	Radek Birkholz	RA-dik	So.	RHP	6-0	200	R/R	Highlands Ranch, CO/Valor Christian				
34	Vinny Martinez		Gr.	C	6-2	235	R/R	San Marcos, CA/San Marcos				
36	Zach Kempe	kemp	So.	RHP	6-1	185	R/R	St. Charles, IL/St. Charles North				
38	Xavier Hirsch	F	Fr.	RHP	6-5	185	L/R	Mansfield, TX/Mansfield				
40	Aidan Krupp		So.	RHP	6-3	220	R/R	River Forest, IL/Oak Park & River Forest				
41	Jackson Dennies		Jr.	RHP	6-4	240	R/R	New Orleans, LA/Archbishop Rummel				
42	Brooks Coetzee III	COAT-zee	Gr.	OF	6-1	210	R/R	Mahomet, IL/Mahomet-Seymour				
43	Will Mercer	COAT ZEC	Gr.	LHP	6-1	210	L/L	Houston, TX/Strake Jesuit Prep				
44	Blake Hely		Gr.	RHP	6-1	190	R/R	Coral Springs, FL/St. Thomas Aquinas				
45	Justin Moore		Gr.	RHP	6-5	235	R/R	Austin, TX/Vandergrift				
47	Tony Lindwedel	LIND-wed-uhl			5-11	185	R/R	St. Louis, MO/St. Louis University HS				
	,		Jr.	(
49	Ricky Reeth		So.	RHP	6-2	190	L/R	Windermere, FL/West Orange				
50	Sammy Cooper		Jr.	RHP	5-11	190	R/R	Lee's Summit, MO/Lee's Summit West				

John P. and Catherine Murphy Head Baseball Coach - 5 Shawn Stiffler (George Mason '01)

Assistant Coach - 2 Logan Robbins (Western Kentucky University '12)

Assistant Coach - 5 Seth Voltz (Virginia Commonwealth University '12)

Volunteer Assistant Coach - 37 Ryan Munger (Duke '13)

5 5

Friday Feb. 17 Lipscomb Nashville, TN ESPN+ 33	ime (Eastern)	Results	D
	00		Decision
	:00 p.m.	L, 5-4	L: Hely (0–1)
	:00 p.m.	W, 8-4	W: Tyrell (1-0)
	2:00 p.m.	L, 4-2	L: Fox (0-1)
	:00 p.m.	W, 6-5	W: Findlay (1-0)
	2:00 p.m.	L, 12-0	L: Dennies (0–1)
	2:00 p.m.	W, 7-4	W: Bedford (1-0)
	:00 p.m.	W, 7-2	W: Findlay (2-0)
	:00 p.m.	W, 7-3	W: Mercer (1-0)
Sunday March 5 UAB Birmingham, AL CUSA TV 2:	2:00 p.m.	L, 5-2	L: Tyrell (1–1)
	5:00 p.m.	L, 7-4	L: Bedford (1-1)
	2:00 p.m.	L, 15-2	L: Birkholz (0–1)
	:00 p.m.	W, 17-4	W: Tyrell (2-1)
	:00 p.m.	W, 6-3	W: Hely (1-1)
	:00 p.m.	W, 10-9	W: Cooper (1-0)
	2:00 p.m.		
	:00 p.m.		
	:00 p.m.		
	l:00 p.m.		
	3:00 p.m.		
	3:00 p.m.		
	:00 p.m.		
	5:00 p.m.		
	5:00 p.m.		
	3:00 p.m.		
	:00 p.m.		
	1:00 p.m.		
	5:00 p.m.		
	1:00 p.m.		
	:00 p.m.		
	5:00 p.m.		
	8:00 p.m. 1:00 p.m.		
	:00 p.m.		
	5:00 p.m.		
	5:00 p.m.		
	5:00 p.m.		
	3:00 p.m.		
	:00 p.m.		
	5:00 p.m.		
	5:00 p.m.		
	l:00 p.m.		
	3:00 p.m.		
	5:00 p.m.		
	/:00 p.m.		
	5:00 p.m.		
	2:00 p.m.		
	/:00 p.m.		
	3:00 p.m.		
	:00 p.m.		
Tuesday May 16 Northwestern Evanston, IL TI	BA		
Thursday May 18 Boston College* Boston, MA ACCNX 6	5:00 p.m.		
	':00 p.m.		
Saturday May 20 Boston College* Boston, MA ACCNX 1:	:00 p.m.		

*Atlantic Coast Conference Games // All times Eastern // All dates, times and broadcast schedules subject to change Home games in **BOLD** played at Frank Eck Stadium ACC Network Extra games available on ESPN apps and watchespn.com

VDBASEBALL

2023 OVERALL STATISTICS



2023 Notre Dame Baseball Overall Statistics for Notre Dame (as of Mar 16, 2023) (All games Sorted by Batting avg)

Record: 8-6 Home: 0-0 Away: 6-6 Neutral: 2-0 ACC: 1-2

Player	avg	gp-gs	ab	r	h	2b	3b	hr	rbi	tb	slg%	bb	hp	so	gdp	ob%	sf	sh	sb-att	ро	а	е	fld%
18 Nick Juaire	.333	12-8	27	4	9	0	0	0	8	9	.333	5	2	3	0	.471	0	1	0-0	0	0	0	.000
14 Zack Prajzner	.308	14-14	52	13	16	3	0	0	3	19	.365	9	5	9	0	.455	0	0	2-2	17	40	1	.983
4 Carter Putz	.302	14-14	53	9	16	1	0	3	12	26	.491	3	2	11	0	.356	1	0	0-0	112	5	3	.975
8 Danny Neri	.294	11-9	34	6	10	1	1	3	11	22	.647	3	1	7	0	.368	0	0	0-0	77	9	2	.977
42 Brooks Coetzee	.279	14-14	43	12	12	2	1	0	7	16	.372	5	16	9	0	.516	0	0	1-3	18	0	1	.947
30 DM Jefferson	.190	10-7	21	2	4	1	0	0	2	5	.238	4	0	5	0	.308	1	0	2-2	9	0	1	.900
6 TJ Williams	.173	14-14	52	11	9	3	0	1	4	15	.288	4	4	14	0	.283	0	3	4-6	34	2	1	.973
11 Jack Penney	.167	14-14	48	11	8	2	1	3	12	21	.438	14	0	11	1	.355	0	2	3-3	13	32	1	.978
3 Estevan Moreno	.140	13-13	43	4	6	1	0	1	7	10	.233	5	3	18	0	.269	1	0	2-3	21	30	2	.962
34 Vinny Martinez	.115	8-8	26	3	3	1	0	1	3	7	.269	3	0	11	0	.207	0	1	0-0	35	2	0	1.000
13 Joey Spence	.250	4-0	4	0	1	0	0	0	0	1	.250	1	0	1	0	.400	0	0	0-0	1	0	0	1.000
21 Brady Gumpf	.167	7-0	6	0	1	1	0	0	0	2	.333	0	0	4	0	.167	0	0	0-0	2	0	0	1.000
19 Casey Kmet	.067	10-3	15	2	1	0	0	0	1	1	.067	1	1	2	0	.176	0	1	1-1	7	1	1	.889
20 Nick DeMarco	.063	9-3	16	2	1	0	0	0	0	1	.063	0	1	10	0	.118	0	0	0-0	1	3	0	1.000
7 Jack Zyska	.063	6-5	16	2	1	1	0	0	3	2	.125	3	0	8	0	.211	0	0	0-0	4	0	0	1.000
47 Tony Lindwedel	.000	1-0	1	1	0	0	0	0	0	0	.000	0	0	0	0	.000	0	0	0-0	0	0	0	.000
12 Connor Hincks	.000	3-0	1	0	0	0	0	0	1	0	.000	2	0	0	0	.667	0	0	0-0	2	0	0	1.000
Totals	.214	14	458	82	98	17	3	12	74	157	.343	62	35	123	1	.349	3	8	15-20	360	136	15	.971
Opponents	.239	14	457	82	109	31	2	13	74	183	.400	56	20	118	3	.343	6	3	10-15	373	120	17	.967

LOB - Team (111), Opp (100). DPs turned - Team (5), Opp (6). IBB - Team (1), Z Prajzner 1, Opp (1). Picked off - B Coetzee 1, E Moreno 1.

(All games Sorted by Earned run avg)

Player	era	w-I	app	gs	cg	sho	sv	ip	h	r	er	bb	so	2b	3b	hr	b/avg	wp	hp	bk :	sfa	sha
17 Aidan Tyrell	1.29	2-1	4	0	0	0/0	0	14.0	7	8	2	4	13	1	0	2	.146	1	2	0	1	1
24 Jack Findlay	2.65	2-0	5	0	0	0/0	0	17.0	11	6	5	4	25	6	0	0	.180	2	5	0	1	0
44 Blake Hely	4.32	0-1	5	4	0	0/0	0	16.2	14	8	8	9	9	5	0	2	.222	2	2	0	0	0
26 Caden Spivey	0.00	0-0	2	0	0	0/0	0	3.0	2	0	0	0	4	0	0	0	.182	1	0	0	0	0
23 Carter Bosch	1.80	0-0	5	0	0	0/0	1	5.0	4	1	1	2	5	1	0	0	.235	0	1	0	1	0
41 Jackson Dennies	4.22	0-1	4	4	0	0/0	0	10.2	7	6	5	6	10	3	0	1	.175	0	4	0	0	0
50 Sammy Cooper	5.14	0-0	4	0	0	0/0	1	7.0	10	4	4	2	4	0	0	1	.333	0	0	0	0	0
43 Will Mercer	5.14	1-0	4	0	0	0/0	0	7.0	8	4	4	2	11	0	0	1	.286	1	0	0	0	0
45 Justin Moore	6.00	0-0	3	0	0	0/0	0	3.0	1	3	2	5	1	0	0	0	.167	0	2	0	0	2
32 Matt Bedford	7.00	1-1	5	1	0	0/0	0	9.0	9	7	7	2	10	3	2	1	.257	3	2	1	1	0
29 David Lally Jr.	9.00	0-0	4	1	0	0/0	0	5.0	5	5	5	7	4	2	0	0	.250	0	0	2	0	0
33 Radek Birkholz	9.49	0-1	5	4	0	0/0	0	12.1	13	13	13	8	12	4	0	1	.265	1	2	0	1	0
10 Rory Fox	12.60	0-1	3	0	0	0/0	0	5.0	10	9	7	1	6	4	0	3	.400	2	0	0	0	0
49 Ricky Reeth	12.60	0-0	3	0	0	0/0	0	5.0	7	7	7	3	3	2	0	1	.318	0	0	0	1	0
25 Ryan Lynch	27.00	0-0	2	0	0	0/0	0	0.1	1	1	1	1	1	0	0	0	.500	0	0	0	0	0
Totals	5.32	6-6	14	14	0	0/0	2	120.0	109	82	71	56	118	31	2	13	.239	13	20	3	6	3
Opponents	5.21	6-6	14	14	0	1/1	4	124.1	98	82	72	62	123	17	3	12	.214	14	35	1	3	8

PB - Team (0), Opp (6). Pickoffs - Team (1), D Lally 1, Opp (2). SBA/ATT - D Neri (8-11), A Tyrell (2-4), V Martinez (2-3), J Findlay (2-3), B Hely (1-2), J Moore (0-1), R Reeth (1-1), C Bosch (1-1), R Fox (1-1), D Lally (1-1), J Dennies (1-1).

2023 FIELDING STATISTICS

2023 Notre Dame Baseball Overall Statistics for Notre Dame (as of Mar 16, 2023) (All games Sorted by Fielding pct)

Player	c	ро	а	е	fld%	dp	sba	csb	sba%	pb	ci
34 Vinny Martinez	37	35	2	0	1.000	0	2	1	.667	0	0
44 Blake Hely	5	2	3	0	1.000	0	1	1	.500	0	0
7 Jack Zyska	4	4	0	0	1.000	0	0	0		0	0
20 Nick DeMarco	4	1	3	0	1.000	0	0	0		0	0
50 Sammy Cooper	3	2	1	0	1.000	0	0	0		0	0
12 Connor Hincks	2	2	0	0	1.000	0	0	0		0	0
33 Radek Birkholz	2	2	0	0	1.000	0	0	0		0	0
29 David Lally Jr.	2	0	2	0	1.000	0	1	0	1.000	0	0
21 Brady Gumpf	2	2	0	0	1.000	0	0	0		0	0
26 Caden Spivey	1	0	1	0	1.000	0	0	0		0	0
23 Carter Bosch	1	0	1	0	1.000	0	1	0	1.000	0	0
45 Justin Moore	1	1	0	0	1.000	0	0	1	.000	0	0
24 Jack Findlay	1	0	1	0	1.000	0	2	1	.667	0	0
13 Joey Spence	1	1	0	0	1.000	0	0	0		0	0
14 Zack Prajzner	58	17	40	1	.983	1	0	0		0	0
11 Jack Penney	46	13	32	1	.978	2	0	0		0	0
8 Danny Neri	88	77	9	2	.977	0	8	3	.727	0	0
4 Carter Putz	120	112	5	3	.975	5	0	0		0	0
6 TJ Williams	37	34	2	1	.973	0	0	0		0	0
3 Estevan Moreno	53	21	30	2	.962	4	0	0		0	0
42 Brooks Coetzee	19	18	0	1	.947	0	0	0		0	0
30 DM Jefferson	10	9	0	1	.900	0	0	0		0	0
19 Casey Kmet	9	7	1	1	.889	0	0	0		0	0
17 Aidan Tyrell	3	0	2	1	.667	0	2	2	.500	0	0
43 Will Mercer	2	0	1	1	.500	0	0	0		0	0
41 Jackson Dennies	0	0	0	0	.000	0	1	0	1.000	0	0
49 Ricky Reeth	0	0	0	0	.000	0	1	0	1.000	0	0
32 Matt Bedford	0	0	0	0	.000	0	0	0		0	0
25 Ryan Lynch	0	0	0	0	.000	0	0	0		0	0
47 Tony Lindwedel	0	0	0	0	.000	0	0	0		0	0
18 Nick Juaire	0	0	0	0	.000	0	0	0		0	0
10 Rory Fox	0	0	0	0	.000	0	1	0	1.000	0	0
Totals	511	360	136	15	.971	5	10	5	.667	0	0
Opponents	510	373	120	17	.967	6	15	5	.750	6	0

2023 MISCELLANEOUS STATISTICS

Score by innings	1	2	3	4	5	6	7	8	9	Total
Notre Dame	14	2	6	8	14	10	15	7	6	82
Opponents	6	7	14	11	8	10	15	9	2	82

Multiple Hit Games	2	3	4	5+	Total
14 Zack Prajzner	4	1	-	-	5
4 Carter Putz	2	3	-	-	5
42 Brooks Coetzee	2	1	-	-	3
18 Nick Juaire	2	-	-	-	2
11 Jack Penney	1	1	-	-	2
8 Danny Neri	1	1	-	-	2
6 TJ Williams	1	-	-	-	1
30 DM Jefferson	1	-	-	-	1
TEAM	14	7	0	0	21

Multiple RBI Games	2	3	4	5+	Total
4 Carter Putz	3	-	1	-	4
8 Danny Neri	3	1	-	-	4
18 Nick Juaire	1	1	-	-	2
11 Jack Penney	1	-	-	1	2
42 Brooks Coetzee	1	-	-	-	1
7 Jack Zyska	1	-	-	-	1
6 TJ Williams	1	-	-	-	1
14 Zack Prajzner	1	-	-	-	1
3 Estevan Moreno	-	1	-	-	1
TEAM	12	3	1	1	17

Hitting Streaks	Longest	Current
18 Nick Juaire	5	-
14 Zack Prajzner	5	5
8 Danny Neri	4	1
6 TJ Williams	3	1
3 Estevan Moreno	3	1
42 Brooks Coetzee	3	1
4 Carter Putz	3	3
11 Jack Penney	2	1
30 DM Jefferson	2	-
21 Brady Gumpf	1	-
19 Casey Kmet	1	-
34 Vinny Martinez	1	-
7 Jack Zyska	1	-
20 Nick DeMarco	1	-
13 Joey Spence	1	1

Reached Base Streaks	Longest	Current
14 Zack Prajzner	14	14
42 Brooks Coetzee	14	14
11 Jack Penney	13	13
18 Nick Juaire	7	7
6 TJ Williams	6	3
8 Danny Neri	4	1
3 Estevan Moreno	3	1
4 Carter Putz	3	3
30 DM Jefferson	3	3
34 Vinny Martinez	2	2
7 Jack Zyska	2	-
13 Joey Spence	2	2
21 Brady Gumpf	1	-
12 Connor Hincks	1	1
19 Casey Kmet	1	1
20 Nick DeMarco	1	-

#1 COOPER CLAPP



Freshman | INF **Career Highs** Hits: Runs: **RBI:** SB:

News & Notes

CAREER SUMMARY

.140 13-13

.140 13-13

43

43

4 6 1 0

4 6 1

2023

TOTAL

#3 ESTEVAN MORENO

	Freshman INF Career Highs Hits: 1 (2/26/23 Runs: 1 (2/26/23 RBI: 1 (2/18/23 v HR: 1 (3/4/23 vs	3 vs. UNC vs. Lipsco	G)		Re		d his fi				against Greensk												
							C	ARE	ER SI	JMN	IARY												
Year	avg	gp-gs	ab	r	h	2b	3b	hr	rbi	tb	slg%	bb	hbp	S 0	gdp	ob%	sf	sh	sb-att	ро	а	e	fld%

2023 GAME-BY-GAME

1 7 10 .233

0 1

7 10 .233

5

5

3 18

3 18

0.269

1 0

0 .269 1 0 2-3

2-3

21 30

21 30

2 .962

2 .962

			#	3 Es	teva	n Mo	reno	- 13 g	game	s (All	l gam	es)									
Date	Opponent	Pos	AB	R	Ņ	RBI	2B	3B	HŖ	BB	SB	cs	HBP	SAC	SF	GDP	K	PO	A	E	Avg .000
Feb 17	at Lipscomb	*2b	3	Ŭ,	0	Ų	0	Q	0	Q	0	0	Ū,	0	0	0	2	1	3	0	.000
Feb 18	at Lipscomb	*2b	4	0	0	1	0	0	0	0	0	0	1	0	0	0	2	1	5	0	.000
Feb 24	at UNC Greensboro	*2b	2	0	0	0	0	Q	0	1	1	0	1	0	1	0	2	3	3	Q	.000
Feb 25	at UNC Greensboro	*2b	2	0	0	0	0	0	0	0	0	0	0	0	0	0	0	2	2	0	.000
Feb 26	at UNC Greensboro	*2b	4	1	1	0	1	0	0	0	1	0	0	0	0	0	1	0	3	0	.067
Mar 03	at UAB	*2b	4	0	1	1	0	0	0	0	0	0	0	0	0	0	2	0	1	1	.105
Mar 04	at UAB	*2b	3	1	1	3	0	0	1	1	0	1	0	0	0	0	1	2	4	0	.136
Mar 05	at UAB	*2b	4	0	0	1	0	0	0	0	0	0	0	0	0	0	3	2	2	0	.115
Mar 10	at Georgia Tech	*2b	4	0	0	0	0	0	0	0	0	0	0	0	0	0	3	1	1	0	.100
Mar 11	at Georgia Tech-1	*2b *2b *2b	2	1	1	0	Ō	0	Ō	0	0	0	0	0	0	Ō	Ō	1	2	Ō	.125
Mar 11	at Georgia Tech-2	*2b	4	1	1	0	0	0	0	2	0	0	0	0	0	0	1	3	3	1	.139
Mar 14	vs Saint Joseph's	*2b	4	Ó	Ó	Ō	Ō	Ō	Ō	0	Ō	Ō	0	Ō	0	Ő	Ó	1	1	Ó	.125
Mar 15	vs Saint Joseph's	*2b	3	Õ	1	1	Õ	Õ	Ő	1	Õ	Ŏ	- Ĩ	Ŏ	Õ	Õ	1	4	Ó	Õ	.140
Totals		13gs	43	4	6	7	1	Õ	1	5	Ž	Ĩ	3	Õ	1	Ō	18	21	30	2	.140
A 1		000																			
On base	pct269 · Slugging pct	233																			

Graduate Student | INF

Career Highs

#4 CARTER PUTZ



News & Notes

· Leads the Irish with three home runs this season

• Started all 58 games last season Hits: 4 (3x, MR 6/19/22 vs. OU)

• Lled the team in hits (81) and runs (55) and was second on the squad in doubles (13) and batting average (.339) • His 81 hits last season were the most hits in a single season since 2013

HR: 2 (6/6/21 vs. CMU) RBI: 5 (2x, MR 4/9/22 vs. CU)

Runs: 3 (11x, MR 5/10/22 vs. MSU)

• Recognized by Perfect Game as one of the top 50 seniors in the country heading into the 2023 season

CAREER SUMMARY

Year	avg	gp-gs	ab	r	h	2b	3b	hr	rbi	tb	slg%	bb	hbp	SO	gdp	ob%	sf	sh	sb-att	ро	а	е	fld%
2019	.264	52-47	174	27	46	8	1	1	19	59	.339	19	1	41	4	.335	3	6	5-6	21	15	2	.947
2020	.438	4-4	16	4	7	2	1	0	3	11	.688	2	0	3	0	.500	0	0	0-0	0	0	0	.000
2021	.305	47-47	187	40	57	11	3	6	45	92	.492	17	5	32	3	.369	5	1	3-3	0	0	0	.000
2022	.345	57-57	235	55	81	13	3	8	48	124	.528	21	2	51	7	.398	3	0	2-2	476	20	5	.990
2023	.302	14-14	53	9	16	1	0	3	12	26	.491	3	2	11	0	.356	1	0	0-0	112	5	3	.975
TOTAL	.311	174-169	665	135	207	35	8	18	127	312	.469	62	10	138	14	.372	12	7	10-11	609	40	10	.985

				#4	Cart	er Pu	tz - 14	4 gar	nes (All ga	ames)									
Date Feb 17	Opponent at Lipscomb	Pos *1b	AB 4	R ()	H Q	RBI 0	2B 0	3B 0	HR D	ВВ ()	SB 0	cs 0	н вр О	SAC	SF 0	GDP D	к 2	РО 4	A 0	E 0	Avg .000
Feb 18 Feb 19	at Lipscomb	*16 *16	5	Ĩ	Ĩ	Ŏ	Ŏ	Ŏ	Ď	Ŏ	Õ	Õ	Ŏ	Ŏ	Ŏ	Ŏ	2	8	Ŏ	Ŏ	.111
Feb 19	at Lipscomb	*1Ď	3	1	Ó	Ő	Ő	Ő	Ď	1	Ő	Ő	Ŏ	Ő	Ő	Ď	D	- 4	Ŏ	Ő	.083
Feb 24	at UNC Greensboro	*1b	4	2	3	1	Ó	Ó	Ď	D	Ó	Ó	1	Ó	Ó	Ď	Ď	7	1	Ó	.250
Feb 25	at UNC Greensboro	*1b	3	0	0	0	0	0	0	0	0	0	0	0	0	0	1	8	0	2	.211
Feb 26	at UNC Greensboro	*1b	3	1	1	0	0	0	0	1	0	0	0	0	0	0	1	7	2	0	.227
Mar 03	at UAB	*1b	3	0	0	2	0	0	0	0	0	0	0	0	- 1	0	1	11	1	1	.200
Mar 04	at UAB	*1b	4	1	1	0	0	0	0	0	0	0	0	0	0	0	1	11	0	0	.207
Mar 05	at UAB	*1b	4	D	0	0	0	0	D	D	0	0	0	0	0	D	D	6	0	0	.182
Mar 10	at Georgia Tech	*1b	4	D	2	1	0	0	D	0	0	0	1	0	0	D	1	10	1	0	.216
Mar 11	at Georgia Tech-1	*1b	3	D	0	0	0	0	D	D	0	0	0	0	0	D	D	11	0	0	.200
Mar 11	at Georgia Tech-2	*1b	5	1	3	2	1	0	1	0	0	0	0	0	0	0 🗉	1	8	0	0	.244
Mar 14	vs Saint Joseph's	*1b	4	1	- 3	4	0	0	1	0	0	0	0	0	0	0	1	9	0	0	.286
Mar 15	vs Saint Joseph's	*1b	4	1	2	2	0	0			0	0	0	0	0	0	0	8	0	0	.302
Totals		14gs	53	9	16	12	1	0	3	3	0	0	2	0	1	0	11	112	5	3	.302
On base	pct356 • Slugging pct.	491																			



Hits: 2 (5x, MR 3/29/22 vs. NIU) Runs:2 (6x, MR 3/29/22 vs. NIU) HR: 1 (2x MR 2/17/23 vs. LU9) RBI: 2 (2x, MR 2/25/22 vs. MC) SB: 1 (2x, MR 3/15/22 vs. Valpo)

#6 TJ WILLIAMS



Junior | OF

Career Highs

News & Notes

• Hit the first homerun of the 2023 season in the first game of the year at Lipscomb (2/17/23)

CAREER SUMMARY

Year	avg	gp-gs	ab	r	h	2b	3b	hr	rbi	tb	slg%	bb	hbp	SO	gdp	ob%	sf	sh	sb-att	ро	а	е	fld%
2021	.333	12-0	6	7	2	0	0	0	3	2	.333	3	0	3	0	.556	0	0	0-0	4	0	1	.80
2022	.254	28-14	71	16	18	3	2	1	10	28	.394	3	1	17	0	.289	1	4	2-2	41	1	2	.95
2023	.173	14-14	52	11	9	3	0	1	4	15	.288	4	4	14	0	.283	0	3	4-6	34	2	1	.9
TOTAL	.225	54-28	129	34	29	6	2	2	17	45	.349	10	5	34	0	.303	1	7	6-8	79	3	4	.95

				#6	TJ W	Villian	1s - 1	4 gai	mes (All g	ames	;)									
Date Feb 17	Opponent at Lipscomb	Pos *Of	АВ 4	R 1	H 1	RBI 2	2B	3B	HR 1	BB	SB	cs	нвр	SAC	SF	GDP	ĸ	PO 2	A	E	Avg 250
Feb 18	at Lipscomb	*of	4	1	- 1	ō	ŏ	ŏ	- ò	ŏ	ň	ŏ	1	ŏ	ŏ	ŏ	3	4	ŏ	ŏ	.250 .250
Feb 19	at Lipscomb	*of	3	- d	'n	ŏ	ŏ	ŏ	ŏ	ŏ	ň	ŏ	- ó	ŏ	ŏ	ŏ	1	- 1	ŏ	ŏ	.182
Feb 24	at UNC Greensboro	*of	5	ĭ	ŏ	ŏ	ŏ	ŏ	ŏ	ŏ	ŏ	ŏ	ŏ	ĭ	ŏ	ŏ	Ó	5	ŏ	ŏ	.125
Feb 25	at UNC Greensboro	*of	- ŭ	ġ	ĭ	Ď	ĭ	ŏ	ŏ	ă	ň	Ď	Ď	Ó	ŏ	ŏ	1	1	ĭ	ĭ	.150
Feb 26	at UNC Greensboro	*of		ĭ	ż	ĭ	Ó	ŏ	ŏ	ă	ĭ	ĭ	Ď	ŏ	ŏ	ŏ	à	2	Ď	Ó	.200
Mar D3	at UAB	*of	5 5	1	1	Ď	Ĭ	ŏ	ŏ	ă	1	Ď	Ď	ŏ	0	ă	1	4	Ď	ŏ	.200
Mar 04	at UAB	*of	4	Ó	Ď	Ď	Ó	Õ	Õ	ă	1	Ď	Ĩ	Õ	Õ	ă	1	2	Ď	Õ	.176
Mar 05	at UAB	*of	4	ŏ	Ť	Õ	Ŏ	ŏ	ŏ	ŏ	Ó	Õ	Ó	ŏ	ŏ	ŏ	á	2	Ĩ	ŏ	.184
Mar 10	at Georgia Tech	*of	1	Ō	Ó	Ō	Ō	Ō	Ō	1	Ō	1	1	Ĩ	Ō	Ō	1	ō	Ó	Ō	.179
Mar 11	at Georgia Tech-1	*of	2	Ō	Ō	Ō	0	0	0	Ó	Ō	Ó	Ó	Ó	0	Ō	Ó	3	0	0	.171
Mar 11	at Georgia Tech-2	*of	3	3	1	D	0	0	0	1	D	D	1	1	0	0	1	2	D	0	.182
Mar 14	vs Saint Joseph's	*of	3	2	D	Ď	0	0	0	2	1	D	D	0	0	Ū.	1	4	D	0	.170
Mar 15	vs Saint Joseph's	*of	5	1	1	1	1	0	0	0	D	D	0	0	0	0	2	2	D	0	.173
Totals		14gs	52	11	9	4	3	0	1	4	4	2	4	3	0	0	14	34	2	1	.173
On base	pct283 · Slugging pct	Ŧ																			

Career Highs

Hits: 4 (6/11/22 at UT) Runs: 3 (2x, MR 5/17/22 at NU) HR: 2 (4/24/22 vs. WF) RBI: 4 (3x, MR 5/1/22 vs. BC)

#7 JACK ZYSKA



Graduate Student | OF News & Notes

- Hit one of four home runs in the 8-6 win over #1 Tennessee in game one last season (6/10/22)
- Also set a career high with 4 hits against #1 Tennessee (6/11/22)

CAREER SUMMARY

Year	avg	gp-gs	ab	r	h	2b	3b	hr	rbi	tb	slg%	bb	hbp	S 0	gdp	ob%	sf	sh	sb-att	ро	а	e	fld%
2019	.211	44-30	114	15	24	6	1	2	21	38	.333	12	1	26	2	.285	3	3	2-3	38	0	3	.927
2020	.300	4-2	10	2	3	1	0	1	2	7	.700	0	0	1	0	.300	0	0	0-0	0	0	0	.000
2021	.189	20-11	37	4	7	1	0	0	0	8	.216	8	0	14	0	.333	0	1	5-5	17	1	1	.947
2022	.298	44-37	151	34	45	12	0	13	38	96	.636	19	3	42	2	.385	1	0	7-8	29	0	0	1.000
2023	.063	6-5	16	2	1	1	0	0	3	2	.125	3	0	8	0	.211	0	0	0-0	4	0	0	1.000
TOTAL	.244	118-85	328	57	80	21	1	16	64	151	.460	42	4	91	4	.333	4	4	14-16	88	1	4	.957

				#7	Jac	k Zys	ka - 6	6 gan	nes (<i>l</i>	All ga	mes)										
Date Feb 17 Feb 18 Feb 19 Mar 11 Mar 11 Mar 14 Totals	Opponent at Lipscomb at Lipscomb at Lipscomb at Georgia Tech-1 at Georgia Tech-2 vs Saint Joseph's	Pos *dh *of of *of *of 5gs	AB 3 4 1 1 4 3 16	R 0 0 0 1 0 2	H 0 1 0 0 0 1	RBI 0 2 0 0 1 0 3	2B 0 1 0 0 0 0	3B 0 0 0 0 0 0 0	HR 0 0 0 0 0 0	BB 1 0 0 1 0 3	SB 0 0 0 0 0 0	CS 0 0 0 0 0 0 0	HBP 0 0 0 0 0 0	SAC 0 0 0 0 0 0 0	SF 0 0 0 0 0 0	GDP 0 0 0 0 0 0 0	к 1 1 2 1 2 8	PO 0 2 0 0 2 4	A 0 0 0 0 0 0 0	E 0 0 0 0 0 0	Avg .000 .143 .125 .111 .077 .062 .062
On base	pct211 • Slugging pcl	125																			

Hits: 3 (2x, MR 4/10/22 vs. CU)

Runs: 2 (4/5/21 at UP) HR: 1 (4x MR 3/5/23 vs UAB) RBI: 3 (2/26/22~2 vs. MU)

Junior | C

Career Highs

#8 DANNY NERI



News & Notes

•

.

• Leads the Irish with three home runs this season

- Recorded his second homerun of the season at UAB on 3/5/23
- Hit his first homer of the season in the top of the ninth to give the Irish the 6-5 win over UNCG (2/24/23)

CAREER SUMMARY

Year	avg	gp-gs	ab	r	h	2b	3b	hr	rbi	tb	slg%	bb	hbp	so	gdp	ob%	sf	sh	sb-att	ро	а	e	fld%
2021	.261	13-8	23	3	6	0	0	0	1	6	.261	1	2	4	0	.346	0	0	1-1	60	5	0	1.000
2022	.266	26-17	64	10	17	3	1	2	11	28	.438	5	2	14	0	.333	1	0	1-1	175	29	1	.995
2023	.294	11-9	34	6	10	1	1	3	11	22	.647	3	1	7	0	.368	0	0	0-0	77	9	2	.977
TOTAL	.273	50-34	121	19	33	4	2	5	23	56	.463	9	5	25	0	.346	1	0	2-2	312	43	3	.992

				#8	Dan	ny Ne	eri - 1	1 gar	nes (All ga	ames)									
	pponent t Lipscomb	Pos *C	AB	R 1	H 1	RBI 1	2B	3B	HR	BB 2	SB	cs	HBP 1	SAC	SF	GDP	К 1	РО 9	A	E	Avg .500 .200 .333 .222
Feb 19 at	t Lipscomb	*č	3	ò	ò	Ó	ó	ŏ	ŏ	ō	ŏ	ŏ	ó	ŏ	ŏ	ŏ	Ó	1ž	1	ŏ	.200
Feb 24 at	t UNC Greensboro	č	ĭ	Ĭ	Ť	Ž	ŏ	ŏ	Ĭ	ŏ	ŏ	ŏ	ŏ	Ŏ	ŏ	ŏ	ŏ	4	Ó	ŏ	.333
Feb 25 at	t UNC Greensboro	*c	3	0	0	0	Ő	Ő	Ó	Õ	Ő	Ő	Ő	Ő	Ő	Ő	1	7	4	2	.222
Feb 26 at	t UNC Greensboro	*c	4	0	1	2	0	0	0	0	0	0	0	0	0	0	1	10	0	0	.231
Mar 03 at	t UAB	*c	4	1	1	2	0	0	0	0	0	0	0	0	0	0	1	7	1	0	235
Mar 05 at	t UAB	*c	4	2	- 3	1	0	1	1	0	0	0	0	0	0	0	0	7	0	0	.333 .308 .276
Mar 10 at	t Georgia Tech	*c	5	0	1	0	0	0	0	0	0	0	0	0	0	0	1	6	0	0	.308
Mar11 at	t Georgia Tech-1	*c	3	0	0	0	0	0	0	0	0	0	0	0	0	0	1	6	0	0	.276
Mar14 vs	s Saint Joseph's	C	1	0	0	0	0	0	0	0	0	0	0	0	0	0	1	3	1	0	.267
<u>Mar 15 vs</u>	s Saint Joseph's	*c	4	1	2	3	0	0	1	1	0	0	0	0	0	0	0	6	0	0	.294
Totals		9gs	34	6	10	11	1	1	3	3	0	0	1	0	0	0	7	77	9	2	.294

(TND	
and	-24	
1	2.	P
(C	E	P
K	×	
123	1	AG

Freshman | C Career Highs Hits: Runs: RBI:

#9 RJ RICKABAUGH

News & Notes

CAREER SUMMARY

12.60

12.60 0-1

0-1

3

3

0 0

0

0/0

0 0/0

0

0

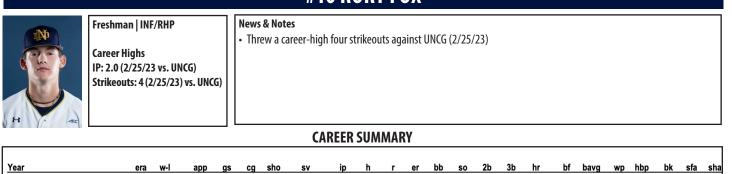
5.0

5.0

2023

TOTAL

#10 RORY FOX



10

10

97

971

6 4 0 3

6 4 0

1

26

26

3

.400

.400

2 0 0 0

2 0 0 0

0 0

						-		appe		•	-									
Date	Opponent	GS	IP	н	R	ER	BB	SO	2B	3B	HR	WP	BK	HBP	IBB	Score	W-L	Sv	ERA	NF
Feb 19	at Lipscomb		1.2	2	3	2	1	1	1	0	0	0	0	0	0	2-4	0-1	0	10.80	- 35
Feb 25	at UNC Greensboro		2.0	5	4	3	0	4	0	0	3	0	0	0	0	0-12	0-1	0	12.27	- 44
Mar 11	at Georgia Tech-1		1.1	3	2	2	0	1	3	0	0	2	0	0	0	2-15	0-1	0	12.60	- 32
Totals		0	5.0	10	9	7	1	6	4	0	3	2	0	0	0	4-31	0-1	0	12.60	

Hits: 2 (7x, MR 5/27/22 vs. UVA)

Runs:2 (3x, MR 5/17/22 at NU) HR: 1 (3x, MR 5/21/22 at UM) RBI: 3 (5/17/22 at NU)

Sophomore | INF

Career Highs

#11 JACK PENNEY



News & Notes

• Leads the Irish with three home runs this season

• Made his collegiate debut against Manhattan (2/18/22)

• Hit his first career home run and tied a career high with 2 RBI against Valpo (4/19/22)

CAREER SUMMARY

Year	avg	gp-gs	ab	r	h	2b	3b	hr	rbi	tb	slg%	bb	hbp	SO	gdp	ob%	sf	sh	sb-att	ро	а	e	fld%
2022	.288	39-18	73	16	21	6	2	4	19	43	.589	12	4	23	1	.407	2	3	4-4	26	49	3	.962
2023	.167	14-14	48	11	8	2	1	3	12	21	.438	14	0	11	1	.355	0	2	3-3	13	32	1	.978
TOTAL	.240	53-32	121	27	29	8	3	7	31	64	.529	26	4	34	2	.386	2	5	7-7	39	81	4	.968

				#11	Jack	Penr	ey.	14 ga	ames	(All)	yanne	5/									
ate	Opponent	Pos *2b	АВ 4	R	Н ()	RBI Û	2B 0	3B 0	HR 0	вв 0	SB	cs 0	HBP	SAC	SF	GDP	K	РО 2	Ą	E	Av .00
eb 17 eb 18	at Lipscomb at Lipscomb	*3b *3b	3	-	ă		Ň	Ň	0	1	1	ă	0	4	Ň	1	4	2		1	.00
eb 19	at Lipscomb	*3b	3	-	1	0	ň	ň	1	- 1		ă	ŏ	- <u>.</u>	ň		- Y	ő	1	'n	.10
eb 24	at UNC Greensboro	*3b	4	1	ά	ā	ň	ŏ	Ō	1	ă	ă	ŏ	ŏ	ň	ň	1	ŏ	3	Ď	.07
eb 25	at UNC Greensboro	*3b	3	ò	ň	ŏ	ŏ	ň	ŏ	- 1	ň	ŏ	ŏ	ŏ	ň	ŏ	ò	ž	š	ň	.05
eb 26	at UNC Greensboro	*36	š	ĭ	ŏ	ĭ	ň	ň	ň	1	ŏ	ŏ	ň	ň	ň	ŏ	ŏ	ĭ	3	ŏ	.05
lar 03	at UAB	*3b *3b	ž	1	ĭ	Ó	ŏ	ĭ	ŏ	1	ŏ	ŏ	ŏ	ŏ	ŏ	ŏ	ŏ	Ó	š	ŏ	.08
ar 04	at UAB	*3b	Ž	1	Ó	Ť	Ŏ	Ó	Ŏ	Ż	Ŏ	Ŏ	Ŏ	ŏ	Ď	Ŏ	Ť	Ŏ	3	Ď	.08
ar 05	at UAB	*3b	3	Ď	Ō	Ó	Ō	Ō	Ō	1	Ō	ā	Ō	Ō	Ď	Ď	2	2	1	Ď	.07
ar 10	at Georgia Tech	*3b	4	1	Ő	Ó	Ó	Ó	Ó	1	Ő	Ó	Ó	Ó	Ď	Ď	3	2	4	Ď	.06
ar 11	at Georgia Tech-1	*3b	5	D	1	1	1	0	0	D	0	0	0	0	D	D	0	0	2	D	.08
ar 11	at Georgia Tech-2	*3b	5	2	3	- 5	1	0	1	1	0	0	0	0	0	0	2	0	2	0	
ar 14	vs Saint Joseph's	*3b	2	0	0	1	0	0	0	2	0	0	0	0	0	0	0	1	3	0	.13
ar 15	vs Saint Joseph's	*3b	4	_1_	2	_1	0	0	_1_	_1_	_1_	0	0		0	0	0	0	_1_	0	.16
otals		14gs	48	11	8	12	2	1	3	14	3	0	0	2	0	1	11	13	32	1	.16

#12 CONNOR HINCKS



Junior | INF Career Highs Hits: -Runs: -HR: -

RBI: -

News & Notes

Transfer from Virginia (2021)

CAREER SUMMARY

Year	avg	gp-gs	ab	r	h	2b	3b	hr	rbi	tb	slg%	bb	hbp	so	gdp	ob%	sf	sh	sb-att	ро	а	е	fld%
2022	.000	3-0	2	0	0	0	0	0	0	0	.000	0	0	1	0	.000	0	0	0-0	2	0	0	1.000
2023	.000	3-0	1	0	0	0	0	0	1	0	.000	2	0	0	0	.667	0	0	0-0	2	0	0	1.000
TOTAL	.000	6-0	3	0	0	0	0	0	1	0	.000	2	0	1	0	.400	0	0	0-0	4	0	0	1.000

			1			nor Hi	nono	° g	annoe	, (1-111	guint	,									
ate	Opponent	Pos	AB	R	H	RBI	2B	3B	HR	BB	SB	cs	HBP	SAC	SF	GDP	ĸ	PO	A	E	Av .000
eb 25	at UNC Greensboro	ph	Ų	0	0	0	0	0	0	1	0	0	0	0	0	0	0	Ū.	0	0	.00
/lar 11	at Georgia Tech-1	ph/1b	1	0	0	0	0	0	0	0	0	0	0	0	0	0	0	1	0	0	.00
1ar 11	at Georgia Tech-2	ph/1b	0	0	0	1	0	0	0	1	0	0	0	0	0	0	0	1	0	0	.00
otals		0gs	1	0	0	1	0	0	0	2	0	0	0	0	0	0	0	2	0	0	.00

#13 JOEY SPENCE



Sophomore | C

Hits: 1 (3x, MR 3/29/22 vs. NIU) Runs:1 (2/25/22 vs. MC)

RBI: 1 (3x, MR 3/29/22 vs. NIU)

Career Highs

HR: -

News & Notes

Made his collegiate debut against Manhattan (2/18/22)

CAREER SUMMARY

Year	avg	gp-gs	ab	r	h	2b	3b	hr	rbi	tb	slg%	bb	hbp	so	gdp	ob%	sf	sh	sb-att	ро	а	e	fld%
2022	.231	14-1	13	1	3	3	0	0	3	6	.462	2	0	5	0	.313	1	0	0-0	7	1	0	1.000
2023	.250	4-0	4	0	1	0	0	0	0	1	.250	1	0	1	0	.400	0	0	0-0	1	0	0	1.000
TOTAL	.235	18-1	17	1	4	3	0	0	3	7	.412	3	0	6	0	.333	1	0	0-0	8	1	0	1.000

2023 GAME-BY-GAME

				#13	Joe	y Spe	nce -	4 ga	ames	(All ç	jame	s)									
Date Feb 25 Mar 04	Opponent at UNC Greensboro at UAB	Pos ph dh/ph	AB 1 2	R 0	H O O	RBI 0	2B 0	3B 0 0	HR 0 0	ВВ 0	SB 0	cs 0 0	НВР 0 0	SAC 0	SF 0 0	GDP 0	К 0 1	PO 0	A 0 0	E 0 0	Avg .000.
Mar 11 <u>Mar 11</u> Totals	at Georgia Tech-1 at Georgia Tech-2	c <u>ph</u> Ogs	1 0 4	0 0 0	1 0 1	0	0	0	0	0 1 1	0	0 0 0	0 0 0	0 0 0	0	0 0 0	0 0 1	1 0 1	0 0 0	0 0 0	.000 .250 .250 .250
On base	pct400 • Slugging pct.	.250																			

🝠 NDBASEBALL

Graduate Student | INF

#14 ZACK PRAJZNER



News & Notes

- 2022 Statesboro Regional All-Tournament Team
- Fourth on the team in hits (58) and runs (44) in 2022 season
- Recognized by Perfect Game as one of the top 50 seniors in the country heading into the 2023 season


Career Highs Hits: 4 (5/26/21 vs. VT) Runs: 3 (6x, MR 4/24/22 vs. WF) HR: 1 (15x, MR 6/4/22 at GSU) RBI: 4 (3x, MR 5/17/22 at NU)

CAREER SUMMARY

Year	avg	gp-gs	ab	r	h	2b	3b	hr	rbi	tb	slg%	bb	hbp	so	gdp	ob%	sf	sh	sb-att	ро	а	е	fld%
2019	.261	43-30	92	11	24	5	0	1	8	32	.348	8	10	23	5	.382	0	5	2-3	45	80	10	.926
2020	.200	6-6	20	4	4	0	0	1	4	7	.350	5	0	4	0	.360	0	1	0-0	7	12	2	.905
2021	.280	47-47	157	32	44	8	0	6	23	70	.446	21	6	42	1	.380	3	5	3-6	63	135	8	.961
2022	.287	57-57	202	44	58	8	0	6	35	84	.416	18	5	39	3	.355	3	2	2-5	67	145	10	.955
2023	.308	14-14	52	13	16	3	0	0	3	19	.365	9	5	9	0	.455	0	0	2-2	17	40	1	.983
TOTAL	.279	167-154	523	104	146	24	0	14	73	212	.405	61	26	117	9	.378	6	13	9-16	199	412	31	.952

Feb 18 a	at Lipscomb at Lipscomb	*ss *ss	AB 3	Ų	- 0	0	0														
Feb 18 a	at Lipscomb	"CC					ž	ž	Q		0	0	0	Ŭ,	Ŭ,	Ŭ,	к 2		0	Q	Avg .000
Feb 19 a		.33	3	1	0	0	0	0	0	1	0	0	1	Q	Q	Ŭ	- 2	1	2	0	.000
	at Lipscomb	*SS *SS *SS	3	0	1	0	Q	Q	0	Q	0	0	0	Q	Q	0	Q	- 2	1	Q	.111
	at UNC Greensboro	'ss	2	1	2	0	0	0	0	2	1	0	1	0	Q	0	0	3	4	1	.273
	at UNC Greensboro	*ss	4	0	1	0	1	0	0	0	0	0	- 0	0	0	0	0	0	2	0	.267
	at UNC Greensboro	*ss *ss *ss	3	2	0	0	0	0	0	1	1	8	0	0	0	0 0	1	1	1	0	.222
Mar 03 a	at UAB	*ss	4	1	2	0	0	0	0	0	0	- 0	1	0	0	0	0	3	4	0	.273
Mar 04 a	at UAB	*ss	- 5	1	2	0	0	0	0	0	0	0	0	0	0	0	0	0	1	0	.296
Mar 05 a	at UAB	*ss	3	0	0	0	0	0	0	0	0	0	1	0	0	0	0	3	2	0	.267
Mar 10 a	at Georgia Tech	'SS	5	1	1	1	Ó	Ó	Ó	Ó	0	0	0	Ó	Ó	Ó	1	Ó	4	Ó	.257
Mar 11 a	at Georgia Tech-1	*ss	5	0	1	0	Ő	Ő	Ő	1	Õ	Õ	Ő	Ő	Ó	Ŏ	1	Ó	4	Ő	.263
	at Georgia Tech-2	*SS *SS *SS *SS *SS *SS	6	2	3	2	1	Ő	Ó	0	Ő	0	1	Ő	Ó	Ő	0	Ó	4	Ő	.295
	vs Saint Joseph's	*SS	3	2	1	ō	Ó	Ő	Õ	2	Ő	Ő	Ó	Ő	Ő	Ō	Ō	1	4	Ő	.298
	vs Saint Joseph's	*ss	5	1	2	Ō	1	Ō	Ō	1	Ō	Ō	Ō	Ō	Ō	Ō	2	2	Ż	Ō	.308
Totals		14gs	52	13	16	3	3	Ô	Ô	9	2	Ô	5	Ō	Ō	Ō	9	17	40	1	.308 .308

#16 DRAYK BOWEN



Freshman | INF Career Highs Hits: --Runs: --RBI: --

News & Notes

• Also a member of the Notre Dame football team

CAREER SUMMARY



#17 AIDAN TYRELL



Senior/LHP

News & Notes

- Tied a career high with 6 strikeouts against Manhattan (2/18/22)
 - Led the Irish starters in 2021 with a 2.70 ERA

Career Highs IP: 8.0 (6/6/21 vs. CMU) Strikeouts: 6 (3x, MR 2/18/22 vs. MU)

CAREER SUMMARY

Year	avg	gp-gs	ab	r	h	2b	3b	hr	rbi	tb	slg%	bb	hbp	so	gdp	ob%	sf	sh	sb-att		ро	а	е	fld%
2019	.000	0-0	0	0	0	0	0	0	0	0	.000	0	0	0	0	.000	0	0	0-0		1	0	0	1.000
2020	.000	0-0	0	0	0	0	0	0	0	0	.000	0	0	0	0	.000	0	0	0-0		0	2	0	1.000
2021	.000	0-0	0	0	0	0	0	0	0	0	.000	0	0	0	0	.000	0	0	0-0		1	8	0	1.000
2022	.000	0-0	0	0	0	0	0	0	0	0	.000	0	0	0	0	.000	0	0	0-0		5	10	1	.938
2023	.000	0-0	0	0	0	0	0	0	0	0	.000	0	0	0	0	.000	0	0	0-0		0	2	1	.667
TOTAL	.000	0-0	0	0	0	0	0	0	0	0	.000	0	0	0	0	.000	0	0	0-0		7	22	2	.935
Year	era	w-l	app	gs	cg	sho	sv	ip	h		· er	bb	S 0	2b	3b	hr		bf	bavg	wp	hbp	bk	sfa	a sha
2019	15.00	0-1	9	1	0	0/0	0	6.0	6	12	10	12	5	2	0	1	3	38	.240	1	1	0	(0 0
2020	6.75	0-0	2	0	0	0/0	0	2.2	1	2	2	2	3	0	0	0	1	11	.125	1	0	0	(0 1
2021	2.70	5-1	17	8	0	0/2	2	60.0	50	19	18	19	43	5	2	6	24	45	.230	3	5	0	2	22
2022	3.75	5-2	26	5	0	0/2	2	48.0	55	28	20	15	37	9	0	4	21	16	.285	6	5	0	1	12
2023	1.29	2-1	4	0	0	0/0	0	14.0	7	8	2	4	13	1	0	2	5	56	.146	1	2	0	1	1 1
TOTAL	3.58	12-5	58	14	0	0/4	4	130.2	119	69	52	52	101	17	2	13	56	~~	.242	12	13	0		46

				#1	7 Ai	dan	Tyre	ll - 2 ç	games	(All	games	s)								
Date Feb 18 <u>Mar 05</u> Totals	Opponent at Lipscomb at UAB	Pos p p Ogs	AB 0 0	R 0 0	H D D D	R))	BI 2 0 0 0	2 B 3 0 0 0	B HR D 0 D 0 D 0	BB 0 0	SB D 0 0	CS D 0	нвр 0 0	SAC 0 0	SF 0 0	GDP 0 0	к ро 0 0 0 0	A 1 1 2	е 0 1	Avg .000 .000 .000
On base	pct000 · Slugging pct.	.000	#	17 <i>4</i>	Aidar	1 Ту	rell -	4 app	earan	ces (J	All gar	mes)								
Date Feb 18 Feb 24 Mar 05 <u>Mar 11</u> Totals	Opponent at Lipscomb at UNC Greensboro at UAB at Georgia Tech-2	GS	4.0 2.2 3.1 4.0 14.0	H02327	R 1 4 3 0 8	ER 0 2 0 2	BB 1 1 1	SO 3 4 5	2B 0 1 0 0	3B 0 0 0	HR 0 1 0 2	WP 0 0 1	ВК 0 0 0	HBP 0 2 0 0	IBB 0 0 0	Score 8-4 6-5 2-5 17-4 33-18	W-L 1-0 1-1 <u>2-1</u> 2-1	\$v 0 0 0	ERA 0.00 0.00 1.80 1.29 1.29	NP 55 40 46 60

Career Highs Hits: 3 (4/29/22 vs. BC) Runs: 2 (2x, MR 5/1/22 vs. BC) RBI: 2 (3x, MR 3/4/23 vs. UAB)

#18 NICK JUAIRE



Redshirt Junior | C

News & Notes

Unior college

Junior college transfer from Iowa Western JC. Originally began his career at TCU

NOTRE DAME CAREER SUMMARY

Year	avg	gp-gs	ab	r	h	2b	3b	hr	rbi	tb	slg%	bb	hbp	so	gdp	ob%	sf	sh	sb-att	ро	а	е	fld%
2021	.286	13-0	14	1	4	0	0	0	0	4	.286	1	0	6	0	.333	0	0	0-0	4	0	0	1.000
2022	.355	27-12	62	11	22	5	1	1	10	32	.516	4	0	10	1	.388	1	0	1-1	0	0	0	.000
2023	.333	12-8	27	4	9	0	0	0	8	9	.333	5	2	3	0	.471	0	1	0-0	0	0	0	.000
TOTAL	.340	52-20	103	16	35	5	1	1	18	45	.437	10	2	19	1	.405	1	1	1-1	4	0	0	1.000

				#18	Nic	k Juai	ire - 1	l2 ga	mes	(All g	ames	5)									
Date	Opponent	Pos	AB	R	H	RBI	2B	3B	HŖ	BB	SB	CS	HBP	SAC	SF	GDP	ĸ	PO	A	E	Avg
Feb 17	at Lipscomb	ph	0	0	0	0	0	0	0	1	0	0	0	0	0	0	0	0	0	0	.00Ŏ
Feb 18	at Lipscomb	*dh	3	0	1	0	0	0	0	1	0	0	0	0	0	0	1	0	0	0	.333
Feb 19	at Lipscomb	ph *dh *dh	2	0	0	0	0	0	0	0	0	0	0	0	0	0	0	0	0	0	.200
Feb 24	at UNC Greensboro	ph	1	0	1	0	0	0	0	0	0	0	0	0	0	0	0	0	0	0	.333
Feb 25	at UNC Greensboro	ph *dh	3	0	0	0	0	0	0	0	0	0	0	0	0	0	1	0	0	0	.222
Mar 04	at UAB	pr/ph	1	1	1	2	0	0	0	0	0	0	0	0	0	0	0	0	0	0	.300
Mar 05	at UAB	dh	1	0	1	0	0	0	0	0	0	0	0	0	0	0	0	0	0	0	.364
Mar 10	at Georgia Tech	*dh	4	Õ	2	1	Ő	Ő	Ő	Ő	Ő	Ő	1	Ő	Õ	Ő	1	Ő	Ő	Õ	.400
Mar 11	at Georgia Tech-1	*dh	3	0	1	0	Ó	0	Ó	0	0	Ó	0	Ó	0	Ó	0	Ó	Ó	Ó	.389
Mar 11	at Georgia Tech-2	*dh	3	Ž	Ż	3	Õ	Õ	Õ	Õ	Õ	Õ	1	Ĩ	Õ	Õ	Õ	Õ	Õ	Õ	.429
Mar 14	vs Saint Joseph's	*dh	3	ō	ō	1	Ō	Ō	Ō	1	Ō	Ō	Ó	Ó	Ō	Ō	Ō	Ō	Ō	Ō	.375
Mar 15	vs Saint Joseph's	*dh	3	1	Ō	1	Ō	Ō	Ō	2	Ō	Ō	Ō	Ō	Ō	Ō	Ō	Ō	Ō	Ō	.333
Totals		8gs	27	4	ğ	8	Ŏ	Ŏ	Ŏ	5	Ŏ	Ŏ	Ž	Ť	Ŏ	Ŏ	3	Ŏ	Ŏ	Ŏ	<u>.333</u> .333
		-30		•	Ũ	Ũ	Ũ	Ũ	Ũ	Ũ	Ũ	Ũ	_		Ũ	Ū	Ũ	Ũ	Ũ	-	
On hase	pct471 • Slugging pct.	333																			l
On base	poc++ · · · Olugging poc.	.000																			l

#19 CASEY KMET



Redshirt Junior | INF

Career Highs Hits: 1 (2/25/22 vs. MC) Runs: -1 (2/17/23 vs. Lipscomb) RBI: 1 (2/25/22 vs. MC) News & Notes

CAREER SUMMARY

fear	avg	gp-gs	ab	r	h	2b	3b	hr	rbi	tb	slg%	bb	hbp	SO	gdp	ob%	sf	sh	sb-att	ро	а	е	fld%
2021	.000	6-0	2	0	0	0	0	0	0	0	.000	0	0	1	0	.000	0	0	0-0	1	0	0	1.00
2022	.200	4-0	5	1	1	1	0	0	1	2	.400	0	0	2	0	.200	0	0	0-0	0	2	1	.66
2023	.067	10-3	15	2	1	0	0	0	1	1	.067	1	1	2	0	.176	0	1	1-1	7	1	1	.88
TOTAL	.091	20-3	22	3	2	1	0	0	2	3	.136	1	1	5	0	.167	0	1	1-1	8	3	2	.84

						DDI	0 D	20	LUD .	DD.	C D	~~		C 4 C	CE.		12	DO.			
Feb 17 at	ponent Lipscomb	Pos *of	AB 3	R 1	Н 0	RBI	2B 0	3B 0	HR 0	BB 1	SB 0	CS 0	HBP 0	SAC	SF 0	GDP 0	К 0	PO 2	8	5	Avg .000
	Lipscomb	of	Ĩ	Ó	ŏ	Ŏ	ŏ	ŏ	Ŏ	Ó	Ŏ	Ŏ	ŏ	Õ	ŏ	Ŏ	Ĭ	ō	ŏ	Ŏ	.000
Feb 19 at	Lipscomb	of	3	0	1	0	0	0	0	0	0	0	0	0	0	0	0	1	1	1	.143
	UNC Greensboro	pr/of *of	0	0	0	0	0	0	0	0	1	0	0	0	0	0	0	0	0	0	.143
Feb 26 at	UNC Greensboro	*of	3	0	0	1	0	0	0	0	0	0	0	1	0	0	1	2	0	0	.100
Mar 04 at	UAB	*of	2	0	0	0	0	0	0	0	0	0	0	0	0	0	0	1	0	0	.083
Mar 10 at	Georgia Tech	ph/of	1	0	0	0	0	0	0	0	0	0	0	0	0	0	0	1	0	0	.077
Mar 11 at	Georgia Tech-2	ph/of of	0	0	0	0	0	0	0	0	0	0	0	0	0	0	0	0	0	0	.077
Mar 14 vs	s Saint Joseph's	of	1	0	0	0	0	0	0	0	0	0	0	0	0	0	0	0	0	0	.071
Mar 15 vs	Saint Joseph's	of	1	1	0	0	0	0	0	0	0	0	1	0	0	0	0	0	0	0	.067
Totals	•	3gs	15	2	1	1	0	0	0	1	1	0	1	1	0	0	2	7	1	1	.067
		•																			

#20 NICK DEMARCO



Sophomore | INF/RHP **Career Highs**

News & Notes

- 2021 Gatorade Illinois Player of the Year
- Hit his first career home run against #9 Miami (5/21/22)
- Made his collegiate debut against Manhattan (2/18/22)

CAREER SUMMARY

avg	gp-gs	ab	r	h	2b	3b	hr	rbi	tb	slg%	bb	hbp	SO	gdp	ob%	sf	sh	sb-att		ро	а	е	fld%
.333	12-0	9	4	3	0	0	1	1	6	.667	1	0	2	0	.400	0	0	0-0		2	2	1	.800
.063	9-3	16	2	1	0	0	0	0	1	.063	0	1	10	0	.118	0	0	0-0		1	3	0	1.000
.160	21-3	25	6	4	0	0	1	1	7	.280	1	1	12	0	.222	0	0	0-0		3	5	1	.889
era	w-l	арр	gs	cg	sho	sv	ip	h	r	er	bb	S 0	2b) 3b	hr		bf	bavg	wp	hbp	bk	sfa	sha
27.00	0-0	1	0	0	0/0	0	1.0	4	3	3	0	1	1	0	0		8	.571	0	1	0	0	0
27.00	0-0	1	0	0	0/0	0	1.0	4	3	3	0	1	1	0	0		8	.571	0	1	0	0	0
	.333 .063 .160 <u>era</u> 27.00	.333 12-0 .063 9-3 .160 21-3 era w-l 27.00 0-0	.333 12-0 9 .063 9-3 16 .160 21-3 25 era w-l app 27.00 0-0 1	.333 12-0 9 4 .063 9-3 16 2 .160 21-3 25 6 era w-l app gs 27.00 0-0 1 0	.333 12-0 9 4 3 .063 9-3 16 2 1 .160 21-3 25 6 4 era w-l app gs cg 27.00 0-0 1 0 0	.333 12-0 9 4 3 0 .063 9-3 16 2 1 0 .160 21-3 25 6 4 0 era w-l app gs cg sho 27.00 0-0 1 0 0 0/0	.333 12-0 9 4 3 0 .063 9-3 16 2 1 0 .160 21-3 25 6 4 0 era w-l app gs cg sho sv 27.00 0-0 1 0 0/0 0	.333 12-0 9 4 3 0 1 .063 9-3 16 2 1 0 0 .160 21-3 25 6 4 0 0 1 era w-l app gs cg sho sv ip 27.00 0-0 1 0 0/0 1.0	.333 12-0 9 4 3 0 1 1 .063 9-3 16 2 1 0 0 0 0 .160 21-3 25 6 4 0 0 1 1 era w-l app gs cg sho sv ip h 27.00 0-0 1 0 0/0 0 1.0 4	.333 12-0 9 4 3 0 0 1 1 6 .063 9-3 16 2 1 0 0 0 1 .160 21-3 25 6 4 0 0 1 1 7 era w-l app gs cg sho sv ip h 27.00 0-0 1 0 0 0 1.0 4 3	.333 12-0 9 4 3 0 0 1 1 6 .667 .063 9-3 16 2 1 0 0 0 1 .063 .160 21-3 25 6 4 0 0 1 1 7 .280 era w-l app gs cg sho sv ip h r er 27.00 0-0 1 0 0/0 0 1.0 4 3 3	.333 12-0 9 4 3 0 1 1 6 .667 1 .063 9-3 16 2 1 0 0 0 1 .063 0 .160 21-3 25 6 4 0 0 1 1 7 .280 1 era w-l app gs cg sho sv ip h r er bb 27.00 0-0 1 0 0/0 0 1.0 4 3 3 0	.333 12-0 9 4 3 0 1 1 6 .667 1 0 .063 9-3 16 2 1 0 0 0 1 .063 0 1 .160 21-3 25 6 4 0 0 1 1 7 .280 1 1 era w-l app gs cg sho sv ip h r er bb so 27.00 0-0 1 0 0/0 0 1.0 4 3 3 0 1	.333 12-0 9 4 3 0 0 1 1 6 .667 1 0 2 .063 9-3 16 2 1 0 0 0 1 .063 0 1 10 .160 21-3 25 6 4 0 0 1 1 7 .280 1 1 12 era w-l app gs cg sho sv ip h r er bb so 2t 27.00 0-0 1 0 0/0 0 1.0 4 3 3 0 1 1	.333 12-0 9 4 3 0 0 1 1 6 .667 1 0 2 0 .063 9-3 16 2 1 0 0 0 1 .063 0 1 10 0 .160 21-3 25 6 4 0 1 1 7 .280 1 1 12 0 era w-l app gs cg sho sv ip h r er bb so 2b 3b 27.00 0-0 1 0 0/0 0 1.0 4 3 3 0 1 1 0	.333 12-0 9 4 3 0 0 1 1 6 .667 1 0 2 0 .400 .063 9-3 16 2 1 0 0 0 1 .063 0 1 10 0 .118 .160 21-3 25 6 4 0 0 1 1 7 .280 1 1 12 0 .222 era w-l app gs cg sho sv ip h r er bb so 2b 3b hr 27.00 0-0 1 0 0/0 0 1.0 4 3 3 0 1 1 0 0	.333 12-0 9 4 3 0 0 1 1 6 .667 1 0 2 0 .400 0 .063 9-3 16 2 1 0 0 0 1 .063 0 1 10 0 .118 0 .160 21-3 25 6 4 0 0 1 1 7 .280 1 1 12 0 .222 0 era w-l app gs cg sho sv ip h r er bb so 2b 3b hr 27.00 0-0 1 0 0/0 0 1.0 4 3 3 0 1 1 0 0	.333 12-0 9 4 3 0 0 1 1 6 .667 1 0 2 0 .400 0 0 .063 9-3 16 2 1 0 0 0 1 .063 0 1 10 0 .118 0 0 .160 21-3 25 6 4 0 0 1 1 7 .280 1 1 12 0 .222 0 0 era w-l app gs cg sho system 27.00 0-0 1 0 0 1.0 4 3 3 0 1 1 0 0 8	.333 12-0 9 4 3 0 0 1 1 6 .667 1 0 2 0 .400 0 0 0-0 .063 9-3 16 2 1 0 0 0 1 .063 0 1 10 0 .118 0 0-0 .160 21-3 25 6 4 0 0 1 1 7 .280 1 1 12 0 .222 0 0 0-0 era w-l app gs cg sho system 27.00 0-0 1 0 0 1.0 4 3 3 0 1 1 0 0 8 .571	.333 12-0 9 4 3 0 0 1 1 6 .667 1 0 2 0 .400 0 0 0 .063 9-3 16 2 1 0 0 0 1 .063 0 1 10 0 .118 0 0 0 .160 21-3 25 6 4 0 1 1 7 .280 1 1 12 0 .222 0 0 0-0 era w-l app gs cg sho sv ip h r er bb so 2b 3b hr bf bavg wp 27.00 0-0 1 0 0 0/0 0 1.0 4 3 3 0 1 1 0 0 8 .571 0	.333 12-0 9 4 3 0 0 1 1 6 .667 1 0 2 0 .400 0 0 0 2 .063 9-3 16 2 1 0 0 0 1 .063 0 1 10 0 .118 0 0-0 1 .160 21-3 .25 6 4 0 0 1 1 7 .280 1 1 12 0 .222 0 0 0-0 3 era w-l app gs cg sho sv ip h r er bb so 2b 3b hr bf bavg wp hbp 27.00 0-0 1 0 0 0/0 0 1.0 4 3 3 0 1 1 0 0 8 .571 0 1	.333 12-0 9 4 3 0 0 1 1 6 .667 1 0 2 0 .400 0 0 0 2 2 .063 9-3 16 2 1 0 0 0 1 .063 0 1 10 0 .118 0 0 0-0 1 3 .160 21-3 25 6 4 0 0 1 1 7 .280 1 1 12 0 .222 0 0 0-0 3 5 era w-l app gs cg sho sv ip h r er bb so 2b 3b hr bf bavg wp hbp bk 27.00 0-0 1 0 0 0/0 0 1.0 4 3 3 0 1 1 0 0 8 .571 0 1 0	.333 12-0 9 4 3 0 0 1 1 6 .667 1 0 2 0 .400 0 0 0 2 2 1 .063 9-3 16 2 1 0 0 0 1 .063 0 1 10 0 .118 0 0-0 1 3 0 .160 21-3 25 6 4 0 1 1 7 .280 1 1 12 0 .222 0 0 0-0 3 5 1 era w-l app gs cg sho sv ip h r er bb so 2b 3b hr bf bavg wp hbp bk sfa 27.00 0-0 1 0 0 0 1.0 4 3 3 0 1 1 0 0 8 .571 0 1 0 0 0

Date	Opponent	Pos	AB	R	н	RBI	2B	3B	HR	BB	SB	CS	HBP	SAC	SF	GDP	K	PO	Α	E	Avg .000
Feb 17	at Lipscomb	pr	0	1	0	0	0	0	0	0	0	0	0	0	0	0	0	0	0	0	.000
Feb 18	at Lipscomb	ph	0	0	0	0	0	0	0	0	0	0	1	0	0	0	0	0	0	0	.000
Feb 19	at Lipscomb	*2b	4	0	0	0	0	0	0	0	0	0	0	0	0	0	2	1	2	0	.000
Feb 24	at UNC Greensboro	*dh	5	0	0	0	0	0	0	0	0	0	0	0	0	0	2	0	0	0	.000
Feb 25	at UNC Greensboro	ph *2b *dh 2b pr/dh	1	0	0	0	0	0	0	0	0	0	0	0	0	0	1	0	0	0	.000
Mar 03	at UAB	pr/dh	1	1	1	0	0	0	0	0	0	0	0	0	0	0	0	0	0	0	.091
Mar 04	at UAB	*dh	2	0	0	0	0	0	0	0	0	0	0	0	0	0	2	0	0	0	.077
Mar 11	at Georgia Tech-1	ph/2b	2	0	0	0	0	0	0	0	0	0	0	0	0	0	2	0	1	0	.067
<u>Mar 11</u>	at Georgia Tech-2	ph	1	0	0	0	0	0	0	0	0	0	0	0	0	0	1	0	0	0	.062
Totals		3gs	16	2	1	0	0	0	0	0	0	0	1	0	0	0	10	1	3	0	.062
Totals		3gs	16	2	Ĭ	Ŏ	Ő	Ŏ	Ŏ	Ŏ	Ŏ	ŏ	1	Ŏ	ŏ	Ŏ	10	1	3	Ŏ	.00

Hits: 1 (3x, MR 4/23/22 vs. WF)

Runs: 2 (4/23/22 vs. WF) HR: 1 (4/23/22 vs. WF) RBI: 2 (2x, MR 4/23/22 vs. WF)

Junior | OF

Career Highs

#21 BRADY GUMPF



News & Notes


- Hit his first career home run against Wake Forest (4/23/22)
- Made his collegiate debut against Manhattan (2/18/22)
- Son of longtime Notre Dame softball coach Deanna Gumpf

CAREER SUMMARY

Year	avq	ap-as	ab		h	2h	3b	hr	rhi	th	slg%	hh	hhn	50	adn	ob%	ef	eh	eh-att	po	2	•	fld%
Ieal	avy	gp-ga	av			20	30	- 10	101	10	JIY /0	00	nop	30	gup	00 /0	31	311	30-411	po	a	6	110 /0
2022	.375	8-0	8	3	3	2	0	1	5	8	1.000	1	0	1	0	.444	0	0	0-0	0	0	0	.000
2023	.167	7-0	6	0	1	1	0	0	0	2	.333	0	0	4	0	.167	0	0	0-0	2	0	0	1.000
TOTAL	.286	15-0	14	3	4	3	0	1	5	10	.714	1	0	5	0	.333	0	0	0-0	2	0	0	1.000

Date	Opponent	Pos	AB	R	н	RBI	2B	3B	HR	BB	SB	CS	HBP	SAC	SF	GDP	κ	PO	Α	Е	Avg
Feb 17	at Lipscomb	ph	1	0	0	0	0	0	0	0	0	0	0	0	0	0	1	0	0	0	.000
Feb 19	at Lipscomb	ph	1	0	0	0	0	0	0	0	0	0	0	0	0	0	1	0	0	0	.000
Feb 25	at UNC Greensboro	ph ph dh	1	0	0	0	0	0	0	0	0	0	0	0	0	0	0	0	0	0	.000
Mar 05	at UAB		0	0	0	0	0	0	0	0	0	0	0	0	0	0	0	0	0	0	.000
Mar 11	at Georgia Tech-1 at Georgia Tech-2	pr ph/of	2	0	1	0	1	0	0	0	0	0	0	0	0	0	1	1	0	0	.200
Mar 11	at Georgia Tech-2	of	1	Ó	0	Ó	0	0	Ó	Ó	Ó	0	0	0	0	Ó	1	1	Ó	0	.167
Mar 15	vs Saint Joseph's	pr	0	0	0	0	0	0	0	0	0	0	0	0	0	0	0	0	0	0	.167
Totals		0gs	6	0	1	0	1	0	0	0	0	0	0	0	0	0	4	2	0	0	.167

#22 PETER FASCIGLIONE



Freshman | INF

Career Highs Hits: --Runs: --RBI: -

News & Notes

NOTRE DAME CAREER SUMMARY



#23 CARTER BOSCH



Graduate Student | RHP

Graduate transfer from Georgetown

News & Notes

Career Highs IP: 6.2 (2x 4/23/22 vs. Xavier, 4/30/22 vs. Seton Hall) Strikeouts: 11 (4/23/22 vs. Xavier)

CAREER SUMMARY (Notre Dame)

Year	avg	gp-gs	ab	r	h	2b	3b	hr	rbi	tb	slg%	bb	hbp	so	gdp	ob%	sf	sh	sb-att		ро	а	е	fld%
2023	.000	0-0	0	0	0	0	0	0	0	0	.000	0	0	0	0	.000	0	0	0-0		0	1	0	1.000
TOTAL	.000	0-0	0	0	0	0	0	0	0	0	.000	0	0	0	0	.000	0	0	0-0		0	1	0	1.000
Year	era	w-l	арр	gs	cg	sho	sv	ip	h	r	er	bb	SO	2b	3b	hr		bf	bavg	wp	hbp	bk	sfa	sha
<u>Year</u> 2023	era 1.80	w-I 0-0	<u>арр</u> 5	gs 0	cg 0	sho 0/0	<u>sv</u> 1	ip 5.0		<u>r</u> 1	<u>er</u>	<u>bb</u> 2	so 5	<u>2</u> b 1	3b		2		bavg .235	wp 0	hbp 1	bk 0	sfa 1	<mark>i sha</mark> 0

Date Mar 05	Opponent at UAB	Pos p	AE (3		H Ri 0	BI 2 0	2 B 3E 0 (HR 0	BB 0	SB 0	cs 0	нвр 0	sac 0	SF 0	GDP 0	к 0	РО 0	A 1	E O	Avg .000
Totals		0gs	(כ	0	0	0	0 0	0	0	0	0	0	0	0	0	0	0	1	0	.000
	oct000 • Slugging pct		;	#23	Carte	er Bo	sch -	5 app	earan	ces (A	ul ga	mes)									
Date	Opponent	GS	IP	#23 ⊬	Carte R	er Bos ER	sch - BŖ	5 app sọ	earan 2B		ul ga HR	WP		нвр	IBB	Score	Ŵ	4L	Sy	ERA	
Date Feb 19	Opponent at Lipscomb		IР 1.0		R 1						-	WP 0		нвр 1	IBB Û	2-4	0	-0	Sv Q	9.00	27
Date Feb 19 Feb 26	Opponent at Lipscomb at UNC Greensboro		IP 1.0 0.1		R 1 0						-	WP 0		нвр 1 0	IBB 0	2-4 7-4	0	1-0 1-0		9.00 6.75	27
Date Feb 19 Feb 26 Mar 05	Opponent at Lipscomb		IР 1.0		R 1						-	WP 0		нвр 1 0	IBB 0 0	2-4	0	-0		9.00	27 8 16

#24 JACK FINDLAY

Sophomore LHP Career Highs IP: 5.0 (6/13/22 at UT) Strikeouts: 8 (5/10/22 vs. MSU)	News & Notes• Threw season seven strikeouts against Lipscomb (2/17/23)• Recognized by Perfect Game as one of the top 50 sophomores in the country.• 2022 Perfect Game Second Team Freshman All-American• Set a career high 5.0 innings pitched against #1 Tennessee (6/13/22)• 2022 Collegiate Baseball Freshman All-American• No. 61 on Perfect Game's Top-75 Freshmen List
---	--

CAREER SUMMARY

Year	avg	gp-gs	ab	r	h	2b	3b	hr	rbi	tb :	slg%	bb	hbp	SO	gdp	ob%	sf	sh	sb-att	t	ро	а	е	fld%
2022	.000	0-0	0	0	0	0	0	0	0	0	.000	0	0	0	0	.000	0	0	0-0		0	3	2	.600
2023	.000	0-0	0	0	0	0	0	0	0	0	.000	0	0	0	0	.000	0	0	0-0		0	1	0	1.000
TOTAL	.000	0-0	0	0	0	0	0	0	0	0	.000	0	0	0	0	.000	0	0	0-0		0	4	2	.667
Year	era	1																						cho
	eia	w-l	app	gs	cg	sho	sv	ip	<u>h</u>	r	er	bb	S0	<u>2b</u>	3b	hr		bf	bavg	wp	hbp	bk	sfa	sha
2022	1.89	6-2	<u>app</u> 19	<u>gs</u> 8	cg 0	<u>sho</u> 0/0	<u>sv</u> 4	47.2	<u>h</u> 29	<u>r</u> 12	<u>er</u> 10	<u>bb</u> 15		<u>2b</u> 2	<u>3b</u> 0	<u>hr</u> 4	18		bavg .175	<u>wp</u> 5	<u>hbp</u> 3	bk 0	<u>sta</u> 0	
2022 2023										<u>r</u> 12 6			53	<u>2b</u> 2 6	0		18			-	<u>hbp</u> 3 5			

Date Mar 10 at Georgia Tech Pos p AB 0 R 0 H 0 RBI 0 2B 0 3B 0 HR 0 BB 0 SE 0 CS 0 HBP 0 SF 0 GDP 0 K 0 PO 0 A 0 E 0 Avg 0 Totals 0gs 0					#2	24 Ja	ck Fi	ndla	y - 1 g	ame	(All g	ames)									
Totals Ogs 0<		Opponent at Georgia Tech		AB 0	R															A 1	Е 0	Avg .000
#24 Jack Findlay - 5 appearances (All games) #24 Jack Findlay - 5 appearances (All games) Date Opponent GS IP H R ER BB SO 2B 3B HR WP BK HBP IBB Score W-L Sv ERA NP Feb 17 at Lipscomb 3.0 0 2 2 3 7 0 0 0 3 0 4-5 0-0 0 6.00 67 Feb 24 at UNC Greensboro 3.1 3 1 0 5 1 0 1 0 6-5 1-0 0 4.26 47 Mar 03 at UAB 4.0 3 1 0 6 1 0 0 0 0 7-2 2-0 0 2.61 55 Mar 10 at Georgia Tech 3.2 3 1 1 4 2 0 0 0 0 4-7 2-0 0 2.57 55 Mar 14 vs Saint Joseph's 3.0 2	Totals		Ogs	0	0	0	0	0) ()	0	0	0	0	0	0	0	0	D	D	1	0	.DDD
Feb 17at Lipscomb3.0022370000304-50-006.0067Feb 24at UNC Greensboro3.13110510010106-51-004.2647Mar 03at UAB4.0310061000007-22-002.6155Mar 10at Georgia Tech3.231114200104-72-002.5755Mar 14vs Saint Joseph's3.021103200006-32-002.6543		Ferring 61939.13 Fer		;	#24 J	lack F	indla	ay - 5	appe	arano	æs (A	All ga	mes)									
Feb 24 at UNC Greensboro 3.1 3 1 0 5 1 0 1 0 1 0 6-5 1-0 0 4.26 47 Mar 03 at UAB 4.0 3 1 0 6 1 0 0 0 0 0 7-2 2-0 0 2.61 55 Mar 10 at Georgia Tech 3.2 3 1 1 4 2 0 1 0 4.7 2-0 0 2.57 55 Mar 14 vs Saint Joseph's 3.0 2 1 0 3 2 0 0 0 0 6-3 2-0 0 2.65 43			GS	∎Р 3.0	H O	R 2	ER 2	BB 3	50 7	2B 0	3B 0							W-I D-C	L D		ERA 6.00	NP 67
Mar 03 at UAB 4.0 3 1 0 6 1 0 0 0 0 7-2 2-0 0 2.61 55 Mar 10 at Georgia Tech 3.2 3 1 1 4 2 0 1 0 4-7 2-0 0 2.57 55 Mar 14 vs Saint Joseph's 3.0 2 1 0 3 2 0 0 0 6-3 2-0 0 2.65 43		at UNC Greensboro		3.1	š	ī	1		5	ĭ			ĭ		ĭ	ŏ		1-0	j .			47
Mar 14 vs Saint Joseph's 3.0 2 1 1 0 3 2 0 0 0 0 0 0 6-3 2-0 0 2.65 43		at UAB		4.0	3	1	D	0	6	1	0	Û	0	0	0	Ó	7-2	2-0)		2.61	55
				3.2	3	1	1	1	4	2	0	a	1	0	1	0				a		
Totals 0 17.0 11 6 5 4 25 6 0 0 2 0 5 0 27-22 2-0 0 2.65 -		vs Saint Joseph's			2	1	1	0	3		0	0		0	0	0		2-0)	0	2.65	43
	Totals		0	17.0	11	6	5	4	25	6	0	0	2	0	5	0	27-22	2-0)	0	2.65	-

#25 RYAN LYNCH



Sophomore | LHP

Career Highs IP: 0.2 (4/9/21 vs. GT) Strikeouts: 1 (4/9/21 vs. GT) News & Notes

CAREER SUMMARY

Year	era	w-l	app	gs	cg	sho	sv	ip	h	r	er	bb	so	2b	3b	hr	bf	bavg	wp	hbp	bk	sfa	sha
2021	27.00	0-0	1	0	0	0/0	0	0.2	1	2	2	3	1	1	0	0	6	.333	3	0	0	0	(
2022	99.00	0-0	1	0	0	0/0	0	0.0	2	2	2	0	0	0	0	1	2	1.000	0	0	0	0	(
2023	27.00	0-0	2	0	0	0/0	0	0.1	1	1	1	1	1	0	0	0	3	.500	0	0	0	0	
TOTAL	45.00	0-0	4	0	0	0/0	0	1.0	4	5	5	4	2	1	0	1	11	.571	3	0	0	0	

				#25	Ryaı	n Lyn	ich -	2 app	earan	ces (All ga	mes)							
Date Mar 11 Mar 15	Opponent at Georgia Tech-1 vs Saint Joseph's	GS	IP 0.0 0.1	н 1 0	R 1 0	ER 1	вв 1 0	so 0	2B 0 0	3B 0 0	н г 0	WP 0	вк 0	нвр 0 0	IBB 0	Score 2-15 10-9	W-L 0-0 0-0	Sv ERA 0 999.00 0 27.00	NP 11 3
Totals		0	0.1	1	Ĩ	1	Ĩ	1	Ō	Ō	Ō	Ō	Ō	Ō	Ō	12-24	0-0	0 27.00	-

#26 CADEN SPIVEY



Freshman | RHP

Career Highs IP: --Strikeouts: -- News & Notes


CAREER SUMMARY

Year	avg	gp-gs	ab	r	h	2b	3b	hr	rbi	tb	slg%	bb	hbp	so	gdp	ob%	sf	sh	sb-att		ро	а	е	fld%
2023	.000	0-0	0	0	0	0	0	0	0	0	.000	0	0	0	0	.000	0	0	0-0		0	1	0	1.000
TOTAL	.000	0-0	0	0	0	0	0	0	0	0	.000	0	0	0	0	.000	0	0	0-0		0	1	0	1.000
Year	era	w-l	арр	gs	cg	sho	sv	ip	h		r e	r b	b so	2b	3b	hr		bf	bavg	wp	hbp	bk	sfa	sha
2023	0.00	0-0	2	0	0	0/0	0	3.0	2		0)	0 4	0	0	0		11	.182	1	0	0	0	0
	0.00	0-0	•	0	0	0/0	0	3.0	2		0	`) 4	0	0	0		11	.182	1	0	0	0	0

				#2	26 C	ader	n Spiv	/ey - 1	game	e (All	game	s)								
Date <u>Mar 11</u> Totals	Opponent at Georgia Tech-1	Pos p Ogs	AE C) (R))	H R 0 0	BI 2 0 0	2 B 3 0 0	в ня 0 0 0 0		SB 0	cs 0 0	нвр 0 0	SAC 0	SF 0 0	GDP 0 0	к ро 0 0 0 0		Е 0 0	Avg .000 .000
On base	pct000 • Slugging pct	000	#	26 0	Cade	n Sp	ivey ·	- 2 ap	peara	nces	(All ga	ames)							
Date Mar 11 <u>Mar 15</u> Totals	Opponent at Georgia Tech-1 vs Saint Joseph's	GS 0	IP 2.0 <u>1.0</u> 3.0	H 1 2	R 0 0	ER 0 0	BB 0 0	SO 2 2 4	2B 0 0	3B 0 0	HR 0 0	WP 1 0	вк 0 0	нвр 0 0	IBB 0 0	Score 2-15 10-9 12-24	0-0 0-0	Sv 0 0	ERA 0.00 0.00 0.00	21

IP: -- 1.0 (2/18/22 vs. Manhattan) **Strikeouts:** -- 2 (2/18/22 vs.

#27 GERRY PEACOCK



Junior/RHP Career Highs

Manhattan)

News & Notes

Missed the 2021 season due to injury

CAREER SUMMARY

Year	era	w-I	арр	ga	cg	sho	av	ip	h	r	өг	bb	80	2b	3b	hr	bf	bavg	wp	hbp	bk	sfa	sha
2022	18.00	0-0	1	0	0	0/0	0	1.0	2	2	2	4	2	1	0	0	8	.500	1	0	0	0	0
TOTAL	18.00	0-0	1	0	0	0/0	0	1.0	2	2	2	4	2	1	0	0	8	.500	1	0	0	0	0

#28 HUNTER RUSSELL

News & Notes



Freshman | INF Career Highs Hits: --Runs: --RBI: -

NOTRE DAME CAREER SUMMARY

#29 DAVID LALLY JR.



Freshman | RHP

Career Highs IP: 1.0 (2/25/23 vs. UNCG) Strikeouts: 1 (2x MR 2/25/23 vs.

UNCG)

News & Notes

• Recognized this year as one of the top 100 freshmen in the country by Perfect Game

CAREER SUMMARY

Year	avg	gp-gs	ab	r	h	2b	3b	hr	rbi	tb	slg%	bb	hbp	S 0	gdp	ob%	sf	sh	sb-att		ро	а	е	fld%
2023	.000	0-0	0	0	0	0	0	0	0	0	.000	0	0	0	0	.000	0	0	0-0		0	2	0	1.000
TOTAL	.000	0-0	0	0	0	0	0	0	0	0	.000	0	0	0	0	.000	0	0	0-0		0	2	0	1.000
Year	era	w-l	арр	gs	cg	sho	sv	ip	ł	1	r er	bb	so	2b	3b	hr	t	f	bavg	wp	hbp	bk	sfa	sha
<u>Year</u> 2023	era 9.00	w-I 0-0	app 4	gs 1	cg 0	sho 0/0	sv 0	ip 5.0		-	<u>r er</u> 5 5	_	<u>so</u> 4	-	3b 0		<u>t</u> 2		<u>bavg</u> .250	wp 0	hbp 0	-	sfa 0	sha 0

				#29	Dav	/id La	illy J	r 1	game	(All	game	s)									
Date Mar 15	Opponent vs Saint Joseph's	Pos *p	AB 0	0	Н 0	0	2B 0	0	0	0	SB 0	cs 0	0	sac 0	SF 0	GDP 0	к 0	РО 0	A 2	Е 0	Av .00
Totals		1gs	0	0	0	0	0	0	0	0	0	0	0	0	0	0	0	0	2	0	.00
On base	pct000 • Slugging pct.	.000	#2	29 Da	avid L	_ally 、	Jr 4	4 app	earan	ces	(All ga	ames)								
Date Feb 19 Feb 25	Opponent at Lipscomb at UNC Greensboro	GS	IP 0.1 1.0	H 1 1	R 0 3	ER E	3B 0 5	SO 1	2B 0	3B 0 0	HR 0 0	WP 0	ВК 0 0	нвр 0 0	IBB 0 0	Score 2-4 0-12	0	V-L)-0)-0	Sv 0 0	ERA 0.00 20.25	4
Mar 11 Mar 15	at Georgia Tech-1 vs Saint Joseph's	*	1.0 2.2	2	1	1	1	1	1	Ő	ŏ	Ő	2	Ő	Ő	2-15 10-9	()-0)-0	0	15.43 9.00	2 4
Totals		1	5.0	5	5	5	7	4	2	0	0	0	2	0	0	14-40	()-0	0	9.00	

#30 DM JEFFERSON



Career Highs Hits: 2 (3x, MR 23/15/22 vs. Valpo) Runs: 2 (2/18/22 vs. MC) RBI: 3 (2/25/22 vs. MC)

SB: 1 (3/15/22 vs. Valpo)

Sophomore | OF

News & Notes

Set a career high with 3 RBI against Marist (2/25/22)

• Set career bests in hits (2), runs (2) and RBI (2) against Manhattan (2/18/22)

• Made his collegiate debut against Manhattan (2/18/22)

CAREER SUMMARY

Year	avg	gp-gs	ab	r	h	2b	3b	hr	rbi	tb	slg%	bb	hbp	so	gdp	ob%	sf	sh	sb-att	ро	а	e	fld%
2022	.220	22-9	41	7	9	0	0	0	8	9	.220	3	0	9	0	.273	0	0	2-2	0	0	0	.000
2023	.190	10-7	21	2	4	1	0	0	2	5	.238	4	0	5	0	.308	1	0	2-2	9	0	1	.900
TOTAL	.210	32-16	62	9	13	1	0	0	10	14	.226	7	0	14	0	.286	1	0	4-4	9	0	1	.900

Date	Opponent	Pos	AB	R	н	RBI	2B	3B	HR	BB	SB	cs	HBP	SAC	SF	GDP	к	PO	Α	Е	Ava
Feb 17	at Lipscomb		ĨÖ	Ô	ö	0	10	Ö	0	Õ	0	õ	0	0	0	0	Ô	Ő	õ	ō	Avg .000
Feb 19	at Lipscomb	ph ph *of	Ĭ	ŏ	ŏ	ŏ	ŏ	ŏ	ŏ	ŏ	ŏ	ŏ	ŏ	ŏ	ŏ	ŏ	ŏ	ŏ	ŏ	ŏ	.000
Feb 19 Feb 24	at UNC Greensboro	*of	4	Ō	1	1	1	Ō	Õ	Õ	Ō	Ō	Ō	Õ	Ō	Ō	1	1	Õ	Õ	.200
Feb 25	at UNC Greensboro	*of	2	0	1	0	0	0	0	1	0	0	0	0	0	0	0	2	0	0	.286
Mar 03	at UAB	*of	4	0	0	0	0	0	0	0	1	0	0	0	0	0	1	1	0	0	.182
Mar 04	at UAB	of	1	0	0	0	0	0	0	0	0	0	0	0	0	0	1	0	0	0	.167
Mar 05	at UAB	*of	3	0	0	0	0	0	0	0	0	0	0	0	0	0	1	2	0	0	.133
Mar 10	at Georgia Tech	*of	3	1	2	0	0	0	0	0	0	0	0	0	0	0	0	2	0	0	.222
Mar 11	at Georgia Tech-1	*of/of	2	0	0	1	0	0	0	1	0	0	0	0	1	0	1	0	0	0	.200
Mar 15	vs Saint Joseph's	*of	1	1	0	0	0	0	0	2	1	0	0	0	0	0	0	1	0	1	. <u>190</u> .190
Totals	-	7gs	21	2	4	2	1	0	0	4	2	0	0	0	1	0	5	9	0	1	.190
		•																			
On base	pct308 · Slugging pct.	238																			

IP: 3.0 (2/26/23 vs. UNCG)

Strikeouts: 4 (2/26/23 vs. UNCG)

Sophomore/RHP

Career Highs

#32 MATT BEDFORD



News & Notes

• Threw a career-high four strikeoutsim win over UNCG (2/26/23)

- Made his first career appearance against Michigan State (5/10/22)
- Missed the 2021 season due to injury

CAREER SUMMARY

Year	avg	gp-gs	ab	r	h	1 2b	3b	hr	rbi	tb	slg%	bb	hbp	S 0	gdp	ob%	sf	sh	sb-att		ро	а	е	fld
2022	.000	0-0	0	0	0	0	0	0	0	0	.000	0	0	0	0	.000	0	0	0-0		0	1	0	1.00
TOTAL	.000	0-0	0	0	C	0	0	0	0	0	.000	0	0	0	0	.000	0	0	0-0		0	1	0	1.00
Year	era	w-l	арр	gs	cg	sho	sv	ip	h	r	er	bb	SO	2b) 3b	hr		bf	bavg	wp	hbp	bk	sfa	a sl
2022	6.10	1-0	10	0	0	0/2	0	10.1	15	7	7	4	13	1	0	0	5	50	.341	3	2	0	C)
2023	7.00	1-1	5	1	0	0/0	0	9.0	9	7	7	2	10	3	2	1	4	10	.257	3	2	1	1	1
TOTAL	6.52	0.4	15		0	0/2	0	19.1	24	14	14	6	23		2	4		90	.304	6	4	4		1

			i	#32	Matt	Bedf	ord -	5 app	pearan	ces	All ga	ames)								
Date Feb 18	Opponent at Lipscomb	GS	IР 2.0	н 1	R 0	er 0	вв 1	so 2	2B 1	3B 0	HR 0	WP 0	вк 0	HBP 0	IBB 0	Score 8-4	W-L 0-0	Sv 0	ERA 0.00	NP 30
Feb 26 Mar 03	at UNC Greensboro at UAB		3.0 2.0	1	0	0	0	4	0	0	0	0	0	1	0	7-4 7-2	1-0 1-0	0	0.00	39 25
Mar 10 Mar 14	at Georgia Tech vs Saint Joseph's	*	1.0 1.0	3	4	4	1	2	1	0	1	2	1	1	1	4-7 6-3	1-1	0	5.62 7.00	35 14
Totals		1	9.0	9	7	7	2	10	3	2	1	3	1	2	1	32-20	1-1	Û	7.00	-

#33 RADEK BIRKHOLZ



Sophomore | RHP

Career Highs IP: 4.0 (4/29/22 vs. BC) Strikeouts: 7 (4/29/22 vs. BC) • Set a career high with 4.0 innings pitched and 7 strikeouts against Boston College (4/29/22)

- Made his collegiate debut against Monmouth (2/26/22~1)
- 2021 Gatorade Colorado Player of the Year

News & Notes

CAREER SUMMARY

Year	avg	gp-gs	ab	r	h	2b	3b	hr	rbi	tb s	lg%	bb	hbp	SO	gdp	ob%	sf	sh	sb-att		ро	а	е	fld%
2022	.000	0-0	0	0	0	0	0	0	0	0.	000	0	0	0	0	.000	0	0	0-0		1	1	0	1.000
2023	.000	0-0	0	0	0	0	0	0	0	0.	000	0	0	0	0	.000	0	0	0-0		2	0	0	1.000
TOTAL	.000	0-0	0	0	0	0	0	0	0	0.	000	0	0	0	0	.000	0	0	0-0		3	1	0	1.000
Year	era	w-l	app	gs	cg	sho	sv	ip	h	r	er	bb	so	2b	3b	hr		bf b	avg	wp	hbp	bk	sfa	sha
2022	4.98	1-0	21	1	0	0/0	0	21.2	24	16	12	14	29	6	0	2	10	5.	282	0	3	0	2	! 1
	0.40	0-1	5	4	0	0/0	0	12.1	13	13	13	8	12	4	0	1	6	. 0	265	1	2	0	1	0
2023	9.49	0-1	0		•	0,0	-																	

				#3	3 Ra	idek l	Birkh	olz - 2	game	s (Al	l gam	es)								
Date Feb 18 Feb 24	Opponent at Lipscomb at UNC Greensboro	Pos *p *p		0 0	R 0 0	н R 0 0		2B 3E 0 (0 (HR 0 0	вв 0 0	SB 0 0	cs 0 0	HBP 0 0	SAC 0 0	SF 0 0	GDP 0 0	к ро 0	а 0 0	Е 0 0	Avg .000 .000
Totals		2ġs		0	0	0	0	0 (0	0	0	0	0	0	0	0	0 2	2 0	0	.000
011 0000	pct000 · Slugging pct.																			
011 0000	Para 2003 - 2003		#	33 F	Rade	k Birl	cholz	- 5 ap	peara	nces	(All g	ames	;)							
Date	Opponent		IP	'33 F н	Rade R	ER	cholz BB	so	pearai 2B	nces 3B	HR	ames WP		HBP	IBB	Score	W-L	Sv	ERA	
Date Feb 18	Opponent at Lipscomb	GŞ	ІР 3.0				BB 1	-			HR 0	WP D		2	IBB 0	8-4	0-0	D	9.00	51
Date Feb 18 Feb 24	Opponent at Lipscomb at UNC Greensboro	GŞ	IP 3.0 3.0			ER	88 1 2	so	2B 1 0		HR	WP		2		8-4 6-5	0-0 0-0		9.00 4.50	51 49
Date Feb 18 Feb 24 Mar 05	Opponent at Lipscomb	GŞ	IP 3.0 3.0 3.0			ER	88 1 2 2	so	2B 1		HR 0	WP D		2	0	8-4 6-5 2-5	0-0 0-0 0-0	D	9.00 4.50 5.00	51 49
Date Feb 18 Feb 24 Mar 05 Mar 11	Opponent at Lipscomb at UNC Greensboro at UAB at Georgia Tech-1	GŞ	IP 3.0 3.0 3.0 1.1			ER	88 1 2	so	2B 1 0		HR 0 0	WP D		2	0	8-4 6-5	0-0 0-0	D	9.00 4.50 5.00 8.71	51 49 12 44
Date Feb 18 Feb 24 Mar 05	Opponent at Lipscomb at UNC Greensboro at UAB	GŞ	IP 3.0 3.0 3.0	H 1 2 3		ER	88 1 2 2	so	2B 1 0		HR 0 0	WP D D D		2 0 0	0	8-4 6-5 2-5	0-0 0-0 0-0	D	9.00 4.50 5.00	51 49 12 44 20

#34 VINNY MARTINEZ



Graduate Student | C

Graduate transfer from Stanford

News & Notes

Career Highs Hits: 4 (9x MR 5/15/22 vs Utah) Runs: 2 (3x 4/22/22 vs Grand Canyon) RBI: 6 (4/10/22 vs Arizona State)

CAREER SUMMARY (NOTRE DAME)

avg	gp-gs	ab	r	h	2b	3b	hr	rbi	tb	slg%	bb	hbp	SO	gdp	ob%	sf	sh	sb-att	ро	а	е	fld%
.115	8-8	26	3	3	1	0	1	3	7	.269	3	0	11	0	.207	0	1	0-0	35	2	0	1.000
.115	8-8	26	3	3	1	0	1	3	7	.269	3	0	11	0	.207	0	1	0-0	35	2	0	1.000
	.115	.115 8-8	.115 8-8 26	.115 8-8 26 3	.115 8-8 26 3 3	.115 8-8 26 3 3 1	.115 8-8 26 3 3 1 0	.115 8-8 26 3 3 1 0 1	.115 8-8 26 3 3 1 0 1 3	.115 8-8 26 3 3 1 0 1 3 7	.115 8-8 26 3 3 1 0 1 3 7 .269	.115 8-8 26 3 3 1 0 1 3 7 .269 3	.115 8-8 26 3 3 1 0 1 3 7 .269 3 0	.115 8-8 26 3 3 1 0 1 3 7 .269 3 0 11	.115 8-8 26 3 3 1 0 1 3 7 .269 3 0 11 0	.115 8-8 26 3 3 1 0 1 3 7 .269 3 0 11 0 .207	.115 8-8 26 3 3 1 0 1 3 7 .269 3 0 11 0 .207 0	.115 8-8 26 3 3 1 0 1 3 7 .269 3 0 11 0 .207 0 1	.115 8-8 26 3 3 1 0 1 3 7 .269 3 0 11 0 .207 0 1 0-0	.115 8-8 26 3 3 1 0 1 3 7 .269 3 0 11 0 .207 0 1 0-0 35	.115 8-8 26 3 3 1 0 1 3 7 .269 3 0 11 0 .207 0 1 0-0 35 2	.115 8-8 26 3 3 1 0 1 3 7 .269 3 0 11 0 .207 0 1 0-0 35 2 0

Date	Opponent	Pos	AB	R	н	RBI	2B	3B	HR	BB	SB	cs	нвр	SAC	SF	GDP	к	PO	Α	Е	Ava
Feb 17	at Lipscomb	*c	2	ö	ö	0	ō	Õ	0	1	õ	ŏ	0	Õ	Ö	0	2	ġ	1	ō	Avg .000
Feb 24	at UNC Greensboro	*c	4	0	1	1	1	0	0	0	Ó	0	0	0	0	Ó	2	3	0	0	.167
Feb 26	at UNC Greensboro	*dh	4	1	0	0	0	0	0	0	0	0	0	0	0	0	2	0	0	0	.100
Mar 03	at UAB	*dh	3	0	1	0	0	0	0	0	0	0	0	0	0	0	1	0	0	0	.154
Mar 04	at UAB	*c	3	1	0	1	0	0	0	0	0	0	0	1	0	0	0	9	1	0	.125
Mar 05	at UAB	*dh	3	0	0	0	0	0	0	0	0	0	0	0	0	0	2	0	0	0	.105
Mar 11	at Georgia Tech-2	*c	5	1	1	1	0	0	1	1	0	0	0	0	0	0	2	10	0	0	.125
Mar 14	at Georgia Tech-2 vs Saint Joseph's	*c	2	0	0	0	0	0	0	1	0	0	0	0	0	0	0	4	0	0	.115
Totals		8gs	26	3	3	3	1	0	1	3	0	0	0	1	0	0	11	35	2	0	.115
On base	pct207 • Slugging pct.	.269																			



Sophomore | RHP Career Highs IP: --ERA: --Strikeouts: --

#36 ZACH KEMPE

News & Notes

CAREER SUMMARY

#38 XAVIER HIRSCH

News & Notes



Freshman RHP

Career Highs IP: Strikeouts:

NOTRE DAME CAREER SUMMARY





Sophomore | RHP

Career Highs IP: --Strikeouts: --

#40 AIDAN KRUPP

News & Notes

CAREER SUMMARY



#41 JACKSON DENNIES



Junior | RHP

News & Notes

• Threw a career-high five strikeouts at Lipscomb (2/19/23)

Career Highs IP: 3.0 (2/19/23 vs. Lipscomb) Strikeouts: 5 (2/19/23 vs. Lipscomb)

CAREER SUMMARY

Year	avg	gp-gs	ab	<u> </u>	h	1 2b	3b	hr r	rbi t	tb s	lg%	bb	hbp	S 0	gdp	ob%	sf s	h sb-at	<u>t</u>	ро	а	е	fld%
2022	.000	0-0	0	0	0	0	0	0	0	0.0	000	0	0	0	0	.000	0	0 0-0		1	1	0 '	1.000
TOTAL	.000	0-0	0	0	0	0	0	0	0	0.0	000	0	0	0	0	.000	0	0 0-0		1	1	0 1	1.000
Year	era	w-l	арр	gs	cg	sho	sv	ip	h	r	er	bb	SO	2b	3b	hr	bf	bavg	wp	hbp	bk	sfa	sha
2021	15.00	0-0	3	0	0	0/0	0	3.0	7	5	5	2	2	1	1	0	16	.500	0	0	0	0	0
2022	6.35	1-1	20	0	0	0/0	0	17.0	18	14	12	11	20	5	0	1	82	.277	2	2	1	4	C
2023	4.22	0-1	4	4	0	0/0	0	10.2	7	6	5	6	10	3	0	1	50	.175	0	4	0	0	0
TOTAL	6.46	1-2	27	4	0	0/0	0	30.2	32	25	22	19	32	9	1	2	148	.269	2	6	1	4	(

			#4	1 Ja	cksc	on De	nnies	- 4 a	ppear	ance	s (All	game	s)							
Date Feb 19	Opponent at Lipscomb	GŞ	IР 3.0	н 2	R 0	er O	вв 0	so 5	2B 1	3В 0	hr O	WР 0	вк 0	нвр 1	IBB 0	Score 2-4	W-L 0-0	Sv 0	ERA 0.00	NP 60
Feb 25 Mar 03	at UNC Greensboro at UAB	*	2.0 3.0	3	3	2	0	2	2	0	0	0	0	2	0	0-12 7-2	0-1 0-1	0	3.60 2.25	36 55
Mar 11	at Georgia Tech-2	*	2.2	ž	3	3	3	3	ŏ	ŏ	1	ŏ	Ŏ	1	ŏ	17-4	0-1	ŏ	4.22	71
Totals		4	10.2	7	6	5	6	10	3	0	1	0	0	4	0	26-22	0-1	0	4.22	-

Graduate Student | OF

Hits: 4 (2/18/22 vs. MC)

Career Highs

#42 BROOKS COETZEE



News & Notes

• Second on the team for homeruns (12) last season

- Tied a career high with 5 RBI against Elon (3/8/22)
- Set a career high with 2 home runs and 4 hits against Manhattan (2/18/22)

MSU) HR: 2 (2/18/22 vs. MC) RBI: 5 (2x, MR 3/8/22 at EU)

Runs: 3 (3x, MR 5/10/22 vs.

CAREER SUMMARY

Year	avg	gp-gs	ab	r	h	2b	3b	hr	rbi	tb	slg%	bb	hbp	so	gdp	ob%	sf	sh	sb-att	ро	а	е	fld%
2019	.217	20-13	46	5	10	2	0	0	4	12	.261	3	3	12	0	.308	0	1	0-0	20	0	2	.909
2020	.316	6-6	19	5	6	1	0	0	3	7	.368	5	3	6	0	.519	0	0	2-2	10	0	0	1.000
2021	.274	44-37	146	25	40	8	1	6	29	68	.466	9	6	38	3	.337	2	1	11-13	73	3	1	.987
2022	.266	57-57	218	41	58	8	0	11	42	99	.454	16	16	42	3	.354	4	0	6-10	69	3	0	1.000
2023	.279	14-14	43	12	12	2	1	0	7	16	.372	5	16	9	0	.516	0	0	1-3	18	0	1	.947
TOTAL	.267	141-127	472	88	126	21	2	17	85	202	.428	38	44	107	6	.371	6	2	20-28	190	6	4	.980
							-								•		Ũ	-			·	•	

			#	42 B	rook	s Coe	etzee	- 14	game	es (Al	l gan	nes)									
Date Feb 17	Opponent at Lipscomb	Pos *of	АВ 3	R	н 1	RBI D	2B 0	3B 0	HR 0	ВВ 1	SB	cs 0	HBP O	SAC	SF D	GDP 0	К 1	РО 1	A 0	E	Avg .333 .200
Feb 18	at Lipscomb	*of	ž	ž	Ó	ĭ	ŏ	ŏ	ŏ	Ó	ŏ	ŏ	ž	ŏ	ŏ	ŏ	1	1	ŏ	ŏ	200
Feb 19 Feb 24	at Lipscomb	*of *of	3	ō	Ō	Ó	Ō	Ō	Ō	Ō	Ō	Ō	1	Ō	Ō	Ō	Ó	1	Ō	Ō	.125
Feb 24	at UNC Greensboro	*of	5	0	1	1	0	0	0	0	Û	1	0	0	0	0	- 3	0	Ó	Ó	.154
Feb 25	at UNC Greensboro	*of	2	0	0	0	0	0	0	1	0	0	1	0	0	0	0	1	0	0	.133
Feb 26	at UNC Greensboro	*of	4	0	- 3	1	0	0	0	0	0	1	0	0	0	0	1	2	0	0	.263
Mar 03	at UAB	*of	5	2	2	2	1	1	- 0	- 0	0	0	0	0	0	0	- 0	1	0	0	.292
Mar 04	at UAB	*of	- 3	1	1	0	0	0	0	0	1	0	2	0	0	0	1	2	0	0	.296 .267
Mar 05	at UAB	*of	3	0	0	0	0	0	0	0	0	0	1	0	0	0	1	Q	Q	0	.267
Mar 10	at Georgia Tech	*of *of	3	1	1	1	0	0	0	0	0	0	2	0	0	0	1	1	0	1	.273
Mar 11	at Georgia Tech-1	*of	2	0	0	D	D	D	0	1	0	0	D	D	0	0	0	0	0	D	.257
Mar 11	at Georgia Tech-2	*of	4	4	2	0	1	0	0	1	0	0	1	0	0	0	0	2	0	0	.282
Mar 14	vs Saint Joseph's	*of	2	0	0	0	0	0	0	1	0	0	1	0	0	0	0	2	Q	0	.268
<u>Mar 15</u>	vs Saint Joseph's	*of	2	_2	1	1	0	<u> </u>	0	<u> 0 </u>	0	0	4	0	0	_0_	_0	4	0	0	.279 .279
Totals		14gs	43	12	12	- 7	2	1	0	- 5	1	2	16	0	0	0	- 9	18	0	1	.279
	pct516 • Slugging pct	*	43	1Z	12	1	Z	1	0	5	1	Z	10	U	U	0	9	18	U	1	.279

#43 WILL MERCER



Graduate Student | LHP

News & Notes

Career Highs IP: 7.0 (6/5/21 vs. UC) Strikeouts: 5 (2x, MR 3/23/21 at Valpo)

CAREER SUMMARY

Year	avg	gp-gs	ab	r	h	2b	3b	hr	rbi	tb	slg%	bb	hbp	S 0	gdp	ob%	sf	sh	sb-att		ро	а	е	fld%
2020	.000	0-0	0	0	0	0	0	0	0	0	.000	0	0	0	0	.000	0	0	0-0		1	0	0	1.000
2021	.000	0-0	0	0	0	0	0	0	0	0	.000	0	0	0	0	.000	0	0	0-0		2	6	0	1.000
2022	.000	0-0	0	0	0	0	0	0	0	0	.000	0	0	0	0	.000	0	0	0-0		0	3	0	1.000
2023	.000	0-0	0	0	0	0	0	0	0	0	.000	0	0	0	0	.000	0	0	0-0		0	1	1	.500
TOTAL	.000	0-0	0	0	0	0	0	0	0	0	.000	0	0	0	0	.000	0	0	0-0		3	10	1	.929
Year	era	w-l	app	gs	cg	sho	sv	ip	h		r er	bb	so	2b	3b	hr	I	of	bavg	wp	hbp	bk	sfa	sha
2020	7.94	0-0	2	2	0	0/0	0	5.2	5	5	55	1	6	1	0	0	2	6	.238	0	4	0	C	0
2021	4.92	4-3	18	11	0	0/2	2	56.2	63	33	3 31	19	44	7	0	6	25	1	.278	0	3	1	1	1
2022	4.95	2-1	12	3	0	0/1	1	20.0	21	11	I 11	8	20	4	0	2	8	6	.284	2	2	0	1	1
2023	5.14	1-0	4	0	0	0/0	0	7.0	8	4	4 4	2	11	0	0	1	3	0	.286	1	0	0	C	0
TOTAL	5.14	7-4	36	16	0	0/3	3	89.1	97	53	3 51	30	81	12	0	9	39	3	.277	3	9	1	2	2

				i	#43	Will I	Merce	er - 1 ç	jame	All g	ames)									
Date Mar 04	Opponent at UAB	Pos D	AB 0					2B 31	3 HR) 0	ВВ 0	SB 0	cs 0	HBP 0	sac 0	SF 0	GDP 0	к 0	РО 0	A 1	Е 1	Avç .000
Totals		0gs	Ő		Ō		Ō) Ö	Ő		Ō	Ō	Ő	Ō	Ō	Õ	Ŏ	1	1	.000
								4 appe			-					_					
	Opponent at Lipscomb	GS	IP	#43 н 1	R	Mero ER	cer - 4 BB 1	so	2B	3B	HR	WP		HBP 0	IBB 0	Score 2-4		V-L	Sv 0	ERA 0.00	NI 3(
Feb 19 Feb 26	at Lipscomb at UNC Greensboro	GS	IP 2.0 1.1	н 1 2	R 0	er 0		so 4	2B 0		-		вк 0 0	0		2-4 7-4	0)-0)-0	Sv 0	0.00	NI 30 25
Feb 26 Mar 04	at Lipscomb at UNC Greensboro at UAB	GS	IP 2.0 1.1 2.1	н 1	R			so	2B	3B 0	HR	WP	0	0	0	2-4 7-4 7-3	0	0-0 0-0 1-0	0	0.00 0.00 4.76	30 25 26
Date Feb 19 Feb 26 Mar 04 <u>Mar 11</u> Totals	at Lipscomb at UNC Greensboro	GS	IP 2.0 1.1	н 1 2	R 0	er 0		so 4	2B 0	3B 0	HR	WP	0	0	0	2-4 7-4	0 0 1)-0)-0	0	0.00	322

Graduate Student | RHP

IP: 9 (5/13/22 vs Saint Joseph's)

Strikeouts: 14 (2/26/22 vs Bryant)

Career Highs

#44 BLAKE HELY



News & Notes

Graduate transfer from Davidson

- Atlantic 10 Pitcher of the Year (2022)
- Atlantic 10 First Team (2022)
- ABCA All-Atlantic Region Team (2022)

• Held opponents to a .207 batting average, led the A-10 with 6.86 hits allowed per nine innings and was second in the league with 97 strikeouts

CAREER SUMMARY (NOTRE DAME)

Year	avg	gp-gs	ab	r	h	2b	3b	hr	rbi	tb	slg%	bb	hbp	so	gdp	ob%	sf	sh	sb-att		ро	а	е	fld%
2023	.000	0-0	0	0	0	0	0	0	0	0	.000	0	0	0	0	.000	0	0	0-0		2	3	0	1.000
TOTAL	.000	0-0	0	0	0	0	0	0	0	0	.000	0	0	0	0	.000	0	0	0-0		2	3	0	1.000
Year	era	w-l	app	gs	cg	sho	sv	ip	h		r er	bb	S 0	2b) 3b	hr		bf	bavg	wp	hbp	bk	sfa	a sha
2023	4.32	0-1	5	4	0	0/0	0	16.2	14		8 8	9	9	5	0	2	7	74	.222	2	2	0	0) 0
TOTAL	4.32	0-1	5	4	0	0/0	0	16.2	14		8 8	9	9	5	i 0	2	7	74	.222	2	2	0	0) ()

				#	44 B	lake	Hely	- 5 ga	mes (All ga	imes)										
Date Feb 17 Feb 26 Mar 04 Mar 10 Mar 14 Totals	Opponent at Lipscomb at UNC Greensboro at UAB at Georgia Tech vs Saint Joseph's	Pos *p *p *p D 4gs	A			i c) (3B 0 0 0 0 0 0 0 0 0 0 0 0	HR 0 0 0 0 0	BB 0 0 0 0 0	SB 0 0 0 0 0	CS 0 0 0 0 0	HBP 0 0 0 0 0	SAC 0 0 0 0 0	SF 0 0 0 0 0	GDP 0 0 0 0 0 0	0 0 0	0 1 0 0 0 2	A 0 1 1 3	E 0 0 0 0 0	Avg .000 .000 .000 .000 .000
On base	pct000 • Slugging pct	000		#4 4	Blak	e Hel	y - 5	арреа	irance	es (Al	l gam	es)									
Date Feb 17	Opponent at Lipscomb	GŞ	3.0 3.2 3.2 2.1	н	R 3 3	ER	BB	so	2B	3B											

#45 JUSTIN MOORE



Graduate Student | RHP

Graduate transfer from Stanford

News & Notes

Career Highs IP: 3 (2/19/22 vs Cal St. Fullerton) Strikeouts: 3 (4/5/22 vs St. Mary's (CA))

CAREER SUMMARY (NOTRE DAME)

Year	avg	gp-gs	ab	r	h	2b	3b	hr	rbi	tb	slg%	bb) h	bp	S 0	gdp	ob%	sf	sh	sb-att		ро	а	е	fld%
2023	.000	0-0	0	0	0	0	0	0	0	0	.000	C)	0	0	0	.000	0	0	0-0		1	0	0	1.000
TOTAL	.000	0-0	0	0	0	0	0	0	0	0	.000	C)	0	0	0	.000	0	0	0-0		1	0	0	1.000
Year	era	w-l	app	gs	cg	sho	sv	ip	h	1	r	er l	bb	S 0	2b	3b	hr		bf	bavg	wp	hbp	bk	sfa	a sha
2023	6.00	0-0	3	0	0	0/0	0	3.0	1		3	2	5	1	0	0	0		15	.167	0	2	0	C) 2
TOTAL	6.00	0-0	3	0	0	0/0	0	3.0	1		3	2	5	1	0	0	0		15	.167	0	2	0	C) 2

				#45	Justi	n Moo	ore - 1	game	(All g	game	s)									
Date Mar 10	Opponent at Georgia Tech	Pos p	AB 0	R 0	н I 0	RBI 2 0	2B 31 0 (зна) 0	ВВ 0	SB 0	cs 0	н в р 0	sac 0	SF 0	GDP 0	к 0	РО 1	A 0	Е 0	Avg .000 .000
Totals		0gs	0	0	0	0	0 () ()	0	0	0	0	0	0	0	0	1	0	0	.000
On base	pct000 • Slugging pct.	.000	#4	l5 Ju	stin M	oore -	3 app	earan	ces (All ga	mes)	I								
Date Feb 25	Opponent at UNC Greensboro	GS	2.0	1	r er 1 0	1	so 1	2В 0	3В 0	HR 0	WP 0	0	нвр 2	івв 0	Score 0-12	0	v-L)-0	Sv O	ERA 0.00	NР 29
Mar 10	at Georgia Tech				$\begin{array}{c} 0 & 0 \\ 2 & 2 \end{array}$		0	0	0	0	0	0	0	0	4-7)-0	0	0.00	20
<u>Mar 15</u> Totals	vs Saint Joseph's	0	0.0 3.0	0	<u>2 2</u> 3 2	5	1	0	0	0	0	0	2	0	<u>10-9</u> 14-28)-0)-0	0	6.00 6.00	<u>10</u> -

#47 TONY LINDWEDEL



Junior | C Career Highs

Hits: 1 (2x MR 4/23/22 vs Wake

Runs: 2 (2/25/22 vs. Marist) **RBI:** 1 (4/23/22 vs. Wake Forest)

Forest)

News & Notes

CAREER SUMMARY

avg	gp-gs	ab	r	h	2b	3b	hr	rbi	tb	slg%	bb	hbp	SO	gdp	ob%	sf	sh	sb-att	ро	а	e	fld%
.500	7-0	4	3	2	1	0	0	1	3	.750	1	0	1	0	.600	0	0	0-0	12	0	0	1.000
.500	7-0	4	3	2	1	0	0	1	3	.750	1	0	1	0	.600	0	0	0-0	12	0	0	1.000
	.500	.500 7-0	.500 7-0 4	.500 7-0 4 3	.500 7-0 4 3 2	.500 7-0 4 3 2 1	.500 7-0 4 3 2 1 0	.500 7-0 4 3 2 1 0 0	.500 7-0 4 3 2 1 0 0 1	.500 7-0 4 3 2 1 0 0 1 3	.500 7-0 4 3 2 1 0 0 1 3 .750	.500 7-0 4 3 2 1 0 0 1 3 .750 1	.500 7-0 4 3 2 1 0 0 1 3 .750 1 0	.500 7-0 4 3 2 1 0 0 1 3 .750 1 0 1	.500 7-0 4 3 2 1 0 0 1 3 .750 1 0 1 0	.500 7-0 4 3 2 1 0 0 1 3 .750 1 0 1 0 .600	.500 7-0 4 3 2 1 0 0 1 3 .750 1 0 1 0 .600 0	.500 7-0 4 3 2 1 0 0 1 3 .750 1 0 1 0 .600 0 0	.500 7-0 4 3 2 1 0 0 1 3 .750 1 0 1 0 .600 0 0 0-0	.500 7-0 4 3 2 1 0 0 1 3 .750 1 0 1 0 .600 0 0 0-0 12	.500 7-0 4 3 2 1 0 0 1 3 .750 1 0 1 0 .600 0 0 0-0 12 0	.500 7-0 4 3 2 1 0 0 1 3 .750 1 0 1 0 .600 0 0 0-0 12 0 0



#49 RICKY REETH

News & Notes



Sophomore | RHP

IP: 1.0 (2/25/23 vs. UNCG) Strikeouts: 2.0 (2/25/23 vs.

Career Highs

UNCG)

Threw a career-high two strikeouts in his debut against UNCG (2/25/23)

NOTRE DAME CAREER SUMMARY

Year	era	w-l	app	gs	cg	sho	sv	ip	h	r	er	bb	so	2b	3b	hr	bf	bavg	wp	hbp	bk	sfa	sha
2023	12.60	0-0	3	0	0	0/0	0	5.0	7	7	7	3	3	2	0	1	26	.318	0	0	0	1	0
TOTAL	12.60	0-0	3	0	0	0/0	0	5.0	7	7	7	3	3	2	0	1	26	.318	0	0	0	1	0

				#49	Rick	y Re	eth -	3 app	earan	ces (/	All ga	mes)								
Date Feb 25	Opponent at UNC Greensboro	GS	IР 1.0	Н 1	R 1	ER 1	вв 1	so 2	2B 1	3B 0	HR 0	WP 0	вк 0	HBP 0	IBB 0	Score 0-12	W-L 0-0	Sv 0	ERA 9.00	NP 21
Mar 11	at Georgia Tech-1		1.0	2	3	3	2	1	1	Ő	Õ	Õ	Ő	Õ	Ő	2-15	0-0	Õ	18.00	31
Mar 15	vs Saint Joseph's		3.0	4	3	3	0	0	0	0	1	0	0	0	0	10-9	0-0	0	12.60	- 38
Totals		0	5.0	7	7	7	3	3	2	0	1	0	0	0	0	12-36	0-0	0	12.60	

#50 SAMMY COOPER



Junior | RHP

IP: 2.0 (2x MR 2/17/23 vs. LU) Strikeouts: 3 (2/25/22 vs. MC)

Career Highs

News & Notes

Made his collegiate debut against Marist (2/25/22)

• Missed the 2021 season due to injury

CAREER SUMMARY

Year	avg	gp-gs	ab	r	h	2b	3b	hr	rbi	tb	slg%	bb	hbp	so	gdp	ob%	sf	sh	sb-att		ро	а	е	fld%
2022	.000	0-0	0	0	0	0	0	0	0	0	.000	0	0	0	0	.000	0	0	0-0		1	0	0	1.000
2023	.000	0-0	0	0	0	0	0	0	0	0	.000	0	0	0	0	.000	0	0	0-0		2	1	0	1.000
TOTAL	.000	0-0	0	0	0	0	0	0	0	0	.000	0	0	0	0	.000	0	0	0-0		3	1	0	1.000
Year	era	w-l	арр	gs	cg	sho	sv	ip	h		r e	r bk) SO	2t) 3b	hr		bf	bavg	wp	hbp	bk	sfa	sha
2022	6.75	0-0	6	0	0	0/1	0	5.1	5		4 4	. 4	5	C) (1	:	26	.227	2	0	0	0	C
2023	5.14	0-0	4	0	0	0/0	1	7.0	10		4 4	2	2 4	C) (1	;	32	.333	0	0	0	0	C
TOTAL	5.84	0-0	10	0	0	0/1	1	12.1	15		8 8	6	6 9	C) ()	2		58	.288	2	0	0	0	C

				#50	58	mmy	C00	per - 3	game	s (All	gam	es)									
Date	Opponent	Pos	AB			H R		28 38		BB	SB		HBP	SAC		GDP	ĸ	PO	A	E	Avg .000
Feb 17	at Lipscomb	р	0			0	0	0 0		0	Ő	Ő	Ő	D	D	0	0	1	Ő	D	.000
Feb 26	at UNC Greensboro	р	U U		Į.	0	0 0		0	0	0	0	0	0	0	0	0	1	0	0	.000
Mar 04 Totals	at UAB	D Dgs		\leftarrow	<u>(</u>	8	8		0	0	- 2	- 8	- 8	- 0	- 2	0	~	- 2-	+	0	.000
TUIdis		vys		· ·	/	0	0	0 0	v	v	0	0	0	v	v	v	0	~		v	.000
On base				cn 0.				4			A.II										
			#	50 Si	amm	iy Co	oper	- 4 ap	peara	nces (All g	ames	•)								
Date	Opponent	GS	IP	н	R	ER	oper BB	-4 ap so	2B	3B	HR -	ames WP	;) ВĶ	нвр	IBB	Score		4Ľ	Sv	ERA	NP
Date Føb 17	at Lipscomb		іР 2.0	н 2		-	•			3B 0	-			0	Ō	4-5	0	-0	0	0.00	- 30
Date Feb 17 Feb 26	at Lipscomb at UNC Greensboro		IР 2.0 0.2	н	R	е В С	•		2B	3B	HR -			0	188 0 0	4-5 7-4	0	-0 -0		0.00	30 24
Date Føb 17	at Lipscomb		іР 2.0	н 2	R	ER	•		2B	3B 0	HR -			0	Ō	4-5	0	-0	0	0.00	- 30

THE LAST TIME

PLAYER HIT A GRAND SLAM	Jared Miller, May 1, 2022 vs. Boston College (16-10 win)
PLAYER LED OFF A GAME WITH A HR	Nick Podkul, April 21, 2017 at #19 Virginia (14-4 loss/game one of DH)
PLAYER HAD A FIRST INNING HR (NOT LEAD OFF)	Jack Brannigan, April 5, 2022 vs. Butler (5-2 win)
PLAYER LED OFF AN INNING WITH A HOMER	Jack Brannigan, May 28, 2022 vs. North Carolina (2-7 loss)
PLAYER HIT FOR THE CYCLE	Zak Kutsulis, March 11, 2016 at #4 Louisville (4-5; 1B, HR, 3B, RBI 2B)
PLAYER HIT TWO HOME RUNS IN ONE GAME	Ryan Cole, May 19, 2022 at #9 Miami (4-6 loss)
PLAYER HIT THREE HOME RUNS IN A GAME	Jake Shepski, March 24, 2016 at Virginia Tech (5-6, 3 HR, 2B, 3B, 9 RBI, 4 R, 17 TB)
PLAYER HIT AN INSIDE-THE-PARK HOME RUN	Ryan Cole, May 1, 2022, vs. Boston College
PLAYER HAD 8 AT BATS IN A GAME	Frank DeSico & Charlie Markson, May 3, 2013 vs USF (8-2 loss in 19)
PLAYER SCORED FOUR RUNS IN A GAME	Jared Miller, February 28, 2021 at No. 16 Wake Forest (3-5, 4 R, 1 RBI)
PLAYER SCORED FIVE RUNS IN A GAME	Niko Kavadas, June 5, 2021 vs UConn (3-4, 2 HR, 2 BB, 8 RBI, 5 R)
PLAYER HAD 4 HITS IN A GAME	Jack Zyska, June 11, 2022 at #1 Tennessee (4-4, 1 HR, 2 RBI)
PLAYER HAD 5 HITS IN A GAME	Jake Johnson, May 16, 2017 vs. Western Michigan (5-5, 2 RBI, R)
PLAYER HAD 6 HITS IN A GAME	Steve Sollmann, June 1, 2002 vs South Alabama NCAAs (6-7; 25-1 win)
PLAYER HAD 6 RBI IN A GAME	Ryan Cole, June 5, 2021 vs. UConn (26-3 win)
PLAYER HAD 7 RBI IN A GAME	Eric Gilgenbach, Feb. 18, 2018 at #9 LSU (11-3 win)
PLAYER HAD 8+ RBI IN A GAME	Niko Kavadas, June 5, 2021 vs UConn (3-4, 2 HR, 2 BB, 5 R, 8 RBI)
PLAYER HAD 2 GROUND-RULE DOUBLES IN A GAME	Kyle Fiala, April 28, 2015 vs. Michigan State (9-6 loss in 12)
PLAYER HAD 3 DOUBLES IN A GAME	Robert Youngdahl, March 14, 2015 at Clemson (11-6 win)
PLAYER HIT 2 TRIPLES IN A GAME	Jake Shepski, Apr. 22, 2015 vs Chicago State (3-4, 2 3B, 1 2B, 3 RBI, 2 R in 10-0 win)
PLAYER HIT 3 TRIPLES IN A GAME	Bob Roemer, Apr. 15, 1973 vs Xavier (11-3 win)
PLAYER RECORDED 10-14 TOTAL BASES	Brooks Coetzee III vs. Manhattan (4-5, 2 HR, 2 1B - 10 TB)
PLAYER RECORDED 15+ TOTAL BASES	Jake Shepski, March 24, 2016 at Virginia Tech (5-6, 3 HR, 2B, 3B, 9 RBI, 4 R, 17 TB)
PLAYER WALKED THREE TIMES IN A GAME	Jack Brannigan, April 27, 2021 vs. Valpo (8-7 win)
PLAYER WALKED FOUR TIMES IN A GAME	Jared Miller, February 26, 2022 vs. Monmouth~1 (2-2, 4 BB, 1 RBI in 16-2 win)
PLAYER WAS HIT BY A PITCH THREE OR MORE TIMES	Brett Lilley, Apr. 18, 2008 at West Virginia (0-3, 3 HBP, 2 R, RBI)
PLAYER STRUCK OUT FIVE OR MORE TIMES IN A GAME	Ross Brezovsky, June 2, 2006 vs Coll. of Charleston in NCAA Lexington, Ky. Regional (2-8, 6 K)
PLAYER HAD TWO SAC BUNTS IN A GAME	Daniel Jung, April 26, 2017 vs. Eastern Michigan (0-2, 2 SAC)
PLAYER HAD TWO SAC FLIES IN A GAME	Daniel Jung, April 2, 2017 vs. NC State (9-2 loss)
PLAYER STOLE 3 BASES IN A GAME	Ryan Cole, May 1, 2022 vs. Boston College (16-10 win)
PLAYER STRANDED 6-9 RUNNERS ON BASE	Patrick McDonald, March 21, 2017 vs. Northern Illinois (1-5, 1 RBI, 2 R, 6 LOB)
PLAYER STRANDED 10 OR MORE RUNNERS ON BASE	Evan Sharpley, May 19, 2009 vs St. John's (1-6, RBI, 10 LOB)
NOTRE DAME STOLE FOUR OR MORE BASES IN A GAME	5, June 3, 2022 vs. #24 Texas Tech (3-2 win)
NOTRE DAME STOLE EIGHT OR MORE BASES IN A GAME	14, March 26, 2019 vs. Chicago State (6-3 win)
NOTRE DAME WAS WALKED 10 OR MORE TIMES IN A GAME	10, May 17, 2022 at Northwestern (14-4 win)
NOTRE DAME WAS HIT BY FIVE OR MORE PITCHES IN A GAME	6, Feb. 19, 2015 vs Incarnate Word (14-1 win)
NOTRE DAME HIT THREE HOMERS IN AN INNING	6th inning vs. Boston College (Jared Miller, Ryan Cole, Jack Zyska), May 1, 2022
NOTRE DAME HIT THREE HOMERS IN A GAME	vs. #21 Georgia Southern (Jack Zyska, Jack Brannigan, Zack Prajzner), June 4, 2022
NOTRE DAME HIT FOUR HOMERS IN A GAME	at #1 Tennessee (Carter Putz, Jared Miller, Jack Zyska, Jack Brannigan); June 10, 2022
NOTRE DAME HIT FIVE HOMERS IN A GAME	vs. Central Michigan (Carter Putz (2), Ryan Cole, Brooks Coetzee, Niko Kavadas), June 6, 2021
NOTRE DAME HIT SIX HOMERS IN A GAME	vs. UConn (Niko Kavadas (2), Ryan Cole, Carter Putz, Brooks Coetzee & David LaManna), June 5, 2021
NOTRE DAME HIT BACK-TO-BACK HOME RUNS	David LaManna & Jack Brannigan, June 13, 2022 (7-3 win over #1 Tennessee)
NOTRE DAME WON ON A WALK-OFF HIT (NOT HR)	Carter Putz, April 23, 2022 (13-12 win over Wake Forest, walk-off single)
NOTRE DAME WON ON A WALK-OFF WILD PITCH	vs. Akron (Macon, Ga.), Feb. 28, 2015 (5-4 win)

MDBASEBALL

***** 51

THE LAST TIME

NOTRE DAME WON ON A WALK-OFF HOME RUN	Ryan Cole (3/27/21 vs. No. 6 Louisville; 2-run homer in the 9th; 5-3 win)
NOTRE DAME WON ON A WALK-OFF ERROR	vs. Wake Forest, April 1, 2016 (E6 on Throw, 6-5 win)
NOTRE DAME WON ON A WALK-OFF WALK	Niko Kavadas, May 11, 2019 (5-4 win over Canisius)
NOTRE DAME WON ON A WALK-OFF BALK	Daniel Jung, May 12, 2019 (3-2 win (11) over Canisius)
AN OPPONENT HIT THREE HOME RUNS IN ONE GAME	Adam Duvall (at Louisville), Apr. 26, 2009 (4-4, 3 HR, 7 RBI in 13-12 ND win)
AN OPPONENT HIT A WALK-OFF HOME RUN	Aidan Kane (Delaware), February 20, 2022 in DeLand, Fla. (Solo HR in 9th; DU 5 - ND 4)
Pitching Categories	
PITCHER THREW A NO-HITTER	Brian Piotrowicz, May 11, 1988 vs Ball State (2-0 win)
PITCHER THREW A PERFECT GAME	Never
PITCHER(S) THREW A ONE-HITTER	Austin Temple (W, 7 IP, 1 H) & Will Mercer (2 IP, 0 H), March 6, 2022 at Minnesota (3-1 win)
PITCHER(S) THREW A TWO-HITTER	Nick McCarty (9.0 IP, 2 H, 1 R, 0 ER, 1 BB, 6 K) April 8, 2014 at Chicago St. (6-1 win)
PITCHER(S) THREW A THREE-HITTER	M. Hearne (7.0 IP, 3 H, 1 R, 1 ER, 2 BB, 4 SO) & S. Guenther (2.0 IP, 2 SO) May 14, 2016 at #16 UNC (3-1 win)
PITCHER THREW A COMPLETE GAME	John Michael Bertrand (9.0 IP, 5 H, 0 R, 0 ER, 1 BB, 6 K, 108 pitches) June 4, 2021 vs. Central Michigan (10-0 win)
PITCHER THREW A COMPLETE GAME (9-innings)	John Michael Bertrand (9.0 IP, 5 H, 0 R, 0 ER, 1 BB, 6 K, 108 pitches) June 4, 2021 vs. Central Michigan (10-0 win)
PITCHER THREW A COMPLETE GAME (10-innings)	Adam Norton (10 IP, 12 H, 2 ER, 6 K, 1 BB), May 4, 2013 vs USF (4-3 loss)
PITCHER THREW A HOME COMPLETE GAME	John Michael Bertrand (9.0 IP, 5 H, 0 R, 0 ER, 1 BB, 6 K, 108 pitches) June 4, 2021 vs. Central Michigan (10-0 win)
PITCHER THREW A HOME COMPLETE GAME (10-innings)	Adam Norton (10 IP, 12 H, 2 ER, 6 K, 1 BB), May 4, 2013 vs USF (4-3 loss)
PITCHER THREW A ROAD COMPLETE GAME (9-innings)	John Michael Bertrand (9.0 IP, 2 H, 2 R, 1 ER, 0 BB, 8 K, 95 pitches) May 20, 2021 vs. Virginia Tech (8-2 win)
PITCHER THREW A MIDWEEK COMPLETE GAME	Michael Hearne (9.0 IP, 7 H, 0 R, 0 ER, 0 BB, 2 K, 91 pitches) April 19, 2016 at #21 Mich. St. (1-0 win)
PITCHER THREW A MIDWEEK COMPLETE GAME SHUTOUT	Michael Hearne (9.0 IP, 7 H, 0 R, 0 ER, 0 BB, 2 K, 91 pitches) April 19, 2016 at #21 Mich. St. (1-0 win)
PITCHER THREW 9.0+ INNINGS	Adam Norton (10 IP, 12 H, 2 ER, 6 K, 1 BB), May 4, 2013 vs USF (4-3 loss)
PITCHER THREW A COMPLETE GAME SHUTOUT	John Michael Bertrand (9.0 IP, 5 H, 0 R, 0 ER, 1 BB, 6 K, 108 pitches) June 4, 2021 vs. Central Michigan (10-0 win)
PITCHER THREW A COMPLETE GAME ACC SHUTOUT	Michael Hearne (9.0 IP, 7 H, 0 R, 0 ER, 0 BB, 5 K) April 12, 2014 vs Boston Coll. (@ Chicago St.) (7-0 win)
PITCHER THREW A COMPLETE GAME HOME SHUTOUT	John Michael Bertrand (9.0 IP, 5 H, 0 R, 0 ER, 1 BB, 6 K, 108 pitches) June 4, 2021 vs. Central Michigan (10-0 win)
PITCHER THREW A COMPLETE GAME ROAD SHUTOUT	Michael Hearne (9.0 IP, 7 H, 0 R, 0 ER, 0 BB, 2 K, 91 pitches) April 19, 2016 at #21 Michigan State (1-0 win)
PITCHER THREW BACK-TO-BACK COMPLETE GAMES (9-innings)	Michael Hearne, April 13, 2016 vs. Valparaiso (3-1 win) & April 19, 2016 at #21 Michigan State (1-0 win)
AN OPPOSING PITCHER NO-HIT NOTRE DAME	Mar. 26, 2010 at USF, Randy Fontanez (12K) (4-0 loss)
AN OPPOSING PITCHER THREW A COMPLETE GAME	Brian Brown, April 14, 2018, Game One (9.0 IP, 12-2 win for #2 NC State)
PITCHER ALLOWED 12-13 HITS IN A GAME	Sean Guenther, March 19, 2016 at #13 NC State, 7.0 IP, 12 H, 4 ER, 5 K
PITCHER ALLOWED 14+ HITS IN A GAME	Eric Maust, May 10, 2009 vs USF, 7.1 IP, 14 H, 4 ER, 4 K
PITCHER ALLOWED 10 ER IN A GAME	Ryan Richter, Apr. 10, 2010 vs Rutgers, 3.0 IP, 11 H, 10 ER, 2 K
PITCHER ALLOWED 11 ER IN A GAME	Cole Johnson, Apr. 17, 2009 vs West Virginia, 5.0 IP, 10 H, 11 ER, 3 K
PITCHER ALLOWED 12 ER IN A GAME	David Phelps, May 21, 2008 vs West Virginia, 5.2 IP, 10 H, 12 ER, 3 K
PITCHER WALKED 6 IN A GAME	John Michael Bertrand, March 19, 2022 at Louisville
PITCHER WALKED 7 IN A GAME	Pat Connaughton, Apr. 6, 2014 at #1 Florida State, 5.2 IP, 7 H, 4 ER, 7 BB, 5 K
PITCHER WALKED 8 OR MORE IN A GAME	Pat Connaughton, May 9, 2014 vs #22 Clemson, 8.0 IP, 3 H, 1 ER, 8 BB, 0 K
PITCHER STRUCK OUT 10-11 BATTERS IN A GAME	Austin Temple, May 14, 2022 vs. Pitt (4.2 IP. 10K)
PITCHER STRUCK OUT 12-14 BATTERS IN A GAME	John Michael Bertrand, April 1, 2022 at Florida State (7.2 IP. 12K)
PITCHER STRUCK OUT 15+ BATTERS IN A GAME	Aaron Heilman, Apr. 15, 2000 at West Virginia, 10 IP, 2 BB, 18 K
AN OPPOSING STARTING PITCHER PITCHED LESS THAN 1.0 INNING	North Carolina's Caden O'Brien, May 2, 2021 (0.0 IP, 1 H, 4 R, 4 ER, 3 BB, 19 pitches, No Decision)
AN OPPOSING PITCHER STRUCK OUT 10 OR MORE BATTERS IN A GAME	Chase Hampton - 12, June 3, 2022 vs. #24 Texas Tech (3 H, 1 R, 0 ER, 2 BB, 6.0 IP in 3-2 ND win)
AN OPPOSING PITCHER STRUCK OUT 15 OR MORE BATTERS IN A GAME	Kyle Hansen - 15 (St. John's-1), Apr. 21, 2011 (6-0 St. John's win)
PITCHER ALLOWED 3 HOME RUNS IN A GAME	John Michael Bertrand - 3 at #1 Tennessee, June 11, 2022 (12-4 Tennessee win)
PITCHER ALLOWED 4 HOME RUNS IN A GAME	David Phelps, Apr. 25, 2008 vs St. John's, 6.2 IP, 12 H, 6 ER, 1 K

***** 52

THE LAST TIME

	John Michael Deutrond (C.O.) 9. Jack Findley (F.O.) 2022
PITCHER STARTED SEASON 5-0 OR BETTER	John Michael Bertrand (6-0) & Jack Findlay (5-0), 2022
PITCHER RECORDED 10 WINS IN A SEASON	Adam Norton, 2013 (10-5)
PITCHER RECORDED 15 WINS IN A SEASON	Aaron Heilman, 2001 (15-0)
PITCHER HIT THREE OR MORE BATTERS IN A GAME	Nick McCarty, March 29, 2015 vs. Virginia (3 HBP in 6.1 IP)
NOTRE DAME SHUT OUT AN OPPONENT (1 OR MORE PITCHERS)	May 27, 2022 (3-0 vs. #15 Virginia) (Simon 5.0 IP, Bedford 2.2 IP, Cooper 0.1 IP, Tyrell 1.0 IP)
NOTRE DAME WAS SHUT OUT	April 23, 2021 at Boston College (10-0)
NOTRE DAME WAS SHUT OUT IN CONSECUTIVE GAMES	March 9-10, 2018 at Miami (3-0, 9-0)
NOTRE DAME WAS SHUT OUT IN THREE STRAIGHT GAMES	Mar. 2-4, 2012 at Texas State (6-0, 6-0, 5-0)
NOTRE DAME DID NOT WALK A BATTER	April 19, 2022 (Jack Brannigan, Roman Kimball and Aidan Tyrell in 5-1 win over Valpo)
Fielding Categories	
PLAYER HAD 20 OR MORE FIELDING CHANCES IN A GAME	Trey Mancini (22), May 3, 2013 vs USF (8-2 loss, 19)
PLAYER HAD 15 OR MORE PUTOUTS IN A GAME	Carter Putz (16), June 5, 2022 vs. #24 Texas Tech (2-1 win)
PLAYER HAD 18 OR MORE PUTOUTS IN A GAME	Zak Kutsulis (19), March 21, 2015 vs Louisville (6-4 loss in 18)
PLAYER HAD 10 OR MORE ASSISTS IN A GAME	Mick Doyle (10), Apr. 18, 2010 at Seton Hall (7-4 win)
PLAYER COMMITTED THREE ERRORS IN A GAME	Lane Richards, Feb. 14, 2015 at Oklahoma (3 errors in 10-9 win)
PLAYER COMMITTED FOUR OR MORE ERRORS IN A GAME	Tommy Chase, Feb. 19, 2012 vs Purdue (4 errors in 15-8 loss)
NOTRE DAME HAD NO ERRORS IN A SERIES	March 19-21, 2021 vs. Duke; March 27-28, 2018 vs. Kent State (2 games)
NOTRE DAME COMMITTED FOUR ERRORS IN A GAME	June 12, 2021 at Mississippi State (9-8 loss)
NOTRE DAME COMMITTED FIVE ERRORS IN A GAME	Feb. 23, 2017 at UC Irvine (18-4 loss)
NOTRE DAME COMMITTED SIX ERRORS IN A GAME	Feb. 15, 2014 at Florida Atlantic (16-6 loss)
NOTRE DAME COMMITTED SEVEN OR EIGHT ERRORS IN A GAME(7)	Apr. 5, 2012 at Seton Hall-1 (5-4 loss)
NOTRE DAME COMMITTED NINE OR MORE ERRORS IN A GAME(9)	Feb. 19, 2012 vs Purdue (15-8 loss)
NOTRE DAME HAD TWO PLAYERS WITH 10 OR MORE PUTOUTS	Zak Kutsulis (11) & Ryan Lidge (10), April 26, 2015 at Wake Forest (5-4 loss, 11 innings)
Scoring & Miscellaneous Categories	
NOTRE DAME RECORDED 20 OR MORE HITS	20, Feb. 25, 2022 vs. Marist (20-2 win)
NOTRE DAME SCORED 20 OR MORE RUNS	21, April 23, 2022 vs. Wake Forest (21-3 win)
NOTRE DAME SCORED 30 OR MORE RUNS	34, May 25, 1900 vs Indiana (34-7 win)
NOTRE DAME SCORED 10 OR MORE RUNS IN AN INNING	May 1, 2022 vs. Boston College (11 run 6th inning in 16-10 win)
NOTRE DAME LEFT 15 OR MORE RUNNERS ON BASE	March 19, 2016 at #13 NC State (17 LOB in 8-4 win in 12 innings)
NOTRE DAME SURRENDERED A NINTH INNING LEAD	March 25, 2022 vs. Virginia Tech (led 5-4 in the ninth and lost 10-5)
NOTRE DAME SURRENDERED AN EXTRA-INNING LEAD	March 11, 2016 at #4 Louisville (led 2-1 in 10th & 3-2 in 11th), gave up 1 in 10th & 2 in 11th, 4-3 loss in 11)
NOTRE DAME BEAT A RANKED TEAM	June 13, 2022 at #1 Tennessee (7-3)
NOTRE DAME BEAT A RANKED TEAM ON THE ROAD	June 13, 2022 at #1 Tennessee (7-3)
NOTRE DAME BEAT A TOP-5 TEAM AT HOME	#2 Miami, May 12, 1999 (1-0)
NOTRE DAME BEAT A TOP-5 TEAM ON THE ROAD	June 13, 2022 at #1 Tennessee (7-3)
NOTRE DAME WON A SERIES AGAINST A RANKED TEAM	June 10-12, 2022 at #1 Tennessee (8-6, 4-12, 7-3)
NOTRE DAME WON A SERIES AGAINST A RANKED TEAM	June 10-12, 2022 at #1 Tennessee (8-6, 4-12, 7-3)
NOTRE DAME SWEPT A SERIES AGAINST A RANKED TEAM	April 1-3, 2022 at #5 Florida State (2-0 (12), 5-4, 9-7)
NOTRE DAME SWEPT A SERIES AGAINST A TOP-10 TEAM	April 1-3, 2022 at #5 Florida State (2-0 (12), 5-4, 9-7)
NOTRE DAME SWEPT A 3-GAME CONFERENCE SERIES	April 22-24, 2022 vs. Wake Forest (8-3, 21-3, 13-12)
NOTRE DAME SWEPT A 3-GAME CONFERENCE SERIES (HOME)	April 22-24, 2022 vs. Wate Forest (8-3, 21-3, 13-12)
NOTRE DAME SWEPT A 3-GAME CONFERENCE SERIES (ROAD)	April 1-3, 2022 at #5 Florida State (2-0 (12), 5-4, 9-7)
NOTRE DAME SWEPT A 3-GAME CONFERENCE SERIES (KOAD)	Feb. 28-March 1, 2020 at Presbyterian (13-5, 10-4, 9-0)
NOTRE DAME SWEPT A 3-GAME NON-CONFERENCE SERIES (HOME)	May 11-12, 2019 vs Canisius (3-0, 5-4, 3-2)

🔰 NDBASEBALL

***** 53

THE LAST TIME

NOTRE DAME SWEPT A 3-GAME NON-CONFERENCE SERIES (ROAD)	Feb. 28-March 1, 2020 at Presbyterian (13-5, 10-4, 9-0)
NOTRE DAME SWEPT A 3-GAME NON-CONFERENCE WEEKEND	March 4-6 (Cambria College Classic) Illinois (W, 6-1), Michigan State (2-1) & Minnesota (3-1)
NOTRE DAME SWEPT A 4-GAME NON-CONFERENCE WEEKEND	Feb. 19-22, 2015 (Alamo Irish Classic) Incarnate Word (W, 14-1 & 11-1), Villanova (8-1) & Northwestern (7-3)
NOTRE DAME WAS SWEPT IN A CONFERENCE SERIES	April 14-16, 2022, at Duke (5-15, 3-4 (11), 2-6)
NOTRE DAME WAS SWEPT IN A 3-GAME CONFERENCE SERIES	April 14-16, 2022, at Duke (5-15, 3-4 (11), 2-6)
NOTRE DAME WAS SWEPT IN A CONFERENCE SERIES (HOME)	May 3-5, 2019, vs Louisville (0-2, 1-3, 2-8)
NOTRE DAME WAS SWEPT IN A 3-GAME CONFERENCE SERIES (HOME)	May 3-5, 2019, vs Louisville (0-2, 1-3, 2-8)
NOTRE DAME WAS SWEPT IN A 3-GAME NON-CONFERENCE SERIES	Feb. 15-17, 2019 at Arizona State (1-10, 7-21, 5-16)
NOTRE DAME WAS SWEPT IN 3-GAME NON-CONF. SERIES (HOME)	Mar. 20-21, 2010 vs Michigan State (0-13, 4-7, 0-3)
NOTRE DAME WAS SWEPT IN A 3-GAME NON-CONF. SERIES (ROAD)	Feb. 15-17, 2019 at Arizona State (1-10, 7-21, 5-16)
THE IRISH PLAYED EXTRA INNINGS	April 15, 2022 at Duke (Lost 4-3 in 11 innings)
THE IRISH PLAYED IN A 0-0 GAME THAT WENT TO EXTRA INNINGS	April 1, 2022 at #5 Florida State (0-0 into the 12th, ND won 2-0 in 12)
THE IRISH PLAYED 14 OR MORE INNINGS	April 18, 2015 vs. NC State (4-2 loss in 14)
THE IRISH PLAYED 18 OR MORE INNINGS	March 21, 2015 vs. #8 Louisville (6-4 loss in 18)
THE IRISH PLAYED 19 OR MORE INNINGS	May 3, 2012 vs USF (8-2 loss in 19)
THE IRISH PLAYED TWO CONSECUTIVE EXTRA-INNING GAMES	March 19, 2017 at Pitt (won 4-3 in 11 innings and lost 2-1 in 12 innings of doubleheader)
THE IRISH PLAYED THREE CONSECUTIVE EXTRA-INNING GAMES	Mar. 13-15, 2001 in Fresno, CA vs Navy (4-4/10) & vs Fresno State (5-4 win/10) & vs Miami (0H) (3-2 win/11)
NOTRE DAME PLAYED A GAME OVER 4 HOURS	March 19, 2021 vs. Duke (6-4 win in 13 innings; 4:16)
NOTRE DAME PLAYED A GAME UNDER 2 HOURS	April 19, 2022 vs. Valpo (5-1 win in 9 innings and 1:56)
NOTRE DAME PLAYED CONSECUTIVE GAMES UNDER 2 HOURS	April 3, 2009 vs Villanova (3-1 win in 9 innings; 1:41) & April 4, 2009 vs Villanova (9-3 win in 9 innings; 1:43)