

NOTRE DAME

FIGHTING IRISH MEDIA

Primary Men's Basketball Contact

Josh Bates
@Josh13Bates

jbates2@nd.edu 574-310-9954

MEN'S BASKETBALL

GAME 31 CLEMSON (21-9, 13-6)

Date	Opponent	TV	Time/Resul
11/10	Radford	ACCN	W, 79-76
11/13	Youngstown State	RSN	W, 88-81
11/16	Southern Indiana+	ACCN	W, 82-70
11/18	Lipscomb	ACCNX	W, 66-65
11/22	Bowling Green+	ACCN	W, 82-66
11/25	vs St. Bonaventure+ (Elmon, NY)	ESPN+	L, 63-51
11/30	#20/20 Michigan State	ESPN2	W, 70-52
12/3	Syracuse*	ESPN2	L, 62-61
2/7	Boston	ACCNX	W, 81-75
12/11	Marquette	ESPN2	L, 79-64
12/18	vs Georgia (Atlanta)	ESPN2	L, 77-62
12/21	@ Florida State*	ACCN	L, 73-72
12/27	Jacksonville	ACCN	W, 59-43
2/30	#14/16 Miami*	ACCN	L, 76-65
1/3	@ Boston College*	ACCN	L, 70-63
1/7	@ North Carolina*	ESPN2	L, 81-64
1/10	Georgia Tech*	ACCN	W, 73-72 (OT)
1/14	@ Syracuse*	ACCN	L, 78-73
1/17	Florida State*	ESPNU	L, 84-71
1/21	Boston College*	RSN	L, 84-72
/24	@ NC State*	ACCN	L, 85-82
1/28	Louisville*	ESPN2	W, 76-62
2/4	Wake Forest*	RSN	L, 81-64
2/8	@ Georgia Tech*	RSN	L, 70-68
2/11	Virginia Tech*	RSN	L, 93-87
2/14	@ Duke*	ESPN	L, 68-64
2/18	@ #7/6 Virginia*	ESPN2	L, 57-55
2/22	North Carolina*	ESPN	L, 63-59
2/25	@ Wake Forest*	ACCN	L, 66-58
3/1	#25/25 Pitt*	ESPNU	W, 88-81
3/4	@ Clemson*	ACCN	8 pm
3/7-11	ACC Tournament (Greensboro, NC)	TBD	TBD

- + Gotham Člassic
- * Atlantic Coast Conference game
- # ACC Tournament (Greensboro, N.C.)
- ! NCAA Championship

GAME INFO			
Saturday, March 4 8 pm ET	Clemson, SC Littlejohn Coliseum		
ACC Network	Wes Durham and Randolph Childress		
Notre Dame Radio Network	Tony Simeone		
Statbroadcast			
@NDMBB #Golrish			

	THE SERIES			
vs Clemson	ND leads, 8-2	Last: W, 76-61, at Clemson, on 2/12/22	Streak: W3	
at Clemson	ND leads, 4-1	Last: Same	Streak: W2	

THE COACHES				
Head Coach At School Overall				
ND	Mike Brey	483-278 (23rd year)	582-330 (28th year)	
Clemson	Brad Brownell	240-174 (13th year)	407-259 (21st year)	

BY THE NUMBERS
combined career points on the 2022–23 squad entering the year – most ever in Brey Era to start a season
the year the Irish won the ACC Tournament in Greensboro. Brey's fav memory. The site of this year's Tourney
career made three-pointers between Goodwin, Wertz, Laszewski, Hammond and Ryan
career games coached for Mike Brey
games played for Dane Goodwin – program record
points vs Virginia Tech on Feb. 11 for Nate Laszewski – a career high
all-time overtime record for Coach Brey at Notre Dame
years for Brey at the helm of the program. Brey will step away at the conclusion of the season
the combined slim margin of defeat in 6 of ND's last 8 losses – avg of 3.5 (excluding both Wake games)
Goodwin scored 17 straight points in the 2nd half of the Duke game on Feb. 14
NCAA Tournament appearances for Coach Brey - his 15 NCAA victories are tied for the most in program history
points – season high – for Marcus Hammond in win over #25 Pitt on March 1
made three-pointers per game – 3rd in the ACC
ACC losses decided by 5 points or less. 5 losses by one-possession. 11 by single digits
in the country in least amount of turnovers per game – 8.8
for most 1,000-point scorers of and D-I program
points (season high) in upset win over #25 Pitt on March 1 – Brey home finale
ppg since Lubin has returned from injury on Feb. 8.
double-digit scoring performances over the last 11 games for Ryan
grad students on the roster

	NOTRE DAME ROSTER					
<u>No.</u>	<u>Name</u>	<u>Position</u>	<u>Height</u>	<u>Year</u>	<u>Hometown</u>	Previous School
1	JJ Starling	G	6-4	Fr.	Baldwinsville, NY	La Lumiere
2	Ven-Allen Lubin	F	6-8	Fr.	Orlando, FL	Orlando Christian Prep
3	Trey Wertz	G	6-5	Gr.	Charlotte, NC	Providence Day / Santa Clara
4	Alex Wade	G	6-0	So.	San Diego, CA	Cathedral Catholic
5	Cormac Ryan	G	6-5	Gr.	New York, NY	Milton Academy / Stanford
10	Marcus Hammond	G	6-4	Gr.	Queens, NY	Cardozo / Niagara
12	Tony Sanders Jr.	G	6-7	Jr.	Miami, FL	Gulliver Prep
13	Dom Campbell	F	6-9	Fr.	Scarborough, ME	Phillips Exeter Academy
14	Nate Laszewski	F	6-10	Gr.	Jupiter, FL	Northfield Mount Herman
20	J.R. Konieczny	G	6-7	So.	South Bend, IN	St. Joseph
23	Dane Goodwin	G	6-6	Gr.	Upper Arlington, OH	Upper Arlington
24	Robby Carmody	G	6-4	Gr.	Mars, PA	Mars Area
25	Matt Zona	F	6-9	Jr.	Blauvelt, NY	Bergen Catholic

Glenn & Stacey Murphyl Head Coach	Mike Brey	George Washington '82	23rd year
Associate Head Coach	Anthony Solomon	Virginia'87	13th year
Assistant Coach	Antoni Wyche	Notre Dame '99	2nd year
Assistant Coach	Hamlet Tibbs	West Virginia '07	1st year
Director of Operations	Pat Rogers	Notre Dame '10	2nd year
Development of Basketball Operations	Ryan Greer	Northwestern'22	1st year
Sport Administrator	Jim Fraleigh		

PRONUNCIATION

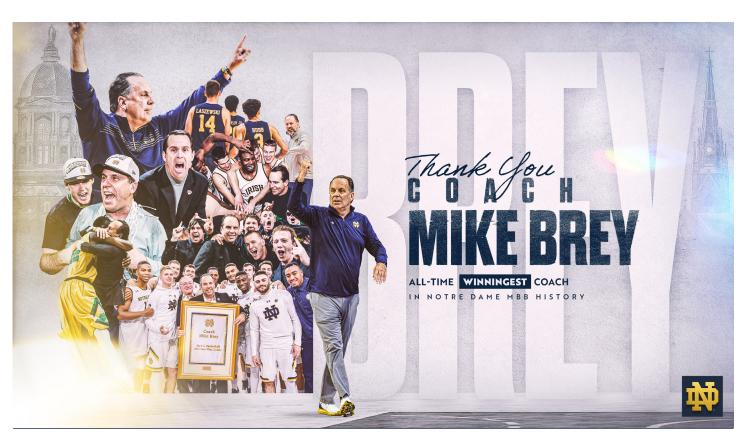
Robby Carmody - Car-muh-dee Nixon Dorvilien - Door-VILL-ee-an J.R. Konieczny - ko-NEZZ-knee Nate Laszewski - La-SHEH-skee Ven-Allen Lubin — Lew-bin Antoni Wyche - An-TONE-ee Why-shh

ACC Tournament Championships

TEAM INFORMATION

Atlantic Coast Conference Home Arena (Capacity) Purcell Pavilion (9,149) Starters Returning/Lost 2/3 Total Returning/Lost 8/4 Newcomers 4 First Season 1897 Full Seasons 119 All-Time Record 1,950-1087-2 (.641) NCAA Appearances/Record 37 / 41-42 (.494) First/Last NCAA Appearance 1953 / 2022 ACC Member 2013-14 - present ACC Regular Season 89-96 (.481) ACC Tournament 11-7 (.611)

1 - 2015



NOTRE DAM	IE ACC STATS
Team Stats	All Games (Rk)
Scoring Offense	70.0 (10)
Scoring Defense	71.8 (11)
Scoring Margin	-1.8 (12)
FT Percentage	.766 (4)
FG Percentage	.447 (8)
FG Pct. Defense	.456 (14)
3-FG Percentage	.358 (6)
3-FG Pct. Defense	.338 (9)
Rebounding Offense	31.1 (15)
Rebounding Defense	35.7 (13)
Rebounding Margin	-4.6 (15)
Blocked Shots	2.8 (13)
Assists	11.9 (14)
Steals	4.6 (14)
Turnover Margin	+0.1 (9)
Assist/TO Ratio	1.4 (4)
Offensive Rebounds	6.6 (15)
Defensive Rebounds	24.5 (9)
3-FG Made	8.8 (3)

INDIV	IDUAL A	CC STAT	S
Individual Leaders	Stat	ACC (Rk)	All (Rk)
Laszewski			
Laszewski	Reb		7.2 (9)
	FT%		.867 (2)
	D-Reb		6.3 (5)
	D NCD		0.5 (5)
Goodwin			
	Min		35.7 (6)
Ryan			
	Steals		1.3 (15)
Wertz	1.770.0		1.00 (0)
	A/TO Ratio		1.98 (9)
Lubin			
LUDIII	Blocks		0.9 (15)
	טוטכונט		0.7 (13)

BREY TO STEP DOWN AFTER 23 SEASONS

The University of Notre Dame announced on Jan. 19 that Glenn and Stacey Murphy Head Men's Basketball Coach Mike Brey will step away from the program at the conclusion of the 2022-23 season.

"Mike (Brey) and I have talked often in recent years about a future transition in the program's leadership and during our most recent conversation we reached the mutual conclusion that the end of this season represented the right time," said University Vice President and James E. Rohr Director of Athletics Jack Swarbrick.

"That Mike (Brey) is the winningest coach in the 119year history of Notre Dame men's basketball speaks to his skill as a teacher of the game. His even greater legacy, however, lies in his achievements as an educator and mentor of the young men who played for him. In that sense, he represents this University as well as any coach I have worked with during my time at Notre Dame. And for that reason, I look forward to working with Mike to define his future role within Notre Dame Athletics."

"For over two decades Mike Brey's program has maintained the highest integrity, graduated its student athletes and achieved tremendous success on the court," said Rev. John I. Jenkins, C.S.C., president of the University of Notre Dame. "Despite the many pressures of his sport, he remained at heart a teacher of young men, helping them play at the highest level while growing into adults and preparing for success beyond basketball."

Brey has compiled 481 victories with the Irish, which ranks sixth among active NCAA coaches at their current Division-I schools. Career wise, Brey has achieved a 580-321 (.644) record spanning 28 years at Notre Dame and Delaware. Both his career wins and career games coached rank among the top-20 in active head coaches in Division-I and he's produced 16 20-win seasons at the helm.

Brey has always loved playing at home in front of the Notre Dame students and Irish faithful, and his record backs up that sentiment. Under Brey's guidance, the Irish have gone 314-76 (.805) inside Purcell Pavilion, which ranks as the 15th-most home wins in the country since 2000.

"It has been a great run for me and our program over the past two decades, but it is time for a new voice to lead this group into the future," said Brey. "I want to thank our student-athletes, assistant coaches and support staff who have played such a key role in the culture we have created."

"From Fr. Malloy hiring me, to Fr. Jenkins' guidance and Jack's (Swarbrick) friendship, I leave this place with immense gratitude to the University and I'm proud of everything we've accomplished together. I look forward to working with Jack in any role that can help the Notre

ACC 2022-23					
Team	ACC Record	Overall Record			
Miami	14-5	23-6			
Virginia	14-5	22-6			
Pitt	14-5	21-9			
Duke	13-6	22-8			
Clemson	13-6	21-9			
NC State	12-8	22-9			
North Carolina	11-8	19-11			
Wake Forest	10-9	18-12			
Syracuse	9-10	16-14			
Boston College	9-10	15-15			
Virginia Tech	7-12	17-13			
Florida State	7-12	9-21			
Georgia Tech	5-14	13-17			
Notre Dame	3-16	11-19			
Louisville	2-17	4-26			

Louisviiic	2-17 +20		
ACC	PLAYERS OF THE WEEK		
Nov. 15 Nate Laszewski, ND			
Nov. 21 Reece Beekman, Virginia			
Nov. 28	Jarkel Joiner, NC State		
Dec. 5	Justyn Mutts, VT		
Dec. 12	Isaiah Wong, Miami		
Dec. 19 Armando Bacot, UNC			
Dec. 27 Isaiah Wong, Miami Blake Hinson, Pitt			
Jan. 2 Hunter Tyson, Clemson Jamarius Burton, F			
Jan. 9 Armando Bacot, UNC			
Jan. 16 Andrew Carr, Wake Forest			
Jan. 23 Armando Bacot, UNC			
Jan. 30 Grant Basile, VT			
Feb. 6 Jeremy Roach, Duke Nijel Pack, Miami			
Feb. 13	Tyree Appleby, Wake Forest		
Feb. 20	El Ellis, Louisville Jarkel Joiner, NC State		
Feb. 27 Hunter Tyson, Clemson			

ACI	C ROOKIES OF THE WEEK
Nov. 15	Kyle Filipowski, Duke
Nov. 21	Kyle Filipowski, Duke
Nov. 28	Kyle Filipowski, Duke
Dec. 5	Kyle Filipowski, Duke
Dec. 12	Judah Mintz, Syracuse
Dec. 19	Judah Mintz, Syracuse
Dec. 27	Cam Corhen, FSU
Jan. 2	Judah Mintz, Syracuse
Jan. 9	Mike James, Louisville
Jan. 16	Kyle Filipowski, Duke
Jan. 23	Kyle Filipowski, Duke
Jan. 30	Kyle Filipowski, Duke
Feb. 6	Dereck Lively II, Duke
Feb. 13	Chas Kelly III, BC Judah Mintz, Syracuse
Feb. 20	Kyle Filipowski, Duke
Feb. 27	Judah Mintz, Syracuse

Dame family."

Brey-led Irish squads have reached the NCAA Tournament 13 times, earning 15 victories along the way which ties for the most in program history. Furthermore, Notre Dame was the only school in the nation to earn back-to-back Elite Eight runs in the 2015 and 2016 season.

Brey has also achieved enormous conference success and recognition over the past two decades. A three-time BIG EAST Coach of the Year (2007, 2008, 2011), he finished his tenure in the BIG EAST as the league's fourth all-time winningest coach with 146 wins (now tied for fifth).

Most notably he went 27-7 in 2011 with a perfect 17-0 record at home. As a result he was named the 2011 A.P. Coach of the Year, USBWA Henry Iba Coach of the Year and Basketball Times Coach of the Year.

It didn't take long after joining in the ACC in 2013 for Brey and the Irish to make an impression. In 2015, Notre Dame produced a program record 32-6 and defeated Miami, Duke and North Carolina in Greensboro to claim the 2015 ACC Tournament championship. Since, the Irish made an ACC Tournament semifinal appearance in 2016 and title-game appearance in 2017.

Brey has coached six All-Americans, three conference players of the year, 26 different all-conference selections and two Academic All-Americans. In addition, seven student-athletes fulfilled their dreams of being drafted into the NBA under his watch.

ND VS CLEMSON

A series that didn't begin until Notre Dame was an ACC member, Notre Dame has found much success against Clemson. The Irish lead the series, 8-2, with a 4-1 mark inside Littlejohn Coliseum. The Irish are on a threegame win streak against the Tigers and last defeated them 76-61 at Clemson on Feb. 12, 2022. Dane Goodwin exploded in that game with 20 points. Cormac Ryan also finished in double figures with 12 points.

A LITTLE IRISH MAGIC LEFT

It was Senior Day for both Notre Dame's six graduates and Head Coach Mike Brey. And that group of resilient Irish made sure to go out on a high note in their last game inside Purcell Pavilion, knocking off No. 25 Pitt, 88-81, tying their season high in points scored. ND controlled most of the game, jumping out to a 14-point lead at halftime and a lead as large as 20 points in the second half. Pitt made it a little interesting, cutting the lead to five, but the Irish held on as Cormac Ryan put the exclamation point on the game with a slam dunk with 14 seconds left.

And what a moment it was for a senior group that's had

its ups and downs. Ryan and Marcus Hammond co-led the team in scoring with 20 points each, as it marked a season high for the latter. All-in-all, 5 grads finished in double figures and even Robby Carmody provided solid minutes down the stretch.

"We wanted it bad, for a variety of reasons," Ryan said.
"At no point, have we ever given up. I think there was
starting to be a little bit of a narrative like, the guys
don't want to win. People are ready for spring break.
Nobody wanted it more than the guys in that locker
room. To send Coach out with a win means everything
to us."

"Call me crazy, but I feel the same way about this group as I did when I was talking to you guys in June," said Ryan. "I feel the same exact way. It hasn't gone our way. I'm telling you, I wouldn't want to play us in Greensboro."

THE DIFFERENCE A FEW POSSESSIONS CAN MAKE

How unlucky have the Irish been this season? Just in ACC play alone, they have lost 11 games by single digits. Of those 11, a whopping eight have been by five points or less. Plus, an incredible five has been decided by one possession.

If those eight that were decided by five points or less went a different direction, aka the difference of 2-3 possessions, the Irish could easily be sitting at 11-8 and in the middle of the pack.

Taking a deeper look at six of ND's last eight losses - excluding both Wake Forest games - the Irish have lost by a combined margin of 21 points over those 6 games, which equates to a 3.5 average margin of defeat.

Team	One-Possession	Single-Digit
	Losses	Losses
Notre Dame	5	11
Louisville	3	5
Georgia Tech	2	4
Florida St	1	6
Virginia Tech	3	8
Boston College	1	3
North Carolina	2	8
Syracuse	1	5
Wake Forest	4	7

UNLUCK OF THE IRISH

The Irish battled Duke, No. 7 Virginia and North Carolina to the final minute. All three - Unluck of the Irish.

At Duke, the Irish Trailed by 10 in the 2nd half and rallied to make it a one-point game at 62-63 with 36 seconds left. The comeback was fueled by Dane Goodwin, who scored 17 straight points from 12:35-4:29. Goodwin finished with a season high 25 points on 11-of-13 shooting. ND thought they would have a chance for at least the tie at the end if it wasn't for the

heroics of Duke's Mark Mitchell, who had one field goal at that point in the game. He then hit a corner three with 12.0 seconds left.

A few days later in Charlottesville, the Irish thought they had a miracle at the buzzer. Down two with three seconds on the clock, Trey Wertz was on the free-throw line with one to shoot. He then shot a 'perfect miss' as the ball found its way back to him. Wertz calmly dished to Dane Goodwin who was wide open for the game-winning three. It hit off the rim as ND fell at the buzzer 57-55.

A few days later at home vs North Carolina, it was 57-56 UNC with one minute remaining. UNC's Davis took his defender 1-on-1 and converted a tough jumper just beyond the free-throw line, extending the lead to 59-56. The Irish put the ball in Starling's hands and the freshman beat his defender with a driving layup down the right side of the paint - now 59-58 UNC with 30.3 seconds left. Next, the offensive boards helped the Tar Heels again as they got two shots off but no rim. Notre Dame was a second away from a huge defensive stand and on UNC's third shot of the possession they hit the front end of the rim as the rebound was knocked out-of-bounds. It stayed with UNC with now just nine seconds on the clock, shot-clock off, which meant ND had to foul. The Tar Heels made both free throws and then fouled Notre Dame so they couldn't shoot the three. ND ultimately fell 63-59.

THREAT FROM THREE

Notre Dame's offense may struggle from time to time, but you can't argue with the team's three-point shooting ability. The Irish rank 3rd in the ACC in made three-pointers per game and 43rd in the country, converting 8.8 per game. Their 8.8 threes per game would crack the program's all-time top-10 list- the program record is 9.7 set by the 19-20 squad.

Career Three-Pointers Made

Goodwin - 227 Laszewski - 232 Ryan - 208 Hammond - 248 Trey Wertz - 192

Between those 5 players, a whopping 1,107 career three-pointers made.

MARCH MARCUS

Just something about the month of March. After going thru Senior Day festivities on March 1, Hammond had his best game of the season vs #25 Pitt, co-leading the team in scoring with 20 points. Hammond sunk 4-of-6 from three and drained 8-of-11 overall.

VEN-ALLEN - THE STARTER

Ven gets the award for most-improved Irish player

NOTE	RE DAM
Day of the Week	
Sunday	1-2
Monday	
Tuesday	3-4
Wednesday	4-3
Thursday	1-0
Friday	1-2
Saturday	1-8
Time of Game	
Day games (before 6 pm local time)	2-10
Night games (6 pm or later local time)	9-9
Location	
Home games	11-8
Road games	0-9
Neutral site	0-2
Halftime Score	
Leading at the half	11-6
Tied at the half	0-1
Trailing at the half	0-12
Individual Scoring	
Two or fewer double-figure scorers	0-3
Three double-figure scorers	5-11
Four double-figure scorers	3-3
Five or more double-figure scorers	3-2
Rebounding margin	
More rebounds than opponent	4-2
Same number of rebounds	1-0
Fewer rebounds than opponent	6-17

Field goal shooting

Shot 45% or better Shoot less than 45%

Hold opponent under 40%

Free-throw margin

TurnoversCommit fewer turnovers

Green Jerseys

Navy jerseys

Shot higher percentage than opponent

Make more free-throws than opponent

Make same number of free-throws

Make fewer free-throws than opponent

Commit same number of turnovers

Commit more turnovers

Uniform CombinationsWhite jerseys with gold

White jerseys with navy trim

Shot same percentage as opponent
Shot lower percentage than opponent

10-5

1-14

3-15

2-3

9-3

2-16

5-8 1-3

4-8

5-2 0-1

6-5

0-11

Miscellaneous	
Vs. top-25	2-2
Vs. top-10	0-1
When ranked higher	
When ranked lower	2-2
Both unranked	9-17
In overtime games	1-0
Margin of Victory	
1-5 points	3-8
6-10 points	3-3
11-15 points	2-6
16-20 points	3-2
21+ points	
Month	
November	6-1
December	2-5
January	2-6
February	0-7
March	1-0

RECORD WHEN ...

NCAA NATIONAL RANKINGS					
Statistic	Nat'l Rank	Conf Rank	Value	National Leader	Value
A/TO Ratio	38	4	1.35	Virginia	1.82
Fouls/Game	21	4	14.2	Colgate	12.7
FT%	25	4	.766	Villanova	.829
3PT Made/Game	43	3	8.8	Chattanooga	11.5
Turnovers/Game	4	2	8.8	Virginia	8.7
Statistic	Player	Nat'l Rank	Value	National Leader	Value
Def Reb/Game	Nate Laszewski	49	6.3		
FT%	Nate Lasewski	42	.867		
Minutes/Game	Dane Goodwin	48	35:41		

	GAME BY GAME STARTING LINEUPS						
DATE	<u>OPPONENT</u>	LINEUP					RECORD
11/10	Radford	Wertz	Starling	Ryan	Goodwin	Laszewski	1-0
11/13	Youngstown St	Wertz	Starling	Ryan	Goodwin	Laszweski	2-0
11/16	Southern Indiana	Wertz	Starling	Ryan	Goodwin	Laszewski	3-0
11/18	Lipscomb	Wertz	Starling	Ryan	Goodwin	Laszewski	4-0
11/22	Bowling Green	Wertz	Starling	Ryan	Goodwin	Laszewski	5-0
11/25	St Bonaventure	Wertz	Starling	Ryan	Goodwin	Laszewski	5-1
11/30	Michigan St	Wertz	Starling	Ryan	Goodwin	Laszewski	6-1
12/3	Syracuse	Wertz	Starling	Ryan	Goodwin	Laszewski	6-2
12/7	Boston U	Wertz	Starling	Ryan	Goodwin	Laszewski	7-2
12/11	Marquette	Wertz	Starling	Ryan	Goodwin	Laszewski	7-3
12/18	Georgia	Wertz	Starling	Ryan	Goodwin	Laszewski	7-4
12/21	Florida St	Wertz	Starling	Ryan	Goodwin	Laszewski	7-5
12/27	Jacksonville	Wertz	Starling	Ryan	Goodwin	Laszewski	8-5
12/30	Miami	Wertz	Starling	Ryan	Goodwin	Laszewski	8-6
1/3	Boston College	Wertz	Starling	Ryan	Goodwin	Laszewski	8-7
1/7	North Carolina	Hammond	Starling	Ryan	Goodwin	Laszewski	0-1
1/10	Georgia Tech	Wertz	Hammond	Ryan	Goodwin	Laszewski	1-0
1/14	Syracuse	Wertz	Starling	Ryan	Goodwin	Laszewski	8-8
1/17	Florida State	Wertz	Starling	Ryan	Goodwin	Laszewski	8-9
1/21	Boston College	Hammond	Starling	Ryan	Goodwin	Laszewski	0-2
1/24	NC State	Hammond	Starling	Ryan	Goodwin	Laszewski	0-3
1/28	Louisville	Hammond	Starling	Ryan	Goodwin	Laszewski	1-3
2/4	Wake Forest	Hammond	Starling	Ryan	Goodwin	Laszewski	1-4
2/8	Georgia Tech	Hammond	Lubin	Ryan	Goodwin	Laszewski	0-1
2/11	Virginia Tech	Hammond	Lubin	Ryan	Goodwin	Laszewski	0-2
2/14	Duke	Hammond	Lubin	Ryan	Starling	Laszewski	0-1
2/18	Virginia	Hammond	Lubin	Ryan	Starling	Laszewski	0-2
2/22	North Carolina	Hammond	Lubin	Ryan	Goodwin	Laszewski	0-3
2/25	Wake Forest	Wertz	Lubin	Ryan	Goodwin	Laszewski	0-1
3/1	Pitt	Hammond	Wertz	Ryan	Goodwin	Laszewski	2-0

Season/Career Start Totals

Player	2022-23	Career	Streak
Laszewski	30	88	
Ryan	30	85	
Goodwin	28	92	
Starling	24	24	
Wertz	20	34	
Hammond	12	97	
Lubin	6	6	

Record When Starting

necora when starting		
Player	2022-23	ND Career
Goodwin	11-17	
Laszewski	11-19	
Ryan	11-19	
Wertz	10-10	
Starling	9-15	9-14
Hammond	3-9	3-9
Lubin	0-6	0-6

down the final stretch of the season. He's moved into a starting role and has posted five double-digit scoring performances over the last eight games. He's averaging 9.0 points and 5.3 rebounds since returning from injury on Feb. 8.

Lubin recently posted a career high 19 points at Wake Forest (2/25), where he went 9-of-13 from the field. He had a near double-double with 8 boards and tied his career high of 3 blocks.

WERTZ WATCHER

Trey Wertz is 8 threes away from 200 in his career and 17 assists away from 500 -- If he can get to both, he'd become just the 3rd Irish player to achieve 200 made threes + 500 career assists since 1996. The other two: Chris Thomas and Prentiss Hubb.

*Note that not all of Trey's threes and assists happened at Notre Dame

Trey is finishing the season strong. His last 3 games, all in double figures, which ties his season high stretch. He's produced at least five assists in three of the last four games - 18 assists total.

RYAN PEAKING

Cormac Ryan got hot in March in 2022 in the NCAA Tournament. He's starting to peak again down the final stretch this year. He's recorded 9 double-digit scoring games over the last 11 contests. That's included a career best 6 straight games in double figures which ended at Duke on Feb. 14.

He just earned his 3rd 20-point game of the season in ND's upset win over #25 Pitt - 6th of his career.

Lastly, he's averaging 15.3 ppg over the last 3 games.

UNLUCK OF THE IRISH (PART II)

A difference in a few possessions - one in each of the following games - Syracuse x2, Florida State, Boston College, NC State and at Georgia Tech.

1st game vs. Syracuse - Down five, with under 1:20 to play, Cormac Ryan and Marcus Hammond recorded back-to-back three-point plays to go up 61-60, but the Orange answered with 14 seconds on the clock. Notre Dame couldn't connect on the buzzer-beater, falling 62-61.

Florida State - With six seconds remaining on the clock down one, Notre Dame ran a great in-bounds play to Wertz but his next pass to an open and sprinting Cormac Ryan was thrown just a tad too high/long as the Seminoles tracked it down and escaped with a 73-72 win. The Irish were on a 6-0 run with two big defensive stands in the final minute before the final play of the game.

Boston College - The Irish led for the first 37:19 of the game but Boston College closed on a 17-4 run to take it 70-63. Notre Dame led 59-53 with 4 minutes remaining. When BC took its first lead at 1:43, 62-61, Notre Dame went 0-3 on its next three possessions.

2nd game at Syracuse - Irish led for a majority, 26:19 in fact, leading as much as 12 points with 12:54 to play. However, the Orange ultimately closed the game on a 24-10 scoring run, stealing the victory from the Irish in the closing minutes. The Irish, who made a season high 15 three-pointers in the contest, suddenly went cold, missing 8 of their last 9 three-pointer attempts.

At NC State - trailing just 73-76 with 1:51 remaining, the Irish recorded an 0-for-4 stretch from the field to see the gap grow to 7 points before falling 82-85.

At Georgia Tech - With exactly 8 minutes remaining, the Irish were up 60-54 but didn't make another field goal until 2:44. Regardless, the game was tied at 68-all with two minutes left and the Irish missed four shots in that final timeframe. Meanwhile, a missed box-out on the defensive end allowed Georgia Tech to have the put-back tip-in at the buzzer.

TAKEAWAYS FROM UNC GAME

The major positive, outside of it being a one-possession game in the final minute yet again, was the defensive performance in the first half.

With the score 27-19 at the half, Notre Dame held North Carolina to its lowest first-half score total of the year. UNC's 19 points were the fewest in a half vs an unranked team since Feb. 24, 2015 (against NC State). The Tar Heels shot 5-of-27 from the field (18.5 percent), which was their lowest shooting percentage in a half since 1980. Their five field goals were the fewest in a half in over a decade.

TAKEAWAYS FROM VT GAME

Can't deny that the offense was clicking due to a combined 50-point effort from Laszewski and Ryan. In fact, the 87 points were the second most points the Irish have scored all season, second to their 88 points against Youngstown State.

Laszewski went off for a career high 33 points on 12-of-17 shooting, including a 6-for-9 mark from three-point range. He also grabbed a team best eight rebounds. It marked the first Irish 30-point performance since Matt Farrell dropped 37 points at Boston College on Feb. 17, 2018. The 33 points also lands him in a tie for 15th place in Brey-Era single-game point totals.

Nate entered the year with six 20-point scoring games and he now has 6 on the season.

With that said, the problem continues to be defensive

lapses in the second half. Virginia Tech recorded a stretch in which they made 14-of-16 from the field, pounding the ball down low. They finished with 42 points in the paint.

GAMES GETTING AWAY

The Irish have had 4 ACC games in which they've garnered double-digit leads, only to succumb to the opponent's rally.

Largest Leads Given Out in Loss This Season

12 vs Wake Forest (12:45 in 1H), 2/4/23 12 at Syracuse (12:54 in 2H), 1/14/23 11 at Florida State (10:41 in 1H), 12/21/22 10 at Boston College (17:53 in 2H), 1/3/23

And what's tough specifically about the Syracuse and Boston College losses was that Notre Dame led for almost the entire game in both. Take this stat - in those two games, Notre Dame led for a combined 63:38 out of the 80 minutes.

Against Wake Forest on Feb. 4 - the Irish held Demon Deacons scoreless for an 8-minute stretch in the first half, only to garner a 16-4 lead out of it. It was a one-point game at the half with ND down 27-26, before giving up 54 points in the 2nd half.

BREY ERA - STILL TOPS IN A/TO RATIO

Since 2000-01 (first year of the Mike Brey era), Notre Dame has led the NCAA in assist/turnover ratio (1.44).

In his now 23 years patrolling the sidelines, Coach Brey's teams have developed certain tenets they can be counted on to display — take care of the ball, defend without fouling, shot making and free throw percentage. Those traits are reflected in Notre Dame's statistical rankings, compared to all NCAA teams and the ACC, since the Brey era began. See the table below.

NCAA Statistical Ranking Since 2000-01	ACC Rank	Statistic	ND Number
1	1	Assist/Turnover Ratio	1.44
1	1	Least Amount Of Fouls Per Game	14.9
3	1	Least Amount Of Turnovers Per Game	10.9
6	2	Assists Per Game	15.7
9	1	Free Throw Percentage	.733
9	2	Assists Per Field Goals Made	.602
10	1	Three Point Field Goals Made Per Game	8.2

IRISH CLIMBING 1,000-POINT SCOREERS LIST

With the additions of Dane Goodwin and Nate Lasze-

wski to Notre Dame's 1,000-point scorers club, the Irish program total bumped to 67. Notre Dame is now in a three-way tie alongside Duke and Villanova for producing the most 1000-point scorers of any program. Louisville sits in second with 69 and UNC the top spot with 79.

Of those 67, 26 of those players having been recruited by Mike Brey and exhausted their eligibility (or turned professional early).

School	All-Time 1,000 Point Scorers
North Carolina	79
Louisville	69
NOTRE DAME	67
Duke	67
Villanova	67
Syracuse	65
Kansas	65
Kentucky	60
Ohio St	60

NOTRE DAME CAREER GAMES PLAYED

Rank	Player	Year	Number
1.	Dane Goodwin	2018-present	156
2.	Nate Laszewski	2018-present	155
3.	Rex Pflueger	2015-20	141
4.	Pat Connaughton	2011-15	139
5.	Steve Vasturia	2013-17	137

NOTRE DAME CAREER 3FGM LEADERBOARD

Rank	Player	Year	Number
5.	Pat Connaughton	2011-15	268
6.	David Graves	1998-02	259
7.	Ryan Hoover	1992-96	248
8.	T.J. Gibbs	2016-20	241
9.	Chris Quinn	2002-05	239
10.	Prentiss Hubb	2018-22	236
11.	Nate Laszewski	2018-22	232
12.	V.J. Beachem	2013-17	228
13.	Dane Goodwin	2018-22	227
14.	Matt Farrell	2014-18	191

Leading Scorer - season		
10		
6		
5		
4		
4		
2		
1		
	500 10 6 5 4 4 2 1	

Leading Rebounder

19	
7	
4	
4	
2	
1	
	19 7 4 4 2

Leader in Assists

Trey Wertz	17	
Cormac Ryan	10	
Dane Goodwin	7	
Marcus Hammond	5	
JJ Starling	3	
Nate Laszewski	2	

20-Point Scoring Games

Opponents	15	
Notre Dame	17	
Nate Laszewski	6	
Dane Goodwin	3	
JJ Starling	3	
Cormac Ryan	3	
Trey Wertz	1	
Marcus Hammond	1	

30-Point Scoring Games

Opponents	1
Notre Dame	1
Nate Laszewski	1

Tip-Offs Controlled

Opponents	21	
Notre Dame	9	

First Score

Opponents	20	
Notre Dame	10	
Nate Laszewski	4	
JJ Starling	3	
Cormac Ryan	1	
Ven-Allen Lubin	1	
Dane Goodwin	1	

Runs of 10 or Better

Opponents	8
Notre Dame	13

Largest Halftime Lead

22, vs Louisville, 1/28/23

Largest Halftime Deficit

13 at North Carolina, 1/7/23

Largest Lead

30 vs Louisville (17:12 in 2H), 1/28/23

Largest Deficit

24 vs Florida State (11:05 in 1H), 1/17/23

Largest Deficit Overcome to Win

9 vs Radford (10:23 in 2H), 11/10/22

Largest Lead Given Out in Loss

12 vs Wake Forest (12:45 in 1H), 2/4/23 12 at Syracuse (12:54 in 2H), 1/14/23 11 at Florida State (10:41 in 1H), 12/21/22 10 at Boston College (17:53 in 2H), 1/3/23

Most Consecutive Points

17 vs Bowling Green, 11/22/22

Most Consecutive Points (Opponent)

15 vs Boston College, 1/21/23

Double-Figure Points

Player	2022-23	Career	
Nate Laszewski	20	72	
Dane Goodwin	20	93	
Cormac Ryan	19	55	
JJ Starling	17	17	
Trey Wertz	11	57	
Marcus Hammond	9	76	
Ven-Allen Lubin	8	8	

Double-Figure Rebounds

Player	2022-23	Career	
Nate Laszewski	4	15	
Dane Goodwin	2	6	
Ven-Allen Lubin	1	1	
Marcus Hammond	1	6	

5-5-5 Games

(aka "Stat Sheet Stuffers")

Player	2022-23	Career	
Trey Wertz	2		
Cormac Ryan	1	1	

Double-Doubles

Player	2022-23	Career	
Nate Laszewski	4	13	
Dane Goodwin	2	6	
Ven-Allen Lubin	1	1	
Marcus Hammond	1	5	

Season Point Totals

Jeas	on i onit io	tais				
Date	Opp.	OffT0	Paint	2ndCh	FBreak	Bench
11/10	Radford	6 / 18	32 / 36	5/8	2/2	6/35
11/13	Youngstown St	11 / 16	44 / 48	6 / 11	4/6	9 / 20
11/16	Southern Ind	10 / 14	26 / 30	10 / 12	0/7	7/22
11/18	Lipscomb	13 / 5	22 / 42	6/4	0/0	0 / 19
11/22	Bowling Green	13 / 4	44/34	5/9	11/9	13 / 17
11/25	St Bonaventure	8/8	30 / 18	9/9	0/6	10/8
11/30	Michigan St	10 / 6	26 / 26	0/6	5/4	4/6
12/3	Syracuse	6 / 13	18 / 34	17 / 8	0/4	16 / 7
12/7	Boston	14 / 12	22 / 24	14 / 6	11/5	11 / 32
12/11	Marquette	7 / 10	22/50	7 / 22	2/2	12 / 7
12/18	Georgia	17 / 17	22 / 40	5 / 11	10 / 14	4 / 27
12/21	Florida St	7/8	34/36	4/8	8/6	11/1
12/27	Jacksonville	17 / 5	34/20	6/4	7/2	19 / 15
12/30	Miami	7 / 25	30 / 42	10/9	0 / 10	17 / 6
1/3	Boston College	6/4	24 / 38	4/7	5/8	8 / 19
1/7	North Carolina	12 / 13	26 / 36	9 / 12	4/9	12 / 22
1/10	Georgia Tech	18 / 17	28 / 32	6 / 14	4/6	16 / 37
1/14	Syracuse	5/7	20 / 36	8 / 16	5/4	23 / 22
1/17	Florida St	14 / 10	30 / 28	9/4	7/8	20 / 12
1/21	Boston College	12 / 11	16 / 28	7 / 10	5 / 10	7 / 16
1/24	NC State	0 / 18	34/40	7 / 10	9 / 18	16 / 15
1/28	Louisville	16 / 4	32/30	5/7	10/9	8/23
2/4	Wake Forest	14/8	40 / 28	6/3	8/3	10 / 18
2/8	Georgia Tech	9/5	26 / 34	8/6	8/7	2/8
2/11	Virginia Tech	8/7	32 / 42	11 / 8	0/0	12/9
2/14	Duke	3 / 10	32 / 34	10 / 11	4/9	27 / 17
2/18	Virginia	4/3	22 / 14	4/3	6/0	19 / 3
2/22	North Carolina	9 / 11	26 / 34	9/23	4/9	23/2
2/25	Wake Forest	15 / 4	24 / 16	4/4	5/4	2 / 13
3/1	Pitt	12 / 14	26 / 36	9 / 12	9/4	8 / 19
3/4	Clemson					

^{*} Notre Dame is listed first in each column

Points Off Turnovers

	Total	Average
Notre Dame	299	10.0
Opponents	319	10.7

Points in the Paint

	Total	Average
Notre Dame	844	28.1
Opponents	986	32.9

Second Chance Points

	Total	Average	
Notre Dame	220	7.3	
Opponents	277	9.2	

Fast Break Points

	Total	Average
Notre Dame	152	5.1
Opponents	185	6.2

Bench Scoring

	•		
	Total	Average	
Notre Dame	352	11.7	
Opponents	481	16.0	



MIKE BREY

GLENN & STACEY MURHPY HEAD COACH
23RD SEASON AT NOTRE DAME
28TH OVERALL AS HEAD COACH

BREY BIO

"He is so normal, he is abnormal," ESPN analyst Seth Greenberg often says about Glenn and Stacey Murphy Head Men's Basketball Coach Mike Brey. Perennially voted as one of the most likeable and easy-to-work-with coaches in college basketball, Brey's accomplishments — both on and off the court — are anything but normal.

Entering his 23rd year on the Notre Dame sidelines for the 2022-23 season, Brey is the all-time winningest men's basketball coach in school history while becoming the only Irish head coach to reach 400 victories under the Golden Dome.

Brey has accumulated 483 wins at Notre Dame and 582 in his career. His 483 ND victories ranks sixth among NCAA active coaches for wins at current Division I school. Overall, his 582 career wins ranks 17th among active Division I head coaches.

Brey has led the Irish through the program's most sustained period of excellence since his hiring in July 2000. Under his leadership, Notre Dame has competed in the postseason 18 of 21 seasons with 13 NCAA tournament berths, three Sweet 16 trips, two Elite Eight appearances and a 2015 ACC Championship.

The Irish have sustained a lot of success over the last decade. Notre Dame was the only school in the nation to make back-to-back appearances in the NCAA Championship Elite Eight at the end of the 2015 and 2016 seasons, claimed an Atlantic Coast Conference title in 2015 and has made two ACC title game appearances since joining the league at the start of the 2013-14 season.

Brey is coming off a big year in which the 2021-22 squad put Notre Dame back in the spotlight, finishing 2nd in the ACC with a 15-5 mark and earning an at-large bid to the NCAA Tournament. With two victories in the Big Dance, Brey now boasts 15 for his career at Notre Dame, which ties Digger Phelps for the most. Brey also recruited his first one-and-done in Blake Wesley, who was drafted in the first round of the 2022 NBA Draft. The recruiting momentum continued with landing the 15th best class in the country and the program's highest-ranked recruit ever in JJ Starling.

Brey was named head coach at Notre Dame on July 14, 2000. In his first season with the Irish, he led the team to the 2001 BIG EAST West Division championship and quickly established his program as one of the best in the BIG EAST.

Notre Dame finished in the top five of the final BIG EAST conference standings eight times in 13 seasons, advancing to the conference tournament semifinals six times. Brey finished his time in the BIG EAST Conference fourth on the all-time wins list (he is currently tied for fifth).

Notre Dame moved to the Atlantic Coast Conference for the 2013-14 season and after a single season of adjustment, Brey quickly established that the Irish were ready to compete in the best basketball conference in the nation.

The 2014-15 team compiled a program-best 32-6 overall record, eventually advancing to the NCAA Elite Eight. It was on 'Tobacco Road,' however, that the Irish announced their presence to the new league by defeating Miami (FL), Duke and North Carolina in the Greensboro Coliseum to claim the 2015 ACC Championship.

Since that first 2015 ACC crown, Notre Dame appeared in the conference tournament final (2017) and semifinal (2016) to further reinforce its position as a yearly contender.

In 2011, Brey was the recipient of both the Associated Press and the Henry Iba/USBWA National Coach of the Year award after leading the Irish to a 27-7 record, perfect 17-0 record at home and finishing second in the BIG EAST. Brey also was named the BIG EAST Coach of the Year in 2007 and 2008.

Before arriving at Notre Dame, Brey was the head basketball coach at the University of Delaware, where he compiled a 99-52 mark from 1995-2000 and won America East Co-Coach of the Year honors in 1998.

Leading into his time at Delaware, he was an assistant coach at Duke University. During his eight years at Duke, the Blue Devils advanced to the Final Four six times and won back-to-back national championships in 1991 and 1992.



Prior to entering the collegiate ranks, Brey played for and coached with legendary high school coach Morgan Wootten at DeMatha High School. He played two years at DeMatha, helping the Stags to a 55-9 record. After his graduation from George Washington, Brey spent five seasons as an assistant coach at his high school alma mater, helping DeMatha compile a 139-22 record, four league titles and a No. 1 ranking by USA Today in 1984.

Brey serves on the Coaches vs. Cancer National Council and has helped raise over three million dollars for the organization. He also has partnered with the American Heart Association to create the Men of Heart initiative, raising funds and awareness for men's heart health. Brey is on the National Advisory Board of the Positive Coaching Alliance. He has also been inducted into the University of Delaware and the George Washington University Athletics Halls of Fame.

In 2019-20, Brey assumed the presidency of the National Association of Basketball Coaches.

AN ATHLETIC FAMILY

Brey was a standout guard in his collegiate playing days, competing for three seasons at Northwestern Louisiana State (now Northwestern State) from 1977-80. He led the team in assists and steals all three years and still ranks among the top 10 in career assists at Northwestern State. He played his final collegiate season at George Washington in 1980-81 after sitting out the 1979-80 season as a transfer. He averaged 5.0 points and 4.8 rebounds per game for the Colonials, serving as team captain and eventually earning the team's Most Valuable Player Award.

Brey comes from an athletic family of educators. His late father, Paul, was a high school athletics director in Maryland while his mother, the late Betty Mullen, was the women's swimming coach at George Washington.

Betty was perhaps the family's most accomplished athlete, as she attended Purdue University and swam for the AAU team in West Lafayette, Indiana. For a time, she held a world record in the butterfly events and competed for the United States at the 1956 Olympics in Melbourne, Australia. Betty's brother, Jack Mullen, played guard at Duke University and was a member of the school's first ACC championship team in 1950.

Brey's mother passed away on March 21, 2015, hours before Notre Dame defeated Butler 67-64 in overtime of the NCAA Tournament in Pittsburgh. He coached the game that night as a tribute to his mother and the inspiration she provided to him throughout his career, with the Irish team only learning of his mother's passing after the conclusion of the game. Brey's father, Paul, passed away on Dec. 20, 2015.

Brey's younger sister, Brenda, swam competitively at LSU and is a physical education teacher in the Rockville, Maryland, area. His younger brother, Shane, was a high school standout at Walter Johnson High School in Bethesda, Maryland.

Born March 22, 1959, Brey is a 1982 graduate of George Washington with a degree in physical education. He has two children — Kyle and Callie — a granddaughter, Olivia Marie, and two grandsons, Jude and Wes. Kyle was a tight end and fullback for the University of Buffalo from 2006-09, then moved into the coaching ranks as a quality control coach at Kansas, Youngstown State and Ohio State. He is currently the head football coach of the Varsity Team at IMG Academy in Bradenton, Florida.

MIKE BREY, GLENN AND STACEY MURPHY HEAD MEN'S BASKETBALL COACH

22nd Season at ND | George Washington '82 | Career Record: 582-330 | ND Record: 483-278

IN OVERTIME

HONORS AND AWARDS

- 2011 AP, Henry Iba, Basketball Times, CollegeInsider.com National Coach of the Year
- 2007, 2008 & 2011 BIG EAST Coach of the Year
- 2008 Inaugural Skip Prosser Award
- 2006 University of Notre Dame Honorary Monogram
- George Washington and Delaware Athletics Hall of Fame

TEAM ACCOMPLISHMENTS

- 2015 ACC Champions
- 2015 & 2016 NCAA Elite Eight
- 15 NCAA Championship Appearances (13 at Notre Dame)
- 21 Postseason Appearances Notre Dame: 13 NCAA, 5 NIT | Delaware: 2 NCAA, 1 NIT
- 3 Conference Players of the Year

NCAA STATISTICAL SINGLE-SEASON CHAMPION

2008	Assists	18.4
2009	Assist/Turnover	1.75
2009	Fewest Turnovers	9.53
2012	Fewest Personal Fouls	13.82
2017	Free Throw %	80.0
2018	Fewest Personal Fouls	13.06
2019	Fewest Personal Fouls	13.80
2020	Fewest Personal Fouls	12.4
2020	Assist/Turnover	1.68
2020	Fewest Total Fouls	394

IN GAMES DECIDED BY ...

1 point	24-21
2 points	16-25
3 points	28-27
4 points	23-18
5 points	21-18
6 points	22-16
7 points	29-21
8 points	22-17
9 points	18-8
10 points	23-12
11-15 points	83-81
16-20 points	50-24
21-30 points	66-14
31-40 points	42-1
41-50 points	14-1
50+points	1-0
Total	483-278

Team	Date	W/L	ND	Орр	OTs
at Georgetown	2/9/02	W	116	111	4
at Boston College	1/25/03	W	101	96	1
Georgetown	2/1/03	W	93	92	2
at Pittsburgh	1/4/06	L	97	100	2
Georgetown	1/24/06	L	82	85	2
at Louisville	2/4/06	L	86	89	1
at Connecticut	2/21/06	L	74	75	1
at Michigan	3/20/06	L	84	87	2
Providence	1/31/08	W	81	74	1
at Louisville	1/12/09	L	73	87	1
at Louisville	2/17/10	L	89	91	2
at Marquette	3/6/10	W	63	60	1
vs. Georgia	11/25/10	W	89	83	2
Louisville	2/9/11	W	89	79	1
vs. Louisville	3/11/11	L	77	83	1
at Louisville	1/7/12	W	67	65	2
at Villanova	2/18/12	W	74	70	1
vs. USF	3/8/12	W	57	53	1
vs. Saint Joseph's	11/16/12	L	70	79	1
at DePaul	2/2/13	W	79	71	1
Louisville	2/9/13	W	104	101	5
DePaul	2/13/13	W	82	78	1
Canisius	12/29/13	W	87	81	1
Boston College	2/1/14	W	76	73	1
Clemson	2/11/14	W	68	64	2
Pittsburgh	3/1/14	L	81	85	1
Michigan State	12/3/14	W	79	78	1
Georgia Tech	1/3/15	W	83	76	2
at NC State	1/25/15	W	81	78	1
vs. Butler	3/21/15	W	67	64	1
vs. Duke	3/10/16	W	84	79	1
at Pittsburgh	12/31/16	W	78	77	1
vs. Indiana	12/16/17	L	77	80	1
Louisville	1/16/18	L	78	82	2
Toledo	1/21/19	W	64	62	1
at Virginia	2/11/20	L	49	50	1
at Georgia Tech	1/8/22	W	72	68	1
Boston College	2/16/22	W	99	95	1
vs. Rutgers	3/16/22	W	89	87	2
Georgia Tech	1/10/23	W	73	72	1
Total		26-13	.667		

MIKE BREY YEAR-BY-YEAR AT NOTRE DAME - QF - Quarterfinals | SF - Semifinals | F - Finalist | C - Champion

Year	Conference	Overall	Home	Away	Neutral	Conference	Ranked Teams	As Ranked Team	Conf. Finish	Conference Tournament	Post Season
2000-01	Big East	20-10	12-4	6-4	2-2	11-5	4-2	16-10	1st - West	0-1 - QF	NCAA: 1-1 - 2nd Round
2001-02	Big East	22-11	9-4	8-4	5-3	10-6	3-6	0-0	2nd - West	1-1 - SF	NCAA: 1-1 - 2nd Round
2002-03	Big East	24-10	14-2	4-5	6-3	10-6	5-6	16-9	t-3rd - West	0-1 - QF	NCAA: 2-1 - Sweet 16
2003-04	Big East	19-13	11-7	6-5	2-1	9-7	2-7	2-2	7th	1-1 - QF	NIT: 2-1 - QF
2004-05	Big East	17-12	13-5	4-6	0-1	9-7	2-5	3-1	6th	0-1	NIT: 0-1
2005-06	Big East	16-14	12-5	4-7	0-2	6-10	1-7	0-0	t-11th	0-1	NIT: 1-1 - 2nd Round
2006-07	Big East	24-8	18-0	3-5	3-3	11-5	3-2	15-7	4th	1-1 - SF	NCAA: 0-1
2007-08	Big East	25-8	17-0	5-4	3-4	14-4	2-6	10-4	t-2nd	0-1 - QF	NCAA: 1-1 - 2nd Round
2008-09	Big East	21-15	15-3	3-8	3-4	8-10	3-9	12-8	t-9th	1-1 - QF	NIT: 3-1 - SF
2009-10	Big East	23-12	17-3	3-6	3-3	10-8	4-4	2-1	t-7th	2-1 - SF	NCAA: 0-1
2010-11	Big East	27-7	17-0	5-4	5-3	14-4	8-3	19-6	2nd	1-1 - SF	NCAA: 1-1 - 2nd Round
2011-12	Big East	22-12	16-1	5-5	1-6	13-5	5-5	5-3	3rd	1-1 - SF	NCAA: 0-1
2012-13	Big East	25-10	17-2	4-5	4-3	11-7	5-4	19-10	t-5th	2-1 - SF	NCAA: 0-1
2013-14	ACC	15-17	13-6	1-9	1-2	6-12	1-5	2-1	t-11th	0-1	-
2014-15	ACC	32-6	17-2	7-2	8-2	14-4	8-3	24-5	3rd	3-0 - C	NCAA: 3-1 - Elite Eight
2015-16	ACC	24-12	14-2	5-5	5-5	11-7	4-6	6-5	4th	1-1 - SF	NCAA: 3-1 - Elite Eight
2016-17	ACC	26-10	16-2	5-4	5-4	12-6	4-11	18-10	t-2nd	2-1 - F	NCAA: 1-1 - 2nd Round
2017-18	ACC	21-15	11-6	5-7	5-2	8-10	1-6	8-5	10th	2-1 - QF	NIT: 1-1 - 2nd Round
2018-19	ACC	14-19	11-8	1-9	2-2	3-15	0-9	0-0	15th	1-1 - 2nd Round	-
2019-20	ACC	20-12	15-4	4-7	1-1	10-10	0-2	0-0	7th	1-0	N/A
2020-21	ACC	11-15	6-5	4-8	1-2	7-11	1-7	0-0	11th	1-1	_
2021-22	ACC	24-11	14-1	7-5	3-5	15-5	1-2	0-0	2nd	0-1 - QF	NCAA: 2-1 - Second Round
2022-23	ACC	11-19	11-8	0-9	0-2	3-16	2-2				
Totals		483-277 (.636)	316-79 (.801)	99-131 (.430)	68-66 (.508)	ACC: 89-96 (.481)	71-114 (.383)	177-87 (.661)		ACC: 11-7 (.611)	NCAA: 15-13 (.536)

NOTRE DAME MEN'S BASKETBALL COACHING HISTORY

Coach	Wins	Losses	Ties	%	Games	NCAA App	NCAA Ws	Seasons	Seasons Coached
MIKE BREY	483	278	0	.636	761	13	15	23	2000-01 — current
Digger Phelps	Phelps 393 197 0 .666 590 14 15 20 1971-7.		1971-72 — 1990-91						
George E. Keogan	332	100	1	.767	433	0	0	20	1923-24 — 1942-43
John Jordan	199	131	0	.603	330	6	8	13	1951-52 — 1963-64
John Dee	116	80	0	.592	196	4	2	7	1964-65 — 1970-71
John MacLeod	106	124	0	.461	230	0	0	8	1991-92 —1998-99
Moose Krause	87	48	0	.644	135	0	0	6	1943-44, 1946-47 — 1950-51
Bertram Maris	78	20	0	.780	98	0	0	5	1907-08 1911-12
Jesse Harper	46	30	0	.605	76	0	0	6	1913-14 — 1918-19

NCAA ACTIVE COACHING WINS AT CURRENT DIVISION I SCHOOL

as of Oct. 31, 2022

	Wins	Coach	School
1.	997	Jim Boeheim	Syracuse
2.	662	Greg Kampe	Oakland
3.	662	Tom Izzo	Michigan State
4.	654	Mark Few	Gonzaga
5.	545	Bill Self	Kansas
6.	472	MIKE BREY	Notre Dame

NCAA DIVISION I ACTIVE COACHING WINS

as of Oct. 31, 2022

	Wins	Coach	School
1.	997	Jim Boeheim	Syracuse
2.	914	Bob Huggins	Akron, Cincinnati, Kansas State, West Virginia
3.	814	Cliff Ellis	Coastal Carolina, Clemson, Auburn, South Alabama
4.	766	John Calipari	Kentucky, Massachusetts, Memphis
5.	752	Bill Self	Illinois (78), Kansas, Oral Roberts (55), Tulsa (74)
6.	749	Rick Barnes	Clemson, George Mason, Providence, Tennessee , Texas
7.	708	Dana Altman	Creighton, Kansas State, Marshall, Oregon
8.	693	Kelvin Sampson	Houston, Indiana, Oklahoma, Washington State, Montana Tech
9.	691	Jim Larranaga	American International, Bowling Green, George Mason, Miami (FL)
10.	683	Rick Pitino	Hawaii (2), Boston U (91), Providence (42), Kentucky (209), Louisville (293), Iona
11.	662	Tom Izzo	Michigan State
	662	Greg Kampe	Oakland
13.	654	Mark Few	Gonzaga
14.	634	Steve Alford	Manchester, Iowa, Missouri State, New Mexico, UCLA, Nevada
15.	626	Bruce Pearl	Southern Indiana, Milwaukee, Tennessee, Auburn
16.	595	Leonard Hamilton	Florida State, Miami (FL), Oklahoma State
17.	571	MIKE BREY	Delaware, Notre Dame

NCAA DIVISION I ACTIVE GAMES COACHED

as of Jan. 8, 2023

	Games	Coach	School
1.	1440	Jim Boeheim	Syracuse
2.	1372	Cliff Ellis	Coastal Carolina
3.	1330	Bob Huggins	West Virginia
4.	1186	Jim Larranaga	Miami (FL)
5.	1185	Greg Kampe	Oakland
6.	1164	Rick Barnes	Tennessee
7.	1094	Dana Altman	Oregon
8.	1063	Leonard Hamilton	Florida State
9.	1056	Kelvin Sampson	Houston
10.	1022	John Calipari	Kentucky
11.	1007	Bill Self	Kansas
12.	990	Steve Alford	Nevada
13.	982	Rick Pitino	lona
14.	993	Ron Cottrell	Houston Baptist
15.	954	Jeff Jones	Old Dominion
16.	948	Tom Izzo	Michigan State
17.	921	Bill Herrion	New Hampshire
18.	908	Herb Sendek	Santa Clara
19.	904	Greg McDermott	Creighton
20.	898	MIKE BREY	Notre Dame



JJ STARLING

6-4 // FRESHMAN // GUARD

BALDWINSVILLE, NY

LA LUMIERE

2022-23 UPDATE

- Played in 28 games, with 25 starts, averaging 29.7 minutes for the Irish.
- Missed the last 2 games due to a left knee injury that continues to be assessed.
- He's the first McDonald's All-American at Notre Dame since Demetrius Jackson arrived in 2013. In addition, he was the first McDonald's All-American to start right away for Notre Dame since Torin Francis in 2002.
- Ranked 18th by ESPN and was the highest ranked ND recruit since at least 2007 (when ESPN recruiting database began). That spot wwas previously held by Demetrius Jackson, who was ranked No. 24 in 2013.
- 4th on the team in scoring with his 11.2 ppg. That number ranks 3rd amongst ACC freshmen, with the top two spots belonging to Duke's Kyle Filipowski and Syracuse's Judah Mintz. They are the only 3 ACC freshmen in double figures.
- Scored 9 of the team's final 12 points of the first half vs Louisville (Jan. 28), finishing with 16 in the first. JJ totaled 22 points in the game - his 3rd 20-point effort on the year.
- Another stong 2nd half outing, this time at NC State on Jan. 24 Scored 12 of his 18 points in the 2nd. Rounded out the stat sheet with 7 boards and 3 assists. Had the best plus/minus at +7.
- With 5 minutes left vs Georgia Tech on Jan. 10, Starling scored 6 of the team's final 11 points to help force overtime and the eventual win. Starling finished with 16 points.
- Scored all 11 of his points in the 2nd half vs. Jacksonville on Jan. 27. Also grabbed a season high 8 rebounds.
- Did what he could in Florida State matchup on Dec. 21 recording his 2nd 20-point performance of the season. Starling went on a 6-0 run to end the game to pull the Irish within one and give them an opportunity to win the game with 6 seconds left.
- Brought home the Michigan State win on Nov. 30, scoring 9 of his 14 points in the 2nd half.
- Took over the Bowling Green game on Nov. 22 pouring in 23 points on a near-perfect 10-for-11 shooting night. He joins Torin Francis (10-11 vs Arizona on 3/27/2003) as the only other freshman in ND history to make at least 10 field goals while only missing one from the floor.
- 17-point breakout performance vs Youngstown State on Nov. 13. Starling went clutch mode, making back-to-back treys under the two-minute mark to help clinch the win.

SEASON BESTS

23 (vs Bowling Green, 11/22/22) Pts: Pts: Rehs: 8 (vs Jacksonville, 12/27/22) 10 (vs Bowling Green, 11/22/22) FGM: 16 (vs Louisville, 1/28/23) FGA: 3, 2x (last at BC, 1/3/23) 3FGM: 3FGA: 7 (vs Michigan St, 11/30/22) FTM: 6 (vs Boston, 12/7/22) FTA: 6 (vs Boston, 12/7/22) Ast: 3, 5x (last at NC State, 1/24/23) Ast: Blk: 2, 2x (last vs Marquette, 12/11/22) Blk: Stl: 3 (vs Bowling Green, 11/22/22)

38 (vs Georgia Tech, 1/10/23)

CAREER BESTS

23 (vs Bowling Green, 11/22/22) 8 (vs Jacksonville, 12/27/22) 10 (vs Bowling Green, 11/22/22) Rehs: FGM: 16 (vs Louisville, 1/28/23) 3, 2x (last at BC, 1/3/23) FGA. 3FGM: 3FGA: 7 (vs Michigan St, 11/30/22) 2, 4x (last vs Michigan St, 11/30/22) FTM: FTA: 4 (vs Bowling Green, 11/22/22) 3, 5x (last at NC State, 1/24/23) 2, 2x (last vs Marquette, 12/11/22) Stl: 3 (vs Bowling Green, 11/22/22) 38 (vs Georgia Tech, 1/10/23)

SEASON		CAREER
17	Double-Figure Scoring	17
3	20+ Points	3
J	20 1 0110	

Date	Opponent	GS	MIN	FG-A	3P-A	FT-A	RB	PF	Α	TO	ST	BL	PTS
11/10	Radford	*	32	3-7	2-4	1-2	1-2-3	2	0	3	0	0	9
11/13	Youngstown St	*	37	6-13	3-4	2-3	1-3-4	2	1	2	0	0	17
11/16	Southern Indiana	*	34	4-12	0-4	2-2	0-5-5	2	1	1	1	0	10
11/18	Lipscomb	*	30	5-11	1-3	0-0	0-1-1	2	0	1	1	0	11
11/22	Bowling Green	*	33	10-11	1-1	2-4	0-6-6	2	3	2	3	1	23
11/25	vs St Bonaventure	*	33	3-13	0-3	1-3	0-1-1	2	0	1	1	1	7
11/30	Michigan St	*	32	6-14	0-7	2-3	1-3-4	1	2	0	1	2	14
12/3	Syracuse	*	28	3-9	1-6	0-0	0-1-1	1	1	0	1	0	7
12/7	Boston	*	35	4-11	1-3	6-6	0-0-0	2	2	0	0	0	15
12/11	Marquette	*	33	4-12	2-3	2-4	2-2-4	1	1	2	0	2	12
12/18	vs Georgia	*	36	6-14	2-5	0-0	0-3-3	2	1	4	2	0	14
12/21	@ Florida St	*	32	7-11	2-3	4-4	0-3-3	0	0	2	2	0	20
12/27	Jacksonville	*	30	5-12	1-3	0-1	3-5-8	2	3	3	0	0	11
12/30	Miami	*	20	1-6	0-0	0-0	0-0-0	2	1	1	0	1	2
1/3	@ BC	*	29	6-14	3-6	1-4	0-3-3	2	2	0	1	0	16
1/7	@ UNC	*	30	4-10	1-4	1-3	1-2-3	1	3	2	2	0	10
1/10	Georgia Tech		38	6-12	2-4	2-3	1-2-3	4	3	4	1	0	16
1/14	@ Syracuse	*	27	3-10	0-3	0-0	0-0-0	4	2	0	0	0	6
1/17	Florida St	*	30	5-12	1-3	1-2	0-1-1	2	0	2	0	0	12
1/21	BC	*	26	1-5	0-3	1-2	0-1-1	3	0	0	2	0	3
1/24	@ NC St	*	37	7-14	0-2	4-4	0-7-7	1	3	3	0	0	18
1/28	Louisville	*	35	9-16	2-4	2-2	3-3-6	2	0	1	1	0	22
2/4	Wake Forest	*	31	4-9	0-1	0-1	0-3-3	3	0	0	0	0	8
2/8	@ GT		12	1-5	0-1	0-0	0-1-1	0	0	1	0	0	2
2/11	VT		23	4-10	0-3	1-1	1-3-4	2	2	0	0	0	9
2/14	@ Duke	*	33	4-13	1-3	0-0	1-1-2	2	1	2	1	0	9
2/18	@ Virginia	*	14	0-2	0-0	0-0	0-1-1	2	0	2	0	0	0
2/22	UNC		20	4-9	0-1	2-4	0-1-1	3	0	2	0	0	10
2/25	@ Wake Forest		DNP										
3/1	Pitt		DNP										
3/4	@ Clemson												

STARLING'S OVERALL CAREER STATISTICS

						, iiiiiiiiiiiiiiiiiiiiiiiiiiiiiiiiiiii														
SEASON	TEAM	GP-GS	MIN/AVG	FG-FGA	FG%	3FG-3FGA	3FG%	FT-FTA	FT%	OFF	DEF	тот	AVG	PF-FO	A	то	BLK	STL	PTS	AVG
2022-23	ND	28-24	831/29.7	125-297	.421	26-87	.299	37-58	.638	15	64	79	2.8	54-0	32	41	7	20	313	11.2
тот	AL	28-24	831/29.7	125-297	.421	26-87	.299	37-58	.638	15	64	79	2.8	54-0	32	41	7	20	313	11.2



VEN-ALLEN LUBIN

6-8 // FRESHMAN // FORWARD

ORLANDO, FL

ORLANDO CHRISTIAN PREP

SEASON BESTS

Pts: 19 (at Wake Forest, 2/25/23)
Rebs: 13 (vs St Bonaventure, 11/25/22)
FGM: 9 (at Wake Forest, 2/25/23)
13 (at Wake Forest, 2/25/23)
13 (at Wake Forest, 2/25/23)
14 (vs Youngstown St, 11/13/22)
15 (2) (2) (last vs Lipscomb, 11/18/22)
15 (vs Boston, 12/7/22)

FTA: 4 (vs Boston, 12/7/22)
Ast: 2 (vs Bowling Green, 11/22/22)
Blk: 3, 2x (last at Wake Forest, 2/25/23)
Stl: 2 (vs St Bonaventure, 11/25/22)
Min: 33 (at Wake Forest, 2/25/23)

CAREER BESTS

Pts: 19 (at Wake Forest, 2/25/23) Rebs: 13 (vs St Bonaventure, 11/25/22) FGM: 9 (at Wake Forest, 2/25/23) 13 (at Wake Forest, 2/25/23) 3FGM: 1 (vs Youngstown St, 11/13/22) 3FGA: 2, 2x (last vs Lipscomb, 11/18/22) FTM: 3 (vs Boston, 12/7/22) 4 (vs Boston, 12/7/22) 2 (vs Bowling Green, 11/22/22) 3, 2x (last at Wake Forest, 2/25/23) Stl: 2 (vs St Bonaventure, 11/25/22)

33 (at Wake Forest, 2/25/23)

<u>SEASON</u>		CAREER
8	Double-Figure Scoring	8
1	Double-Double	1

Date	Opponent	GS	MIN	FG-A	3P-A	FT-A	RB	PF	Α	TO	ST	BL	PΤ
11/10	Radford		16	3-4	0-1	0-0	1-1-2	2	1	1	0	1	6
11/13	Youngstown St		24	4-4	1-1	0-0	2-2-4	1	1	3	0	2	9
11/16	Southern Indiana		23	2-4	0-2	2-2	1-3-4	2	1	3	0	1	6
11/18	Lipscomb		13	0-3	0-2	0-0	0-3-3	0	0	1	0	0	0
11/22	Bowling Green		16	6-9	0-1	0-0	1-3-4	0	2	0	0	0	1.
11/25	vs St Bonaventure		24	5-6	0-0	0-0	3-10-13	2	0	1	2	1	1
11/30	Michigan St		15	2-5	0-0	0-1	1-3-4	2	1	1	0	0	4
12/3	Syracuse		18	4-6	0-0	2-3	4-4-8	0	1	0	0	0	1
12/7	Boston		18	3-4	0-0	3-4	1-4-5	3	0	0	1	3	9
12/11	Marquette		16	2-3	0-0	0-0	2-2-4	4	0	0	1	1	4
12/18	vs Georgia		18	1-5	0-1	0-0	2-2-4	2	0	0	0	2	2
12/21	@ Florida St		17	3-6	0-0	0-0	4-2-6	0	1	1	0	0	6
12/27	Jacksonville		16	1-4	0-0	0-0	0-3-3	1	1	0	1	1	2
12/30	Miami		19	2-4	0-0	1-2	2-0-2	2	0	2	1	2	5
1/3	@ BC		1	0-0	0-0	1-2	1-0-1	1	0	0	0	0	1
1/7	@ UNC		DNP										
1/10	Georgia Tech		DNP										
1/14	@ Syracuse		12	2-3	0-0	1-2	1-2-3	2	0	1	0	0	5
1/17	Florida St		13	0-1	0-0	1-2	1-2-3	0	0	1	0	0	1
1/21	BC		15	3-5	0-0	1-2	4-0-4	0	0	1	0	0	7
1/24	@ NC St		22	4-8	0-0	2-2	1-4-5	2	0	1	0	2	1
1/28	Louisville		DNP										
2/4	Wake Forest		DNP										
2/8	@ GT	*	22	6-7	0-0	1-2	1-6-7	4	0	1	0	1	1.
2/11	VT	*	23	5-8	0-1	1-1	3-2-5	2	1	0	0	0	1
2/14	@ Duke	*	28	4-7	0-1	2-2	4-2-6	2	0	1	1	2	1
2/18	@ Virginia	*	7	0-1	0-0	0-0	0-0-0	1	0	0	0	0	(
2/22	UNC	*	18	1-1	0-0	0-0	0-5-5	3	0	0	0	1	2
2/25	@ Wake Forest	*	33	9-13	0-1	1-1	2-6-8	2	0	1	1	3	1
3/1	Pitt		17	3-5	0-0	2-3	1-5-6	5	0	1	0	0	8
3/4	@ Clemson												

2022-23 UPDATE

- Played in 26 games, with 6 starts, averaging 17.9 minutes.
- Suffered a left ankle sprain at Boston College on Jan. 3 and missed the next 2 games. Returned at Syracuse on Jan. 14. Reinjured the same ankle at a practice and missed 2 more games because of it.
- With that said, after returning from injury at Georgia Tech on Feb. 8, Lubin started his first collegiate game and had one his best games, a then season best 13 points. He was nearly perfect from the field at 6-for-7. Also grabbed 7 rebounds. Could have had bigger numbers but was limited to just 10 min per half due to foul trouble.
- One-upped that performance with a career high 19 points at Wake Forest (2/25), where he went 9-of-13 from the field. Had a near double-double with 8 boards and tied his career high of 3 blocks.
- Averaging 9.0 points and 5.3 rebounds since returning from injury on Feb. 8.
- Recorded a season best 4 straight double-digit scoring performances from Jan. 24-Feb 14. Also has notched 5 games in double figures over the past 8 games.
- Filled in admirably at NC State (Jan. 26) for a foul-riddled Laszewski, posting 10 points, 5 boards, 2 blocks.
- ND's best offensive rebound option team best 1.7 per game.
- Knocking down 59.5 percent from the floor overall, which leads the team. That would rank in top-10 all-time for a ND freshman if the season ended today. Top spot is Harold Swanagan's .645 in 98-99.
- If you look at the stat Points+Rebounds+Assists per 40 minutes Lubin's numbers would be comparable to Laszewski's and rank 2nd on team -- 25.9 to Nate's 26.4.
- In 15 minutes of action vs BC on Jan. 21, Lubin grabbed 4 of the team's 7 offensive boards. Also supplied 7 points.
- Was subbed in for his defense with under a minute left in the Boston U game and it paid off, earning a pivotal block and rebound, then converting a free throw on the other end. He finished with nine points, 5 rebounds and a career best 3 blocks.
- First career double-double on Nov. 25 vs St. Bonaventure, posting 10 points and 13 rebounds.
- First double-digit performance against Bowling Green on Nov. 22. Lubin had 10 points at the half and finished with a career high of 12 on 6-of-9 shooting. Also dished out a career high 2 assists.
- Flashed his athletic prowess in game two vs Youngstown St on Nov. 13. Whether it was running down a Penguin player to record a big block, draining his first career three, or simply going 4-for-4 from the field

Rivals 4 Star – 63rd overall, 8th power forward // 24/7 4 Star – 114th overall, 22nd power forward, 18th state // ESPN 4 star – 75th overall, 12th power forward, 14th state

Helped lead Orlando Christian Prep to the 2020 Class 2A State Championship and was a first-team all-state selection by SourceHoops.com/Florida Association of Basketball Coaches

Ranked by Florida Hoops Report as the 10th-rated prospect in the state

Father, Lubenique and Mother, Carmee Francois, emigrated from Haiti to the United States when they were 17 years old

LUBIN'S OVERALL CAREER STATISTICS

Ī	SEASON	TEAM	GP-GS	MIN/AVG	FG-FGA	FG%	3FG-3FGA	3FG%	FT-FTA	FT%	OFF	DEF	тот	AVG	PF-FO	Α	то	BLK	STL	PTS	AVG
	2022-23	ND	26-6	465/17.9	75-126	.595	1-11	.091	21-31	.677	43	76	119	4.6	45-1	10	21	23	8	172	6.6
	TOT	AL	26-6	465/17.9	75-126	.595	1-11	.091	21-31	.677	43	76	119	4.6	45-1	10	21	23	8	172	6.6



TREY WERTZ

3

6-5 // GRADUATE // GUARD

CHARLOTTE, NC

PROVIDENCE DAY / SANTA CLARA

2022-23 UPDATE

- Played all 30 games, with 20 starts, averaging 30.6. minutes.
- Averaging 8.6 ppg and a team best 3.2 apg.
- His 1.98 assist-to-turnover ratio ranks 9th in the ACC.

Milestone Watcher: 8 threes away from 200 in his career // 17 assists away from 500 -- If he can get to both, he'd become just the 3rd Irish player to achieve 200 made threes + 500 career assists.

- Finishing the season strong Last 3 games, all in double figures, which ties his season high stretch. At least five assists in three of the last four games 18 assists total.
- Over half of his made field goals are three-pointers 51.2% in fact.
- With 13 points vs UNC (2/22), Wertz was back in double figures for the first time since FSU on Jan. 17. Wertz connected on three threes his most since Jan. 14 at Syracuse. Followed that performance with a 12-point effort at Wake Forest on Feb. 25.
- Tied his season high in made threes with four and grabbed a season best 7 rebounds at Syracuse on Jan. 14, totaling 12 points.
- Only made 2 buckets against Georgia Tech on Jan. 10 but they were the 2 most clutch of the game. Wertz hit a three in the corner which tied the game at 65-all with 53 seconds left and sent the game to overtime. Then in 0T, he hit a go-ahead three with 55 seconds left.
- Led the team in scoring vs Miami on Dec. 30 with 15 points went 3-of-5 from three.
- Tied his career high of 3 steals vs Georgia on Dec. 18.
- Got back in double figures against Boston U on Dec. 7. In fact, he recorded a stretch in the 2nd half in which he made 12 of the team's next 16 points, recording three three-pointers in that stretch.
- Season high 7 assists, plus 8 points, in Michigan St win on Nov. 30.
- Recorded 3 straight games in double figures for the first time of his Irish career (first 3 games of the season). It marked the 5th time over his collegiate career.
- Season high 20 points against Southern Indiana (11/16), including 12 in the 2nd half. It marked his 2nd highest scoring output in an Irish uniform, second to his 27 vs Purdeu back on Dec. 19, 2020.
- Wertz helped power the offense in the season-opening win over Radford. He had 10 points at the half and finished with 18. In fact, Wertz connected on three treys in a row from 8:22-6:51 in the second half.

SEASON BESTS

 Pts:
 20 (vs Southern Indiana, 11/16/22)

 Rebs:
 7, 2x (last vs Pitt, 3/1/23)

 FGM:
 7 (vs Radford, 11/10/22)

 FGA:
 14, 2x (last vs UNC, 2/22/23)

 3FGM:
 4, 2x (last at Syracuse, 1/14/23)

 3FGA:
 9, 2x (last vs Syracuse, 12/3/22)

 FTM:
 5 (vs Southern Indiana, 11/16/22)

FTA: 6 (vs Southern Indiana, 11/16/22) Ast: 7 (vs Michigan St, 11/30/22) Blk: 1, 3x (last vs Georgia Tech, 1/10/23)

Stl: 3 (vs Georgia, 12/18/22) Min: 39 (vs Lipscomb, 11/18/22)

CAREER BESTS

Pts: 33 (vs Jackson State, 11/29/18) Rebs: 9, 2x FGM: 11 (vs Miss. Valley, 12/20/19) FGA: 3FGM: 6 (vs Miss. Valley, 12/20/19)

3FGA: FTM: 11 (vs Jackson St, 11/29/18) FTA:

10, 2x

Blk: 1, 12x (last vs Georgia Tech, 1/10/23)
Stl: 3, 6x (last vs Georgia, 12/18/22)
Min: 39 (vs Lipscomb, 11/18/22)

<u>SEASON</u>		CAREER
11	Double-Figure Scoring	57
1	20+ Point Games	8
0	30+ Point Games	1

Ast:

Date	Opponent	GS	MIN	FG-A	3P-A	FT-A	RB	PF	Α	TO	ST	BL	PTS
11/10	Radford	*	36	7-9	4-5	0-0	0-3-3	2	4	2	2	0	18
11/13	Youngstown St	*	31	6-9	1-4	2-2	0-3-3	2	3	2	2	0	15
11/16	Southern Indiana	*	36	6-12	3-9	5-6	0-2-2	2	3	0	1	0	20
1/18	Lipscomb	*	39	3-9	2-7	0-1	1-1-2	2	4	2	1	0	8
11/22	Bowling Green	*	36	2-8	1-5	0-0	0-3-3	2	6	1	2	0	5
11/25	vs St Bonaventure	*	36	1-9	0-4	3-4	0-2-2	2	6	1	1	0	5
11/30	Michigan St	*	38	2-6	2-4	2-2	0-4-4	2	7	3	0	0	8
12/3	Syracuse	*	30	2-9	2-9	0-0	1-2-3	2	1	4	1	0	6
12/7	Boston	*	36	6-12	3-6	1-1	0-2-2	2	4	0	1	0	16
12/11	Marquette	*	30	2-6	2-5	1-2	0-3-3	2	3	2	0	0	7
12/18	vs Georgia	*	28	2-5	1-3	1-1	0-2-2	2	1	3	3	0	6
12/21	@ Florida St	*	30	4-9	1-2	1-2	0-2-2	2	4	2	0	0	10
12/27	Jacksonville	*	28	3-7	0-3	0-0	0-3-3	0	2	0	2	1	6
12/30	Miami	*	32	6-9	3-5	0-0	0-3-3	4	2	5	0	0	15
1/3	@ BC	*	35	2-9	2-5	0-0	0-1-1	3	2	0	0	1	6
1/7	@ UNC		29	2-6	1-3	2-2	1-2-3	1	2	1	0	0	7
1/10	Georgia Tech	*	37	2-7	2-4	0-2	0-4-4	3	3	0	1	1	6
1/14	@ Syracuse	*	38	4-9	4-8	0-0	1-6-7	1	4	1	0	0	12
1/17	Florida St	*	29	5-14	1-7	4-4	1-2-3	3	5	0	2	0	15
1/21	BC		21	0-3	0-2	0-0	0-1-1	2	3	3	0	0	0
1/24	@ NC St		18	1-2	0-1	4-4	0-3-3	0	1	5	1	0	6
1/28	Louisville		20	2-7	1-5	1-2	0-0-0	3	1	1	0	0	6
2/4	Wake Forest		30	3-6	0-1	0-0	0-2-2	0	4	1	1	0	6
2/8	@ GT		21	0-2	0-2	0-0	0-5-5	1	1	0	0	0	0
2/11	VT		18	1-2	1-2	0-0	0-1-1	1	1	1	0	0	3
2/14	@ Duke		23	1-7	0-3	0-0	1-3-4	1	2	2	0	0	2
2/18	@ Virginia		26	1-5	0-2	2-4	1-2-3	1	5	1	0	0	4
2/22	UNC		34	5-14	3-7	0-1	1-2-3	1	3	0	0	0	13
2/25	@ Wake Forest	*	38	3-10	2-5	4-4	0-6-6	3	5	3	1	0	12
3/1	Pitt	*	36	2-7	2-6	8-8	0-7-7	4	5	3	1	0	14
3/4	@ Clemson												

WERTZ'S OVERALL CAREER STATISTICS

SEASON	TEAM	GP-GS	MIN/AVG	FG-FGA	FG%	3FG-3FGA	3FG%	FT-FTA	FT%	OFF	DEF	тот	AVG	PF-FO	Α	то	BLK	STL	PTS	AVG
2018-19	SCU	31-29	1012/32.7	134-301	.445	39-123	.317	72-95	.758	12	79	91	2.9	93-6	146	118	3	28	379	12.2
2019-20	SCU	31-29	883/28.5	131-268	.489	50-125	.400	56-74	.757	12	95	107	3.5	85-0	122	78	4	28	368	11.9
2020-21	ND	21-14	553/26.3	59-146	.404	33-77	.429	23-28	.821	4	52	56	2.7	37-0	49	36	2	8	174	8.3
2021-22	ND	34-0	641/18.8	47-122	.385	26-66	.394	17-21	.810	2	58	60	1.8	47-1	69	33	0	13	137	4.0
2022-23	ND	30-20	919/30.6	86-229	.376	44-134	.328	41-52	.788	8	82	90	3.0	56-0	97	49	3	23	257	8.6
TOTAL F	OR ND	85-34	2113/24.9	192-497	.386	103-277	.372	81-101	.802	14	192	206	2.4	140-1	215	118	5	44	568	6.7
тот	AL	147-92	4008/27.3	457-1066	.429	192-525	.366	209-270	.774	38	366	404	2.7	318-7	483	314	12	100	1315	8.9



ALEX WADE

SEASON BESTS

6-0 // SOPHOMORE // GUARD

SAN DIEGO, CA

CATHEDRAL CATHOLIC

Pts: Rebs: FGM: FGA: 3FGM: 3FGA:	1 (vs Southern Indiana, 11/16/22)	Pts: Rebs: FGM: FGA: 3FGM: 3FGA:	1 (vs Southern Indiana, 11/16/22)
FTM: FTA: Ast: Blk: Stl: Min:	1 (vs Southern Indiana, 11/16/22) 3 (vs Southern Indiana, 11/16/22)	FTM: FTA: Ast: Blk: Stl: Min:	1 (vs Southern Indiana, 11/16/22) 3 (vs Southern Indiana, 11/16/22)

CAREER BESTS

<u>SEASON</u>		<u>CAREER</u>
0	Double-Figure Scoring	0

0				Doubl	e-Figure	Scoring							0
		202	22-23	GAM	E-BY-	GAME	STATI	STIC	:S				
Date	Opponent	GS	MIN	FG-A	3P-A	FT-A	RB	PF	Α	ТО	ST	BL	PTS
11/10	Radford		DNP										
11/13	Youngstown St		DNP										
11/16	Southern Indiana		1	0-0	0-0	1-3	0-0-0	0	0	1	0	0	1
11/18	Lipscomb		DNP										
11/22	Bowling Green		DNP										
11/25	vs St Bonaventure		DNP										

11/10	Radford	DNP										
11/13	Youngstown St	DNP										
11/16	Southern Indiana	1	0-0	0-0	1-3	0-0-0	0	0	1	0	0	1
11/18	Lipscomb	DNP										
11/22	Bowling Green	DNP										
11/25	vs St Bonaventure	DNP										
11/30	Michigan St	DNP										
12/3	Syracuse	DNP										
12/7	Boston	DNP										
12/11	Marquette	DNP										
12/18	vs Georgia	DNP										
12/21	@ Florida St	DNP										
12/27	Jacksonville	2	0-1	0-0	0-0	0-0-0	0	0	0	0	0	0
12/30	Miami	DNP										
1/3	@ BC	DNP										
1/7	@ UNC	DNP										
1/10	Georgia Tech	DNP										
1/14	@ Syracuse	DNP										
1/17	Florida St	DNP										
1/21	BC	DNP										
1/24	@ NC St	DNP										
1/28	Louisville	DNP										
2/4	Wake Forest	1	0-0	0-0	0-0	0-0-0	0	0	0	0	0	0
2/8	@ GT	DNP										
2/11	VT	DNP										
2/14	@ Duke	DNP										
2/18	@ Virginia	DNP										

2022-23 UPDATE

- Seen action in 3 games this season.
- Played in the final minute of the Southern Indiana win (11/16). Registered his first collegiate point via the free-throw line.

HIGH SCHOOL:

- The 2021 Western League Player of the Year, competing in a truncated senior season due to the COVID-19 pandemic. Previous winners of the award include Norman Powell, Bookie Ellis and Chibuzo Agbo.
- Finished his career as the all-time leader in assists in Cathedral Catholic history and top-five all-time in San Diego County, eventually scoring over 1,000 points in his career.
- Helped lead Central Catholic to a 68-59 victory over St. Augustine to claim the team's third consecutive Western League Championship (2019, 2020, 2021).
- Scored 12 points with 15 assists in his final game for Cathedral Catholic.
- Also hit a game-winning free-throw line jumper to defeat Mission Hills 56-54 on April 20, 2021.
- Served as a four-year varsity captain and started all four seasons at Cathedral Catholic.
- Played for Dream Vision on the AAU circuit, helping the team claim an AAU Division 1 National Championship.
- · Also helped Dream Vision finish in the top gold division at the 17-under Adidas Gauntlet.
- A member of the San Diego Select, which captured the 2016 AAU Division I National Championship.

WADE'S OVERALL CAREER STATISTICS

2/25

3/1

@ Wake Forest

Pitt @ Clemson

				Field G	ioals	3-Poir	nt	F-Thr	ows	Re	ebou	unds							Sco	ring
SEASON	TEAM	GP-GS	MIN/AVG	FG-FGA	FG%	3FG-3FGA	3FG%	FT-FTA	FT%	OFF D	EF 1	TOT A	١VG	PF-FO	Α	то	BLK	STL	PTS	AVG
2022-23	ND	4-0	4/1.1	0-1	.000	0-0	.000	1-3	.333	0	0	0	0.0	0-0	0	1	0	0	1	0.3
TOTA	AL .	4-0	4/1.1	0-1	.000	0-0	.000	1-3	.333	0	0	0 (0.0	0-0	0	1	0	0	1	0.3



CORMAC RYAN

5

6-5 // GRADUATE // GUARD

NEW YORK, NY

MILTON ACADEMY / STANFORD

SEASON BESTS

ts: 23 (vs Michigan St, 11/30/22) Pts: ebs: 9 (vs Miami, 12/30/22) Rebs: 5M: 8 (vs Michigan St, 11/30/22) FGM:

FGA: 18 (vs UNC, 2/22/23)
3FGM: 6 (vs Michigan St, 11/30/22)
3FGA: 9, 2x (last vs Pitt, 3/1/23)
FTM: 7 (vs Southern Indiana, 11/16/22)
FTA: 8 (vs Southern Indiana, 11/16/22)

8 (vs Louisville, 1/28/23)

Ast:

k: 2, 3x (last at Duke, 2/14/23) l: 4, 2x (last at Wake Forest, 2/25/23) in: 40, 2x (last vs Georgia Tech, 1/10/23) CAREER BESTS

Pts: 29 (vs Alabama, 3/18/22) Rebs: 10 (vs Georgia Tech, 2/26/22)

GM: 10, 2x

3FGM: 7 (vs Alabama, 3/18/22) 3FGA:

FTM: 8 (vs Virginia Tech, 3/10/22)

8 (vs Louisville, 1/28/23) 3 (vs Western Michigan, 12/20/21) 4, 2x (last at Wake Forest, 2/25/23)

SEASON		CAREER
19	Double-Figure Scoring	55
3	20+ Point Games	6

11/16 11/18 11/22 11/25 11/30 12/3	Opponent Radford Youngstown St Southern Indiana Lipscomb Bowling Green vs St Bonaventure Michigan St	* * * * * *	38 30 29 38	4-9 3-7 2-7	3P-A 0-5 1-3	2-2	3-3-6	3	2	3	1	0	1
11/22 11/25 11/30 12/3	Southern Indiana Lipscomb Bowling Green vs St Bonaventure	* *	29 38	2-7	1-3								
11/18 11/22 11/25 11/30 12/3	Lipscomb Bowling Green vs St Bonaventure	*	38			6-6	1-2-3	3	2	1	2	0	1.
11/25 11/30 12/3	Bowling Green vs St Bonaventure	*			2-3	7-8	0-5-5	3	3	2	0	0	1.
11/30 12/3	vs St Bonaventure		20	3-9	1-5	0-0	2-1-3	1	4	1	3	1	7
12/3		*	39	3-9	0-4	2-2	0-6-6	2	1	0	0	1	8
11/30 12/3	Michigan St		34	4-8	1-3	0-0	1-3-4	3	0	3	0	0	9
		*	40	8-11	6-7	1-2	0-3-3	3	0	2	0	0	23
	Syracuse	*	35	5-11	4-8	0-0	0-3-3	0	3	2	1	1	14
12/7	Boston	*	31	6-7	4-4	5-6	2-3-5	4	3	1	4	1	21
12/11	Marquette	*	26	2-5	1-4	2-2	0-3-3	3	2	1	0	0	7
12/18	vs Georgia	*	33	5-9	3-5	2-3	1-5-6	1	4	2	1	0	1.5
12/21	@ Florida St	*	38	6-13	3-6	2-3	0-6-6	1	2	1	0	0	13
12/27	Jacksonville	*	32	2-9	1-6	1-1	0-0-0	2	1	1	1	0	6
12/30	Miami	*	35	2-10	2-8	2-2	0-9-9	2	5	1	0	1	8
1/3	@ BC	*	34	5-11	1-6	0-0	2-3-5	0	0	1	1	0	1
1/7	@ UNC	*	28	3-12	2-5	0-0	1-5-6	2	2	2	1	1	8
1/10	Georgia Tech	*	40	5-12	1-4	0-0	1-1-2	1	3	1	2	2	1
1/14	@ Syracuse	*	26	1-6	1-5	0-0	0-2-2	4	3	0	1	2	3
1/17	Florida St	*	31	2-7	0-4	2-4	2-4-6	3	2	1	2	0	6
1/21	BC	*	29	4-10	3-7	2-4	1-2-3	1	4	3	3	0	13
1/24	@ NC St	*	37	6-8	5-6	2-2	0-4-4	4	2	1	0	0	19
1/28	Louisville	*	35	4-8	2-5	1-1	0-4-4	3	8	1	3	0	1
2/4	Wake Forest	*	30	5-13	0-3	2-3	1-0-1	3	2	3	2	0	1.
2/8	@ GT	*	34	3-13	1-6	6-6	1-4-5	1	3	0	0	0	13
2/11	VT	*	37	6-10	5-9	0-0	0-2-2	2	3	2	0	0	17
2/14	@ Duke	*	34	2-8	2-6	1-2	0-4-4	1	2	0	1	2	7
2/18	@ Virginia	*	35	3-7	2-6	0-0	0-2-2	1	2	0	2	0	8
2/22	UNC	*	38	6-18	2-8	0-0	2-5-7	2	3	3	2	0	14
2/25	@ Wake Forest	*	36	4-12	1-7	3-5	0-4-4	5	2	1	4	1	12
3/1	Pitt	*	37	6-17	2-9	6-6	1-3-4	3	4	1	1	0	20

2022-23 UPDATE

Honors

- · 2022-23 Team Captain, 3x Team Captain
- Two-Time ACC Academic Honor Roll
- Started all 30 games, averaging 33.9 minutes.
- Averaging a career best 11.9 ppg.
- Ryan is 73 points away from 1,000 in his ND career. Overall in his career he crossed the 1,000 point mark in the Boston College game on Jan. 21. Now sits at 1,136.
- Crossed the 200 career three-pointer milestone at Duke on Feb. 14. Now has 208.
- 9 double-digit scoring games over the last 11 games. Included a career best 6 straight games in double figures which ended at Duke on Feb. 14.
- Earned his 3rd 20-point game of the season in ND's upset win over #25 Pitt 6th of his career. Ryan put the exclamation point on the 88-81 win with a dunk with 14 seconds left in the game.
- Averaging 15.3 ppg over the last 3 games.
- · ACC rankings: 15th in steals (1.3)
- Dished out a career best 8 assists against Louisville on Jan. 28.
- Vocal leader of the team -- Down 7 with 2:30 to play against Georgia Tech on Jan. 10, Ryan led the huddle with the team that inspired the comeback. "C-Mac's huddle," said Brey. "Coach didn't need to say anything. The guys react to him. He was unbelievable. Cormac wants it so bad. He's invested so much."

"Cormac kind of lit a fire under us and I think that certainly helped," Goodwin said. "He just kind of got into us. It happens. That's what a veteran leader should do. I think we responded well and I think we responded how we should have."

- Shots weren't falling against Miami on Dec. 30, but got it done in other areas with season highs in rebounds (9) and assists (5).
- Led the team in scoring with 21 points in the win over Boston U on Dec. 7 converted 5 critical free throws with under three min remaining.
- Scoremac unleased on Michigan St (Nov. 30) Had one of the best halves of basketball you could ask for going 5-for-5 from deep, 7-for-8 overall, to score 20 of the team's 42 halftime points. Ryan finished 6-for-6 from deep to tally a season high 23 points.
- Scored 10 points in the 79-76 season-opening win over Radford and delivered on the game-winning basket. Down one with 9.5 seconds on the clock, Ryan drove the lane and converted.

RYAN'S OVERALL CAREER STATISTICS

								- OIIICE EIC		1										
SEASON	TEAM	GP-GS	MIN/AVG	FG-FGA	FG%	3FG-3FGA	3FG%	FT-FTA	FT%	OFF	DEF	TOT	AVG	PF-FO	Α	TO	BLK	STL	PTS	AVG
2018-19	Stan	24-17	685/28.5	66-198	.333	49-155	.316	28-38	.737	8	75	83	3.5	60-0	45	38	4	24	209	8.7
2020-21	ND	25-16	737/29.5	84-217	.387	43-125	.344	37-45	.822	22	89	111	4.4	47-0	63	42	9	26	248	9.9
2021-22	ND	35-22	1048/30.0	108-238	.454	57-140	.407	50-62	.806	24	143	167	4.8	68-0	65	38	7	31	323	9.2
2022-23	ND	30-30	1018/33.9	120-296	.405	59-167	.353	57-70	.814	22	101	123	4.1	67-1	77	41	13	38	356	11.9
TOTAL F	OR ND	90-68	2803/31.1	312-751	.415	159-432	.368	144-177	.814	68	333	401	4.5	182-1	205	121	29	95	927	10.3
TOTA	AL	114-85	3488/30.6	378-949	.398	208-587	.354	172-215	.800	76	408	484	4.2	242-1	250	159	33	119	1136	10.0



MARCUS HAMMOND

6-4 // GRADUATE // GUARD

QUEENS, NY

CARDOZO / NIAGARA

2022-23 UPDATE

- Was poised to be the starting PG but sprained his MCL during preseason. Made his Irish debut for the ACC opener on Dec. 3 vs Syracuse. Was able to remove the knee brace for Dec. 18 game vs Georgia.
- Played in 22 games, with 12 starts, averaging 24.5 minutes. Started the last 10 games he's played.
- Averaging 11.4 ppg over the last 12 games (137 points) aka since Jan. 14.
- Missed the Wake Forest game on Feb. 25 due to a toe injury sustained at the end of UNC game.
- Went thru Senior Day festivities on March 1 vs #25 Pitt then had his best game of the season, co-leading the team in scoring with 20 points. Hammond sunk 4-of-6 from three and drained 8-of-11 overall.
- Irish ended 1st half vs UNC (2/22) on a 17-4 scoring run in which Hammond scored all 9 of his points.
- Scored 6 of his 10 points in the final 9 minutes of the Virginia game on Feb. 18.
- Led team in scoring in back-to-back games: Syracuse + BC, Jan. 14-17 --> had back-to-back games with a season high in made threes (4+5).
- First double-double of the season, and 5th of his career, with 11 points and 10 rebounds at NC State.
- Tied his career high in made three-pointers with five, leading the team with 19 points vs FSU on Jan. 17.
- Hammond knocked down 4 threes to register 18 points at Syracuse on Jan. 14. He led the team in scoring and even flashed his fast-break prowess with a couple great drives in the 2nd half.
- The Hammond breakout game was Dec. 27 vs Jacksonville when he poured in a team best 15 points in the win. He shot 6-of-11 from the field and 3-of-7 from deep. "That was Marcus Hammond," said Coach Brey. "He's a scorer. He's really gifted. I think he was thinking too much. He's really gifted. Man, he's played a lot of basketball and I'm thrilled for him. He deserved that."
- Scored 10 of his 12 points in the 2nd half vs Miami, which included a four-point play which made it a one-possession game with 12 min remaining.
- Tallied 6 points and 3 assists in his debut vs Syracuse, which included what could have been the game-winning go-ahead and-one basket with less than 30 seconds left.

Career Honors

Three-time All-Metro Atlantic Athletic Conference selection (two-time First Team selection)

At Niagara Last Season

2021-22 (Senior)

Eighth player in NU history to earn all-conference honors three or more times. Was a First-Team selection in 2021-22 // Led the Purple Eagles in scoring, averaging 18.1 ppg — also ranked second in the MAAC // Surpassed 1,000 career points in Niagara's 70-59 win over Colgate on Nov. 29. He finished his senior season with 1,422 career points

SEASON BESTS

20 (vs Pitt, 3/1/23) Pts: 10 (at NC State, 1/24/23) 8 (vs Pitt, 3/1/23) Rehs: 17 (vs FSU, 1/17/23) 5 (vs FSU, 1/17/23) FGA: 3FGM:

5, 3x (last vs FSU, 1/17/23) 3FGM: 12 (vs FSU, 1/17/23) 3FGA: 3FGA: 12 (vs FSU, 1/17/23) FTM: 3 (at NC State, 1/24/23) FTM: 9, 2x FTA: 5 (at NC State, 1/24/23) FTA:

Ast: 4, 2x (last vs Virginia Tech, 2/11/23) Ast: 8, 2x Blk: 1, 5x (last vs UNC, 2/22/23) Blk: 1, 18x Stl: 1, 8x (last vs UNC, 2/22/23) Stl: 37 (at NC State, 1/24/23) Min: 40

<u>SEASON</u>		CAREER
9	Double-Figure Scoring	76
1	20-Point Games	26
0		1
1	Double-Figure Rebounding	6
	Double-Doubles	

CAREER BESTS

22, 2x

Pts:

Rehs: FGM:

FGA:

36 (at Quinnipiac, 1/10/20)

12 (vs Monmouth, 2/16/20) 14 (at Quinnipiac, 1/10/20)

Date	Opponent	GS	MIN	FG-A	3P-A	FT-A	RB	PF	Α	TO	ST	BL	PTS
11/10	Radford		DNP										
11/13	Youngstown St		DNP										
11/16	Southern Indiana		DNP										
11/18	Lipscomb		DNP										
11/22	Bowling Green		DNP										
11/25	vs St Bonaventure		DNP										
11/30	Michigan St		DNP										
12/3	Syracuse		19	2-6	1-4	1-1	0-2-2	1	3	0	0	1	6
12/7	Boston		16	1-4	0-0	0-0	0-1-1	0	1	2	1	0	2
12/11	Marquette		24	3-5	2-3	0-0	1-3-4	2	3	1	0	0	8
12/18	vs Georgia		14	1-3	0-0	0-0	0-2-2	2	0	3	0	1	2
12/21	@ Florida St		12	2-5	1-3	0-0	0-1-1	1	1	1	0	0	5
12/27	Jacksonville		24	6-11	3-7	0-1	0-3-3	1	3	0	1	1	15
12/30	Miami		28	4-8	2-5	2-2	1-1-2	1	0	2	0	0	12
1/3	@ BC		22	2-5	1-2	0-0	1-2-3	3	1	1	1	0	5
1/7	@ UNC	*	25	2-8	2-4	1-4	0-0-0	1	3	1	1	0	7
1/10	Georgia Tech	*	20	2-6	2-5	1-1	0-0-0	1	0	2	0	1	7
1/14	@ Syracuse		23	6-10	4-7	2-2	0-1-1	2	3	0	0	0	18
1/17	Florida St		30	7-17	5-12	0-0	0-2-2	2	1	0	1	0	19
1/21	BC	*	32	2-6	1-4	2-4	1-2-3	3	1	1	1	0	7
1/24	@ NC St	*	37	4-7	0-1	3-5	4-6-10	3	4	1	0	0	11
1/28	Louisville	*	30	3-6	2-4	0-0	0-2-2	1	0	0	1	0	8
2/4	Wake Forest	*	28	4-12	1-3	1-1	0-5-5	3	0	0	1	1	10
2/8	@ GT	*	29	4-9	2-6	0-0	0-4-4	1	2	1	0	0	10
2/11	VT	*	26	4-8	1-4	0-0	0-0-0	4	4	1	0	0	9
2/14	@ Duke	*	23	3-9	0-3	0-0	0-4-4	1	0	0	0	0	6
2/18	@ Virginia	*	29	4-6	0-1	2-2	0-5-5	2	2	2	0	0	10
2/22	UNC	*	17	3-5	1-2	2-2	0-1-1	1	0	2	1	1	9
2/25	@ Wake Forest		DNP										
3/1	Pitt	*	34	8-11	4-6	0-0	0-1-1	4	3	1	0	0	20
3/4	@ Clemson												

HAMMOND'S OVERALL CAREER STATISTICS

SEASON	TEAM	GP-GS	MIN/AVG	FG-FGA	FG%	3FG-3FGA	3FG%	FT-FTA	FT%	OFF	DEF	TOT	AVG	PF-FO	Α	то	BLK	STL	PTS	AVG
2018-19	Niag	32-4	623/19.5	59-123	.480	36-69	.522	32-38	.842	15	50	65	2.0	42-1	43	25	4	13	186	5.8
2019-20	Niag	32-32	992/31.0	166-377	.440	74-174	.425	53-66	.803	15	132	147	4.6	48-0	92	49	4	33	459	14.3
2020-21	Niag	20-20	692/34.6	83-247	.336	35-120	.292	52-68	.765	10	106	116	5.8	38-0	60	36	0	21	253	12.7
2021-22	Niag	29-29	988/34.1	174-405	.430	68-184	.370	108-130	.831	21	116	137	4.7	58-1	84	64	8	24	524	18.1
2022-23	ND	22-12	540/24.5	77-167	.461	35-86	.407	17-25	.680	8	48	56	2.5	40-0	35	22	6	9	206	9.4
TOTAL F	OR ND	22-12	540/24.5	77-167	.461	35-86	.407	17-25	.680	8	48	56	2.5	40-0	35	22	6	9	206	9.4
TOT	AL	135-97	3835/28.4	559-1319	.424	248-633	.392	262-327	.801	69	452	521	3.9	226-2	314	196	22	100	1628	12.1



TONY SANDERS JR.

6-7 // JUNIOR // GUARD

MIAMI, FL

GULLIVER PREP

SEASON BESTS CAREER BESTS 6 (vs UNC, 3/10/21) 3 (vs UNC, 3/10/21) Pts: Rebs: 1 (vs Wake Forest, 2/4/23) Rehs: FGM: FGM: FGA: FGA: 3FGM: 3FGM: 2 (vs UNC, 3/10/21) 3FGA: 3FGA: FTM: FTM: 3 (vs Pitt, 3/5/22) FTA: 2 (vs Wake Forest, 2/4/23) FTA: Ast: Ast: Blk: Blk: 1 (vs UNC, 3/10/21) 1 (vs Virginia Tech, 1/27/21) Stl: Stl: 15 (vs Ohio St, 12/8/20) Min: 2, 2x (last at UNC, 1/7/23)

SEASON		CAREER
0	Double-Figure Scoring	0

2022-23 UPDATE

- Suffered an ankle injury and missed the first couple weeks of the season. Returned to full practices before the Marquette game.
- Saw his first action of the season in the final 2 minutes of the Jacksonville win on Dec. 27.
- Seen time in 3 games this season.

2021-22

Played six games averaging 2.7 minutes off the bench

Connected on a career high three free-throws against Pittsburgh on March 5

Also tallied three points via a trey in the Duke matchup on Jan. 31.

2020-21

Gave the Irish a spark off the bench against No. 20/19 Virginia Tech, getting a put-back score, grabbing two rebounds and getting his first career steal in 11 minutes of action.

After a focused effort in practice leading up to his first game back in his hometown of Miami, earned a start against the Hurricanes (1/24/21), playing the first 4:03 of the game and grabbing a rebound.

Played a key role off of Notre Dame's limited bench in the 2020 home opener with Detroit Mercy (12/6/20), connecting on his first two career field goals, a three pointer in the first half and a baseline jumper in the

HIGH SCHOOL

The No. 198 ranked prospect by 247Sports in the class of 2020.

Played for head coach Gary DeCesare at Gulliver Prep.

Averaged 20.6 points and 7.2 rebounds per game as a senior at Gulliver Prep and finished his career with 1,966 points and over 500 rebounds.

Helped lead Gulliver Prep to three Class 4A District 16 championships.

Competed for Game Elite on the AAU circuit.

Earned a nomination for the McDonald's All-America game during his senior season.

11/10	Opponent	G2 MIIN	FG-A	3P-A	FI-A	RB	PF	Α	10	<u> 51</u>	RL	PTS
,	Radford	DNP										
11/13	Youngstown St	DNP										
11/16	Southern Indiana	DNP										
11/18	Lipscomb	DNP										
11/22	Bowling Green	DNP										
11/25	vs St Bonaventure	DNP										
11/30	Michigan St	DNP										
12/3	Syracuse	DNP										
12/7	Boston	DNP										
12/11	Marquette	DNP										
12/18	vs Georgia	DNP										
12/21	@ Florida St	DNP										
12/27	Jacksonville	2	0-0	0-0	0-0	0-0-0	0	0	1	0	0	0
12/30	Miami	DNP										
1/3	@ BC	DNP										
1/7	@ UNC	2	0-0	0-0	0-0	0-0-0	0	0	0	0	0	0
1/10	Georgia Tech	DNP										
1/14	@ Syracuse	DNP										
1/17	Florida St	DNP										
1/21	BC	DNP										
1/24	@ NC St	DNP										
1/28	Louisville	DNP										
2/4	Wake Forest	1	0-0	0-0	0-2	1-0-1	0	0	0	0	0	0
2/8	@ GT	DNP										
2/11	VT	DNP										
2/14	@ Duke	DNP										
2/18	@ Virginia	DNP										
2/22	UNC	DNP										
2/25	@ Wake Forest	DNP										
3/1	Pitt	DNP										
3/4	@ Clemson											

SANDERS JR OVERALL CAREER STATISTICS

SEASON	TEAM	GP-GS	MIN/AVG	FG-FGA	FG%	3FG-3FGA	3FG%	FT-FTA	FT%	OFF	DEF	тот	AVG	PF-FO	Α	ΤO	BLK	STL	PTS	AVG
2020-21	ND	15-1	80/5.3	6-16	.375	3-6	.500	0-0	.000	5	4	9	0.6	9-0	0	7	1	1	15	1.0
2021-22	ND	6-0	16/2.7	1-3	.333	1-3	.333	3-4	.750	0	1	1	0.2	0-0	0	0	0	0	6	1.0
2022-23	ND	4-0	4/1.1	0-0	.000	0-0	.000	0-2	.000	1	0	1	0.3	0-0	0	1	0	0	0	0.0
TOT	AL	25-1	100/4.0	7-19	.368	4-9	.444	3-6	.500	6	5	11	0.4	9-0	0	8	1	1	21	8.0



DOM CAMPBELL 13

6-9 // FRESHMAN // FORWARD

SCARBOROUGH, ME

PHILLIPS EXETER ACADEMY

SEASOI	N BESTS	CAREE	R BESTS
Pts:	3 (at UNC, 1/7/23)	Pts:	3 (at UNC, 1/7/23)
Rebs:	3 (vs Georgia Tech, 1/10/23)	Rebs:	3 (vs Georgia Tech, 1/10/23)
FGM:	1, 2x (last vs Louisville, 1/28/23)	FGM:	1, 2x (last vs Louisville, 1/28/23)
FGA:	3, 2x (last vs Georgia Tech, 1/10/23)	FGA:	3, 2x (last vs Georgia Tech, 1/10/23)
3FGM:	-	3FGM:	-
3FGA:		3FGA:	
FTM:	1, 2x (last at UNC, 1/7/23)	FTM:	1, 2x (last at UNC, 1/7/23)
FTA:	2, 2x (last at UNC, 1/7/23)	FTA:	2, 2x (last at UNC, 1/7/23)
Ast:	1 (vs Southern Indiana, 11/16/22)	Ast:	1 (vs Southern Indiana, 11/16/22)
Blk:	1 (vs Marquette, 12/11/22)	Blk:	1 (vs Marquette, 12/11/22)
Stl:		Stl:	
Min:	7 (at UNC, 1/7/23)	Min:	7 (at UNC, 1/7/23)

<u>SEASON</u>		<u>CAREER</u>
0	Double-Figure Scoring	0
0	Double-Figure Rebounding	0

Date	Opponent	GS MIN	FG-A	3P-A	FT-A	RB	PF	Α	TO	ST	BL	PT
11/10	Radford	DNP										
11/13	Youngstown St	DNP										
11/16	Southern Indiana	3	0-0	0-0	0-0	0-0-0	0	1	0	0	0	0
11/18	Lipscomb	DNP										
11/22	Bowling Green	1	0-0	0-0	1-2	0-0-0	0	0	0	0	0	1
11/25	vs St Bonaventure	DNP										
11/30	Michigan St	DNP										
12/3	Syracuse	DNP										
12/7	Boston	DNP										
12/11	Marquette	1	0-0	0-0	0-0	0-1-1	0	0	0	0	1	(
12/18	vs Georgia	3	0-1	0-0	0-0	0-0-0	1	0	0	0	0	(
12/21	@ Florida St	DNP										
12/27	Jacksonville	2	0-0	0-0	0-0	0-2-2	0	0	0	0	0	(
12/30	Miami	4	0-0	0-0	0-0	1-0-1	2	0	0	0	0	(
1/3	@ BC	DNP										
1/7	@ UNC	7	1-3	0-0	1-2	1-1-2	5	0	0	0	0	3
1/10	Georgia Tech	4	0-3	0-0	0-0	2-1-3	0	0	0	0	0	(
1/14	@ Syracuse	DNP										
1/17	Florida St	DNP										
1/21	BC	DNP										
1/24	@ NC St	DNP										
1/28	Louisville	4	1-2	0-0	0-0	0-1-1	0	0	0	0	0	2
2/4	Wake Forest	DNP										
2/8	@ GT	DNP										
2/11	VT	DNP										
2/14	@ Duke	DNP										
2/18	@ Virginia	DNP										
2/22	UNC	DNP										
2/25	@ Wake Forest	DNP										
3/1	Pitt	DNP										
3/4	@ Clemson											

2022-23 UPDATE:

- Played in 9 games, averaging 3.2 minutes off the bench.
- On Feb. 3, team doc ruled Dom out for a couple of weeks due to an inflammed achilles.
- Saw his first minutes against Southern Indiana on Nov. 16, dishing out his first collegiate assist.
- Scored his first collegiate point against Bowling Green on Nov. 22.
- Was able to grab 2 boards in just 2 minutes of play vs Jacksonville on Dec. 27.
- Inserted in the 2nd half at North Carolina (Jan. 7) and gave the Irish a physical presence they had been lacking. Recorded 3 points and 2 rebounds before fouling out.
- A game later vs Georgia Tech on Jan. 10, Campbell grabbed a season high 3 boards.
- Scored a tough basket down low in the paint against Louisville on Jan. 28.

Prep

Rivals 4 Star – 96th overall, 11th power forward

24/7 4 star - 120th overall, 17th power forward, 2nd state

Played three years at The Wynflete School in Portland, Maine, before enrolling at Phillips Exeter Academy in New Hampshire to repeat his junior year. Phillips Exeter did not compete in 2020-21 due to the coronavirus pandemic

Garnered accolades on the AAU circuit in the summer of 2021 as a member of the Middlesex Magic, earning second team honors on The Circuit awards by averaging 17.3 points and 9.0 rebounds during the event

Middlesex Magic, coached by Michael Crotty, also featured former Irish captain and NBA Champion Pat Connaughton and current senior guard Cormac Ryan

The third player from Maine to sign with the Irish under Mike Brey (Chris Markwood, Tom Knight)

CAMPBELL'S OVERALL CAREER STATISTICS

SEASON TEAM	GP-GS	MIN/AVG	FG-FGA	FG%	3FG-3FGA	3FG%	FT-FTA	FT%	OFF [DEF	TOT A	١VG	PF-FO	Α	то	BLK	STL	PTS A	١VG
2022-23 ND	9-0	29/3.2	2-9	.222	0-0	.000	2-4	.500	4	6	10	1.1	8-1	1	0	1	0	6	0.7
TOTAL	9-0	29/3.2	2-9	.222	0-0	.000	2-4	.500	4	6	10	1.1	8-1	1	0	1	0	6 (0.7



NATE LASZEWSKI

14

6-10 // GRADUATE // FORWARD

JUPITER, FL

NORTHFIELD MOUNT HERMAN

SEASON BESTS

 Pts:
 33 (vs Virginia Tech, 2/11/23)

 Rebs:
 12 (vs Radford, 11/10/22)

 FGM:
 12 (vs Virginia Tech, 2/11/23)

 FGA:
 17 (vs Virginia Tech, 2/11/23)

3FGM: 7 (vs BC, 1/21/23) 3FGA: 9, 3x (last vs Virginia Tech, 2/11/23)

FTM: 12 (vs Radford, 11/10/22)
FTA: 15 (vs Radford, 11/10/22)
Ast: 3, 7x (last vs Louisville, 1/28/23)
Blk: 2, 3x (last at Florida St, 12/21/22)
Stl: 2, 2x (last vs Wake Forest, 2/4/23)

42 (vs Georgia Tech, 1/10/23)

CAREER BESTS

Pts: 33 (vs Virginia Tech, 2/11/23)
Rebs: 16 (vs High Point, 11/16/21)
FGM: 12 (vs Virginia Tech, 2/11/23)
FGA: 17 (vs Virginia Tech, 2/11/23)
3FGM: 7, 2x (last vs BC, 1/21/23)

3FGM: 3FGA:

FTM: 12 (vs Radford, 11/10/22) FTA: 15 (vs Radford, 11/10/22) Ast: 3, 10x (last vs Louisville, 1/28/23)

Blk: 3, 2x Stl: 3, 3x Min:

<u>SEASON</u>		CAREER
19	Double-Figure Scoring	72
	Double-Figure Rebounding	
	Double-Doubles	
6	20-Point Games	12

Date	Opponent	GS	MIN	FG-A	3P-A	FT-A	RB	PF	Α	TO	ST	BL	РТ
11/10	Radford	*	39	7-11	2-5	12-15	0-12-12	3	3	0	0	0	28
11/13	Youngstown St	*	38	5-8	1-1	3-3	1-9-10	2	0	2	0	1	14
11/16	Southern Indiana	*	34	6-10	2-4	4-5	0-10-10	3	1	1	0	2	18
11/18	Lipscomb	*	40	5-11	2-5	4-4	2-7-9	0	2	1	0	2	16
11/22	Bowling Green	*	38	6-10	4-6	6-6	0-3-3	0	3	1	0	0	22
11/25	vs St Bonaventure	*	37	3-7	0-3	5-6	2-6-8	3	0	3	0	0	11
11/30	Michigan St	*	39	4-9	1-4	0-0	1-7-8	2	2	0	1	0	9
12/3	Syracuse	*	34	1-6	0-2	0-0	1-6-7	1	3	2	1	1	2
12/7	Boston	*	26	4-5	0-1	1-1	0-9-9	2	2	2	0	0	9
12/11	Marquette	*	33	7-15	3-7	3-4	3-4-7	1	0	0	0	0	20
12/18	vs Georgia	*	34	7-10	4-7	2-2	0-4-4	3	2	1	1	1	20
12/21	@ Florida St	*	34	5-7	2-4	0-0	0-6-6	4	2	0	0	2	12
12/27	Jacksonville	*	32	2-5	0-3	1-1	0-7-7	1	0	2	0	1	5
12/30	Miami	*	32	3-8	2-5	1-1	2-7-9	2	1	1	0	0	9
1/3	@ BC	*	35	2-7	0-5	2-2	0-6-6	4	3	3	1	0	6
1/7	@ UNC	*	34	7-10	1-1	2-3	2-6-8	2	0	1	0	0	17
1/10	Georgia Tech	*	42	4-8	1-4	5-6	0-7-7	3	1	2	2	1	14
1/14	@ Syracuse	*	36	5-8	3-5	1-1	2-8-10	4	3	0	0	1	14
1/17	Florida St	*	27	2-5	1-3	2-2	0-3-3	4	1	0	0	0	7
1/21	BC	*	39	8-11	7-9	6-6	0-7-7	3	3	2	0	1	29
1/24	@ NC St	*	19	2-7	1-6	2-4	1-3-4	4	0	2	0	0	7
1/28	Louisville	*	36	5-9	3-4	4-5	0-5-5	2	3	0	0	0	17
2/4	Wake Forest	*	35	7-15	2-9	2-2	2-5-7	1	1	0	2	0	18
2/8	@ GT	*	38	5-10	2-4	4-4	2-0-2	4	1	3	0	1	16
2/11	VT	*	36	12-17	6-9	3-4	1-7-8	2	0	0	1	1	33
2/14	@ Duke	*	26	1-4	1-2	2-2	1-7-8	5	0	4	1	1	5
2/18	@ Virginia	*	36	6-14	2-7	4-4	1-7-8	0	2	0	0	1	18
2/22	UNC	*	33	1-5	0-3	2-2	0-9-9	4	1	1	1	1	4
2/25	@ Wake Forest	*	35	2-7	1-4	3-4	0-6-6	2	0	3	1	1	8
3/1	Pitt	*	34	4-7	1-4	5-6	1-7-8	2	1	0	0	3	14
3/4	@ Clemson												

2022-23 UPDATE

Career Honors

- 2022-23 Team Captain, 2x Team Captain
- ACC Player of the Week (Nov. 15, 2022)
- 2021-22 All-ACC Academic Team
- 2021 NABC District II All-District Team
- 2020-21 All-ACC Honorable Mention
- Started all 30 games, averaging 34.3 minutes.
- Crossed over the 1500 career point mark at Duke on Feb. 14. Ranks 17th all-time in program history 6th in Brey-Era.
- Averaging a career best 14.1 ppg and a team best 7.2 rpg.
- Entered the year with six 20-point scoring games has 6 on the season.
- ACC individual rankings Laszewski ranks 9th in rebounds (7.2), 2nd in FT% (.867), 5th in defensive rebounds (6.3).
- Dropped a career high 33 points on 12-of-17 shooting, including a 6-for-9 mark from three-point range against Virginia Tech on Feb. 11. He also grabbed a team best eight rebounds. It marked the first Irish 30-point performance since Matt Farrell dropped 37 points at Boston College on Feb. 17, 2018. The 33 points also lands him in a tie for 15th place in Brey-Era single-game point totals. Also became the 12th different ACC player this season to record 30 or more points in a single game.
- Last 6 home games 115 points (19.2 ppg), 44 rebounds, 37-of-64 FG, 19-of-38 3PT.
- Averaged 14.6 ppg in the month of February team best.
- 3 threes away from achieving a new career best for a single season. He's 18 threes away from 250 in his career.
- Was hitting threes all over the court on Jan. 21 vs BC. He tied his career high with 7 to record a career high of 29 points.
- Got his 4th double-double and first since Nov. 16 with 14 points and 10 rebounds at Syracuse on Jan. 14.
- Laszewski was clutch in the 73-72 overtime win over Georgia Tech on Jan. 10. With 23 seconds left down one, he stepped up to the free-throw line and hit both to give the Irish the lead and eventual victory.
- Scored a team high 17 points on 7-of-10 shooting at UNC on Jan. 7. After playing them again on Feb. 22 at home, he now has 90 points (15.0 ppg) against the Tar Heels in his 6 last games against them.
- Recorded 3 straight double-doubles to start the year and was one rebound shy against Lipscomb for making it 4-for-4.
- ACC Player of the Week (Nov. 15) after averaging 21 points and 11 rebounds in back-to-back wins over Radford and Youngstown St. Lazewski recorded back-to-back double-doubles.
- Powered the Irish to a season-opening victory over Radford with 28 points. He scored the first nine points of the game. Also scored 10 of the team's last 15 points. Nate also achieved a double-double with 12 rebounds.

LASZEWSKI'S OVERALL CAREER STATISTICS

					نط	HOVE MOTO		WILL PAIN	רר זו יודי	IMIIO	TIUU									
SEASON	TEAM	GP-GS	MIN/AVG	FG-FGA	FG%	3FG-3FGA	3FG%	FT-FTA	FT%	OFF	DEF	TOT	AVG	PF-FO	Α	TO	BLK	STL	PTS	AVG
2018-19	ND	33-7	626/19.0	74-189	.392	44-130	.338	36-50	.720	45	83	128	3.9	55-0	7	18	12	7	228	6.9
2019-20	ND	32-1	670/21.0	80-195	.410	40-129	.310	38-52	.731	24	124	148	4.6	44-0	16	19	10	7	238	7.4
2020-21	ND	26-25	811/31.2	119-202	.589	36-83	.434	71-100	.710	33	157	190	7.3	54-1	21	29	15	14	345	13.3
2021-22	ND	34-25	985/29.0	109-212	.514	57-125	.456	40-47	.851	24	198	222	6.5	72-0	26	37	18	17	315	9.3
2022-23	ND	30-30	1028/34.3	138-266	.519	55-137	.401	91-105	.867	25	190	215	7.2	73-1	41	37	22	12	422	14.1
тоти	AL	155-88	4119/26.6	520-1064	.489	232-604	.384	276-354	.780	151	752	903	5.8	298-2	111	140	77	57	1548	10.0



J.R. 20

6-7 // SOPHOMORE // GUARD

SOUTH BEND, IN

ST. JOSEPH

SEASON BESTS	CAREER BESTS
Pts:	Pts: 4 (vs Georgia Tech, 2/26/22)
Rebs:	Rebs: 1 (vs Pitt, 3/5/22)
FGM:	FGM: 2 (vs Georgia Tech, 2/26/22)
FGA:	FGA:
3FGM:	3FGM: 1 (vs Pitt, 3/5/22)
3FGA:	3FGA:
FTM:	FTM:
FTA:	FTA:
Ast:	Ast:
Blk:	Blk: 1 (vs Duke, 1/31/22)
Stl:	Stl: 1, 3x
Min:	Min: 5, 2x

SEASON		CAREER
0	Double-Figure Scoring	0

2022-23 UPDATE

• Redshirting the 2022-23 season

2021-22

Played in seven games for the Irish, averaging 3.3 minutes off the bench.

Scored in four games, including a season high four points against Georgia Tech on Feb. 26.

Tallied his first collegiate three-pointer against Pittsburgh on March 5.

HIGH SCHOOL

2021 McDonald's All-America Game Nominee // 2021 Northern Indiana Conference Most Valuable Player // 2021 Associated Press Second Team All-State // 2021 Indiana All-Star Selection // 2020 IndyStar Third Team All-State // 2020 IndyStar Indiana Junior All-Star Team // 2020 Indiana Basketball Coaches Association // Subway "Supreme 15" Underclass Team // 2020 Northern Indiana Conference First-Team

Finished his career as the all-time leading scorer in St. Joseph High School and St. Joseph County history with 1,996 points, surpassing former St. Joseph stand out Chris Quinn (1993) who went on to play at Evansville.

Ended up fifth in Indiana Mr. Basketball voting in 2021.

Averaged 28.3 points, 7.7 rebonds, 3.5 assists and 2.4 steals as a senior (2020-21), leading St. Joseph High School to its first Indiana 3A Regional Title since 1993.

Broke St. Joseph's single-season scoring record of 648 points that stood for 49 years.

An ESPN.com four-star prospect, ranked 81st nationally, 25th small forward, 22nd in the region and fifth in the state.

Played for Mike Adams and the Indiana Elite on the AAU circuit.

Played for Mark Johnson at St. Joseph High School.

Joins classmate Blake Wesley as the first Northern Indiana Conference players to sign to play at Notre Dame since Demetrius Jackson (Marian) and Austin Torres (Penn) in 2012.

First St. Joseph basketball player on the Notre Dame roster since Pete Miller, who joined the Irish in 1993 as a walk on and eventually earned a scholarship and served as team captain his senior season.

KONIECZNY'S OVERALL CAREER STATISTICS

SEASON TEAM	GP-GS	MIN/AVG	FG-FGA	FG%	3FG-3FGA	3FG%	FT-FTA	FT%	OFF	DEF	тот	AVG	PF-FO	A	ТΟ	BLK	STL	PTS	AVG
2021-22 ND	7-0	23/3.3	5-6	.833	1-1	1.000	0-0	.000	0	1	1	0.1	4-0	1	2	1	3	11	1.6
TOTAL	7-0	23/3.3	5-6	.833	1-1	1.000	0-0	.000	0	1	1	0.1	4-0	1	2	1	3	11	1.6



DANE **GOODWIN**

6-6 // GRADUATE // GUARD

UPPER ARLINGTON, OH

UPPER ARLINGTON

2022-23 UPDATE

lonors

- 2022-23 Team Captain, 2x Team Captain
- 2022 All-ACC Third Team
- 2022 NABC All-District 2 Second Team
- 2021-22 ACC Co-Player of the Week (12/27/21)
- Started all 30 games, averaging 35.7 minutes.
- Played in his 142nd game against North Carolina on Jan. 7 breaking the all-time program record previously held by Rex Pfleuger. Now at 156 - played in every game since arriving to campus.
- Man possessed at Duke on Feb. 14. Goodwin scored 17 straight points for the Irish in the 2nd half from 12:35-4:29. He finished with a season high 25 points. He shot 11-of-13 from the field.
- 10 straight games in double figures from Dec. 27-Jan. 28. He amassed 131 points in that span, averaging 13.1 ppg. It marked the 2nd time of his collegiate career reaching a double-digit scoring streak mark - his career best is 20 from the 21-22 season.
- Loved the month of February -- Starting in 2021 (so over the last 3 seasons), Goodwin averaged 12.1 ppg in the month of February. He scored 112 points over 8 games in 2021. Then 81 points in 7 games in 2022. And 74 points in 2023.
- Last 8 road games averaging 14.1 ppg (113 points).
- Notched his 2nd double-double of the year with 10 points, 10 rebounds, vs Louisville on Jan. 28. He is now up to 6 in his career.
- Tied his career high of 4 steals to go with his 13 points vs BC on Jan. 21. He now has amassed 96 points in his last 6 games against Boston College (16.0 ppg). The first game vs BC earlier this season, Goodwin managed to score a team best 16 points.
- Season high 6 assists to go with his 15 points at Syracuse on Jan. 14.
- Team high 19 points and career best 12 rebounds in ACC win over Georgia Tech on Jan. 10. Goodwin connected on a big three in the overtime period.
- Carried the Irish to a 66-65 victory over Lipscomb, hitting the go-ahead three and game-winner with 14 seconds left. Goodwin tied his career high in made three-pointers, converting 6-of-8 from deep. He finished with 24 points on 9-of-13 shooting.
- Led the Irish in scoring with a 20-point performance in the 88-81 win over Youngstown St on Nov. 13. It was the 9th 20-point scoring effort of his career.

SEASON BESTS

25 (at Duke, 2/14/23) Pts: 12 (vs Georgia Tech, 1/10/23) Rehs: FGM: 11 (at Duke, 2/14/23) FGA:

16 (vs Louisville, 1/28/23) 3FGM: 6 (vs Lipscomb, 11/18/22) 3FGA: 9 (at Syracuse, 1/14/23) 6, 2x (last vs Georgia Tech, 1/10/23) FTM:

FTA: 7 (vs Georgia Tech, 1/10/23) Ast: 6 (at Syracuse, 1/14/23) 2, 2x (last vs Boston, 12/7/22)

Stl: 4 (vs BC, 1/21/23) 42 (vs Georgia Tech, 1/10/23)

CAREER BESTS

FTM:

Stl:

Pts: 27, 2x 12 (vs Georgia Tech, 1/10/23) Rehs: FGM:

11 (at Duke, 2/14/23) FGA: 6, 2x (last vs Lipscomb, 11/18/22) 3FGM: 3FGA:

11 (vs Bellarmine, 12/23/20)

FTA: 6 (at Syracuse, 1/14/23) 2, 2x (last vs Boston, 12/7/22) 4, 2x (last vs BC, 1/21/23) 42, 2x (last vs Georgia Tech, 1/10/23)

<u>SEASON</u>		CAREER
20	Double-Figure Scoring	93
2	Double-Figure Rebounding	6
	Double-Doubles	
3	20-Point Games	11

Date	Opponent	GS	MIN	FG-A	3P-A	FT-A	RB	PF	Α	TO	ST	BL	PTS
11/10	Radford	*	39	1-8	0-2	6-6	1-4-5	3	1	1	0	0	8
11/13	Youngstown St	*	38	9-14	1-2	1-1	1-6-7	1	3	3	0	0	20
11/16	Southern Indiana	*	34	5-7	2-4	2-2	1-2-3	2	2	1	1	0	14
11/18	Lipscomb	*	40	9-13	6-8	0-0	0-5-5	1	1	1	0	0	24
11/22	Bowling Green	*	38	4-9	1-3	2-2	0-6-6	2	1	0	2	2	11
11/25	vs St Bonaventure	*	34	3-12	1-4	2-2	1-1-2	0	0	0	1	0	9
11/30	Michigan St	*	36	5-9	2-4	0-0	0-5-5	2	1	0	0	1	12
12/3	Syracuse	*	36	6-13	3-4	1-1	4-5-9	1	3	0	0	0	16
12/7	Boston	*	37	2-10	1-3	4-6	0-5-5	3	1	1	1	2	9
12/11	Marquette	*	37	3-8	0-2	0-0	0-2-2	3	4	2	0	0	6
12/18	vs Georgia	*	34	1-7	1-2	0-0	1-2-3	5	4	2	0	0	3
12/21	@ Florida St	*	37	1-4	0-1	0-0	0-3-3	1	2	0	0	0	2
12/27	Jacksonville	*	30	5-12	2-5	0-0	1-1-2	1	3	0	2	0	12
12/30	Miami	*	30	7-11	0-1	0-0	1-1-2	0	2	4	1	0	14
1/3	@ BC	*	35	6-12	3-5	1-2	2-4-6	2	2	0	1	0	16
1/7	@ UNC	*	37	5-10	0-1	0-0	0-7-7	3	1	0	0	0	10
1/10	Georgia Tech	*	42	6-11	1-3	6-7	2-10-12	2	2	3	1	1	19
1/14	@ Syracuse	*	39	6-13	3-9	0-0	1-1-2	2	6	1	2	0	15
1/17	Florida St	*	38	5-11	1-3	0-0	4-4-8	4	1	0	2	0	11
1/21	BC	*	37	5-13	1-6	2-4	1-4-5	2	2	2	4	0	13
1/24	@ NC St	*	30	4-8	3-5	0-0	0-5-5	4	1	2	0	0	11
1/28	Louisville	*	39	5-16	0-6	0-0	4-6-10	2	4	0	0	0	10
2/4	Wake Forest	*	29	2-12	1-4	1-1	3-4-7	1	3	0	0	1	6
2/8	@ GT	*	38	4-9	3-5	3-3	1-6-7	1	4	1	3	0	14
2/11	VT	*	29	2-6	0-2	1-1	0-4-4	3	3	1	0	0	5
2/14	@ Duke		34	11-13	2-3	1-2	0-4-4	0	1	0	2	0	25
2/18	@ Virginia		36	5-13	2-7	0-0	0-4-4	4	0	1	2	0	12
2/22	UNC	*	37	3-6	1-2	0-0	1-2-3	1	2	1	0	0	7
2/25	@ Wake Forest	*	39	2-9	1-3	0-0	3-3-6	3	2	1	0	1	5
3/1	Pitt	*	32	3-6	1-2	5-6	1-4-5	5	1	2	2	0	12
3/4	@ Clemson												

GOODWIN'S OVERALL CAREER STATISTICS

						300D WIIW 0	OVE	1111 0111(111	311 0 11	111011										
SEASON	TEAM	GP-GS	MIN/AVG	FG-FGA	FG%	3FG-3FGA	3FG%	FT-FTA	FT%	OFF	DEF	TOT	AVG	PF-FO	Α	то	BLK	STL	PTS	AVG
2018-19	ND	33-9	813/24.6	70-186	.376	24-70	.343	47-61	.770	39	68	107	3.2	38-0	36	27	5	14	211	6.4
2019-20	ND	32-2	837/26.2	125-289	.433	52-138	.377	45-54	.833	27	96	123	3.8	37-0	42	26	5	13	347	10.8
2020-21	ND	26-19	867/33.4	110-255	.431	38-108	.352	50-58	.862	21	113	134	5.2	32-0	43	26	5	13	308	11.8
2021-22	ND	35-34	1170/33.4	177-351	.504	70-153	.458	51-62	.823	32	133	165	4.7	58-0	44	35	3	22	475	13.6
2022-23	ND	30-28	1071/35.7	135-305	.443	43-111	.387	38-46	.826	34	120	154	5.1	64-2	63	30	8	27	351	11.7
тот	AL	156-92	4758/30.5	617-1386	.445	227-580	.391	231-281	.822	153	530	683	4.4	229-2	228	144	26	89	1692	10.8



ROBBY CARMODY

6-3 // GRADUATE // GUARD

MARS, PA

MARS AREA

2022-23 UPDATE

- 2020 ACC Academic Honor Roll
- Played in 4 games this season.
- Played the final minute of the Southern Indiana win on Nov. 16. Then saw action in the final 2 minutes of both the Jacksonville win on Dec. 27 and the UNC game on Jan. 7.
- Hasn't scored since Dec. 4, 2019 and was oh so close on two occassions against #25 Pitt on March 1. Carmody missed twice from the line and then had a layup at the final buzzer that was waved off.

Carmody has battled back from numerous injuries over his Irish career. Below is a timeline:

2018-19

An MRI conducted on December 14, 2018, revealed a partial labrum tear in his left shoulder that required season-ending surgery.

2019-20

Underwent successful surgery on Monday, December 9, 2019, on his left ACL

2020-21

Had a set back in his recovery from ACL surgery, suffering a broken knee cap in his surgically repaired knee in September. Underwent surgery to repair the fracture on September 23, 2020. Did not compete during the 2020-21 season.

2021-22

Made his first appearance in a game in over two years, checking in for the final six seconds of the victory over Pittsburgh (3/5/22). Continuing to rehab from his knee injuries, he still wasn't cleared for full basketball participation.

SEASON BESTS

3FGA:

FTM:

FTA:

Ast:

CAREER BESTS 13 (vs Robert Morris, 11/9/19) Pts: Pts: 4 (vs UIC, 11/6/18) Rebs: 1 (vs Pitt, 3/1/23) Rehs: 4 (vs Robert Morris, 11/9/19) FGM: FGM: FGA: 1 (vs Southern Indiana, 11/16/22) FGA: 3FGM: 3FGM: 1 (vs Radford, 11/14/18)

FTM: 2 (vs Pitt, 3/1/23) FTA:

2 (vs Howard, 11/12/19) Ast: 1 (vs Robert Morris, 11/9/19) Blk: Blk: 1 (at UNC, 1/7/23) 4 (at UNC, 11/6/19) Stl: Stl: Min: 3 (at Wake Forest, 2/25/23) 22 (vs Howard, 11/12/19)

SEASON CAREER . Double-Figure Scoring..

3FGA:

Date	Opponent	GS		FG-A	3P-A	FT-A	RB	PF	Α	TO	ST	BL	PTS
11/10	Radford		DNP										
11/13	Youngstown St		DNP										
11/16	Southern Indiana		1	0-1	0-0	0-0	0-0-0	0	0	0	0	0	0
11/18	Lipscomb		DNP										
11/22	Bowling Green		DNP										
11/25	vs St Bonaventure		DNP										
11/30	Michigan St		DNP										
12/3	Syracuse		DNP										
12/7	Boston		DNP										
12/11	Marquette		DNP										
12/18	vs Georgia		DNP										
12/21	@ Florida St		DNP										
12/27	Jacksonville		2	0-0	0-0	0-0	0-0-0	0	0	0	0	0	0
12/30	Miami		DNP										
1/3	@ BC		DNP										
1/7	@ UNC		2	0-0	0-0	0-0	0-0-0	0	0	0	1	0	0
1/10	Georgia Tech		DNP										
1/14	@ Syracuse		DNP										
1/17	Florida St		DNP										
1/21	BC		DNP										
1/24	@ NC St		DNP										
1/28	Louisville		DNP										
2/4	Wake Forest		DNP										
2/8	@ GT		DNP										
2/11	VT		DNP										
2/14	@ Duke		DNP										
2/18	@ Virginia		DNP										
2/22	UNC		DNP										
2/25	@ Wake Forest		3	0-0	0-0	0-0	0-0-0	3	0	0	0	0	0
3/1	Pitt		5	0-0	0-0	0-2	0-1-1	1	0	1	0	0	0
3/4	@ Clemson												

CARMODY'S OVERALL CAREER STATISTICS

						PAIGMODIO	O V LICE		LI(U 171	11011	-0									
SEASON	TEAM	GP-GS	MIN/AVG	FG-FGA	FG%	3FG-3FGA	3FG%	FT-FTA	FT%	OFF	DEF	TOT	AVG	PF-FO	A	то	BLK	STL	PTS	AVG
2018-19	ND	9-2	89/9.9	11-34	.324	1-11	.091	10-13	.769	9	6	15	1.7	11-0	2	11	1	4	33	3.7
2019-20	ND	7-0	96/13.8	13-26	.500	0-6	.000	12-17	.706	2	9	11	1.6	14-0	4	6	1	6	38	5.4
2021-22	ND	1-0	0/0.1	0-0	.000	0-0	.000	0-0	.000	0	0	0	0.0	0-0	0	0	0	0	0	0.0
2022-23	ND	5-0	13/2.6	0-1	.000	0-0	.000	0-2	.000	0	1	1	0.2	4-0	0	1	0	1	0	0.0
TOTA	AL	22-2	198/9.0	24-61	.393	1-17	.059	22-32	.688	11	16	27	1.2	29-0	6	18	2	11	71	3.2



MATT ZONA

6-9 // JUNIOR // FORWARD

BLAUVELT, NY

BERGEN CATHOLIC

2022-23 UPDATE

- Played 18 games, averaging 5.7 minutes off the bench.
- Has seen a bigger role since Wake Forest game on Feb. 4.
- Grabbed a career best 6 rebounds while knocking down a three at #7 Virginia on Feb. 18. It was the first three of his collegiate career.
- Played a season high 16 minutes and recorded 4 points and 4 rebounds against Wake on Feb. 4.
- Saw his first minutes of the 2022-23 season against Youngstown St on Nov. 13. Recorded an assist in two minutes of action.
- Recorded his first block and rebound of the season in three minutes of action vs Southern Indiana (11/16).
- In the final 2 minutes of the Jacksonville win on Dec. 27, Zona got an O-board and putback for 2 points.
- Scored in 3 straight games from Dec. 27-Jan. 7, going 3-for-4.

2021-22

Played in eight games, averaging 2.3 minutes off the bench.

Scored a season-high three points against Western Michigan on Dec. 20.

Also tallied points against Duke on Jan. 31 and Pittsburgh on March 5.

Reeled in a season-high four rebounds vs Georgia Tech on Feb. 26.

2020-21

Focused effort in practice leading up to the game at Miami (1/24/21) earned him his first career start, pulling down two rebounds in the game's first four minutes.

Scored his first career field goal in the second half against No. 22/20 Ohio State (12/8/20), putting back an offensive rebound.

Made his Notre Dame debut at No. 13/12 Michigan State (11/28/20), hitting a free throw, blocking a shot and recording a steal in six minutes of action.

HIGH SCHOOL

The 64th-ranked center and 15th-ranked player in New Jersey by 247Sports // The 2019-20 North Jersey Basketball Player of the Year after leading Bergen Catholic to a 22-7 record, scoring 14.8 points per game with 11.4 rebounds and 2.5 blocks // Finished his career at Bergen Catholic by logging 1,237 points, second-most all-time in the boys basketball program // Named the New Jersey Scholar-Athlete of the Year in 2020 // Earned first-team all-Bergen County honors in 2018, 2019 and 2020 // Competed for NJ Shoreshots on the AAU circuit.

SEASON BESTS

4 (vs Wake Forest, 2/4/23) Pts: Rebs: 6 (at Virginia, 2/18/23) FGM: 2 (vs Wake Forest, 2/4/23) FGA: 4 (vs Wake Forest, 2/4/23) 3FGM: 1 (at Virginia, 2/18/23) 3FGA: 3 (at Virginia, 2/18/23)

FTM: FTA:

Ast: 1, 2x (last vs UNC, 2/22/23) 1, 2x (last at Wake Forest, 2/25/23) Stl: 1 (at Georgia Tech, 2/8/23) 16, 3x (last at Wake Forest, 2/25/23) **CAREER BESTS**

Pts:

4 (vs Wake Forest, 2/4/23) 6 (at Virginia, 2/18/23) FGM: 2 (vs Wake Forest, 2/4/23) FGA: 4 (vs Wake Forest, 2/4/23) 3FGM: 1 (at Virginia, 2/18/23) 3FGA: 3 (at Virginia, 2/18/23) FTM: 2 (vs Duke, 1/31/22)

1, 4x (last vs UNC, 2/22/23) 1, 7x (last at Wake Forest, 2/25/23) 1, 3x (last at Georgia Tech, 2/8/23)

18 (at UNC, 1/2/21)

<u>SEASON</u>		CAREER
0	Double-Figure Scoring	0
0	Double-Figure Rebounds	0
	,	

11/16 Southern Indiana 3 0-0 0-0 0-0 0-1-1 0 0 1 0 1 11/18 Lipscomb DNP 11/22 Bowling Green DNP 11/25 vs St Bonaventure DNP 11/30 Michigan St DNP 12/3 Syracuse DNP 12/7 Boston DNP	A 3P-A FT-A RB PF A TO ST BL PT	\	3P-A	FG-A	MIN		Date
11/16							
11/18 Lipscomb DNP DNP							
11/22 Bowling Green DNP 11/35 vs St Bonaventure DNP 11/36 Michigan St DNP 12/37 Boston DNP 12/11 Marquette 2 0-1 0-1 0-0 0-0-0 0 0 0 0 0 0 0 0 12/11 Marquette 2 0-1 0-1 0-0 0-0-0 0 0 0 0 0 0 0 0 12/12 @Florida St DNP 12/27 Jacksonville 2 1-1 0-0 0-0 1-0-1 0 0 0 0 0 0 0 12/21 @Florida St DNP 1/33 @ BC 10 1-2 0-0 0-0 0-1-1 2 0 0 0 0 0 0 1/7 @ UNC 6 1-1 0-0 0-0 0-0 1 0 1 0 1 0 0 0 1/10 Georgia Tech 3 0-0 0-0 0-0 0-0 1 0 1 0 1 0 0 0 1/14 @ Syracuse DNP 1/17 Florida St 2 0-0 0-0 0-0 0-1-1 0 0 0 0 0 0 1/18 @ NC 5 DNP 1/24 @ NC 5 DNP 2/4 Wake Forest 16 2-4 0-0 0-0 0-0 1-0-1 3 0 0 0 0 0 2/8 @ GT 6 0-1 0-0 0-0 0-0 1-0-1 3 0 0 0 0 0 2/14 @ Duke DNP 2/18 @ Virginia 16 1-3 1-3 0-0 1-5-6 1 0 1 0 0 0 2/18 @ Virginia 16 1-3 1-3 0-0 1-5-6 1 0 1 0 1 0 0 2/12 UNC 5 0-0 0-0 0-0 1-0-1 1 1 0 0 0	0-0 0-0 0-1-1 0 0 1 0 1 0		0-0	0-0	-		
11/25 vs St Bonaventure DNP 11/30 Michigan St DNP 12/3 Syracuse DNP 12/7 Boston DNP 12/11 Marquette 2 0-1 0-1 0-0 0-0-0 0 </td <td></td> <td></td> <td></td> <td></td> <td></td> <td></td> <td></td>							
11/30 Michigan St Syracuse DNP							
12/3 Syracuse DNP							
12/7 Boston DNP						,	
12/11 Marquette							
12/18 vs Georgia 2 0-0 0-0 0-0 0-0-0 0 0 0 0 0 0 0 0 0 0 0 0 0 0 0 0 0 0 0 0 0 0 0 0 0 0 0 0 0 0 0 0 0 0 0 0 0 0 0 0 0 0 0 0 0 0 0 0 0 0 0 0 0 0 0 0 <td< td=""><td></td><td></td><td></td><td></td><td></td><td></td><td></td></td<>							
12/21 @ Florida St DNP 12/27 Jacksonville 2 1-1 0-0 0-0 1-0-1 0 0 0 0 0 0 0 12/30 Miami DNP 1/3 @ BC 10 1-2 0-0 0-0 0-1-1 2 0 0 0 0 0 1/7 @ UNC 6 1-1 0-0 0-0 0-0-0 1 0 1 0 1 0 0 1/10 Georgia Tech 3 0-0 0-0 0-0 0-0-0 1 0 1 0 0 0 1/14 @ Syracuse DNP 1/17 Florida St 2 0-0 0-0 0-0 0-1-1 0 0 0 0 0 0 1/21 BC 1 0-0 0-0 0-0 0-1-1 0 0 0 0 0 0 1/21 BC 1 0-0 0-0 0-0 0-1-1 0 0 0 0 0 0 1/24 @ NC St DNP 1/28 Louisville DNP 2/4 Wake Forest 16 2-4 0-0 0-0 2-2-4 1 0 0 0 0 0 2/8 @ GT 6 0-1 0-0 0-0 0-0 0-0 2 0 0 1 0 2/11 VT 8 0-1 0-0 0-0 1-0-1 3 0 0 0 0 2/14 @ Duke DNP 2/14 @ Duke DNP 2/18 @ Virginia 16 1-3 1-3 0-0 1-5-6 1 0 1 0 0 0 2/18 @ Virginia 16 1-3 1-3 0-0 1-5-6 1 0 1 0 0 0 2/22 UNC 5 0-0 0-0 0-0 1-0-1 1 1 0 0 0							
12/27 Jacksonville 2 1-1 0-0 0-0 1-0-1 0 </td <td>0-0 0-0 0-0-0 0 0 0 0 0 0</td> <td></td> <td>0-0</td> <td>0-0</td> <td>_</td> <td></td> <td></td>	0-0 0-0 0-0-0 0 0 0 0 0 0		0-0	0-0	_		
12/30 Miami DNP 1/3 @ BC 10 1-2 0-0 0-0 0-1 2 0 0 0 0 0 0 1/7 @ UNC 6 1-1 0-0 0-0 0-0-0 1 0 1 0 0 0 1/10 Georgia Tech 3 0-0 0-0 0-0 0-0-0 1 0 1 0 0 0 1/114 @ Syracuse DNP 1/17 Florida St 2 0-0 0-0 0-0 0-1 0 0 0 0 0 0 0 1/1/21 BC 1 0-0 0-0 0-0 0-1 1 0 0 0 0 0 0 1/24 @ NC St DNP 1/28 Louisville DNP 2/4 Wake Forest 16 2-4 0-0 0-0 2-2-4 1 0 0 0 0 0 2/8 @ GT 6 0-1 0-0 0-0 0-0 2-2-4 1 0 0 0 0 0 2/11 VT 8 0-1 0-0 0-0 1-0-1 3 0 0 0 0 2/14 @ Duke DNP 2/14 @ Duke DNP 2/18 @ Virginia 16 1-3 1-3 0-0 1-5-6 1 0 1 0 0 0 2/12 UNC 5 0-0 0-0 0-0 1-0-1 1 1 0 0 0							
1/3 @ BC 10 1-2 0-0 0-0 0-1-1 2 0 0 0 0 1/7 @ UNC 6 1-1 0-0 0-0 0-0-0 1 0 1 0 0 0 1/10 Georgia Tech 3 0-0 0-0 0-0 0-0-0 1 0 1 0 0 0 1/14 @ Syracuse DNP 1/17 Florida St 2 0-0 0-0 0-0 0-1-1 0 0 0 0 0 0 1/21 BC 1 0-0 0-0 0-0 0-1-1 0 </td <td>0-0 0-0 1-0-1 0 0 0 0 0 2</td> <td></td> <td>0-0</td> <td>1-1</td> <td>_</td> <td></td> <td></td>	0-0 0-0 1-0-1 0 0 0 0 0 2		0-0	1-1	_		
1/7 @ UNC 6 1-1 0-0 0-0 0-0-0 1 0 1 0 0 0 0-0-0 1 0 1 0 0 0 0 0-0-0 1 0 1 0 <td></td> <td></td> <td></td> <td></td> <td></td> <td></td> <td></td>							
1/10 Georgia Tech 3 0-0 0-0 0-0 0-0-0 1 0 1 0 0 0 0 1/14 @ Syracuse DNP 1/17 Florida St 2 0-0 0-0 0-0 0-1-1 0 0 0 0 0 1/21 BC 1 0-0 0-0 0-0 0-1-1 0 0 0 0 0 1/24 @ NC St DNP 1/28 Louisville DNP 2/4 Wake Forest 16 2-4 0-0 0-0 2-2-4 1 0 0 0 0 0 2/11 VT 8 0-1 0-0 0-0 0-0-0 2 2-2-4 1 0 0 0 0 2/11 VT 8 0-1 0-0 0-0 1-0-1 3 0 0 0 0 2/14 @ Duke DNP 2/18 @ Virginia 16 1-3 1-3 0-0 1-5-6 1 0 1 0 0 2/12 UNC 5 0-0 0-0 0-0 1-0-1 1 1 0 <						~	
1/14 @ Syracuse DNP 1/17 Florida St 2 0-0 0-0 0-0 0-1-1 0 0 0 0 0 0 1/21 BC 1 0-0 0-0 0-0 0-1-1 0 0 0 0 0 0 1/24 @ NC St DNP 1/28 Louisville DNP 2/4 Wake Forest 16 2-4 0-0 0-0 2-2-4 1 0 0 0 0 0 2/8 @ GT 6 0-1 0-0 0-0 0-0-0 2 0 0 1 0 2/11 VT 8 0-1 0-0 0-0 1-0-1 3 0 0 0 0 2/14 @ Duke DNP 2/18 @ Virginia 16 1-3 1-3 0-0 1-5-6 1 0 1 0 0 0 2/12 @ Virginia 16 1-3 1-3 0-0 1-5-6 1 0 1 0 0 0							
1/17 Florida St 2 0-0 0-0 0-0 0-1-1 0 0 0 0 0 0 1/21 BC 1 0-0 0-0 0-0 0-1-1 0 0 0 0 0 0 0 0 0 0	0-0 0-0 0-0-0 1 0 1 0 0		0-0	0-0	-		
1/21 BC 1 0-0 0-0 0-0 0-1-1 0 <td></td> <td></td> <td></td> <td></td> <td></td> <td></td> <td></td>							
1/24 @ NC St DNP 1/28 Louisville DNP 2/4 Wake Forest 16 2-4 0-0 0-0 2-2-4 1 0 0 0 0 1 0 2/8 @ GT 6 0-1 0-0 0-0 0-0 2 0 0 1 0 2/11 VT 8 0-1 0-0 0-0 1-0-1 3 0 0 0 0 2/14 @ Duke DNP 2/18 @ Virginia 16 1-3 1-3 0-0 1-5-6 1 0 1 0 0 2/22 UNC 5 0-0 0-0 0-0 1-0-1 1 1 0 0 0							
1/28 Louisville DNP 2/4 Wake Forest 16 2-4 0-0 0-0 2-2-4 1 0 0 0 0 0 2 0 0 1 0	0-0 0-0 0-1-1 0 0 0 0 0 0		0-0	0-0			
2/4 Wake Forest 16 2-4 0-0 0-0 2-2-4 1 0 0 0 0 2/8 @ GT 6 0-1 0-0 0-0 0-0-0 2 0 0 1 0 2/11 VT 8 0-1 0-0 0-0 1-0-1 3 0 0 0 0 2/14 @ Duke DNP 2/18 @ Virginia 16 1-3 1-3 0-0 1-5-6 1 0 1 0 0 2/22 UNC 5 0-0 0-0 0-0 1-0-1 1 1 0 0						~	
2/8 @ GT 6 0-1 0-0 0-0 0-0-0 2 0 0 1 0 2/11 VT 8 0-1 0-0 0-0 1-0-1 3 0 0 0 0 2/14 @ Duke DNP 2/18 @ Virginia 16 1-3 1-3 0-0 1-5-6 1 0 1 0 0 2/22 UNC 5 0-0 0-0 0-0 1-0-1 1 1 0 0							
2/11 VT 8 0-1 0-0 0-0 1-0-1 3 0 0 0 0 2/14 @ Duke DNP 2/18 @ Virginia 16 1-3 1-3 0-0 1-5-6 1 0 1 0 0 2/22 UNC 5 0-0 0-0 0-0 1-0-1 1 1 0 0							
2/14 @ Duke DNP 2/18 @ Virginia 16 1-3 1-3 0-0 1-5-6 1 0 1 0 0 2/22 UNC 5 0-0 0-0 0-0 1-0-1 1 1 0 0					-		
2/18 @ Virginia 16 1-3 1-3 0-0 1-5-6 1 0 1 0 0 2/22 UNC 5 0-0 0-0 0-0 1-0-1 1 1 0 0 0	0-0 0-0 1-0-1 3 0 0 0 0 0		0-0	0-1	-		
2/22 UNC 5 0-0 0-0 0-0 1-0-1 1 1 0 0 0						~	
2/25 @ Wake Forest 16 1-2 0-0 0-0 0-2-2 3 0 1 0 1					-		
	0-0 0-0 0-0-0 1 0 0 0 0		0-0	0-0	5		
3/4 @ Clemson						@ Clemson	3/4

ZONA'S OVERALL CAREER STATISTICS

SEASON	TEAM	GP-GS	MIN/AVG	FG-FGA	FG%	3FG-3FGA	3FG%	FT-FTA	FT%	OFF	DEF	тот	AVG	PF-FO	Α	то	BLK	STL	PTS	AVG
2020-21	ND	15-1	75/5.0	5-20	.250	0-3	.000	3-6	.500	11	11	22	1.5	11-0	4	0	3	2	13	0.9
2021-22	ND	8-0	19/2.3	1-2	.500	0-0	.000	4-5	.800	1	6	7	0.9	2-0	0	1	3	1	6	8.0
2022-23	ND	18-0	103/5.7	7-16	.438	1-4	.250	0-0	.000	6	13	19	1.1	16-0	2	5	2	1	15	8.0
TOTA	AL	41-1	198/4.8	13-38	.342	1-7	.143	7-11	.636	18	30	48	1.2	29-0	6	6	8	4	34	0.8

			-A51 T	IME N							
C -			Dot-	Missi	NOTRE DAME HAD)	_			DI.	-
				Note						Player	Stat
					5 double-figure sco	orers	vs Pitt		3/1/23	,	14
											14 20
										,	20
		5	2/26/22								12
90-5			2/26/22		6 double-figure sco	rers	Boston Co	ollege (OT)	2/16/22	Dane Goodwin	23
92-4	19 Se	eattle	11/16/16					3 . ,		Blake Wesley	18
			12/4/16	&						Nate Laszewski	16
				#							13
				ш							13
		, ,			7 dauble faure com	0	Nouth Con	alina AOT	13/4/16	,	12
		, , , ,		,	/ double-rigure scor	ers &	Noruncar	OIIIId A&I	12/4/10		19 17
		. , , , ,								,	15
			3/16/22	\$							13
73-7			1/10/23							T.J. Gibbs	12
										Rex Pflueger	10
		~								Bonzie Colson	10
					4 players score 15 p	ooints	Ohio Sta	te	12/8/20		26
			2/1/22								17
ŏŏ-ŏ	01 #2	2.7 (2.7 FILL	3/1/23								16
					2 double figure reb	ounders	Detroit A	Morcy	17/6/20	,	15 11
0/-	ECM FC	A Opponent	Data	Moto	Z double-figure feb	סטווטפול	אבנוטונ I\	nercy	12/0/20		10
		1.1		NOLE	2 players with 10 o	r more assists	Chicano s	State	11/26/12		11
		~			2 players man to o		cincago .	, tate	11,20,12	Jerian Grant	10
					3 players with 5 or	more assists	Fairleigh	Dickinson	11/26/29	T.J. Gibbs	5
		Youngstown State	11/13/22							Rex Pflueger	5
.660	35-53	at Boston College	2/21/15							Prentiss Hubb	5
	18-27	Georgia Tech	2/26/22		2 players with doul	ble-doubles	at NC Sta	ite	2/5/22		15 pts, 10 reb
		~			2	la de de la	Histor Date		11/1//21		12 pts, 10 reb
				\$	3 players with doul	ole-doubles	High Poir	T.	11/16/21		19 pts, 11 reb
											10 pts, 16 reb 12 pts, 11 reb
		2			2 players with 5 or	more 3FGM	at Syracı	ISP	1/30/21		12 pts, 111eb 5-7
1.000	14-14	NOTUI Catolilla AQT	12/4/10		2 players with 5 or	more or divi	ut Syluct	150	1/30/21		5-6
					3 players with 3 or	more 3FGM	at Lousiv	rille	1/22/22	Blake Wesley	3-4
Pts	ND-Onr	Onnonent	Date	Note	' '					Prentiss Hubb	3-5
110		***		11010						Dane Goodwin	3-5
110	110-71	Detroit Mercy	12/10/19								3-3
103	103-84	at Providence	2/21/09		2 30-point scorers		Villanova	a .	2/28/11	-	30
100	100-77			\$	2.20 point scorers		D:++		2 /1 /22		30 20
					2 20-point scorers		FILL		3/1/23		20
				#	3 20-point scorers		at Svraci	ISE	1/4/20	,	28
									., ., ==	Prentiss Hubb	22
										T.J. Gibbs	21
				Note	A player ejected				12/3/17	Bonzie Colson	Flagrant 2 elbow
41		***		11010	A coach ejected		St. Franc	is Brooklyn	12/3/17	Mike Brey	
	10-27	vs Pitt	3/1/23								
	15-37	at Syracuse	1/14/23		AN ODDOCING DI	AVEDILAD					
	20-39	Detroit Mercy	12/10/19		AN UPPUSING PL						
	15-39	UCLA			25	Stat		,	Oppon	ent	Date
.556	10-18	Miami (FL) First Half	2/23/20		'	22			\/irain:	Toch	2/11/23
.513	20-39	Detroit Mercy	12/10/19	&	'						2/6/18
94.7%	36-38	UIC	11/6/18		'						2/6/18
15		at Syracuse	2/20/21		'						2/6/18
		,			50+ points	52		Marshon Brooks			2/23/11
		,			16 rebounds	16					1/17/23
		,		R,	20 rebounds	22		DeJuan Blair	Pittsbu	rgh	1/31/09
		,		· α				Armando Bacot	North (arolina	2/22/23
22		~			double-double			Pete Nance			
26		Louisville (2 OT)	1/16/18	&							2/21/06
54		High Point	11/16/21								1/21/23
54		High Point	11/16/21				IJ				1/31/09 2/3/18
34/15		Bellarmine	12/23/20								2/3/18 1/5/08
0		Bellarmine	12/23/20	&							1/29/89
4		Wake Forest	2/4/23			11		Armando Bacot	,c.npic		, 0,
26		at Villanova	2/8/00		3 players w/	10		Pete Nance	North (arolina	2/22/23
		la diconvilla									
17		Jacksonville Toledo (OT)	12/27/22		double-digit reb.				1101111	Latotitia	LI LLI LJ
		Jacksonville Toledo (OT) New Hampshire	12/27/22 11/21/2019 11/16/01		double-digit reb.	11		Leaky Black	North	Latonna	2,22,23
	73-7 78-5 79-5 84-5 90-5 90-5 91-7 59-1 93-8 71-6 89-8 73-7 5 9a 11 9 18 9 7 88-8 % .5554 .5552 .593 .600 .6667 .593 .1000 Pts 110 103 100 106 101 40 39 43 Statt 41 .5556 .513 94.7% 15 16 21 26 33 19 22 26 54 54 34/15 0	73-72	Score Opponent 73-72 vs Georgia Tech (OT) 78-54 Pittsburgh 79-58 Wake Forest 84-58 at Pittsburgh 90-56 Georgia Tech 90-56 Georgia Tech 90-56 Georgia Tech 90-50 Georgia Tech 90-50 Georgia Tech 90-70 Seattle 107-53 North Carolina 38-89 at Duke 71-65 vs. North Carolina 38-89 at Duke 71-65 vs. Rutgers (Atkinson Jr. lay up, 1.4; 79-76 vs. Radford (Ryan layup 9.5 sec) 73-72 vs. Georgia Tech (OT) 89-87 vs. Rutgers (2OT) 73-72 vs. Georgia Tech (OT) 59 ames 11/26/14 through 1/5/15 18 games 12/31/53 through 3/9/54 7 2/4/23 through 2/25/23 88-81 #25/25 Pitt 96 FGM-FGA Opponent 95 32-58 at Duke 95 3	Score	Score	Note Note Note Note Note 73-72 vs Georgia Tech (IOT) 1/10/23 5 double-figure so 78-74 Pitsburgh 3/5/22 78-54 Pitsburgh 1/30/21 84-58 at Pitsburgh 1/30/21 84-59 Section 1/16/16 84-59 Section 1/16/22 Se	73-72 Fittsburgh 3/5/22 5 double-figure scorers 73-72	Score	NOTRE DAME HAD. So Georgia Tech (OT)	Second S	

LAST TIME A PLAYER ...

AN IRISH PLAYER HA	۸D			
	Stat	Player	Opponent	Date
20 or more pts in a half	20 (1st)	Nate Laszewski	Virginia Tech	2/11/23
20 or more pts in 1st half	20	Nate Laszewski	Virginia Tech	2/11/23
20 or more pts in 2nd half	23	Prentiss Hubb	at Boston College	2/27/21
25-29 points	25	Dane Goodwin	at Duke	2/15/23
30-39 points	33	Nate Laszewski	Virginia Tech	2/11/23
40-49 points	40	Luke Harangody	at Louisville	2/28/08
50+ points	52	Austin Carr	vs. TCU	3/13/71
15-19 rebounds	17	Paul Atkinson Jr.	Syracuse	2/23/22
20+ rebounds	20	John Mooney	Clemson	3/6/19
a double-double off the bench	16 pts, 10 reb	Nate Laszewski	at Miami	1/24/21
consecutive double-doubles	28 pts, 12 reb	Nate Laszewski	Radford	11/10/22
	14 pts, 10 reb		Youngstown St	11/13/22
	18 pts, 10 reb		Southern Indiana	11/16/22
quard double-double	10 pts, 10 reb	Dane Goodwin	Louisville	1/28/23
2				
12 consecutive double-doubles	12	John Mooney	FDU, MD, BC, Det Mercy, UCLA, Indiana, AA&M, Syracuse, NC State, Lville, at GT, Syracuse	11/26/19 - 1/22/20
a triple-double	24 pts, 11 ast, 11 stls		New Hampshire	11/16/01
20 pts, 10 reb	28 pts, 12 reb	Nate Laszewski	Radford	11/10/22
25 pts, 15 reb	28 pts, 16 reb	John Mooney	Marshall	11/15/19
20 pts, 20 reb	25 pts, 20 reb	Troy Murphy	at Seton Hall	1/8/01
20 pts, 10 ast	22 pts, 10 ast	Matt Farrell	vs. Purdue	12/17/16
10+ assists	10	Prentiss Hubb	Syracuse	2/23/22
5-9 blocks	5	Juwan Durham	Alabama A&M	12/29/19
10+ blocks	11	Jordan Cornette	Belmont	11/17/02
5-9 steals	6	Rex Pflueger	Toledo (OT)	11/21/19
10+ steals	11	Chris Thomas	New Hampshire	11/16/01
10+ offensive rebounds	11	Martinas Geben #	Louisville (20T)	1/13/16
6 3FGs	6-9	Nate Laszewski	Virginia Tech	2/11/23
7 3FGs	7-9	Nate Laszewski	Boston College	1/21/23
8 3FGs	8-15	Colin Falls	vs. Syracuse	3/8/07
9 3FGs	9-13	Tim Abromaitis	Villanova	2/28/11
10 3FGs	10-12	Matt Farrell	at Boston College	2/17/18
5 consecutive 3FGs without a miss	6 (went 6-6)	Cormac Ryan	#20 Michigan St	11/30/22
9 consecutive 3FGs without a miss	9-9	Matt Farrell	at Boston College	2/17/18
2 consecutive 20-pt games	20	Nate Laszewski	vs Georgia	12/18/22
	20		Marquette	12/11/22
3 consecutive 20-pt games	27	Bonzie Colson	Wake Forest	2/7/17
	33		Florida State	2/11/17
	20		at Boston College	2/14/17
4 consecutive 20-pt games	32	Ben Hansbrough (5)	Providence	2/23/11
	21		Seton Hall	2/26/11
	30		Villanova	2/28/11
	21		Connecticut	3/5/11
	23		Cincinnati	3/10/11
fouled out	5	Dom Campbell	at North Carolina	1/7/23
Scored 15 or more	17	Dane Goodwin	at Duke	2/14/23
consecutive points # school record; @ Pu	ırcell Pavilion record; 8	α only triple-double in	school history	

NOTRE DAM	E HIC	HS	
Notre Dame - Game Highs			
POINTS	88		Pittsburgh (03/01/2023)
	88		Youngstown St. (11/13/202)
	87		Virginia Tech (02/11/2023)
	82		at NC State (01/24/2023)
	82		Bowling Green (11/22/2022
	82		Southern Ind. (11/16/2022)
FIELD GOALS MADE	34		Virginia Tech (02/11/2023)
	33		Youngstown St. (11/13/202)
FIELD GOAL ATTEMPTS	71		Wake Forest (02/04/2023)
	67		Florida St. (01/17/2023)
FIELD GOAL PERCENTAGE	.600	(33-55)	Youngstown St. (11/13/202)
	.554	(31-56)	Bowling Green (11/22/2022
3 PT FG MADE	15		at Syracuse (01/14/2023)
	13		Virginia Tech (02/11/2023)
3 PT FG ATTEMPTS	38		at Syracuse (01/14/2023)
	33		Syracuse (12/03/2022)
3 PT FG PERCENTAGE	.533	(8-15)	Youngstown St. (11/13/202)
	.529	(9-17)	Boston U. (12/07/2022)
FREE THROWS MADE	26		Pittsburgh (03/01/2023)
	23		Southern Ind. (11/16/2022)
FREE THROW ATTEMPTS	31		Pittsburgh (03/01/2023)
	28		Southern Ind. (11/16/2022)
FREE THROW PERCENTAGE	.933	(14-15)	at Georgia Tech (02/08/202
	.933	(14-15)	Youngstown St. (11/13/202)
REBOUNDS	41		at NC State (01/24/2023)
	37		Syracuse (12/03/2022)
ASSISTS	21		at Syracuse (01/14/2023)
	16		Louisville (01/28/2023)
	16		Bowling Green (11/22/2022
STEALS	10		Boston College (01/21/2023
	8		Boston U. (12/07/2022)
BLOCKED SHOTS	7		at Wake Forest (02/25/2023
	6		Georgia Tech (01/10/2023)
	6		Boston U. (12/07/2022)
TURNOVERS	17		Miami (FL) (12/30/2022)
	15		at NC State (01/24/2023)
	15		vs Georgia (N) (12/18/2022
FOULS	25		Pittsburgh (03/01/2023)
	21		at Wake Forest (02/25/2023

UPPUNE	NT HIE	iHS	
Opponent - Game Highs			
POINTS	93		Virginia Tech (02/11/2023)
	85		at NC State (01/24/2023)
	84		Boston College (01/21/2023)
	84		Florida St. (01/17/2023)
	81		Pittsburgh (03/01/2023)
	81		Wake Forest (02/04/2023)
	81		at North Carolina (01/07/202
	81		Youngstown St. (11/13/2022)
FIELD GOALS MADE	33		Youngstown St. (11/13/2022)
	32		Virginia Tech (02/11/2023)
	32		Marquette (12/11/2022)
FIELD GOAL ATTEMPTS	69		North Carolina (02/22/2023)
	68		at NC State (01/24/2023)
FIELD GOAL PERCENTAGE	.571	(32-56)	Virginia Tech (02/11/2023)
	.569	(29-51)	Boston College (01/21/2023)
3 PT FG MADE	14		Wake Forest (02/04/2023)
	12		at Wake Forest (02/25/2023)
	12		Boston U. (12/07/2022)
3 PT FG ATTEMPTS	33		at Wake Forest (02/25/2023)
	30		Wake Forest (02/04/2023)
3 PT FG PERCENTAGE	.579	(11-19)	Boston College (01/21/2023)
	.467	(14-30)	Wake Forest (02/04/2023)
FREE THROWS MADE	23		at NC State (01/24/2023)
	23		Florida St. (01/17/2023)
FREE THROW ATTEMPTS	36		Pittsburgh (03/01/2023)
	29		Florida St. (01/17/2023)
FREE THROW PERCENTAGE	1.000	(6-6)	Michigan St. (11/30/2022)
	1.000	(1-1)	Lipscomb (11/18/2022)
REBOUNDS	52		North Carolina (02/22/2023)
	45		at North Carolina (01/07/202
ASSISTS	20		Boston College (01/21/2023)
	20		at Syracuse (01/14/2023)
STEALS	11		Miami (FL) (12/30/2022)
	9		at NC State (01/24/2023)
BLOCKED SHOTS	6		at Wake Forest (02/25/2023)
	6		Wake Forest (02/04/2023)
	6		Florida St. (01/17/2023)
	6		at Syracuse (01/14/2023)
	6		at North Carolina (01/07/202
TURNOVERS	17		Jacksonville (12/27/2022)
	14		Wake Forest (02/04/2023)
	14		Georgia Tech (01/10/2023)
	14		vs Georaia (N) (12/18/2022)

MO	TOP DAI	ME	TOME
NU.	I'RE DAI	ME	TNM2
Notre Dame - Game Lows			
POINTS	51		vs St. Bonaventure (N) (11/25/2022)
	55		at Virginia (02/18/2023)
	58		at Wake Forest (02/25/2023)
	59		North Carolina (02/22/2023)
	59		Jacksonville (12/27/2022)
FIELD GOALS MADE	19		vs St. Bonaventure (N) (11/25/2022)
	20		at Virginia (02/18/2023)
FIELD GOAL ATTEMPTS	48		Radford (11/10/2022)
	51		at Virginia (02/18/2023)
FIELD GOAL PERCENTAGE	.345	(19-55)	vs St. Bonaventure (N) (11/25/2022)
	.380	(27-71)	Wake Forest (02/04/2023)
3 PT FG MADE	2		vs St. Bonaventure (N) (11/25/2022)
	4		Wake Forest (02/04/2023)
3 PT FG ATTEMPTS	15		Youngstown St. (11/13/2022)
	17		Boston U. (12/07/2022)
	17		vs St. Bonaventure (N) (11/25/2022)
3 PT FG PERCENTAGE	.118	(2-17)	vs St. Bonaventure (N) (11/25/2022)
	.190	(4-21)	Wake Forest (02/04/2023)
FREE THROWS MADE	2		Jacksonville (12/27/2022)
	4		at Syracuse (01/14/2023)
	4		Syracuse (12/03/2022)
	4		Lipscomb (11/18/2022)
FREE THROW ATTEMPTS	4		lacksonville (12/27/2022)
	5		at Syracuse (01/14/2023)
	5		Syracuse (12/03/2022)
	5		Lipscomb (11/18/2022)
FREE THROW PERCENTAGE	.500	(7-14)	at North Carolina (01/07/2023)
	.500	(5-10)	at Boston College (01/03/2023)
	.500	(2-4)	Jacksonville (12/27/2022)
REBOUNDS	24		Lipscomb (11/18/2022)
	25		Boston College (01/21/2023)
	25		vs Georgia (N) (12/18/2022)
ASSISTS	6		at Duke (02/14/2023)
	6		vs St. Bonaventure (N) (11/25/2022)
STEALS	1		Virginia Tech (02/11/2023)
	1		at NC State (01/24/2023)
	1		Marquette (12/11/2022)
BLOCKED SHOTS	0		Louisville (01/28/2023)
	0		Florida St. (01/17/2023)
TURNOVERS	3		Louisville (01/28/2023)
	4		Wake Forest (02/04/2023)
	4		Florida St. (01/17/2023)
FOULS	6		Syracuse (12/03/2022)
. 0023	6		Lipscomb (11/18/2022)

0	PPONEI	I TN	Lows	
Opponent - Game Lows				
POINTS	43		Jacksonville (12/27/2022)	
	52		Michigan St. (11/30/2022)	
	57		at Virginia (02/18/2023)	
	62		Louisville (01/28/2023)	
	62		Syracuse (12/03/2022)	
FIELD GOALS MADE	17		Jacksonville (12/27/2022)	
	19		at Virginia (02/18/2023)	
FIELD GOAL ATTEMPTS	49		Jacksonville (12/27/2022)	
	51		Boston College (01/21/2023)	
FIELD GOAL PERCENTAGE	.333	(23-69)	North Carolina (02/22/2023)	
	.347	(17-49)	Jacksonville (12/27/2022)	
3 PT FG MADE	2		North Carolina (02/22/2023)	
	2		at Boston College (01/03/2023)	
3 PT FG ATTEMPTS	12		at Boston College (01/03/2023)	
	12		Michigan St. (11/30/2022)	
3 PT FG PERCENTAGE	.087	(2-23)	North Carolina (02/22/2023)	
	.167	(3-18)	Syracuse (12/03/2022)	
	.167	(2-12)	at Boston College (01/03/2023)	
FREE THROWS MADE	1		Lipscomb (11/18/2022)	
	3		Syracuse (12/03/2022)	
FREE THROW ATTEMPTS	1		Lipscomb (11/18/2022)	
	4		Syracuse (12/03/2022)	
FREE THROW PERCENTAGE	.556	(20-36)	Pittsburgh (03/01/2023)	
	.571	(4-7)	Louisville (01/28/2023)	
REBOUNDS	24		Youngstown St. (11/13/2022)	
	29		Virginia Tech (02/11/2023)	
	29		at Florida St. (12/21/2022)	
	29		Michigan St. (11/30/2022)	
	29		Radford (11/10/2022)	
ASSISTS	6		Jacksonville (12/27/2022)	
	8		Pittsburgh (03/01/2023)	
	8		North Carolina (02/22/2023)	
	8		Michigan St. (11/30/2022)	
	8		Bowling Green (11/22/2022)	
STEALS	0		Florida St. (01/17/2023)	
	1		Wake Forest (02/04/2023)	
	1		at Syracuse (01/14/2023)	
	1		at Boston College (01/03/2023)	
BLOCKED SHOTS	0		Syracuse (12/03/2022)	
	0		Southern Ind. (11/16/2022)	
TURNOVERS	2		at NC State (01/24/2023)	
	3		Marquette (12/11/2022)	
FOULS	9		at Florida St. (12/21/2022)	
	9		Syracuse (12/03/2022)	

NOTRE DAME INDIVIDUAL HIGHS

POINTS	33		Nate Laszewski vs Virginia Tech (02/11/2023)
. 0.1175	29		Nate Laszewski vs Boston College (01/21/2023)
	28		Nate Laszewski vs Radford (11/10/2022)
	25		Dane Goodwin at Duke (02/14/2023)
	24		Dane Goodwin vs Lipscomb (11/18/2022)
FIELD GOALS MADE	12		Nate Laszewski vs Virginia Tech (02/11/2023)
TIELD GOALS PIADE	11		Dane Goodwin at Duke (02/14/2023)
FIELD GOAL ATTEMPTS	18		Cormac Ryan vs North Carolina (02/22/2023)
TIELD GOAL ATTEM TO	17		Cormac Ryan vs Pittsburgh (03/01/2023)
	17		Nate Laszewski vs Virginia Tech (02/11/2023)
	17		Marcus Hammond vs Florida St. (01/17/2023)
FIELD GOAL PERCENTAGE (min 5 made)	.909	(10-11)	Starling vs Bowling Green (11/22/2022)
TIED COAL TENCENTAGE (IIIII 5 IIIaue)	.857	(6-7)	Ven-Allen Lubin at Georgia Tech (02/08/2023)
	.857	(6-7)	Cormac Ryan vs Boston U. (12/07/2022)
3 PT FG MADE	.637	(0-7)	Nate Laszewski vs Boston College (01/21/2023)
) FI TO MADE	6		Nate Laszewski vs Virginia Tech (02/11/2023)
	6		Cormac Ryan vs Michigan St. (11/30/2022)
	6		Dane Goodwin vs Lipscomb (11/18/2022)
3 PT FG ATTEMPTS	12		Marcus Hammond vs Florida St. (01/17/2023)
S PI PG ATTEMPTS	9		Cormac Ryan vs Pittsburgh (03/01/2023)
	9		Nate Laszewski vs Virginia Tech (02/11/2023)
	9		Cormac Ryan vs Virginia Tech (02/11/2023)
	9		Nate Laszewski vs Wake Forest (02/04/2023)
	9		Nate Laszewski vs Wake Forest (02/04/2023)
	9		Dane Goodwin at Syracuse (01/14/2023)
	9		Trey Wertz vs Syracuse (12/03/2022)
	9		Trey Wertz vs Syracuse (12/03/2022)
3 PT FG PERCENTAGE (min 2 made)	1.000	(4-4)	Cormac Ryan vs Boston U. (12/07/2022)
3 PT PG PERCENTAGE (min 2 made)	.857	(6-7)	Cormac Ryan vs Michigan St. (11/30/2022)
FREE THROWS MADE	.037	(0-7)	
FREE I HROWS MADE	8		Nate Laszewski vs Radford (11/10/2022) Trey Wertz vs Pittsburgh (03/01/2023)
FREE THROW ATTEMPTS	15		
FREE INKOW ATTEMPTS	8		Nate Laszewski vs Radford (11/10/2022) Trey Wertz vs Pittsburgh (03/01/2023)
	8		
EDEC TUDOW DEDCEMTAGE ((0.0)	Cormac Ryan vs Southern Ind. (11/16/2022)
FREE THROW PERCENTAGE (min 3 made)	1.000	(8-8)	Trey Wertz vs Pittsburgh (03/01/2023)
	1.000	(6-6)	Cormac Ryan vs Pittsburgh (03/01/2023)
	1.000	(6-6)	Cormac Ryan at Georgia Tech (02/08/2023)
	1.000	(6-6)	Nate Laszewski vs Boston College (01/21/2023)
	1.000	(6-6)	JJ Starling vs Boston U. (12/07/2022)
	1.000	(6-6)	Nate Laszewski vs Bowling Green (11/22/2022)
	1.000	(6-6)	Cormac Ryan vs Youngstown St. (11/13/2022)
	1.000	(6-6)	Dane Goodwin vs Radford (11/10/2022)
	1.000	(4-4)	Trey Wertz at Wake Forest (02/25/2023)
	1.000	(4-4)	Nate Laszewski at Virginia (02/18/2023)
	1.000	(4-4)	Nate Laszewski at Georgia Tech (02/08/2023)
	1.000	(4-4)	Trey Wertz at NC State (01/24/2023)
	1,000	(4.4)	II Charling at MC Chate (01/24/2022)

Notre	Dame		Individual	Game	Highs
Notre	Daille	-	muividuai	Gaine	nigiis

ASSISTS	8	Cormac Ryan vs Louisville (01/28/2023)
	7	Trey Wertz vs Michigan St. (11/30/2022)
STEALS	4	Cormac Ryan at Wake Forest (02/25/2023)
	4	Dane Goodwin vs Boston College (01/21/2023)
	4 4	Cormac Ryan vs Boston U. (12/07/2022)
BLOCKED SHOTS	3 4	Nate Laszewski vs Pittsburgh (03/01/2023)
	3 5	Ven-Allen Lubin at Wake Forest (02/25/2023)
	3	Ven-Allen Lubin vs Boston U. (12/07/2022)
TURNOVERS	5	Trey Wertz at NC State (01/24/2023)
	5	Trey Wertz vs Miami (FL) (12/30/2022)
FOULS	5 1	Ven-Allen Lubin vs Pittsburgh (03/01/2023)
	5	Dane Goodwin vs Pittsburgh (03/01/2023)
	5	Cormac Ryan at Wake Forest (02/25/2023)
	5 أ	Nate Laszewski at Duke (02/14/2023)
	5	Dom Campbell at North Carolina (01/07/2023)
	5 أ	Dane Goodwin vs Georgia (N) (12/18/2022)

OPPONENT INDIVIDUAL HIGHS

Opponent - Individual Game Highs			
POINTS	33		Grant Basile vs Virginia Tech (02/11/2023)
	29		Quinten Post vs Boston College (01/21/2023)
	28		Damari Monsanto vs Wake Forest (02/04/2023)
	28		Jarkel Joiner at NC State (01/24/2023)
	27		Adrian Nelson vs Youngstown St. (11/13/2022)
FIELD GOALS MADE	13		Grant Basile vs Virginia Tech (02/11/2023)
	12		Adrian Nelson vs Youngstown St. (11/13/2022)
FIELD GOAL ATTEMPTS	20		Kam Jones vs Marquette (12/11/2022)
	19		Jamarius Burton vs Pittsburgh (03/01/2023)
	19		Grant Basile vs Virginia Tech (02/11/2023)
FIELD GOAL PERCENTAGE (min 5 made)	1.000	(9-9)	Braelen Bridges vs Georgia (N) (12/18/2022)
	1.000	(6-6)	Matthew-Alexander Moncrieffe vs Georgia (N) (12/18/2022)
3 PT FG MADE	8		Damari Monsanto vs Wake Forest (02/04/2023)
	5		Tyree Appleby at Wake Forest (02/25/2023)
	5		Chris Bell at Syracuse (01/14/2023)
	5		Nijel Pack vs Miami (FL) (12/30/2022)
	5		Ethan Brittain-Watts vs Boston U. (12/07/2022)
	5		Trevor Lakes vs Southern Ind. (11/16/2022)
3 PT FG ATTEMPTS	13		Damari Monsanto vs Wake Forest (02/04/2023)
	12		Tyree Appleby at Wake Forest (02/25/2023)
	12		Kam Jones vs Marquette (12/11/2022)
3 PT FG PERCENTAGE (min 2 made)	1.000	(2-2)	Bobi Klintman vs Wake Forest (02/04/2023)
- · · · · · · · · · · · · · · · · · · ·	1.000	(2-2)	Kamari Lands vs Louisville (01/28/2023)
	1.000	(2-2)	Anthony Morales vs Boston U. (12/07/2022)
FREE THROWS MADE	11	1 /	Terquavion Smith at NC State (01/24/2023)
	8		Jarkel Joiner at NC State (01/24/2023)
	8		Jalen Warley vs Florida St. (01/17/2023)
	8		Judah Mintz at Syracuse (01/14/2023)
FREE THROW ATTEMPTS	13		Terquavion Smith at NC State (01/24/2023)
	11		Nike Sibande vs Pittsburgh (03/01/2023)
FREE THROW PERCENTAGE (min 3 made)	1.000	(8-8)	Jarkel Joiner at NC State (01/24/2023)
···,	1.000	(7-7)	Isaiah Wong vs Miami (FL) (12/30/2022)
	1.000	(6-6)	Tyree Appleby vs Wake Forest (02/04/2023)
	1.000	(6-6)	Olivier-Maxence Prosper vs Marquette (12/11/2022)
	1.000	(6-6)	Gary Solomon vs Southern Ind. (11/16/2022)
	1.000	(5-5)	Pete Nance vs North Carolina (02/22/2023)
	1.000	(5-5)	Quinten Post vs Boston College (01/21/2023)
	1.000	(5-5)	Caleb Mills vs Florida St. (01/17/2023)
	1.000	(5-5)	Jabri Abdur-Rahim vs Georgia (N) (12/18/2022)
	1.000	(4-4)	Andrew Carr at Wake Forest (02/25/2023)
	1.000	(4-4)	Caleb Love vs North Carolina (02/22/2023)
	1.000	(4-4)	Kyle Filipowski at Duke (02/14/2023)
	1.000	(4-4)	Grant Basile vs Virginia Tech (02/11/2023)
	1.000	(4-4)	Makai Ashton-Langford vs Boston College (01/21/2023)
	1.000	(4-4)	Darin Green Jr. vs Florida St. (01/17/2023)
	1.000	(4-4)	Gvasi Powell vs lacksonville (12/27/2022)
	1.000	(4-4)	Caleb Mills at Florida St. (12/21/2022)
	1.000	(4-4)	Justin Hill vs Georgia (N) (12/18/2022)
	1.000	(4-4)	A.J. Hoggard vs Michigan St. (11/30/2022)
	1.000	(4-4)	Kyrell Luc vs St. Bonaventure (N) (11/25/2022)
REBOUNDS	1.000	(4-4)	Oso Ighodaro vs Marquette (12/11/2022)
KEDUUNDS			
	16		Matthew Cleveland vs Florida St. (01/17/2023)
ACCICTO	16		Jesse Edwards vs Syracuse (12/03/2022)
ASSISTS	9		Justyn Mutts vs Virginia Tech (02/11/2023)
	9		Judah Mintz at Syracuse (01/14/2023)

A I IVECTATE

Opponent -	maividuai	Guille	ingiis	
STEALS				
STEALS				

	4	Tyree Appleby at Wake Forest (02/25/2023)
BLOCKED SHOTS	4	Jesse Edwards at Syracuse (01/14/2023)
	4	Ja'von Franklin vs Georgia Tech (01/10/2023)
TURNOVERS	5	Samari Curtis vs Bowling Green (11/22/2022)
	4	Jae'Lyn Withers vs Louisville (01/28/2023)
	4	Quinten Post vs Boston College (01/21/2023)
	4	Deivon Smith vs Georgia Tech (01/10/2023)
	4	Miles Kelly vs Georgia Tech (01/10/2023)
	4	Braelen Bridges vs Georgia (N) (12/18/2022)
	4	Nevin Zink vs Boston U. (12/07/2022)
FOULS	5	Andrew Carr at Wake Forest (02/25/2023)
	5	Jaeden Zackery vs Boston College (01/21/2023)
	5	Barry Evans vs St. Bonaventure (N) (11/25/2022)
	5	Gary Solomon vs Southern Ind. (11/16/2022)
	5	Onyebuchi Ezeakudo vs Radford (11/10/2022)

FT%
d FG%
3PT%
FT%
u FG%
3PT%
FT%

NC44

GAME

Nov. 13, 2022

2

Purcell Pavilion (South Bend, IN)

Youngstown St. at Notre Dame

Officials: Ted Valentine, Lee Cassell, Lamar Simpson

Youn	gstown St 81		Re	cord: 2-	1													
				FG	3P	FT	Re	bou	ınds	Fo	uls	ΤP	AS	τ0	ОТ.	Blo	cks	
NO.	Name		Min	M-A	M-A	M-A	OR	DR	TOT	PF	FD	IP	AS	10	31	BS	BA	+/-
1	Adrian Nelson	F	34:29	12-18	2-4	1-1	3	7	10	2	1	27	1	0	0	2	0	-2
2	Malek Green	F	23:35	3-8	1-4	0-1	1	3	4	2	1	7	0	1	0	0	0	-10
5	Dwayne Cohill	G	32:57	7-13	1-2	3-4	0	0	0	2	4	18	6	2	0	1	1	3
22	Shemar Rathan-Mayes	G	18:24	2-3	0-1	0-0	0	0	0	1	0	4	3	0	1	0	0	2
32	Garrett Covington	G	24:05	1-3	1-3	2-2	0	2	2	1	2	5	2	1	1	0	0	-9
3	Bryce McBride		15:14	1-5	1-3	2-2	0	0	0	2	3	5	0	1	1	0	0	-7
10	John Lovelace, Jr.		13:46	2-2	0-0	0-0	1	0	1	3	0	4	0	2	1	0	0	-10
0	Brandon Rush		16:50	4-11	1-4	0-0	0	0	0	2	0	9	0	0	1	0	2	0
15	Myles Hunter		03:25	0-0	0-0	0-0	0	0	0	1	0	0	2	0	0	0	0	-2
11	Will Dunn		17:15	1-2	0-1	0-0	2	1	3	1	0	2	0	2	1	1	0	0
Tear	n						1	3	4			0		0				
Tota	ls			33-65	7-22	8-10	8	16	24	17	11	81	14	9	6	4	3	-7

YOUNGSTOWN ST, 81

(RV) NOTRE DAME, 88

52.9% 30.8% 100% 50.8% 31.8% 80.0% 2nd FG% 18-34 3PT% FT% 6M FG% 3PT% FT% 4-13 5-5 33-65 7-22 8-10

Notre	Dame - 88	Re	cord: 2-	0													
			FG	3P	FT	Re	bou	nds	Fo	uls	TP	40	то	от	Blo	cks	+/-
NO.	Name	Min	M-A	M-A	M-A	OR	DR	TOT	PF	FD	11-	AS	10	31	BS	BA	+/-
14	Nate Laszewski F	37:38	5-8	1-1	3-3	1	9	10	2	6	14	0	2	0	1	2	5
1	JJ Starling G	37:16	6-13	3-4	2-3	1	3	4	2	3	17	1	2	0	0	1	6
3	Trey Wertz G	31:04	6-9	1-4	2-2	0	3	3	2	1	15	3	2	2	0	0	10
5	Cormac Ryan G	30:12	3-7	1-3	6-6	1	2	3	3	4	13	2	1	2	0	0	-3
23	Dane Goodwin G	38:08	9-14	1-2	1-1	1	6	7	1	2	20	3	3	0	0	1	9
2	Ven-Allen Lubin	23:42	4-4	1-1	0-0	2	2	4	1	0	9	1	3	0	2	0	8
25	Matt Zona	02:00	0-0	0-0	0-0	0	0	0	0	1	0	1	0	0	0	0	0
Tear	n		•	•		1	0	1			0		1				
Tota	ls		33-55	8-15	14-15	7	25	32	11	17	88	11	14	4	3	4	7
												_					0115

3110011	ng by re	mou
1 st FG%	17-27	63.0%
3PT%	4-7	57.1%
FT%	5-6	83.3%
2 nd FG%	16-28	57.1%
3PT%	4-8	50.0%
FT%	9-9	100%
GM FG%	33-55	60.0%
3PT%	8-15	53.3%
FT%	14-15	93.3%
Dead	Ball Rebo	unds: 0, 0

YSU	ND
2 (1st 19:33)	10 (2 nd 14:46)
6(2 nd 10:30)	6(2 nd 3:05)
	3
	4
01:28	35:55
	2 (1 st 19:33) 6(2 nd 10:30)

ints from	YSU	ND	Period by Period Scoring									
irnovers	16	11		1st	2nd	TOT						
int	48	44			45							
cond Chance	11	6	YSU	36	45	81						
st Breaks	6	4	ND	43	45	88						
ench	20	9	ND	43	45	88						

Radford - 76 FG Shooting By Pet FG% 16-34 3PT% 6-14 FT% 1-2 ad FG% 14-31 3PT% 2-6 FT% 7-10 M FGW 20.66 47.1% 42.9% 50% 45.2% 33.3% 70% NO. Name NO. Name

13 Shaquan Jules
1 DaQuan Smith
2 Josiah Jeffers
12 Onyebuchi Ezeak
14 Bryan Antoine
15 Madiaw Niang
3 Kenyon Giles
5 Souleymane Kour
0 Justin Archer
54 Ibu Yamazaki F 19:23 G 33:27 G 32:44 G 21:33 G 30:33 15:50 31:55 01:54 11:11 M FG% 30-65 3PT% 8-20 FT% 8-12 30-65 8-20 8-12 10 19 29 21 15 76 12 6 6 1 Notre Dame - 79 | Recursi :1-0 | FG | 3P | FT | Min | M-A | M-A | M-A | G | 31:44 | 7-11 | 2-5 | 12-15 | 63:60.5 | 7-9 | 4-5 | 0-0 | 63:81:4 | 4-9 | 0-5 | 2-2 | 63:005 | 7-9 | 4-5 | 0-0 | 63:005 | 7-9 | 4-5 | 0-0 | 63:005 | 7-9 | 4-5 | 0-0 | 63:005 | 7-9 | 4-5 | 0-0 | 0-0 | 0-0 | 0-0 | 0-0 | 0-0 | 0-0 | 0-0 | 0-0 | 0-0 | 0-0 | 0-0 | 0-0 | 0-0 | 0-0 | 0-0 | 0-0 | 0-0 | 0-0 | 0-0 | 0-0 | 0-0 | 0-0 | 0-0 | 0-0 | 0-0 | 0-0 | 0-0 | 0-0 | 0-0 | 0-0 | 0-0 | 0-0 | 0-0 | 0-0 | 0-0 | 0-0 | 0-0 | 0-0 | 0-0 | 0-0 | 0-0 | 0-0 | 0-0 | 0-0 | 0-0 | 0-0 | 0-0 | 0-0 | 0-0 | 0-0 | 0-0 | 0-0 | 0-0 | 0-0 | 0-0 | 0-0 | 0-0 | 0-0 | 0-0 | 0-0 | 0-0 | 0-0 | 0-0 | 0-0 | 0-0 | 0-0 | 0-0 | 0-0 | 0-0 | 0-0 | 0-0 | 0-0 | 0-0 | 0-0 | 0-0 | 0-0 | 0-0 | 0-0 | 0-0 | 0-0 | 0-0 | 0-0 | 0-0 | 0-0 | 0-0 | 0-0 | 0-0 | 0-0 | 0-0 | 0-0 | 0-0 | 0-0 | 0-0 | 0-0 | 0-0 | 0-0 | 0-0 | 0-0 | 0-0 | 0-0 | 0-0 | 0-0 | 0-0 | 0-0 | 0-0 | 0-0 | 0-0 | 0-0 | 0-0 | 0-0 | 0-0 | 0-0 | 0-0 | 0-0 | 0-0 | 0-0 | 0-0 | 0-0 | 0-0 | 0-0 | 0-0 | 0-0 | 0-0 | 0-0 | 0-0 | 0-0 | 0-0 | 0-0 | 0-0 | 0-0 | 0-0 | 0-0 | 0-0 | 0-0 | 0-0 | 0-0 | 0-0 | 0-0 | 0-0 | 0-0 | 0-0 | 0-0 | 0-0 | 0-0 | 0-0 | 0-0 | 0-0 | 0-0 | 0-0 | 0-0 | 0-0 | 0-0 | 0-0 | 0-0 | 0-0 | 0-0 | 0-0 | 0-0 | 0-0 | 0-0 | 0-0 | 0-0 | 0-0 | 0-0 | 0-0 | 0-0 | 0-0 | 0-0 | 0-0 | 0-0 | 0-0 | 0-0 | 0-0 | 0-0 | 0-0 | 0-0 | 0-0 | 0-0 | 0-0 | 0-0 | 0-0 | 0-0 | 0-0 | 0-0 | 0-0 | 0-0 | 0-0 | 0-0 | 0-0 | 0-0 | 0-0 | 0-0 | 0-0 | 0-0 | 0-0 | 0-0 | 0-0 | 0-0 | 0-0 | 0-0 | 0-0 | 0-0 | 0-0 | 0-0 | 0-0 | 0-0 | 0-0 | 0-0 | 0-0 | 0-0 | 0-0 | 0-0 | 0-0 | 0-0 | 0-0 | 0-0 | 0-0 | 0-0 | 0-0 | 0-0 | 0-0 | 0-0 | 0-0 | 0-0 | 0-0 | 0-0 | 0-0 | 0-0 | 0-0 | 0-0 | 0-0 | 0-0 | 0-0 | 0-0 | 0-0 | 0-0 | 0-0 | 0-0 | 0-0 | 0-0 | 0-0 | 0-0 | 0-0 | 0-0 | 0-0 | 0-0 | 0-0 | 0-0 | 0-0 | 0-0 | 0-0 | 0-0 | 0-0 | 0-0 | 0-0 | 0-0 | 0-0 | 0-0 | 0-0 | 0-0 | 0-0 | 0-0 | 0-0 | 0-0 | 0-0 | 0-0 | 0-0 | 0-0 | 0-0 | 0-0 | 0-0 | 0-0 | 0-0 | 0-0 | 0-0 | 0-0 | 0-0 | 0-0 | 0-0 | 0-0 | 0-0 | 0-0 | 0-0 | 0-0 | 0-0 | 0-0 | 0-0 | 0-0 | 0-0 | 0-0 | 0-0 | 0-0 | 0-0 | 0-0 | 0-0 | 0-0 | 0-0 | 0-0 | 0-0 | 10 ST Blocks Bs Ba 3 3 0 0 0 0 0 3 3 0 0 1 4 2 2 2 0 0 2 3 1 0 0 0 1 1 0 0 0 1 1 0 1 Rebounds Fouls
OR DR TOT PF FD
0 12 12 3 11
1 2 3 2 1
0 3 3 2 1
3 3 6 3 2
1 4 5 3 6
1 1 2 2 0
0 1 1 FG% 15-25 3PT% 5-11 FT% 5-7 NO. Name 14 Nate Lasze 14 Nate Laszewski
1 JJ Starling
3 Trey Wertz
5 Cormac Ryan
23 Dane Goodwin
2 Ven-Allen Lubin

RAD ND 9 (2nd 13:22) 7 (1st 5:10 Best Scoring Run 8(1st 2:47) 7(1st 9:57) Lead Changes Times Tied Time with Lead 29:19

Points from	RAD	ND
Turnovers	18	6
Paint	36	32
Second Chance	8	5
Fast Breaks	2	2
Bench	35	6

25-48 8-22 21-25 6 26 32 15 21

ND	Period	by Pe	eriod S	coring
6		1st	2nd	TOT
32 5	RAD	39	37	76
6	ND	40	39	79

0 0 79 11 10 3 1 1 3

SOUTHERN INDIANA. 70 NOTRE DAME, 82 Nov. 16, 2022 Purcell Pavilion (South Bend, IN)

NC44 Southern Ind. - 70

NO. Name

33 Trevor Lakes
52 Kiyron Powell
0 Jelani Simmons
1 Isaiah Swope

2 Gary Solomon 32 Jacob Polakovich

32 Jacob Polakovich 24 Jack Campion 13 Jeremiah Hernandez 50 Nick Hittle 3 Tyler Henry 21 AJ Smith

Southern Ind. at Notre Dame cell Pavilion at the Joyce Cente 2022-23 Men's Basketball

5

AS TO ST

42.99 37.59 92.39

52.0% 30.0% 73.3% 47.2% 34.6%

NC44

Nov. 18, 2022

GAME

4

Purcell Pavilion (South Bend, IN)

Official Basketball Box Score - Fina **Lipscomb at Notre Dame**

3PT% FT% 22.2% 25% 48.4% 41.7% 90.9% 41.3% 33.3% 73.3% 15-31 3PT% FT% 5-12 10-11 26-63 7-21 11-15 M FG% 3PT%

Lipsc	omb - 65		Red	ord: 2-2	!	
				FG	3P	F
NO.	Name		Min	M-A	M-A	M-
23	Ahsan Asadullah	С	25:19	5-9	0-0	0-
2	Will Pruitt	G	30:41	1-3	0-0	0-
3	Trae Benham	G	32:25	7-13	4-7	1-
4	Derrin Boyd	G	34:12	4-7	1-1	0-
32	Matthew Schner	G	28:51	3-6	0-2	0-
0	A.J. McGinnis		12:44	0-2	0-1	0-
41	Jacob Ognacevic		26:49	9-12	1-1	0-
35	Grant Asman		02:59	0-0	0-0	0-
11	Quincy Clark		02:06	0-0	0-0	0-
14	Tommy Murr		03:54	0-1	0-1	0-
Tean	n					

g By Po 10-28 3-9 0-0 AS TO ST FG% 3PT% FT% 35.7% 33.3% 0% 76.0% 75.0% 100% 54.7% 46.2% PF F0
4 0
2 2
1 1 1
0 1
1 0
1 1
1 1
0 0
0 0 2 1 3 2 0 1 0 0 2 2 0 3 0 2 0 3 0 0 0 2 3 1 -4 5 -10 0 -4 3 4 5 5 8 1 3 0 1-1 1 4 0-0 0 5 0-0 2 6 0-0 0 1 0-0 0 3 0-0 0 0 0 0 1 nd FG% 19-25 1 0 0 1 0 0 3PT% 3-4 FT% 1-1 M FG% 29-53 3PT% 6-13 FT% 1-1 0 0 1 1 0 0 0 0 1

29-53 6-13 1-1 5 27 32 10 6 65 13 10 3 2 3 -1 Totals

LIPSCOMB, 65

NOTRE DAME, 66

lotre	Dame - 66	Re	cord: 4-0)																
			FG	3P	FT	Re	ebou	nds	Fo	uls	TP	AS	то	ет	Blo	cks	+/-	Shooti	ng By Pe	riod
NO.	Name	Min	M-A	M-A	M-A	OR	DR	TOT	PF	FD	11-	AS	10	31	BS	BA	+/-	1st FG%	12-31	38.7%
14	Nate Laszewski F	40:00	5-11	2-5	4-4	2	7	9	0	6	16	2	1	0	2	1	1	3PT%	5-20	25.0%
1	JJ Starling G	30:07	5-11	1-3	0-0	0	1	1	2	0	11	0	1	1	0	-1	-6	FT%	0-0	0%
3	Trey Wertz G	38:56	3-9	2-7	0-1	1	1	2	2	4	8	4	2	1	0	0	1	2 nd FG%	13-25	52.0%
5	Cormac Ryan G	37:50	3-9	1-5	0-0	2	1	3	1	0	7	4	1	3	1	0	-2	3PT%	7-10	70.0%
23	Dane Goodwin G	40:00	9-13	6-8	0-0	0	5	5	1	0	24	1	1	0	0	0	1	FT%	4-5	80%
2	Ven-Allen Lubin	13:07	0-3	0-2	0-0	0	3	3	0	0	0	0	1	0	0	0	10	GM FG%	25-56	44.6%
Tear	n					0	1	1			0		0					3PT%	12-30	40.0%
Tota	ls		25-56	12-30	4-5	5	19	24	6	10	66	11	7	5	3	2	1	FT%	4-5	80.0%
																		David	Dall Daka	

	LIP	ND
Biggest lead	5 (1 st 19:07)	11 (1 st 4:27)
Best Scoring Run	8(2 nd 2:11)	10(1 st 4:27)
Lead Changes		3
Times Tied	2	2
Time with Lead	10:18	28:22

Points from	LIP	ND	Period by Period Scoring									
Turnovers	5	13			1st	2nd	TOT					
Paint	42	22		LIP	23	42	0.5					
Second Chance	4	6		LIP	23	42	65					
Fast Breaks	0	0		ND	29	37	66					
Bench	19	0		ND	29	3/	99					

Tota	ils			26-63	7-21	11-15	8	2/	35	21	14	70	14	/	/	0	4	-12			
													Te	chn	ical	Foul	s::N	ONE			
Notre	Dame - 82		Re	cord: 3-	0																
				FG	3P	FT	Re	bou	ınds	Fo	uls	TD	AS	Τ0	СТ	Blo	cks	+/-	Shooti	ng By Pe	eri
NO.	Name		Min	M-A	M-A	M-A	OR	DR	TOT	PF	FD	115	AS	10	31	BS	BA	+/-	1st FG%	12-28	
14	Nate Laszewski	F	34:21	6-10	2-4	4-5	0	10	10	3	6	18	1	1	0	2	0	11	3PT%	6-16	
1	JJ Starling	G	33:49	4-12	0-4	2-2	0	5	5	2	2	10	1	1	1	0	0	16	FT%	12-13	
3	Trey Wertz	G	35:30	6-12	3-9	5-6	0	2	2	2	4	20	3	0	1	0	0	10	2 nd FG%	13-25	
5	Cormac Ryan	G	29:25	2-7	2-3	7-8	0	5	5	3	3	13	3	2	0	0	0	17	3PT%	3-10	
23	Dane Goodwin	G	34:27	5-7	2-4	2-2	1	2	3	2	3	14	2	1	1	0	0	14	FT%	11-15	
2	Ven-Allen Lubin		23:26	2-4	0-2	2-2	1	3	4	2	1	6	1	3	0	1	0	5	GM FG%	25-53	
13	Dom Campbell		03:29	0-0	0-0	0-0	0	0	0	0	0	0	1	0	0	0	0	1	3PT%	9-26	
25	Matt Zona		02:45	0-0	0-0	0-0	0	1	1	0	0	0	0	1	0	1	0	-6	FT%	23-28	
4	Alex Wade		01:24	0-0	0-0	1-3	0	0	0	0	2	1	0	1	0	0	0	-4	Dead	Ball Rebo	our
24	Robby Carmody		01:24	0-1	0-0	0-0	0	0	0	0	0	0	0	0	0	0	0	-4			
Tear	n						3	2	5			0		0							
Tota	ls			25-53	9-26	23-28	5	30	35	14	21	82	12	10	3	4	0	12			

M-A 2-3 1-4 0-0 0-0 6-6

2-2 0-0 0-0 0-0 0-0 0-0

FG 3P

7-11 1-5 2-10 4-10 2-5 7-10 0-3 0-2 1-1 1-5 1-1 5-7 0-0 1-6 0-4 1-1 0-0 0-0 0-0 0-0 0-3 0-0

Min

G 30:54 G 27:27 G 25:17

22:03

11:21

	USI	ND
Biggest lead	0 (1st 20:00)	21 (2 nd 19:46)
Best Scoring Run	9(2 nd 14:03)	9(1 st 8:26)
Lead Changes		0
Times Tied		0
Time with Lead	00:00	39:43

Points from	USI	ND	Period	by P	eriod S	Scoring
Turnovers	14	10		1st	2nd	TOT
Paint	30	26	USI	25	45	70
Second Chance	12	10	USI	25	45	70
Fast Breaks	7	0	ND	42	40	82
Bench	22	7	ND	42	40	62

31.09

25.0% 0% 38.5% 0.0% 78.6% 34.5% 11.8% 73.3%

46.2% 50.0% 100% 35.7% 35.7% 87.5% 40.7% 41.7% 90.0%

FG%

3PT% FT% 2-8 0-1

FT% 3PT% FT% iM FG% 3PT% FT% 0-1 10-26 0-9 11-14 19-55 2-17 11-15

FG% 3PT% FT% d FG%

3PT% 5-14 FT% 7-8 3M FG% 22-54 3PT% 10-24 FT% 9-10

| Shooting By Period | FG% | 12-26 | 46.3 | 3PT% | 5-10 | 50.0 | FT% | 2-2 | 100 | 4 | FG% | 10-28 | 35.3 |

Nov. 22, 2022 Purcell Pavilion (South Bend, IN)

МСДД Bowling Green - 66

NO. Name

14 Sam Towns
2 Leon Ayers III
3 Kaden Metheny
13 Chandler Turner
15 Samari Curls
5 Rashaun Agee
1 Brenton Mills
12 Isaac Elsasser
4 Willie Lightfoot
10 Anthony McComb III
3 Askson Watson
Team

Biggest lead

Lead Changes Times Tied Time with Lead

Tota

Bowling Green at Notre Dame

			Office	ais. rvi	an Gro	wei, C	arence A	mstrong, is	seac Daille
40	то	ст	Blo	cks	+/-		Shooti	ng By Pe	riod
АЗ	10	31	BS	BA	+/-	1 st	FG%	16-30	53.3%
0	0	0	0	0	-12		3PT%	4-10	40.0%
2	0	0	0	2	-11		FT%	4-5	80%
3	1	2	0	1	-8	2 ^{nc}	FG%	10-30	33.3%
2	1	0	0	0	-6		3PT%	2-11	18.2%
1	5	1	0	0	-9		FT%	4-4	100%
0	0	0	3	1	-4	GN	IFG%	26-60	43.3%
0	1	0	0	0	-9		3PT%	6-21	28.6%
0	0	0	0	0	-13		FT%	8-9	88.9%
0	0	0	0	0	-6		Dead	Ball Rebo	unds: 1, 0
0	0	0	0	0	-1				
0	0	0	0	0	-1				
	0								
٥									

8 8 3 3 4 -16

Notre	Dame - 82		Re	cord: 5-	0													
				FG	3P	FT	Re	bou	ınds	Fo	uls	TD	AS	то	ет	Blo	cks	+/-
NO.	Name		Min	M-A	M-A	M-A	OR	DR	TOT	PF	FD		73	.0	٥.	BS	BA	T /-
14	Nate Laszewski	F 3	38:01	6-10	4-6	6-6	0	3	3	0	4	22	3	1	0	0	0	17
1	JJ Starling	G 3	32:44	10-11	1-1	2-4	0	6	6	2	2	23	3	2	3	1	1	22
3	Trey Wertz	G 3	36:00	2-8	1-5	0-0	0	3	3	2	2	5	6	1	2	0	1	21
5	Cormac Ryan	G 3	38:42	3-9	0-4	2-2	0	6	6	2	1	8	1	0	0	1	0	16
23	Dane Goodwin	G 3	37:36	4-9	1-3	2-2	0	6	6	2	2	11	1	0	2	2	0	11
2	Ven-Allen Lubin	1	16:10	6-9	0-1	0-0	1	3	4	0	1	12	2	0	0	0	1	-5
13	Dom Campbell	(00:47	0-0	0-0	1-2	0	0	0	0	1	1	0	0	0	0	0	-2
Tear	n						2	1	3			0		1				
Tota	ls			31-56	7-20	13-16	3	28	31	8	13	82	16	5	7	4	3	16

26-60 6-21 8-9 6 24 30 13 8 66

FG M-A 4-6 6-14 2-6 3-6 4-9 5-12 0-2 0-1 1-3 0-0 1-1

19:08 32:28 29:21 29:57 35:25 20:52 09:43 10:20 10:22 01:12 01:12

2 (1st 19:42) 18 (2nd 0:25)

Best Scoring Run 7(2nd 10:55) 17(2nd 0:25)

Technical Fouls::NONE Points from Turnovers BG 40 26 ND 42

st FG% 3PT% FT% and FG% 3PT% FT% 3M FG% 3PT% FT% 5-14 9-10 17-26 2-6 4-6 31-56 7-20 13-16 35.7% 90% 65.4% 33.3% 66.7% 55.4% 35.0% 81.3% GAME ST. BONAVENTURE, 63 NOTRE DAME, 51 Nov. 25, 2022 UBS Arena (Elmont, NY) Official Basketball Box Score - Final

Notre Dame at St. Bonaventure

11/25/22 UBS Arena, Elmont
2022-23 Men's Basketball NC44 Notre Dame - 5 Rebounds Fouls
OR DR TOT PF FD NO. Name 14 Nate Laszewsk 14 Nate Laszewsk
1 JJ Starling
3 Trey Wertz
5 Cormac Ryan
23 Dane Goodwin
2 Ven-Allen Lubin
25 Matt Zona
4 Alex Wade 1 2 4 2 13 0 0 4 Alex Wade Totals Fecord: 4:

Min	FG
Min	M-A
F 16:53	3-5
F 30:56	3-9
F 36:50	7-12
G 40:00	4-13
G 40:00	2-8
23:07	2-6
03:10	0-0
09:04	1-1

0 Barry Evans
2 Yann Farell
32 Chad Venning
1 Kyrell Luc
5 Daryl Banks III
4 Moses Flowers
11 Anouar Mellouk 0-0 1 3-4 4 0-0 4 4-4 0 2-2 0 0-0 0 0-0 0 0-1 2-7 0-0 4-6 2-5 1-4 0-0 1 14 11 4 3 0 0 0 10 7 4 3 0 3 3 1 2 0 35 Anquan Hill 1-1 1-1 0-0 0 UND SBU 8 8 30 18 9 9 9 0 6 10 8 Biggest lead 0 (1st 20:00) 13 (1st 8:48) Turnovers Best Scoring Run 4(1st 6:31) 6(1st 13:54) Paint Second Chance HND 20 31 51 Lead Changes Times Tied 0
Time with Lead 00:00 39:23 Fast Breaks

GAME #20/20 MICHIGAN ST, 52 NOTRE DAME, 70 Nov. 30, 2022 Purcell Pavilion (South Bend, IN)

Michigan St. at Notre Dame NC44

28.69

100

40.7% 40.0% 100% 38.9% 33.3% 100.0%

55.29

61.5% 40% 44.0% 23.1% 8-13 2-5 2-5 11-25 3-13 3-3 27-54 11-26 1009

50.0% 42.3%

Be Le Tir Tir

10-27 2-7 2-2

11-27 2-5 4-4 21-54 4-12

3PT% FT%

Michigan St. FG M-A | 3P | FT | Rebounds | Fouls | NO. Name NO. Name

10 Joey Hauser
22 Mady Sissoko
1 Pierre Brooks
2 Tyson Walker
11 A.J. Hoggard
0 Jaxon Kohler
43 Jason Whitens
5 Tre Holloman
15 Carson Cooper BS BA
0 0
0 0
0 1
0 1
2 1
0 0
0 0
0 0
0 0 -20 -6 -12 -21 -16 -5 -2 6-13 0 1 0 2 3 1 0 G 22:20 G 28:49 G 36:32 G 32:18 07:18 13:52 2-5 1-4 4-13 5-13 1-2 0-0 1-2

22	Mady Sissoko	С	22:20	2-5	0-0	0-0	2	6	8	2	1	4	1	1	0	0	0	-6	FT%
1	Pierre Brooks	G	28:49	1-4	1-3	0-0	0	3	3	1	2	3	0	0	0	0	1	-12	2 nd FG%
2	Tyson Walker	G	36:32	4-13	2-4	2-2	0	4	4	2	1	12	2	2	2	0	1	-21	3PT%
11	A.J. Hoggard	G	32:18	5-13	1-4	4-4	0	3	3	4	5	15	3	3	0	2	1	-16	FT%
0	Jaxon Kohler		07:18	1-2	0-0	0-0	0	1	1	1	1	2	0	1	0	0	0	-5	GM FG%
43	Jason Whitens		13:52	0-0	0-0	0-0	0	1	1	0	0	0	0	0	1	0	0	-2	3PT%
5	Tre Holloman		11:21	1-2	0-0	0-0	0	1	1	1	0	2	1	0	0	0	0	-6	FT%
15	Carson Cooper		08:31	1-2	0-0	0-0	0	0	0	1	1	2	0	0	0	0	0	-8	Dead B
14	Davis Smith		03:11	0-0	0-0	0-0	0	0	0	0	0	0	0	0	0	0	0	6	
Tear	m						1	0	1			0		1					
													-						
Tota	als			21-54	4-12	6-6	3	26	29	12	12	52	8	8	4	2	3	-18	
	als			21-54	4-12	6-6	3	26	29	12	12	52				_	-	-18 ONE	
Tota	Dame - 70		Red	21-54 cord: 6-1		6-6	3	26	29	12	12	52				_	-		
Tota			Rec			6-6			29 nds		12 ouls		Т	echr	ical	Foul	-	ONE	Shootin
Tota			Red	ord: 6-1			Re	ebou		Fo			Т		ical	Foul	ls::N		
Tota	Dame - 70	F	Min	ord: 6-1	3P	FT	Re	ebou	nds	Fo	ouls		Т	echr	ical	Foul	s::N	ONE	Shootin
Notre NO.	Dame - 70	F G	Min 38:31	FG M-A	3P M-A	FT M-A	Re or	ebou	nds тот	Fo	ouls FD	TP	AS	TO	ical	Foul Blo	ls::N	+/-	Shootin
Notre NO.	Dame - 70 Name Nate Laszewski		Min 38:31	FG M-A 4-9	3P M-A 1-4	FT M-A 0-0	Re or	bou DR 7	nds тот 8	Fo	ouls FD 4	TP	AS 2	TO 0	ical	Blo BS	ls::N	+/- 18	Shootin 1st FG% 3PT%
Notre NO.	Dame - 70 Name Nate Laszewski JJ Starling	G	Min 38:31 32:03 38:26	FG M-A 4-9 6-14	3P M-A 1-4 0-7	FT M-A 0-0 2-3	Re or 1	DR 7	nds TOT 8 4	FC PF 2	ouls FD 4	TP 9 14	AS 2 2 2	TO 0 0	ST 1	Blo BS 0 2	ls::N	+/- 18 14	Shootin 1 st FG% 3PT% FT%
Notre NO. 14 1 3	Dame - 70 Name Nate Laszewski JJ Starling Trey Wertz	G G	Min 38:31 32:03 38:26	FG M-A 4-9 6-14 2-6	3P M-A 1-4 0-7 2-4	FT M-A 0-0 2-3 2-2	Re or 1 1	DR 7 3 4	nds тот 8 4 4	FC PF 2 1 2	puls FD 4 2	TP 9 14 8	AS 2 2 7	TO 0 0 3	ST 1 1 0	Blo BS 0 2 0	ls::N	+/- 18 14 18	Shootin 1st FG% 3PT% FT% 2 nd FG%
Notre NO. 14 1 3 5	Dame - 70 Name Nate Laszewski JJ Starling Trey Wertz Cormac Ryan	G G	Min 38:31 32:03 38:26 40:00	FG M-A 4-9 6-14 2-6 8-11	3P M-A 1-4 0-7 2-4 6-7	FT M-A 0-0 2-3 2-2 1-2	Re OR 1 1 0 0	DR 7 3 4 3	nds TOT 8 4 4 3	FC PF 2 1 2 3	9 PD 4 2 1 2	9 14 8 23	AS 2 2 7	TO 0 0 3 2	ST 1 1 0 0	Blo BS 0 2 0	Is::N	+/- 18 14 18	Shootin 1st FG% 3PT% FT% 2 nd FG% 3PT%

27-54 11-26 5-8 4 26 30 12 12 70 13 6 2 3 2 18

							Tec	chnica	I Fouls
	MSU	ND	Points from	MSU	ND				
Biggest lead	2 (1 st 18·15)	23 (1st 4:33)	Turnovers	6	10	Period	,		
		- (,	Turriovers	-			1st	2nd	TOT
Best Scoring Run	6(1 st 0:36)	10(1st 13:23)	Paint	26	26	MSU	24	28	52
Lead Changes		1	Second Chance	6	0	MSU	24	28	52
Times Tied		1	Fast Breaks	4	5	ND	42	28	70
Time with Lead	00:07	36:44	Bench	6	4	ND	42	26	70

GAME SYRACUSE, 62 • NOTRE DAME, 61 Dec. 3, 2022 Purcell Pavilion (South Bend, IN)

NC44

Syracuse at Notre Dame Purcell Pavilion at the Joyce Center, No

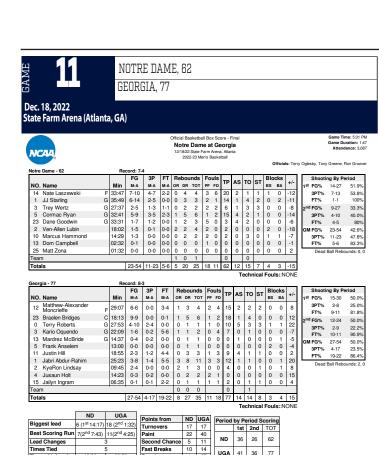
AS TO ST BIOCKS M-A OR DR TOT PF FD TP Shootii 1st FG% 3PT% FT% 2nd FG% 3PT% FT% GM FG% 3PT% FT% 50.0% 30.0% 100% NO. Name NO. Name

O Chris Bell
13 Benny Williams
14 Jesse Edwards
3 Judah Mintz
11 Joseph Girard III
5 Justin Taylor
2 John Bol Ajak
10 Symir Torrence
Team 15-30 Min MA
F 10:10 1-2
F 21:50 1-4
C 40:00 10:15
G 38:17 4-10
G 37:25 9-18
29:43 2-5
18:17 1-3
04:18 0-1 M-A M-A 0-1 0-0 0-1 0-0 0-0 2-2 0-3 1-2 2-10 0-0 1-3 0-0 0-0 0-0 0-0 0-0 0 2 0 0 5 9 0 2 0 5 0 4 0 0 3-10 2-2 2 0 14 2 5 4 0 1 0 3 0 0 0 0 2-2 13-28 0-8 1-2 28-58 3-18 3-4 46.4% 0.0% 50% 0 1 1 0 48.3% 16.7% 75.0% Totals 28-58 3-18 3-4 5 25 30 9 Technical Fouls: Girard III 2nd 8:18

Notre	Dame - 61		Red	ord: 6-2															_			
				FG	3P	FT	Re	bou	ınds	Fo	uls	ТР	۸.	то	ст	Blo	cks	+/-		Shootii	ng By Pe	riod
NO.	Name		Min	M-A	M-A	M-A	OR	DR	TOT	PF	FD	11-	AS	10	31	BS	BA	+/-	1 st	FG%	13-29	44.8%
14	Nate Laszewski	F	33:50	1-6	0-2	0-0	1	6	7	1	0	2	3	2	1	1	0	0		3PT%	8-18	44.4%
-1	JJ Starling	G	27:54	3-9	1-6	0-0	0	1	1	1	1	7	1	0	1	0	0	-4		FT%	1-2	50%
3	Trey Wertz	30:15	2-9	2-9	0-0	1	2	3	2	1	6	1	4	1	0	0	6	2 nd	FG%	10-31	32.3%	
5	Cormac Ryan	G	35:10	5-11	4-8	0-0	0	3	3	0	1	14	3	2	1	1	0	-4		зрт%	3-15	20.0%
23	Dane Goodwin	G	35:49	6-13	3-4	1-1	4	5	9	1	1	16	3	0	0	0	0	-3		FT%	3-3	100%
2	Ven-Allen Lubin		18:16	4-6	0-0	2-3	4	4	8	0	2	10	1	0	0	0	0	-3	GM	FG%	23-60	38.3%
10	Marcus Hammond		18:46	2-6	1-4	1-1	0	2	2	1	3	6	3	0	0	1	0	3		3PT%	11-33	33.3%
Tear	n					•	2	2	4			0		2						FT%	4-5	80.0%
Tota	ls			23-60	11-33	4-5	12	25	37	6	9	61	15	10	4	3	0	-1		Dead	Ball Rebo	unds: 0, 0
							•						Te	echn	ical	Fou	s::N	ONE				

	01/10								
	SYR	UND	Points from	CVD	UND				
iggest lead	E (200d 2-20)	5 (1st 16:04)				Period	by Pe	erioa S	coring
	- \ -/	3 (1110.04)	Turnovers	13	6		1st	2nd	TOT
est Scoring Run	7(1st 6:20)	6(2 nd 0:29)	Paint	34	18				
ead Changes	1	2	Second Chance	8	17	SYR	35	27	62
mes Tied	1	2	Fast Breaks	4	0	UND	35	26	61
me with Lead	19:04	12:15	Bench	7	16	UND	33	20	61

10MARQUETTE, 79 GAME NOTRE DAME, 64 Dec. 11, 2022 Purcell Pavilion (South Bend, IN) Official Basketball Box Score - Final Marquette at Notre Dame Purceil Pavilion at the Joyce Center, Notre Da 2022-23 Men's Basketball NC44 FG Min M-A F 29:07 4-10 F 32:45 7-10 | Text | NO. Name 12 Olivier-Maxence Prosper 13 Oso Ighodaro 3PT% FT% ad FG% 3PT% FT% M FG% 3PT% FT% 22.2% 50% 48.6% 28.6% 100% 47.8% 26.1% 69.2% 2-9 4-8 4-8 18-37 4-14 5-5 32-67 6-23 9-13 1 Kam Jones
4 Stevie Mitchell
11 Tyler Kolek
23 David Joplin
5 Chase Ross
22 Sean Jones
21 Ben Gold
25 Caleb Kozinski
40 Keeyan Itejere
41 Jonah Lucas
42 Michael Kennedy
51 RJ Walson Kam Jones G 35:00 G 18:42 0 0 0 0 1 0 0 0 0 0 35:06 17:27 14:49 14:49 08:30 03:29 01:01 01:01 01:01 01:01 01:01 otre Dame - 64 Min M-A F 32:31 7-15 G 32:34 4-12 3P M-A 3-7 2-3 FT Rebounds
MAA OR DR TOT
3-4 3 4 7
2-4 2 2 4
1-2 0 3 3
2-2 0 3 3
2-2 0 0 2 2
0-0 2 2 4
0-0 1 3 4
0-0 0 0 0 0
0-0 0 1 1
0-0 0 0 0 0
1 3 4 ST Blocks BS BA 0 0 0 0 0 2 1 0 0 0 1 0 0 0 0 0 1 1 1 0 0 0 0 0 0 0 0 0 0 0 0 0 0 0 0 35.79 33.39 62.59 NO. Name 10-28 4-12 5-8 13-27 6-13 3-4 23-55 10-25 8-12 14 Nate Laszewski 1 JJ Starling 0 0 1 2 3 2 2 1 4 2 0 0 3 1 0 0 0 0 0 0 -17 -13 -14 -13 -16 -3 -1 2 0 3PT% FT% od FG% 3PT% FT% M FG% 3PT% FT% 20 12 7 7 6 4 8 0 0 1 JJ Starling 3 Trey Wertz 5 Cormac Ryan 23 Dane Goodwin 2 Ven-Allen Lubin 10 Marcus Hammond 25 Matt Zona 13 Dom Campbell 12 Tony Sanders Jr. Team G 32:34 G 29:26 G 25:54 G 36:59 15:37 23:53 01:37 01:01 00:28 2-6 2-5 3-8 2-3 3-5 0-1 0-0 0-0 2-5 1-4 0-2 0-0 2-3 0-1 0-0 0-0 2 3 3 1 3 1 4 0 2 0 0 0 0 0 48.1% 46.2% 75% 41.8% 40.0% 66.7% 23-55 10-25 8-12 9 23 32 16 12 64 13 10 1 4 3 -15 MARQ ND Biggest lead 20 (2nd 2:57) 3 (1st 12:25) Turnovers
Paint
Second Chance 10 7 50 22 22 7 Best Scoring Run 11(2nd 4:16) 8(2nd 10:41) 34 45 79 Fast Breaks Times Tied 2 2 Time with Lead 31:44 03:56



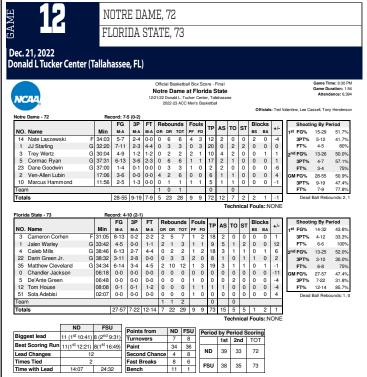
36

UGA 41

4 27

Time with Lead 12:30 23:50

Bench



13

JACKSONVILLE, 43 NOTRE DAME, 59

Dec. 27, 2022 Purcell Pavilion (South Bend, IN)

NC44

Jacksonville at Notre Dame

Jacks	Oliville - 43		nec	2010: 7-4															
				FG	3P	FT	Re	bou	nds	Fo	uls	TP	•	то	от.	Blo	cks		lΓ
NO.	Name		Min	M-A	M-A	M-A	OR	DR	TOT	PF	FD	IP	AS	10	51	BS	BA	+/-	15
15	Osayi Osifo	F	13:51	0-1	0-0	0-0	0	4	4	4	0	0	0	3	0	1	1	-8	iΙ
3	Kevion Nolan	G	36:53	3-14	2-6	1-2	1	8	9	1	5	9	3	3	3	0	2	-8	i I
10	Gyasi Powell	G	34:35	4-9	0-2	4-4	0	2	2	1	2	12	1	3	0	0	0	-12	2 ^r
11	Jordan Davis	G	37:44	3-8	1-2	0-0	0	5	5	0	0	7	2	2	0	0	1	-14	i I
20	Jarius Cook	G	02:47	0-1	0-0	0-0	0	0	0	0	0	0	0	0	1	0	0	1	i I
0	Omar Payne		23:53	5-6	0-0	0-0	1	8	9	3	1	10	0	2	1	2	0	-6	G
2	Dylan O'Hearn		34:29	2-7	1-4	0-0	2	5	7	1	0	5	0	2	0	1	0	-18	i I
23	Sejr Deans		05:29	0-2	0-0	0-0	1	0	1	1	0	0	0	0	0	0	0	-8	i I
22	Jalen Nesmith		06:25	0-0	0-0	0-0	0	0	0	0	0	0	0	1	0	0	0	-3	i
1	Oumar Koureissi		02:16	0-0	0-0	0-0	0	0	0	0	0	0	0	0	0	0	0	-2	i
14	Carson Brown		01:38	0-1	0-1	0-0	0	0	0	0	0	0	0	0	0	0	0	-2	i
Tear	n		•	•		•	1	1	2			0		1					i
Tota	ls			17-49	4-15	5-6	6	33	39	11	8	43	6	17	5	4	4	-16	ĺ

| Shooting By P | 1st FG% 8-27 | 3-9 | FT% 0-0 | 0-0 | 25 | 3PT% 1-6 | FT% 5-6 | 3M FG% 17-49 | 3PT% 4-15 | FT% 5-6 | Dead Ball Robin 0% 40.9% 16.7% 83.3% 34.7% 26.7% 83.3%

WOU C	Daille - 35		nec	coru. o-s														
				FG	3P	FT	Re	bou	ınds	Fo	uls	TP	AS	то.		Blo	cks	+/-
NO.	Name		Min	M-A	M-A	M-A	OR	DR	TOT	PF	FD	IP	AS	10	51	BS	BA	+/-
14	Nate Laszewski	F	32:06	2-5	0-3	1-1	0	7	7	1	5	5	0	2	0	1	0	12
1	JJ Starling	G	30:19	5-12	1-3	0-1	3	5	8	2	1	11	3	3	0	0	1	13
3	Trey Wertz	G	27:50	3-7	0-3	0-0	0	3	3	0	1	6	2	0	2	1	0	4
5	Cormac Ryan	G	31:48	2-9	1-6	1-1	0	0	0	2	1	6	1	1	1	0	0	5
23	Dane Goodwin	G	29:46	5-12	2-5	0-0	1	1	2	1	2	12	3	0	2	0	2	4
2	Ven-Allen Lubin		15:42	1-4	0-0	0-0	0	3	3	1	0	2	1	0	1	1	1	13
10	Marcus Hammond		24:19	6-11	3-7	0-1	0	3	3	1	1	15	3	0	1	1	0	19
4	Alex Wade		01:38	0-1	0-0	0-0	0	0	0	0	0	0	0	0	0	0	0	2
12	Tony Sanders Jr.		01:38	0-0	0-0	0-0	0	0	0	0	0	0	0	1	0	0	0	2
13	Dom Campbell		01:38	0-0	0-0	0-0	0	2	2	0	0	0	0	0	0	0	0	2
24	Robby Carmody		01:38	0-0	0-0	0-0	0	0	0	0	0	0	0	0	0	0	0	2
25	Matt Zona	01:38	1-1	0-0	0-0	1	0	-1	0	0	2	0	0	0	0	0	2	
Tean	n						1	2	3			0		0				_
Tota	ls			25-62	7-27	2-4	6	26	32	8	11	59	13	7	7	4	4	16

,		Shooti	ng By Pe	riod
-	1 st i	G%	9-31	29.0%
2	1	BPT%	2-16	12.5%
3		-T%	1-2	50%
1	2 nd l	FG%	16-31	51.6%
5		3PT%	5-11	45.5%
1	1	FT%	1-2	50%
3	GMI	FG%	25-62	40.3%
9	;	3PT%	7-27	25.9%
2		FT%	2-4	50.0%
2	1	Dead	Ball Rebo	unds: 0, 0
>	l			

7 (1st 11:14) 16 (2nd 1:51) Best Scoring Run 7(1st 11:14) 9(2nd 8:46) Lead Changes 13:58 21:47 Time with Lead

oints from	JU	ND	Perio	d by F	eriod 9	Scoring
urnovers	5	17		1st	2nd	TOT
aint	20	34				- 10
econd Chance	4	6	JU	19	24	43
ast Breaks	2	7	ND	21	38	59
ench	15	19	IND	21	30	39

#14/16 MIAMI, 76 NOTRE DAME, 65

Dec. 30, 2022 Purcell Pavilion (South Bend, IN)

NC44

GAME

Miami (FL) at Notre Dame

Miam	i (FL) - 76		Re	cord: 13	3-1 (4-0)															
				FG	3P	FT	Re	bou	nds	Fo	uls	1	AS			Blo	cks		Shoot	ing By Pe	eriod
NO.	Name		Min	M-A	M-A	M-A	OR	DR	TOT	PF	FD	IP	AS	10	51	BS	BA	+/-	1st FG%	12-26	46.29
15	Norchad Omier	F	29:39	8-11	0-0	2-4	3	4	7	3	2	18	0	0	2	3	0	14	3PT%	3-9	33.39
2	Isaiah Wong	G	35:57	4-11	0-4	7-7	1	3	4	1	5	15	3	2	1	0	1	13	FT%	6-10	609
11	Jordan Miller	G	34:28	4-9	0-1	4-8	4	4	8	3	5	12	2	2	2	0	1	10	2 nd FG%	17-31	54.89
24	Nijel Pack	G	30:45	8-13	5-8	0-0	0	3	3	3	1	21	0	1	4	0	0	14	3PT%	2-8	25.09
55	Wooga Poplar	G	19:03	2-5	0-1	0-0	0	2	2	0	0	4	1	0	0	0	2	-2	FT%	7-10	709
0	AJ Casey		10:21	0-0	0-0	0-0	0	3	3	0	0	0	0	1	0	0	0	-3	GM FG%	29-57	50.99
4	Bensley Joseph		23:23	1-6	0-3	0-0	0	1	1	0	0	2	0	2	0	0	0	2	3PT%	5-17	29.49
1	Anthony Walker		05:32	1-1	0-0	0-1	1	1	2	1	2	2	0	0	0	0	0	1	FT%	13-20	65.09
5	Harlond Beverly		10:52	1-1	0-0	0-0	0	1	1	0	0	2	4	1	2	0	0	6	Dead	Ball Rebo	ounds: 3.
Tear	n						0	1	1			0		0		•					
Tota	ıls			29-57	5-17	13-20	9	23	32	11	15	76	10	9	11	3	4	11			
													Τ.			F	N.I	ONIE			

ord: 9-6 (9-5)

FG 3P F Rebounds Fouls

MA MA MA 0-7 P 9 2 3

38 25 1-1 2 7 9 2 2

6-9 35 0-0 0 3 3 4 0

2-10 28 20 9 9 2 2

1-11 0-1 0-0 1 1 2 0 0

2-4 0-0 1-2 2 0 2 2 1

0-8 25 2 1 1 2 2 0 2

0-9 0-0 0 0 0 1 0 0 2

1 0 1 2 2 0 2 2 1

0-0 0 0 0 1 1 0 1

1 2 3 | FG | Max | NO. Name

14 Nate Laszewski
1 JJ Starling
3 Trey Wertz
5 Cormac Ryan
23 Dane Goodwin
2 Ven-Allen Lubin
10 Marcus Hammond
13 Dom Campbell FF% 3PT% FT% 3PT% 3PT% FT% M FG% 3PT% FT% 40.09 20:24 20:24 32:12 35:11 30:20 18:46 27:32 03:41 41.4% 35.7% 100% 44.6% 37.5%

	MIA	ND
Biggest lead	14 (2 nd 5:59)	3 (1 st 0:49)
Best Scoring Run	9(2 nd 8:28)	8(1st 5:36)
Lead Changes	4	
Times Tied	3	
Time with Lead	34:53	02:43

16

Dean E. Smith Center (Chapel Hill, NC)

Points from	MIA	ND	Period	by P	eriod S	Scoring
Turnovers	25	7		1st	2nd	TOT
Paint	42	30		33		70
Second Chance	9	10	MIA	33	43	76
Fast Breaks	10	0	ND	34	31	65
Bench	6	17	ND	34	31	60

NOTRE DAME, 63

BOSTON COLLEGE, 70

Jan. 3, 2023 Conte Forum (Chestnut Hill, Mass.)

NC44

48.4% 38.5% 75% 31.0% 31.3% 33.3% 40.0% 34.5% 50.0%

NC44

GAME

Jan. 7, 2023

Notre Dame - 6

NO. Name

14 Nate Laszewski
1 JJ Starling
5 Cormac Ryan
10 Marcus Hammond
23 Dane Goodwin
3 Trey Wertz
25 Matt Zona
13 Dom Campbell
12 Tony Sanders Jr.
24 Robby Carmody
Team

Official Basketball Box Score - Final

Notre Dame at North Carolina

01/07/23 Smith Center, Chapel Hill

2022-23 Men's Basketball

NOTRE DAME, 64

NORTH CAROLINA, 81

st FG% 3PT% FT% ad FG% 3PT% FT% M FG% 3PT% FT%

50.09 50.09 44.49 45.59 33.39 709 47.79 42.19 57.99 16-32 5-10 4-9 15-33 3-9 7-10 31-65 8-19 11-19

-16 -17 -11 -12 -10 -10 -8 -2 0

| Record: 8-8 (0-5) | FT | Rebounds | Fouls |

25-60 7-18 7-14 7 25 32 16 14 64 11 8 5 1 6 -17

FG 3P
M-A M-A
2-7 0-5
6-14 3-6
2-9 2-5
5-11 1-6
6-12 3-5
0-0 0-0
2-5 1-2
1-2 0-0 BS BA
0 0 0
0 3
1 0 0
0 0 0
0 0 0
0 0 0
0 0 0 M-A OR DR TOT PF FD
4 1
2 2
3 1
0 2
2 4
1 1
3 0
2 1 6 3 16 2 6 2 11 0 16 2 1 0 5 1 2 0 3PT% 5-13 FT% 3-4 d FG% 9-29 3PT% 5-16 FT% 2-6 M FG% 24-60 3PT% 10-29 FT% 5-10 F 34:54

NO. Name NO. Name

14 Nate Laszewski
1 JJ Starling
3 Trey Wertz
5 Cormac Ryan
23 Dane Goodwin
2 Ven-Allen Lubin
10 Marcus Hammond
25 Matt Zona
Team F 34:54 G 28:57 G 35:20 G 34:10 G 34:50 00:44 21:38 09:27

Bosto	on College - 70		Re	cord: 8-	7 (2-2)													
NO.	Name		Min	FG M-A	3P M-A	FT M-A	Re				uls FD	TP	AS	то	ST	Blo BS	CKS BA	+/-
1	T.J. Bickerstaff	F	15:40	1-1	0-0	0-2	1	3	4	1	1	2	0	2	0	0	0	-10
10	Prince Aligbe	F	24:28	5-8	0-2	5-6	2	5	7	1	3	15	1	2	0	0	0	0
3	Jaeden Zackery	G	36:41	7-10	1-2	3-5	1	3	4	3	4	18	3	1	0	0	0	7
5	DeMarr Langford Jr.	G	35:58	1-6	0-0	2-2	1	6	7	0	2	4	8	1	0	0	0	8
11	Makai Ashton-Langford	G	32:11	5-12	1-4	1-2	0	1	1	2	2	12	2	2	0	1	1	3
12	Quinten Post		24:42	5-9	0-1	0-0	2	7	9	0	3	10	1	1	0	2	0	17
24	CJ Penha		08:53	1-2	0-1	1-2	0	0	0	1	2	3	0	0	1	0	0	4
45	Mason Madsen		15:10	2-4	0-2	0-0	0	2	2	1	0	4	2	0	0	0	0	3
21	Devin McGlockton		06:17	1-2	0-0	0-0	0	3	3	3	0	2	0	0	0	0	0	3
Tear	n						1	3	4			0		0				
Tota	ls			28-54	2-12	12-19	8	33	41	12	17	70	17	9	1	3	1	7

staff	F	15:40	1-1	0-0	0-2	1	3	4	1	1	2	0	2	0	0	0	-10
be	F	24:28	5-8	0-2	5-6	2	5	7	1	3	15	1	2	0	0	0	0
ckery	G	36:41	7-10	1-2	3-5	1	3	4	3	4	18	3	1	0	0	0	7
ngford Jr.	G	35:58	1-6	0-0	2-2	1	6	7	0	2	4	8	1	0	0	0	8
ton-Langford	G	32:11	5-12	1-4	1-2	0	1	1	2	2	12	2	2	0	1	1	3
st		24:42	5-9	0-1	0-0	2	7	9	0	3	10	1	1	0	2	0	17
		08:53	1-2	0-1	1-2	0	0	0	1	2	3	0	0	1	0	0	4
dsen		15:10	2-4	0-2	0-0	0	2	2	1	0	4	2	0	0	0	0	3
Blockton		06:17	1-2	0-0	0-0	0	3	3	3	0	2	0	0	0	0	0	3
						1	3	4			0		0				
			28-54	2-12	12-19	8	33	41	12	17	70	17	9	1	3	1	7
												Te	echn	ical	Fou	ls::N	ONE

В	С	-			1		_	١								
										Te	echn	ical	Fou	ls::N	ONE	
	28-54	2-12	12-19	8	33	41	12	17	70	17	9	1	3	1	7	
	•	•		1	3	4			0		0					
7	1-2	0-0	0-0	0	3	3	3	0	2	0	0	0	0	0	3	l
)	2-4	0-2	0-0	0	2	2	1	0	4	2	0	0	0	0	3	
3	1-2	0-1	1-2	0	0	0	1	2	3	0	0	1	0	0	4	
2	5-9	0-1	0-0	2	7	9	0	3	10	1	1	0	2	0	17	
ı	5-12	1-4	1-2	0	1	1	2	2	12	2	2	0	1	1	3	ı
3	1-6	0-0	2-2	1	6	7	0	2	4	8	1	0	0	0	8	ı
ı	7-10	1-2	3-5	1	3	4	3	4	18	3	1	0	0	0	7	
3	5-8	0-2	5-6	2	5	7	1	3	15	1	2	0	0	0	0	ı

Poin	ts fron	1	N	DI	вС	P	erio	d by	Peri	od s	Scor	ina		
								Te	echn	ical	Fou	ls::N	ONE	
2-12	12-19	8	33	41	12	17	70	17	9	1	3	1	7	
		1	3	4			0		0					
0-0	0-0	0	3	3	3	0	2	0	0	0	0	0	3	Dea
0-2	0-0	0	2	2	1	0	4	2	0	0	0	0	3	FT%
0-1	1-2	0	0	0	1	2	3	0	0	1	0	0	4	3PT ⁹
0-1	0-0	2	7	9	0	3	10	1	1	0	2	0	17	GM FG%
1-4	1-2	0	1	1	2	2	12	2	2	0	1	1	3	FT%
0-0	2-2	1	6	7	0	2	4	8	1	0	0	0	8	3PT ^e
1-2	3-5	1	3	4	3	4	18	3	1	0	0	0	7	2 nd FG%

	Shooti	ng By Pe	eriod
1 st	FG%	15-25	60.0%
	3PT%	1-4	25.0%
	FT%	3-6	50%
2 nd	FG%	13-29	44.8%
	3PT%	1-8	12.5%
	FT%	9-13	69.2%
3M	FG%	28-54	51.9%
	3PT%	2-12	16.7%
	FT%	12-19	63.2%

Ortin	Carolina - 81		не	cord: 11			_	_		_	_	_	_		_			_
				FG	3P	FT	Re	bou	nds	Fo	uls	TP	ΔS	то	ST	Blo	cks	+
NO.	Name		Min	M-A	M-A	M-A	OR	DR	TOT	PF	FD		~~		٠.	BS	BA	Ι.
5	Armando Bacot	П	31:21	9-17	0-0	3-7	6	7	13	2	7	21	4	2	0	2	0	0,
0	Seth Trimble	G	23:03	1-2	0-1	1-4	0	3	3	2	2	3	4	2	0	2	0	
1	Leaky Black	G	22:40	2-7	0-2	0-0	1	6	7	2	0	4	3	0	2	2	0	1
2	Caleb Love	G	36:07	6-16	3-6	3-3	0	3	3	3	2	18	2	1	2	0	1	1
4	RJ Davis	G	36:13	5-11	2-4	1-2	0	5	5	2	1	13	5	1	3	0	0	1
14	Puff Johnson		22:08	4-5	2-3	1-1	2	4	6	2	1	11	1	0	0	0	0	1
11	D'Marco Dunn		15:19	2-2	1-1	2-2	1	0	1	1	1	7	0	0	0	0	0	l
13	Jalen Washington		06:22	1-2	0-0	0-0	1	2	3	1	0	2	0	2	0	0	0	
22	Justin McKoy		03:47	0-1	0-1	0-0	0	0	0	0	0	0	0	0	0	0	0	Г
3	Dontrez Styles		01:30	0-0	0-0	0-0	0	0	0	0	0	0	0	0	0	0	0	١.
24	Tyler Nickel		01:30	1-2	0-1	0-0	1	0	1	0	0	2	0	0	0	0	0	١.
Tean	n						1	2	3			0		0				ī
Γota	ls		31-65	8-19	11-19	13	32	45	15	14	81	19	8	7	6	1	ŀ	

						Tec	chnic	al Foul	s:Love 2	2 nd
	ND	UNC	Points from	ND	UNC	Period	hy D	ariad S	coring	
		18 (2 nd 1:33)	Turnovers	12	13	renou	1st	2nd	TOT	
Best Scoring Run	7(1 st 13:10)	9(1 st 8:05)	Paint	26	36					
Lead Changes		4	Second Chance	9	12	ND	28	36	64	
Times Tied		2	Fast Breaks	4	9	UNC	41	40	81	
Time with Lead	02:51	34:22	Bench	12	22	UNC	41	40	81	
		•						•		

Biggest lead 10 (2nd 17:53) 7 (2nd 0:20) | Turnovers | 6 | 4 |
Paint	24	38
Second Chance	4	7
Fast Breaks	5	8
Bench	8	19
Times Tied
Time with Lead 34 36 37:19 01:43

GEORGIA TECH, 72 NOTRE DAME, 73 (OT)

Jan. 10, 2023 Purcell Pavilion (South Bend, IN)

NC44

Georgia Tech at Notre Dame

Georg	jia Tech - 72		Red	cord: 8-	8 (1-5)																
				FG	3P	FT	Re	bou	ınds	Fo	uls	TD	AS	то	ет	Blo	cks	+/-	Shooti	ng By Pe	riod
NO.	Name		Min	M-A	M-A	M-A	OR	DR	TOT	PF	FD	11	AS	10	31	BS	BA	+/-	1st FG%	12-32	37.5%
4	Ja'von Franklin	F	44:57	5-7	0-0	2-4	6	6	12	1	3	12	3	0	1	4	0	2	3PT%	4-15	26.7%
24	Rodney Howard	С	13:02	1-3	0-0	0-0	2	1	3	2	0	2	0	1	1	0	0	-12	FT%	1-2	50%
0	Lance Terry	G	34:55	1-9	0-4	2-2	0	2	2	3	3	4	1	0	1	0	3	-13	2 nd FG%	13-27	48.1%
3	Dallan "Deebo" Coleman	G	27:11	2-8	0-6	2-2	0	4	4	2	3	6	1	1	0	0	0	-3	3PT%	3-9	33.3%
13	Miles Kelly	G	39:06	3-10	3-7	2-2	1	2	3	2	1	11	1	4	3	0	0	2	FT%	7-8	87.5%
5	Deivon Smith		36:10	7-12	2-4	0-0	2	8	10	4	4	16	7	4	0	1	2	7	:OTFG%	2-7	28.6%
11	Tristan Maxwell		11:01	1-5	1-3	0-0	0	2	2	2	0	3	0	1	0	0	0	11	3PT%	1-3	33.3%
1	Kyle Sturdivant		18:38	7-12	2-3	2-2	0	2	2	2	1	18	1	0	1	0	1	1	FT%	2-2	100%
Tear	n		-		•		3	1	4			0		3					GM FG%	27-66	40.9%
Tota	ls			27-66	8-27	10-12	14	28	42	18	15	72	14	14	7	5	6	-1	3PT%	8-27	29.6%
													Tr	echn	ical	Fou	le::N	IONE	FT%	10-12	83.3%
	Technical Fouls::NONE													Dead	Ball Rebo	unds:1,					

																		Deau	Dall Neur	Julius. 1, 0
Notre	Dame - 73	Re	cord: 9-	8 (1-5)																
			FG	3P	FT	Re	bou	nds	Fo	uls	TD	AS	то	от	Blo	cks	. /	Shooti	ng By Pe	eriod
NO.	Name	Min	M-A	M-A	M-A	OR	DR	TOT	PF	FD	IP	AS	10	51	BS	ВА	+/-	1st FG%	9-25	36.0%
14	Nate Laszewski F	41:41	4-8	1-4	5-6	0	7	7	3	6	14	1	2	2	1	1	-2	3PT%	4-9	44.4%
3	Trey Wertz G	36:31	2-7	2-4	0-2	0	4	4	3	1	6	3	0	1	1	0	7	FT%	8-12	66.7%
5	Cormac Ryan G	39:39	5-12	1-4	0-0	1	1	2	1	2	11	3	1	2	2	2	7	2 nd FG%	14-30	46.7%
10	Marcus Hammond G	19:55	2-6	2-5	1-1	0	0	0	1	1	7	0	2	0	1	0	-14	3PT%	3-13	23.1%
23	Dane Goodwin G	41:34	6-11	1-3	6-7	2	10	12	2	5	19	2	3	1	1	1	-3	FT%	4-5	80%
1	JJ Starling	38:22	6-12	2-4	2-3	1	2	3	4	3	16	3	4	1	0	0	8	:OTFG%	2-4	50.0%
25	Matt Zona	03:11	0-0	0-0	0-0	0	0	0	1	0	0	0	1	0	0	0	4	3PT%	2-2	100.0%
13	Dom Campbell	04:07	0-3	0-0	0-0	2	1	3	0	0	0	0	0	0	0	1	-2	FT%	2-2	100%
Tear	n					1	1	2			0		1					GM FG%	25-59	42.4%
Tota	ls		25-59	9-24	14-19	7	26	33	15	18	73	12	14	7	6	5	1	3PT%	9-24	37.5%
_						_			_			T	echn	ical	Fou	leN	ONE	FT%	14-19	73.7%

	GT	ND								
E			Points from	GT	ND	Peri	od b	v Per	iod S	corina
	,	9 (2 nd 16:06)	Turriovers	17	18		1st	2nd	OT1	TOT
Best Scoring Run	8(2 nd 10:31)	11(1 st 12:55)	Paint	32	28				-	70
Lead Changes	1	3	Second Chance	14	6	GT	29	36	/	72
Times Tied	1	0	Fast Breaks	6	4	ND	30	35	8	73
Time with Lead	20:00	16:37	Bench	37	16	ND	30	35	8	/3

NOTRE DAME, 73 SYRACUSE, 78

Jan. 14, 2023 JMA Wireless Dome (Syracuse, NY)

NC44

GAME

Official Basketball Box Score - Final Notre Dame at Syracuse 01/14/23 JMA Wireless Dome, Syracuse 2022-23 Men's Basketball

Notre	Dame - 73	Re	cord: 9-	9 (1-6)																	
			FG	3P	FT	Re	ebou	ınds	Fo	uls	TP	AS	т0		Blo	cks			Shootii	ng By Pe	riod
NO.	Name	Min	M-A	M-A	M-A	OR	DR	TOT	PF	FD	IP	AS	10	51	BS	BA	+/-	1 st	FG%	14-26	53.8%
14	Nate Laszewski	F 35:46	5-8	3-5	1-1	2	8	10	4	2	14	3	0	0	1	0	1		3PT%	9-18	50.0%
1	JJ Starling	3 26:44	3-10	0-3	0-0	0	0	0	4	1	6	2	0	0	0	1	-7		FT%	3-4	75%
3	Trey Wertz	38:07	4-9	4-8	0-0	1	6	7	1	0	12	4	1	0	0	1	-6	2 nd	FG%	13-33	39.4%
5	Cormac Ryan	3 26:13	1-6	1-5	0-0	0	2	2	4	1	3	3	0	1	2	2	3		3PT%	6-19	31.6%
23	Dane Goodwin	38:38	6-13	3-9	0-0	1	1	2	2	0	15	6	1	2	0	1	-5		FT%	1-1	100%
10	Marcus Hammond	22:36	6-10	4-7	2-2	0	1	1	2	3	18	3	0	0	0	0	-9	GN	FG%	27-59	45.8%
2	Ven-Allen Lubin	11:56	2-3	0-0	1-2	1	2	3	2	3	5	0	1	0	0	1	-2		3PT%	15-37	40.5%
Tear	n	•				3	1	4			0		2		•				FT%	4-5	80.0%
Tota	ls		27-59	15-37	4-5	8	21	29	19	10	73	21	5	3	3	6	-5		Dead	Ball Rebo	unds: 0, 0
			•						Te	echn	ical	Fou	s::N	ONE							

Syrac	use - 78	R	ecord: 12	2-6 (5-2)															
			FG	3P	FT	Re	ebou	ınds	Fo	uls	TP		то	ОТ	Blo	cks	+/-	Shooti	ng By Pe	erioc
NO.	Name	Min	M-A	M-A	M-A	OR	DR	TOT	PF	FD	IP	AS	10	51	BS	BA	+/-	1st FG%	14-31	4
0	Chris Bell	F 34:16	6-9	5-8	0-0	0	3	3	1	0	17	0	0	0	0	0	9	3PT%	5-13	38
13	Benny Williams	F 10:52	2-4	1-1	0-0	0	3	3	0	0	5	1	1	0	0	0	-6	FT%	3-3	- 1
14	Jesse Edwards	C 36:02	5-9	0-0	3-4	4	11	15	3	5	13	4	2	0	4	1	2	2 nd FG%	14-23	6
3	Judah Mintz	G 37:57	3-9	0-3	8-10	0	0	0	2	9	14	8	1	0	0	0	6	3PT%	3-6	5
11	Joseph Girard III	G 31:23	2-9	1-5	2-2	0	2	2	0	1	7	4	2	0	0	2	-1	FT%	11-15	7
1	Maliq Brown	29:08	7-8	0-0	1-2	3	3	6	2	3	15	2	0	1	2	0	11	GM FG%	28-54	5
5	Justin Taylor	12:17	2-5	1-2	0-0	0	2	2	0	0	5	1	0	0	0	0	2	3PT%	8-19	4
10	Symir Torrence	04:07	0-0	0-0	0-0	0	0	0	1	1	0	0	0	0	0	0	-1	FT%	14-18	7
55	Mounir Hima	03:58	1-1	0-0	0-0	1	0	1	1	0	2	1	0	0	0	0	3	Dead	Ball Rebo	ound
Tea	n					1	- 1	2			0		0							
Tota	ls		28-54	8-19	14-18	9	25	34	10	19	78	21	6	1	6	3	5			
												Te	chn	ical	Fou	s::N	ONE			

									i ouis
	ND	SYR	Points from	ND	SYR	Period	b D.	id C	
Biggest lead	12 (2 nd 12:54)	5 (2 nd 0:20)	Turnovers	5	7	Period	1st	2nd	TOT
Best Scoring Run	6(1st 12:56)	7(2 nd 7:36)	Paint	20	36				
Lead Changes	11		Second Chance	8	16	ND	40	33	73
Times Tied	8		Fast Breaks	5	4	SYR	36	42	78
Time with Lead	26:19	07:13	Bench	23	22	OTH	36	42	78

FLORIDA ST, 84

NOTRE DAME, 71

Jan. 17, 2023 Purcell Pavilion (South Bend, IN)

GT

Lead Changes
Times Tied
Time with Lead 20:00

Official Basketball Box Score - Final Florida St. at Notre Dame Purcell Pavilion at the Joyce Center, Notr 2022-23 Men's Basketball

45.2% 33.3% 87.5% 59.1% 50.0% 76.2% 50.9% 38.9% 79.3%

35.5% 25.0% 66.7% 41.7% 30.0% 75% 38.8% 28.1% 71.4%

Shooting By Pi
st FG% 11-31
3PT% 3-12
FT% 4-6
and FG% 15-36
3PT% 6-20
FT% 6-8
M FG% 26-67
3PT% 9-32
FT% 10-14
Dead Rall Reby

rio	da St 84		Re	cord: 6-	13 (4-4)													
				FG	3P	FT	Re	bou	nds	Fo	uls	ΤP	AS	то	от	Blo	cks	+/-	ıl
0.	. Name		Min	M-A	M-A	M-A	OR	DR	TOT	PF	FD	ir.	АЗ	10	31	BS	BA	+/-	ı
3	Cameron Corhen	F	29:09	4-6	0-0	2-2	2	2	4	3	1	10	1	1	0	1	0	14	ı
1	Jalen Warley	G	34:18	4-6	1-2	8-10	1	3	4	3	6	17	3	1	0	0	0	9	ı
4	Caleb Mills	G	23:14	3-6	0-1	5-5	1	4	5	2	4	11	3	3	0	1	0	23	ı
22	Darin Green Jr.	G	35:59	6-13	4-8	4-4	0	2	2	0	2	20	1	2	0	0	0	4	ı
15	Matthew Cleveland	G	36:52	5-10	1-3	3-6	0	16	16	1	3	14	5	2	0	3	0	9	ı
5	De'Ante Green		05:14	0-0	0-0	1-2	0	0	0	0	1	1	0	1	0	0	0	2	ı
1	Baba Miller		18:14	2-4	0-1	0-0	1	5	6	2	1	4	0	1	0	0	0	2	ı
0	Chandler Jackson		08:51	2-4	1-1	0-0	0	0	0	2	0	5	1	0	0	0	0	9	ı
2	Tom House		02:32	0-2	0-2	0-0	0	0	0	0	0	0	0	0	0	0	0	-4	1

				FG	3P	FT	Re	bou	ınds	Fo	uls					Blo	cks			Shootin	ng By Peri
NO.	Name		Min	M-A	M-A	M-A	OR	DR	тот	PF	FD	TP	AS	10	ST	BS	BA	+/-	1 st	FG%	14-31
3	Cameron Corhen	F	29:09	4-6	0-0	2-2	2	2	4	3	1	10	1	1	0	1	0	14		3PT%	4-12
1	Jalen Warley	G	34:18	4-6	1-2	8-10	1	3	4	3	6	17	3	1	0	0	0	9		FT%	7-8
4	Caleb Mills	G	23:14	3-6	0-1	5-5	1	4	5	2	4	11	3	3	0	1	0	23	2 nd	FG%	13-22
22	Darin Green Jr.	G	35:59	6-13	4-8	4-4	0	2	2	0	2	20	1	2	0	0	0	4		3PT%	3-6
35	Matthew Cleveland	G	36:52	5-10	1-3	3-6	0	16	16	1	3	14	5	2	0	3	0	9		FT%	16-21
5	De'Ante Green		05:14	0-0	0-0	1-2	0	0	0	0	1	1	0	1	0	0	0	2	GM	FG%	27-53
11	Baba Miller		18:14	2-4	0-1	0-0	1	5	6	2	1	4	0	1	0	0	0	2		3PT%	7-18
0	Chandler Jackson		08:51	2-4	1-1	0-0	0	0	0	2	0	5	1	0	0	0	0	9		FT%	23-29
12	Tom House		02:32	0-2	0-2	0-0	0	0	0	0	0	0	0	0	0	0	0	-4		Dead	Ball Rebour
24	Naheem McLeod		05:37	1-2	0-0	0-0	1	1	2	0	0	2	0	0	0	1	0	-3			
Tear	n						1	2	3			0		1		•					
Tota	ıls			27-53	7-18	23-29	7	35	42	13	18	84	14	12	0	6	0	13			
													Te	chn	ical	Foul	s::N	ONE			

				FG	3P	FT	Re	bou	ınds	Fo	uls	TP	40	то	ст	Blo	cks	+/-
NO.	Name		Min	M-A	M-A	M-A	OR	DR	TOT	PF	FD	11-	AS	10	31	BS	BA	+/-
14	Nate Laszewski	F	26:32	2-5	1-3	2-2	0	3	3	4	4	7	1	0	0	0	1	-13
1	JJ Starling	G	30:20	5-12	1-3	1-2	0	1	1	2	1	12	0	2	0	0	1	-4
3	Trey Wertz	G	28:44	5-14	1-7	4-4	1	2	3	3	3	15	5	0	2	0	1	-14
5	Cormac Ryan	G	30:49	2-7	0-4	2-4	2	4	6	3	3	6	2	1	2	0	0	-3
23	Dane Goodwin	G	38:16	5-11	1-3	0-0	4	4	8	4	1	11	1	0	2	0	0	-10
10	Marcus Hammond		29:51	7-17	5-12	0-0	0	2	2	2	0	19	1	0	1	0	2	-18
2	Ven-Allen Lubin		13:03	0-1	0-0	1-2	1	2	3	0	1	1	0	1	0	0	1	-5
25	Matt Zona		02:25	0-0	0-0	0-0	0	1	1	0	0	0	0	0	0	0	0	2
Tear	n						0	2	2			0		0				
Tota	ls			26-67	9-32	10-14	8	21	29	18	13	71	10	4	7	0	6	-13

	FSU	ND	Points 1
Biggest lead	24 (1 st 11:05)	0 (1 st 20:00)	Turnov
Best Scoring Run	13(1st 16:17)	10(2 nd 3:23)	Paint
Lead Changes	0		Second
Times Tied	0		Fast Br
Time with Lead	39:36	00:00	Bench

Points from	FSU	ND	Period	hı D	oriod C	corina
Turnovers	10	14	renou	1st	2nd	TOT
Paint	28	30		39	45	
Second Chance	4	9	FSU	39	45	84
Fast Breaks	8	7	ND	29	42	71
Bench	12	20	ND	29	42	/1

GAME

BOSTON COLLEGE, 84

NOTRE DAME, 72

Record: 9-11 (3-6)

Jan. 21, 2023 Purcell Pavilion (South Bend, IN)

NC44 Boston College - 84 Official Basketball Box Score - Final Boston College at Notre Dame 01/21/23 Purcell Pavilion at the Joyce Center, Notre Dar 2022-23 Men's Basketball

Officials: Jamie Luckie, A.J. Desai, Jemel Spearman

				FG	3P	FT	Re	bou	nds	Fo	uls	тп	۸0	то	от	Blo	cks	+/-	Shoot	ng By Pe	eriod
NO.	Name	Mi	in	M-A	M-A	M-A	OR	DR	TOT	PF	FD	11-	АЗ	10	31	BS	BA	+/-	1st FG%	14-30	46.7%
10	Prince Aligbe	F 22:	:38	1-3	1-1	2-4	0	2	2	1	2	5	2	0	1	0	0	17	3PT%	7-11	63.6%
12	Quinten Post	F 30:	:23	10-14	4-5	5-5	4	10	14	3	5	29	0	4	0	2	0	19	FT%	1-2	50%
3	Jaeden Zackery	30:	:52	1-3	0-1	2-2	0	4	4	5	1	4	3	2	1	0	1	7	2 nd FG%	15-21	71.4%
5	DeMarr Langford Jr. 0	33:	:51	4-6	0-0	2-2	0	1	1	3	1	10	4	1	3	0	0	26	3PT%	4-8	50.0%
11	Makai Ashton-Langford	35:	:11	6-14	4-8	4-4	0	2	2	1	5	20	7	1	1	1	0	18	FT%	14-15	93.3%
1	T.J. Bickerstaff	17:	:22	3-3	0-0	0-0	0	3	3	2	0	6	1	3	1	0	0	-5	GM FG%	29-51	56.9%
21	Devin McGlockton	09:	:37	1-2	0-0	0-0	0	1	1	1	0	2	1	0	0	0	0	-7	3PT%	11-19	57.9%
45	Mason Madsen	20:	:06	3-6	2-4	0-0	0	2	2	4	0	8	2	1	1	0	0	-15	FT%	15-17	88.2%
Tea	m		0	1	1			0		0					Dead	Ball Rebo	unds: 2, 0				
Tota	ils			29-51	11-19	15-17	4	26	30	20	14	84	20	12	8	3	1	12			

	D 70		_															ONE			
Notre	Dame - 72		He		-11 (1-8)		-			-				_		ъ.		_	01		
				FG	3P	FT			nds			TP	AS	то	ST		cks	+/-		ing By Pe	
NO.	. Name		Min	M-A	M-A	M-A	OR	DR	TOT	PF	FD					BS	BA		1 st FG%	14-30	46.7%
14	Nate Laszewski	F	38:47	8-11	7-9	6-6	0	7	7	3	6	29	3	2	0	1	1	-8	3PT%	6-13	46.2%
1	JJ Starling	G	25:39	1-5	0-3	1-2	0	1	1	3	1	3	0	0	2	0	0	-19	FT%	1-2	50%
5	Cormac Ryan	G	29:04	4-10	3-7	2-4	1	2	3	1	2	13	4	3	3	0	0	-9	2 nd FG%	9-23	39.1%
10	Marcus Hammond	G	31:48	2-6	1-4	2-4	1	2	3	3	2	7	1	1	1	0	1	-8	3PT%	6-18	33.3%
23	Dane Goodwin	G	36:57	5-13	1-6	2-4	1	4	5	2	5	13	2	2	4	0	0	-5	FT%	13-20	65%
3	Trey Wertz		21:18	0-3	0-2	0-0	0	1	1	2	1	0	3	3	0	0	0	-12	GM FG%	23-53	43.4%
2	Ven-Allen Lubin		15:19	3-5	0-0	1-2	4	0	4	0	3	7	0	1	0	0	1	2	3PT%	12-31	38.7%
25	Matt Zona		01:08	0-0	0-0	0-0	0	1	1	0	0	0	0	0	0	0	0	-1	FT%	14-22	63.6%
Tea	m						0	0	0			0		0					Dead	Ball Rebo	unds: 5, 0
Tota	als			23-53	12-31	14-22	7	18	25	14	20	72	13	12	10	1	3	-12			
							_			_			Te	echn	ical	Fou	ls::N	ONE			

BC	ND	Dointo from	BC.	ND	_			
14 (2nd 14-55)	Q (1St 5:12)				Perio	d by F		
,	,	Turnovers	11	12		1st	2nd	TOT
15(2 nd 14:55)	8(1 st 8:52)	Paint	28	16				
8		Second Chance	10	7	BC	36	48	84
4		Fast Breaks	10	5	ND	0.5	07	72
27:56	09:20	Bench	16	7	ND	33	3/	12
	14 (2 nd 14:55) 15(2 nd 14:55) 8 4	14 (2 nd 14:55) 9 (1 st 5:12) 15(2 nd 14:55) 8(1 st 8:52) 8 4	14 (2 nd 14:55) 9 (1 st 5:12) Turnovers 15(2 nd 14:55) 8(1 st 8:52) Paint Second Chance 4 Fast Breaks	14 (2 nd 14:55) 9 (1 st 5:12) Turnovers 11 15(2 nd 14:55) 8(1 st 8:52) Paint 28 8 Second Chance 10 Fast Breaks 10	14 (2 nd 14:55) 9 (1 st 5:12) Turnovers 11 12 15(2 nd 14:55) 8(1 st 8:52) Paint 28 16 Second Chance 10 7 Fast Breaks 10 5	14 (2 nd 14.55) 9 (1 st 5:12) Points from BC ND Perio 11 12 15(2 nd 14.55) 8(1 st 8.52) Paint 28 16 BC BC Past Breaks 10 5 BC ND Perio Per	14 (2 rd 14:55) 9 (1 st 5:12) Points from BC ND Period by F 15(2 rd 14:55) 9 (1 st 6:52) Paint 28 16 BC 36 Second Chance 10 7 4 Fast Breaks 10 5 MPD 35	14 (2 rd 14:55) 9 (1 rd 5:12) Points from BC ND Period 19 Period 1 15(2 rd 14:55) 8(1 rd 8:52) Paim 28 16 Second Chance 10 7 4 Past Breaks 10 5 ND 95 27

NOTRE DAME 82

Jan. 24, 2023 PNC Arena (Raleigh, NC)

RV/RV NC STATE, 85

NC44

Official Basketball Box Score - Fins Notre Dame at NC State 01/24/23 PNC Arens, Raleigh 2022-23 Men's Basketball

Technical Fouls::NONE

Notre	Dame - 82		Re	cord: 9-	12 (1-9)												
				FG	3P	FT	Re	bou	ınds	Fo	uls	TP	AS	то	ст	Blo	cks	+/-
NO.	Name	1	Min	M-A	M-A	M-A	OR	DR	TOT	PF	FD	11-	АЗ	10	31	BS	BA	+/-
14	Nate Laszewski	F 1	19:16	2-7	1-6	2-4	1	3	4	4	2	7	0	2	0	0	0	4
1	JJ Starling	G 3	36:43	7-14	0-2	4-4	0	7	7	1	3	18	3	3	0	0	1	7
5	Cormac Ryan	G 3	36:32	6-8	5-6	2-2	0	4	4	4	4	19	2	1	0	0	1	5
10	Marcus Hammond	G 3	37:13	4-7	0-1	3-5	4	6	10	3	6	11	4	1	0	0	1	-10
23	Dane Goodwin	G 2	9:47	4-8	3-5	0-0	0	5	5	4	1	11	1	2	0	0	1	3
3	Trey Wertz	1	8:15	1-2	0-1	4-4	0	3	3	0	2	6	1	5	1	0	0	-10
2	Ven-Allen Lubin	2	2:14	4-8	0-0	2-2	1	4	5	2	1	10	0	1	0	2	1	-14
Tear	m	Ů					2	1	3			0		0				
T-4-	-			00.54	0.04	47.04	^	200	4.4	40	40	00	4.4	4.5	4	^	-	^

| Shooting By Period | 14 FG% | 15-26 | 57.7% | 3P1% | 511 | 45.5% | FT% | 7-7 | 100% | 2nd FG% | 13-28 | 46.4% | 3P1% | 4-10 | 40.0% | FT% | 10-14 | 71.4% | 3M FG% | 28-54 | 51.9% | 3P1% | 9-21 | 42.9% | FT% | 17-21 | 81.0% | Dead Ball Rebourder: 10 Dead Ball Rebourder: 10 Dead Ball Rebourder: 10 Page | 2nd Page | 2n

															···			0
NC St	ate - 85		Re	cord: 16	-5 (6-4)												
				FG	3P	FT	Re	bou	ınds	Fo	uls	TP	AS	Τ0		Blo	cks	+/-
NO.	Name		Min	M-A	M-A	M-A	OR	DR	TOT	PF	FD	IP	AS	10	51	BS	BA	+/-
23	Greg Gantt	F	09:54	0-1	0-0	0-0	1	1	2	2	0	0	0	0	0	0	0	-11
30	D.J. Burns Jr.	F	24:25	7-15	0-0	0-0	2	2	4	2	1	14	3	0	1	0	0	-1
0	Terquavion Smith	G	38:39	2-14	2-9	11-13	0	3	3	1	6	17	6	1	3	1	0	2
1	Jarkel Joiner	G	37:57	9-18	2-5	8-8	1	5	6	2	5	28	1	1	1	0	1	6
14	Casey Morsell	G	37:53	4-10	2-6	1-2	1	2	3	2	2	11	1	0	0	0	0	-4
21	Ebenezer Dowuona		15:35	3-4	0-0	1-1	1	0	1	3	1	7	0	0	1	3	0	4
24	Ernest Ross		15:49	3-6	0-0	0-1	1	2	3	4	1	6	1	0	0	1	1	14
4	LJ Thomas		05:48	0-0	0-0	0-0	0	2	2	1	0	0	1	0	2	0	0	9
10	Breon Pass		14:00	0-0	0-0	2-2	0	3	3	2	2	2	0	0	1	0	0	-4
Tear	n						4	1	5			0		0				
Tota	ls			28-68	6-20	23-27	11	21	32	19	18	85	13	2	9	5	2	3

Shooti	ng By Pe	riod
1st FG%	14-36	38.9%
3PT%	2-10	20.0%
FT%	9-11	81.8%
2 nd FG%	14-32	43.8%
3PT%	4-10	40.0%
FT%	14-16	87.5%
GM FG%	28-68	41.2%
3PT%	6-20	30.0%
FT%	23-27	85.2%
Dead	Ball Rebo	unds:0,0

	ND	ST
Biggest lead	7 (1 st 1:22)	11 (1 st 10:43)
Best Scoring Run	10(1st 7:13)	11(2 nd 14:14)
Lead Changes		5
Times Tied		8
Time with Lead	10:13	25:28

Points from	ND	ST	Perio	d by F	Period :	Scoring
Turnovers	0	18		1st	2nd	TOT
Paint	34	40	1			
Second Chance	7	10	ND	42	40	82
Fast Breaks	9	18	ST	39	46	85
Rench	16	15	31	39	40	65

LOUISVILLE, 62 NOTRE DAME, 76

Jan. 28, 2023 Purcell Pavilion (South Bend, IN)

NC44

GAME

Louisville at Notre Dame

Louis	ville - 62		Red	ord: 2-1	9 (0-10))												
				FG	3P	FT	Re	bou	nds	Fo	uls	TP	•	то	от.	Blo	cks	+/-
NO.	Name		Min	M-A	M-A	M-A	OR	DR	тот	PF	FD	IP	AS	10	51	BS	BA	+/-
1	Mike James	F	30:22	6-8	2-3	0-0	0	4	4	1	1	14	1	1	0	0	0	-17
12	JJ Traynor	F	27:06	2-7	0-4	0-0	0	4	4	1	1	4	1	0	0	0	0	-19
21	Sydney Curry	F	15:29	1-4	0-0	1-2	1	3	4	0	3	3	1	1	0	0	0	-7
24	Jae'Lyn Withers	F	15:58	4-10	2-5	0-0	2	2	4	4	2	10	0	4	0	1	0	-15
3	El Ellis	G	37:58	4-12	0-4	0-0	0	4	4	3	3	8	6	1	1	0	0	-16
34	Emmanuel Okorafor		17:59	3-5	0-0	2-3	3	2	5	4	2	8	0	2	0	1	0	-9
22	Kamari Lands		20:31	3-3	2-2	0-0	0	1	1	1	0	8	2	2	0	1	0	10
4	Roosevelt Wheeler		04:57	0-0	0-0	1-2	1	2	3	0	1	1	0	0	0	0	0	-1
15	Hercy Miller		03:13	0-0	0-0	0-0	0	0	0	0	0	0	0	0	0	0	0	1
0	Devin Ree		08:19	0-2	0-2	0-0	0	2	2	0	0	0	0	1	0	0	0	-5
11	Fabio Basili		11:43	2-3	2-3	0-0	0	0	0	0	0	6	2	0	1	0	0	6
23	Alexander Payne		06:25	0-0	0-0	0-0	0	1	1	0	0	0	0	0	0	0	0	2
Tear	n					•	0	2	2			0		0				
Tota	ls			25-54	8-23	4-7	7	27	34	14	13	62	13	12	2	3	0	-14

Shootii	ng By Pe	riod
1st FG%	10-30	33.3%
3PT%	2-11	18.2%
FT%	2-4	50%
2 nd FG% 3PT%	15-24	62.5%
3PT%	6-12	50.0%
FT%	2-3	66.7%
GM FG%	25-54	46.3%
3PT%	8-23	34.8%
FT%	4-7	57.1%
Dead	Ball Rebo	unds: 2, 0

Technical Fouls::NONE

Votre	Dame - 76		Re	cord: 10)-12 (2-9													
				FG	3P	FT	Re	bou	ınds	Fo	uls	ΤP		то	ОТ	Blo	cks	. 1
NO.	Name		Min	M-A	M-A	M-A	OR	DR	TOT	PF	FD	IP	AS	10	51	BS	BA	+/-
14	Nate Laszewski	F	36:16	5-9	3-4	4-5	0	5	5	2	5	17	3	0	0	0	0	10
1	JJ Starling	G	35:22	9-16	2-4	2-2	3	3	6	2	2	22	0	1	1	0	2	10
5	Cormac Ryan	G	35:01	4-8	2-5	1-1	0	4	4	3	3	11	8	1	3	0	0	18
10	Marcus Hammond	G	29:49	3-6	2-4	0-0	0	2	2	1	1	8	0	0	1	0	0	8
23	Dane Goodwin	G	39:19	5-16	0-6	0-0	4	6	10	2	2	10	4	0	0	0	1	13
3	Trey Wertz		19:48	2-7	1-5	1-2	0	0	0	3	1	6	1	1	0	0	0	6
13	Dom Campbell		04:25	1-2	0-0	0-0	0	1	1	0	0	2	0	0	0	0	0	5
Tear	n			-			1	2	3			0		0		•		
Tota	ls			29-64	10-28	8-10	8	23	31	13	14	76	16	3	5	0	3	14
													Te	chn	ical	Foul	s::No	ONE

1	Shooti	ng By Pe	riod
1	1st FG%	18-35	51.4%
1	3PT%	7-16	43.8%
1	FT%	3-4	75%
ı	2 nd FG%	11-29	37.9%
L	3PT%	3-12	25.0%
ı	FT%	5-6	83.3%
ı	GM FG%	29-64	45.3%
1	3PT%	10-28	35.7%
L	FT%	8-10	80.0%
1	Dead	Ball Rebo	unds: 2, 0

UL ND Biggest lead 2 (1st 16:41) 30 (2nd 17:12) Best Scoring Run 14(2nd 8:19) 13(1st 13:17) Lead Changes Times Tied Time with Lead 00:43

oints from	JL	ND	Perio	d by F	Period 9	Scoring
ırnovers	4	16		1st	2nd	TOT
aint	30	32	UL			
econd Chance	7	5	UL	24	38	62
ast Breaks	9	10	ND	46	30	76
ench	23	8	ND	46	30	76

WAKE FOREST, 81

NOTRE DAME, 64

Record: 15-9 (7-6)

M-A 7-15 4-9 5-13 4-12 2-12 3-6 2-4 0-0 0-0 F 34:49 G 31:26 G 29:34 G 28:05 G 28:43 30:04 15:37 00:51

NO. Name

14 Nate Laszewski
1 JJ Starfing
5 Cormac Ryan
10 Marcus Hammond
23 Dane Goodwin
3 Trey Wertz
25 Matt Zona
4 Alex Wade
12 Tony Sanders Jr.
Team

Team Totals

Feb. 4, 2023 Purcell Pavilion (South Bend, IN)



Official Basketball Box Score - Final Wake Forest at Notre Dame

NC44

 GAME

GEORGIA TECH, 70

NOTRE DAME, 68

Feb. 8, 2023 McCamish Pavilion (Atlanta, GA)

				FG	3P	FT	Re	bou	ınds	Fo	uls	TP	AS	то	ст	Blo	cks	+/-	1
NO.	Name		Min	M-A	M-A	M-A	OR	DR	TOT	PF	FD	11-	AS	10	31	BS	ВА	+/-	1
11	Andrew Carr	F	30:54	2-5	0-2	1-2	0	4	4	0	1	5	0	0	0	1	0	8	ı
1	Tyree Appleby	G	40:00	4-13	2-6	6-6	0	9	9	2	8	16	7	2	1	0	1	17	ı
2	Cameron Hildreth	G	32:08	4-8	0-1	0-1	0	6	6	4	1	8	4	3	0	2	1	14	
4	Daivien Williamson	G	31:59	2-6	2-6	0-0	0	4	4	4	0	6	0	1	0	0	0	13	ı
30	Damari Monsanto	G	29:30	9-15	8-13	2-2	0	7	7	2	2	28	1	3	0	1	0	24	ı
20	Davion Bradford		02:28	0-0	0-0	0-0	1	0	1	1	0	0	0	1	0	0	0	-6	
34	Bobi Klintman		21:59	4-4	2-2	0-0	0	4	4	2	0	10	2	1	0	2	0	8	ì
33	Matthew Marsh		11:02	4-4	0-0	0-0	2	2	4	0	0	8	0	1	0	0	0	7	ı
Tear	n						1	1	2			0		2					1
Tota	ls			29-55	14-30	9-11	4	37	41	15	12	81	14	14	1	6	2	17	i

Shooti	ng By Pe	riod
1 st FG%	12-26	46.2%
3PT%	3-11	27.3%
FT%	0-1	0%
2 nd FG%	17-29	58.6%
3PT%	11-19	57.9%
FT%	9-10	90%
GM FG%	29-55	52.7%
3PT%	14-30	46.7%
FT%	9-11	81.8%
Dead	Ball Rebo	unds: 1, 0

		١
riod		ı
46.2%		ı
27.3%		Ī
0%		ı
58.6%		ı
57.9%		ı
90%		ı
52.7%		ı
46.7%		ı
81.8%		ı
unds: 1, 0		Ė
	1	ſ

															0	fficial	s: Lee 0	Cassell, Dou	g Sirmo	ons, Brian	1 O'Conne
otre	Dame - 68	Re	cord: 10	-14 (2-	11)													_			_
			FG	3P	FT	Re	bou	nds	Fo	uls	TD	AS	τ0	ОТ.	Blo	cks	+/-	Sho	oting	By Per	riod
NO.	. Name	Min	M-A	M-A	M-A	OR	DR	тот	PF	FD	IP	AS	10	51	BS	ВА	+/-	1 st FG9	6 1	4-28	50.0%
2	Ven-Allen Lubin F	22:26	6-7	0-0	1-2	1	6	7	4	2	13	0	1	0	1	1	-6	3PT	% 5	5-14	35.7%
14	Nate Laszewski F	37:46	5-10	2-4	4-4	2	0	2	4	6	16	1	3	0	1	1	-4	FT%		4-4	100%
5	Cormac Ryan G	33:42	3-13	1-6	6-6	1	4	5	1	3	13	3	0	0	0	0	4	2nd FG9	6 9	9-28	32.1%
10	Marcus Hammond G	29:10	4-9	2-6	0-0	0	4	4	1	0	10	2	1	0	0	0	7	3PT	% 3	3-10	30.0%
23	Dane Goodwin G	37:45	4-9	3-5	3-3	1	6	7	1	1	14	4	1	3	0	0	-1	FT%	. 1	0-11	90.9%
3	Trey Wertz	21:04	0-2	0-2	0-0	0	5	5	1	1	0	1	0	0	0	0	-7	GM FG%	. 2	3-56	41.1%
25	Matt Zona	06:06	0-1	0-0	0-0	0	0	0	2	1	0	0	0	1	0	1	2	3PT	% 8	8-24	33.3%
1	JJ Starling	12:01	1-5	0-1	0-0	0	1	1	0	0	2	0	1	0	0	0	-5	FT%	. 1	4-15	93.3%
Геаг	m					0	1	1			0		0					De	ad Bal	II Rebou	ınds: 0, 0
Γota	als		23-56	8-24	14-15	5	27	32	14	14	68	11	7	4	2	3	-2				
												=	-								

Official Basketball Box Score - Final Notre Dame at Georgia Tech

/ Pe	riod
35	34.3%
3	0.0%
2	100%
36	41.7%
3	30.8%
3	50%
71	38.0%
1	19.0%
0	60.0%
lebo	unds: 1, 0

				FG	3P	FT	Re	bou	nds	Fo	uls	TP	40	то	ст	Blo	cks	+/-		Shootii	ng By Pe	riod
NO.	Name		Min	M-A	M-A	M-A	OR	DR	тот	PF	FD	IP	AS	10	51	BS	BA	+/-	15	t FG%	15-32	46.9%
4	Ja'von Franklin	F	30:55	6-10	0-0	4-5	2	7	9	2	3	16	3	3	1	1	0	5		3PT%	6-14	42.9%
0	Lance Terry	G	40:00	8-15	3-6	0-0	1	2	3	3	4	19	3	2	0	0	1	2		FT%	2-6	33.3%
1	Kyle Sturdivant	G	34:21	5-10	2-5	0-0	0	3	3	2	1	12	0	1	0	0	0	-6	2 ⁿ	d FG%	12-28	42.9%
3	Dallan "Deebo" Coleman	G	20:40	3-8	2-5	3-3	0	4	4	3	2	11	0	1	0	0	1	2		3PT%	2-7	28.6%
13	Miles Kelly	G	21:25	2-6	0-3	0-0	0	2	2	1	0	4	1	0	0	0	0	0		FT%	6-6	100%
5	Deivon Smith		32:18	3-9	1-2	1-2	2	7	9	2	3	8	7	0	2	1	0	3	GI	M FG%	27-60	45.0%
14	Jalon Moore		11:16	0-1	0-0	0-0	0	3	3	1	0	0	1	2	0	0	0	7		3PT%	8-21	38.1%
24	Rodney Howard		09:05	0-1	0-0	0-2	2	0	2	0	1	0	0	0	0	1	0	-3		FT%	8-12	66.7%
Tean	n						1	0	1			0		0	Т,					Dead	Ball Rebo	unds: 2,
Tota	ls			27-60	8-21	8-12	8	28	36	14	14	70	15	9	3	3	2	2				
												Tech	nica	l Fo	uls:1	erry	2 nd 1	4:34				

	WAKE	ND	Pc
Biggest lead	17 (2 nd 4:27)	12 (1 st 12:45)	Ti
Best Scoring Run	8(2 nd 17:47)	13(1 st 12:45)	Pa
Lead Changes		6	S
Times Tied		1	Fa
Time with Lead	24:00	14:57	В

Points from	WAKE	ND	l	Period by	/ Per	iod S	coring
Turnovers	8	14	lÌ		1st	2nd	TOT
Paint	28	40	li	WAKE		54	
Second Chance	3	6		WAKE	2/	54	81
Fast Breaks	3	8	li	ND	26	38	64
Bench	18	10		ND	26	38	64

27-71 4-21 6-10 10 23 33 12 15 64 10 4 6 2 6 -17

AS TO ST

 Biggest lead
 6 (2nd 7:59)
 7 (1st 1:39)

 Best Scoring Run
 10(2nd 7:59)
 8(2nd 2:58)
 Lead Changes Times Tied 13
Time with Lead 08:52 21:33

ints from	ND	GaTech	Period by			
irnovers	9	5		1st	2nd	TOT
int	26	34	ND	37	31	68
cond Chance	8	6	ND	3/	31	80
st Breaks	8	7	GaTech	00	00	70
ench	2	8	Garech	5	32	70

VIRGINIA TECH, 93 NOTRE DAME, 87

Feb. 11, 2023 Purcell Pavilion (South Bend, IN)



Virginia Tech at Notre Dame

Officials: Bert Smith, Bill Covington Jr, Lamar Simpsi

Virgir	nia Tech - 93	R	cord: 15	5-10 (5-	9)												
			FG	3P	FT	Re	ebou	ınds	Fo	uls	тп	AS	то	от	Blo	cks	+/-
NO.	Name	Min	M-A	M-A	M-A	OR	DR	TOT	PF	FD	115	АЗ	10	31	BS	BA	+/-
21	Grant Basile	F 26:35	13-19	3-7	4-4	2	5	7	2	4	33	0	1	0	0	0	0
25	Justyn Mutts	F 39:00	7-16	2-5	3-7	2	6	8	2	6	19	9	3	1	1	1	6
0	Hunter Cattoor	35:49	2-3	2-3	2-2	0	4	4	2	2	8	3	0	1	0	0	4
2	MJ Collins	G 34:48	4-7	1-3	3-3	0	2	2	2	1	12	0	1	0	0	0	7
3	Sean Pedulla	G 40:00	4-7	1-3	3-3	0	1	1	4	3	12	5	0	1	0	0	6
15	Lynn Kidd	07:09	2-2	0-0	2-2	1	1	2	1	1	6	1	0	0	0	0	9
11	John Camden	09:23	0-1	0-0	0-0	0	1	1	0	0	0	0	0	0	0	0	1
34	Mylyjael Poteat	07:16	0-1	0-0	3-4	2	2	4	0	2	3	1	0	0	0	0	-3
Tear	n					0	0	0			0		0				
Tota	ls		32-56	9-21	20-25	7	22	29	13	19	93	19	5	3	1	1	6

Shooting By Pe

st FG% 15-28
3PT% 7-14
FT% 6-8
ad FG% 17-28
3PT% 2-7
FT% 14-17
M FG% 32-56
3PT% 9-21
FT% 20-25
Dead Ball Rebo 53.6 50.0% 75% 60.7% 28.6% 82.4% 57.1% 42.9% 80.0%

Technical Fouls::NONE Record: 10-15 (2-12)

lame /en-Allen Lubin F	Min	M-A								то		TO			cks	+/-
/en-Allen Luhin F			M-A	M-A	OR	DR	TOT	PF	FD	11-	АЗ	10	31	BS	BA	+/-
	22:52	5-8	0-1	1-1	3	2	5	2	З	11	1	0	0	0	0	-6
Vate Laszewski F	35:48	12-17	6-9	3-4	1	7	8	2	6	33	0	0	1	1	0	0
Cormac Ryan C	37:18	6-10	5-9	0-0	0	2	2	2	0	17	3	2	0	0	0	-6
Marcus Hammond C	25:35	4-8	1-4	0-0	0	0	0	4	0	9	4	1	0	0	0	-9
Dane Goodwin C	28:44	2-6	0-2	1-1	0	4	4	3	1	5	3	1	0	0	1	-10
J Starling	23:18	4-10	0-3	1-1	1	3	4	2	3	9	2	0	0	0	0	-2
rey Wertz	18:11	1-2	1-2	0-0	0	1	1	1	0	3	1	1	0	0	0	-3
Matt Zona	08:14	0-1	0-0	0-0	1	0	1	3	0	0	0	0	0	0	0	6
	•				0	1	1			0		1				
		34-62	13-30	6-7	6	20	26	19	13	87	14	6	1	1	1	-6
	ormac Ryan G larcus Hammond G ane Goodwin G J Starling rey Wertz	ormac Ryan G 37:18 larcus Hammond G 25:35 ane Goodwin G 28:44 J Starling 23:18 rey Wertz 18:11	ormac Ryan G 37:18 6-10 larcus Hammond G 25:35 4-8 ane Goodwin G 28:44 2-6 J Starling 23:18 4-10 rey Wertz 18:11 1-2 altt Zona 08:14 0-1	ormac Ryan G 37:18 6-10 5-9 darcus Hammond G 28:35 4 1-4 ane Goodwin G 28:44 2-6 0-2 J Starling 23:18 4-10 0-3 rey Wertz 18:11 1-2 1-2 att Zona 08:14 0-1 0-0	ormac Ryan G 37:18 6-10 5-9 0-0 lareus Hammond G 25:55 4-8 1-4 lareus Hammond G 28:44 2-6 0-2 1-1 Starfing 23:18 4-10 0-3 1-1 latt Zona 08:14 0-1 0-0 0-0	ormae Ryan G 37:18 6-10 5-9 0-0 drause Hammond G 25:54 4-1 0-0 0 ane Goodwin G 28:44 2-6 0-2 1-1 0 J Starling G 23:18 4-10 0-3 3 1-1 1 ty Wertz 18:11 1-2 1-2 0-0 0-0 0-0 0 0 att Zoraa 08:14 0-1 0-0 0-0 0 0 1	ormae Ryan G 37:18 6:10 5:9 0.0 0 2 0 2 1 1 1 1 1 1 1 1 1 1 1 1 1 1 1	ormac Ryan G 37:18 6-10 5-9 0-0 0 2 2 Lacus Hammond G 2583 4.8 1.4 0 4 4 4 0 0 0 1 1 3 4 4 4 0 0 0 0 1 1 3 4 4 0 0 0 0 1 1 3 4 4 0 0 0 1 1 3 4 4 0 0 0 1 1 1 3 4 4 0 0 0 1 1 1 3 4 4 0 0 0 0 1 <td>ormac Ryan Gl 37:18 6-10 5-9 0-0 0 2 2 2 0 0 0 4 0</td> <td>ormac Ryan G 37:18 6-10 5-9 0-0 0 2 2 2 0 0 lacus Hammod G 25:35 4-8 14 0-0 0 0 0 0 0 0 0 0 0 0 0 0 0 0 0 0 0</td> <td>ormac Ryan G 37:18 6-10 5-9 0-0 0 0 2 2 2 0 1 0</td> <td>ormae Ryan G 37:18 6-10 5-9 0-0 0 2 2 2 0 0 17 3 Iarcus Hammond G 25:35 4-8 1-4 0-0 0 0 0 0 0 0 0 0 0 0 0 4 0 1 5 1 5 1 5 1 1 5 1 5 1 1 5 1 5 1 1 5 1 1 5 1 1 5 1 1 5 1 1 5 1 1 5 1 1 5 1 1 5 1 1 5 1 1 5 1 1 5 1</td> <td>ormac Ryan G 37:18 6-10 5-9 0-0 0-2 2 2 0 17 3 2 12 12 13 14 15 15 15 15 15 15 15</td> <td>ormac Ryan G 37:18 6-10 5-9 0.0 0 2 2 2 0 17 3 2 0 1 aracus Hammond G 25:35 48 14 0.0 0 0 0 0 0 0 4 0 9 4 1 1 3 2 0 1 aracus Hammond G 25:44 2-6 0.2 1-1 0 4 4 3 1 5 3 3 1 0 1 Starling 23:18 4-10 0.3 1-1 1 1 3 4 2 3 9 2 0 0 0 0 1 1 1 1 1 2 1 2 0 0 0 1 1 1 1</td> <td>ormae Ryan G 37-18 6-10 5-9 0-0 0 2 2 2 0 0 17 3 2 0 0 0 0 0 0 0 0 0 0 0 0 0 0 0 0 0 0</td> <td>ormac Ryan G 37:18 6-10 5-9 0-0 0 0 2 2 2 0 17 3 2 0 0 0 Brouse Hammond G 2558 4-8 1.4 0 0 0 0 4 0 9 1 0</td>	ormac Ryan Gl 37:18 6-10 5-9 0-0 0 2 2 2 0 0 0 4 0	ormac Ryan G 37:18 6-10 5-9 0-0 0 2 2 2 0 0 lacus Hammod G 25:35 4-8 14 0-0 0 0 0 0 0 0 0 0 0 0 0 0 0 0 0 0 0	ormac Ryan G 37:18 6-10 5-9 0-0 0 0 2 2 2 0 1 0	ormae Ryan G 37:18 6-10 5-9 0-0 0 2 2 2 0 0 17 3 Iarcus Hammond G 25:35 4-8 1-4 0-0 0 0 0 0 0 0 0 0 0 0 0 4 0 1 5 1 5 1 5 1 1 5 1 5 1 1 5 1 5 1 1 5 1 1 5 1 1 5 1 1 5 1 1 5 1 1 5 1 1 5 1 1 5 1 1 5 1 1 5 1 1 5 1	ormac Ryan G 37:18 6-10 5-9 0-0 0-2 2 2 0 17 3 2 12 12 13 14 15 15 15 15 15 15 15	ormac Ryan G 37:18 6-10 5-9 0.0 0 2 2 2 0 17 3 2 0 1 aracus Hammond G 25:35 48 14 0.0 0 0 0 0 0 0 4 0 9 4 1 1 3 2 0 1 aracus Hammond G 25:44 2-6 0.2 1-1 0 4 4 3 1 5 3 3 1 0 1 Starling 23:18 4-10 0.3 1-1 1 1 3 4 2 3 9 2 0 0 0 0 1 1 1 1 1 2 1 2 0 0 0 1 1 1 1	ormae Ryan G 37-18 6-10 5-9 0-0 0 2 2 2 0 0 17 3 2 0 0 0 0 0 0 0 0 0 0 0 0 0 0 0 0 0 0	ormac Ryan G 37:18 6-10 5-9 0-0 0 0 2 2 2 0 17 3 2 0 0 0 Brouse Hammond G 2558 4-8 1.4 0 0 0 0 4 0 9 1 0

Shooti	ng By Pe	riod
1 st FG%	15-27	55.6%
3PT%	7-13	53.8%
FT%	3-3	100%
2 nd FG%	19-35	54.3%
3PT%	6-17	35.3%
FT%	3-4	75%
GM FG%	34-62	54.8%
3PT%	13-30	43.3%
FT%	6-7	85.7%
Dead	Ball Rebo	unds: 1, 0

	VT	ND
Biggest lead	10 (2 nd 3:49)	7 (1 st 9:46)
Best Scoring Run	10(1st 2:34)	9(1st 15:22)
Lead Changes	5	
Times Tied	5	
Time with Lead	22:03	13:38

Points from	VT	ND	Perio	d by F	Period 9	Scoring
Turnovers	7	8		1st	2nd	TOT
Paint	42	32				
Second Chance	8	11	VT	43	50	93
Fast Breaks	0	0	ND	40	47	87
Bench	9	12	ND	40	47	01

NOTRE DAME, 64

DUKE, 68

Feb. 14, 2023 Cameron Indoor (Durham, NC)

NC44

GAME

Official Basketball Box Score - Final **Notre Dame at Duke**02/14/23 Cameron Indoor Stadium, Durham, N.C. 2022-23 Duke Basketball

Game Time: 7:01 PM Game Duration: 1:54 Attendance: 9:314

30.0% 66.7% 41.4% 20.0% 91.7% 43.1% 25.0% 86.7%

Notre	Dame - 64		Re	cord: 10-	-16 (2-1	13)															
				FG	3P	FT	Re	bou	ınds	Fo	uls	TD	AS	то.	ОТ	Blo	cks		Shooti	ng By Pe	eriod
NO.	Name		Min	M-A	M-A	M-A	OR	DR	TOT	PF	FD	IP	AS	10	51	BS	BA	+/-	1st FG%	10-28	35.7%
2	Ven-Allen Lubin	F	28:08	4-7	0-1	2-2	4	2	6	2	1	10	0	1	1	2	0	ċ	3PT%	1-11	9.1%
14	Nate Laszewski	F	25:40	1-4	1-2	2-2	1	7	8	5	2	5	0	4	1	1	1	-5	FT%	2-2	100%
1	JJ Starling	G	32:55	4-13	1-3	0-0	1	1	2	2	1	9	1	2	1	0	0	-4	2 nd FG%	16-33	48.5%
5	Cormac Ryan	G	33:34	2-8	2-6	1-2	0	4	4	1	2	7	2	0	1	2	1	2	3PT%	5-10	50.0%
10	Marcus Hammond	G	22:58	3-9	0-3	0-0	0	4	4	1	1	6	0	0	0	0	0	-10	FT%	4-6	66.7%
23	Dane Goodwin		33:59	11-13	2-3	1-2	0	4	4	0	2	25	1	0	2	0	1	-1	GM FG%	26-61	42.6%
3	Trey Wertz		22:46	1-7	0-3	0-0	1	3	4	1	1	2	2	2	0	0	0	1	3PT%	6-21	28.6%
Tean	n						1	1	2			0		1					FT%	6-8	75.0%
Tota	ls			26-61	6-21	6-8	8	26	34	12	10	64	6	10	6	5	3	-4	Dead	Ball Rebo	ounds: 1,

FT Rebounds Fouls TP AS TO ST Blocks
M-A OR DR TOT PF FD TP AS TO ST BS BA NO. Name M-A M-A 2-4 2-3 OR DR TOT

0 2 2
3 3 6
0 6 6
1 1 2
0 3 3
0 3 3
0 3 3
4 4 8
0 0 0
1 2 4 4 8 FG% 13-29 25 Mark Mitchell 1 Dereck Lively II 30 Kyle Filipowski 14:53 26:31 2-4 3-5 3PT% FT% 3-10 2-3 0-0 4-4 FT% 2-3
nd FG% 12-29
3PT% 2-10
FT% 11-12
M FG% 25-58
3PT% 5-20
FT% 13-15 30:53 9-16 30 Kyle Filipowski
3 Jeremy Roach
5 Tyrese Proctor
0 Dariq Whitehead
13 Jacob Grandison
15 Ryan Young
2 Jaylen Blakes G 36:49 G 35:02 27:21 14:52 09:10 04:29 3-12 2-6 3-7 0-2 3-4 0-2 0-5 0-1 3-4 0-2 0-0 28 37 10 12 68 16 8 5 3 5 4

Best Scoring Run 7(1 st 15:38) 7(1 st 7:22) Paint 32 34 ND 23 41 64 64 64 64 64 64 64										
Biggest lead 3 (1 st 15.38) 14 (2 rd 15.37) Turnovers 3 10		ND	Duke	Dointo from	ND	Duka				
Best Scoring Run 7(1 st 15:38) 7(1 st 7:22) Paint 32 34 Lead Changes 6 Second Chance 10 11 ND 23 41 64 Changes 6 Second Changes 4 9 ND 23 41 64 Changes 6 Second Changes 6 Second Changes 6 Second Changes 7 Second Ch	Biggest lead	3 (1 St 15:38)	14 (2nd 15:37)				Period	-	_	
Lead Changes 6 Second Chance 10 11 ND 23 41 64 Times Tied 3 Fast Breaks 4 9 Duke 31 27 65				Turriovers				1st	2nd	TOT
Lead Changes 6 Second Chance 10 11 Times Tied 3 Fast Breaks 4 9 Pulse 21 37 66	Best Scoring Run	7(1st 15:38)	7(1st 7:22)	Paint	32	34				
Duke 31 37 69	Lead Changes		6	Second Chance	10	11	ND	23	41	64
	Times Tied		3	Fast Breaks	4	9	Durley	04	07	-00
Time with Lead 04:36 33:06 Bench 27 17 5486 37 37	Time with Lead	04:36	33:06	Bench	27	17	Duke	31	3/	66

NOTRE DAME, 55

#7/6 VIRGINIA, 57

Feb. 18, 2023 JPJ Arena (Charlottesville, VA)

NC44

Notre Dame at Virginia

NC44

GAME

NORTH CAROLINA, 63

North Carolina at Notre Dame

NOTRE DAME, 59

Feb. 22, 2023 Purcell Pavilion (South Bend, IN)

28

NO. Name
5 Armando Bacot
32 Pete Nance
1 Leaky Black
2 Caleb Love
4 RJ Davis

14 Puff Johnson 11 D'Marco Dunn 0 Seth Trimble 13 Jalen Washington 24 Tyler Nickel

Notre	Dame - 55		Re	cord: 10	-17 (2-	14)													
				FG	3P	FT	Re	bou	nds	Fo	uls	TP	40	то	ст	Blo	cks	+/-	Ιſ
NO.	Name		Min	M-A	M-A	M-A	OR	DR	TOT	PF	FD	11-	АЗ	10	31	BS	BA	+/-	Н
2	Ven-Allen Lubin	F	07:06	0-1	0-0	0-0	0	0	0	1	0	0	0	0	0	0	1	-6	Н
14	Nate Laszewski	F	36:08	6-14	2-7	4-4	1	7	8	0	3	18	2	0	0	1	1	-1	Н
1	JJ Starling	G	14:28	0-2	0-0	0-0	0	1	1	2	1	0	0	2	0	0	0	1	H
5	Cormac Ryan	G	35:17	3-7	2-6	0-0	0	2	2	1	0	8	2	0	2	0	0	2	Н
10	Marcus Hammond	G	28:47	4-6	0-1	2-2	0	5	5	2	4	10	2	2	0	0	0	3	Н
23	Dane Goodwin		36:26	5-13	2-7	0-0	0	4	4	4	1	12	0	1	2	0	0	-3	Н
3	Trey Wertz		26:00	1-5	0-2	2-4	1	2	3	1	4	4	5	1	0	0	0	-2	Н
25	Matt Zona		15:48	1-3	1-3	0-0	1	5	6	1	1	3	0	1	0	0	0	-4	Н
Tear	n		•				0	1	1			0		1					ľ
Tota	ils			20-51	7-26	8-10	3	27	30	12	14	55	11	8	4	1	2	-2	

m	ST	Blo	cks	./-	Shootii	ng By Pe	eriod
•	٥.	BS	BA	T/-	1st FG%	9-23	39.1%
0	0	0	1	-6	3PT%	5-15	33.3%
0	0	1	1	-1	FT%	2-2	100%
2	0	0	0	1	2 nd FG%	11-28	39.3%
0	2	0	0	2	3PT%	2-11	18.2%
2	0	0	0	3	FT%	6-8	75%
1	2	0	0	-3	GM FG%	20-51	39.2%
1	0	0	0	-2	3PT%	7-26	26.9%
1	0	0	0	-4	FT%	8-10	80.0%
1					Dead	Ball Rebo	unds: 2, 0
R	1	1	2	-2			

										Te	chn	ical	Foul	s::N	ONE
Re	cord: 21	-4 (13-	3)												
	FG	3P	FT	Re	bou	nds	Fo	uls	TD	40	то	ст	Blo	cks	+/-
Min	M-A	M-A	M-A	OR	DR	TOT	PF	FD	115	AS	10	31	BS	ВА	+/-
26:41	3-8	0-0	2-3	4	8	12	3	4	8	2	2	0	1	0	6
28:35	3-8	2-6	0-0	0	4	4	3	0	8	1	1	1	1	0	-9
31:58	4-7	1-2	6-8	0	1	1	2	4	15	4	3	1	0	0	-4
36:16	4-12	2-5	1-2	1	3	4	1	2	11	5	0	1	0	1	2
35:54	4-11	2-7	2-2	0	4	4	0	1	12	2	0	0	0	0	-3
10:04	0-0	0-0	0-0	1	2	3	3	0	0	0	0	1	0	0	5
20:29	1-5	0-3	1-1	1	3	4	1	1	3	0	0	0	0	0	6
10:03	0-1	0-1	0-0	0	1	1	1	0	0	0	0	2	0	0	7
				0	2	2			0		0				
	19-52	7-24	12-16	7	28	35	14	12	57	14	6	6	2	1	2
	Min 26:41 28:35 31:58 36:16 35:54 10:04 20:29	Min M-A 26:41 3-8 28:35 3-8 31:58 4-7 36:16 4-12 10:04 0-0 20:29 1-5 10:03 0-1	FG 3P M-A M-A 26:41 3-8 0-0 2-6 31:58 4-7 1-2 36:16 4-12 2-5 35:54 4-11 2-7 10:04 0-0 0-0 20:29 1-5 0-3 10:03 0-1 0-1	Min MsA MsA dsA 26:41 3-8 0-0 2-3 28:35 3-8 2-6 0-0 31:58 4-7 1-2 6-8 36:16 4-12 2-5 1-2 35:54 4-11 2-7 2-2 10:04 0-0 0-0 0-0 20:29 1-5 0-3 1-1 10:03 1-1 0-1 0-1	FG 3P FT Re Re Re Re Re Re Re R	No. No.	R6 3P FT Rebounds R6 3P FT Rebounds R6 R6 R6 R6 R6 R6 R6 R	FG 3P FT Rebounds FG 3P Rebounds FG 3P Rebounds Re	FG 3P FT Rebounds Fouls	Rebounds Fouls TP Rebounds Rebounds	Record: 21-4 (13-3) FT Rebounds Folia The leading The leadin	Record: 21-4 (13-3) FT Rebounds Fouls TP AS TO	Record: 21-4 (13-3) FT Rebounds Fouls TP AS TO ST	Record: 21-4 (13-3) Form Rebounds Fouls To ST Blo ST ST ST ST ST ST ST S	R5 3P FT Rebounds Fouls TP AS TO ST Blocks R5 R5 R5 R5 R5 R5 R5 R

+/-	Sh	ooting By I	Period
-/-	1 st FG	10-26	38.5%
6	3P	T% 4-15	26.7%
9	FT	% 5-7	71.4%
4	2 nd FG	1% 9-26	34.6%
2	3P	T% 3-9	33.3%
3	FT	% 7-9	77.8%
5	GM FG	19-52	36.5%
6	3P	T% 7-24	29.2%
7	FT	% 12-16	75.0%
		ead Ball Re	bounds: 3, 0
2			

oti	ng By Pe	riod	
5	10-26	38.5%	
%	4-15	26.7%	
	5-7	71.4%	
	9-26	34.6%	
%	3-9	33.3%	
	7-9	77.8%	
	19-52	36.5%	
%	7-24	29.2%	
	12-16	75.0%	
ad	Ball Rebo	unds: 3, 0	

														ecni	nica	rou	IIS::N	ON
Notre	Dame - 59		Red	ord: 10-	18 (2-1	15)												
				FG	3P	FT	Re	bou	ınds	Fo	uls	ΤP	AS	то	от	Blo	ocks	+/-
NO.	Name		Min	M-A	M-A	M-A	OR	DR	TOT	PF	FD	11-	AS	10	31	BS	BA	+/-
2	Ven-Allen Lubin	F	17:39	1-1	0-0	0-0	0	5	5	3	0	2	0	0	0	1	0	7
14	Nate Laszewski	F	32:31	1-5	0-3	2-2	0	9	9	4	6	4	1	1	1	1	0	-20
5	Cormac Ryan	G	37:59	6-18	2-8	0-0	2	5	7	2	0	14	3	3	2	0	1	-3
10	Marcus Hammond	G	16:39	3-5	1-2	2-2	0	1	1	1	2	9	0	2	1	1	0	1
23	Dane Goodwin	G	36:48	3-6	1-2	0-0	1	2	3	1	3	7	2	1	0	0	0	0
1	JJ Starling		19:44	4-9	0-1	2-4	0	1	1	3	2	10	0	2	0	0	2	-12
3	Trey Wertz		34:07	5-14	3-7	0-1	1	2	3	1	3	13	3	0	0	0	0	7
25	Matt Zona		04:33	0-0	0-0	0-0	1	0	1	1	0	0	1	0	0	0	0	0
Tear	n		•	•	•		3	0	3			0		0				
Tota	ls			23-58	7-23	6-9	8	25	33	16	16	59	10	9	4	3	3	-4

+/-	Shooti	ng By Pe	eriod
+/-	1st FG%	10-32	31.3%
7	3PT%	5-16	31.3%
-20	FT%	2-3	66.7%
-3	2 nd FG%	13-26	50.0%
1	3PT%	2-7	28.6%
0	FT%	4-6	66.7%
-12	GM FG%	23-58	39.7%
7	3PT%	7-23	30.4%
0	FT%	6-9	66.7%
	Dead	Ball Rebo	unds: 1, 0
-4			
ONE			

\$\text{Shooting By Per}\$
\$18\text{ FG%} 5-27
\$\text{ 3PT%} 0-11
\$\text{ FT%} 9-11
\$\text{ 2-12} \text{ 2-12}
\$\text{ 3PT%} 6-7
\$\text{ GM FG%} 23-69
\$\text{ 3PT%} 2-23
\$\text{ FT%} 15-18

18.5

42.9% 16.7% 85.7%

	UNC	UND	le.
Biggest lead	6 (1 st 12:48)	8 (1 st 1:49)	ī
Best Scoring Run	8(2 nd 15:30)	11(1 st 3:58)	F
Lead Changes	1	0	S
Times Tied	3	3	F
Time with Lead	22:29	15:15	E

Points from	UNC	UND	Period by Period Scor							
Turnovers	11	9		1st	2nd	TOT				
Paint	34	26								
Second Chance	23	9	UNC	19	44	63				
Fast Breaks	9	4	UND	27	32	59				
Bench	2	23	UND	21	32	59				

	UND	UVA
Biggest lead	2 (2 nd 18:09)	9 (1 st 4:24)
Best Scoring Run	8(2 nd 18:09)	7(1st 4:24)
Lead Changes	8	
Times Tied	5	
Time with Lead	01:45	33:40

ſ								
ŀ	Points from	UND	UVA		Period	by Pe	eriod S	coring
l	Turnovers	4	3			1st	2nd	TOT
	Paint	22	14			25		
ĺ	Second Chance	4	3	1	UND	25	30	55
	Fast Breaks	6	0	1	UVA	29	28	57
ĺ	Bench	19	3	1	UVA	29	28	5/

NOTRE DAME, 58

WAKE FOREST, 66

Feb. 25, 2023 LJVM Coliseum (Winston-Salem, NC)



Notre Dame at Wake Forest

Officials: Lee Cassell, Raymie Styons, AJ Desai

lotre	Dame - 58	Re	cord: 10	-19 (2-	16)															
			FG	3P	FT	Re	bou	nds	Fo	uls	Ŧ	•	то	ОТ.	Blo	cks	+/-	She	oting	By Per
NO.	Name	Min	M-A	M-A	M-A	OR	DR	TOT	PF	FD	IP	AS	10	51	BS	BA	+/-	1 st FG	%	12-25
2	Ven-Allen Lubin F	32:38	9-13	0-1	1-1	2	6	8	2	2	19	0	1	1	3	3	-8	3P1	'%	5-11
14	Nate Laszewski F	34:56	2-7	1-4	3-4	0	6	6	2	3	8	0	3	1	1	0	-2	FT5	6	7-8
3	Trey Wertz G	38:12	3-10	2-5	4-4	0	6	6	3	3	12	5	3	1	0	2	-10	2 nd FG	%	9-28
5	Cormac Ryan G	35:51	4-12	1-7	3-5	0	4	4	5	5	12	2	1	4	1	0	-1	3P1	1%	0-9
23	Dane Goodwin G	39:30	2-9	1-3	0-0	3	3	6	3	1	5	2	1	0	1	1	-8	FT9	6	4-6
25	Matt Zona	15:42	1-2	0-0	0-0	0	2	2	3	4	2	0	1	0	1	0	-8	GM FG	% 2	21-53
24	Robby Carmody	03:11	0-0	0-0	0-0	0	0	0	3	0	0	0	0	0	0	0	-3	3P1	1%	5-20
Tear	n					0	0	0			0		1					FT	6 1	11-14
Tota	ls		21-53	5-20	11-14	5	27	32	21	18	58	9	11	7	7	6	-8	D	ead Ba	all Rebou

		Technical Fouls::NO
st - 66	Record: 18-11 (10-8)	

Wake	Forest - 66		Re	cord: 18	3-11 (10-	8)												
				FG	3P	FT	Re	bοι	ınds	Fo	uls	7	AS	τ0	ОТ.	Blo	cks	. ,
NO.	Name		Min	M-A	M-A	M-A	OR	DR	TOT	PF	FD	IP	AS	10	51	BS	BA	+/-
11	Andrew Carr	T	34:32	3-8	1-3	4-4	3	4	7	5	2	11	0	3	1	3	1	6
34	Bobi Klintman	F	35:12	4-12	2-6	0-0	2	10	12	1	0	10	2	1	0	2	1	5
33	Matthew Marsh	С	16:39	3-3	0-0	1-4	0	5	5	2	6	7	2	0	0	1	0	6
1	Tyree Appleby	G	36:49	7-18	5-12	2-4	0	0	0	4	4	21	6	2	4	0	1	11
2	Cameron Hildreth	G	31:21	1-9	1-4	1-3	2	5	7	2	5	4	0	3	0	0	3	1
4	Daivien Williamson		25:32	1-4	1-4	2-2	1	0	1	1	3	5	1	1	0	0	0	5
25	Zach Keller		01:50	0-0	0-0	2-2	1	0	1	2	1	2	0	0	0	0	0	-3
0	Lucas Taylor		18:05	2-5	2-4	0-0	1	1	2	1	0	6	2	2	1	0	1	9
Tear	n				•		5	2	7			0		1				
Tota	ls			21-59	12-33	12-19	15	27	42	18	21	66	13	13	6	6	7	8

Re	ebou	nds	Fo	uls	TP	AS	то.	ОТ	Blo	cks	. ,		Shootii	ng By Pe	riod
OR	DR	TOT	PF	FD	IP	AS	10	51	BS	BA	+/-	1 st	FG%	12-28	42.9%
3	4	7	5	2	11	0	3	1	3	1	6		3PT%	8-18	44.4%
2	10	12	1	0	10	2	1	0	2	1	5		FT%	7-11	63.6%
0	5	5	2	6	7	2	0	0	1	0	6	2 nd	FG%	9-31	29.0%
0	0	0	4	4	21	6	2	4	0	1	11		3PT%	4-15	26.7%
2	5	7	2	5	4	0	3	0	0	3	1		FT%	5-8	62.5%
1	0	1	1	3	5	1	1	0	0	0	5	GM	FG%	21-59	35.6%
1	0	1	2	1	2	0	0	0	0	0	-3		3PT%	12-33	36.4%
1	1	2	1	0	6	2	2	1	0	1	9		FT%	12-19	63.2%
5	2	7			0		1						Dead	Ball Rebo	unds: 3, 1
15	27	42	18	21	66	13	13	6	6	7	8				
						Te	chni	cal	Foul	s::N	ONE				

	UND	WFU	D						
Biggest lead	T (48) 40 50)	14 (2 nd 7:26)	Points from		WFU	Period	by Pe	eriod S	coring
	,	,	Turnovers	15	4		1st	2nd	TOT
Best Scoring Run	8(1 st 13:50)	8(1 st 5:02)	Paint	24	16				
Lead Changes		4	Second Chance	4	4	UND	36	22	58
Times Tied		3	Fast Breaks	5	4	WFU	39	27	66
Time with Lead	09:55	26:53	Bench	2	13	WFU	39	21	99

#25/25 PITT, 81

NOTRE DAME, 88 March, 1, 2023 Purcell Pavilion (South Bend, IN)

NC44

GAME

Otticial Basketball Box Score - Final Pittsburgh at Notre Dame 03/01/23 Purcell Pavilion at the Joyce Center, Notre Dame 2022-23 Men's Basketball

Game Time: 7:00 PM Game Duration: 2:12 Attendance: 8.582

Pittsb	urgh - 81		Re	cord: 21	-9 (14-	5)															
				FG	3P	FT	Re	bοι	ınds	Fo	uls	Ŧ	AS	τ0	от.	Blo	cks		Shoot	ing By Pe	eriod
NO.	Name		Min	M-A	M-A	M-A	OR	DR	TOT	PF	FD	IP	AS	10	51	BS	BA	+/-	1st FG%	12-34	35.3%
2	Blake Hinson	F	36:58	6-12	2-7	1-5	2	11	13	4	3	15	0	2	0	0	1	-9	3PT%	3-15	20.0%
33	Federiko Federiko	С	32:01	2-4	0-0	3-7	7	1	8	4	4	7	1	0	2	1	1	-7	FT%	1-5	20%
0	Nelly Cummings	G	32:28	5-12	2-4	7-9	1	0	1	4	7	19	1	2	0	0	0	-7	2 nd FG%	15-27	55.6%
3	Greg Elliott	G	24:33	1-4	0-2	0-0	0	2	2	2	0	2	1	0	0	0	0	-7	3PT%	4-7	57.1%
11	Jamarius Burton	G	35:35	8-19	1-4	2-4	4	4	8	1	2	19	2	1	1	0	1	-7	FT%	19-31	61.3%
22	Nike Sibande		32:01	5-9	2-4	7-11	0	4	4	4	9	19	2	3	4	0	0	2	GM FG%	27-61	44.3%
25	Guillermo Diaz Graham		04:36	0-1	0-1	0-0	0	1	1	1	0	0	1	0	0	0	0	0	3PT%	7-22	31.8%
31	Jorge Diaz Graham		01:48	0-0	0-0	0-0	0	1	1	0	0	0	0	0	0	0	0	0	FT%	20-36	55.6%
Tear	n					2	0	2			0		0					Dead	Ball Rebo	ounds: 5, 0	
Tota	ls		27-61	7-22	20-36	16	24	40	21	25	81	8	8	7	1	3	-7				

	Technical Fouls: Hinson 1st 17:20Coach 2nd 11:49

Notre	Dame - 88		Re	cord: 11	1-19 (3-1	6)																
				FG	3P	FT	Re	bou	ınds	Fo	uls	7	AS	τ0	ОТ.	Blo	cks	+/-		Shooti	ng By Pe	eriod
NO.	Name		Min	M-A	M-A	M-A	OR	DR	TOT	PF	FD	IP	AS	10	51	BS	BA	+/-	15	t FG%	14-27	51.9%
14	Nate Laszewski	F	34:07	4-7	1-4	5-6	1	7	8	2	6	14	1	0	0	3	0	7		3PT%	7-15	46.7%
3	Trey Wertz	G	35:42	2-7	2-6	8-8	0	7	7	4	4	14	5	3	1	0	0	3		FT%	7-8	87.5%
5	Cormac Ryan	G	37:12	6-17	2-9	6-6	1	3	4	3	4	20	4	1	1	0	0	7	2 ^r	d FG%	12-26	46.2%
10	Marcus Hammond	G	33:51	8-11	4-6	0-0	0	1	1	4	0	20	3	1	0	0	0	3		3PT%	3-12	25.0%
23	Dane Goodwin	G	32:11	3-6	1-2	5-6	1	4	5	5	2	12	1	2	2	0	0	14		FT%	19-23	82.6%
2	Ven-Allen Lubin		17:01	3-5	0-0	2-3	1	5	6	5	2	8	0	1	0	0	1	8	G	M FG%	26-53	49.1%
25	Matt Zona		04:45	0-0	0-0	0-0	0	0	0	1	0	0	0	0	0	0	0	-2		3PT%	10-27	37.0%
24	Robby Carmody		05:11	0-0	0-0	0-2	0	1	1	1	1	0	0	1	0	0	0	-5		FT%	26-31	83.9%
Tea	n					0	1	1			0		0						Dead	Ball Rebo	unds: 4, 0	
Tota	ils			26-53	10-27	26-31	4	29	33	25	19	88	14	9	4	3	1	7				

Technical Fouls	::NONI

	PITT	ND	n	DITT	NID.				
Biggest lead	0 (48) 40 000	20 (2 nd 11:49)	Points from	PITT		Period	by P	eriod S	Scoring
33	,	- (-,	Turnovers	14	12		1st	2nd	TOT
Best Scoring Run	7(1st 13:50)	13(2 nd 19:24)	Paint	36	26	-			
Lead Changes		6	Second Chance	12	9	PITT	28	53	81
Times Tied		2	Fast Breaks	4	9	ND	42	46	88
Time with Lead	00:37	37:57	Bench	19	8	ND	42	40	00

NOTRE DAME

CLEMSON

March 4, 2023 Littlejohn Arena (Clemson, SC)

NOTRE DAME

March 7, 2023 Greensboro Coliseum (Greensboro, NC)

NOTRE DAME GAME BY GAME COMPARISON

				Total		3-Pointe	ers	Free the	ows		Reb	ounds								
Opponent	Date	Score		FG-FGA	PCT	3FG-3FGA	PCT	FT-FTA	PCT	OFF	DEF	TOT	AVG	PF	Α	то	BLK	STL	PTS	AVG
Radford	11/10/2022	79-76	W	25-48	.521	8-22	.364	21-25	.840	6	26	32	32.0	15	11	10	1	3	79	79.0
Youngstown St.	11/13/2022	88-81	W	33-55	.600	8-15	.533	14-15	.933	7	25	32	32.0	11	11	14	3	4	88	83.5
Southern Ind.	11/16/2022	82-70	W	25-53	.472	9-26	.346	23-28	.821	5	30	35	33.0	14	12	10	4	3	82	83.0
Lipscomb	11/18/2022	66-65	W	25-56	.446	12-30	.400	4-5	.800	5	19	24	30.8	6	11	7	3	5	66	78.8
Bowling Green	11/22/2022	82-66	W	31-56	.554	7-20	.350	13-16	.813	3	28	31	30.8	8	16	5	4	7	82	79.4
vs St. Bonaventure	11/25/2022	51-63	L	19-55	.345	2-17	.118	11-15	.733	9	23	32	31.0	12	6	9	2	5	51	74.7
Michigan St.	11/30/2022	70-52	W	27-54	.500	11-26	.423	5-8	.625	4	26	30	30.9	12	13	6	3	2	70	74.0
Syracuse	12/03/2022	61-62	L	23-60	.383	11-33	.333	4-5	.800	12	25	37	31.6	6	15	10	3	4	61	72.4
Boston U.	12/07/2022	81-75	W	26-53	.491	9-17	.529	20-24	.833	5	26	31	31.6	16	13	8	6	8	81	73.3
Marquette	12/11/2022	64-79	L	23-55	.418	10-25	.400	8-12	.667	9	23	32	31.6	16	13	10	4	1	64	72.4
vs Georgia	12/18/2022	62-77	L	23-54	.426	11-23	.478	5-6	.833	5	20	25	31.0	18	12	15	4	7	62	71.5
at Florida St.	12/21/2022	72-73	L	28-55	.509	9-19	.474	7-9	.778	5	23	28	30.8	9	12	7	2	2	72	71.5
Jacksonville	12/27/2022	59-43	W	25-62	.403	7-27	.259	2-4	.500	6	26	32	30.8	8	13	7	4	7	59	70.5
Miami (FL)	12/30/2022	65-76	L	25-56	.446	9-24	.375	6-7	.857	8	23	31	30.9	15	11	17	4	2	65	70.1
at Boston College	01/03/2023	63-70	L	24-60	.400	10-29	.345	5-10	.500	6	22	28	30.7	17	10	5	1	5	63	69.7
at North Carolina	01/07/2023	64-81	L	25-60	.417	7-18	.389	7-14	.500	7	25	32	30.8	16	11	8	1	5	64	69.3
Georgia Tech	01/10/2023	73-72	Wot	25-59	.424	9-24	.375	14-19	.737	7	26	33	30.9	15	12	14	6	7	73	69.5
at Syracuse	01/14/2023	73-78	L	27-59	.458	15-38	.395	4-5	.800	8	21	29	30.8	19	21	5	3	3	73	69.7
Florida St.	01/17/2023	71-84	L	26-67	.388	9-32	.281	10-14	.714	8	21	29	30.7	18	10	4	0	7	71	69.8
Boston College	01/21/2023	72-84	L	23-53	.434	12-31	.387	14-22	.636	7	18	25	30.4	14	13	12	1	10	72	69.9
at NC State	01/24/2023	82-85	L	28-54	.519	9-21	.429	17-21	.810	8	33	41	30.9	18	11	15	2	1	82	70.5
Louisville	01/28/2023	76-62	W	29-64	.453	10-28	.357	8-10	.800	8	23	31	30.9	13	16	3	0	5	76	70.7
Wake Forest	02/04/2023	64-81	L	27-71	.380	4-21	.190	6-10	.600	10	23	33	31.0	12	10	4	2	6	64	70.4
at Georgia Tech	02/08/2023	68-70	L	23-56	.411	8-24	.333	14-15	.933	5	27	32	31.0	14	11	7	2	4	68	70.3
Virginia Tech	02/11/2023	87-93	L	34-62	.548	13-30	.433	6-7	.857	6	20	26	30.8	19	14	6	1	1	87	71.0
at Duke	02/14/2023	64-68	L	26-61	.426	6-21	.286	6-8	.750	8	26	34	31.0	12	6	10	5	6	64	70.7
at Virginia	02/18/2023	55-57	L	20-51	.392	7-26	.269	8-10	.800	3	27	30	30.9	12	11	8	1	4	55	70.1
North Carolina	02/22/2023	59-63	L	23-58	.397	7-23	.304	6-9	.667	8	25	33	31.0	16	10	9	3	4	59	69.8
at Wake Forest	02/25/2023	58-66	L	21-53	.396	5-20	.250	11-14	.786	5	27	32	31.0	21	9	11	7	7	58	69.3
Pittsburgh	03/01/2023	88-81	W	26-53	.491	10-27	.370	26-31	.839	4	29	33	31.1	25	14	9	3	4	88	70.0
Total		2099		765-1713	.447	264-737	.358	305-398	.766	197	736	933	31.1	427	358	265	85	139	2099	70.0
Opponents		2153		799-1751	.456	211-625	.338	344-458	.751	272	799	1071	35.7	431	408	269	92	147	2153	71.8

Notre Dame Averages

		9								
Games Played	Points/ game	FG Pct	3FG Pct	FT Pct	Rebounds/ game	Assists/ game	Turnovers/ game	Assist/Turnover ratio	Steals/ game	Blocks/ game
30	70.0	44.7	35.8	76.6	31.1	11.9	8.8	1.4	4.6	2.8

OPPONENT GAME BY GAME COMPARISON

				Total		3-Pointe	ers	Free th	rows		Reb	ounds								
Opponent	Date	Score		FG-FGA	PCT	3FG-3FGA	PCT	FT-FTA	PCT	OFF	DEF	TOT	AVG	PF	Α	то	BLK	STL	PTS	AVG
Radford	11/10/2022	79-76	W	30-65	.462	8-20	.400	8-12	.667	10	19	29	29.0	21	12	6	1	6	76	76.0
Youngstown St.	11/13/2022	88-81	W	33-65	.508	7-22	.318	8-10	.800	8	16	24	26.5	17	14	9	4	6	81	78.5
Southern Ind.	11/16/2022	82-70	W	26-63	.413	7-21	.333	11-15	.733	8	27	35	29.3	21	14	7	0	7	70	75.7
Lipscomb	11/18/2022	66-65	W	29-53	.547	6-13	.462	1-1	1.000	5	27	32	30.0	10	13	10	2	3	65	73.0
Bowling Green	11/22/2022	82-66	W	26-60	.433	6-21	.286	8-9	.889	6	24	30	30.0	13	8	8	3	3	66	71.6
vs St. Bonaventure	11/25/2022	51-63	L	22-54	.407	10-24	.417	9-10	.900	9	29	38	31.3	14	15	11	2	3	63	70.2
Michigan St.	11/30/2022	70-52	W	21-54	.389	4-12	.333	6-6	1.000	3	26	29	31.0	12	8	8	2	4	52	67.6
Syracuse	12/03/2022	61-62	L	28-58	.483	3-18	.167	3-4	.750	5	25	30	30.9	9	14	4	0	7	62	66.9
Boston U.	12/07/2022	81-75	W	26-59	.441	12-29	.414	11-16	.688	10	25	35	31.3	19	15	11	2	5	75	67.8
Marquette	12/11/2022	64-79	L	32-67	.478	6-23	.261	9-13	.692	15	26	41	32.3	12	13	3	3	3	79	68.9
vs Georgia	12/18/2022	62-77	L	27-54	.500	4-17	.235	19-22	.864	8	27	35	32.5	11	14	14	3	8	77	69.6
at Florida St.	12/21/2022	72-73	L	27-57	.474	7-22	.318	12-14	.857	7	22	29	32.3	9	15	5	1	5	73	69.9
Jacksonville	12/27/2022	59-43	W	17-49	.347	4-15	.267	5-6	.833	6	33	39	32.8	11	6	17	4	5	43	67.8
Miami (FL)	12/30/2022	65-76	L	29-57	.509	5-17	.294	13-20	.650	9	23	32	32.7	11	10	9	3	11	76	68.4
at Boston College	01/03/2023	63-70	L	28-54	.519	2-12	.167	12-19	.632	8	33	41	33.3	12	17	9	3	1	70	68.5
at North Carolina	01/07/2023	64-81	L	31-65	.477	8-19	.421	11-19	.579	13	32	45	34.0	15	19	8	6	7	81	69.3
Georgia Tech	01/10/2023	73-72	Wot	27-66	.409	8-27	.296	10-12	.833	14	28	42	34.5	18	14	14	5	7	72	69.5
at Syracuse	01/14/2023	73-78	L	28-55	.509	8-19	.421	14-18	.778	10	25	35	34.5	10	20	6	6	1	78	69.9
Florida St.	01/17/2023	71-84	L	27-53	.509	7-18	.389	23-29	.793	7	35	42	34.9	13	14	12	6	0	84	70.7
Boston College	01/21/2023	72-84	L	29-51	.569	11-19	.579	15-17	.882	4	26	30	34.7	20	20	12	3	8	84	71.4
at NC State	01/24/2023	82-85	L	28-68	.412	6-20	.300	23-27	.852	11	21	32	34.5	19	13	2	5	9	85	72.0
Louisville	01/28/2023	76-62	W	25-54	.463	8-23	.348	4-7	.571	7	27	34	34.5	14	13	12	3	2	62	71.5
Wake Forest	02/04/2023	64-81	L	29-55	.527	14-30	.467	9-11	.818	4	37	41	34.8	15	14	14	6	1	81	72.0
at Georgia Tech	02/08/2023	68-70	L	27-60	.450	8-21	.381	8-12	.667	8	28	36	34.8	14	15	9	3	3	70	71.9
Virginia Tech	02/11/2023	87-93	L	32-56	.571	9-21	.429	20-25	.800	7	22	29	34.6	13	19	5	1	3	93	72.7
at Duke	02/14/2023	64-68	L	25-58	.431	5-20	.250	13-15	.867	9	28	37	34.7	10	16	8	3	5	68	72.5
at Virginia	02/18/2023	55-57	L	19-52	.365	7-24	.292	12-16	.750	7	28	35	34.7	14	14	6	2	6	57	72.0
North Carolina	02/22/2023	59-63	L	23-69	.333	2-23	.087	15-18	.833	23	29	52	35.3	16	8	9	3	5	63	71.6
at Wake Forest	02/25/2023	58-66	L	21-59	.356	12-33	.364	12-19	.632	15	27	42	35.6	18	13	13	6	6	66	71.4
Pittsburgh	03/01/2023	88-81	W	27-61	.443	7-22	.318	20-36	.556	16	24	40	35.7	20	8	8	1	7	81	71.8
Total		2153		799-1751	.456	211-625	.338	344-458	.751	272	799	1071	35.7	431	408	269	92	147	2153	71.8
Notre Dame		2099		765-1713	.447	264-737	.358	305-398	.766	197	736	933	31.1	427	358	265	85	139	2099	70.0

Opponents Averages

Games Played	Points/ game	FG Pct	3FG Pct	FT Pct	Rebounds/ game	Assists/ game	Turnovers/ game	Assist/Turnover ratio	Steals/ game	Blocks/ game
30	71.8	45.6	33.8	75.1	35.7	13.6	9.0	1.5	4.9	3.1



2022-23 Notre Dame Men's Basketball **Combined Team Statistics** All games

Page 1/1 as of Mar 02, 2023

Game Records				
Record	Overall	Home	Away	Neutral
ALL GAMES	11-19	11-8	0-9	0-2
CONFERENCE	3-16	3-7	0-9	0-0
NON-CONFERENCE	8-3	8-1	0-0	0-2

Score by Periods				
Team	1st	2nd	ОТ	тот
Notre Dame	1032	1059	8	2099
Opponents	979	1167	7	2153

. ea	m Box Score										1											
Nο	Player				Total		3-Poi	nt	F-Thre)W		Reb	ounds									
	layer	GP-GS	MIN	AVG	FG-FGA	FG%	3FG-3FGA	3FG%	FT-FTA	FT%	OFF	DEF	TOT	AVG	PF	DQ	Α	то	BLK	STL	PTS	AVG
14	LASZEWSKI, Nate	30-30	1027:31	34.3	138-266	.519	55-137	.401	91-105	.867	25	190	215	7.2	73	1	41	37	22	12	422	14.1
5	RYAN, Cormac	30-30	1018:24	33.9	120-296	.405	59-167	.353	57-70	.814	22	101	123	4.1	67	1	77	41	13	38	356	11.9
23	GOODWIN, Dane	30-28	1070:40	35.7	135-305	.443	43-111	.387	38-46	.826	34	120	154	5.1	64	2	63	30	8	27	351	11.7
1	STARLING, JJ	28-24	830:52	29.7	125-297	.421	26-87	.299	37-58	.638	15	64	79	2.8	54	0	32	41	7	20	313	11.2
10	HAMMOND, Marcus	22-12	539:47	24.5	77-167	.461	35-86	.407	17-25	.680	8	48	56	2.5	40	0	35	22	6	9	206	9.4
3	WERTZ, Trey	30-20	919:10	30.6	86-229	.376	44-134	.328	41-52	.788	8	82	90	3.0	56	0	97	49	3	23	257	8.6
2	LUBIN, Ven-Allen	26-6	464:34	17.9	75-126	.595	1-11	.091	21-31	.677	43	76	119	4.6	45	1	10	21	23	8	172	6.6
25	ZONA, Matt	18-0	103:29	5.7	7-16	.438	1-4	.250	0-0	.000	6	13	19	1.1	16	0	2	5	2	1	15	0.8
13	CAMPBELL, Dom	9-0	28:51	3.2	2-9	.222	0-0	.000	2-4	.500	4	6	10	1.1	8	1	1	0	1	0	6	0.7
4	WADE, Alex	4-0	04:20	1.1	0-1	.000	0-0	.000	1-3	.333	0	0	0	0.0	0	0	0	1	0	0	1	0.3
12	SANDERS JR., Tony	4-0	04:27	1.1	0-0	.000	0-0	.000	0-2	.000	1	0	1	0.3	0	0	0	1	0	0	0	0.0
24	CARMODY, Robby	5-0	12:54	2.6	0-1	.000	0-0	.000	0-2	.000	0	1	1	0.2	4	0	0	1	0	1	0	0.0
Tea	ım										31	35	66					16				
Tot	tal	30	6025		765-1713	.447	264-737	.358	305-398	.766	197	736	933	31.1	427	6	358	265	85	139	2099	70.0
Op	ponents	30	6025		799-1751	.456	211-625	.338	344-458	.751	272	799	1071	35.7	431	5	408	269	92	147	2153	71.8

Team	Stati	istics

	ND	OPP
Scoring	2099	2153
Points per game	70.0	71.8
Scoring margin	-1.8	-
Field goals-att	765-1713	799-1751
Field goal pct	.447	.456
3 point fg-att	264-737	211-625
3-point FG pct	.358	.338
3-pt FG made per game	8.8	7.0
Free throws-att	305-398	344-458
Free throw pct	.766	.751
F-Throws made per game	10.2	11.5
Rebounds	933	1071
Rebounds per game	31.1	35.7
Rebounding margin	-4.6	-
Assists	358	408
Assists per game	11.9	13.6
Turnovers	265	269
Turnovers per game	8.8	9.0
Turnover margin	+0.1	-
Assist/turnover ratio	1.4	1.5
Steals	139	147
Steals per game	4.6	4.9
Blocks	85	92
Blocks per game	2.8	3.1
Winning streak	1	-
Home win streak	1	-
Attendance	116248	106496
Home games-Avg/Game	19-6118	9-11833
Neutral site-Avg/Game	-	2-4133

Team Results

ream Results				
Date	Opponent		Score	Att
11/10/2022	Radford	W	79-76	4698
11/13/2022	Youngstown St.	l w	88-81	4940
11/16/2022	Southern Ind.	l w	82-70	4433
11/18/2022	Lipscomb	W	66-65	6552
11/22/2022	Bowling Green	w	82-66	4863
11/25/2022	vs St. Bonaventure	L	51-63	5178
11/30/2022	Michigan St.	l w	70-52	7854
12/03/2022	Syracuse	L	61-62	5702
12/07/2022	Boston U.	W	81-75	4986
12/11/2022	Marquette	L	64-79	7098
12/18/2022	vs Georgia	L	62-77	3087
12/21/2022	at Florida St.	L	72-73	6394
12/27/2022	Jacksonville	W	59-43	6151
12/30/2022	Miami (FL)	L	65-76	6105
01/03/2023	at Boston College	L	63-70	4194
01/07/2023	at North Carolina	L	64-81	21750
01/10/2023	Georgia Tech	Wot	73-72	4502
01/14/2023	at Syracuse	L	73-78	20666
01/17/2023	Florida St.	L	71-84	6216
01/21/2023	Boston College	L	72-84	6068
01/24/2023	at NC State	L	82-85	15144
01/28/2023	Louisville	W	76-62	6531
02/04/2023	Wake Forest	L	64-81	6152
02/08/2023	at Georgia Tech	L	68-70	4906
02/11/2023	Virginia Tech	L	87-93	6632
02/14/2023	at Duke	L	64-68	9314
02/18/2023	at Virginia	L	55-57	14230
02/22/2023	North Carolina	L	59-63	8183
02/25/2023	at Wake Forest	L	58-66	9898
03/01/2023	Pittsburgh	W	88-81	8582



2022-23 Notre Dame Men's Basketball Combined Team Statistics In Conference games

Page 1/1 as of Mar 02, 2023

Game Records												
Record	Overall	Home	Away	Neutral								
ALL GAMES	3-16	3-7	0-9	0-0								
CONFERENCE	3-16	3-7	0-9	0-0								
NON-CONFERENCE	0-0	0-0	0-0	0-0								

Score by Periods				
Team	1st	2nd	ОТ	тот
Notre Dame	652	655	8	1315
Opponents	638	761	7	1406

Team Box Score

ı ea	III DOX SCOIE																					
Na	Player				Total		3-Poir	nt	F-Thre	ow		Rebo	unds	;								
NO.	Player	GP-GS	MIN	AVG	FG-FGA	FG%	3FG-3FGA	3FG%	FT-FTA	FT%	OFF	DEF	TOT	AVG	PF	DQ	Α	то	BLK	STL	PTS	AVG
14	LASZEWSKI, Nate	19-19	638:44	33.6	82-165	.497	36-91	.396	50-58	.862	16	112	128	6.7	53	1	26	24	15	10	250	13.2
5	RYAN, Cormac	19-19	647:45	34.1	78-206	.379	39-118	.331	29-38	.763	12	67	79	4.2	39	1	55	24	10	26	224	11.8
23	GOODWIN, Dane	19-17	673:13	35.4	88-196	.449	26-72	.361	21-27	.778	28	81	109	5.7	41	1	42	19	3	20	223	11.7
1	STARLING, JJ	17-13	466:39	27.4	69-167	.413	13-47	.277	19-30	.633	7	33	40	2.4	34	0	18	22	1	11	170	10.0
10	HAMMOND, Marcus	18-12	461:32	25.6	66-144	.458	30-76	.395	17-24	.708	7	39	46	2.6	35	0	28	16	4	7	179	9.9
3	WERTZ, Trey	19-9	546:08	28.7	46-137	.336	25-79	.316	26-33	.788	7	54	61	3.2	36	0	54	33	2	8	143	7.5
2	LUBIN, Ven-Allen	15-6	265:15	17.7	46-75	.613	0-3	.000	16-24	.667	29	40	69	4.6	26	1	3	11	11	3	108	7.2
13	CAMPBELL, Dom	4-0	19:24	4.9	2-8	.250	0-0	.000	1-2	.500	4	3	7	1.8	7	1	0	0	0	0	5	1.3
25	ZONA, Matt	12-0	93:17	7.8	6-14	.429	1-3	.333	0-0	.000	5	12	17	1.4	16	0	1	4	1	1	13	1.1
12	SANDERS JR., Tony	2-0	02:21	1.2	0-0	.000	0-0	.000	0-2	.000	1	0	1	0.5	0	0	0	0	0	0	0	0.0
4	WADE, Alex	1-0	00:51	0.9	0-0	.000	0-0	.000	0-0	.000	0	0	0	0.0	0	0	0	0	0	0	0	0.0
24	CARMODY, Robby	3-0	09:52	3.3	0-0	.000	0-0	.000	0-2	.000	0	1	1	0.3	4	0	0	1	0	1	0	0.0
Tea	ım										17	22	39					10				
Tot	al	19	3825		483-1112	.434	170-489	.348	179-240	.746	133	464	597	31.4	291	5	227	164	47	87	1315	69.2
Op	ponents	19	3825		510-1108	.460	137-408	.336	249-338	.737	184	520	704	37.1	270	2	276	165	66	94	1406	74.0

Team Statistics

	ND	OPF
Scoring	1315	1406
Points per game	69.2	74.0
Scoring margin	-4.8	-
Field goals-att	483-1112	510-1108
Field goal pct	.434	.460
3 point fg-att	170-489	137-408
3-point FG pct	.348	.336
3-pt FG made per game	8.9	7.2
Free throws-att	179-240	249-338
Free throw pct	.746	.737
F-Throws made per game	9.4	13.1
Rebounds	597	704
Rebounds per game	31.4	37.1
Rebounding margin	-5.6	-
Assists	227	276
Assists per game	11.9	14.5
Turnovers	164	165
Turnovers per game	8.6	8.7
Turnover margin	+0.1	-
Assist/turnover ratio	1.4	1.7
Steals	87	94
Steals per game	4.6	4.9
Blocks	47	66
Blocks per game	2.5	3.5
Winning streak	1	-
Home win streak	1	-
Attendance	64673	106496
Home games-Avg/Game	10-6467	9-11833
Neutral site-Avg/Game	-	0-0

Team Results

Date	Opponent	Score	Att.	
12/03/2022	Syracuse	L	61-62	5702
12/21/2022	at Florida St.	L	72-73	6394
12/30/2022	Miami (FL)	L	65-76	6105
01/03/2023	at Boston College	L	63-70	4194
01/07/2023	at North Carolina	L	64-81	21750
01/10/2023	Georgia Tech	Wot	73-72	4502
01/14/2023	at Syracuse	L	73-78	20666
01/17/2023	Florida St.	L	71-84	6216
01/21/2023	Boston College	L	72-84	6068
01/24/2023	at NC State	L	82-85	15144
01/28/2023	Louisville	W	76-62	6531
02/04/2023	Wake Forest	L	64-81	6152
02/08/2023	at Georgia Tech	L	68-70	4906
02/11/2023	Virginia Tech	L	87-93	6632
02/14/2023	at Duke	L	64-68	9314
02/18/2023	at Virginia	L	55-57	14230
02/22/2023	North Carolina	L	59-63	8183
02/25/2023	at Wake Forest	L	58-66	9898
03/01/2023	Pittsburgh	W	88-81	8582



2022-23 Notre Dame Men's Basketball Combined Team Statistics Won games

Page 1/1 as of Mar 02, 2023

Game Records												
Record	Overall	Home	Away	Neutral								
ALL GAMES	11-0	11-0	0-0	0-0								
CONFERENCE	3-0	3-0	0-0	0-0								
NON CONFEDENCE	0.0	9.0	0.0	0.0								

1	Score by Periods				
	Team	1st	2nd	ОТ	тот
l	Notre Dame	413	423	8	844
	Opponents	316	420	7	743

Tea	eam Box Score																					
NI.	Diaman				Tota	al	3-Poir	nt	F-Thre	ow		Reb	ound	5								
NO.	Player	GP-GS	MIN	AVG	FG-FGA	FG%	3FG-3FGA	3FG%	FT-FTA	FT%	OFF	DEF	TOT	AVG	PF	DQ	Α	TO	BLK	STL	PTS	AVG
14	LASZEWSKI, Nate	11-11	397:54	36.2	52-93	.559	17-41	.415	45-52	.865	5	83	88	8.0	20	0	18	11	10	3	166	15.1
1	STARLING, JJ	10-9	336:19	33.6	58-119	.487	13-37	.351	19-26	.731	10	30	40	4.0	21	0	15	17	3	8	148	14.8
23	GOODWIN, Dane	11-11	405:46	36.9	54-115	.470	17-42	.405	26-30	.867	11	54	65	5.9	24	1	20	12	6	9	151	13.7
5	RYAN, Cormac	11-11	389:30	35.4	46-105	.438	20-55	.364	31-34	.912	10	31	41	3.7	28	0	31	14	5	17	143	13.0
3	WERTZ, Trey	11-10	372:11	33.8	41-93	.441	21-58	.362	19-24	.792	1	32	33	3.0	24	0	42	14	2	13	122	11.1
10	HAMMOND, Marcus	5-3	123:29	24.7	20-38	.526	11-22	.500	1-2	.500	0	7	7	1.4	7	0	7	5	2	3	52	10.4
2	LUBIN, Ven-Allen	9-0	158:13	17.6	24-42	.571	1-7	.143	7-10	.700	8	27	35	3.9	16	1	7	10	8	2	56	6.2
13	CAMPBELL, Dom	5-0	14:26	2.9	1-5	.200	0-0	.000	1-2	.500	2	4	6	1.2	0	0	1	0	0	0	3	0.6
4	WADE, Alex	2-0	03:02	1.5	0-1	.000	0-0	.000	1-3	.333	0	0	0	0.0	0	0	0	1	0	0	1	0.5
25	ZONA, Matt	5-0	14:19	2.9	1-1	1.000	0-0	.000	0-0	.000	1	1	2	0.4	2	0	1	2	1	0	2	0.4
12	SANDERS JR., Tony	1-0	01:38	1.6	0-0	.000	0-0	.000	0-0	.000	0	0	0	0.0	0	0	0	1	0	0	0	0.0
24	CARMODY, Robby	3-0	08:13	2.7	0-1	.000	0-0	.000	0-2	.000	0	1	1	0.3	1	0	0	1	0	0	0	0.0
Tea	ım										12	14	26					5				
Tot	:al	11	2225		297-613	.485	100-262	.382	150-185	.811	60	284	344	31.3	143	2	142	93	37	55	844	76.7
Op	ponents	11	2225		287-649	.442	77-225	.342	92-130	.708	93	276	369	33.5	176	2	125	110	27	55	743	67.5

Team Statistics OPP ND Scoring 844 743 76.7 67.5 Points per game Scoring margin +9.2 287-649 Field goals-att 297-613 Field goal pct .485 .442 3 point fg-att 100-262 77-225 3-point FG pct .382 .342 3-pt FG made per game 7.0 150-185 92-130 Free throws-att Free throw pct .811 .708 F-Throws made per game 13.6 8.4 Rebounds 344 369 Rebounds per game 31.3 33.5 Rebounding margin -2.3 125 Assists 142 Assists per game 12.9 11.4 Turnovers 93 110 Turnovers per game 8.5 10.0 +1.5 Turnover margin Assist/turnover ratio 1.5 1.1 Steals 55 55 Steals per game 5.0 5.0 Blocks 37 27 3.4 2.5 Blocks per game Winning streak 11 Home win streak 11 64092 0 Attendance Home games-Avg/Game 11-5827 0-0

Neutral site-Avg/Game

Team Results				
Date	Opponent		Score	Att.
11/10/2022	Radford	W	79-76	4698
11/13/2022	Youngstown St.	w	88-81	4940
11/16/2022	Southern Ind.	w	82-70	4433
11/18/2022	Lipscomb	w	66-65	6552
11/22/2022	Bowling Green	w	82-66	4863
11/30/2022	Michigan St.	W	70-52	7854
12/07/2022	Boston U.	w	81-75	4986
12/27/2022	Jacksonville	w	59-43	6151
01/10/2023	Georgia Tech	Wot	73-72	4502
01/28/2023	Louisville	W	76-62	6531
03/01/2023	Pittsburgh	w	88-81	8582

0-0



2022-23 Notre Dame Men's Basketball **Combined Team Statistics Lost games**

Page 1/1 as of Feb 26, 2023

Game Records									
Record	Overall	Home	Away	Neutral					
ALL GAMES	0-19	0-8	0-9	0-2					
CONFERENCE	0-16	0-7	0-9	0-0					
NON CONFEDENCE	0.2	0.1	0.0	0.2					

Score by Periods				
Team	1st	2nd	ОТ	тот
Notre Dame	619	636	0	1255
Opponents	663	747	0	1410

Cu	m Box Score				Total	1	3-Poir		F-Thre			Dobo	unds									
Nο.	Player					,																
	,	GP-GS	MIN	AVG	FG-FGA	FG%	3FG-3FGA	3FG%	FT-FTA	FT%	OFF	DEF	TOT	AVG	PF	DQ	Α	TO	BLK	STL	PTS	AVG
14	LASZEWSKI, Nate	19-19	629:37	33.1	86-173	.497	38-96	.396	46-53	.868	20	107	127	6.7	53	1	23	26	12	9	256	13.5
5	RYAN, Cormac	19-19	628:54	33.1	74-191	.387	39-112	.348	26-36	.722	12	70	82	4.3	39	1	46	27	8	21	213	11.2
23	GOODWIN, Dane	19-17	664:54	35.0	81-190	.426	26-69	.377	12-16	.750	23	66	89	4.7	40	1	43	18	2	18	200	10.5
1	STARLING, JJ	18-15	494:34	27.5	67-178	.376	13-50	.260	18-32	.563	5	34	39	2.2	33	0	17	24	4	12	165	9.2
10	HAMMOND, Marcus	17-9	416:19	24.5	57-129	.442	24-64	.375	16-23	.696	8	41	49	2.9	33	0	28	17	4	6	154	9.1
3	WERTZ, Trey	19-10	546:59	28.8	45-136	.331	23-76	.303	22-28	.786	7	50	57	3.0	32	0	55	35	1	10	135	7.1
2	LUBIN, Ven-Allen	17-6	306:21	18.0	51-84	.607	0-4	.000	14-21	.667	35	49	84	4.9	29	0	3	11	15	6	116	6.8
25	ZONA, Matt	13-0	89:10	6.9	6-15	.400	1-4	.250	0-0	.000	5	12	17	1.3	14	0	1	3	1	1	13	1.0
13	CAMPBELL, Dom	4-0	14:25	3.6	1-4	.250	0-0	.000	1-2	.500	2	2	4	1.0	8	1	0	0	1	0	3	0.8
12	SANDERS JR., Tony	3-0	02:49	0.9	0-0	.000	0-0	.000	0-2	.000	1	0	1	0.3	0	0	0	0	0	0	0	0.0
4	WADE, Alex	2-0	01:18	0.7	0-0	.000	0-0	.000	0-0	.000	0	0	0	0.0	0	0	0	0	0	0	0	0.0
24	CARMODY, Robby	2-0	04:41	2.3	0-0	.000	0-0	.000	0-0	.000	0	0	0	0.0	3	0	0	0	0	1	0	0.0
Tea	ım										19	21	40					11				
Tot	tal	19	3800		468-1100	.425	164-475	.345	155-213	.728	137	452	589	31.0	284	4	216	172	48	84	1255	66.1
Op	ponents	19	3800		512-1102	.465	134-400	.335	252-328	.768	179	523	702	36.9	255	3	283	159	65	92	1410	74.2

Team Statistics ND OPP Scoring 1255 1410

Points per game	66.1	74.2
Scoring margin	-8.2	-
Field goals-att	468-1100	512-1102
Field goal pct	.425	.465
3 point fg-att	164-475	134-400
3-point FG pct	.345	.335
3-pt FG made per game	8.6	7.1
Free throws-att	155-213	252-328
Free throw pct	.728	.768
F-Throws made per game	8.2	13.3
Rebounds	589	702
Rebounds per game	31.0	36.9
Rebounding margin	-5.9	-
Assists	216	283
Assists per game	11.4	14.9
Turnovers	172	159
Turnovers per game	9.1	8.4
Turnover margin	-0.7	-
Assist/turnover ratio	1.3	1.8
Steals	84	92
Steals per game	4.4	4.8
Blocks	48	65
Blocks per game	2.5	3.4
Winning streak	0	
Home win streak	0	-
Attendance	52156	106496
Home games-Avg/Game	8-6520	9-11833
Neutral site-Avg/Game	-	2-4133

Team Results

Date	Opponent	Score	Att.							
11/25/2022	vs St. Bonaventure	L	51-63	5178						
12/03/2022	Syracuse	L	61-62	5702						
12/11/2022	Marquette	L	64-79	7098						
12/18/2022	vs Georgia	L	62-77	3087						
12/21/2022	at Florida St.	L	72-73	6394						
12/30/2022	Miami (FL)	L	65-76	6105						
01/03/2023	at Boston College	L	63-70	4194						
01/07/2023	at North Carolina	L	64-81	21750						
01/14/2023	at Syracuse	L	73-78	20666						
01/17/2023	Florida St.	L	71-84	6216						
01/21/2023	Boston College	L	72-84	6068						
01/24/2023	at NC State	L	82-85	15144						
02/04/2023	Wake Forest	L	64-81	6152						
02/08/2023	at Georgia Tech	L	68-70	4906						
02/11/2023	Virginia Tech	L	87-93	6632						
02/14/2023	at Duke	L	64-68	9314						
02/18/2023	at Virginia	L	55-57	14230						
02/22/2023	North Carolina	L	59-63	8183						
02/25/2023	at Wake Forest	L	58-66	9898						

TV/RADIO ROSTER



#1 JJ Starling Fr. // G // 6-4 Baldwinsville, NY La Lumiere



#2 Ven-Allen Lubin Fr. // F // 6-8 Orlando, FL Orlando Christian Prep



#3 Trey Wertz Gr. // G // 6-5 Charlotte, NC Providence Day/Santa Clara



#4 Alex Wade So. // G // 6-0 San Diego, CA Cathedral Catholic



#5 Cormac Ryan Gr. // G // 6-5 New York, NY Milton Academy/Stanford



#10 Marcus Hammond Gr. // G // 6-4 Queens, NY Cardozo/Niagara



#12 Tony Sanders Jr Jr. // G // 6-7 Miami, FL Gulliver Prep



#13 Dom Campbell Fr. // F // 6-9 Scarborough, ME Phillips Exeter Academy



#14 Nate Laszewski Gr. // F // 6-10 Jupiter, FL Northfield Mount Herman



#20 J.R. Konieczny So. // G // 6-7 South Bend, IN St. Joseph



#23 Dane Goodwin Gr. // G // 6-6 Upper Arlington, OH Upper Arlington



#24 Robby Carmody Gr. // G // 6-4 Mars, PA Mars Area



#25 Matt Zona Jr. // F // 6-9 Blauvelt, NY Bergen Catholic



Glenn & Stacey Murphy Head Coach 23rd Overall Season at ND 28th Season as Head Coach



Anthony Solomon Associate Head Coach 13th Season at ND



Antoni Wyche Assistant Coach 2nd Season at ND



Hamlet Tibbs Assistant Coach 1st Season



Pat Rogers Director of Ops 2nd Season 5th year at ND



Ryan GreerDevelopment & Recruiting
Coordinator
1st Season