

NOTRE DAME

Fighting Irish Media

Alyson Prigge • aprigge@nd.edu

419-591-9329 (cell)

GAMES NO. 36-38

NOTRE DAME (20-15, 8-10 ACC) VS, NO. 8 V	VIRGINIA (32-6, 12-6 ACC)
--	---------------------------

	SERIES AT-A-GLANCE												
Date	Time	Opponent	Location	Probable Starters	τν								
April 21	6:00 PM	No. 8 Virginia	Frank Eck Stadium	LHP Aidan Tyrell (6-1, 1.98) vs. RHP Brian Edgington (6-1, 2.36)	ACCNX								
April 22	3:00 PM	No. 8 Virginia	Frank Eck Stadium	RHP Blake Hely (1-1, 5.26) vs. RHP Nick Parker (3-0, 5.29)	ACCNX								
April 23	1:00 PM	No. 8 Virginia	Frank Eck Stadium	TBD vs. RHP Jack O'Connor (4-1, 3.18)	ACCNX								

	BY THE NUMBERS	 Notre Dame Hosts No. 8 Virginia Virginia heads into the weekend leading the Coastal division with an ACC record
.500	Vinny Martinez batted .500 in the series against UNC, as well as recorded five hits, five runs, and seven RBI. He sent three of the five deep as he recorded three home runs on the weekend (3/31/23-4/2/23).	 Virginia heads into the weekend reading the coastal division with an ACC record of 12-6 and overall record of 32-6. This will be the 21st matchup between the Irish and Cavaliers as the Irish trail the overall series 9-11.
1	Shawn Stiffler is in his first season with the Irish and comes to South Bend after spending the last 10 seasons at the helm of the VCU program where he accrued a 340-198 overall record, and dominated the Atlantic 10 with a record of 146-71.	 The Irish are 1-5 at home, 5-4 at UVA, and 3-2 at neutral sites. The last matchup between the two squads was in pool play of the ACC tournament last season on May 27, 2022 in Charlotte, NC.
1.98	LHP Aidan Tyrell (6-1) currently leads the Irish with a 1.98 ERA with 10 appearances and 36.1 innings pitched so far this year.	 The Irish head into the weekend with Carter Putz leading the way with a .279 batting average, followed by Zack Prajzner who is hitting at a clip of .275. Prajzner has tallied a team best 38 hits, 28 runs, and nine doubles.
4	Brooks Coetzee was HBP four times in game two against Saint Joseph's with the final one coming as it was a tied ballgame at 9-9. The Irish finished the game with a bases loaded walk-off HBP as Coetzee was HBP for the fourth time that game for the walk-off win. He has been hit 24 times so far this season.	 Putz is leading the Irish with 23 RBI, as he's recorded 36 hits, eight doubles, and five home runs. Jack Penney is leading the the with seven home runs this season, followed by Vinny Martinez with six home runs.
7	Jack Penney is leading the Irish with seven home runs so far this season, with his most recent homer coming in the first inning in the win over Pitt (4/6/23).	Valparaiso and Western Michigan Come to Frank Eck
7	Graduate Carter Bosch recorded a season-high six strikeouts across 3.2 innings in the win over Valparaiso on Tuesday, March 21 at Frank Eck, striking out the side in the fifth inning.	 The Irish defeated Valparaiso and Western Michigan in their home midweeks to advance to 8-4 at home. Winning 7-3 over Valpo, the Irish were led by Vinny Martinez who finished the
10	Sophomore Jack Findlay brought the heat as he finished with a career-high 10 strikeouts in 5.2 innings in the win over No. 4 Wake Forest on the road (3/19/23).	 day with two home runs. He also recorded three hits, three runs, and two RBI. The Irish defeated Western Michigan 2-1 on Wednesday at home as they were
13	Joey Spence (#13) recorded his first career home run in the bottom of the eighth in the win over Northwestern at Frank Eck on Tuesday (4/4/23).	led by TJ Williams, who finished with two hits, including a double to left center field.
14	The Irish introduce 14 newcomers, featuring 10 freshmen, and four grad transfers to the 2023 roster.	 Irish Travel to Clemson Notre Dame took game one of the three-game series at Clemson as the Irish
41	The Fighting Irish finished the season with a 41-17 overall record in 2022 as the Irish eclipsed the 40-win plateau for the first time since 2006.	offense was hot to start the series, recording 11 hits while winning 10-4 on Friday.
79	The Irish set a program record for most home runs in a single season with 79 homers in 2022. Notre Dame had 75 homeruns heading into the College World Series last year, while the previous record of 73 was broken in the final game of the Knoxville Super Regional on June 12.	 The 10-4 victory was sparked by a big third inning as Notre Dame picked up their eighth ACC win of the year. Jack Penney and Brooks Coetzee each recorded three hits a piece in the win with Coetzee also recording three RBI and Penney recording two runs. TJ Williams also tallied his fourth home run of the year in the fifth inning for a two-run home run that extended the lead 8-2.
	ΔΓΓ	 The Irish fell 5-1 in game two on Saturday and 6-4 in game three on Sunday.



2023 ACC STANDINGS

6060	AUU UIAN	DIMOG
Atlantic	ACC	Overall
Wake Forest	14-3	32-5
Louisville	8-7	26-10
Boston College	9-9	24-12
NC State	8-9	25-11
Notre Dame	8-10	20-15
Clemson	6-9	22-16
Florida State	4-14	13-23
Coastal	ACC	Overall
Virginia	12-6	32-6
		32-6 25-12
Virginia	12-6	32-6
Virginia North Carolina Miami Duke	<u>12-6</u> 9-7	32-6 25-12
Virginia North Carolina Miami Duke Virginia Tech	12-6 9-7 10-8	32-6 25-12 23-14 24-12 21-13
Virginia North Carolina Miami Duke	12-6 9-7 10-8 9-8	32-6 25-12 23-14 24-12

2022 /	ACC STAN	DINGS
Atlantic	ACC	Overall
Louisville	18-11-1	42-21-1
Notre Dame	16-11	41-17
Wake Forest	15-14-1	41-19-1
Florida State	15-15	34-25
NC State	14-15	36-21
Clemson	13-16	35-23
Boston College	5-25	19-34
Coastal	ACC	Overall
Virginia	8-4	25-4
Miami	8-4	20-9
North Carolina	6-4	20-9
Duke	6-6	19-10
Georgia Tech	6-6	18-11
Pitt	4-6	13-13
Virginia Tech	4-8	17-10

Michigan State Matchup at Frank Eck

- The Irish fell to Michigan State in their first extrainning game of the season at Frank Eck Stadium on Tuesday, April 11.
- TJ Williams went 3-4 on the day, recording four RBI and his third home run of the year. Zack Prajzner finished the day with two hits as he tallied homer number four of the season.
- Falling 7-6 after a Spartan home run in the top of the 11th, the Irish were unable to get the offense rolling in the bottom frame and dropped their first midweek of the season.

Conference Play Resumes at Pitt

- The Irish took the series at Pitt after winning games one and two on Thursday and Friday. After winning 10-8 in game one, the Irish took game two 11-2 after a big offensive frame in the ninth.
- The Irish fell short of the sweep as they dropped Sunday's game 9-5 against the Panthers.
- A six-run first inning gave the Irish an early advantage in game one as Danny Neri capped off the scoring frenzy with his fourth home run of the year in the top of the first.
- Jack Penney led off the second with his seventh home run of the season as he homered to right center to tack on another run for Notre Dame and make it a score of 7-2.
- The Panthers were able to close the gap to 10-8 with just one out in the bottom of the ninth as Sammy Cooper would come in to close for the Irish.
- Pitt chopped a ground ball to Penney at third who turned a double play to preserve the Irish lead.
 Cooper picked up his second save of the season as Notre Dame took home the 10-8 victory to open the series.
- Jackson Dennies started on the mound in game two and finished the day pitching 4.2 innings, recording six strikeouts, and allowing no runs and just one hit.
- Leading 4-1 heading into the top of the ninth, the Irish offense dominated in the final inning scoring seven runs off of six hits in the frame to go on and take the 11-2 win.

Irish Take on Northwestern

- The Irish are now five-for-five in midweek matchups as they defeated the Northwestern Wildcats 12-0 on Tuesday, April 4 at Frank Eck.
- Notre Dame is now 6-3 after their second shutout win of the season.
- Jack Penney recorded his sixth homerun of the year in the bottom of the seventh and Joey Spence would record his first career home run in the bottom of the eight for a two-run homerun to extend the Irish lead 12-0 heading into the ninth.

• The Irish will face the Wildcats again on the road on Tuesday, May 16.

UNC Heads to South Bend for Another ACC Series

- The Notre Dame Fighting Irish (14-11) dropped the three-game series at Frank Eck as they fell to No. 13 North Carolina (20-8) in games one and two of the series.
- Looking for redemption after a tough loss to the Tar Heels on Friday night, the Irish fell 5-2 in the first game of day, but were able to take home the final game in a 9-1 victory on the home turf.
- Jackson Dennies recorded a career-high seven strikeouts across 4.2 innings in the game three win. He also allowed just two hits, while giving up no runs and walking no batters.
- Vinny Martinez had himself a weekend at the plate, recording five hits and five runs on the weekend, as well as three home runs and seven RBI.

Midweek Matchup at Frank Eck Against Butler

- The Irish are 4-for-4 in their midweek matchups so far this season, with two neutral site wins over Saint Joseph's in Holly Springs, a win over Valpo in the 2023 home opener, and a 4-0 win over Butler at Frank Eck.
- Jackson Dennies started on the mound as he recorded a career-high six strikeouts across a career-high four innings pitched.

Irish Make History in Series Win Over No. 2 Louisville

- The Notre Dame Fighting (12-9) Irish defeated the No. 2 Louisville Cardinals (19-4) in a historic fashion, taking the first game of the series on Friday, March 24 and the first game of the doubleheader on Sunday, March 26.
- The 5-4 win on Sunday afternoon clinched the first-ever home series win over Louisville in program history. After falling 2-1 in the second game of the doubleheader, the Irish are now 4-5 in conference.
- In game one, Notre Dame trailed 2-0 heading into the fifth.
- The Irish held Louisville scoreless in the top of the inning, while the Irish offense really started to get hot in the bottom of the frame. The Irish led off with singles from DM Jefferson and TJ Williams, and a sac bunt from Jack Penney would put runners on second and third for Notre Dame.
- Zack Prajzner scored both as he doubled down the left field line to add two Irish runs to the board and make it an even 2-2 ballgame. Zyska followed with a double of his own as he sent it to the wall in the left field gap to score Prajzner and take the lead 3-2.

- The Cardinals would score another run in the top of the sixth to tie it up at 3-3.
- The Irish immediately responded as Estevan Moreno ripped a home run to deep left, his second
 of the season, to put the Irish back on top at 4-3 and lead them to eventual 4-3 victory to take game one.
- In Saturday's doubleheader, the Cardinals would put their first run of the day on the board on the first pitch of the game as they opened up with a home run to right field to take an early 1-0 lead. And after leading off the top of the fifth with another home run, Louisville led 3-0.
- Notre Dame wasn't going anywhere, as the Irish bats started to get hot in the fifth. Notre Dame would score all five of their runs in the bottom of the inning. The Irish's five runs would come off of just three three hits, all of which were home runs. Jack Penney would hit the first homer, followed by back-to-back home runs from Carter Putz and Brooks Coetzee.
- The five-run inning lifted the Irish to a 5-4 win to clinch the series win over the Cardinals.

Notre Dame Opens up at Home Against Valparaiso

- The Notre Dame Fighting Irish took down the Beacons in the 106th matchup between Valpo and
 Notre Dame as the Irish lead the overall series 86-21 with the very first game taking place on May 14, 1918.
- The Irish defeated Valpo in a 8-4 victory in their home opener on Tuesday, March 21 at Frank Eck.
- Both graduate students, Zack Prajzner and Jack Zyska both recorded their first home runs of the season in Tuesday's win. Prajzner's homer to left field came in the bottom of the third and Zyska followed with his left field home run in the bottom of the fourth.
- David Lally Jr. made his second career start on the mound, throwing 2.1 innings before he was relieved in the third inning by Carter Bosch. Bosch recorded a season-high six strikeouts across 3.2 innings and gave up no runs while allowing only two hits. Sammy Cooper came in to close in the top of the seventh, taking home his second win of the season.

Irish Resume Conference Play at No. 4 Wake Forest

- The Notre Dame Fighting Irish finished the series 2-1 at no. 4 Wake Forest last weekend after falling in both doubleheader games on Saturday, but taking home Sunday's game in a 3-1 victory.
- The Irish are now 9-8 on the year and 2-4 in the ACC after the road series.
- Due to Friday's game being postponed for inclement weather, the Irish and Demon Deacons

played a doubleheader on Saturday, March 18. Wake Forest took game one 4-1 and game two 12-3.

- Jackson Dennies started on the mound for the Irish in game one, finishing the day with three strikeouts while allowing two runs and five hits across 3.2 innings pitched.
- Aidan Tyrell came in relief with two outs in the bottom of the fourth, throwing 3.1 innings, recording four strikeouts, and giving up just one run and one hit.
- Trailing 1-0 heading into the top of the third, Danny Neri led off for the Irish with a double down the left field line and advanced to third on a sac bunt from TJ Williams. Estevan Moreno followed with his first hit of the day as he singled through the left side to score Neri for Notre Dame's only run of the game
- The Irish struggled to score in game two on Saturday. Trailing 12-1 heading into the top of the ninth, Connor Hincks singled to center field for his first career hit and was sent home on a two-run home run from Tony Lindwedel. Lindwedel's first career home run would close the gap to 12-3 as Wake Forest took home the second game of the series.
- Wake Forest was undefeated 14-0 at home so far this season until Notre Dame took game three with a score of 3-1.
- The Irish offense sparked in the top of the second with a double to right center from Carter Putz, who scored after Jack Zyska hit a single to left field.
- The Irish posted an early 1-0 lead, while Findlay continued to shut down the Demon Deacons from the mound as he closed the first two innings with three strikeouts.
- DM Jefferson started the third with a lead-off single to center field and advanced to second on a passed ball with TJ Williams up to bat. Jefferson was able to score and tack on another run for the Irish as an RBI single from Brooks Coetzee brought Jefferson home for the 2-0 lead.
- Coetzee led off the sixth with a double to right center field, which was followed by a walk from Putz. With runners on first and second and Jack Penney up to bat, Coetzee was able to steal third on a wild pitch. Penney reached on a fielder's choice, recording an RBI as Coetzee ran home to give the Irish a 3-0 edge heading into the bottom of the sixth.
- Findlay recorded his 10th strikeout of the day before he was relieved by Blake Hely with two outs in the sixth. Findlay absolutely dominated from the mound, throwing 10 strikes across 5.2 innings and allowing just two hits and no runs.

Midweek matchup in Holly Springs

- The Irish took down the Hawks on Tuesday, March 14, and Wednesday, March 15, in their first midweek matchup of the year.
- Notre Dame defeated Saint Joseph's 6-3 on Tuesday and 10-9 on Wednesday at Ting Stadium in Holly Springs, NC..
- Matt Bedford made his first start of the year in game one and freshman David Lally Jr. made his first career start on the mound in game two.
- Carter Putz recorded his second home run of the year in game one with a 440' rocket to right field in the game one win.
- The Irish took game two in a dose 10-9 win, finishing the game with a bases loaded walk-off HBP as Coetzee was hit by the pitch for the fourth time that game for the walk-off win.
- Putz, Penney, and Neri each recorded their third home runs of the year in game two against Saint Joseph's.

Conference Play Opens Up at Georgia Tech

- The Notre Dame Fighting Irish start the 2023 conference season 1-2 in the ACC after falling in games one and two, but taking home game three against the Yellow Jackets on the road.
- The Irish fell in a close one on Friday night (March 10) at Russ Chandler Stadium. While the Irish trailed 2-0 early, a strong fifth inning that included five singles allowed Notre Dame to put four runs on the board to take the lead 4-3. However, the bottom of the seventh inning would lift the Yellow Jackets to the 7-4 victory in game one.
- Due to Sunday's weather, a double header was played on Saturday where the Yellow Jackets took the first game of the day 15-2.
- While the Irish struggled to find the strike zone, the Yellow Jackets were hot from the plate, bringing in nine runs in the first three innings.
- The Fighting Irish scored their first run of the day in the top of the third after Estevan Moreno singled up the middle and was sent home from an RBI double down the right field line from Jack Penney.
- The Yellow Jackets would tack on another two runs in the bottom of the fourth to extend the lead 11-1 and wouldn't score again until the bottom of the seventh.
- Freshman Caden Spivey made his debut on the mound in the bottom of the fourth, striking out his very first batter faced. Spivey allowed only one hit and gave up no runs in his two innings pitched.
- Norte Dame wasn't going anywhere though, as they came out strong to start the second game of the day and went on to take the final game 17-4. The Irish finished with 16 hits, their best offensive

outing of the season.

- Zack Prajzner started the Irish offense with a double to left field, followed by a base hit from Brooks Coetzee. Nick Juaire reached first after being hit by a pitch and it was bases loaded for the Irish. Jack Zyska was walked in his first at bat of the game, which scored Prajzner and put Notre Dame on the board 1-0.
- Jack Penney stepped up to the plate with bases loaded and two outs and crushed a ball down the right field line for a grand slam. Penney's second home run of the season scored Coetzee, Juaire, and Zyska to give the Irish the 5-0 advantage after one.
- Leading 5-2 heading into the third, Carter Putz led
 off and started the inning with his first home run
 of the season with a 418' homer to deep center
 field. Juaire followed with a base hit to left field
 and scored on an RBI double from Penny, his fifth
 RBI of the game.
- Jackson Dennies started on the mound for the Irish, pitching 2.2 innings, throwing three strikeouts, and giving up three runs.
- Dennies would give up one run in the bottom of the third before he was relieved by Aidan Tyrell, who finished with a game-high five strikeouts. Tyrell allowed no runs and only gave two hits across four innings pitched.
- Vinny Martinez kept the offense going with a 434' rocket out to left field, his first home run of the season with the Irish in the top of the seventh. Notre Dame tacked on another five runs in the seventh to take home the 17-4 victory.

Irish Travel to UAB

- The Irish took home their second series win of the season after taking down the Blazers 2-1 last weekend in Birmingham, AL.
- Danny Neri led the Irish against UAB, batting .500 (4-8 at the plate) and scoring three runs. Neri finished with a triple, a home run, and three RBI.
- Zack Prajzner batted .333 on the weekend recorded three hits and two runs. Pinch hitter Nick Juaire came in and went 2-2 at the plate and scored one run while also recording two RBI.
- The Irish took home game one of the series 7-2 on Friday, March 3 at Young Memorial Field after tallying runs in each of the first three innings and out-hitting the Blazers 10-5 on Friday. Jack Findlay (2-0) took home his second win of the season, finishing with six strikeouts on the day.
- Game two went to the Irish 7-3 after trailing 3-0 to start the top of the sixth. Notre Dame scored six runs in the top of the sixth, including a first career home run from Estevan Moreno. Will Mercer took home his first win of the season in game two.
- The Irish fell 5-2 in game three, falling to 5-4 on

the season.

Notre Dame Wins First Series of the Year at UNCG

- The Notre Dame baseball team won their first series of the 2023 season after taking down UNCG on the road.
- Carter Putz led the way for the Irish, batting .400 on the weekend, finishing with four hits and three runs.
- The Irish took home game one on Friday, Feb. 17 in a 6-5 win after Danny Neri stepped up to the plate and homered to right field. After an even ballgame at 4-4 heading into the top of the ninth, Neri's homerun scored Putz and added two more runs to the board.
- Findlay's three strikeouts in the bottom of the ninth closed out Notre Dame's game one win.
- Despite falling 12-0 to UNCG on Saturday, the Irish responded with a game three win 7-4 over Sunday to take the series.
- The Irish struck first as grad students Zack Prajzner and Brooks Coetzee got the Notre Dame offense rolling. Coetzee recorded an RBI single to send Prajzner home and put the Irish on the board. Notre Dame held the Spartans scoreless the first three innings and led 1-0 to start the fourth.
- Notre Dame scored another four runs in the top of the fourth with runs from Prajzner, Putz, Penney, and Martinez.
- Bedford, who got the win for Notre Dame, dominated at the hill for the Irish. He threw four strikeouts over three innings and allowed no runs and only one hit.

Irish Open Campaign at Lipscomb

- The Notre Dame baseball team took on the Lipscomb Bisons for just the second time in program history Feb. 17-19 in Nashville, Tennessee.
- The Irish fell 5-4 in game one despite scoring two runs in the top of the ninth to close the gap within one.
- Norte Dame bounced back in game two, defeating the Bison 8-4 after a big seven-run inning in the top of the seventh.
- Despite taking home game two, the Irish struggled to connect at the plate and fell in game three 4-2, falling to 1-2 to start the 2023 season.
- With only 10 hits as a team on the weekend, TJ Williams and Jack Penney both hit their first home runs of the 2023 season.
- Freshmen Rory Fox and David Lally Jr. made their debuts on the mound on Sunday, as well as graduate transfers Carter Bosch and Blake Hely who pitched in an Irish uniform for the first time.

Lethal Lineup is Back for 2022

- Coming off the most successful season in almost 20 years, a strong portion of the 2022 leadership returns as seven graduate students are back for another year with the Irish, four of which were every day starters.
- Graduate students Carter Putz, Zack Prajzner, Jack Zyska, and Brooks Coetzee all return to the field for the Irish.
- Putz started all 58 games and was a big piece of Notre Dame's success last season. He also led the team in hits (81) and runs (55) and was second on the squad in doubles (13) and batting average (.339).
- Putz's 81 hits were the most hits in a single season since 2013 when World Series Champion Trey Mancini had 89 hits on the year.
- Prajzner returns to the Irish after starting all 58 games and setting career highs in runs, hits, doubles, home runs and RBIs last season. He was also fourth on the team in hits and runs as he finished with 44 runs and 58 hits.
- Prajzner was named to the 2022 Statesboro Regional All-Tournament Team after hitting the game-tying home run in the 6-4 win over No. 22 Georgia Southern to advance to the Statesboro Regional Championship.
- Both Putz and Prajzner were also recognized by Perfect Game as two of the top 50 seniors in the country heading into the 2023 season.
- Zyska made 38 starts on the season and was a big piece of the Super Regional win over No. 1 Tennessee as he hit one of four home runs in the 8-6 win over the Volunteers in game one and set a career-high four hits against Tennessee in game two.
- He finished with 34 runs, 45 hits, 12 doubles, 13 home runs, and seven stolen bases.
- Coetzee started all 58 games and had a big year with the Irish as he set career highs in runs (42), hits (59), home runs (12), and RBI (43).
- He finished second on the team in home runs and was one of three Irish players to hit double-digit home runs last season as the Irish set the program record for home runs in a single season with 79 homers.

Findlay, Tyrell, and Mercer Return

- While the Irish lost main starters John Bertrand and Austin Temple, the Irish return Freshman All-American LHP Jack Findlay.
- Findlay capped off his freshman season as a pivotal piece of Notre Dame's postseason success. He made 20 appearances, including eight starts, but was recognized as a big-time closer for the Irish.
- Findlay led the Irish in ERA and saves, was second

in wins and third on the team in innings pitched after finishing the 2022 season with a 2.17 ERA, 54 strikeouts, and 6-2 record with four saves through 49.2 innings.

- Findlay was named a 2022 Perfect Game Second Team Freshman All-American and a 2022 Freshman All-American by Collegiate Baseball Newspaper.
- At the beginning of this year, Findlay was also recognized by Perfect Game as one of the top 50 sophomores in the country.
- Graduate student Aidan Tyrell also returns to the mound for Notre Dame.
- Tyrell made 26 appearances and had five starts for the Irish as he finished the year with a 3.75 ERA, 37 strikeouts, and a 5-2 record with two saves through 48.0 innings pitched.
- Tyrell won his first three starts of the season after allowing just one run in 16.0 innings pitched and had a string of four and five-straight appearances out of the bullpen without allowing a run.
- Graduate student Will Mercer returns for his fifth season after making 13 appearances and 3 starts in 2022.
- Mercer finished his senior year with a 4.18 ERA and a 2-1 record with one save through 23.2 innings pitched along with 24 strikeouts. He tossed a season-best 3.2 innings pitched and did not allow a run against #5 Texas A&M at the College World Series.

Newcomers

- The Irish also have 14 newcomers, featuring 10 freshmen and four grad transfers.
- Blake Hely is a graduate transfer that joined the Irish this fall after spending four years at Davidson.
- He was another Notre Dame player recognized by Perfect Game this year as one of the top 50 impact transfers in the nation. Hely was a weekend starter for the Wildcats, appearing in and starting 15 games with a 3.80 ERA and a 9-2 record after leading Davidson in 2022 with 85.1 innings pitched.
- Hely was also named Atlantic 10 Pitcher of the Year, Atlantic 10 First Team, and ABCA All-Atlantic Region Team this past season.
- Hely held opponents to a .207 batting average, led the A-10 with 6.86 hits allowed per nine innings and was second in the league with 97 strikeouts.
- Graduate transfers Vincent Martinez (C) and Justin Moore (RHP) joined the Irish this fall after each of them spent four years at Stanford.
- RHP Carter Bosch is another graduate transfer who joins the Irish from Georgetown.
- David Lally Jr., of Grand Blanc, Michigan, is predicted to be a force on the mound as he

helped guide his high school to a 2021 State Championship, is a two-time Collegiate Baseball First Team All-American and was recognized this year as one of the top 100 freshmen in the country by Perfect Game.

Season to Remember in 2022

- Notre Dames run at the College World Series came to a close on June 21, 2022 after a 5-1 loss to Texas A&M in the Bracket 1 elimination game.
- The Fighting Irish finished the season with a 41-17 overall record after making the program's third trip to Omaha for the College World Series.
- The Irish reached the Super Regional round in consecutive seasons for the first time in program history and were the only ACC team that advanced to Omaha after four ACC squads were in the Super Regionals last year.
- They eclipsed the 40-win plateau for the first time since 2006 and knocked off the No. 1 overall seed Tennessee in the Super Regionals.
- Heading into the contest, Tennessee was 37-3 at home and had won 11-straight games.
- The Irish hit four home runs in the win, the most home runs Tennessee had allowed all season.
- The Irish handed Tennessee their first loss at home in the postseason since 2001.
- Left-handed pitcher John Michael Bertrand, infielder/right-handed pitcher Jack Brannigan and left-handed pitcher Jack Findlay all earned All-American honors.
- Bertrand was named a second team All-American by the NCBWA, Brannigan was named to the third team by Perfect Game and Findlay was a second team freshman All-American from Perfect Game.
- It was Bertrand's third postseason All-American honor this year (Collegiate Baseball & CoSIDA), Findlay's second of the season (Collegiate Baseball) and Brannigan earned his first of the season.
- Bertrand was also named the NCBWA District Five Player of the Year, ABCA All-Region First Team, and was named the Statesboro Regional Most Outstanding Player as he helped pave the way on the Irish's run to the College World Series

2022 MLB Draft

- The Irish saw four of Irish drafted on the second day of the Major League Baseball Draft in 2022.
- It marks the second-straight season that Notre Dame has had a pair of players taken in the MLB Draft, and the 37th-consecutive season the Irish have had at least one player selected.
- Infielder Jack Brannigan was selected in the third round by the Pittsburgh Pirates.
- Brannigan's third round selection is the highest pick for a Notre Dame player since Eric Jagielo was taken in the first round in 2013.

- Last season Brannigan started 56 games and appeared in 11 games on the hill with one start. Brannigan slashed .291/.360/.540 as he led the Irish in doubles (15) and was second on the team in homers (12).
- Right-handed pitcher Liam Simon was picked by the San Francisco Giants in the fifth round.
- Simon appeared in 16 games and made seven starts on the hill in 2022. He threw 30.2 innings, striking out 56 hitters as opponents hit just .188 against him.
- Right-handed pitcher Alex Rao was selected by the Philadelphia Phillies in the eighth round.
- Rao threw 47.0 innings and struck out 57 hitters, while also picking up three saves, and earning a 3-1 record. He held opponents to a .188 average against.
- John Michael Bertrand was the final pick of the 10th round by the Giants.
- In the 2022 season, Bertrand started 18 games for Notre Dame, leading the team in innings pitched (109.0), strikeouts (111) and wins (10). He earned a 2.81 ERA and limited opponents to a .234 average against.

The Irish handed Tennessee their first loss at home John P. And Catherine Murphy Head Baseball Coach

- Shawn Stiffler is in his first season with the Irish and comes to South Bend after spending the last 10 seasons at the helm of the VCU program where he accrued a 340-198 overall record, and dominated the Atlantic 10 with a record of 146-71.
- He was a monumental piece in VCU's success where he turned the Rams into one of the most consistent programs in the country, as it is one of just seven programs nationally to earn 34 or more wins in each of the last eight full seasons.
- In Stiffler's 10-seasons at the helm of the VCU program, the Rams won Atlantic 10 Regular Season Championships in 2017, 2019 and 2021. The 2017 A-10 Regular Season Championship was the first in program history at VCU.
- Stiffler also led VCU to the NCAA Championship Tournament in 2015, 2021 and 2022.
- Stiffler earned American Baseball Coaches' Association (ABCA) East-Region Coach of the Year honors following the 2015 season in which he led VCU to the A-10 Championship and its first-ever Super Regional..
- The 2019 A-10 Coach of the Year guided four Rams to All-American honors, five Freshman All-Americans, 20 ABCA All-Region honorees and 48 All A-10 selections.

Meet the Assistants

 Assistant coach Logan Robbins joined the Irish after spending seven seasons at Old Dominion in Norfolk, Virginia.

- Robbins led the Monarch offense to new heights as hitters finished second in Conference USA in 2021 and 2022, hitting a .301 and a .296 team average, respectively.
- In 2021, the Monarchs finish second in the country with 105 home runs, smashing the previous home run record of 67, followed by a 2022 squad that hit 128 home runs as a team, finishing third nationally.
- Robbins offense finished in the top 15 nationally in home runs, home runs per game, scoring and slugging percentage.
- Robbins played at Western Kentucky University and was a 10th round draft pick by the Atlanta Braves in 2011.
- Seth Voltz joins the Fighting Irish after spending the 2022 season under Stiffler at VCU, and previously worked as an assistant coach at Wofford College.
- Voltz led the Rams to the 2022 Atlantic 10 Championship, winning 17-consecutive games and earning the three-seed at the NCAA Chapel Hill Regional where they notched wins over North Carolina and Georgia.
- VCU finished the 2022 campaign with a 42-20 record, and ranked in the top 20 in Division I in ERA (3.91 – 9th), WHIP (1.29 – 12th) and walks allowed per nine innings (3.12 – 10th).
- Voltz was an assistant coach with the Wofford Terriers from 2017-20.
- He helped the Terriers win the first Southern Conference Regular Season Championship in program history in 2021, after a 36-21 regular season and a 21-9 SoCon record.
- The 492 strikeouts in the 2021 campaign is the second-most in SoCon history and the third-most in program history.
- After graduating from VCU in 2012, where he was a four-year letterwinner under Stiffler, he began his coaching career as the Rams' volunteer coach and then coached as an assistant at UT Martin from 2015-16.
- Stiffler completed his staff with the hiring of Duke alum Ryan Munger from Davidson College as his volunteer coach. Munger has served as an assistant coach for the past seven seasons, and was elevated to recruiting coordinator in July of 2018.

2023 ROSTER													
Hometown/Previous Scho	B/T	Wt.	Ht.	Pos.	Cl.	Pronunciation	Name	No.					
Savannah, TN/Hardin Coun	L/R	180	5-10	INF	Fr.		Cooper Clapp	1					
Hanover Park, IL /Montini Cathol	R/R	200	6-2	INF	Fr.		Estevan Moreno	3					
Belton, MO/Bishop Mieg	R/R	210	6-0	INF	Gr.		Carter Putz	4					
Germantown, MD/Georgetown Pre	R/L	185	5-11	OF	Jr.		TJ Williams	6					
Berkeley Heights, NJ/Seton Hall Pre	R/R	180	5-11	OF	Gr.	ZIS-ka	Jack Zyska	7					
Macclenny, FL/ Bishop John J. Snyd	L/R	195	6-1	С	Jr.	knee-RYE	Danny Neri	8					
Coatesville, PA/Coatesville Are	L/R	190	5-11	С	Fr.		RJ Rickabaugh	9					
Waukesha, WI Catholic Memori	L/R	185	6-2	INF/RHP	Fr.		Rory Fox	10					
Wakefield, MA/Phillips Academ	L/R	185	6-0	INF	So.		Jack Penney	11					
Western Springs, IL/Benet Academy/Virgin	L/R	180	6-2	INF	Jr.	HINKS	Connor Hincks	12					
West Bend, IN/West Bend Ea	L/R	195	6-0	С	So.		Joey Spence	13					
Carlsbad, CA/San Marco	R/R	200	6-0	INF	Gr.	PRIZE-ner	Zack Prajzner	14					
Merrillville, IN/ Andrea	R/R	225	6-2	INF	Fr.	Drake	Drayk Bowen	16					
Joliet, IL/Joliet Catholic Academ	L/L	165	6-0	LHP	Gr.	TAIR-uhl	Aidan Tyrell	17					
Farmington, MN/Iowa Western JC / TC	S/R	180	5-8	C/OF	Gr.	JU-AIR	Nick Juaire	18					
Arlington Heights, IL/St. Viat	R/R	210	5-10	INF	RS Jr.		Casey Kmet	19					
St. Charles, IL/St. Charles Nor	R/R	185	5-11	INF/RHP	So.		Nick DeMarco	20					
South Bend, IN/St. Josep	R/R	195	6-1	0F	Jr.		Brady Gumpf	21					
Harrison, NY/Iona Pre	L/R	195	6-2	INF	Fr.		Peter Fasciglione	22					
McLean, VA/Potoma	R/R	205	6-2	RHP	Gr.		Carter Bosch	23					
Ledgewood, NJ/Roxbu	L/L	200	6-3	LHP	So.	FIN-dlay	Jack Findlay	24					
Granger, IN/Per	R/L	200	6-2	LHP	Jr.	· ·	Ryan Lynch	25					
Soperton, GA/Vidalia Comprehensiv	R/R	180	6-1	RHP	Fr.		Caden Spivey	26					
Jacksonville, FL/Episcop	L/R	190	6-3	INF	Fr.		Hunter Russell	28					
Grand Blanc, MI/Grand Blanc Communi	R/R	210	6-4	RHP	Fr.		David Lally Jr.	29					
Washington, DC/St. Johr	L/R	200	6-0	0F	So.		DM Jefferson	30					
Staten Island, NY/St. Peter's Boys H	R/R	200	6-1	RHP	Jr.		Matt Bedford	32					
Highlands Ranch, CO/Valor Christia	R/R	200	6-0	RHP	So.	RAD-ick	Radek Birkholz	33					
San Marcos, CA/San Marco	R/R	235	6-2	C	Gr.		Vinny Martinez	34					
St. Charles, IL/St. Charles Nor	R/R	185	6-1	RHP	So.	kemp	Zach Kempe	36					
Mansfield, TX/Mansfie	L/R	185	6-5	RHP	Fr.		Xavier Hirsch	38					
River Forest, IL/Oak Park & River Fore	R/R	220	6-3	RHP	So.		Aidan Krupp	40					
New Orleans, LA/Archbishop Rumm	R/R	240	6-4	RHP	Jr.		Jackson Dennies	41					
Mahomet, IL/Mahomet-Seymo	R/R	210	6-1	OF	Gr.	COAT-zee	Brooks Coetzee III	42					
Houston, TX/Strake Jesuit Pre	L/L	210	6-1	LHP	Gr.		Will Mercer	43					
Coral Springs, FL/St. Thomas Aquina	R/R	190	6-1	RHP	Gr.		Blake Hely	44					
Austin, TX/Vandergri	R/R	235	6-5	RHP	Gr.		Justin Moore	45					
St. Louis, MO/St. Louis University F	R/R	185	5-11	C	Jr.	LIND-wed-uhl	Tony Lindwedel	47					
· ·							,						
Windermere, FL/West Orang Lee's Summit, MO/Lee's Summit We	L/R R/R	190 190	6-2 5-11	RHP	So. Jr.		Ricky Reeth	49					

John P. and Catherine Murphy Head Baseball Coach - 5 Shawn Stiffler (George Mason '01)

Assistant Coach - 2 Logan Robbins (Western Kentucky University '12)

Assistant Coach - 5 Seth Voltz (Virginia Commonwealth University '12)

Volunteer Assistant Coach - 37 Ryan Munger (Duke '13)

ې 7

			2023 SC	HEDULE			
Day	Date	Opponent	Site	Video	Time (Eastern)	Results	Decision
Friday	Feb. 17	Lipscomb	Nashville, TN	ESPN+	3:00 p.m.	L, 5-4	L: Hely (0–1)
Saturday	Feb. 18	Lipscomb	Nashville, TN	ESPN+	3:00 p.m.	W, 8-4	W: Tyrell (1-0)
Sunday	Feb. 19	Lipscomb	Nashville, TN	ESPN+	2:00 p.m.	L, 4-2	L: Fox (0-1)
Friday	Feb. 24	UNCG	Greensboro, NC	ESPN+	4:00 p.m.	W, 6-5	W: Findlay (1–0)
Saturday	Feb. 25	UNCG	Greensboro, NC	ESPN+	2:00 p.m.	L, 12-0	L: Dennies (0–1)
Sunday	Feb. 26	UNCG	Greensboro, NC	ESPN+	12:00 p.m.	W, 7-4	W: Bedford (1-0)
Friday	March 3	UAB	Birmingham, AL	CUSA TV	5:00 p.m.	W, 7-2	W: Findlay (2–0)
Saturday	March 4	UAB	Birmingham, AL	ESPN+	3:00 p.m.	W, 7-3	W: Mercer (1-0)
Sunday	March 5	UAB	Birmingham, AL	CUSATV	2:00 p.m.	L, 5-2	L: Tyrell (1-1)
Friday	March 10	Georgia Tech*	Atlanta, GA	ACCNX	6:00 p.m.	L, 7-4	L: Bedford (1-1)
Saturday	March 11	Georgia Tech*	Atlanta, GA	ACCNX	2:00 p.m.	L, 15-2	L: Birkholz (0-1)
Saturday	March 11	Georgia Tech*	Atlanta, GA	ACCNX	6:00 p.m.	W, 17-4	W: Tyrell (2-1)
Tuesday	March 14 March 15	Saint Joseph	Holly Springs, NC		3:00 p.m.	W, 6-3	W: Hely (1-1)
Wednesday	March 18	Saint Joseph Wake Forest*	Holly Springs, NC Winston–Salem, NC	ACCNX	1:00 p.m.	W, 10-9	W: Cooper (1-0) L: Dennies (0-2)
Saturday Saturday	March 18	Wake Forest*	Winston-Salem, NC	ACCN	12:00 p.m. 4:00 p.m.	L, 4-1 L, 12-3	L: Bedford (1-2)
Sunday	March 19	Wake Forest*	Winston-Salem, NC	ACCNX	4.00 p.m. 1:00 p.m.	L, 12-5 W, 3-1	W: Findlay (3–0)
Tuesday	March 21	Valparaiso	Notre Dame, IN	ACCNX	4:00 p.m.	W, 3-1 W, 8-4	W: Cooper (2-0)
Friday	March 24	Louisville*	Notre Dame, IN	ACCN	3:00 p.m.	W, 8-4 W, 4-3	W: Tyrell (3-1)
Sunday	March 24	Louisville*	Notre Dame, IN	ACCNX	11:00 p.m.	W, 5-4	W:Findlay (4-0)
Sunday	March 26	Louisville*	Notre Dame, IN	ACCNX	2:30 p.m.	L, 2-1	L: Birkholz (0-2)
Tuesday	March 28	Butler	Notre Dame, IN	ACCNX	5:00 p.m.	W, 4-0	W: Tyrell (4-1)
Friday	March 31	North Carolina*	Notre Dame, IN	ACCNX	3:00 p.m.	L, 10-8	L: Bosch (0-1)
Sunday	April 2	North Carolina*	Notre Dame, IN	ACCNX	12:00 p.m.	L, 5-2	L: Findlay (4-1)
Sunday	April 2	North Carolina*	Notre Dame, IN	ACCNX	3:30 p.m.	Ŵ, 9-1	W: Tyrell (5-1)
Thursday	April 4	Northwestern	Notre Dame, IN	ACCNX	5:30 p.m.	W, 12-0	W: Bosch (1-1)
Thursday	April 6	Pitt*	Pittsburgh, PA	ACCNX	3:00 p.m.	W: 10-8	W: Mercer (2-0)
Friday	April 7	Pitt*	Pittsburgh, PA	ACCNX	3:00 p.m.	W: 11-2	W: Tyrell (6-1)
Saturday	April 8	Pitt*	Pittsburgh, PA	ACCNX	1:00 p.m.	L: 9-5	L: Cooper (2-1)
Tuesday	April 11	Michigan State	Notre Dame, IN	ACCNX	6:00 p.m.	L: 7-6 (11)	L: Lynch (0-1)
Friday	April 14	Clemson*	Clemson, SC	ACCN	8:00 p.m.	W: 10-4	W: Spivey (1-0)
Saturday	April 15	Clemson*	Clemson, SC	ACCNX	4:00 p.m.	L: 5-1	L: Findlay (4–2)
Sunday	April 16	Clemson*	Clemson, SC	ACCNX	1:00 p.m.	L: 6-4	L: Birkholz (0-3)
Tuesday	April 18	Valparaiso	Notre Dame, IN	ACCNX	4:00 p.m.	W: 7-3	W: Cooper (3-1)
Wednesday	April 19	Western Michigan	Notre Dame, IN	ACCNX	6:00 p.m.	W: 2-1	W: Reeth (1-0)
Friday	April 21	Virginia*	Notre Dame, IN	ACCNX	6:00 p.m.		
Saturday	April 22	Virginia*	Notre Dame, IN	ACCNX	3:00 p.m.		
Sunday	April 23	Virginia*	Notre Dame, IN	ACCNX	1:00 p.m.		
Tuesday	April 25	Michigan State	Lansing, MI		6:00 p.m.		
Friday	April 28	Florida State*	Notre Dame, IN		6:00 p.m.		
Saturday	April 29	Florida State*	Notre Dame, IN		4:00 p.m.		
Sunday	April 30 May 2	Florida State*	Notre Dame, IN	ESPN2	3:00 p.m.		
Tuesday Thursday	May 2 May 4	Bowling Green NC State*	Notre Dame, IN Notre Dame, IN	ACCN	6:00 p.m. 7:00 p.m.		
Friday	May 4 May 5	NC State*	Notre Dame, IN	ACCNX	5:00 p.m.		
Saturday	May 5 May 6	NC State*	Notre Dame, IN	ACCNX	2:00 p.m.		
Friday	May 12	Akron	Notre Dame, IN	ACCNX	7:00 p.m.		
Saturday	May 12 May 13	Akron	Notre Dame, IN	ACCNX	3:00 p.m.		
Sunday	May 13 May 14	Akron	Notre Dame, IN	ACCNX	1:00 p.m.		
Tuesday	May 16	Northwestern	Evanston, IL		TBA		
Thursday	May 18	Boston College*	Boston, MA	ACCNX	6:00 p.m.		
Friday	May 19	Boston College*	Fenway Park	ACCN	7:00 p.m.		
Saturday	May 20	Boston College*	Boston, MA	ACCNX	1:00 p.m.		
/			,				

*Atlantic Coast Conference Games // All times Eastern // All dates, times and broadcast schedules subject to change Home games in **BOLD** played at Frank Eck Stadium ACC Network Extra games available on ESPN apps and watchespn.com

9 8

2023 OVERALL STATISTICS



2023 Notre Dame Baseball Overall Statistics for Notre Dame (as of Apr 19, 2023) (All games Sorted by Batting avg)

Record: 20-15 Home: 8-4 Away: 10-11 Neutral: 2-0 ACC: 8-10

Player	avg	gp-gs	ab	T.	h	25	30-	hr.	rbi	th	sig %	bb	hp	80	gdp	00%	af	ah	sb-att	ро			fids.
4 Carter Putz	.279	35-35	129	-26	36	3	0	-5	-23	-59	.457	17	3	21	0	.373	1	0	3-5	238	16	5	.904
14 Zack Prajzner	.275	35-35	138	28	38	- 9	0	4	17	59	.428	16	7	-29	0	.377	- 1	0	3-4	- 19	87	- 5	.962
42 Brooks Coetzee	.259	34-33	108	-24	28	5	1	1	15	38	.352	11	24	-24	0		-0	3	9-12	45	1	1	.979
18 Nick Juaire	.255	25-12	47	- 4	12	1	0	0	-14	13	277	- 5	- 2	8	1		1	- 2	0-0	0	0	0	.000
S TJ Williams	.246	35-34	118	-22	-29	- 6	0	4	14	47	.398	8	\mathbf{S}	-32	0	.333	1	8	4.7	-80	2	- 2	.976
30 DM Jefferson	.243	28-23	- 70	- 9	17	- 3	0	0	- 6	20	.236	11	4	15	0	.372	1	1	5-7	25	0	- 2	.52.0
11 Jack Penney	.242	35-35	132	27	32	3	1	7	21	68	.439	-19	1	36	2	.340	1	3	8-8	31	80	4	.965
8 Danny Neri	.239	29-25	- 88	17	21	Z	2	\mathcal{A}_{i}	16	38	.443	12	4	31	0	.356	- 0	1	1-1	219	18	-2	.992
34 Vinny Martínez	.211	23-23	71	12	15	3	0	- 6	19	36	.507	11	1	- Z7	0	.325	0	1	0-0	73	- 5	0	1.000
3 Estevan Moreno	.176	33-32	108	10	19	1	0	- 3	15	28	.269	12	- 3	44	0	.Z74	1	0	4-6	-46	86	6	.967
7 Jack Zyska	.146	17-14	48	7	7	Z	0	1	10	12	.250	6	1	20	0	.250	1	0	2-2	12	0	0	1.000
											12.1												
13 Joey Spence	.375	7-0	8	1	3	0	0	1	2	6	.750	1	0	3	0	.444	0	0	0-0	1	0	0	1.000
47 Tony Lindwedel	.333	3-0	3	- 2	1	0	0	1	2	4	1.333	0	0	- 1	0	.333	- 0	0	0-0	1	0	0	1,000
21 Brady Gumpf	.174	18-4	23	1	4	1	0	0	1	5	.217	0	1	12	0	.200	1	0	1-1	13	0	0	1.000
12 Connor Hincks	.167	6-1	6	1	1	0	0	0	1	1	.167	- 2	0	- 2	0	_375	- 0	0	0-0	12	0	0	1.000
19 Casey Kinet	.135	16-4	22	- 2	3	0	0	0	2	3	.138	- 2	1	6	0	_240	0	2	1-1	10	1	2	.645
20 Nick DeMarco	.040	16-5	- 25	5	1	0	0	0	0	1	.040	- 2	4	14	1	.226	-0	0	1-2	4	\sim	0	1.000
10 Rory Fox	.000	1-0	1	0	0	0	0	0	0	0	.000	1	0	0	0	.500	0	0	0-0	D.	0	0	.000
Totals	.233	28	1145	198	207	44	4	37	175	420	.375	126	64	325	4	246	2	21	43-55	318	238	35	.974
Quarts	.235	28	1162	173	275	66	5	35	161	462	.7.65	121	47	302	15	.238	10	7	23-57	922	288	35	.971

LOB - Team (256), Opp (266), DPs turned - Team (24), Opp (14), IBB - Team (1), Z Prajzner 1, Opp (1), Picked off - T Williams 2, J Penney 1, E Moreno 1, B Coetzee 1, D Neri 1, OM Jefferson 1, Z Prajzner 1,

(All games Sorted by Earned run avg)

Player	era	w-l	app	qs.	q	she	89	ip	h		er.	hb	30	Zb	315	hr	blog	ep.	hp	bk :	sfe :	sha
17 Aidan Tyrell	1.98	6-1	10	0	0	0/1	1	35.1	22	- 14	8	12	30	3	1	6	.171	1	3	0	1	1
41 Jackson Dennies	2.80	0-2	10	10	0	0/1	0	35.1	24	12	11	13	38	4	1	2	.188	0	10	0	1	1
24 Jack Findlay	3.79	4-2	10	5	0	0/0	0	40.1	35	18	17	11	54	13	0	4	.230	4	6	0	1	0
44 Blake Hely	5.26	1-1	11	9	0	0/0	0	39.1	36	-24	23	20	37	- 14	1	5	.245	3	4	0	1	1
27 Gerry Peacock	0.00	0-0	1	0	0	0/0	0	1.0	1	1	0	1	0	0	0	0	.200	1	1	0	0	0
45 Justin Moore	2.00	0-0	7	0	0	0/1	0	9.0	5	3	2	9	T	0	0	0	.185	0	2	0	0	2
26 Caden Spivey	2.20	1-0	9	1	0	0/1	0	15.1	1.2	7	4	7	15	1	0	3	.190	3	3	1	0	0
43 Will Mercer	3.93	2-0	10	0	0	0/0	2	10.1	15	9	0	10	21	1	0	1	.221	1	1	0	0	1
23 Carter Bosch	4.67	1-1	12	0	0	0/1	- 2	17.1	15	- 9	- 9	7	21	5	0	2	.242	0	2	0	1	0
29 David Lally Jr.	5.40	0-0	7	4	0	0/1	0	13.1	19	8	8	10	11	4	0	0	.333	1	3	2	1	0
50 Sammy Cooper	5.60	3-1	13	0	0	0/0	- 2	17.2	22	11	11	3	- 0	2	0	- 3	.310	0	0	0	0	1
25 Ryon Lynch	5.68	0-1	8	0	0	0/1	0	8.1	7	4	4	2	9	0	0	2		0	1	0	0	0
33 Redek Birkholz	6.49	0-3	11	-4-	0	0/0	0	23.1	29	23	19	13	22	- 9	0	2	.289	4	7	0	2	0
49 Ricky Reeth	7.00	1-0	5	0	0	0/1	0	9.0	8	7	7	4	- 9	2	0	1	.229	a	0	0	1	0
32 Matt Bedford	7.20	1-2	10	2	0	0/1	0	15.0	18	14	12	8	14	4	- 2	- 2	.285	- 5	4	1	1	- 0
10 Rory Fox	12.50	0-1	3	0	0	0/0	0	5.0	10	9	7	1	6	4	0	3	.400	Z	0	0	0	0
Totals	4.41	20-15	35	35	0	2.02	3	108.0	221	173	150	121	302	66	5	36	.239	25	47	4	10	7
Opponents	5.24	16-20	35	35	0	1/1		307.1	207	196	173	136	375	44	4	37	.233	31	64	3	9	21

PB - Team (5), D Neri 4, V Martinez 1, Opp (15), Pickolfs - Team (4), A Tyrel 1, D Lally 1, J Dennies 1, M Bedford 1, Opp (5), SBA/ATT - D Neri (20-27), V Martinez (7-9), J Dennies (7-6), B Hely (4-5), J Findlay (3-6), A Tyrell (2-4), R Birkholz (2-5), C Bosch (2-2), M Bedford (2-2), J Moore (1-2), S Cooper (1-1), D Lally (1-1), R Fox (1-1), R Reeth (1-1),

2023 FIELDING STATISTICS

2023 Notre Dame Baseball Overall Statistics for Notre Dame (as of Apr 19, 2023) (All games Sorted by Fielding pct)

Player	с –	ро	а	е	fid%	dp	sba	csb	sba%	pb	ci
34 Vinny Martinez	78	73	5	D	1.000	0	7	Z	.778	1	0
21 Brady Gumpf	13	13	0	0	1.000	0	0	0		0	0
20 Nick DeMarco	13	4	9	O	1.000	1	0	0		0	0
7 Jack Zyska	12	12	0	0	1.000	0	0	0		0	0
12 Connor Hincks	12	12	0	0	1.000	0	0	0		0	0
41 Jackson Dennies	8	3	5	0	1.000	0	7	1	.875	0	0
44 Blake Hely	8	4	4	0	1.000	0	- 4	2	.667	0	0
33 Radek Birkholz	4	4	D	0	1.000	0	2	1	.667	0	0
24 Jack Findlay	4	1	З	0	1.000	0	З	3	.500	0	0
29 David Lally Jr.	3	0	3	0	1.000	0	1	0	1.000	0	0
50 Sammy Cooper	3	Z	1	O	1.000	0	1	0	1.000	0	0
23 Carter Bosch	2	0	2	0	1.000	0	2	0	1.000	0	0
32 Matt Bedford	2	1	1	0	1.000	0	2	0	1.000	0	0
49 Ricky Reeth	1	0	1	0	1.000	0	1	0	1.000	0	0
47 Tony Lindwedel	1	1	0	0	1.000	0	0	0		0	0
45 Justin Moore	1	1	0	0	1.000	0	1	1	.500	0	0
13 Joey Spence	1	1	D	D	1.000	0	0	0		0	0
8 Danny Neri	239	219	18	2	.992	0	20	7	.741	4	0
4 Carter Putz	309	288	16	5	.984	24	0	0		0	0
42 Brooks Coetzee	47	45	7	1	.979	1	0	0		0	0
6 TJ Williams	84	80	2	Z	.976	0	0	0		0	0
11 Jack Penney	115	31	80	4	.965	8	0	0		0	0
14 Zack Prajzner	131	39	87	5	.962	13	0	0		0	0
3 Estevan Moreno	138	46	86	6	.957	16	0	0		0	0
30 DM Jefferson	28	26	0	2	.929	0	0	0		0	0
17 Aidan Tyrell	10	2	7	1	.900	0	2	2	.500	0	0
19 Casey Kmet	13	10	1	2	.846	0	0	0		0	0
43 Will Mercer	4	0	3	1	.750	0	0	0		0	0
26 Caden Spivey	3	0	1	2	.333	0	0	0		0	0
10 Rory Fox	0	0	0	0	.000	0	1	0	1.000	0	0
27 Gerry Peacock	0	0	D	O	.000	0	0	0		0	0
18 Nick Juaire	0	0	0	D	.000	0	0	0		0	0
25 Ryan Lynch	0	0	0	0	.000	0	0	0		0	0
Totals	1287	918	336	33	.974	24	27	10	.730	5	0
Opponents	1223	922	266	35	.971	14	43	13	.768	15	0

10

2023 MISCELLANEOUS STATISTICS

Score by innings	1	2	3	4	5	6	7	8	9	EX	Total
Notre Dame	31	15	28	20	29	16	30	14	15	0	198
Opponents	17	25	21	17	14	18	26	22	12	1	173

Multiple Hit Games	2	3	4	5+	Total
14 Zack Prajzner	9	2	-	-	11
4 Carter Putz	6	4	-	-	10
11 Jack Penney	6	3	-	-	9
42 Brooks Coetzee	6	2	-	-	8
6 TJ Williams	7	1	-	-	8
8 Danny Neri	3	1	-	-	4
30 DM Jefferson	2	1	-	-	3
34 Vinny Martinez	2	1	-	-	3
18 Nick Juaire	2	-	-	-	2
3 Estevan Moreno	2	-	-	-	2
7 Jack Zyska	1	-	-	-	1
TEAM	46	15	0	0	61

Multiple RBI Games	2	3	4	5+	Total
4 Carter Putz	6	1	1	-	8
34 Vinny Martinez	6	2	-	-	7
8 Danny Neri	4	2	-	-	6
14 Zack Prajzner	5	-	-	-	5
18 Nick Juaire	3	1	-	-	4
6 TJ Williams	3		1	-	- 4
11 Jack Penney	3	-	-	1	- 4
30 DM Jefferson	2	-	-	-	2
42 Brooks Coetzee	1	1	-	-	2
7 Jack Zyska	1	1	-	-	2
3 Estevan Moreno	-	2	-	-	2
47 Tony Lindwedel	1	-	-	-	1
13 Joey Spence	1	-	-	-	1
TEAM	35	10	2	1	48

Hitting Streaks	Longest	Current
4 Carter Putz	7	-
14 Zack Prajzner	6	3
34 Vinny Martinez	5	2
11 Jack Penney	5	2
18 Nick Juaire	5	-
42 Brooks Coetzee	4	1
8 Danny Neri	4	-
30 DM Jefferson	4	-
3 Estevan Moreno	4	-
7 Jack Zyska	4	-
13 Joey Spence	3	-
6 TJ Williams	3	3
19 Casey Krnet	2	-
12 Connor Hincks	1	-
20 Nick DeMarco	1	-
21 Brady Gumpf	1	-
47 Tony Lindwedel	1	-

Reached Base Streaks	Longest	Current
42 Brooks Coetzee	18	4
14 Zack Prajzner	16	3
11 Jack Penney	14	2
4 Carter Putz	7	5
18 Nick Juaire	7	-
8 Danny Neri	6	2
6 TJ Williams	В	3
34 Vinny Martinez	5	3
30 DM Jefferson	4	2
7 Jack Zyska	4	-
13 Joey Spence	4	-
3 Estevan Moreno	4	-
19 Casey Kmet	3	-
21 Brady Gumpf	2	2
12 Connor Hincks	2	-
10 Rory Fox	1	1
47 Tony Lindwedel	1	-
20 Nick DeMarco	1	1

#1 COOPER CLAPP



Freshman | INF **Career Highs** Hits: Runs: **RBI:** SB:

News & Notes

CAREER SUMMARY

#3 ESTEVAN MORENO

H	Freshman INF Career Highs Hits: 1 (2/26/23 Runs: 1 (2/26/2 RBI: 1 (2/18/23 HR: 1 (3/4/23 vs	vs. UNCG 3 vs. UNC vs. Lipsco	G)			corde	d his fir				ı against C Greensl												
							C	ARE	ER S	UMN	ARY												
Year	avg	gp-gs	ab	r	h	2b	3b	hr	rbi	tb	slg%	bb	hbp	S 0	gdp	ob%	sf	sh	sb-att	ро	а	е	fld%
2023 TOTAL	.176 .176	33-32 33-32	108 108	10 10	19 19	1 1	0 0	3 3	15 15	29 29	.269 .269	12 12	3 3	44 44	0 0	.274 .274	1 1	0 0	4-6 4-6	46 46	86 86	6 6	.957 .957

2023 GAME-BY-GAME

			#	3 Es	steva	n Mo	reno	- 33 (game	s (All	gam	es)									
Date Feb 17	Opponent at Lipscomb	Pos *2b	AB 3	R 0	H O	RBI 0	2B 0	3B 0	HR 0	BB	SB 0	CS I	HBP 0	SAC	SF	GDP 0	к 2	PO	А 3	Е 0	Avg .000
		*2b	4	ŏ	ŏ	1		~	~	~	*		4	ŏ	ŏ	Ő	2	-	5	ŏ	.000
Feb 18 Feb 24	at Lipscomb at UNC Greensboro	*2b	*	ŏ	ŏ		0	0	0	0	0	0	-	Ň	4	0 0	2	3	3	ŏ	.000
Feb 25		*2b	4	Ň	ŏ	ŏ	ŏ				Ó	~		ŏ	Ó	Ň	ó		2		.000
Feb 25	at UNC Greensboro	*2b	4	0	4	0	4	0	0	0	4	0	0	ő	ő	0	0	2	3	0	.000
Feb 26	at UNC Greensboro at UAB	20 *2b	4		-	1		ŏ	ŏ		6	ŏ	Ň	ŏ	Ő	Ő	5		3	Ŷ	.105
Mar 03		*2b	4	0	- 1	5	0		4	0	0	4	2				2	0			
Mar 04	at UAB	*2b	2	-		3	0	0		0	0		Ň	0	0	0	2	2	4	0	.136
Mar 05	at UAB	*2b	4	0	0		0	0	0	0	0	0	0	0	0	0	3	2	2	0	.115
Mar 10	at Georgia Tech	*2b	4	ų	ų	0	Q	õ	Q	0	Ő	Q	Ň	Ő	0	0	2		1	0	.100
Mar 11	at Georgia Tech-1	*2b	2			0	0	0	U U	0	0	0	0	0	0	0	0	1	2	U A	.125
Mar 11	at Georgia Tech-2	*2b *2b	4			0	Q	Q	Ŭ,	2	v v	0	Ň	Ň,	0	0		3	3		.139
Mar 14	vs Saint Joseph's	20	4	0	4	4	0	0	U U	0	0	0	Ŷ	0	0	0	0	1	1	0	.125
Mar 15	vs Saint Joseph's	*2b	3	0	1		0	0 0	0	1	U 0	0 0	1	U U	0	0		4	9		.140
Mar 18	at Wake Forest-1	*2b	4	0	2	1	0	0	0	0	0	0	Ň	0	0	0	1		3	0	.170
Mar 18	at Wake Forest-2	*2b/ss	4	Ŭ,	1	0	0	0	U 0	ų	0	U U	Ŭ,	U U	<u>v</u>	U U	2	4	3		.176
Mar 19	at Wake Forest	*2b	3	0	0	0	0	0	0	1	0	0	U N	0	0	0	3	0		0	.167
Mar 21	VALPARAISO	*2b	4	ų	ų	ų	0	~	ų	ų	0	0	Ň	Ŭ,	Ň	Ŭ,	9	0	1	0	.155
Mar 24	LOUISVILLE	*2b	3	1	1	1	0	0	1	1	0	U U	Ŭ,	0	U.	0	1	2	3	0	.164
Mar 26	LOUISVILLE-1	*2b	4	0	0	0	0	0	0	0	0	0	U U	0	0	0	2	1		0	.154
Mar 26	LOUISVILLE-2	*2b	2	0	0	0	0	0	0	1	0 0	0	Ŭ,	0	0	0	0	1	5	0	.149
Mar 28	BUTLER	*2Ď	3	0	Ų.	0		-	0	0	Ő	0	0	0	-		3	1	1	0	.143
Mar 31	NORTH CAROLINA	*2b	4	1	1	3	0	0	1	0	0	0	0	0	0	0	1	1	2	0	.149
Apr 02	NORTH CAROLINA-1	*2b	2	0	, Ó	0	0		Ŭ,	0	0	0	Ŭ,	0	0	0	2	2	1	0	.145
Apr 02	NORTH CAROLINA-2	*2b	2	0	1	1	0	0	0	2	0	0	0	0	0	0	0	2	3	0	.154
Apr 06	at Pitt	*2b	4	1	2	1	0	0	0	0	0	1	Ŭ,	0	0	0	1	1		1	.171
Apr 07	at Pitt	*2b	4	1	1	1	0	0	0	1	1	0	0	0	0	0	0 0	3	3	0	.174
Apr 08	at Pitt	*2b	4	0	1	0	0	0	0	0	0	0	0	0	0	0	2	0	4		.178
Apr 11	MICHIGAN STATE	*2b	3	0	0	0	0	0	0	0	0	0	0	0	0	0	2	0	6	0	.172
Apr 14	at Clemson	*2b	4	1	1	0	0	0	0	1	0	0	0	0	0	0	2	0	4	0	.175
Apr 15	at Clemson	*2b	3	0	1	Q	0	0	0	0	0	0	0	0	0	0	1	2	5	1	.180
Apr 16	at Clemson	*2b	4	1	1	0	0	0	0	0	1	0	0	0	0	0	1			0	.183
Apr 18	VALPARAISO	*2b	3	0	0	0	0	0	0	0	0	0	0	0	0	0	1	2	2	1	.178
Apr 19	WESTERN MICHIGAN	2b	1	0	0	0	<u> </u>	0	0	0	Q	0	0	0	Q	0	_1	0	1	Q	.176
Totals		32gs	108	10	19	15	1	0	3	12	4	2	3	0	1	0	44	46	86	6	.176

On base pct. .274 . Slugging pct. .269

VDBASEBALL

Graduate Student | INF

Career Highs

#4 CARTER PUTZ



News & Notes

- Second on the team with five home runs this season
- Started all 58 games last season
 - Lled the team in hits (81) and runs (55) and was second on the squad in doubles (13) and batting average (.339) • His 81 bits last season were the most bits in a single season since 2013
- Runs: 3 (12x, MR 4/2/23 vs. UNC) HR: 2 (6/6/21 vs. CMU) RBI: 5 (2x, MR 4/9/22 vs. CU)

Hits: 4 (3x, MR 6/19/22 vs. OU)

His 81 hits last season were the most hits in a single season since 2013
Recognized by Perfect Game as one of the top 50 seniors in the country heading into the 2023 season

CAREER SUMMARY

Year	avg	gp-gs	ab	r	h	2b	3b	hr	rbi	ťb	sig%	bb	hbp	50	gdp	ob%	sf	sh	sb-att	ро	а	e	fid%
2019	.264	52-47	174	27	46	8	1	1	19	59	.339	19	1	41	4	.335	3	6	5-6	21	15	2	.947
2020	.438	4-4	16	4	7	2	1	0	3	11	.688	2	0	3	0	.500	0	0	0-0	0	0	0	.000
2021	.305	47-47	187	40	57	11	3	6	45	92	.492	17	5	32	3	.369	5	1	3-3	0	0	0	.000
2022	.345	57-57	235	55	81	13	3	8	48	124	.528	21	2	51	7	.398	3	0	2-2	476	20	5	.990
2023	.279	35-35	129	26	36	8	0	5	23	59	.457	17	3	21	0	.373	1	0	3-5	288	16	5	.984
TOTAL	.306	195-190	741	152	227	42	8	20	138	345	.466	76	11	148	14	.374	12	7	13-16	785	51	12	.988

2023 GAME-BY-GAME

				#4	Cart	er Pu	tz - 3	5 gar	nes (All ga	ames)									
Date	Opponent	Pos	AŖ	R	Й	RBI	2B	3Ŗ	HR	BB	SB		HBP	SAC	SF	GDP	ĸ	PO	A	Ĕ	Avg .000
Feb 17	at Lipscomb	*1b	4	0	0	0	Q	0	0	0	0	0	0	0	0	0	2	4	Q	Q	
Feb 18	at Lipscomb	*1b	5	1	1	0	0	0	0	0	0	0	0	0	0	0	2	8	0	0	.111
Feb 19	at Lipscomb	*1b	3	1	Q	0	Ő	õ	Q	1	Q	Q	Q	0	0	Ő		4	ų	õ	.083
Feb 24	at UNC Greensboro	*1b	4	2	3	1	0	0	0	0	0	0	1	0	0	0	0		1	0 2	.250
Feb 25	at UNC Greensboro	*1b	3	0	ų	0	0	0	0 0	ų	0	0	0	0 0	0	0	1	7	0 0	ž	.211
Feb 26	at UNC Greensboro	*1b	3	1	1	0	0	0	0	1	0	0	0	0	0	0	1		2	Ō	.227
Mar 03	at UAB	*1b	3	0	Q	2	0	0	0	0	0	0	0	0	1	0	1	11	1	1	.200
Mar 04	at UAB	*1b	4	1	1	0	0	0	0	0	0	0	0	0	0	0	1	11	0	0	.207
Mar 05	at UAB	*1b	4	0	0	0	0	0	0	Ŭ,	0	0	0	0	Ő	0	0	6	0	Ő	.182
Mar 10	at Georgia Tech	*1b	4	0	2	1	0	0	0	0	0	0	1	0	0	0	1	10	1	0	.216
Mar 11	at Georgia Tech-1	*1b	3	0	0	0	ò	0	0	0	0	0	0	0	0	Q	0	11	0	0	.200
Mar 11	at Georgia Tech-2	*1b	5	1	3	2	1	0	1	0	0	0	0	0	0	0	1	8	0	0	.244
Mar 14	vs Saint Joseph's	*1b	4	1	3	4	0	0	1	ų	0	0	0	0	0	0	1	9	0	0	.286
Mar 15	vs Saint Joseph's	*1b	4	1	2	2	0	0	1	1	0	0	0	0	0	0	0	8	0	Ó	.302
Mar 18	at Wake Forest-1	*1b	3	0	0	0	0	õ	Ŭ,	1	0	0	0	0	0	0	0	9	2	Q	.286
Mar 18	at Wake Forest-2	*1b	3	0	0	0	0	0	0	0	0	0	0	0	0	0	1	4	0	1	.271
Mar 19	at Wake Forest	*1b	3	1	1	0	1	0	0	1	0	0	0	0	0	0	2	5	2	0	.274
Mar 21	VALPARAISO	*1b	3	20	2	1	0	0	0		0	0	0	0	0	0	0	11	1	0	.277
Mar 24	LOUISVILLE	*1b	3	0	ž	0	-		ų	1	0	0	0	~	0	~	~		2	ų	.294
Mar 26	LOUISVILLE-1	*1b	4	1	1	3	0	0	1	U N	0	0	0	0	0	0	0	13	0	1	.292
Mar 26	LOUISVILLE-2	*1b	4	0	1	0	ų		0	ų	0	1		0			0	-11	0	0	.289
Mar 28	BUTLER	*dh	3	1	1	0	1	0	0	1	0	0	0	0	0	0	1	0	0	0	.291
Mar 31	NORTH CAROLINA	*1b	4	2	1	0	1	0	0	1	0	0	Ő	0		0	0	8	0	0	.289
Apr 02	NORTH CAROLINA-1	*1b	4	03	0	2	2	0	0	0	2	0	0	0	0	0	0	6	0	0	.276
Apr 02	NORTH CAROLINA-2	*1b	4		3	2		Ő	1	1	2	0	0	0		0	0	6	U U		.297
Apr 04	NORTHWESTERN	*1b	4	0	2	0	0	0	0	0	1	0	0	0	0	0	2	5	0	0	.305
Apr 06	at Pitt	*1b	4		1	0		-		0	0		_				4	ő			.303
Apr 07	at Pitt	*1b	5		2	2	0	0	0	0	0	0	0	0	0	0	0	9 10	1	0	.308
Apr 08	at Pitt	*1b	5					-	-	0				-		-	0	10	Ŭ		.303
Apr 11	MICHIGAN STATE	*1b	5	0	0	0	0	0	0	0	0	0	0	0	0	0	1	18	0	0	.289
Apr 14	at Clemson	*1b	3	0	0	0	0	0	0	2	0	0	0	0	0	0	0	8	1		.282
Apr 15	at Clemson	*1b	3	0		0	0	0	0	1	0	0	0	0	0	0	0	10	0	0	.283
Apr 16	at Clemson	*1b	2	2	0	0	0	0	Ŭ	2	0	0	1	U	0	0 0	0	4	1	0	.279
Apr 18	VALPARAISO	*1b	4	1	2	0	0	0	0	0	0	1	0	0	0	0	1	12	0	0	.286
Apr 19	WESTERN MICHIGAN	*1b	100	26	26	22	- 2	<u> </u>	<u><u> </u></u>	17	- 9	- 0	3	<u> </u>	<u> </u>	0	24		16	- 2	.279
Totals		35gs	129	26	36	23	8	0	5	17	3	2	3	0	1	0	21	288	16	5	.219

On base pct. .373 . Slugging pct. .457

#6 TJ WILLIAMS



Junior | OF

News & Notes

• Finished 3-4 against Michigan State, recording his third home run of the season (4/11/23)

• Hit the first homerun of the 2023 season in the first game of the year at Lipscomb (2/17/23)

Career Highs Hits: 3 (4/11/23 vs. MSU) Runs: 3 (3/11/23 vs. GT) HR: 1 (4x MR 4/11/23 vs. MSU) RBI: 4 (4/11/23 vs. MSU)

CAREER SUMMARY

Year	avg	gp-gs	ab	r	h	2b	3b	hr	rbi	tb	sig%	bb	hbp	80	gdp	ob%	sf	sh	sb-att	ро	8	e	fid%
2021	.333	12-0	6	7	2	0	0	0	3	2	.333	3	0	3	0	.556	0	0	0-0	4	0	1	.800
2022	.254	28-14	71	16	18	3	2	1	10	28	.394	3	1	17	0	.289	1	4	2-2	41	1	2	.955
2023	.246	35-34	118	22	29	6	0	4	14	47	.398	8	8	32	0	.333	1	8	4-7	80	2	2	.976
TOTAL	.251	75-48	195	45	49	9	2	5	27	77	.395	14	9	52	0	.327	2	12	6-9	125	3	5	.962

2023 GAME-BY-GAME

				#6	TJ W	/illian	ns - 3	5 gai	mes (All g	ames)									
Date Feb 17	Opponent at Lipscomb	Pos *of	AB 4	R 1	H	RBI 2	2B 0	3B 0	HR 1	BB	SB	cs	нвр 0	SAC	SF	GDP	<u>к</u> 2	P0 2	Â	E	Avg .250
Feb 18	at Lipscomb	*of	4	-	-	ő	ŏ	ŏ	Ó	ŏ	ŏ	ŏ	1	ŏ	ŏ	ŏ	3	4	ŏ	ŏ	.250
Feb 19	at Lipscomb	*of	*	ò	ó	ŏ	ŏ	ŏ	ŏ	ŏ	ŏ	ŏ	ó	Ň	ŏ	ŏ	- 1	- 1	ŏ	ŏ	.182
Feb 24	at UNC Greensboro	*of	5	1	ŏ	ŏ	ŏ	ŏ	ŏ	ŏ	ŏ	ŏ	ŏ	1	ő	ŏ	Ó	5	ŏ	ŏ	.125
Feb 25	at UNC Greensboro	*of	3	ó	4	ő	¥.	ŏ	ŏ	ŏ	ŏ	ŏ	ŏ	ó	ŏ	ŏ	1	1	1	4	.150
Feb 26		*of	2	4	5	4	ó	ŏ	ŏ	ŏ	4	4	ŏ	ŏ	ŏ	ŏ	ó	-	Ó		.200
	at UNC Greensboro at UAB	*of	5	-	2	ó	4	ŏ	ŏ	ŏ	-	ó	ŏ	ŏ	ŏ	ŏ	4	2	ŏ	0	.200
Mar 03	at UAB		2		4							Ő	Ŷ				4		ŏ		.176
Mar 04	at UAB	*of	4	0	0	0	0	0	0	0		-		0	0	0	6	2	1	0	.176
Mar 05		*of	4	0	4		0	0	Ő	0	Q	0	0	4		0	4	2	4	0	.179
Mar 10	at Georgia Tech	*of	1	0	0	0	0	0	0		0	1	1	1	0	0	1	Ō	0	0	
Mar 11	at Georgia Tech-1	*of	2	0	Q	~	Q	0	0	0	0	0	Q	ų	0	0	9	3	0	Q	.171
Mar 11	at Georgia Tech-2	*of	3	3	1	0	0	0	0	1	0	0	1	1	0	0	1	2	0	0	.182
Mar 14	vs Saint Joseph's	*of	3	2	Q	0	Q	0	0	2	1	0	0	0	0	0	1	4	0	0	.170
Mar 15	vs Saint Joseph's	*of	5	1	1	1	1	0	0	0	0	0	0	0	0	0	2	2	0	0	.173
Mar 18	at Wake Forest-1	*of	2	0	1	0	0	0	0	0	0	0	1	1	0	0	0	1	0	0	.185
Mar 18	at Wake Forest-2	*of	3	0	0	0	0	0	0	0	0	0	0	0	0	0	2	2	0	0	.175
Mar 19	at Wake Forest	*of	4	0	0	0	0	0	0	0	0	0	0	0	0	0	3	1	0	1	.164
Mar 21	VALPARAISO	*of	3	0	1	0	0	0	0	0	0	1	1	0	0	0	0	2	0	0	.172
Mar 24	LOUISVILLE	*of	4	1	2	0	0	0	0	0	0	0	0	0	Ō	0	0	2	0	0	.191
Mar 26	LOUISVILLE-1	*of	2	0	0	0	0	0	0	1	0	0	1	0	0	0	1	3	0	0	.186
Mar 26	LOUISVILLE-2	*of	2	0	0	0	0	0	0	0	0	0	0	0		0	1	0	0	0	.181
Mar 28	BUTLER	ph/of	1	0	0	0	0	0	0	0	0	0	0	0	0	0	0	1	0	0	.178
Mar 31	NORTH CAROLINA	*of	3	1	2	1	0		1		0	0		0	0	0	1	4	0	0	.197
Apr 02	NORTH CAROLINA-1	*of	3	0	0	0	0	0	0	0	0	0	0	0	0	0	- 1	2	0	0	.190
Apr 02	NORTH CAROLINA-2	*of	4	0	0	0	0	0	0		0	0	0	0	0	0	2	4	0	0	.181
Apr 04	NORTHWESTERN	*of	3	1	1	1	0	0	0	0	0	0	0	1	0	0	0	3	0	0	.186
Apr 06	at Pitt	*of	4	1	1	0	0	0	0	0	0	0	0	0	0	0	1		0	0	.189
Apr 07	at Pitt	*of	3	2	2	2	1	0	0	0	0	0	0	2	0	0	0	2	0	0	.204
Apr 08	at Pitt	*of	3	1	0	0	0	0	0	0	0	0	1	0	0	0	1	3	0	0	.198
Apr 11	MICHIGAN STATE	*of	4	1	3	4	0	0	1	0	0	0	0	0	1	0	0	2	0	0	.220
Apr 14	at Clemson	*of	2	2	1	2	0	0	1	1	0	0	0	1	0	0	Ŏ	4	0	0	.225
Apr 15	at Clemson	*of	4	0	0	0	0	0	0	0	0	0	0	0	0	0	2	1	0	0	.217
Apr 16	at Clemson	*of	4	0	2	0	1	0	0	0	0	0	0	0	0	0	1	2	0	0	.227
Apr 18	VALPARAISO	*of	4	1	2	Ŏ	Ó	Ő	Ŏ	Ŏ	Õ	Ő	Ő	Ő	Ő	Õ	1	3	Ő	Ő	.237
Apr 19	WESTERN MICHIGAN	*of	4	0	2	0	1	Õ	Ó	1	0	Ó	Ó	Ő	Õ	Ö	1	2	0	0	.246
Totals		34gs	118	22	29	14	6	Ő	4	8	- Ă	3	8	8	1	Ő	32	80	2	2	.246
				_	_									-							

On base pct. .333 . Slugging pct. .398

Graduate Student | OF

Hits: 4 (6/11/22 at UT)

Runs: 3 (2x, MR 5/17/22 at NU) HR: 2 (4/24/22 vs. WF) RBI: 4 (3x, MR 5/1/22 vs. BC)

Career Highs

#7 JACK ZYSKA



News & Notes

• Recorded his first home run of the 2023 season in win over Valpo (3/21/23)

- Hit one of four home runs in the 8-6 win over #1 Tennessee in game one last season (6/10/22)
- Also set a career high with 4 hits against #1 Tennessee (6/11/22)

CAREER SUMMARY

Year	avg	gp-gs	ab	r	h	2b	3b	hr	rbi	tb	sig%	bb	hbp	50	gdp	ob%	sf	sh	sb-att	ро	а	9	fid%
2019	.211	44-30	114	15	24	6	1	2	21	38	.333	12	1	26	2	.285	3	3	2-3	38	0	3	.927
2020	.300	4-2	10	2	3	1	0	1	2	7	.700	0	0	1	0	.300	0	0	0-0	0	0	0	.000
2021	.189	20-11	37	4	7	1	0	0	0	8	.216	8	0	14	0	.333	0	1	5-5	17	1	1	.947
2022	.298	44-37	151	34	45	12	0	13	38	96	.636	19	3	42	2	.385	1	0	7-8	29	0	0	1.000
2023	.146	17-14	48	7	7	2	0	1	10	12	.250	6	1	20	0	.250	1	0	2-2	12	0	0	1.000
TOTAL	.239	129-94	360	62	86	22	1	17	71	161	.447	45	5	103	4	.328	5	4	16-18	96	1	4	.960

2023 GAME-BY-GAME

				#7	Jack	Zysk	(a - 1	7 gar	nes (All ga	ames)									
Date Feb 17	Opponent at Lipscomb	Pos *dh	AB 3	R	H	RBI	2B	3B 0	HR	BB 1	SB	cs 0	нвр	SAC	SF	GDP 0	к 1	PO 0	A 0	E 0	Avg .000
Feb 18	at Lipscomb	*of	- Ă	1	1	Ž	1	Õ	Ő	1	Õ	Õ	Õ	Õ	Õ	ō	2	Õ	Ő	Õ	.143
Feb 19	at Lipscomb	*of	1	0	0	0	0	0	0	0	0	Ó	0	0	0	0	1	2	0	0	.125
Mar 11	at Georgia Tech-1	of	1	0	0	0	0	0	0	0	0	0	0	0	0	0	1	0	0	0	.111
Mar 11	at Georgia Tech-2	*of	4	1	0	1	0	0	0	1	0	0	0	0	0	0	2	0	0	0	.077
Mar 14	vs Saint Joseph's	*of	3	0	0	0	0	0	0	0	0	0	0	0	0	0	1	2	0	0	.062
Mar 18	at Wake Forest-1	*of	4	0	0	0	0	0	0	0	0	0	0	0	0	0	2	0	0	0	.050
Mar 18	at Wake Forest-2	*of	2	0	0	0	0	0	0	0	0	0	0	0	0	0	1	0	0	0	.045
Mar 19	at Wake Forest	*of	3	0	1	1	0	0	0	1	0	0	0	0	0	0	1	1	0	0	.080
Mar 21	VALPARAISO	*dh	3	2	1	3	0	0	1	1	1	0	0	0	0	0	0	0	0	0	.107
Mar 24	LOUISVILLE	*of	5	0	2	1	1	0	0	0	0	0	0	0	0	0	3	2	0	0	.152
Mar 26	LOUISVILLE-1	*of	3	1	1	0	0	0	0	1	1	0	0	0	0	0	0	0	0	0	.167
Mar 26	LOUISVILLE-2	*of	4	0	0	1	0	0	0	0	0	0	0	0	0	0	1	4	0	0	.150
Mar 28	BUTLER	*of	2	1	0	1	0	0	0	0	0	0	1	0	1	0	1	1	0	0	.143
Mar 31	NORTH CAROLINA	*dh	5	0	1	0	0	0	0	0	0	0	0	0	0	0	3	0	0	0	.149
Apr 06	at Pitt	pr	0	0	0	0	0	0	0	0	0	0	0	0	0	0	0	0	0	0	.149
Apr 07	at Pitt	pr	1	1	0	0	0	0	0	0	0	0	0	0	0	0	0	0	0	0	.146
Totals		14gs	48	7	- 7	10	2	0	1	6	2	0	1	0	1	0	20	12	0	0	.146

On base pct. .250 • Slugging pct. .250

Hits: 3 (3x, MR 3/5/23 vs. UAB)

HR: 1 (4x MR 3/5/23 vs UAB) RBI: 3 (2/26/22~2 vs. MU)

Runs: 3 (4/7/23 vs. Pitt)

Junior | C

Career Highs

#8 DANNY NERI



News & Notes

.

- Drew walks in five consecutive plate appearances in win over Pitt (• •
 - Has recorded four home runs so far this season
- . Recorded his second homerun of the season at UAB on 3/5/23
 - Hit his first homer of the season in the top of the ninth to give the Irish the 6-5 win over UNCG (2/24/23)

CAREER SUMMARY

fear	avg	gp-gs	ab	r	h	2b	3b	hr	rbi	ťb	sig%	bb	hbp	50	gdp	ob%	sf	sh	sb-att	ро	a	е	fid%
2021	.261	13-8	23	3	6	0	0	0	1	6	.261	1	2	4	0	.346	0	0	1-1	60	5	0	1.000
022	.266	26-17	64	10	17	3	1	2	11	28	.438	5	2	14	0	.333	1	0	1-1	175	29	1	.99
2023	.239	29-25	88	17	21	2	2	4	16	39	.443	12	4	31	0	.356	0	1	1-1	219	18	2	.99
TOTAL	.251	68-50	175	30	44	5	3	6	28	73	.417	18	8	49	0	.347	1	1	3-3	454	52	3	.99

2023 GAME-BY-GAME

				#8	Dan	ny Ne	ri - 2	9 gar	nes (All ga	ames)									
Date Feb 18	Opponent at Lipscomb	Pos *c	AB 2	R 1	H 1	RBI 1	2B 1	3B 0	HR	88 2	SB	cs	HBP 1	SAC	SF	GDP 0	к 1	PO 9	A 2	E	Avg .500
Feb 19	at Lipscomb	*c	3	0	0	0	0	0	0	0	0	0	0	0	0	0	0	12	1	0	.200
Feb 24	at UNC Greensboro	C	1	1	1	2	Ő	Ō	1	Ő	Ő	0	0	Ő	0	Ő	Ő	4	Ó	0	.333
Feb 25	at UNC Greensboro	*c	3	0	Ó	0	Ő	Ő	Ó	Ō	Ő	Ō	Ő	Ő	Ő	Ő	1	7	4	2	.222
Feb 26	at UNC Greensboro	*c	4	0	1	2	0	0	0	0	0	0	0	0	0	0	1	10	0	0	.231
Mar 03	at UAB	*c	4	1	1	2	0	0	0	0	0	0	0	0	0	0	1	7	1	0	.235
Mar 05	at UAB	*c	4	2	3	1	0	1	1	0	0	0	0	0	0	0	0	7	0	0	.333
Mar 10	at Georgia Tech	°c	5	0	1	0	0	0	0	0	0	0	0	0	0	0	1	6	0	0	.308
Mar 11	at Georgia Tech-1	*c	3	0	0	0	0	0	0	0	0	0		0	0	0	1	6	0	0	.276
Mar 14	vs Saint Joseph's	с	1	0	0	0	0	0	0	0	0	0	0	0	0	0	1	3	1	0	.267
Mar 15	vs Saint Joseph's	°Č	4	1	2	3	0	0	1	1	0	0	0	0	0	0	0	6	0	0	.294
Mar 18	at Wake Forest-1	*c	4	1	1	0	1	0	0	0	0	0	0	0	0	0	2	7	0	0	.289
Mar 19	at Wake Forest	*c	4	0	1	0	0	0	0	0	0	0	0	0	0	0	2	15	0	0	.286
Mar 21	VALPARAISO	*c	4	0	0	0	0	0	0	0	0	0	0	1	0	0	1	7	0	0	.261
Mar 24	LOUISVILLE	*c	4	0	1	0	0	0	0	0	0	0	0	0	0	0	1	6	0	0	.260
Mar 26	LOUISVILLE-1	*c	3	0	0	0	0	0	0	1	0	0	0	0	0	0	2	8	3	0	.245
Mar 28	BUTLER	*c	4	0	1	2	0	0	0	0	1	0	0	0	0	0	0	12	0	0	.246
Mar 31	NORTH CAROLINA	С	0	0	0	0	0	0	0	0	0	0	0	0	0	0	0	2	0	0	.246
Apr 02	NORTH CAROLINA-1	°Č	3	0	0	0	0	0	0	0	0	0	0	0	0	0	2	10	1		.233
Apr 04	NORTHWESTERN	°c	4	2	2	0	0	1	0	0	0	0	0	0	0	0	1	10 13	1	0	.250
Apr 06	at Pitt	*c	4		2	3	0	0	1	0	0	0		0	0	0	1	13	1	0	.265
Apr 07	at Pitt	*c	0	3	0	0	0	0	0	5	0	0	0	0	0	0	2	9	1	0	.265
Apr 08	at Pitt	*c	4	0	1			0	0	0				0		0	2	4	0	Ŏ	.264
Apr 11	MICHIGAN STATE	*c	2	1	0	0	0	0	0	1	0	0	2	0	0	0	1	5	1	0	.257
Apr 14	at Clemson	*c	4	2	1	0	0		0	1	0	0		0	0	0	2	5	0		.256
Apr 15	at Clemson	*c	4	0	0	0	0	0	0	0	0	0	0	0	0	0	23	7	0	0	.244
Apr 16	at Clemson	°C	4		1	0	0	0	0	Ō	0	0	0	0	0	0	-	8	0	0	.244
Apr 18	VALPARAISO	C	0	0	0	0	0	0	0	0	0	0	0	0	0	0	0	3	0	0	.244
Apr 19	WESTERN MICHIGAN	*c	2	0	~	0	0	0	0	1	0	0	1	0		0	2	11	1	0	.239
Totals		25gs	88	17	21	16	2	2	4	12	1	0	4	1	0	0	31	219	18	2	.239

On base pct. .356 . Slugging pct. .443

(TND	
and	-24	
1	2.	P
(C	E	P
K	×	
123	1	AG

Freshman | C Career Highs Hits: Runs: RBI:

#9 RJ RICKABAUGH

News & Notes

CAREER SUMMARY

#10 RORY FOX

• Threw a career-high four strikeouts against UNCG (2/25/23)

News & Notes



Freshman | INF/RHP

Career Highs IP: 2.0 (2/25/23 vs. UNCG) Strikeouts: 4 (2/25/23) vs. UNCG)

CAREER SUMMARY

Year	avg	gp-gs	ab	r	h	2b	3b	hr	rbi	tb s	lg%	bb	hbp	50	gdp	ob%	sf	sh	sb-att		ро	a	9	fld%
2023	.000	1-0	1	0	0	0	0	0	0	0.0	000	1	0	0	0	.500	0	0	0-0		0	0	0	.000
TOTAL	.000	1-0	1	0	0	0	0	0	0	0.0	000	1	0	0	0	.500	0	0	0-0		0	0	0	.000
Year	era	w-l	app	gs	cg	sho	S ¥	ip	h	r	er	bb	50	2b	3b	hr		bf	bavg	wp	hbp	bk	sfa	sha
Year 2023	era 12.60		app 3	gs 0	cg 0	sho 0/0	зv 0	ip 5.0		r 9	er 7	<u>bb</u>		2b 4				b f 16	bavg .400	wp	hbp O	bk O	sfa 0	

				#1	0 R	ory F	ox - 1	1 gan	ne (A	ll gar	nes)										
Date Mar 18 Totals	Opponent at Wake Forest-2	Pos ph/dh Ogs	АВ 1 1	R 0	н 0 0	RBI 0 0	21B 0	3B 0	HR 0	ВВ 1	SB 0	cs 0	нвр 0 0	SAC 0	SF 0	GDP 0	к 0 0	PO 0	A 0 0	Е 0	Avg .000 .000
On base	pct500 · Slugging pct.	.000																			
			*	10 R	lory	Fox -	3 ap	pear	ance	s (All	gam	es)									

Date	Opponent	GS	IP	н	R	ER	BB	SO	2B	3B	HR	WP	вк	HBP	IBB	Score	W-L	Sv	ERA	NP
Feb 19	at Lipscomb		1.2	2	3	2	1	1	1	0	0	0	0	0	0	2-4	0-1	0	10.80	35
Feb 25	at UNC Greensboro		2.0	5	4	3	0	4	0	0	3	0	0	0	0	0-12	0-1	0	12.27	44
Mar 11	at Georgia Tech-1		1.1	3	2	2	0	1	3	0	0	2	0	0	0	2-15	0-1	0	12.60	32
Totals		0	5.0	10	9	7	1	6	4	0	3	2	0	0	0	4-31	0-1	0	12.60	-



Sophomore | INF

Career Highs

#11 JACK PENNEY



News & Notes

• Leads the Irish with seven home runs this season

- Made his collegiate debut against Manhattan (2/18/22)
- Hit his first career home run and tied a career high with 2 RBI against Valpo (4/19/22)

HR: 1 (11x, MR 4/6/23 at Pitt) RBI: 5 (3/11/23 at GT)

Hits: 3 (2x, MR 4/4/23 vs. NU)

Runs: 2 (7x, MR 4/4/23 vs. NU)

CAREER SUMMARY

Year	avg	gp-gs	ab	r	h	2b	3b	hr	rbi	tb	sig%	bb	hbp	80	gdp	ob%	sf	sh	sb-att	ро	a	e	fid%
2022	.288	39-18	73	16	21	6	2	4	19	43	.589	12	4	23	1	.407	2	3	4-4	26	49	3	.962
2023	.242	35-35	132	27	32	3	1	7	21	58	.439	19	1	36	2	.340	1	3	8-8	31	80	4	.965
TOTAL	.259	74-53	205	43	53	9	3	11	40	101	.493	31	5	59	3	.365	3	6	12-12	57	129	7	.964
2023 TOTAL																							31 80 4 2 57 129 7

2023 GAME-BY-GAME

				#11	Jack	Pen	ney -	35 ga	ames	(All ç	game	s)									
Date Feb 17	Opponent	Pos *3b	АВ 4	R	H 0	RBI 0	2B 0	3B 0	HR 0	BB	SB	сs н 0	IBP	SAC	SF 0	GDP	K	РО 2	Ą	E 0	Avg .000
Feb 17 Feb 18	at Lipscomb	*3b	3	-	v v		Ő		U U	4		Ő	ő	4		ų	0			ų	.000
	at Lipscomb	*3b	3	-	4	0	ŏ	0	4	4		0	8		0		1	2	1	0	.100
Feb 19 Feb 24	at Lipscomb at UNC Greensboro	*3b	3	-	ó	ő	ŏ	ŏ	Ó	-	Ň	ŏ	ŏ	ŏ	ŏ	ŏ	-	ŏ	3	ŏ	.071
Feb 24	at UNC Greensboro	*3b			0	0	ŏ	8	ŏ	- 1	0	ŏ	ő	0	ő	ŏ	ó	2	3	ŏ	.059
Feb 26	at UNC Greensboro	*3b	3	4	Ň	1	ŏ	ŏ	ŏ	-	Ň	ŏ	ŏ	ŏ	ŏ	ŏ	ŏ	1	3	ŏ	.059
Mar 03	at UAB	*3b	3	- 1	1		ŏ	1	ŏ	- 1	Ň	ŏ	ŏ	Ň	ŏ	ŏ	ŏ		5	ŏ	.087
Mar 04	at UAB	*3b	2	1	Ó	1	ŏ	ó	ŏ	2	ŏ	ŏ	ŏ	ŏ	ŏ	ŏ	1	ŏ	3	ŏ	.080
Mar 05	at UAB	*3b	2	- ô	ŏ	0	ŏ	ŏ	ŏ	1	ŏ	ő	ŏ	ŏ	ŏ	ŏ	2	ž	1	ŏ	.000
Mar 10	at Georgia Tech	*3b	4	ĭ	ŏ	ŏ	ŏ	ŏ	ŏ	1	ŏ	ŏ	ŏ	ŏ	ŏ	ŏ	3	2	4	ŏ	.062
Mar 11	at Georgia Tech-1	*3b	5	ó	1	1	1	ŏ	ŏ	ó	ŏ	ŏ	ŏ	ŏ	ŏ	ŏ	ŏ	ñ	2	ŏ	.081
Mar 11	at Georgia Tech at Georgia Tech-1 at Georgia Tech-2	*3b	5	ž	3	5	1	ŏ	ĭ	ĭ	ŏ	ŏ	ŏ	ŏ	ŏ	ŏ	2	ŏ	2	ŏ	.143
Mar 14	vs Saint Joseph's	*3b	ž	ō	ŏ	ĭ	ó	ŏ	ó	2	ŏ	ŏ	ŏ	ŏ	ŏ	ŏ	ō	ĭ	3	ŏ	.136
Mar 15	vs Saint Joseph's	*3b	4	ĭ	ž	1	ŏ	ŏ	Ĭ	1	ĭ	ŏ	ŏ	Ĭ	ŏ	ŏ	ŏ	Ó	ĭ	ŏ	.167
Mar 18	at Wake Forest-1	*3b	4	ó	1	ó	ŏ	ŏ	ó	ó	ó	ŏ	ŏ	ó	ŏ	ŏ	ž	ŏ	3	ŏ	.173
Mar 18	at Wake Forest-2	*3Ď	1	Ŏ	Ó	ŏ	Ŏ	ŏ	Ŏ	Ŏ	ŏ	ŏ	Ŏ	ŏ	Ŏ	Ŏ	1	Ť	ŏ	Ŏ	.170
Mar 19	at Wake Forest	*3b	4	ŏ	ŏ	Ĭ	ŏ	ŏ	ŏ	ŏ	Ť	ŏ	ŏ	ŏ	ŏ	ŏ	ż	1	Ĭ	ŏ	.158
Mar 21	VALPARAISO	*3b	3	Ž		Ó	Ĭ	ŏ	ŏ	ľ	1	ŏ	~	ŏ	ŏ			3	3		.183
Mar 24	LOUISVILLE	*3b	- Ă	ō	2	Ŏ	Ó	Ŏ	ŏ	Ó	Ó	ŏ	0	1	0	0	0	Ť	3	0	.172
Mar 26	LOUISVILLE-1	*3b	3	1	Ť	1	Ŏ	Ŏ	Ť	Ŏ	Ŏ	ŏ	Ŏ	Ó	Ő	Ŏ	ŏ	Ó	1		.179
Mar 26	LOUISVILLE-2	*3b	4	1	1	Ó	ŏ	ŏ	Ó	ŏ	ŏ	ŏ	ŏ	ŏ	ŏ	ŏ	Ĭ	ŏ	1	0	.183
Mar 28	BUTLER	*3b	3	1	1	Ŏ	Ŏ	Ŏ	Ŏ	1	1	Ŏ	Ŏ	Ŏ		Ŏ	2	Ŏ	3		.189
Mar 31	NORTH CAROLINA	*3b	Š	Ó	1	Ő	Ő	Ő	Õ	Ó	Ó	Õ	Õ	Õ	0	Õ	2	2	1	0	.190
Apr 02	NORTH CAROLINA-1	*3b	4	0	0	0	0	0	0	0	0	0	0	Ō	0	0	1	2	0	0	.181
Apr 02	NORTH CAROLINA-2	*3b	4	2	2	1	0	0	- 1	0	0	Ö	1	0	0	0	- 1	1	2	0	.195
Apr 04	NORTHWESTERN	*3b	5	2	3	2	0	0	1	0	1	0	0	0	0	0	1	0	2	0	.217 .219
Apr 06	at Pitt	*3b	4	1	1	2	0	0	- 1	0	0	0	0	0	1	Ő	2	1	4	0	.219
Apr 07	at Pitt	*3b	5	0	1	1	0	0	0	1	0	0	0	0	0	0	2	0	1	0	.218
Apr 08	at Pitt	*3b	5	- 1	2	0	0	0	0	0	0	0	0	0		0	0	0	3		.226
Apr 11	MICHIGAN STATE	*3b	4	1	0	0	0	0	0	2	1	0	0	0	0	0	2	2	3	0	.218
Apr 14	at Clemson	*3b	5	2	- 3	0	0	0	0	0	0	0	0	0	0	0	0	2	2		.235
Apr 15	at Clemson	*3b	4	0	2	0	0	0	0	0	0	0	0	0	0	0	0	1	3	0	.244
Apr 16	at Clemson	*3b	5	0	0	0	0	0	0	0	0	0	0	0	0	1	2	0	1	1	.234
Apr 18	VALPARAISO	*3b	4	1	2	1	0	0	0	0	0	0	0	0	0	0	1	1	7	0	.242
Apr 19	WESTERN MICHIGAN	*3b	4	1	1	0	0	0	0	0	0	0	0	0	0	0	0	0	4	0	.242
Totals		35gs	132	27	32	21	3	1	7	19	8	0	1	3	1	2	36	31	80	4	.242


On base pct. .340 . Slugging pct. .439

🗾 NDBASEBALL



Hits: 1 (3/18/23 vs. Wake Forest) **Runs:** 1 (3/18/23 vs. Wake Forest) **RBI:** 1 (3/11/23 vs. Georgia Tech)

#12 CONNOR HINCKS



Junior | INF

Career Highs

News & Notes

- Made his first start against Butler (3/28/23)
- Transfer from Virginia (2021)

CAREER SUMMARY

Year	avg	gp-gs	ab	r	h	2b	3b	hr	rbi	tb	sig%	bb	hbp	50	gdp	ob%	sf	sh	sb-att	ро	а	e	fid%
2022	.000	3-0	2	0	0	0	0	0	0	0	.000	0	0	1	0	.000	0	0	0-0	2	0	0	1.000
2023	.167	6-1	6	1	1	0	0	0	1	1	.167	2	0	2	0	.375	0	0	0-0	12	0	0	1.000
TOTAL	.125	9-1	8	1	1	0	0	0	1	1	.125	2	0	3	0	.300	0	0	0-0	14	0	0	1.000

2023 GAME-BY-GAME

			\$	¥12 (Conr	nor Hi	ncks	- 6 g	ames	s (All	game	es)									
Date Feb 25	Opponent at UNC Greensboro	Pos ph	АВ 0	R 0	H O	RBI 0	2B 0	3B 0	HR 0	вв 1	SB 0	cs 0	HBP 0	SAC 0	SF 0	GDP 0	ĸ	РО 0	A 0	Е 0	Avg .000
Mar 11	at Georgia Tech-1	ph/1b	1	0	0	0	0	0	0	0	0	0	0	0	0	0	0	1	0	0	.000
Mar 11	at Georgia Tech-2	ph/1b	0	0	0	1	0	0	0	1	0	0	0	0	0	0	0	1	0	0	.000
Mar 18	at Wake Forest-2	1b	1	1	1	0	0	0	0	0	0	0	0	0	0	0	0	1	0	0	.500
Mar 28	BUTLER	*1b	3	0	0	0	0	0	0	0	0	0	0	0	0	0	1	8	0	0	.200
Apr 04	NORTHWESTERN	ph/1b	1	0	0	Ó	0	0	0	0	0	0	0	0	0	0	1	1	0	0	.167
Totals		1as	6	1	1	1	0	0	0	2	0	Ó	0	0	0	0	2	12	0	0	.167

On base pct. .375 . Slugging pct. .167

Sophomore | C

#13 JOEY SPENCE



News & Notes

• Made his collegiate debut against Manhattan (2/18/22)

• Recorded his first career home run in the win over Northwestern (4/4/23)

Career Highs Hits: 1 (3x, MR 3/29/22 vs. NIU) Runs:1 (2/25/22 vs. MC) HR: 1 (4/4/23 vs. NU) RBI: 1 (3x, MR 3/29/22 vs. NIU)

CAREER SUMMARY

Year	avg	gp-gs	ab	r	h	2b	3b	hr	rbi	ťb	sig%	bb	hbp	50	gdp	ob%	sf	sh	sb-att	ро	а	e	fld%
2022	.231	14-1	13	1	3	3	0	0	3	6	.462	2	0	5	0	.313	1	0	0-0	7	1	0	1.000
2023	.375	7-0	8	1	3	0	0	1	2	6	.750	1	0	3	0	.444	0	0	0-0	1	0	0	1.000
TOTAL	.286	21-1	21	2	6	3	0	1	5	12	.571	3	0	8	0	.360	1	0	0-0	8	1	0	1.000

2023 GAME-BY-GAME

				#13	Joe	y Spe	nce -	7 ga	ames	(All g	james	s)									
Date Feb 25	Opponent at UNC Greensboro	Pos	АВ 1	R 0	H	RBI 0	2B 0	3B 0	hr O	BB 0	SB 0	cs 0	нвр 0	SAC 0	SF 0	GDP 0	к 0	PO 0	A 0	E 0	Avg .000 .250 .250 .333 .429
Mar 04	at UAB	dh/ph	2	0	0	0	0	0	0	0	0	0	0	0	0	0	1	0	0	0	.000
Mar 11	at Georgia Tech-1	с	1	0	1	0	0	0	0	0	0	0	0	0	0	0	0	1	0	0	.250
Mar 11	at Georgia Tech-2	ph	0	0	0	0	0	0	0	1	0	0	0	0	0	0	0	0	0	0	.250
Mar 18	at Wake Forest-2	ph/c	2	0	1	0	0	0	0	0	0	0	0	0	0	0	1	0	0	0	.333
Apr 04	NORTHWESTERN	ph	1	1	1	2	0	0	1	0	0	0	0	0	0	0	0	0	0	0	.429
Apr 15	at Clemson	ph	1	0	0	0	0	0	0	0	0	0	0	0	0	0	1	0	0	0	.375
Totals		0as	8	1	3	2	0	0	1	1	0	0	0	0	0	0	3	1	0	0	.375

On base pct. .444 . Slugging pct. .750



ſ

#14 ZACK PRAJZNER

Graduate Student INF Career Highs Hits: 4 (5/26/21 vs. VT) Runs: 3 (6x, MR 4/24/22 vs. WF) HR: 1 (19x, MR 4/11/23 vs MSU) RBI: 4 (3x, MR 5/17/22 at NU)	 News & Notes Recorded his first home run of the 2023 season in win over Valpo (3/21/23) 2022 Statesboro Regional All-Tournament Team Fourth on the team in hits (58) and runs (44) in 2022 season Recognized by Perfect Game as one of the top 50 seniors in the country heading into the 2023 season

CAREER SUMMARY


Year	avg	gp-gs	ab	r	h	2b	3b	hr	rbi	tb	sig%	bb	hbp	80	gdp	ob%	sf	sh	sb-att	ро	8	e	fld%
2019	.261	43-30	92	11	24	5	0	1	8	32	.348	8	10	23	5	.382	0	5	2-3	45	80	10	.926
2020	.200	6-6	20	4	4	0	0	1	4	7	.350	5	0	4	0	.360	0	1	0-0	7	12	2	.905
2021	.280	47-47	157	32	44	8	0	6	23	70	.446	21	6	42	1	.380	3	5	3-6	63	135	8	.961
2022	.287	57-57	202	44	58	8	0	6	35	84	.416	18	5	39	3	.355	3	2	2-5	67	145	10	.955
2023	.275	35-35	138	28	38	9	0	4	17	59	.428	16	7	29	0	.377	1	0	3-4	39	87	5	.962
TOTAL	.276	188-175	609	119	168	30	0	18	87	252	.414	68	28	137	9	.371	7	13	10-18	221	459	35	.951

2023 GAME-BY-GAME

			1	#14 Z	Zack	Prajz	ner -	35 g	ames	i (All	game	es)							
Date Feb 17 Feb 18 Feb 24 Feb 24 Feb 26 Mar 03 Mar 04 Mar 05 Mar 10 Mar 11 Mar 11 Mar 14 Mar 15	Opponent at Lipscomb at Lipscomb at Lipscomb at UNC Greensboro at UNC Greensboro at UNC Greensboro at UNC Greensboro at UAB at UAB at UAB at Georgia Tech-1 at Georgia Tech-2 vs Saint Joseph's	Pos *SS *SS *SS *SS *SS *SS *SS *SS *SS *S	AB 33324345353635	R 0 1 0 2 1 0 2 1 0 2 3 1	Zack H 0 1 2 1 0 2 2 0 1 1 3 1 2	Prajz RBI 0 0 0 0 0 0 0 0 0 0 0 0 0	2B 0 0 0 0 0 0 0 0 0 0 0 0 0 0 0 0 0 0 0	35 g	HR 0 0 0 0 0 0 0 0 0 0 0 0 0 0 0 0 0 0 0	BB 1 1 0 2 0 1 0 0 0 0 0 0 1 0 0 0 1 0 0 0 1 0 0 0 1 0 0 0 1 0 0 0 0 1 1 0 0 0 0 0 1 1 0 0 0 0 1 0	game SB 0 0 0 1 0 1 0 0 0 0 0 0 0 0 0 0 0 0 0	es) CS HBF 0 0 0 1 0 0 0 1 0 0 0 0 0 1 0 0 0 0	SF 000000000000000000000000000000000000	GDP 0 0 0 0 0 0 0 0 0 0 0 0 0 0 0 0 0 0 0	K2200010011002	P011230130300012	A02142141244447	H0001000000000000000000000000000000000	Avg .000 .000 .111 .273 .267 .222 .273 .296 .267 .257 .263 .295 .298 .308
	vs Saint Joseph's at Wake Forest-1 at Wake Forest-2 at Wake Forest VALPARAISO LOUISVILLE LOUISVILLE-1 LOUISVILLE-1 LOUISVILLE-2 BUTLER NORTH CAROLINA-1 NORTH CAROLINA-1 NORTH CAROLINA-2 NORTH WESTERN at Pitt at Pitt at Pitt at Pitt at Clemson at Clemson at Clemson at Clemson		55774757444755555455455455	10002110110021021101	20101202110021122103	00101200010012202100	1010020100000100001		00001000100010001000	11001010001000010000	~		~		20201131112100101210	23311003100110022201	71212241243210234352	00100000000100100100	308 291 293 274 277 286 274 286 284 282 273 258 265 265 265 265 265 265 265 265 265 265
Apr 18 Apr 19 Totals	VALPARAISO WESTERN MICHIGAN	*ss *ss 35gs	3 4 138	1 0 28	1 38	1 0 17	0 0 9	000	0 0 4	1 16	0 0 3	0 0	 1 0 1	0	0 2 29	1 0 39	0 3 87	0 0 5	.276 .275 .275

On base pct. .377 • Slugging pct. .428

#16 DRAYK BOWEN



Freshman | INF Career Highs Hits: --Runs: --RBI: --

News & Notes

• Also a member of the Notre Dame football team

CAREER SUMMARY



#17 AIDAN TYRELL



Senior/LHP

IP: 8.0 (6/6/21 vs. CMU) Strikeouts: 6 (3x, MR 2/18/22

Career Highs

vs. MU)

News & Notes

- Tied a career high with 6 strikeouts against Manhattan (2/18/22)
- Led the Irish starters in 2021 with a 2.70 ERA

CAREER SUMMARY

Year	avg	gp-gs	ab	r	h	2b	3b	hr	rbi	ťb	sig%	bb	hbp	80	gdp	ob%	sf	sh	sb-att		ро	8	e	fld%
2019	.000	0-0	0	0	0	0	0	0	0	0	.000	0	0	0	0	.000	0	0	0-0		1	0	0	1.000
2020	.000	0-0	0	0	0	0	0	0	0	0	.000	0	0	0	0	.000	0	0	0-0		0	2	0	1.000
2021	.000	0-0	0	0	0	0	0	0	0	0	.000	0	0	0	0	.000	0	0	0-0		1	8	0	1.000
2022	.000	0-0	0	0	0	0	0	0	0	0	.000	0	0	0	0	.000	0	0	0-0		5	10	1	.938
2023	.000	0-0	0	0	0	0	0	0	0	0	.000	0	0	0	0	.000	0	0	0-0		2	7	1	.900
TOTAL	.000	0-0	0	0	0	0	0	0	0	0	.000	0	0	0	0	.000	0	0	0-0		9	27	2	.947
Year	era	w-l	app	gs	cg	sho	sv	ip	h		r er	bb	50	2b	3b	hr		bf	bavg	wp	hbp	bk	sfa	sha
2019	15.00	0-1	9	1	0	0/0	0	6.0	6	12	2 10	12	5	2	0	1	3	8	.240	1	1	0	0	0
2020	6.75	0-0	2	0	0	0/0	0	2.2	1	:	2 2	2	3	0	0	0	1	1	.125	1	0	0	0	1
2021	2.70	5-1	17	8	0	0/2	2	60.0	50	1	9 18	19	43	5	2	6	24	15	.230	3	5	0	2	2
2022	3.75	5-2	26	5	0	0/2	2	48.0	55	20	8 20	15	37	9	0	4	21	6	.285	6	5	0	1	2
2023	1.98	6-1	10	0	0	0/1	1	36.1	22	14	4 8	12	30	3	1	6	14	6	.171	1	3	0	1	1
TOTAL	3.41	16-5	64	14	0	0/5	5	153.0	134	7	5 58	60	118	19	3	17	66	6	.234	12	14	0	4	6

				#17	Aidar	n Tyre	ell - 7 g	ames	(All g	ames	s)								
Date Feb 18 Mar 05 Mar 18 Mar 24 Mar 28 Apr 07 Apr 14 Totals On base	Opponent at Lipscomb at UAB at Wake Forest-1 LOUISVILLE BUTLER at Pitt at Clemson	Pos p p p p p p g 0gs	AB 0 0 0 0 0 0 0	R 0 0 0 0 0	H F 0 0 0 0 0 0	881 2 0 0 0 0 0 0	2B 3B 0 0 0 0 0 0 0 0 0 0 0 0 0 0 0 0	000000000000000000000000000000000000000	BB 0 0 0 0 0 0	SB 0 0 0 0 0 0 0	CS 0 0 0 0 0 0	HBP SAC 0 0 0 0 0 0 0 0 0 0 0 0 0 0 0 0 0 0	000000000000000000000000000000000000000	GDP 0 0 0 0 0 0	K 0 0 0 0 0 0 0 0 0 0 0 0 0 0 0 0 0 0 0	PO 0 0 0 0 1 1 2	A 1 1 2 1 0 7	E 0 0 0 0 0 0	Avg .000 .000 .000 .000 .000 .000 .000
			#1	7 Aid	an Ty	rell -	10 app	earan	ces (A	All ga	imes)								
Date Feb 18 Feb 24 Mar 05 Mar 11 Mar 18 Mar 28 Mar 28 Apr 02 Apr 07 <u>Apr 14</u> Totals	Opponent at Lipscomb at UNC Greensboro at UAB at Georgia Tech-2 at Wake Forest-1 LOUISVILLE BUTLER NORTH CAROLINA-2 at Pitt at Clemson	GS 0	2.2 3.1 3.1 3.1 4.0 4.1 4.1 3.0	H R1 2 43 2 00 1 2 2 0 1 2 2 0 1 4 3 2 2 1 4 3 2 2 1 4	0020100122	вв 1 1 2 0 1 2 12	so 3 1 4 5 4 1 4 3 1 30	2B 0 0 0 0 0 1 0 0 1 3	3B 0 0 0 0 0 0 0 0 0 1	HR 01100120 6	WP 00 00 00 00 00 00 00	BK HBP 0 0 0 2 0 0 0 0 0 0 0 0 0 0 0 0 0 0 0 0	000000000000000000000000000000000000000	Score 8-4 6-5 2-5 17-4 1-4 4-0 9-1 11-2 10-4 72-32	1	- 	Sv 0 0 0 0 0 0 0 0 0 1	ERA 0.00 1.80 1.29 1.56 1.31 1.09 1.24 1.62 <u>1.98</u>	55 40 60 58 33 51 74 64



#18 NICK JUAIRE

News & Notes



Redshirt Junior | C

Career Highs Hits: 3 (4/29/22 vs. BC) Runs: 2 (2x, MR 5/1/22 vs. BC) RBI: 2 (3x, MR 3/4/23 vs. UAB)

• Junior college transfer from Iowa Western JC. Originally began his career at TCU

NOTRE DAME CAREER SUMMARY

Year avg	9	ip-gs	ab	r	h	2b	3b	hr	rbi	tb	sig%	bb	hbp	50	gdp	ob%	sf	sh	sb-att	ро	a	e	fid%
	5 1	13-0	14	1	4	0	0	0	0	4	.286	1	0	6	0	.333	0	0	0-0	4	0	0	1.000
2022 .355	i 2	7-12 (62	11	22	5	1	1	10	32	.516	4	0	10	1	.388	1	0	1-1	0	0	0	.000
2023 .255	j 2	6-12 4	47	4	12	1	0	0	14	13	.277	5	2	8	1	.345	1	2	0-0	0	0	0	.000
TOTAL .309	6	6-24 12	23	16	38	6	1	1	24	49	.398	10	2	24	2	.365	2	2	1-1	4	0	0	1.000

2023 GAME-BY-GAME

				#18	Nic	k Jua	ire - 2	26 ga	mes	(All g	ames	5)									
Date Feb 17	Opponent at Lipscomb	Pos	AB 0	R	H	RBI 0	2B 0	3B 0	HR 0	вв 1	SB 0	cs	нвр 0	SAC	SF 0	GDP 0	ĸ	PO 0	Â	E 0	Avg .000
Feb 18	at Lipscomb	*dh	3	0	1	0	0	0	0	1	0	0	0	0	0	0	1	0	0	0	.333
Feb 19	at Lipscomb	*dh	2	0	0	0	0	0	0	0	0	0	0	0	0	0	0	0	0	0	.200
Feb 24	at UNC Greensboro	ph	1	0	1	0	0	0	0	0	0	0	0	0	0	0	0	0	Ō	0	.333
Feb 25	at UNC Greensboro	*dh	3	0	0	0	0	0	0	0	0	0	0	0	0	0	1	0	0	0	.222
Mar 04	at UAB	pr/ph	1	1	- 1	2	0	0	Q	0	0	Q	0	0	0	0	0	0	0	0	.300
Mar 05	at UAB	dh	1	0	1	0	0	0	0	0	0	0	0	0	0	0	0	0	0		.364
Mar 10	at Georgia Tech	*dh	4	0	2	1	0	0	Q	0	Ő	0	1	0	0	Q	1	0	0	0	.400
Mar 11	at Georgia Tech-1	*dh	3	0	1	0	0	0	0	0	0	0	0	0	0	0	0	0	0	0	.389
Mar 11	at Georgia Tech-2	*dh	3	2	2	3	0	0	0	0	0	0	1	1	0	0	0	0	0	0	.429
Mar 14	vs Saint Joseph's	*dh	3	0		1	0	0	Q	1	0	Ö	0	0	0	0	0	0	Q	0	.375
Mar 15	vs Saint Joseph's	*dh	3	1	0	1	0	0	0	2	0	0	0	0	0	0	0	0	0	0	.333
Mar 18	at Wake Forest-1	*dh	4	0	0	Q	0	0	0	0	0	0	0	0	0	0	0	0	0	0	.290
Mar 18	at Wake Forest-2	*dh	2	0	0	Q	0	0	Q	0	0	0	0	0	0	Ŭ,	2	0	0	0	.273
Mar 21	VALPARAISO	ph	1	0	1	2	0	0	Q	0	0	0	0	0	0	0	0	0	0	0	.294
Mar 24	LOUISVILLE	ph	1	0	0	0	0	0	0	0	0	0	0	0	0	0	0	0	0	0	.286
Mar 26	LOUISVILLE-2	*dh	3	0	0	Q	0	0	Ő	0	Ő	0	0	0	0	0	2	0	Q	0	.263
Mar 31	NORTH CAROLINA	ph	1	0	0	0	0	0	0	0	0	0	0	0	0	0	1	0	Q	0	.256
Apr 02	NORTH CAROLINA-1	ph	1	0	9	0	0	0	0	0	0	0	0	0	0	0	0	0	0	0	.250
Apr 07	at Pitt	ph	1	0	1	2	1	0	U U	0	0	0	0	0	0	0	0	0	0	0	.268
Apr 08	at Pitt	ph	1	0	1	1	0	0	0	0	0	0	0	0	0	0	0	0	0	0	.286
Apr 11	MICHIGAN STATE	ph	1	0	0	0	0	0	U U	0	0 0	0 0	0	U U	0	1	0	Ŭ,	0	0	.279
Apr 15	at Clemson	ph/dh	1	0	0	0	0	U U	0	0	0	0	U U	0	0	0	0	0	0	U U	.273
Apr 16	at Clemson	ph/dh	1	0	0	0	0	0	0	0	U U	0	0	1	0	U U	0	U U	0	0	.267
Apr 18	VALPARAISO	*dh	2	0	U N	1	0	U N	U U	0	U U	U N	0	U U	1	U U	0	U U	0	0	.255
Apr 19	WESTERN MICHIGAN	ph	47	4	-12	14	<u> </u>	<u> </u>	<u> </u>	<u><u>v</u></u>	<u> </u>	- 8	<u> </u>	- 8	- 4	<u> </u>	- 8	<u> </u>	<u> </u>	<u> </u>	.255
Totals		12gs	47	4	12	14	1	0	0	э	0	U	2	2	1	1	8	0	0	U	.255

On base pct. .345 . Slugging pct. .277

#19 CASEY KMET



Redshirt Junior | INF

Career Highs Hits: 1 (2/25/22 vs. MC) Runs: -1 (2/17/23 vs. Lipscomb) RBI: 1 (2/25/22 vs. MC) • Made his first start of the season against Lipscomb (2/17/23)

News & Notes

CAREER SUMMARY

Year	avg	gp-gs	ab	r	h	2b	3b	hr	rbi	tb	sig%	bb	hbp	80	gdp	ob%	sf	sh	sb-att	ро	a	e	fld%
2021	.000	6-0	2	0	0	0	0	0	0	0	.000	0	0	1	0	.000	0	0	0-0	1	0	0	1.000
2022	.200	4-0	5	1	1	1	0	0	1	2	.400	0	0	2	0	.200	0	0	0-0	0	2	1	.667
2023	.136	16-4	22	2	3	0	0	0	2	3	.136	2	1	6	0	.240	0	2	1-1	10	1	2	.846
TOTAL	.138	26-4	29	3	4	1	0	0	3	5	.172	2	1	9	0	.219	0	2	1-1	11	3	3	.824

2023 GAME-BY-GAME

				#19	Case	ey Kn	net - '	16 ga	imes	(All g	james	s)									
Date Feb 17	Opponent at Lipscomb	Pos *of	AB	R 1	H	RBI	2B	3B	HR	BB 1	SB	cs	HBP	SAC	SF	GDP	ĸ	P0 2	A 0	E	Avg 000
Feb 18	at Lipscomb	of	Ĭ	Ó	ŏ	ŏ	ŏ	ŏ	ŏ	Ó	ŏ	ŏ	ŏ	ŏ	ŏ	ŏ	Ĭ	ō	ŏ	ŏ	.000 .000
Feb 19	at Lipscomb	of	3	0	1	0	0	0	0	0	0	0	0	0	0	0	0	1	1	1	.143
Feb 24	at UNC Greensboro	pr/of	0	0	0	0	0	0	0	0	1	0	0	0	0	0	0	0	0	0	.143
Feb 26	at UNC Greensboro	*of	3	0	0	1	0	0	0	0	Q	0	0	1	0	0	1	2	0	0	.100
Mar 04	at UAB	*of	2	0	0	0	0	0	0	0	0	0	0	0	0	0	0	1	0	0	.083
Mar 10	at Georgia Tech	ph/of	1	0	0	0	0	0	Q	0	Q	0	0	Q	0	Q	0	1	0	Ö	.077
Mar 11	at Georgia Tech-2	of	0	0	0	0	0	0	0	0	0	0	0	0	0	0	0	0	0	0	.077
Mar 14	vs Saint Joseph's	of	1	0	0	0	0	0	0	0	0	0	0	0	0	0	0	0	0	0	.071
Mar 15	vs Saint Joseph's	of 3b	1	1	0	0	0	0	0	0	0	0	1	0	0	0	0	0	0	0	.067
Mar 18	at Wake Forest-2	3b	1	0	1	0	0	0	0	0	0	0	0	0	0	0	0	0	0	1	.125
Mar 21	VALPARAISO	*of	3	0	1	0	0	0	0	0	0	0	0	0	0	0	2	1	Q	0	.158
Mar 24	LOUISVILLE	ph	1	0	0	0	0	0	0	0	0	0	0	0	0	0	0	0	Q	0	.150
Mar 31	NORTH CAROLINA	of	0	0	0	0	0	0	0	0	0	0	0	0	0	0	0	0	0	0	.150
Apr 04	NORTHWESTERN	ph/of	Q	0	Ő	Q	0	Ő	Ő	1	Ő	Ő	0	0	0	Ő	Ő	0	Ő	0	.150
<u>Apr 16</u>	at Clemson	ph/of	2	0	0	1	0	0	0	0	0	0	0	1	0	0	2	- 2	0	0	.136
Totals		4gs	22	2	- 3	2	0	0	0	2	1	0	1	2	0	0	6	10	1	2	.136

On base pct. .240 . Slugging pct. .136





#20 NICK DEMARCO



News & Notes • 2021 Gatorade Illinois Player of the Year

- Hit his first career home run against #9 Miami (5/21/22)
- Made his collegiate debut against Manhattan (2/18/22)

IP: 1.0 (4/14/22 at DU) Strikeouts: 1 (4/14/22 at DU)

CAREER SUMMARY

Year	avg	gp-gs	ab	r	h	2b	3b	hr	rbi	tb	sig%	bb	hbp	80	gdp	ob%	sf	sh	sb-att		ро	a	8	fid
2022	.333	12-0	9	4	3	0	0	1	1	6	.667	1	0	2	0	.400	0	0	0-0		2	2	1	.80
2023	.040	16-5	25	5	1	0	0	0	0	1	.040	2	4	14	1	.226	0	0	1-2		4	9	0	1.00
TOTAL	.118	28-5	34	9	4	0	0	1	1	7	.206	3	4	16	1	.268	0	0	1-2		6	11	1	.94
Year	era	w-l	app	gs	cg	sho	sv	ip	h		r er	bb	50	21) 3b	hr		bf	bavg	wp	hbp	bk	sfa	a sh
2022	27.00	0-0	1	0	0	0/0	0	1.0	4		3 3	0	1	1	0	0		8	.571	0	1	0	0)
	27.00	0-0			0	0/0	0	1.0	4		3 3	0			0	0		8	.571	0		0	0)

2023 GAME-BY-GAME

			#	¥20 N	lick	DeMa	arco -	16 g	ames	s (All	game	es)									
Date Feb 17	Opponent at Lipscomb	Pos	AB	R	Н	RBI 0	2B	3B	HR	BB	SB 0	cs	нвр	SAC	SF	GDP	ĸ	PO	A	Е 0	Avg .000
Feb 18	at Lipscomb	pr ph	ő	6	0	ő	Ň	ň	ň	ň	ő	ő	1	Ň	ň	ő	ň	ő	ŏ	ŏ	.000
Feb 19	at Lipscomb	*2b	4	ŏ	ő	ő	ŏ	ŏ	ŏ	ő	ő	ő	0	ŏ	ŏ	ŏ	2	1	2	ŏ	.000
Feb 24	at UNC Greensboro	*dh	5	ŏ	ŏ	ŏ	ŏ	ŏ	ŏ	ŏ	ŏ	ŏ	ŏ	ŏ	ŏ	ŏ	5	ó	Ó	ŏ	.000
Feb 25	at UNC Greensboro	2b	1	ŏ	ŏ	ŏ	ŏ	ŏ	ŏ	ŏ	ŏ	ŏ	ŏ	ŏ	ŏ	ŏ	1	ŏ	ŏ	ŏ	.000
Mar 03	at UAB	pr/dh	1	ĭ	ĭ	ŏ	ŏ	ŏ	ŏ	ŏ	ŏ	ŏ	ŏ	ŏ	ŏ	ŏ	Ó	ŏ	ŏ	ŏ	.091
Mar 04	atUAB	*dh	ż	Ó	Ó	ŏ	ŏ	ŏ	ŏ	ŏ	ŏ	ŏ	ŏ	ŏ	ŏ	ŏ	ž	ŏ	ŏ	ŏ	.077
Mar 11	at Georgia Tech-1	ph/2b	2	Ő	Ő	Ő	Ő	Ő	Ŏ	Ő	Ő	Ŏ	Ő	Ŏ	Ő	Ŏ	2	Ŏ	1	Ő	.067
Mar 11	at Georgia Tech-2	ph	1	Õ	Õ	Ő	Ő	Õ	Ŏ	Ŏ	Ő	Ő	Ő	Ő	Ő	Ŏ	1	Õ	Ó	Õ	.062
Mar 18	at Wake Forest-2	ph/3b	Ż	1	Ő	Õ	Ő	Õ	Õ	Ő	Õ	Ő	1	Õ	Ő	Õ	Ó	Ő	1	Õ	.056
Mar 26	LOUISVILLE-2		1	0	Ő	Ŏ	Ŏ	Ŏ	Ŏ	Ó	Ő	Ő	0	Ŏ	Ŏ	Ŏ	1	Ŏ	Ó	Ŏ	.053
Apr 02	NORTH CAROLINA-1	ph 2b	0	Ó	0	Ó	0	0	0	Ó	0	0	Ó	0	Ó	0	0	1	0	Ó	.053
Apr 04	NORTHWESTERN	*2b	2	2	0	0	0	0	0	2	1	1	1	0	0	0	1	1	1	0	.048
Apr 11	MICHIGAN STATE	2b	1	0	0	0	0	0	0	0	0	0	0	0	0	0	0	1	3	0	.045
Apr 18	VALPARAISO	ph	1	0	0	0	0	0	0	0	0	0	0	0	0	1	0	0	0	0	.043
Apr 19	WESTERN MICHIGAN	ph *2b	2	0	0	0	0	0	0	0	0	0	1	0	0	0	2	0	1	0	.040
Totals		5gs	25	- 5	1	0	0	0	0	2	1	1	4	0	0	1	14	4	9	0	.040

On base pct. .226 . Slugging pct. .040

#21 BRADY GUMPF

Career Highs Hits: 1 (3x, MR 4/23/22 vs. WF) HR: 1 (4/23/22 vs. WF) RBI: 2 (2x, MR 4/23/22 vs. WF)	 Hit his first career home run against Wake Forest (4/23/22) Made his collegiate debut against Manhattan (2/18/22) Son of longtime Notre Dame softball coach Deanna Gumpf
	CAREER SUMMARY

avg	gp-gs	ab	r	h	2b	3b	hr	rbi	tb	sig%	bb	hbp	80	gdp	ob%	sf	sh	sb-att	ро	8	е	fid%
.375	8-0	8	3	3	2	0	1	5	8	1.000	1	0	1	0	.444	0	0	0-0	0	0	0	.000
.226	26-4	31	4	7	3	0	1	6	13	.419	1	1	13	0	.265	1	0	1-1	13	0	0	1.000
	.375 .174	.174 18-4	.375 8-0 8 .174 18-4 23	.375 8-0 8 3 .174 18-4 23 1	.375 8-0 8 3 3 .174 18-4 23 1 4	.375 8-0 8 3 3 2 .174 18-4 23 1 4 1	.375 8-0 8 3 3 2 0 .174 18-4 23 1 4 1 0	.375 8-0 8 3 3 2 0 1 .174 18-4 23 1 4 1 0 0	.375 8-0 8 3 3 2 0 1 5 .174 18-4 23 1 4 1 0 0 1	.375 8-0 8 3 3 2 0 1 5 8 .174 18-4 23 1 4 1 0 0 1 5	.375 8-0 8 3 3 2 0 1 5 8 1.000 .174 18-4 23 1 4 1 0 0 1 5 .217	.375 8-0 8 3 3 2 0 1 5 8 1.000 1 .174 18-4 23 1 4 1 0 0 1 5 .217 0	.375 8-0 8 3 3 2 0 1 5 8 1.000 1 0 .174 18-4 23 1 4 1 0 0 1 5 .217 0 1	.375 8-0 8 3 3 2 0 1 5 8 1.000 1 0 1 .174 18-4 23 1 4 1 0 0 1 5 .217 0 1 12	.375 8-0 8 3 3 2 0 1 5 8 1.000 1 0 1 0 .174 18-4 23 1 4 1 0 0 1 5 .217 0 1 12 0	.375 8-0 8 3 3 2 0 1 5 8 1.000 1 0 1 0 .444 .174 18-4 23 1 4 1 0 0 1 5 .217 0 1 12 0 .200	.375 8-0 8 3 3 2 0 1 5 8 1.000 1 0 1 0 .444 0 .174 18-4 23 1 4 1 0 0 1 5 .217 0 1 12 0 .200 1	.375 8-0 8 3 3 2 0 1 5 8 1.000 1 0 1 0 .444 0 0 .174 18-4 23 1 4 1 0 0 1 5 .217 0 1 12 0 .200 1 0	.375 8-0 8 3 3 2 0 1 5 8 1.000 1 0 1 0 .444 0 0 0-0 .174 18-4 23 1 4 1 0 0 1 5 .217 0 1 12 0 .200 1 0 1-1	.375 8-0 8 3 3 2 0 1 5 8 1.000 1 0 1 0 .444 0 0 0-0 0 .174 18-4 23 1 4 1 0 0 1 5 .217 0 1 12 0 .200 1 0 1-1 13	.375 8-0 8 3 3 2 0 1 5 8 1.000 1 0 1 0 .444 0 0 0-0 0 0 .174 18-4 23 1 4 1 0 0 1 5 .217 0 1 12 0 .200 1 0 1-1 13 0	.375 8-0 8 3 3 2 0 1 5 8 1.000 1 0 1 0 .444 0 0 0-0 0 0 0

2023 GAME-BY-GAME

			;	#21	Brad	y Gu	npf -	18 g	ames	(All	game	es)									
Date Feb 17	Opponent at Lipscomb	Pos ph	AB 1	R 0	H	RBI 0	2B	3B	HR	BB	SB	cs	HBP 0	SAC	SF	GDP 0	К 1	PO	A	E	Avg .000
Feb 19	at Lipscomb	ph	1	ŏ	ŏ	ŏ	ŏ	ŏ	ŏ	ŏ	ŏ	ŏ	ŏ	ŏ	ŏ	ŏ	1	ŏ	ŏ	ŏ	.000
Feb 25	at UNC Greensboro	dh	1	ŏ	ŏ	ŏ	ŏ	ŏ	ŏ	ŏ	ŏ	ŏ	ŏ	ŏ	ŏ	ŏ	Ó	ŏ	ŏ	ŏ	.000
Mar 05	at UAB	pr	Ó	Ŏ	Ŏ	Ŏ	Ŏ	Ŏ	Ŏ	Ŏ	Ŏ	Ŏ	Ŏ	Ŏ	Ŏ	Ŏ	Ŏ	Ŏ	Ŏ	Ŏ	.000
Mar 11	at Georgia Tech-1	ph/of	2	Õ	1	Õ	1	Õ	Õ	Õ	Õ	Õ	Õ	Õ	Ő	Õ	1	1	Õ	Õ	.200
Mar 11	at Georgia Tech-2	of	1	Ō	Ó	Ō	0	Ő	Ő	Ō	Ő	Ō	Ő	Ő	Ō	Ő	1	1	Ő	Ō	.167
Mar 15	vs Saint Joseph's	pr	0	0	0	0	0	0	0	0	0	0	0	0	0	0	0	0	0	0	.167
Mar 18	at Wake Forest-2	of	1	0	0	0	0	0	0	0	0	0	0	0	0	0	1	1	0	0	.143
Mar 19	at Wake Forest	of	0	0	0	0	0	0	0	0	0	0	0	0	0	0	0	0	0	0	.143
Mar 21	VALPARAISO	pr/of	0	0	0	0	0	0	0	0	1	0	0	0	0	0	0	1	0	0	.143
Mar 24	LOUISVILLE	of	0	0	0	0	0	0	0	0	0	0	0	0	0	0	0	1	0	0	.143
Mar 31	NORTH CAROLINA	*of	3	0	1	0	0	0	0	0	0	0	0	0	0	0	1	3	0	0	.200
Apr 02	NORTH CAROLINA-1	ph *of	1	0	0	0	0	0	0	0	0	0	0	0	0	0	0	0	0	0	.182
Apr 02	NORTH CAROLINA-2		4	0	0	0	0	0	Q	0	Q	Q	0	Q	0	Q	3	2	Q	0	.133
Apr 04	NORTHWESTERN	ph/of	1	1	1	0	0	0	Q	0	0	0	0	Q	0	Q	0	0	Q	0	.188
Apr 11	MICHIGAN STATE	pr/dh	1	0	0	0	0	0	0	0	0	0	0	0	0	0	0	0	0	0	.176
Apr 18	VALPARAISO	*of	4	0	1	0	0	0	0	0	0	0	0	Ö	0	0	2	2	0	0	.190
Apr 19	WESTERN MICHIGAN	*of	- 2	0	0	_1	- 0	0	0	0	0	0		<u>0</u>	_1	0	1	1	0	0	.174
Totals		4gs	23	1	4	1	1	Ų	0	0	1	0	1	0	1	0	12	13	0	0	.174

On base pct. .200 . Slugging pct. .217

#22 PETER FASCIGLIONE



Freshman | INF

Career Highs Hits: --Runs: --RBI: -

News & Notes

NOTRE DAME CAREER SUMMARY

#23 CARTER BOSCH



Graduate Student | RHP

News & Notes

Recorded a season-high six strikeouts against Valpo (3/21/23)

Graduate transfer from Georgetown

Career Highs IP: 6.2 (2x 4/23/22 vs. Xavier, 4/30/22 vs. Seton Hall) Strikeouts: 11 (4/23/22 vs. Xavier)

CAREER SUMMARY (NOTRE DAME)

Year	avg	gp-gs	ab	r	h	2b	3b	hr	rbi	tb s	sig%	bb	hbp	50	gdp	ob%	sf	sh	sb-att		ро	a	c	fld%
2023	.000	0-0	0	0	0	0	0	0	0	0.	000	0	0	0	0	.000	0	0	0-0		0	2	0	1.000
TOTAL	.000	0-0	0	0	0	0	0	0	0	0.	000	0	0	0	0	.000	0	0	0-0		0	2	0	1.000
Year	era	wel	арр	gs	cg	sho	sv	ip	h	r	er	bb	50	2b	3Ь	hr		bf	bavg	wp	hbp	bk	sfa	sha
<u>Year</u> 2023	era 4.67			gs 0															bavg	_				

				#23	Carte	r Bos	ch - 2 g	games	s (All	game	s)								
Date Mar 05 <u>Mar 21</u> Totals	Opponent at UAB VALPARAISO	Pos p D Ogs	АВ 0 0 0	R 0 0	н 0 0	0 0 0	2B 3E 0 0 0 0	B HR 0 0 0 0	BB 0 0	SB 0 0	cs 0 0	HBP 0 0	SAC 0 0	SF 0 0	GDP 0 0	к ро 0 0 0 0 0 0	A 1 1 2	е 0 0	Avg .000 .000 .000
On base	pct000 · Slugging pct.	.000	#2	3 Car	rter Bo	osch -	12 apr	pearar	nces (All as	ames								
Date Feb 19 Feb 26 Mar 05 Mar 11 Mar 21 Mar 21 Mar 26 Mar 31 Apr 04 Apr 08 Apr 15 <u>Apr 18</u> Totals	Opponent at Lipscomb at UNC Greensboro at UAB at Georgia Tech-2 vs Saint Joseph's VALPARAISO LOUISVILLE-1 NORTH CAROLINA NORTH WESTERN at Pitt at Clemson VALPARAISO	GS 0	IP 1.0 0.1 1.2 1.0 1.0 3.2 1.0 2.0 1.0 2.0 1.0 3.0	H 1 0 2 0 1 2 1 6 0 1	R ER 1 1 0 00 0	BB 1 0 0 1 1 2 0 0 1 0	so 1 1 2 1 0 6 0	2B 1 0 0 0 1 0 2 0 1 0 0 5	38 0 0 0 0 0 0 0 0 0 0 0 0 0 0	HR 0 0 0 0 0 0 0 0 0 0 0 0 0 0 0 0 0 0 0	WP 0 0 0 0 0 0 0 0 0 0 0 0 0 0 0 0 0		HBP 1 0 0 0 0 0 0 0 0 0 0 2	IBB 0 0 0 0 0 0 0 0 0 0 0 0 0 0	Score 2-4 7-4 2-5 17-4 6-3 8-4 5-4 8-4 5-9 1-5 7-3 80-55	W-L 0-0 0-0 0-0 0-0 0-1 1-1 1-1 1-1 1-1 1-1	\$v01111222222222222222222222222222222222	ERA 9.00 6.75 3.00 2.25 1.80 1.04 0.87 6.10 5.11 6.08 5.65 4.67 4.67	NP 27 8 16 11 26 54 34 30 24 - 36

#24 JACK FINDLAY

Sophomore LHP Career Highs IP: 5.0 (6/13/22 at UT) Strikeouts: 8 (5/10/22 vs. MSU)	 News & Notes Threw career-high 10 strikeouts in win over No. 4 Wake Forest (3/19/23) Recognized by Perfect Game as one of the top 50 sophomores in the country. 2022 Perfect Game Second Team Freshman All-American Set a career high 5.0 innings pitched against #1 Tennessee (6/13/22) 2022 Collegiate Baseball Freshman All-American
	No. 61 on Perfect Game's Top-75 Freshmen List

CAREER SUMMARY

Year	avg	gp-gs	ab	r	h	2b	3b	hr	rbi	tb si	g%	bb	hbp	50	gdp	ob%	sf	sh	sb-att		ро	a	е	fid%
2022	.000	0-0	0	0	0	0	0	0	0	0.0	000	0	0	0	0	.000	0	0	0-0		0	3	2	.600
2023	.000	0-0	0	0	0	0	0	0	0	0.0	000	0	0	0	0	.000	0	0	0-0		1	3	0	1.000
TOTAL	.000	0-0	0	0	0	0	0	0	0	0.0	000	0	0	0	0	.000	0	0	0-0		1	6	2	.778
Year	era	w-l	app	gs	cg	sho	sv	ip	h	r	er	bb	50	2b	3Ь	hr		bf	bavg	wp	hbp	bk	sfa	sha
					-			47.0	20	4.0	10	45	62	2	•	4	40	7	.175	5	3	0	0	3
2022	1.89	6-2	19	8	0	0/0	4	47.2	29	12	10	15	53		· · ·		- 18	w	. 179			~		
2022 2023	1.89 3.79	6-2 4-2	19 10	8 5	0	0/0	4 0	47.2	29 35	12	17	11	54	13	ő	4	17		.230	4	6	ŏ	1	0

2023 GAME-BY-GAME

				#24	Jack F	indla	iy - 3 g	ames	(All g	game	s)								
Date Mar 10 Mar 26 Apr 02 Totals On base	Opponent at Georgia Tech LOUISVILLE-1 NORTH CAROLINA-1 pct000 • Slugging pct.	Pos p *p 2gs .000	AB 0 0 0	R 0 0 0	H R 0 0 0	BI 2 0 0 0 0	2B 3B 0 0 0 0 0 0 0 0	0	BB 0 0 0	SB 0 0 0	0 0 0	нвр 0 0 0	SAC 0 0 0	SF 0 0 0	GDP 0 0 0	к ро 0 0 0 1 0 0 0 1	A 1 2 3	E 0 0 0	Avg .000 .000 .000
			#24	I Jacl	k Find	lay -	10 app	earan	ces (All ga	ames)							
Date Feb 17 Feb 24 Mar 03 Mar 10 Mar 10 Mar 19 Mar 26 Apr 02 Apr 08 <u>Apr 15</u> Totals	Opponent at Lipscomb at UNC Greensboro at UAB at Georgia Tech vs Saint Joseph's at Wake Forest LOUISVILLE-1 NORTH CAROLINA-1 at Pitt at Clemson	GS * * * 5	3.0 3.1 4.0 3.2 3.0 5.2 5.1	H R 0 23 11 33 11 22 03 41 22 55 18	0110322	BB 30 00 10 00 22 22 11	SO 75643109622 54	2B 0 1 1 2 2 0 2 1 2 2 1 3	38 0 0 0 0 0 0 0 0 0 0 0 0 0 0	HR 0 0 0 0 0 0 0 0 0 0 0 0 0 0 0 0 0 0 0	WP 0 1 0 1 0 0 1 4	BK 00 00 00 00 00 00 00 00	HBP 3 1 0 1 0 0 0 0 0 0 0 0 0 0 0	IBB 0 0 0 0 0 0 0 0 0 0 0	Score 4-5 6-5 7-2 4-7 6-3 3-4 5-4 5-9 1-5 43-46	W-L 0-0 2-0 2-0 3-0 4-1 4-1 4-2 4-2	Sv 0 0 0 0 0 0 0 0 0 0 0 0 0 0 0	ERA 6.00 4.26 2.67 2.67 2.57 2.73 2.82 3.79 3.79	67 47 55 43 93 93 100 101

Г



#25 RYAN LYNCH

Sophomore | LHP

IP: 2.1 (3/26/23 vs. Louisville) **Strikeouts:** 3 (3/26/23 vs.

Career Highs

Louisville)

News & Notes

• Pitched a career-high 2.1 innings, recording a career-high three strikeouts against Louisville (3/26/23)

CAREER SUMMARY

Year	era	wel	app	gs	cg	sho	sv	ip	h	r	er	bb	50	2b	3Ь	hr	bf	bavg	wp	hbp	bk	sfa	sha
2021			1																				
2022	99.00	0-0	1	0	0	0/0	0	0.0	2	2	2	0	0	0	0	1	2	1.000	0	0	0	0	0
2023	5.68	0-1	8	0	0	0/1	0	6.1	7	4	4	2	9	0	0	2	27	.292	0	1	0	0	0
TOTAL	10.29	0-1	10	0	0	0/1	0	7.0	10	8	8	5	10	1	0	3	35	.345	3	1	0	0	0

			1	#25	Ryan	ı Lyn	ch - a	8 app	earan	ces (/	All ga	mes)								
Mar 26 LC Mar 31 NC Apr 04 NC Apr 06 at Apr 11 MI	ponent Georgia Tech-1 Saint Joseph's DUISVILLE-2 DRTH CAROLINA DRTHWESTERN Pitt CHIGAN STATE LPARAISO	GS 0	IP 0.0 0.1 2.1 0.1 1.0 0.0 1.1 <u>1.0</u> 6.1	#25 H 1 0 2 0 0 2 2 0 7	Ryan R 1 0 0 0 2 1 0 4	ER 1 0 0 0 2 1 0 4	ch - 1 BB 1 0 0 0 1 0 0 1 0 0 2	8 appe 50 1 3 1 1 0 3 9	28 0 0 0 0 0 0 0 0 0	Ces (/ 3B 0 0 0 0 0 0 0 0 0 0 0	All ga HR 0 0 0 0 0 1 1 1 2	mes) WP 0 0 0 0 0 0 0	BK 0 0 0 0 0 0 0 0	HBP 000000000000000000000000000000000000	IBB 0 0 0 0 0 0 0 0	Score 2-15 10-9 1-2 8-10 12-0 10-8 6-7 7-3 56-54	W-L 0-0 0-0 0-0 0-0 0-1 0-1	Sv 0 0 0 0 0 0 0	ERA 999.00 27.00 3.38 3.00 2.25 6.75 5.68 5.68	NP 11 25 20 61 214

Freshman | RHP

#26 CADEN SPIVEY



News & Notes

Career Highs IP: 3.0 (3/18/23 at Wake Forest) Strikeouts: 3 (4/2/23 vs. UNC) Made his first start on Tuesday, April 18 vs. Valpo

Made his debut at Georgia Tech on March 11, 2023

CAREER SUMMARY

Year	avg	gp-gs	ab	r	h	2b	3b	hr	rbi	tb	sig%	bb	hbp	80	gdp	ob%	sf	sh	sb-att		ро	а	е	fid%
2023	.000	0-0	0	0	0	0	0	0	0	0	.000	0	0	0	0	.000	0	0	0-0		0	1	2	.333
TOTAL	.000	0-0	0	0	0	0	0	0	0	0	.000	0	0	0	0	.000	0	0	0-0		0	1	2	.333
Year	era	w-l	app	gs	cg	sho	sv	ip	h		er	bb	80	26	3b	hr		bf	bavg	wp	hbp	bk	sfa	sha
	2.20	1-0	9	1	0	0/1	0	16.1	12	7	4	7	15	1	0	3	7	73	.190	3	3	1	0	0
2023	2.20																							

2023 GAME-BY-GAME

				#26	Cad	en Sp	ivey	- 3 ga	ames	(All ş	game	s)									
Date Mar 11 Mar 24 Apr 18 Totals	Opponent at Georgia Tech-1 LOUISVILLE VALPARAISO	Pos p p *p 1gs	AB 0 0	R 0 0	H 0 0 0	RBI 0 0	2B 0 0 0	3B 0 0 0	HR 0 0	BB 0 0 0	SB 0 0 0	CS 0 0 0	HBP 0 0 0	SAC 0 0	SF 0 0 0	GDP 0 0	к 0 0	PO 0 0	A 1 0 1	E 0 1 2	Avg .000 .000 .000 .000
	pct000 • Slugging pct.	-	0	v	0	Ū	v	v	0	Ū	Ū	Ū	v	Ū	Ū		Ŭ	Ŭ		-	.000

#26 Caden Spivey - 9 appearances (All games)

Date Mar 11	Opponent at Georgia Tech-1	GS	IР 2.0	н 1	R 0	er 0	вв 0	so 2	2B 0	3B 0	HR 0	WР 1	вк 0	HBP 0	IBB 0	Score 2-15	W-L 0-0	Sv 0	ERA 0.00	NP 21
Mar 15	vs Saint Joseph's		1.0	1	0	0	0	2	0	0	0	0	0	0	0	10-9	0-0	0	0.00	15
Mar 18	at Wake Forest-2		3.0	2	1	1	0	2	0	0	1	0	0	0	0	3-12	0-0	0	1.50	42
Mar 24	LOUISVILLE		2.0	1	1	0	1	1	0	0	0	0	1	0	0	4-3	0-0	0	1.12	25
Mar 28	BUTLER		1.0	0	0	0	0	1	0	0	0	0	0	0	0	4-0	0-0	0	1.00	7
Apr 02	NORTH CAROLINA-1		2.0	1	1	1	2	3	0	0	1	0	0	1	0	2-5	0-0	0	1.64	43
Apr 08	at Pitt		1.1	2	- 1	1	2	1	0	0	0	0	0	0	0	5-9	0-0	0	2.19	37
Apr 14	at Clemson		2.0	1	0	0	0	2	0	0	0	1	0	2	0	10-4	1-0	0	1.88	-
Apr 18	VALPARAISO	*	2.0	3	3	1	2	1	1	0	1	1	0	0	0	7-3	1-0	0	2.20	43
Totals		1	16.1	12	7	4	7	15	1	0	3	3	- 1	3	0	47-60	1-0	0	2.20	-

#28 HUNTER RUSSELL

News & Notes



Freshman | INF Career Highs Hits: --Runs: --RBI: -

NOTRE DAME CAREER SUMMARY



#29 DAVID LALLY JR.



1

Freshman | RHP

IP: 1.0 (2/25/23 vs. UNCG) Strikeouts: 1 (2x MR 2/25/23 vs.

Career Highs

UNCG)

News & Notes • Made his first start against Saint Joseph's (3/15/23)

- Recognized this year as one of the top 100 freshmen in the country by Perfect Game

CAREER SUMMARY

Year	avg	gp-gs	ab	r	h	2b	3b	hr	rbi	ťb	sig%	bb	hbp	50	gdp	ob%	sf	sh	sb-att		ро	а	ė	fld%
2023	.000	0-0	0	0	0	0	0	0	0	0	.000	0	0	0	0	.000	0	0	0-0		0	3	0	1.000
TOTAL	.000	0-0	0	0	0	0	0	0	0	0	.000	0	0	0	0	.000	0	0	0-0		0	3	0	1.000
Year	era	w-l	app	gs	cg	sho	8V	ip	h		r er	bb	80	2b	3b	hr		bf	bavg	wp	hbp	bk	sfa	a sha
<u>Year</u> 2023	era 5.40		app 7								r <u>er</u> 38													

				-		0.01		-				~~						-		-	
te C	pponent	Pos	AB 0	R	н	RBI	2 <u>B</u>	3B	HR	BB	SB	cs	HBP	SAC	SF	GDP	ĸ	PO	A	E	Avg .000
	s Saint Joseph's	"p	0	0	0	0	ų,	0	0	U U	0	0	0	0	0	0	0	U U	4	Ŭ,	.000
	VESTERN MICHIGAN	*p	0	0	<u> </u>	0	0	0	<u> </u>	0	0	0	0	<u> </u>	<u> </u>	0	0	<u> </u>	1	<u> </u>	.000
otals		2gs	0	0	0	0	0	0	0	0	0	0	0	0	0	0	0	0	3	0	.000
n base pc	t000 · Slugging pct0	000																			

Labe	opponent				-	L 1 V					THIS		D IN	THE P		ocore			E DAY	111	
Feb 19	at Lipscomb		0.1	1	0	0	0	1	0	0	0	0	0	0	0	2-4	0-0	0	0.00	7	
Feb 25	at UNC Greensboro		1.0	1	3	3	- 5	1	0	0	0	0	0	0	0	0-12	0-0	0	20.25	41	
Mar 11	at Georgia Tech-1		1.0	1	1	1	1	1	1	0	0	0	0	0	0	2-15	0-0	0	15.43	20	
Mar 15 Mar 21	vs Saint Joseph's	•	2.2	2	1	1	1	1	1	0	0	0	2	0	0	10-9	0-0	0	9.00	43	
Mar 21	VALPARAISÓ	*	2.1	5	2	2	1	0	0	0	0	0	0	- 1	0	8-4	0-0	0	8.59	44	
Apr 04	NORTHWESTERN		3.0	4	0	0	1	3	1	0	0	0	0	1	0	12-0	0-0	0	6.10	57	
Apr 19	WESTERN MICHIGAN	*	3.0	5	1	1	1	4	1	0	0	1	0	1	0	2-1	0-0	0	5.40	63	
Totals		4	13.1	19	8	- 8	10	11	4	0	0	1	2	- 3	0	36-45	0-0	0	5.40	-	

#30 DM JEFFERSON



Career Highs Hits: 2 (3x, MR 23/15/22 vs. Valpo)

Runs: 2 (2/18/22 vs. MC) RBI: 3 (2/25/22 vs. MC)

Sophomore | OF

News & Notes

Set a career high with 3 RBI against Marist (2/25/22)

• Set career bests in hits (2), runs (2) and RBI (2) against Manhattan (2/18/22)

• Made his collegiate debut against Manhattan (2/18/22)

CAREER SUMMARY

Year	avg	gp-gs	ab	r	h	2b	3b	hr	rbi	tb	slg%	bb	hbp	S 0	gdp	ob%	sf	sh	sb-att	ро	а	е	fld%
2022	.220	22-9	41	7	9	0	0	0	8	9	.220	3	0	9	0	.273	0	0	2-2	0	0	0	.000
2022 2023 TOTAL	.243	28-23	70	9	17	3	0	0	6	20	.286	11	4	15	0	.372	1	1	6-7	26	0	2	.929
TOTAL	.234	50-32	111	16	26	3	0	0	14	29	.261	14	4	24	0	.338	1	1	8-9	26	0	2	.929

2023 GAME-BY-GAME

			;	#30	DM J	leffers	son -	28 g	ames	(All	game	es)									
Date Feb 17 Feb 24 Feb 25 Mar 03 Mar 04 Mar 05 Mar 10 Mar 11 Mar 15 Mar 19 Mar 24 Mar 26 Mar 28 Apr 02 Apr 04 Apr 04 Apr 04 Apr 07 Apr 08 Apr 11 Apr 14	Opponent at Lipscomb at UNC Greensboro at UNC Greensboro at UNC Greensboro at UAB at UAB at UAB at Georgia Tech at Georgia Tech-1 vs Saint Joseph's at Wake Forest-2 at Wake Forest-2 at Wake Forest-2 LOUISVILLE-1 LOUISVILLE-1 LOUISVILLE-1 LOUISVILLE-2 BUTLER NORTH CAROLINA-2 NORTH CAROLINA-2 NORTH WESTERN at Pitt at Pitt at Pitt at Pitt MICHIGAN STATE at Clemson	Pos ph *of *of of *of of *of of *dh *dh *dh *dh *dh *dh *of *of *of *of *of *of *of *of *of *of	AB014241332124130234234444	R0000001010110000001202	DM J H0001110000200001111000021113010	RBI 0 0 1 0 0 0 0 0 0 0 0 0 0 0 0 0 0 0 0	2B 0 0 1 0 0 0 0 0 0 0 0 0 0 0 0 0 0 0 0	3B 000000000000000000000000000000000000	ames HR 0 0 0 0 0 0 0 0 0 0 0 0 0 0 0 0 0 0	(All) BB 0 0 0 0 0 0 0 0 0 0 0 0 0	game SB 0 0 0 0 0 0 0 0 0 0 0 0 0 0 0 0 0 0	CS 000000000000000000000000000000000000	HBP 0 0 0 0 0 0 0 0 0 0 0 0 0 0 0 0 0 0 0	0 1 0 0 0 0 0	000000000000000000000000000000000000000	GDP 000000000000000000000000000000000000	K001011101000020001001112	P0 0 1 2 1 0 2 2 0 1 0 0 0 0 0 2 2 0 3 0 1 2 2 2	A0000000000000000000000000000000000000	E0000000010000000000000000000000000000	Avg .000 .286 .182 .167 .133 .220 .190 .174 .185 .210 .226 .212 .226 .212 .238 .244 .226 .238 .244 .286 .244 .286 .246
Apr 14 Apr 15 Apr 16 Apr 18 Apr 19 Totals	at Clemson at Clemson at Clemson VALPARAISO WESTERN MICHIGAN	*of *of *of <u>*of</u> 23gs	4 1 3 2 70	000009	0 1 0 1 0 17	000206	0 1 0 0 0 3	000000000000000000000000000000000000000	000000000000000000000000000000000000000	0 1 0 1 1	0 1 0 1 0 6	0000	1 0 0 1 4	0 0 0 0	0000	000000000000000000000000000000000000000	2 0 1 0 1 15	2 1 0 1 26	000000000000000000000000000000000000000	01000	.246 .250 .246 .250 .243 .243

On base pct. .372 . Slugging pct. .286



IP: 3.0 (2/26/23 vs. UNCG)

Career Highs

#32 MATT BEDFORD



Sophomore/RHP

News & Notes
Made his first career start at Saint Joseph's (3/14/23)

- Threw a career-high four strikeoutsim win over UNCG (2/26/23)
- Made his first career appearance against Michigan State (5/10/22)
- Strikeouts: 4 (2/26/23 vs. UNCG) Missed the 2021 season due to injury

CAREER SUMMARY

fear	avg	gp-gs	ab	r	h	2b	3b	hr	rbi	tb	sig%	bb	hbp	\$0	gdp	ob%	sf	sh	sb-att		ро	a		fld?
2022	.000	0-0	0	0	0	0	0	0	0	0	.000	0	0	0	0	.000	0	0	0-0		0	1	0	1.000
2023	.000	0-0	0	0	0	0	0	0	0	0	.000	0	0	0	0	.000	0	0	0-0		1	1	0	1.000
TOTAL	.000	0-0	0	0	0	0	0	0	0	0	.000	0	0	0	0	.000	0	0	0-0		1	2	0	1.000
fear	era	w-l	app	gs	cg	sho	sv	ip	h	r	er	bb	50	2b	3b	hr		ы	bavg	wp	hbp	bk	sfa	sh
2022	6.10	1-0	10	0	0	0/2	0	10.1	15	7	7	4	13	1	0	0	5	50	.341	3	2	0	0	(
1000	7.20	1-2	10	2	0	0/1	0	15.0	18	14	12	8	14	4	2	2	7	'4	.295	5	4	1	1	(
2023		2-2	20	2	0	0/3		DE 4	0.0	2.4	19	40	27			2	40		.314		~			6

2023 GAME-BY-GAME

				#32 I	Aatt B	edford	d - 2 ga	ames	(All g	james	5)									
Date Mar 18 Apr 11 Totals	Opponent at Wake Forest-2 MICHIGAN STATE	Pos *p p 1gs	AB 0 0	R 0 0		BI 28 0 (0 (0 (HR 0 0	BB 0 0	SB 0 0	cs 0 0	HBP 0 0	SAC 0 0	SF 0 0	GDP 0 0	к 0 0	PO 0 1	A 1 0	Е 0 0	Avg .000 .000 .000
On base	e pct000 • Slugging pct.	.000																		
	#32 Matt Bedford - 10 appearances (All games) ate Opponent GS IP H R ER BB SO 2B 3B HR WP BK HBP IBB Score W-L Sv ERA NP																			
Date Feb 18 Feb 26 Mar 03 Mar 10 Mar 14 Mar 18 Mar 26 Apr 04 Apr 11 <u>Apr 15</u> Totals	Opponent at Lipscomb at UNC Greensboro at UAB at Georgia Tech vs Saint Joseph's at Wake Forest-2 LOUISVILLE-2 NORTHWESTERN MICHIGAN STATE at Clemson	GS 2	2.0 3.0 2.0 1.0 1.0 2.0 0.1		ER 0 1 4 2 5 0 0 0 0 1 2	BB 1 0 1 2 2 0 0 2 8	\$0 2 4 1 2 1 3 0 0 0 1 1 4	2B 1 0 1 1 1 1 0 0 0 0 4	3B 0 1 0 1 0 0 0 0 0 0 0 0 2	HR 0 0 1 0 1 0 0 0 0 0 2	WP 0 1 2 0 1 1 0 0 0 5	BK 0 0 0 0 0 0 0 0 0 0 0 0 0	HBP 0 1 0 0 0 0 1 1 4	IBB 0 0 0 0 0 0 0 0 0 0 0	Score 8-4 7-2 4-7 6-3 3-12 1-2 12-0 6-7 <u>1-5</u> 55-46	W-0-0-1-1-1-1-1-1-1-1-1-1-1-1-1-1-1-1-1-	0 0 1 1 2 2 2 2 2 2	Sv 0 0 0 0 0 0 0 0 0 0	ERA 0.00 1.29 5.62 7.00 9.53 8.76 8.53 7.20 7.20	30 39 25 35 14

38

#33 RADEK BIRKHOLZ



Sophomore | RHP

Career Highs IP: 4.0 (4/29/22 vs. BC) Strikeouts: 7 (4/29/22 vs. BC) • Set a career high with 4.0 innings pitched and 7 strikeouts against Boston College (4/29/22)

- Made his collegiate debut against Monmouth (2/26/22~1)
- 2021 Gatorade Colorado Player of the Year

News & Notes

CAREER SUMMARY

Year	avg	gp-gs	ab	r	h	2b	3b	hr	rbi	tb s	ilg%	bb	hbp	80	gdp	ob%	sf	sh	sb-att		ро	а	e	fld%
2022	.000	0-0	0	0	0	0	0	0	0	0.	000	0	0	0	0	.000	0	0	0-0		1	1	0	1.000
2023	.000	0-0	0	0	0	0	0	0	0	0.	000	0	0	0	0	.000	0	0	0-0		4	0	0	1.000
TOTAL	.000	0-0	0	0	0	0	0	0	0	0	000	0	0	0	0	.000	0	0	0-0		5	1	0	1.000
Year	era	w-l	app	gs	cg	sho	sv	ip	h	,	er	bb	50	2b	3b	hr		Ы	bavg	wp	hbp	bk	sf	sha
2022	4.98	1-0	21	1	0	0/0	0	21.2	24	16	12	14	29	6	0	2	10	5	.282	0	3	0	2	1
	C 40	0.3	11	4	0	0/0	0	26.1	29	23	19	13	22	9	0	2	13	0	.269	4	7	0	2	0
2023	6.49	0-0																						

Date Feb 18 Feb 24 Apr 06 Apr 16 Totals	Opponent at Lipscomb at UNC Greensboro at Pitt at Clemson	Pos *p p p 2gs	AB 0 0 0 0)	0		B 3E 0 (0 (0 (0 (0 (BB 0 0 0 0	SB 0 0 0 0	CS 0 0 0 0	HBP 0 0 0 0	SAC 0 0 0 0	SF 0 0 0 0	GDP 0 0 0 0	к ро 0 1 0 1 0 1 0 1 0 4	A 0 0 0 0	E00000	Avg .000 .000 .000 .000
Un base	pct000 • Slugging pct.	.000	#3	3 Ra	idek	Birkl	holz -	· 11 ap	opeara	nces	(All g	games	s)							
Date Feb 18 Feb 24 Mar 05 Mar 15 Mar 16 Mar 31 Apr 06 Apr 11 Apr 16 Totals	Opponent at Lipscomb at UNC Greensboro at UAB at Georgia Tech-1 vs Saint Joseph's at Wake Forest-2 LOUISVILLE-2 NORTH CAROLINA at Pitt MICHIGAN STATE at Clemson	GS. * *	IP 3.0 3.0 1.1 2.0 2.0 2.2 2.1 2.1 2.2 26.1	H12343212344 29	R30253310213 23	ER 3025301021219	BB 1222300 122000 13	SO 52122201313 2222	2B 1 0 2 0 1 1 0 0 1 1 2 9	38 0 0 0 0 0 0 0 0 0 0 0	HR 0 0 0 0 1 0 0 0 0 0 0 1 0 2	WP 00 00 01 10 00 02 4	BK 000000000000000000000000000000000000	HBP 2000000000000000000000000000000000000	IBB 0 0 0 0 0 0 0 0 0 0 0 0 0 0 0	Score 8-4 2-5 2-15 10-9 3-12 1-2 8-10 10-8 6-7 4-6 60-83	W-L 0-0 0-0 0-1 0-1 0-2 0-2 0-2 0-2 0-2 0-3	Sv 000000000000000000000000000000000000	ERA 9.00 4.50 5.00 8.71 9.49 8.16 7.71 6.63 6.75 6.46 6.49 6.49	NP 519 12 44 20 34 420 34 52 35

Graduate Student | C

Career Highs

Canyon)

#34 VINNY MARTINEZ



News & Notes

• Finished with two home runs in the win over Valparaiso on 4/18/23

- Recorded his first home run of the season against Georgia Tech (3/11/23)
- Graduate transfer from Stanford

RBI: 6 (4/10/22 vs Arizona State)

Hits: 4 (9x MR 5/15/22 vs Utah)

Runs: 2 (3x 4/22/22 vs Grand

CAREER SUMMARY (NOTRE DAME)

Year	avg	gp-gs	ab	r	h	2b	3b	hr	rbi	ťb	sig%	bb	hbp	80	gdp	ob%	sf	sh	sb-att	ро	a	8	fid%
2023	.211	23-23	71	12	15	3	0	6	19	36	.507	11	1	27	0	.325	0	1	0-0	73	5	0	1.000
TOTAL	.211	23-23	71	12	15	3	0	6	19	36	.507	11	1	27	0	.325	0	1	0-0	73	5	0	1.000

2023 GAME-BY-GAME

			ŧ	34 \	/inny	Mart	inez ·	23 g	jame	s (All	gam	es)									
Date	Opponent	Pos	AB 2	R	H	RBI	2B	3B 0	HR	BB	SB	cs	HBP	SAC	SF	GDP	к 2	PO 9	A	E	Avg
Feb 17	at Lipscomb	*c	4	ő	4	0	Ŷ	0	0		0	0	0	0	0	0	4	3		Ň	.000
Feb 24	at UNC Greensboro	°C	4	9	1	1		N N	U U	U U	U U	0	0 0	U U	0	U N	4	3	U U	N.	.167
Feb 26	at UNC Greensboro	*dh	4		ų	N N	No.	N N	N.	0	N.	0	N N	N N	0	N N	4	N N	U U	N.	.100
Mar 03	at UAB	*dh	3	0	1	0	0	0	U N	0	0	0	0	0	0	0	1	0	0	N.	.154
Mar 04	at UAB	°C	2	1	U U	1	Ŭ,	U U	U U	ů.	U U	U U	U U	1	0 0	U U	U U	9	1	Ň	.125
Mar 05	at UAB	*dh	2	0	0	0	0	0	0	0	0	0	0	0	0	0	2	0	0	Ŭ,	.105
Mar 11	at Georgia Tech-2 vs Saint Joseph's	*c	5	1	1	1	Ŭ,	0	1	1	U U	0	U U	0	0	0 0	2	10	0	Ŭ,	.125
Mar 14	vs Saint Joseph's	*c	2	0	0	0	0	0	0	1	0	0	0	0	0	0	0	4	0	0	.115
Mar 18	at Wake Forest-2	*c	2	0	0	Q	0	0	0 0	0	0	0	0	0	0	0 0	2	4	Q	Q	.107
Mar 26	LOUISVILLE-2	*c	3	0	22	Ŏ	0	0	0	0	0	0	0	0	Ŏ	Ő	0		3	0	.097
Mar 31	NORTH CAROLINA	*c	3	2	2	3 2 2	0	0	1	1	0	0	0	0	0	Ő	1	6	Q	Q	.147
Apr 02	NORTH CAROLINA-1	*dh	3	1	2	2	0	0	1	0	0	0	0	0	0	0	1	0	0	0	.189
Apr 02	NORTH CAROLINA-2	*c	4	2	1	2	0	0	1	Q	Q	Q	0	0	0	0	1	11	0	Q	.195
Apr 04	NORTHWESTERN	*dh	4	0	1	3	1	0	0	0	0	0	0	0	0	0	1	0	0	0	.200
Apr 06	at Pitt	*dh	3	1	1	2	0	0	0	1	0	0	0	0	0	0	2	0	0	0	.208
Apr 07	at Pitt	*dh	4	0	0	0	0	0	0	0	0	0	0	Ő	0	0	2	0	Ő	0	.192
Apr 08	at Pitt	*dh	1	0	0	0	0	0	0	2	0	0	0	0	0	0	0	0	0	0	.189
Apr 11	MICHIGAN STATE	*dh	3	0	0	2	0	0	0	1	0	0	0	0	0	0	1	0	0	0	.179
Apr 14	at Clemson	*dh	5	0	1	2	1	0	0	0	0	0	0	0	0	0	3	0		0	.180
Apr 15	at Clemson	*dh	3	0	0	0	0	0	0	0	0	0	0	0	0	0	1	0	0	0	.172
Apr 16	at Clemson	*dh	1	0	0		0	0	0	1	0	0	1	0	0	0	1	0	0	0	.169
Apr 18	VALPARAISO	*c	4	3	- 3	2	0	0	2	0	0	0	0	0	0	0	0	7	0	0	.203
Apr 19	WESTERN MICHIGAN	*dh	2	0	1	0	0	0	0	2	0	0	0	0	0	0	0	0	0	0	.211
otals		23gs	71	12	15	19	3	0	6	11	0	0	1	1	0	0	27	73	5	0	.211

On base pct. .325 . Slugging pct. .507



Sophomore | RHP Career Highs IP: --ERA: --Strikeouts: --

#36 ZACH KEMPE

News & Notes

CAREER SUMMARY



#38 XAVIER HIRSCH


News & Notes




Freshman RHP

Career Highs IP: Strikeouts:

NOTRE DAME CAREER SUMMARY








Sophomore | RHP

Career Highs IP: --Strikeouts: --

#40 AIDAN KRUPP

News & Notes

CAREER SUMMARY



#41 JACKSON DENNIES



Junior | RHP

News & Notes

• Threw a career-high sieven strikeouts against No. 13 North Carolina (4/2/23)

Career Highs IP: 4.2 (4/2/23 vs. UNC) Strikeouts: 7 (4/2/23 vs. UNC)

CAREER SUMMARY

Year	avg	gp-gs	ab	r	,	1 2b	3b	hr	rbi	tb	sig%	bb	hbp	94	0 9	dp	ob%	sf	sh	sb-att		ро	8	e	fid%
2022	.000	0-0	0	0	() 0	0	0	0	0	.000	0	0	(3	0	.000	0	0	0-0		1	1	0	1.000
2023	.000	0-0	0	0	0) ()	0	0	0	0	.000	0	0		0	0	.000.	0	0	0-0		3	5	0	1.000
TOTAL	.000	0-0	0	0	0) 0	0	0	0	0	.000	0	0	(0	0	.000	0	0	0-0		4	6	0	1.000
Year	era	w-l	app	gs	cg	sho	sγ	ip	h		r e	r b	b s	0	2b	3b	hr		bf	bavg	wp	hbp	bk	sfa	a sha
2021	15.00	0-0	3	0	0	0/0	0	3.0	7		5	5	2	2	1	1	0		16	.500	0	0	0	0) ()
2022	6.35	1-1	20	0	0	0/0	0	17.0	18	1	4 1	2 1	1 2	0	5	0	1	1	82	.277	2	2	1	4	0
2023	2.80	0-2	10	10	0	0/1	0	35.1	24	1	2 1	1 1	3 3	8	4	1	2	1	53	.188	0	10	0	1	1
TOTAL	4.55	1-3	33	10	0	0/1	0	55.1	49	3	1 2	82	66	0	10	2	3	2	51	.237	2	12	1	5	i 1

2023 GAME-BY-GAME

#41 Jackson Dennies - 10 appearances (All games)

Date	Opponent	GŞ	∎P 3.0	Н	R	ER	BB	50	2B	3B	HR	WP	BK	HBP	IBB	Score 2-4	W-L 0-0	Sv	ERA 0.00	NP
Feb 19 Feb 25	at Lipscomb at UNC Greensboro	*	2.0	2	2	2	0	2	2	Ň	0	Ň	0	2	0	0-12	0-0	Ň	3.60	60 36
Mar 03	at UAB	*	3.0	ő	ŏ	ó	3	ó	ő	ŏ	ŏ	ŏ	ŏ	ó	ŏ	7-2	0-1	ŏ	2.25	55
Mar 11	at Georgia Tech-2	*	2.2	2	3	3	3	3	0	0	1	0	0	1	0	17-4	0-1	0	4.22	71
Mar 18	at Wake Forest-1	*	3.2	- 5	2	2	1	3	0	1	1	0	0	1	0	1-4	0-2	0	4.40	50
Mar 24	LOUISVILLE	*	3.2	3	2	2	2	4	0	0	0	0	0	0	0	4-3	0-2	0	4.50	72
Mar 28	BUTLER	*	4.0	0	0	0	0	6	0	0	0	0	0	0	0	4-0	0-2	0	3.68	44
Apr 02	NORTH CAROLINA-2	*	4.2	2	0	0	0	7	1	0	0	0	0	2	0	9-1	0-2	0	3.04	65
Apr 07	at Pitt	*	4.2	1	0	0	3	6	0	0	0	0	0	2	0	11-2	0-2	0	2.59	72
Apr 14 Totals	at Clemson	*	4.0	6	2	2	1	2	0	0	0	0	0	1	0	10-4	0-2	0	2.80	-
Totals		10	35.1	24	12	11	13	38	4	1	2	0	0	10	0	65-36	0-2	0	2.80	-

Graduate Student | OF

Hits: 4 (2/18/22 vs. MC)

Runs: 4 (4/11/23 vs. GT)

HR: 2 (2/18/22 vs. MC) RBI: 5 (2x, MR 3/8/22 at EU)

Career Highs

#42 BROOKS COETZEE



News & Notes

- Hit his first home run of the season in the win over Louisville (3/26/23)
- Second on the team for homeruns (12) last season
- Tied a career high with 5 RBI against Elon (3/8/22)
- Set a career high with 2 home runs and 4 hits against Manhattan (2/18/22)

CAREER SUMMARY

ear	avg	gp-gs	ab	r	h	2b	3b	hr	rbi	tb	sig%	bb	hbp	80	gdp	ob%	sf	sh	sb-att	ро	8	e	fid5
019	.217	20-13	46	5	10	2	0	0	4	12	.261	3	3	12	0	.308	0	1	0-0	20	0	2	.909
020	.316	6-6	19	5	6	1	0	0	3	7	.368	5	3	6	0	.519	0	0	2-2	10	0	0	1.00
021	.274	44-37	146	25	40	8	1	6	29	68	.466	9	6	38	3	.337	2	1	11-13	73	3	1	.98
022	.266	57-57	218	41	58	8	0	11	42	99	.454	16	16	42	3	.354	4	0	6-10	69	3	0	1.00
023	.259	34-33	108	24	28	5	1	1	15	38	.352	11	24	24	0	.441	0	3	9-12	45	1	1	.97
OTAL	.264	161-146	537	100	142	24	2	18	93	224	.417	44	52	122	6	.372	6	5	28-37	217	7	4	.98

2023 GAME-BY-GAME

			#	42 B	rook	s Coe	etzee	- 34	game	s (All	l gan	ies)									
Date Feb 17 Feb 18 Feb 24 Feb 25 Feb 26 Mar 03 Mar 04 Mar 10 Mar 11	Opponent at Lipscomb at Lipscomb at UNC Greensboro at UNC Greensboro at UNC Greensboro at UNC Greensboro at UAB at UAB at UAB at UAB	Pos *of *of *of *of *of *of *of *of	#4 AB 32 35 24 53 33 3	42 B 0 2 0 0 0 0 2 1 0 1 0	1 0 0 1 0 3 2 1 0	RBI 0 1 0 1 0 1 2 0 0 0	2B 0 0 0 0 0 0 0 0 0 0 0 0 0 0 0 0 0 0 0	- 34 3B 0 0 0 0 0 0 0 0 0 0 0 0 0 0 0 0 0 0	game HR 0 0 0 0 0 0 0 0 0 0	BB 1 0 0 1 0 0 0 0 0 0	SB 0 0 0 0 0 0 0 0 0 0 0 0 0 0 0 0 0 0 0		HBP 0 1 0 1 0 0 2 1 0 0 2 0 1 0 0 2 0 0 2 0 0 0 0 0 0 0 0 0 0 0 0 0	SAC 0 0 0 0 0 0 0 0 0	000000000000000000000000000000000000000	GDP 0 0 0 0 0 0 0 0 0 0	K11030101110	PO 1 1 0 1 2 1 2 0 1 0	A 0 0 0 0 0 0 0 0 0 0 0 0 0 0 0 0 0 0 0	E0000000000000000000000000000000000000	Avg .333 .200 .125 .154 .133 .292 .296 .267 .273 .257
Mar 11 Mar 14 Mar 14 Mar 15 Mar 18 Mar 18 Mar 19 Mar 21 Mar 24 Mar 26 Mar 28 Mar 31	at Georgia Tech-1 at Georgia Tech-2 vs Saint Joseph's vs Saint Joseph's at Wake Forest-1 at Wake Forest-2 at Wake Forest VALPARAISO LOUISVILLE LOUISVILLE-1 LOUISVILLE-1 LOUISVILLE-2 BUTLER NORTH CAROLINA	*of *of *of *of *of *of *of *of *of *of	24223244333334	0402001001001	0201002002011	0001001000	010000100000000000000000000000000000000	000000000000000000000000000000000000000	000000000000000000000000000000000000000	1110010001000	000000011020	000000000000000000000000000000000000000	0114100100010	000000000000000000000000000000000000000	000000000000000000000000000000000000000	000000000000000000000000000000000000000	0000212101101	022411112111	000000000000000000000000000000000000000	000000000000000000000000000000000000000	.257 282 .268 .279 .261 .250 .250 .250 .237 .258 .246 .250 .250
Apr 02 Apr 02 Apr 04 Apr 06 Apr 07 Apr 07 Apr 10 Apr 11 Apr 14 Apr 16 <u>Apr 19</u> Totals	NORTH CAROLINA-1 NORTH CAROLINA-2 NORTHWESTERN at Pitt at Pitt MICHIGAN STATE at Clemson at Clemson at Clemson WESTERN MICHIGAN	*of *of *of *of *of *of *of *of *of *of	+341 3554 5330 108	1 1 1 0 0 1 1 0 1 24	1 0 0 2 0 1 3 0 2 0 2 0 2 0 2 8	011000301015	000000000000000000000000000000000000000	000000000000000000000000000000000000000	000000000000000000000000000000000000000	1 0 1 1 0 0 0 0 0 0 0 0 1	0101001009	000000000000000000000000000000000000000	0 1 1 0 0 0 1 0 1 0 1 0 1 2 4	0010000103	000000000000000000000000000000000000000	000000000000000000000000000000000000000	01010111100024	10212303230 45		000000000000000000000000000000000000000	253 .253 .250 .241 .250 .237 .237 .237 .255 .248 .259 .259 .259

On base pct. .441 . Slugging pct. .352



#43 WILL MERCER



Graduate Student | LHP

Career Highs IP: 7.0 (6/5/21 vs. UC) Strikeouts: 5 (3x, MR 4/6/23 at

Pitt)

News & Notes

Threw five strikeouts at Pitt (4/6/23)

CAREER SUMMARY

Year	avg	gp-gs	ab	r	h	2b	Зb	hr	rbi	tb	sig%	bb	hbp	50	gdp	ob%	sf	sh	sb-att		ро	а	e	fid%
2020	.000	0-0	0	0	0	0	0	0	0	0	.000	0	0	0	0	.000	0	0	0-0		1	0	0	1.000
2021	.000	0-0	0	0	0	0	0	0	0	0	.000	0	0	0	0	.000	0	0	0-0		2	6	0	1.000
2022	.000	0-0	0	0	0	0	0	0	0	0	.000	0	0	0	0	.000	0	0	0-0		0	3	0	1.000
2023	.000	0-0	0	0	0	0	0	0	0	0	.000	0	0	0	0	.000	0	0	0-0		0	3	1	.750
TOTAL	.000	0-0	0	0	0	0	0	0	0	0	.000	0	0	0	0	.000	0	0	0-0		3	12	1	.938
Year	era	w-l	app	gs	cg	sho	s٧	ip	h		r ər	r bk	50	28	o 3b	hr		bf	bavg	wp	hbp	bk	sfa	sha
2020	7.94	0-0	2	2	0	0/0	0	5.2	5		5 5	i 1	6	1	0	0	2	6	.238	0	4	0	0	0
2021	4.92	4-3	18	11	0	0/2	2	56.2	63	3	3 31	19	44	7	7 O	6	25	1	.278	0	3	1	1	1
2022	4.95	2-1	12	3	0	0/1	1	20.0	21	1	1 11	8	20	4	1 0	2	8	6	.284	2	2	0	1	1
2023	3.93	2-0	10	0	0	0/0	2	18.1	15		98	10	21	1	0	1	8	0	.221	1	1	0	0	1
TOTAL	4.92	8-4	42	16	0	0/3	5	100.2	104	5	8 55	38	91	13	3 0	9	44	3	.267	3	10	1	2	3

2023 GAME-BY-GAME

Date Mar 04	Opponent at UAB	Pos p	AB	0	H Q	RBI 0	28	0 (HR 0	0	SB 0	0	0	0	0	GDP 0	ĸ	PO	A 1	E 1	Avg.
Apr 02 Apr 11 Totals	NORTH CAROLINA-1 MICHIGAN STATE	p D Ogs	0	0	0	0	(0	0	0	0	0	0	0	0	0	0	1	0	.000.
	pct000 • Slugging pct.		0		0	0	,	, ,	U	0	0	U	0	0	0	U	0	0	3		.000
JII Dase	per	.000																			
			1	#43 W	ill M	erce	r - 10) appe	aran	ces (/	All ga	mes)									
Date Feb 19 Feb 26 Mar 04 Mar 11 Mar 19 Mar 26 Apr 02 Apr 06 Apr 10 Apr 16 Totals	Opponent at Lipscomb at UNC Greensboro at UAB at Georgia Tech-2 at Wake Forest LOUISVILLE-1 NORTH CAROLINA-1 at Pitt MICHIGAN STATE at Clemson	GS 0	P 2.0 1.1 2.1 1.2 2.0 1.2 2.0 2.2 1.1 18.1	H 1223 0 1 0 1 4 1 5	R00031001211099	ER 003100211108	BB 1 0 1 0 2 3 1 2 0 10	SO 4 33 1 3 1 5 0 0 21	2B 0 0 0 0 0 0 0 0 0 0 0 1 1	3B 0 0 0 0 0 0 0 0 0 0 0 0 0 0	HR 0 0 0 0 0 0 0 0 0 0 0 0 0 0 0 0 0 0 0	WP 0 0 0 0 0 0 0 0 0 0 0 0 0	BK 0 0 0 0 0 0 0 0 0 0 0 0 0 0	HBP 0 0 0 0 0 0 0 0 0 0 1 0 0 0	IBB 0 0 0 0 0 0 0 0 0 0 0 0 0 0	Score 2-4 7-4 7-3 17-4 3-1 5-4 2-5 10-8 6-7 4-6 63-46	0111122	¥L)000000000000000000000000000000000000	\$v 00000122222222222222222222222222222222	ERA 0.00 4.76 5.14 4.15 3.38 4.38 4.38 4.40 4.24 3.93 3.93	N 32223311444554

46

Graduate Student | RHP

IP: 9 (5/13/22 vs Saint Joseph's)

Strikeouts: 14 (2/26/22 vs Bryant)

Career Highs

#44 BLAKE HELY



News & Notes

Graduate transfer from Davidson

- Atlantic 10 Pitcher of the Year (2022)
- Atlantic 10 First Team (2022)
 - ABCA All-Atlantic Region Team (2022)

• Held opponents to a .207 batting average, led the A-10 with 6.86 hits allowed per nine innings and was second in the league with 97 strikeouts

CAREER SUMMARY (NOTRE DAME)

Year	avg	gp-gs	ab	r	h	2b	3Ь	hr	rbi	tb :	sig%	bb	hbp	50	gdp	ob%	sf	sh	sb-att		ро	а	е	fid%
2023	.000	0-0	0	0	0	0	0	0	0	0	000	0	0	0	0	.000	0	0	0-0		4	4	0	1.000
TOTAL	.000	0-0	0	0	0	0	0	0	0	0	000	0	0	0	0	.000	0	0	0-0		4	4	0	1.000
Year	era	w-I	app	qs	cg	sho	sv	ip	h	r	er	bb	50	2b	3b	hr		ы	bavg	wp	hbp	bk	sfa	sha
<u>Year</u> 2023	era 5.26		<u>арр</u> 11	gs 9	cg 0	sho 0/0	з ү 0	ip 39.1				<u>ьь</u> 20		2b 14		hr 5			bavg .245	wp 3			sta 1	sha 1

	_	_		_	_															_	
ate	Opponent	Pos	A	B		H RI			HR	BB	SB	CS	HBP	SAC		GDP	ĸ	PO	A	E	Avg .000
eb 17	at Lipscomb	*p *p *p		0	0	0 0	0	0 0	0	Q	0	0	0	0	0	0	0	1	0	Q	.000
eb 26	at UNC Greensboro	p		0	0 0	0	0	0 0	0	0	0	0	0	0	0	0	0	1	0	0	.000
lar 04	at UAB	p		0	0 0	0 0	ų į	Õ Õ		Ő	Ó	Ŭ,	0	0	Ő	Ő	Q	0	1	Ő	.000
Aar 10	at Georgia Tech	-		0	0 0	0	0	0 0 0 0	0	0	0	0	0	0	0	0	0	0	1	0	.000
/lar 14	vs Saint Joseph's	р		0	0	0	0	0 0			0	0	0	0				0	1	0	.000
lar 19	at Wake Forest	р			0		0	0 0	0	0	0	0	0	0	0	0	0	2	0	0	.000
<u>/ar 26</u>	LOUISVILLE-2	*p		0	0	0	0	<u>0 0</u>	0	0	0	0	0	0	0	0	0	0	_1_	0	.000
otals		5gs		0	0	0	0	0 0	0	0	0	0	0	0	0	0	0	- 4	4	0	.000
	pct000 • Slugging pct							1 appe													
			IP											нвр	IBB	Score	v	6 L	Sv	ERA	NP
Date	Opponent	GŞ	IP 3.0	н	R	ER	BB	1 appe so 1	aranc 2B 1	3B	ll gar HR 1	WP	вк	нвр	IBB 0	Score 4-5		/-L	Sv 0	ERA 9.00	
ate eb 17	Opponent at Lipscomb	G5	IP 3.0 3.2	н	R	ER 3			2B 1	3B 0		WP	вк 0		0	Score 4-5 7-4	0	-1	0	9.00	65
eb 17	Opponent at Lipscomb at UNC Greensboro	G5	IP 3.0 3.2 3.2	н	R 330	ER 3	BB 3 1			3B		WIP 0 0	вк 0 0			4-5	0			9.00) 65) 73
ate eb 17 eb 26 far 04	Opponent at Lipscomb at UNC Greensboro at UAB	G5	3.0 3.2 3.2		R 330	ER 3 3	BB 3	50 1 1 4 0	2B 1 0 1	3B 0 0 0	HR 1 0 0	WIP 0 0	вк 0 0		0	4-5 7-4 7-3	0	i-1 i-1	0	9.00 8.10 5.23) 65) 73) 63
eb 17 eb 26 Aar 04 Aar 10 Aar 14	Opponent at Lipscomb at UNC Greensboro at UAB at Georgia Tech	GŞ ,	3.0 3.2 3.2 2.1 4.0	н	R	ER 3	BB 3 1	50 1 4 0 3	2B 1	3B 0 0 0 0 0	HR 1 0 0	WP 000000000000000000000000000000000000	вк 0 0	0 1 0 1	0	4-5 7-4	00000	-1 -1 -1	0	9.00 8.10 5.23 5.68 4.32	65 73 63 50 50 43
Date Teb 17 Teb 26 Mar 04 Mar 10 Mar 14	Opponent at Lipscomb at UNC Greensboro at UAB at Georgia Tech vs Saint Joseph's	GŞ ,	3.0 3.2 3.2 2.1 4.0 1.2	H 42 34 1	R 330	ER 33020	BB 3 1	SO 1 4 0 3 3	2B 1 0 1	3B 0 0 0 0 0	HR 1 0 0	WP 000000000000000000000000000000000000	вк 0 0 0	0 1 0 1 0 0 0	0000	4-5 7-4 7-3 4-7	0000	-1 -1 -1 -1	0 0 0	9.00 8.10 5.23 5.68 4.32	65 73 63 50 50 43
ate eb 17 eb 26 far 04 far 10 far 14 far 19	Opponent at Lipscomb at UNC Greensboro at UAB at Georgia Tech vs Saint Joseph's at Wake Forest LOUISVILLE-2	GŞ ,	3.0 3.2 3.2 2.1 4.0 1.2 4.0	H 4234 124	R 330	ER 3 3 0 2	BB 3 1	SO 1 4 0 3 3	2B 1 0 1 2 1 1 2	3B 0 0 0 0	HR 1 0 0	WP 000000000000000000000000000000000000	ВК 0 0 0 0	0101000	000000000000000000000000000000000000000	4-5 7-4 7-3 4-7 6-3	0000	-1 -1 -1 -1	0 0 0 0	9.00 8.10 5.23 5.68 4.32 3.93	0 65 0 73 63 50 2 43 50 2 43 50 2 43 50 2 43 50 2 43 50 50 2 43 50 50 50 50 50 50 50 50 50 50 50 50 50
ate eb 17 eb 26 lar 04 lar 10 lar 14 lar 19 lar 26 lar 31	Opponent at Lipscomb at UNC Greensboro at UAB at Georgia Tech vs Saint Joseph's at Wake Forest	GŞ ,	3.0 3.2 3.2 4.0 1.2 4.0 5.0	H 4234 124	R 33020 114	ER 3 0 2 0 0 1 4	BB 3 1	SO 1 4 0 3 6	2B 1 0 1 2 1 1 2	3B 0 0 0 0 0	HR 1 0 0	WP 000200001	BK 0 0 0 0 0 0 0	0101000	00000	4-5 7-4 7-3 4-7 6-3 3-1	0 0 0 1 1 1			9.00 8.10 5.23 5.68 4.32 3.93 3.63 4.28	0 65 0 73 63 50 2 43 50 2 43 50 2 43 50 2 43 50 2 43 50 2 43 50 2 43 50 2 86 50 50 50 50 50 50 50 50 50 50 50 50 50
ate eb 17 eb 26 far 04 far 10 far 19 far 19 far 26 far 31 spr 06	Opponent at Lipscomb at UNC Greensboro at UAB at Georgia Tech vs Saint Joseph's at Wake Forest LOUISVILLE-2 NORTH CAROLINA at Pitt	GŞ * *	3.0 3.2 3.2 4.0 4.0 5.0 4.0	H423412425	R 330201143	ER 33020	BB 3 1 3 1 1 1 1 4	SO 1 4 0 3 6 6 5	2B 1 1 2 1 1 2 2 2	3B 0 0 0 0 0 0 0 0	HR 1 1 0 0 0 0 0 0 0 1	WP 0 0 0 0 0 0 0 0 0 0 0 0 0 0 0 0 0 0 0	BK 0 0 0 0 0 0 0 0	0 1 0 1 0 0 0	000000000000000000000000000000000000000	4-5 7-4 7-3 4-7 6-3 3-1 1-2 8-10 10-8	0 0 0 1 1 1	-1 -1 -1 -1 -1	000000000000000000000000000000000000000	9.00 8.10 5.23 5.68 4.32 3.63 3.63 4.28 4.60	0 65 0 73 3 63 3 50 2 43 3 34 5 69 5 86 0 71
Date Teb 17 Teb 26 Mar 04 Mar 10 Mar 10 Mar 10 Mar 10 Mar 31 Mar 31 Mar 31 Mar 31 Mar 31 Mar 31	Opponent at Lipscomb at UNC Greensboro at UAB at Georgia Tech vs Saint Joseph's at Wake Forest LOUISVILLE-2 NORTH CAROLINA at Pitt MICHIGAN STATE	GŞ * *	3.0 3.2 3.2 4.0 1.2 4.0 5.0	H423412425	R 33020 114	ER 3 0 2 0 0 1 4	BB 3 1	SO 1 4 0 3 6 6 5	2B 1 0 1 2 1 1 2	3B 0 0 0 0 0 0 0 0	HR 1 1 0 0 0 0 0 0 0 1	WP 00020001	BK 0 0 0 0 0 0 0	0101000	000000000000000000000000000000000000000	4-5 7-4 7-3 4-7 6-3 3-1 1-2 8-10	0 0 0 1 1 1 1			9.00 8.10 5.23 5.68 4.32 3.93 3.63 4.28 4.60 5.09	0 65 0 73 63 63 50 8 50 8 50 8 50 8 50 8 50 8 50 8 50 8
Date Teb 17 Teb 26 Mar 04 Mar 10 Mar 14 Mar 19 Mar 26 Mar 31	Opponent at Lipscomb at UNC Greensboro at UAB at Georgia Tech vs Saint Joseph's at Wake Forest LOUISVILLE-2 NORTH CAROLINA at Pitt	GŞ * *	3.0 3.2 3.2 4.0 4.0 5.0 4.0	H 4234 124	R 330201143	ER 3 0 2 0 0 1 4	BB 3 1 3 1 1 1 1 4	SO 1 4 0 3 6	2B 1 1 2 1 1 2 2 2	3B 0 0 0 0 0 0 0 0	HR 1 0 0 0 0 0	WP 0 0 0 0 0 0 0 0 0 0 0 0 0 0 0 0 0 0 0	BK 0 0 0 0 0 0 0 0	010100020	000000000000000000000000000000000000000	4-5 7-4 7-3 4-7 6-3 3-1 1-2 8-10 10-8	0000			9.00 8.10 5.23 5.68 4.32 3.93 3.63 4.28	0 65 0 73 63 63 50 8 50 8 50 8 50 8 50 8 50 8 50 8 50 8

#45 JUSTIN MOORE



Graduate Student | RHP

News & Notes

Graduate transfer from Stanford

Career Highs IP: 3 (2/19/22 vs Cal St. Fullerton) Strikeouts: 3 (4/5/22 vs St. Mary's (CA))

CAREER SUMMARY (NOTRE DAME)

Year	avg	gp-gs	ab	r	h	2b	3b	hr	bi	tb	sig%	bb	hbp	80	gdp	ob%	sf	sh	sb-att		ро	8	е	fld%
2023	.000	0-0	0	0	0	0	0	0	0	0	.000	0	0	0	0	.000	0	0	0-0		1	0	0	1.000
TOTAL	.000	0-0	0	0	0	0	0	0	0	0	.000	0	0	0	0	.000	0	0	0-0		1	0	0	1.000
Year	era	w-l	app	gs	cg	sho	sv	ip	h	r	er	bb	80	2b	3b	hr		bf	bavg	wp	hbp	bk	sfa	sha
<u>Year</u> 2023	era 2.00		app 7				sv O				er 2										hbp 2			

Date Mar 10	Opponent at Georgia Tech	Pos	AB 0	R 0	H R 0	BI 2	2 B 3B 0 0	HR 0	BB 0	SB 0	cs	нвр 0	SAC	SF 0	GDP	к ро 0 1	A 0	E 0	Avg .000 .000
Totals	at oborgia room	0gs	ŏ		ŏ	ŏ	ŏŏ		ŏ	Ŏ	Ŏ	ŏ	Ŏ	ŏ	ŏ	Ŭ 1	Ŏ	ŏ	.000
On base	pct000 · Slugging pct	000																	
			+	45 Ju	stin Ma	ore -	7 app	aran	ces (All aa	mes)								
Date	Opponent	GS	IP "	ни		BB	so	2B	3B	HR	WP		нвр	IBB	Score	W-L	Sv	ERA	NP
Feb 25 Mar 10	at UNC Greensboro at Georgia Tech		2.0	1	1 0	1	1	0	0	0	0	0	2 0 0	0	0-12	0-0 0-0	0	0.00	29 20 10
Mar 15 Apr 04	vs Saint Joseph's NORTHWESTERN		2.0 1.0 0.0 1.0 0.1	0 0		2200	0	0	Ŏ	0	0	0	ŏ	0	10-9 12-0	0-0 0-0	0	6.00 4.50	10 15
Apr 11	MICHIGAN STATE		0.1	0 0	ŏŏ	ŏ	1	0	0	0	0	0	0	0	6-7	0-0	0	4.15	4
Apr 15 Apr 19	at Clemson WESTERN MICHIGAN		2.2	0 0		2	3	0	0	0	0	0	0	0	1-5 2-1	0-0	0	2.57 2.00 2.00	32
Totals		0	9.0	5 .	5 2	9	1	0	0	0	0	0	2	0	35-41	0-0	0	2.00	-

#47 TONY LINDWEDEL



Junior | C

Hits: 1 (2x MR 4/23/22 vs Wake

Runs: 2 (2/25/22 vs. Marist) **RBI:** 1 (4/23/22 vs. Wake Forest)

Career Highs

Forest)

• Hit his first career home run against No. 4 Wake Forest (3/18/23)

CAREER SUMMARY

News & Notes

Year	avg	gp-gs	ab	r	h	2b	3b	hr	rbi	tb	sig%	bb	hbp	50	gdp	ob%	sf	sh	sb-att	ро	а	θ	fid%
2022	.500	7-0	4	3	2	1	0	0	1	3	.750	1	0	1	0	.600	0	0	0-0	12	0	0	1.000
2023	.333	3-0	3	2	1	0	0	1	2	4	1.333	0	0	1	0	.333	0	0	0-0	1	0	0	1.000
TOTAL	.429	10-0	7	5	3	1	0	1	3	7	1.000	1	0	2	0	.500	0	0	0-0	13	0	0	1.000

2023 GAME-BY-GAME

			#	47 T	ony	Lind	wede	I-3 g	game	s (All	gam	es)									
Date Mar 11	Opponent at Georgia Tech-1	Pos ph	AB 1	R 1	н	RBI	2B	3B	HR	BB	SB	cs	HBP	SAC	SF	GDP	ĸ	PO	A	E	Avg .000
Mar 18	at Wake Forest-2	ph/of	1	1	1	2	ŏ	Ő	1	ŏ	Ŏ	ŏ	ŏ	ŏ	Ő	ŏ	ŏ	ŏ	ŏ	ŏ	.500
Apr 04 Totals	NORTHWESTERN	0gs	3	2	1	2	0	0	1	0	0	0	0	0	0	0	$\frac{1}{1}$	1	0	0	.333

On base pct. .333 . Slugging pct. 1.333

#49 RICKY REETH



г

News & Notes

• Recorded his first win against Western Michigan (4/19/23)

• Threw a career-high two strikeouts in his debut against UNCG (2/25/23)

Career Highs IP: 4.0 (4/19/23 vs. WMU) Strikeouts: 5.0 (4/19/23 vs. WMU)

Sophomore | RHP

NOTRE DAME CAREER SUMMARY

																								-
Year	avg	gp-gs	ab	r	h	2b	3b	hr	rbi	tb	sig%	bb	hbp	50	gdp	ob%	sf	sh	sb-att		ро	a	e	fid%
2023	.000	0-0	0	0	0	0	0	0	0	0	.000	0	0	0	0	.000	0	0	0-0		0	1	0	1.000
TOTAL	.000	0-0	0	0	0	0	0	0	0	0	.000	0	0	0	0	.000	0	0	0-0		0	1	0	1.000
Year	era	w-l	app	as	ca	sho	sv	ie.				i. b.		21.	21	itera a		L.F	have	wp	hbp	hk	sfa	sha
				a~	~2	2110	24			l	r er	00	50	20	30	hr		וט	Davy	wp	nup	-	_	
2023	7.00	1-0	5		0	0/1	0	9.0			7 7									-	0			
2023 TOTAL	7.00 7.00		5		0	0/1	0	9.0	8	}		4	9	2	0	1	4	40	.229	0	0	0	1	0

				#	49 F	licky	Ree	th - 1	game	(All g	james	i)								
Date Apr 19 Totals	Opponent WESTERN MICHIGAN	Pos p Ogs	AB			H R 0	BI 2 0	2B 31	B HR	BB 0	SB 0	CS 0	HBP 0	SAC	SF 0	GDP 0	к Р 0	0 A	Е 0	Avg .000 .000
On base	pct000 • Slugging pct.	.000		#49	Rick	y Re	eth -	5 app	earan	ces (/	All ga	mes)								
Date Feb 25 Mar 11 Mar 15 Apr 04 Apr 19 Totals	Opponent at UNC Greensboro at Georgia Tech-1 vs Saint Joseph's NORTHWESTERN WESTERN MICHIGAN	GS 0	IP 1.0 1.0 2.0 1.0 4.0 9.0	H123208	R 1 3 0 0 7	ER 1 3 0 0 7	BB 1 2 0 1 4	so 2 1 0 1 5 9	2B 1 0 0 0 2	3B 0 0 0 0 0	HR 0 1 0 1	WP 0 0 0 0 0	BK 0 0 0 0 0	HBP 0 0 0 0 0	IBB 0 0 0 0 0	Score 0-12 2-15 10-9 12-0 2-1 26-37	W-L 0-0 0-0 0-0 1-0 1-0	Sv 0 0 0 0 0	9.00 18.00 15.75 12.60 7.00	21 31 28 19 48

#50 SAMMY COOPER



Career Highs IP: 3.0 (3/21/23 vs. Valpo) Strikeouts: 3 (2/25/22 vs. MC)

Junior | RHP

Made his collegiate debut against Marist (2/25/22)
Missed the 2021 season due to injury

News & Notes

CAREER SUMMARY

Year	avg	gp-gs	ab	r	h	2b	3b	hr	rbi	ťb	sig%	bb	hbp	50	gdp	ob%	sf	sh	sb-att		ро	a	e	fld%
2022	.000	0-0	0	0	0	0	0	0	0	0	.000	0	0	0	0	.000	0	0	0-0		1	0	0	1.000
2023	.000	0-0	0	0	0	0	0	0	0	0	.000	0	0	0	0	.000	0	0	0-0		2	1	0	1.000
TOTAL	.000	0-0	0	0	0	0	0	0	0	0	.000	0	0	0	0	.000	0	0	0-0		3	1	0	1.000
Year	era	w-l	арр	gs	cg	sho	sv	ip	h		r er	bb	50	2b	36	hr		bf	bavg	wp	hbp	bk	sfa	sha
2022	6.75	0-0	6	0	0	0/1	0	5.1	5		4 4	4	5	0	0	1	2	26	.227	2	0	0	0	0
2023	5.60	3-1	13	0	0	0/0	2	17.2	22	1	1 11	3	8	2	0	3	- 7	75	.310	0	0	0	0	1
TOTAL	5.87	3-1	19	0	0	0/1	2	23.0	27	1	5 15	7	13	2	0	4	10)1	.290	2	0	0	0	1

2023 GAME-BY-GAME

				#50 S	ammy	Coo	per - 3	game	s (Al	l gam	es)		243		2:2:	19424		222	
Date Feb 17 Feb 26 Mar 04 Totals	Opponent at Lipscomb at UNC Greensboro at UAB	Pos p p 0gs	AB 0 0 0	0	H R 0 0 0	0	2B 3B 0 0 0 0 0 0 0 0	HR 0 0 0	BB 0 0 0	SB 0 0 0	0 0 0 0	HBP 0 0 0	SAC 0 0 0	SF 0 0 0	GDP 0 0 0	к ро 0 1 0 1 0 0 0 2	A 0 1 1	E 0 0 0	Avg .000 .000 .000
on ouse	, her 1996, oudding her		#5	0 Sam	my Co	oper	- 13 ap	peara	nces	(All g	games	s)							
Date Feb 17 Feb 26 Mar 04 Mar 11 Mar 15 Mar 18 Mar 21 Mar 26 Mar 31 Apr 02 Apr 06 Apr 08 Apr 18 Totals	Opponent at Lipscomb at UNC Greensboro at UAB at Georgia Tech-1 vs Saint Joseph's at Wake Forest-1 VALPARAISO LOUISVILLE-2 NORTH CAROLINA-1 at Pitt at Pitt VALPARAISO	GS	IP 2.0 0.2 3.0 1.1 1.0 3.0 0.1 1.0 0.1 0.2 0.1 3.0	H 2 2 2 2 2 2 2 2 2 2 2 2 2 2 2 2 2 2 2	R ER 0 0 1 1 0 3 3 3 0 0 1 1 2 2 0 0 0 0 0 0 0 0 0 0 0 0 0 0	BB 1 1 0 0 0 0 0 0 0 0 0 0 0 0 0 0 0 0 0	SO 1 2 0 0 0 1 0 0 0 0 0 0 0 3 8	28 0 0 0 0 0 0 0 0 0 0 0 0 0 0 0 0 2	38 0 0 0 0 0 0 0 0 0 0 0 0 0 0 0 0	HR 0 0 0 1 0 0 0 0 0 0 0 0 0 0 0 0 0 0 0	WP 0 0 0 0 0 0 0 0 0 0 0 0 0 0 0 0 0		HBP 0 0 0 0 0 0 0 0 0 0 0 0 0 0 0 0	IBB 0 0 0 0 0 0 0 0 0 0 0 0 0 0 0 0	Score 4-5 7-4 2-15 10-9 1-4 8-4 1-2 8-10 2-5 10-8 5-9 7-3 72-81	W-L 0-0 0-0 1-0 2-0 2-0 2-0 2-0 2-1 3-1 3-1	Sv 0 0 1 1 1 1 1 1 1 2 2 2 2 2 2	ERA 0.00 3.38 1.59 5.14 4.50 5.25 5.11 4.50 5.60 5.60 5.60	NP 30 24 20 22 10 11 46 4 15 7 3 17 33

51

THE LAST TIME

PLAYER HIT A GRAND SLAM	Jack Penney, March 11, 2023 at Georgia Tech (17-4 win)
PLAYER LED OFF A GAME WITH A HR	Nick Podkul, April 21, 2017 at #19 Virginia (14-4 loss/game one of DH)
PLAYER HAD A FIRST INNING HR (NOT LEAD OFF)	Jack Penney, March 11, 2023 at Georgia Tech (17-4 win)
PLAYER LED OFF AN INNING WITH A HOMER	Jack Brannigan, May 28, 2022 vs. North Carolina (2-7 loss)
PLAYER HIT FOR THE CYCLE	Zak Kutsulis, March 11, 2016 at #4 Louisville (4-5; 1B, HR, 3B, RBI 2B)
PLAYER HIT TWO HOME RUNS IN ONE GAME	Vinny Martinez, April 18, 2023 vs Valparaiso (7-3 win)
PLAYER HIT THREE HOME RUNS IN A GAME	Jake Shepski, March 24, 2016 at Virginia Tech (5-6, 3 HR, 2B, 3B, 9 RBI, 4 R, 17 TB)
PLAYER HIT AN INSIDE-THE-PARK HOME RUN	Ryan Cole, May 1, 2022, vs. Boston College
PLAYER HAD 8 AT BATS IN A GAME	Frank DeSico & Charlie Markson, May 3, 2013 vs USF (8-2 loss in 19)
PLAYER SCORED FOUR RUNS IN A GAME	Jared Miller, February 28, 2021 at No. 16 Wake Forest (3-5, 4 R, 1 RBI)
PLAYER SCORED FIVE RUNS IN A GAME	Niko Kavadas, June 5, 2021 vs UConn (3-4, 2 HR, 2 BB, 8 RBI, 5 R)
PLAYER HAD 4 HITS IN A GAME	Jack Zyska, June 11, 2022 at #1 Tennessee (4-4, 1 HR, 2 RBI)
PLAYER HAD 5 HITS IN A GAME	Jake Johnson, May 16, 2017 vs. Western Michigan (5-5, 2 RBI, R)
PLAYER HAD 6 HITS IN A GAME	Steve Sollmann, June 1, 2002 vs South Alabama NCAAs (6-7; 25-1 win)
PLAYER HAD 6 RBI IN A GAME	Ryan Cole, June 5, 2021 vs. UConn (26-3 win)
PLAYER HAD 7 RBI IN A GAME	Eric Gilgenbach, Feb. 18, 2018 at #9 LSU (11-3 win)
PLAYER HAD 8+ RBI IN A GAME	Niko Kavadas, June 5, 2021 vs UConn (3-4, 2 HR, 2 BB, 5 R, 8 RBI)
PLAYER HAD 2 GROUND-RULE DOUBLES IN A GAME	Kyle Fiala, April 28, 2015 vs. Michigan State (9-6 loss in 12)
PLAYER HAD 3 DOUBLES IN A GAME	Robert Youngdahl, March 14, 2015 at Clemson (11-6 win)
PLAYER HIT 2 TRIPLES IN A GAME	Jake Shepski, Apr. 22, 2015 vs Chicago State (3-4, 2 3B, 1 2B, 3 RBI, 2 R in 10-0 win)
PLAYER HIT 3 TRIPLES IN A GAME	Bob Roemer, Apr. 15, 1973 vs Xavier (11-3 win)
PLAYER RECORDED 10-14 TOTAL BASES	Brooks Coetzee III vs. Manhattan (4-5, 2 HR, 2 1B - 10 TB)
PLAYER RECORDED 15+ TOTAL BASES	Jake Shepski, March 24, 2016 at Virginia Tech (5-6, 3 HR, 2B, 3B, 9 RBI, 4 R, 17 TB)
PLAYER WALKED THREE TIMES IN A GAME	Jack Brannigan, April 27, 2021 vs. Valpo (8-7 win)
PLAYER WALKED FOUR TIMES IN A GAME	Danny Neri, April 7, 2023 at Pitt ~ (5 BB, 3 runs in 11-2 win)
PLAYER WAS HIT BY A PITCH THREE OR MORE TIMES	Brooks Coetzee, March 15, 2023 vs. Holly Springs (1-2, 4 HBP, 2 R, RBI, in 10-9 win with walk-off HBP)
PLAYER STRUCK OUT FIVE OR MORE TIMES IN A GAME	Ross Brezovsky, June 2, 2006 vs Coll. of Charleston in NCAA Lexington, Ky. Regional (2-8, 6 K)
PLAYER HAD TWO SAC BUNTS IN A GAME	Daniel Jung, April 26, 2017 vs. Eastern Michigan (0-2, 2 SAC)
PLAYER HAD TWO SAC FLIES IN A GAME	Daniel Jung, April 2, 2017 vs. NC State (9-2 loss)
PLAYER STOLE 3 BASES IN A GAME	Ryan Cole, May 1, 2022 vs. Boston College (16-10 win)
PLAYER STRANDED 6-9 RUNNERS ON BASE	Patrick McDonald, March 21, 2017 vs. Northern Illinois (1-5, 1 RBI, 2 R, 6 LOB)
PLAYER STRANDED 10 OR MORE RUNNERS ON BASE	Evan Sharpley, May 19, 2009 vs St. John's (1-6, RBI, 10 LOB)
NOTRE DAME STOLE FOUR OR MORE BASES IN A GAME	5, June 3, 2022 vs. #24 Texas Tech (3-2 win)
NOTRE DAME STOLE EIGHT OR MORE BASES IN A GAME	14, March 26, 2019 vs. Chicago State (6-3 win)
NOTRE DAME WAS WALKED 10 OR MORE TIMES IN A GAME	10, April 7, 2023 at Pitt (11-2 win)
NOTRE DAME WAS HIT BY FIVE OR MORE PITCHES IN A GAME	6, March 15, 2023 vs Holly Springs (10-9 win)
NOTRE DAME HIT THREE HOMERS IN AN INNING	6th inning vs. Boston College (Jared Miller, Ryan Cole, Jack Zyska), May 1, 2022
NOTRE DAME HIT THREE HOMERS IN A GAME	at Georgia Tech (Jack Penney, Carter Putz, Vinny Martinez), March 11, 2023
NOTRE DAME HIT FOUR HOMERS IN A GAME	at #1 Tennessee (Carter Putz, Jared Miller, Jack Zyska, Jack Brannigan); June 10, 2022
NOTRE DAME HIT FIVE HOMERS IN A GAME	vs. Central Michigan (Carter Putz (2), Ryan Cole, Brooks Coetzee, Niko Kavadas), June 6, 2021
NOTRE DAME HIT SIX HOMERS IN A GAME	vs. UConn (Niko Kavadas (2), Ryan Cole, Carter Putz, Brooks Coetzee & David LaManna), June 5, 2021
NOTRE DAME HIT BACK-TO-BACK HOME RUNS	David LaManna & Jack Brannigan, June 13, 2022 (7-3 win over #1 Tennessee)
NOTRE DAME WON ON A WALK-OFF HIT (NOT HR)	Carter Putz, April 23, 2022 (13-12 win over Wake Forest, walk-off single)
NOTRE DAME WON ON A WALK-OFF WILD PITCH	vs. Akron (Macon, Ga.), Feb. 28, 2015 (5-4 win)

MDBASEBALL

***** 52

UND.COM/NDBASEBALL

THE LAST TIME

NOTRE DAME WON ON A WALK-OFF HOME RUN	Ryan Cole (3/27/21 vs. No. 6 Louisville; 2-run homer in the 9th; 5-3 win)
NOTRE DAME WON ON A WALK-OFF ERROR	vs. Wake Forest, April 1, 2016 (E6 on Throw, 6-5 win)
NOTRE DAME WON ON A WALK-OFF WALK	Niko Kavadas, May 11, 2019 (5-4 win over Canisius)
NOTRE DAME WON ON A WALK-OFF BALK	Daniel Jung, May 12, 2019 (3-2 win (11) over Canisius)
AN OPPONENT HIT THREE HOME RUNS IN ONE GAME	Adam Duvall (at Louisville), Apr. 26, 2009 (4-4, 3 HR, 7 RBI in 13-12 ND win)
AN OPPONENT HIT A WALK-OFF HOME RUN	Aidan Kane (Delaware), February 20, 2022 in DeLand, Fla. (Solo HR in 9th; DU 5 - ND 4)
Pitching Categories	
PITCHER THREW A NO-HITTER	Brian Piotrowicz, May 11, 1988 vs Ball State (2-0 win)
PITCHER THREW A PERFECT GAME	Never
PITCHER(S) THREW A ONE-HITTER	Austin Temple (W, 7 IP, 1 H) & Will Mercer (2 IP, 0 H), March 6, 2022 at Minnesota (3-1 win)
PITCHER(S) THREW A TWO-HITTER	Jack Findlay (5.2 IP, 2 H, 0 R, 0 ER, 0 BB, 10 K) March 19, 2023 at No, 4 Wake Forest (3-1 win)
PITCHER(S) THREW A THREE-HITTER	M. Hearne (7.0 IP, 3 H, 1 R, 1 ER, 2 BB, 4 SO) & S. Guenther (2.0 IP, 2 SO) May 14, 2016 at #16 UNC (3-1 win)
PITCHER THREW A COMPLETE GAME	John Michael Bertrand (9.0 IP, 5 H, 0 R, 0 ER, 1 BB, 6 K, 108 pitches) June 4, 2021 vs. Central Michigan (10-0 win)
PITCHER THREW A COMPLETE GAME (9-innings)	John Michael Bertrand (9.0 IP, 5 H, 0 R, 0 ER, 1 BB, 6 K, 108 pitches) June 4, 2021 vs. Central Michigan (10-0 win)
PITCHER THREW A COMPLETE GAME (9-IIIIIIIgs)	Adam Norton (10 IP, 12 H, 2 ER, 6 K, 1 BB), May 4, 2013 vs USF (4-3 loss)
PITCHER THREW A HOME COMPLETE GAME	John Michael Bertrand (9.0 IP, 5 H, 0 R, 0 ER, 1 BB, 6 K, 108 pitches) June 4, 2013 vs. Central Michigan (10-0 win)
PITCHER THREW A HOME COMPLETE GAME PITCHER THREW A HOME COMPLETE GAME (10-innings)	Adam Norton (10 IP, 12 H, 2 ER, 6 K, 1 BB), May 4, 2013 vs USF (4-3 loss)
PITCHER THREW A ROAD COMPLETE GAME (10-IIIIIIIgs)	John Michael Bertrand (9.0 IP, 2 H, 2 R, 1 ER, 0 BB, 8 K, 95 pitches) May 20, 2021 vs. Virginia Tech (8-2 win)
	Michael Hearne (9.0 IP, 7 H, 0 R, 0 EB, 0 BB, 2 K, 91 pitches) May 20, 2021 vs. viiginia reci (6-2 wiii) Michael Hearne (9.0 IP, 7 H, 0 R, 0 ER, 0 BB, 2 K, 91 pitches) April 19, 2016 at #21 Mich. St. (1-0 win)
PITCHER THREW A MIDWEEK COMPLETE GAME	
PITCHER THREW A MIDWEEK COMPLETE GAME SHUTOUT	Michael Hearne (9.0 IP, 7 H, 0 R, 0 ER, 0 BB, 2 K, 91 pitches) April 19, 2016 at #21 Mich. St. (1-0 win)
PITCHER THREW 9.0+ INNINGS	Adam Norton (10 IP, 12 H, 2 ER, 6 K, 1 BB), May 4, 2013 vs USF (4-3 loss)
PITCHER THREW A COMPLETE GAME SHUTOUT	John Michael Bertrand (9.0 IP, 5 H, 0 R, 0 ER, 1 BB, 6 K, 108 pitches) June 4, 2021 vs. Central Michigan (10-0 win)
PITCHER THREW A COMPLETE GAME ACC SHUTOUT	Michael Hearne (9.0 IP, 7 H, 0 R, 0 ER, 0 BB, 5 K) April 12, 2014 vs Boston Coll. (@ Chicago St.) (7-0 win)
PITCHER THREW A COMPLETE GAME HOME SHUTOUT	John Michael Bertrand (9.0 IP, 5 H, 0 R, 0 ER, 1 BB, 6 K, 108 pitches) June 4, 2021 vs. Central Michigan (10-0 win)
PITCHER THREW A COMPLETE GAME ROAD SHUTOUT	Michael Hearne (9.0 IP, 7 H, 0 R, 0 ER, 0 BB, 2 K, 91 pitches) April 19, 2016 at #21 Michigan State (1-0 win)
PITCHER THREW BACK-TO-BACK COMPLETE GAMES (9-innings)	Michael Hearne, April 13, 2016 vs. Valparaiso (3-1 win) & April 19, 2016 at #21 Michigan State (1-0 win)
AN OPPOSING PITCHER NO-HIT NOTRE DAME	Mar. 26, 2010 at USF, Randy Fontanez (12K) (4-0 loss)
AN OPPOSING PITCHER THREW A COMPLETE GAME	Brian Brown, April 14, 2018, Game One (9.0 IP, 12-2 win for #2 NC State)
PITCHER ALLOWED 12-13 HITS IN A GAME	Sean Guenther, March 19, 2016 at #13 NC State, 7.0 IP, 12 H, 4 ER, 5 K
PITCHER ALLOWED 14+ HITS IN A GAME	Eric Maust, May 10, 2009 vs USF, 7.1 IP, 14 H, 4 ER, 4 K
PITCHER ALLOWED 10 ER IN A GAME	Ryan Richter, Apr. 10, 2010 vs Rutgers, 3.0 IP, 11 H, 10 ER, 2 K
PITCHER ALLOWED 11 ER IN A GAME	Cole Johnson, Apr. 17, 2009 vs West Virginia, 5.0 IP, 10 H, 11 ER, 3 K
PITCHER ALLOWED 12 ER IN A GAME	David Phelps, May 21, 2008 vs West Virginia, 5.2 IP, 10 H, 12 ER, 3 K
PITCHER WALKED 6 IN A GAME	John Michael Bertrand, March 19, 2022 at Louisville
PITCHER WALKED 7 IN A GAME	Pat Connaughton, Apr. 6, 2014 at #1 Florida State, 5.2 IP, 7 H, 4 ER, 7 BB, 5 K
PITCHER WALKED 8 OR MORE IN A GAME	Pat Connaughton, May 9, 2014 vs #22 Clemson, 8.0 IP, 3 H, 1 ER, 8 BB, 0 K
PITCHER STRUCK OUT 10-11 BATTERS IN A GAME	Jack Findlay (5.2 IP, 2 H, 0 R, 0 ER, 0 BB, 10 K) March 19, 2023 at No, 4 Wake Forest (3-1 win)
PITCHER STRUCK OUT 12-14 BATTERS IN A GAME	John Michael Bertrand, April 1, 2022 at Florida State (7.2 IP. 12K)
PITCHER STRUCK OUT 15+ BATTERS IN A GAME	Aaron Heilman, Apr. 15, 2000 at West Virginia, 10 IP, 2 BB, 18 K
AN OPPOSING STARTING PITCHER PITCHED LESS THAN 1.0 INNING	North Carolina's Caden O'Brien, May 2, 2021 (0.0 IP, 1 H, 4 R, 4 ER, 3 BB, 19 pitches, No Decision)
AN OPPOSING PITCHER STRUCK OUT 10 OR MORE BATTERS IN A GAME	Chase Hampton - 12, June 3, 2022 vs. #24 Texas Tech (3 H, 1 R, 0 ER, 2 BB, 6.0 IP in 3-2 ND win)
AN OPPOSING PITCHER STRUCK OUT 15 OR MORE BATTERS IN A GAME	Kyle Hansen - 15 (St. John's-1), Apr. 21, 2011 (6-0 St. John's win)
PITCHER ALLOWED 3 HOME RUNS IN A GAME	John Michael Bertrand - 3 at #1 Tennessee, June 11, 2022 (12-4 Tennessee win)
PITCHER ALLOWED 4 HOME RUNS IN A GAME	David Phelps, Apr. 25, 2008 vs St. John's, 6.2 IP, 12 H, 6 ER, 1 K

MDBASEBALL

***** 53

THE LAST TIME

PITCHER STARTED SEASON 5-0 OR BETTER	John Michael Bertrand (6-0) & Jack Findlay (5-0), 2022
PITCHER RECORDED 10 WINS IN A SEASON	Adam Norton, 2013 (10-5)
PITCHER RECORDED 15 WINS IN A SEASON	Aaron Heilman, 2001 (15-0)
PITCHER HIT THREE OR MORE BATTERS IN A GAME	Nick McCarty, March 29, 2015 vs. Virginia (3 HBP in 6.1 IP)
NOTRE DAME SHUT OUT AN OPPONENT (1 OR MORE PITCHERS)	May 27, 2022 (3-0 vs. #15 Virginia) (Simon 5.0 IP, Bedford 2.2 IP, Cooper 0.1 IP, Tyrell 1.0 IP)
NOTRE DAME WAS SHUT OUT	April 23, 2021 at Boston College (10-0)
NOTRE DAME WAS SHUT OUT IN CONSECUTIVE GAMES	March 9-10, 2018 at Miami (3-0, 9-0)
NOTRE DAME WAS SHUT OUT IN THREE STRAIGHT GAMES	Mar. 2-4, 2012 at Texas State (6-0, 6-0, 5-0)
NOTRE DAME DID NOT WALK A BATTER	April 19, 2022 (Jack Brannigan, Roman Kimball and Aidan Tyrell in 5-1 win over Valpo)
Fielding Categories	
PLAYER HAD 20 OR MORE FIELDING CHANCES IN A GAME	Trey Mancini (22), May 3, 2013 vs USF (8-2 loss, 19)
PLAYER HAD 15 OR MORE PUTOUTS IN A GAME	Carter Putz (16), June 5, 2022 vs. #24 Texas Tech (2-1 win)
PLAYER HAD 18 OR MORE PUTOUTS IN A GAME	Zak Kutsulis (19), March 21, 2015 vs Louisville (6-4 loss in 18)
PLAYER HAD 10 OR MORE ASSISTS IN A GAME	Mick Doyle (10), Apr. 18, 2010 at Seton Hall (7-4 win)
PLAYER COMMITTED THREE ERRORS IN A GAME	Lane Richards, Feb. 14, 2015 at Oklahoma (3 errors in 10-9 win)
PLAYER COMMITTED FOUR OR MORE ERRORS IN A GAME	Tommy Chase, Feb. 19, 2012 vs Purdue (4 errors in 15-8 loss)
NOTRE DAME HAD NO ERRORS IN A SERIES	March 19-21, 2021 vs. Duke; March 27-28, 2018 vs. Kent State (2 games)
NOTRE DAME COMMITTED FOUR ERRORS IN A GAME	June 12, 2021 at Mississippi State (9-8 loss)
NOTRE DAME COMMITTED FIVE ERRORS IN A GAME	Feb. 23, 2017 at UC Irvine (18-4 loss)
NOTRE DAME COMMITTED SIX ERRORS IN A GAME	Feb. 15, 2014 at Florida Atlantic (16-6 loss)
NOTRE DAME COMMITTED SEVEN OR EIGHT ERRORS IN A GAME(7)	Apr. 5, 2012 at Seton Hall-1 (5-4 loss)
NOTRE DAME COMMITTED NINE OR MORE ERRORS IN A GAME(9)	Feb. 19, 2012 vs Purdue (15-8 loss)
NOTRE DAME HAD TWO PLAYERS WITH 10 OR MORE PUTOUTS	Zak Kutsulis (11) & Ryan Lidge (10), April 26, 2015 at Wake Forest (5-4 loss, 11 innings)
Scoring & Miscellaneous Categories	
NOTRE DAME RECORDED 20 OR MORE HITS	20, Feb. 25, 2022 vs. Marist (20-2 win)
NOTRE DAME SCORED 20 OR MORE RUNS	21, April 23, 2022 vs. Wake Forest (21-3 win)
NOTRE DAME SCORED 30 OR MORE RUNS	34, May 25, 1900 vs Indiana (34-7 win)
NOTRE DAME SCORED 10 OR MORE RUNS IN AN INNING	May 1, 2022 vs. Boston College (11 run 6th inning in 16-10 win)
NOTRE DAME LEFT 15 OR MORE RUNNERS ON BASE	March 19, 2016 at #13 NC State (17 LOB in 8-4 win in 12 innings)
NOTRE DAME SURRENDERED A NINTH INNING LEAD	March 25, 2022 vs. Virginia Tech (led 5-4 in the ninth and lost 10-5)
NOTRE DAME SURRENDERED AN EXTRA-INNING LEAD	March 11, 2016 at #4 Louisville (led 2-1 in 10th & 3-2 in 11th), gave up 1 in 10th & 2 in 11th, 4-3 loss in 11)
NOTRE DAME BEAT A RANKED TEAM	June 13, 2022 at #1 Tennessee (7-3)
NOTRE DAME BEAT A RANKED TEAM ON THE ROAD	June 13, 2022 at #1 Tennessee (7-3)
NOTRE DAME BEAT A TOP-5 TEAM AT HOME	#2 Miami, May 12, 1999 (1-0)
NOTRE DAME BEAT A TOP-5 TEAM ON THE ROAD	June 13, 2022 at #1 Tennessee (7-3)
NOTRE DAME WON A SERIES AGAINST A RANKED TEAM	March 24-26, 2023 vs #2 Louisville (4-3, 5-4, 1-2)
NOTRE DAME WON A SERIES AGAINST A RANKED TEAM ON THE ROAD	June 10-12, 2022 at #1 Tennessee (8-6, 4-12, 7-3)
NOTRE DAME SWEPT A SERIES AGAINST A RANKED TEAM	April 1-3, 2022 at #5 Florida State (2-0 (12), 5-4, 9-7)
NOTRE DAME SWEPT A SERIES AGAINST A TOP-10 TEAM	April 1-3, 2022 at #5 Florida State (2-0 (12), 5-4, 9-7)
NOTRE DAME SWEPT A 3-GAME CONFERENCE SERIES	April 22-24, 2022 vs. Wake Forest (8-3, 21-3, 13-12)
NOTRE DAME SWEPT A 3-GAME CONFERENCE SERIES (HOME)	April 22-24, 2022 vs. Wake Forest (8-3, 21-3, 13-12)
NOTRE DAME SWEPT A 3-GAME CONFERENCE SERIES (ROAD)	April 1-3, 2022 at #5 Florida State (2-0 (12), 5-4, 9-7)
NOTRE DAME SWEPT A 3-GAME NON-CONFERENCE SERIES	Feb. 28-March 1, 2020 at Presbyterian (13-5, 10-4, 9-0)
NOTRE DAME SWEPT A 3-GAME NON-CONFERENCE SERIES (HOME)	May 11-12, 2019 vs Canisius (3-0, 5-4, 3-2)

MDBASEBALL

***** 54

THE LAST TIME

NOTRE DAME SWEPT A 3-GAME NON-CONFERENCE SERIES (ROAD)	Feb. 28-March 1, 2020 at Presbyterian (13-5, 10-4, 9-0)
NOTRE DAME SWEPT A 3-GAME NON-CONFERENCE WEEKEND	March 4-6 (Cambria College Classic) Illinois (W, 6-1), Michigan State (2-1) & Minnesota (3-1)
NOTRE DAME SWEPT A 4-GAME NON-CONFERENCE WEEKEND	Feb. 19-22, 2015 (Alamo Irish Classic) Incarnate Word (W, 14-1 & 11-1), Villanova (8-1) & Northwestern (7-3)
NOTRE DAME WAS SWEPT IN A CONFERENCE SERIES	April 14-16, 2022, at Duke (5-15, 3-4 (11), 2-6)
NOTRE DAME WAS SWEPT IN A 3-GAME CONFERENCE SERIES	April 14-16, 2022, at Duke (5-15, 3-4 (11), 2-6)
NOTRE DAME WAS SWEPT IN A CONFERENCE SERIES (HOME)	May 3-5, 2019, vs Louisville (0-2, 1-3, 2-8)
NOTRE DAME WAS SWEPT IN A 3-GAME CONFERENCE SERIES (HOME)	May 3-5, 2019, vs Louisville (0-2, 1-3, 2-8)
NOTRE DAME WAS SWEPT IN A 3-GAME NON-CONFERENCE SERIES	Feb. 15-17, 2019 at Arizona State (1-10, 7-21, 5-16)
NOTRE DAME WAS SWEPT IN 3-GAME NON-CONF. SERIES (HOME)	Mar. 20-21, 2010 vs Michigan State (0-13, 4-7, 0-3)
NOTRE DAME WAS SWEPT IN A 3-GAME NON-CONF. SERIES (ROAD)	Feb. 15-17, 2019 at Arizona State (1-10, 7-21, 5-16)
THE IRISH PLAYED EXTRA INNINGS	April 11, 2023 vs. Michigan State (Lost 7-6 in 11 innings)
THE IRISH PLAYED IN A 0-0 GAME THAT WENT TO EXTRA INNINGS	April 1, 2022 at #5 Florida State (0-0 into the 12th, ND won 2-0 in 12)
THE IRISH PLAYED 14 OR MORE INNINGS	April 18, 2015 vs. NC State (4-2 loss in 14)
THE IRISH PLAYED 18 OR MORE INNINGS	March 21, 2015 vs. #8 Louisville (6-4 loss in 18)
THE IRISH PLAYED 19 OR MORE INNINGS	May 3, 2012 vs USF (8-2 loss in 19)
THE IRISH PLAYED TWO CONSECUTIVE EXTRA-INNING GAMES	March 19, 2017 at Pitt (won 4-3 in 11 innings and lost 2-1 in 12 innings of doubleheader)
THE IRISH PLAYED THREE CONSECUTIVE EXTRA-INNING GAMES	Mar. 13-15, 2001 in Fresno, CA vs Navy (4-4/10) & vs Fresno State (5-4 win/10) & vs Miami (0H) (3-2 win/11)
NOTRE DAME PLAYED A GAME OVER 4 HOURS	March 19, 2021 vs. Duke (6-4 win in 13 innings; 4:16)
NOTRE DAME PLAYED A GAME UNDER 2 HOURS	April 19, 2022 vs. Valpo (5-1 win in 9 innings and 1:56)
NOTRE DAME PLAYED CONSECUTIVE GAMES UNDER 2 HOURS	April 3, 2009 vs Villanova (3-1 win in 9 innings; 1:41) & April 4, 2009 vs Villanova (9-3 win in 9 innings; 1:43)
·	