

NOTRE DAME

Fighting Irish Media

Alyson Prigge • aprigge@nd.edu

419-591-9329 (cell)

GAME NO. 54

NO. 8 NOTRE DAME (30-23, 15-15 ACC) VS. NO. 1 WAKE FOREST (46-9, 22-7 ACC)

	SERIES AT-A-GLANCE												
Date	Time	Opponent	Location	Probable Starters	TV								
May 26	7:00 PM	Wake Forest	Durham Bulls Athletic Park	RHP Blake Hely (3-3, 5.22 ERA) vs. RHP Reed Mascolo (7-1, 4.07 ERA)	ACCN								

May 20	7.00 F WI	Wake Loiest	Dullialli Dulis Attiletic Falk
	ВҮ	THE NUMBER	lS
.700			inst No. 8 Virginia, finishing the wo doubles, and one home run.
1	spending the last 10	O seasons at the helm of the	h and comes to South Bend after eVCU program where he accrued lantic 10 with a record of 146-71.
2.74		15 appearances and 65.2	nird in the ACC with a 2.74 ERA innings pitched, taking home
3	Friday, April 21 at Fra	ank Eck. This is the first time	n the win over No. 8 Virginia on an Irish player has recorded three n March 24, 2016 at Virginia Tech.
4	the final one comi	ng as it was a tied ballgan s loaded walk-off HBP as (two against Saint Joseph's with ne at 9-9. The Irish finished the Coetzee was HBP for the fourth
8	Aidan Tyrell (8-3) a in the series win ov		ecorded eight strikeouts a piece
10	Jack Penney and V this season.	inny Martinez lead the Ir	ish with 10 home runs a piece
14		has tallied a team best 62 loubles so far this year.	hits and 43 runs and is leading
14	The Irish introduce transfers to the 20		ng 10 freshmen, and four grad
30	Brooks Coetzee con so far this season.	tinues to lead the country i	n HBP's as he's been hit 30 times
79	homers in 2022. No Series last year, whi	tre Dame had 75 homerun	runs in a single season with 79 s heading into the College World was broken in the final game of

ACC

Notre Dame Takes on Top-Seeded Wake Forest

- Notre Dame will face the No. 1 seed in the tournament and No. 1 team in the country, Wake Forest (46-9, 22-7 ACC). The Irish are set to play the Demon Deacons on Friday, May 26 at 7 PM
- The Irish went 1-2 against Wake Forest in mid-March, as Notre Dame delivered the first home loss to the Demon Deacons this season.
- After falling in the first two games in a doubleheader, the Irish held the Demon
 Deacons to just four hits in the final game as they won game three in a 3-1
 victory over Wake Forest on their home turf.
- The Irish head into the matchup with Vinny Martinez leading the way with a .307 batting average, followed by Zack Prajzner who is hitting at a clip of .304.
- Prajzner has tallied a team best 62 hits and 43 runs and is leading the team with 15 doubles.
- Carter Putz leads the Irish with 41 RBI this season. Putz has recorded 59 hits, 14 doubles, and eight home runs.
- Jack Penney and Vinny Martinez are leading the team with 10 home runs a
 piece.

Irish Face Pitt in Game One of ACC Tournament

- The No. 8 seed Irish (30-22, 15-15 ACC) are in Pool A where they'll open up tournament play with No. 12 seed Pitt (23-30, 10-18). The Irish are set to play on Wednesday, May 24 at 11 AM.
- Notre Dame fell 9-5 in game one of tournament to the Pitt Panthers on Wednesday, May 24.
- The Fighting Irish finished game one with a strong offensive outing, recording 15 hits on the day. The Irish were led by TJ Williams and Carter Putz who each finished 3-5 at the plate. Zack Prajzner, Vinny Martinez, and Brooks Coetzee each recorded two hits a piece for the Irish.
- The Irish won the regular-season series over the Panthers on the road in early April, taking game one 10-8 and game two 11-2 before falling to Pitt in the final game 9-5.
- The Irish posted an early 6-0 lead in the first inning of game one as Danny Neri capped off the inning with a three-run bomb to right field.
- Jack Penney, Zack Prajzner, and Danny Neri each recorded home runs in the game one win.
- Blake Hely started on the mound for the Irish, recording five strikeouts in 4.0
 innings pitched, with Will Mercer also seeing action in game one where he
 recorded five strikeouts across just 2.0 innings pitched.
- Notre Dame won game two 11-2, with doubles coming from Zack Prajzner, Nick Juiare, and TJ Williams. Danny Neri was also walked five times, scoring a teamhigh three runs in the second win over the Panthers. Jackson Dennies recorded







2023	ACC STAN	DINGS
Atlantic	ACC	Overall
Wake Forest	22-7	45-9
Clemson	20-10	39-17
Boston College	16-14	34-17
Notre Dame	15-15	30-22
NC State	13-16	34-18
Louisville	10-20	31-24
Florida State	9-21	23-31
Coastal	ACC	Overall
Virginia	19-11	44-11
Miami	18-12	37-18
Duke	16-13	35-19
North Carolina	14-14	33-21
Virginia Tech	12-17	30-21
Georgia Tech	12-18	30-25
Pitt	10-18	23-30

2022	ACC STAN	DINGS
Atlantic	ACC	Overall
Louisville	18-11-1	42-21-1
Notre Dame	16-11	41-17
Wake Forest	15-14-1	41-19-1
Florida State	15-15	34-25
NC State	14-15	36-21
Clemson	13-16	35-23
Boston College	5-25	19-34
Coastal	ACC	Overall
Virginia	8-4	25-4
Miami	8-4	20-9
North Carolina	6-4	20-9
Duke	6-6	19-10
Georgia Tech	6-6	18-11
Pitt	4-6	13-13
Virginia Tech	4-8	17-10

- six strikeouts through 4.2 innings pitched for the
- While the Irish took the series, they were unable to complete the sweep as they fell to the Panthers
 9-5 in the final game of the series.

Tyrell Earns All-ACC Honors

- Notre Dame graduate student Aidan Tyrell was named to the All-ACC Second Team for his first all-conference honor of his career.
- The lefty is third in the ACC with a 2.74 ERA through 15 appearances and 65.2 innings pitched.
- He has given up just 20 earned runs this season, which is second only to the 2023 ACC Pitcher of the Year, Rhett Lowder from Wake Forest.
- He is fourth in the conference with eight wins so far this season, securing an 8-2 record on the mound with five starts on the year.
- Tyrell is holding opposing players to a .230 batting average, which is sixth best in the ACC.
- Tyrell has given up one run or fewer in 8 of his 15 appearances. The graduate student has also recorded at least four strikeouts in eight of his appearances.
- He has struck out 57 batters so far this season, tallying a career-high eight strikeouts across 6.0 innings in the win over No. 8 Virginia this year.

Final ACC Series of the Season is Set in Boston

- What a week for the Irish Wrigley Field on Tuesday and Fenway Park on Friday last week as Notre Dame played at both parks for the first time in program history.
- The Irish were one of just three teams in the country to play at both parks this season, alongside only the Cardinals and Mariners.
- The Irish took game one of the series on Thursday, May 18, as Notre Dame tallied five doubles in the 5-1 win.
- Notre Dame finished game one with 10 hits on the day, with TJ Williams, Vinny Martinez, and Casey Kmet leading the way with two hits a piece for the Irish.
- Aidan Tyrell took home his eighth win of the season as he pitched 6.0 innings, recorded six strikeouts, and gave up just one run on six hits. Radek Birkholz closed for Notre Dame, pitching 3.0 innings with two strikeouts and allowing no runs on two hits.
- The Irish fell in both games on the doubleheader on Friday, dropping their final ACC series to No. 22 Boston College.
- The Irish fell 7-2 in the first game of the day at Boston College and fell 8-4 in the second game of the day at Fenway.

Irish Play Northwestern at Wrigley Field

- For the first time in program history, the Fighting Irish took the field at the historic Wrigley Field to take on Northwestern for the second time this season.
- The Irish fell in their second 11 inning game of the season, falling 8-7 in extra innings as the Wildcats scored their final run on a groundball to third with bases loaded.
- Brooks Coetzee recorded his third home run of the season as he crushed it to deep left center field at Wrigley field for a two-run home run for the Irish in the second inning.
- Ryan Lynch would take the mound in the bottom of the seventh, striking out the side. Lynch recorded six strikeouts across just 2.0 innings pitched.
- Will Mercer would face four batters, striking out three of them to take the Irish into the eleventh.
 Mercer would finish the day with six strikeouts across just 2.2 innings pitched.

Notre Dame Hosted Akron in Final Home Series of the Season

- The Fighting Irish close out their final home series of the year with sweep against the Akron Zips, taking home the final win of the year at Frank Eck Stadium on Degree Day.
- The Irish took home game one 5-2 before taking the series with a 5-4 victory over the Zips in the second game.
- RHP Blake Hely recorded a season-high nine strikeouts across just 5.0 innings pitched in the game two win.
- Notre Dame closed the series with a 2-1 win, taking home the final game in abnormal fashion.
 Tied in the bottom of the ninth, Brady Gumpf singled, Nick DeMarco walked, and Estevan Moreno also singled. TJ Williams stepped up to the plate and was hit by a pitch to score the final run for the Irish's second walk-off HBP of the season.

Irish Fall to NC State

- Notre Dame took game one of the three game series against NC State, as they defeated the Wolfpack in the first game on Thursday, May 4.
- Taking home the 9-7 win in game one, Vinny Martinez led the Irish with three hits and three RBI, followed by Williams, Prajzner, Putz, and Moreno, who tallied two hits a piece.
- This was Martinez's third game in a row where he recorded a home run as his 10th homer of the season gave the Irish the 9-7 lead and eventual game one victory.
- The Irish fell in game two 5-1 and game three 6-1.

Florida State at Frank Eck Stadium

- The Irish took home their fourth conference series win as they took down the Seminoles last weekend. After falling 3-2 to FSU in game one on Friday night, the Irish dominated game two 12-2 and completed the series win with a 12-8 win in game three.
- The Irish tallied 27 hits between games two and three as they were led by Brooks Coetzee with five hits on the weekend, followed by Brady Gumpf, Vinny Martinez, Carter Putz, and Zack Prajzner, who finished with four hits a piece.
- Coetzee finished the weekend with three doubles and his second home run of the year, as well as drove in eight runs for the Irish.
- Brady Gumpf went 4-6 at the plate, batting .667 on the series.
- Putz had a big day in the final game of the series as he finished the day 3-5, recording four RBI, scoring three runs, and homering twice in the 12-8 win.
- Blake Hely started on the mound in game two, advancing to 3-1 on the year as he pitched 7.0 innings, striking out eight batters, and giving up just two runs on five hits.

Irish Take on MSU for the Second Time This Season

- The Irish fell to the Spartans for the second time this season on Tuesday, April 25 in East Lansing.
- Tied at 5-5 in the sixth, Michigan State recorded a six-run inning in the seventh to take the lead 11-5. The Spartans would tack on one more run in the bottom of the eighth to take the win 12-5.
- Carter Putz and Brady Gumpf led the Irish with two hits a piece and DM Jefferson recorded his first triple of the season.
- The Irish fell to Michigan State in their first extrainning game of the season at Frank Eck Stadium on Tuesday, April 11 in the first Irish-MSU matchup of the season.
- TJ Williams went 3-4 on the day, recording four RBI and his third home run of the year. Zack Prajzner finished the day with two hits as he tallied homer number four of the season.
- Falling 7-6 after a Spartan home run in the top of the 11th, the Irish were unable to get the offense rolling in the bottom frame and dropped their first midweek of the season.

Notre Dame Sweeps No. 8 Virginia

- The Irish notched their first sweep of the season as they downed No. 8 Virginia at Frank Eck Stadium April 21-23, playing in their fifth doubleheader of the season.
- The Irish recorded six home runs in the first win of the series on Friday night as Estevan Moreno led the way with three homers for the Irish. Jack

- Penney, DM Jefferson, and Brady Gumpf each recorded a home run as well in the 10-7 victory. Penney leads the Irish with nine home runs on the season.
- Jefferson's long ball was the first home run of his career as Gumpf tallied his first homer of the 2023 season.
- The Irish finished with a season-high 17 hits in the first game of the doubleheader on Sunday, April 23 as they took home the series with a 10-2 win.
- Jack Penney led the Irish with four hits, followed by Zack Prajzner and DM Jefferson who recorded three hits a piece. Carter Putz and Vinny Martinez finished with two hits, while TJ Williams, Danny Neri, and Estevan Moreno each finished with one hit in the win.
- The Irish capped off their weekend sweep with a 5-4 victory in the second game of the doubleheader.
- Blake Hely finished with a season-high 7.1 innings pitched and season-high eight strikeouts as he took home his second win of the season in the final game.
- Vinny Martinez batted .700 in the series against No. 8
 Virginia, finishing the weekend with seven hits, six RBI, three runs, two doubles, and one home run.

Valparaiso and Western Michigan Come to Frank Eck

- The Irish defeated Valparaiso and Western
 Michigan in their home midweeks to advance to
 8-4 at home.
- Winning 7-3 over Valpo, the Irish were led by Vinny Martinez who finished the day with two home runs. He also recorded three hits, three runs, and two RBI.
- The Irish defeated Western Michigan 2-1 on Wednesday at home as they were led by TJ Williams, who finished with two hits, including a double to left center field.

Irish Travel to Clemson

- Notre Dame took game one of the three-game series at Clemson as the Irish offense was hot to start the series, recording 11 hits while winning 10-4 on Friday.
- The 10-4 victory was sparked by a big third inning as Notre Dame picked up their eighth ACC win of the year.
- Jack Penney and Brooks Coetzee each recorded three hits a piece in the win with Coetzee also recording three RBI and Penney recording two runs.
- TJ Williams also tallied his fourth home run of the year in the fifth inning for a two-run home run that extended the lead 8-2.
- The Irish fell 5-1 in game two on Saturday and 6-4

- in game three on Sunday.
- The Irish are now 8-10 in the ACC after dropping the Clemson series on the road.

Michigan State Matchup at Frank Eck

- The Irish fell to Michigan State in their first extrainning game of the season at Frank Eck Stadium on Tuesday, April 11.
- TJ Williams went 3-4 on the day, recording four RBI and his third home run of the year. Zack Prajzner finished the day with two hits as he tallied homer number four of the season.
- Falling 7-6 after a Spartan home run in the top of the 11th, the Irish were unable to get the offense rolling in the bottom frame and dropped their first midweek of the season.

Conference Play Resumes at Pitt

- The Irish took the series at Pitt after winning games one and two on Thursday and Friday. After winning 10-8 in game one, the Irish took game two 11-2 after a big offensive frame in the ninth.
- The Irish fell short of the sweep as they dropped Sunday's game 9-5 against the Panthers.
- A six-run first inning gave the Irish an early advantage in game one as Danny Neri capped off the scoring frenzy with his fourth home run of the year in the top of the first.
- Jack Penney led off the second with his seventh home run of the season as he homered to right center to tack on another run for Notre Dame and make it a score of 7-2.
- The Panthers were able to close the gap to 10-8
 with just one out in the bottom of the ninth as
 Sammy Cooper would come in to close for the
 Irish.
- Pitt chopped a ground ball to Penney at third who turned a double play to preserve the Irish lead.
 Cooper picked up his second save of the season as Notre Dame took home the 10-8 victory to open the series.
- Jackson Dennies started on the mound in game two and finished the day pitching 4.2 innings, recording six strikeouts, and allowing no runs and just one hit.
- Leading 4-1 heading into the top of the ninth, the Irish offense dominated in the final inning scoring seven runs off of six hits in the frame to go on and take the 11-2 win.

Irish Take on Northwestern

- The Irish are now five-for-five in midweek matchups as they defeated the Northwestern Wildcats 12-0 on Tuesday, April 4 at Frank Eck.
- Notre Dame is now 6-3 after their second shutout win of the season.
 - Jack Penney recorded his sixth homerun of the

- year in the bottom of the seventh and Joey Spence would record his first career home run in the bottom of the eight for a two-run homerun to extend the Irish lead 12-0 heading into the ninth.
- The Irish will face the Wildcats again on the road on Tuesday, May 16.

UNC Heads to South Bend for Another ACC Series

- The Notre Dame Fighting Irish (14-11) dropped the three-game series at Frank Eck as they fell to No. 13 North Carolina (20-8) in games one and two of the series.
- Looking for redemption after a tough loss to the Tar Heels on Friday night, the Irish fell 5-2 in the first game of day, but were able to take home the final game in a 9-1 victory on the home turf.
- Jackson Dennies recorded a career-high seven strikeouts across 4.2 innings in the game three win. He also allowed just two hits, while giving up no runs and walking no batters.
- Vinny Martinez had himself a weekend at the plate, recording five hits and five runs on the weekend, as well as three home runs and seven RBI.

Midweek Matchup at Frank Eck Against Butler

- The Irish are 4-for-4 in their midweek matchups so far this season, with two neutral site wins over Saint Joseph's in Holly Springs, a win over Valpo in the 2023 home opener, and a 4-0 win over Butler at Frank Eck.
- Jackson Dennies started on the mound as he recorded a career-high six strikeouts across a career-high four innings pitched.

Irish Make History in Series Win Over No. 2 Louisville

- The Notre Dame Fighting (12-9) Irish defeated the No. 2 Louisville Cardinals (19-4) in a historic fashion, taking the first game of the series on Friday, March 24 and the first game of the doubleheader on Sunday, March 26.
- The 5-4 win on Sunday afternoon clinched the first-ever home series win over Louisville in program history. After falling 2-1 in the second game of the doubleheader, the Irish are now 4-5 in conference.
- In game one, Notre Dame trailed 2-0 heading into the fifth.
- The Irish held Louisville scoreless in the top of the inning, while the Irish offense really started to get hot in the bottom of the frame. The Irish led off with singles from DM Jefferson and TJ Williams, and a sac bunt from Jack Penney would put runners on second and third for Notre Dame.
- Zack Prajzner scored both as he doubled down the left field line to add two Irish runs to the board and make it an even 2-2 ballgame. Zyska followed with a double of his own as he sent it to the wall

- in the left field gap to score Prajzner and take the lead 3-2.
- The Cardinals would score another run in the top of the sixth to tie it up at 3-3.
- The Irish immediately responded as Estevan Moreno ripped a home run to deep left, his second of the season, to put the Irish back on top at 4-3 and lead them to eventual 4-3 victory to take game one.
- In Saturday's doubleheader, the Cardinals would
 put their first run of the day on the board on the
 first pitch of the game as they opened up with a
 home run to right field to take an early 1-0 lead.
 And after leading off the top of the fifth with
 another home run, Louisville led 3-0.
- Notre Dame wasn't going anywhere, as the Irish bats started to get hot in the fifth. Notre Dame would score all five of their runs in the bottom of the inning. The Irish's five runs would come off of just three three hits, all of which were home runs. Jack Penney would hit the first homer, followed by back-to-back home runs from Carter Putz and Brooks Coetzee.
- The five-run inning lifted the Irish to a 5-4 win to clinch the series win over the Cardinals.

Notre Dame Opens up at Home Against Valparaiso

- The Notre Dame Fighting Irish took down the Beacons in the 106th matchup between Valpo and Notre Dame as the Irish lead the overall series 86-21 with the very first game taking place on May 14, 1918.
- The Irish defeated Valpo in a 8-4 victory in their home opener on Tuesday, March 21 at Frank Eck.
- Both graduate students, Zack Prajzner and Jack Zyska both recorded their first home runs of the season in Tuesday's win. Prajzner's homer to left field came in the bottom of the third and Zyska followed with his left field home run in the bottom of the fourth.
- David Lally Jr. made his second career start on the mound, throwing 2.1 innings before he was relieved in the third inning by Carter Bosch. Bosch recorded a season-high six strikeouts across 3.2 innings and gave up no runs while allowing only two hits. Sammy Cooper came in to close in the top of the seventh, taking home his second win of the season.

Irish Resume Conference Play at No. 4 Wake Forest

- The Notre Dame Fighting Irish finished the series 2-1 at no. 4 Wake Forest last weekend after falling in both doubleheader games on Saturday, but taking home Sunday's game in a 3-1 victory.
- The Irish are now 9-8 on the year and 2-4 in the ACC after the road series.

- Due to Friday's game being postponed for inclement weather, the Irish and Demon Deacons played a doubleheader on Saturday, March 18.
- Wake Forest took game one 4-1 and game two 12-3.
- Jackson Dennies started on the mound for the Irish in game one, finishing the day with three strikeouts while allowing two runs and five hits across 3.2 innings pitched.
- Aidan Tyrell came in relief with two outs in the bottom of the fourth, throwing 3.1 innings, recording four strikeouts, and giving up just one run and one hit.
- Trailing 1-0 heading into the top of the third,
 Danny Neri led off for the Irish with a double
 down the left field line and advanced to third
 on a sac bunt from TJ Williams. Estevan Moreno
 followed with his first hit of the day as he singled
 through the left side to score Neri for Notre Dame's
 only run of the game
- The Irish struggled to score in game two on Saturday. Trailing 12-1 heading into the top of the ninth, Connor Hincks singled to center field for his first career hit and was sent home on a two-run home run from Tony Lindwedel. Lindwedel's first career home run would close the gap to 12-3 as Wake Forest took home the second game of the series.
- Wake Forest was undefeated 14-0 at home so far this season until Notre Dame took game three with a score of 3-1.
- The Irish offense sparked in the top of the second with a double to right center from Carter Putz, who scored after Jack Zyska hit a single to left fold
- The Irish posted an early 1-0 lead, while Findlay continued to shut down the Demon Deacons from the mound as he closed the first two innings with three strikeouts.
- DM Jefferson started the third with a lead-off single to center field and advanced to second on a passed ball with TJ Williams up to bat. Jefferson was able to score and tack on another run for the Irish as an RBI single from Brooks Coetzee brought Jefferson home for the 2-0 lead.
- Coetzee led off the sixth with a double to right center field, which was followed by a walk from Putz. With runners on first and second and Jack Penney up to bat, Coetzee was able to steal third on a wild pitch. Penney reached on a fielder's choice, recording an RBI as Coetzee ran home to give the Irish a 3-0 edge heading into the bottom of the sixth.
- Findlay recorded his 10th strikeout of the day before he was relieved by Blake Hely with two outs in the sixth. Findlay absolutely dominated from the mound, throwing 10 strikes across 5.2

innings and allowing just two hits and no runs.

Midweek matchup in Holly Springs

- The Irish took down the Hawks on Tuesday, March 14, and Wednesday, March 15, in their first midweek matchup of the year.
- Notre Dame defeated Saint Joseph's 6-3 on Tuesday and 10-9 on Wednesday at Ting Stadium in Holly Springs, NC..
- Matt Bedford made his first start of the year in game one and freshman David Lally Jr. made his first career start on the mound in game two.
- Carter Putz recorded his second home run of the year in game one with a 440' rocket to right field in the game one win.
- The Irish took game two in a close 10-9 win, finishing the game with a bases loaded walk-off HBP as Coetzee was hit by the pitch for the fourth time that game for the walk-off win.
- Putz, Penney, and Neri each recorded their third home runs of the year in game two against Saint Joseph's.

Conference Play Opens Up at Georgia Tech

- The Notre Dame Fighting Irish start the 2023 conference season 1-2 in the ACC after falling in games one and two, but taking home game three against the Yellow Jackets on the road.
- The Irish fell in a close one on Friday night
 (March 10) at Russ Chandler Stadium. While the
 Irish trailed 2-0 early, a strong fifth inning that
 included five singles allowed Notre Dame to
 put four runs on the board to take the lead 4-3.
 However, the bottom of the seventh inning would
 lift the Yellow Jackets to the 7-4 victory in game
 one.
- Due to Sunday's weather, a double header was played on Saturday where the Yellow Jackets took the first game of the day 15-2.
- While the Irish struggled to find the strike zone, the Yellow Jackets were hot from the plate, bringing in nine runs in the first three innings.
- The Fighting Irish scored their first run of the day in the top of the third after Estevan Moreno singled up the middle and was sent home from an RBI double down the right field line from Jack Penney.
- The Yellow Jackets would tack on another two runs in the bottom of the fourth to extend the lead 11-1 and wouldn't score again until the bottom of the seventh.
- Freshman Caden Spivey made his debut on the mound in the bottom of the fourth, striking out his very first batter faced. Spivey allowed only one hit and gave up no runs in his two innings pitched.
- Norte Dame wasn't going anywhere though, as they came out strong to start the second game of

- the day and went on to take the final game 17-4. The Irish finished with 16 hits, their best offensive outing of the season.
- Zack Prajzner started the Irish offense with a double to left field, followed by a base hit from Brooks Coetzee. Nick Juaire reached first after being hit by a pitch and it was bases loaded for the Irish. Jack Zyska was walked in his first at bat of the game, which scored Prajzner and put Notre Dame on the board 1-0.
- Jack Penney stepped up to the plate with bases loaded and two outs and crushed a ball down the right field line for a grand slam. Penney's second home run of the season scored Coetzee, Juaire, and Zyska to give the Irish the 5-0 advantage after one.
- Leading 5-2 heading into the third, Carter Putz led
 off and started the inning with his first home run
 of the season with a 418' homer to deep center
 field. Juaire followed with a base hit to left field
 and scored on an RBI double from Penny, his fifth
 RBI of the game.
- Jackson Dennies started on the mound for the Irish, pitching 2.2 innings, throwing three strikeouts, and giving up three runs.
- Dennies would give up one run in the bottom of the third before he was relieved by Aidan Tyrell, who finished with a game-high five strikeouts.
 Tyrell allowed no runs and only gave two hits across four innings pitched.
- Vinny Martinez kept the offense going with a 434' rocket out to left field, his first home run of the season with the Irish in the top of the seventh.
 Notre Dame tacked on another five runs in the seventh to take home the 17-4 victory.

Irish Travel to UAB

- The Irish took home their second series win of the season after taking down the Blazers 2-1 last weekend in Birmingham, AL.
- Danny Neri led the Irish against UAB, batting .500 (4-8 at the plate) and scoring three runs. Neri finished with a triple, a home run, and three RBI.
- Zack Prajzner batted .333 on the weekend recorded three hits and two runs. Pinch hitter Nick Juaire came in and went 2-2 at the plate and scored one run while also recording two RBI.
- The Irish took home game one of the series 7-2 on Friday, March 3 at Young Memorial Field after tallying runs in each of the first three innings and out-hitting the Blazers 10-5 on Friday. Jack Findlay (2-0) took home his second win of the season, finishing with six strikeouts on the day.
- Game two went to the Irish 7-3 after trailing 3-0 to start the top of the sixth. Notre Dame scored six runs in the top of the sixth, including a first career home run from Estevan Moreno. Will Mercer took

- home his first win of the season in game two.
- The Irish fell 5-2 in game three, falling to 5-4 on the season.

Notre Dame Wins First Series of the Year at UNCG

- The Notre Dame baseball team won their first series of the 2023 season after taking down UNCG on the road.
- Carter Putz led the way for the Irish, batting .400 on the weekend, finishing with four hits and three runs.
- The Irish took home game one on Friday, Feb. 17 in a 6-5 win after Danny Neri stepped up to the plate and homered to right field. After an even ballgame at 4-4 heading into the top of the ninth, Neri's homerun scored Putz and added two more runs to the board.
- Findlay's three strikeouts in the bottom of the ninth closed out Notre Dame's game one win.
- Despite falling 12-0 to UNCG on Saturday, the Irish responded with a game three win 7-4 over Sunday to take the series.
- The Irish struck first as grad students Zack Prajzner and Brooks Coetzee got the Notre Dame offense rolling. Coetzee recorded an RBI single to send Prajzner home and put the Irish on the board. Notre Dame held the Spartans scoreless the first three innings and led 1-0 to start the fourth.
- Notre Dame scored another four runs in the top of the fourth with runs from Prajzner, Putz, Penney, and Martinez.
- Bedford, who got the win for Notre Dame, dominated at the hill for the Irish. He threw four strikeouts over three innings and allowed no runs and only one hit.

Irish Open Campaign at Lipscomb

- The Notre Dame baseball team took on the Lipscomb Bisons for just the second time in program history Feb. 17-19 in Nashville, Tennessee.
- The Irish fell 5-4 in game one despite scoring two runs in the top of the ninth to close the gap within one.
- Norte Dame bounced back in game two, defeating the Bison 8-4 after a big seven-run inning in the top of the seventh.
- Despite taking home game two, the Irish struggled to connect at the plate and fell in game three 4-2, falling to 1-2 to start the 2023 season.
- With only 10 hits as a team on the weekend, TJ Williams and Jack Penney both hit their first home runs of the 2023 season.
- Freshmen Rory Fox and David Lally Jr. made their debuts on the mound on Sunday, as well as graduate transfers Carter Bosch and Blake Hely who pitched in an Irish uniform for the first time.



Lethal Lineup is Back for 2022

- Coming off the most successful season in almost 20 years, a strong portion of the 2022 leadership returns as seven graduate students are back for another year with the Irish, four of which were every day starters.
- Graduate students Carter Putz, Zack Prajzner, Jack Zyska, and Brooks Coetzee all return to the field for the Irish.
- Putz started all 58 games and was a big piece of Notre Dame's success last season. He also led the team in hits (81) and runs (55) and was second on the squad in doubles (13) and batting average (.339).
- Putz's 81 hits were the most hits in a single season since 2013 when World Series Champion Trey Mancini had 89 hits on the year.
- Prajzner returns to the Irish after starting all 58 games and setting career highs in runs, hits, doubles, home runs and RBIs last season. He was also fourth on the team in hits and runs as he finished with 44 runs and 58 hits.
- Prajzner was named to the 2022 Statesboro
 Regional All-Tournament Team after hitting the
 game-tying home run in the 6-4 win over No. 22
 Georgia Southern to advance to the Statesboro
 Regional Championship.
- Both Putz and Prajzner were also recognized by Perfect Game as two of the top 50 seniors in the country heading into the 2023 season.
- Zyska made 38 starts on the season and was a big piece of the Super Regional win over No. 1 Tennessee as he hit one of four home runs in the 8-6 win over the Volunteers in game one and set a career-high four hits against Tennessee in game two
- He finished with 34 runs, 45 hits, 12 doubles, 13 home runs, and seven stolen bases.
- Coetzee started all 58 games and had a big year with the Irish as he set career highs in runs (42), hits (59), home runs (12), and RBI (43).
- He finished second on the team in home runs and was one of three Irish players to hit double-digit home runs last season as the Irish set the program record for home runs in a single season with 79 homers.

Findlay, Tyrell, and Mercer Return

- While the Irish lost main starters John Bertrand and Austin Temple, the Irish return Freshman All-American LHP Jack Findlay.
- Findlay capped off his freshman season as a pivotal piece of Notre Dame's postseason success.
 He made 20 appearances, including eight starts, but was recognized as a big-time closer for the Irish.

- Findlay led the Irish in ERA and saves, was second in wins and third on the team in innings pitched after finishing the 2022 season with a 2.17 ERA, 54 strikeouts, and 6-2 record with four saves through 49.2 innings.
- Findlay was named a 2022 Perfect Game Second Team Freshman All-American and a 2022 Freshman All-American by Collegiate Baseball Newspaper.
- At the beginning of this year, Findlay was also recognized by Perfect Game as one of the top 50 sophomores in the country.
- Graduate student Aidan Tyrell also returns to the mound for Notre Dame.
- Tyrell made 26 appearances and had five starts for the Irish as he finished the year with a 3.75 ERA, 37 strikeouts, and a 5-2 record with two saves through 48.0 innings pitched.
- Tyrell won his first three starts of the season after allowing just one run in 16.0 innings pitched and had a string of four and five-straight appearances out of the bullpen without allowing a run.
- Graduate student Will Mercer returns for his fifth season after making 13 appearances and 3 starts in 2022.
- Mercer finished his senior year with a 4.18 ERA and a 2-1 record with one save through 23.2 innings pitched along with 24 strikeouts. He tossed a season-best 3.2 innings pitched and did not allow a run against #5 Texas A&M at the College World Series.

Newcomers

- The Irish also have 14 newcomers, featuring 10 freshmen and four grad transfers.
- Blake Hely is a graduate transfer that joined the Irish this fall after spending four years at Davidson.
- He was another Notre Dame player recognized by Perfect Game this year as one of the top 50 impact transfers in the nation. Hely was a weekend starter for the Wildcats, appearing in and starting 15 games with a 3.80 ERA and a 9-2 record after leading Davidson in 2022 with 85.1 innings pitched.
- Hely was also named Atlantic 10 Pitcher of the Year, Atlantic 10 First Team, and ABCA All-Atlantic Region Team this past season.
- Hely held opponents to a .207 batting average, led the A-10 with 6.86 hits allowed per nine innings and was second in the league with 97 strikeouts.
- Graduate transfers Vincent Martinez (C) and Justin Moore (RHP) joined the Irish this fall after each of them spent four years at Stanford.
- RHP Carter Bosch is another graduate transfer who joins the Irish from Georgetown.
- David Lally Jr., of Grand Blanc, Michigan, is

predicted to be a force on the mound as he helped guide his high school to a 2021 State Championship, is a two-time Collegiate Baseball First Team All-American and was recognized this year as one of the top 100 freshmen in the country by Perfect Game.

Season to Remember in 2022

- Notre Dames run at the College World Series came to a close on June 21, 2022 after a 5-1 loss to Texas A&M in the Bracket 1 elimination game.
- The Fighting Irish finished the season with a 41-17 overall record after making the program's third trip to Omaha for the College World Series.
- The Irish reached the Super Regional round in consecutive seasons for the first time in program history and were the only ACC team that advanced to Omaha after four ACC squads were in the Super Regionals last year.
- They eclipsed the 40-win plateau for the first time since 2006 and knocked off the No. 1 overall seed Tennessee in the Super Regionals.
- Heading into the contest, Tennessee was 37-3 at home and had won 11-straight games.
- The Irish hit four home runs in the win, the most home runs Tennessee had allowed all season.
- The Irish handed Tennessee their first loss at home in the postseason since 2001.
- Left-handed pitcher John Michael Bertrand, infielder/right-handed pitcher Jack Brannigan and left-handed pitcher Jack Findlay all earned All-American honors.
- Bertrand was named a second team All-American by the NCBWA, Brannigan was named to the third team by Perfect Game and Findlay was a second team freshman All-American from Perfect Game.
- It was Bertrand's third postseason All-American honor this year (Collegiate Baseball & CoSIDA), Findlay's second of the season (Collegiate Baseball) and Brannigan earned his first of the season.
- Bertrand was also named the NCBWA District Five Player of the Year, ABCA All-Region First Team, and was named the Statesboro Regional Most Outstanding Player as he helped pave the way on the Irish's run to the College World Series.

2022 MLB Draft

- The Irish saw four of Irish drafted on the second day of the Major League Baseball Draft in 2022.
- It marks the second-straight season that Notre
 Dame has had a pair of players taken in the MLB
 Draft, and the 37th-consecutive season the Irish
 have had at least one player selected.
- Infielder Jack Brannigan was selected in the third round by the Pittsburgh Pirates.
- Brannigan's third round selection is the highest pick for a Notre Dame player since Eric Jagielo was

- taken in the first round in 2013.
- Last season Brannigan started 56 games and appeared in 11 games on the hill with one start. Brannigan slashed .291/.360/.540 as he led the Irish in doubles (15) and was second on the team in homers (12).
- Right-handed pitcher Liam Simon was picked by the San Francisco Giants in the fifth round.
- Simon appeared in 16 games and made seven starts on the hill in 2022. He threw 30.2 innings, striking out 56 hitters as opponents hit just .188 against him.
- Right-handed pitcher Alex Rao was selected by the Philadelphia Phillies in the eighth round.
- · Rao threw 47.0 innings and struck out 57 hitters, while also picking up three saves, and earning a 3-1 record. He held opponents to a .188 average
- John Michael Bertrand was the final pick of the 10th round by the Giants.
- In the 2022 season, Bertrand started 18 games for Notre Dame, leading the team in innings pitched (109.0), strikeouts (111) and wins (10). He earned a 2.81 ERA and limited opponents to a .234 average against.

John P. And Catherine Murphy Head Baseball Coach

- · Shawn Stiffler is in his first season with the Irish and comes to South Bend after spending the last 10 seasons at the helm of the VCU program where he accrued a 340-198 overall record, and dominated the Atlantic 10 with a record of 146-71.
- He was a monumental piece in VCU's success where he turned the Rams into one of the most consistent programs in the country, as it is one of just seven programs nationally to earn 34 or more wins in each of the last eight full seasons.
- In Stiffler's 10-seasons at the helm of the VCU program, the Rams won Atlantic 10 Regular Season Championships in 2017, 2019 and 2021. The 2017 A-10 Regular Season Championship was the first in program history at VCU.
- · Stiffler also led VCU to the NCAA Championship Tournament in 2015, 2021 and 2022.
- Stiffler earned American Baseball Coaches' Association (ABCA) East-Region Coach of the Year honors following the 2015 season in which he led VCU to the A-10 Championship and its first-ever Super Regional..
- The 2019 A-10 Coach of the Year guided four Rams to All-American honors, five Freshman All-Americans, 20 ABCA All-Region honorees and 48 All A-10 selections.

- Virginia.
- Robbins led the Monarch offense to new heights as hitters finished second in Conference USA in 2021 and 2022, hitting a .301 and a .296 team average,
- In 2021, the Monarchs finish second in the country with 105 home runs, smashing the previous home run record of 67, followed by a 2022 squad that hit 128 home runs as a team, finishing third nationally.
- Robbins offense finished in the top 15 nationally in home runs, home runs per game, scoring and slugging percentage.
- · Robbins played at Western Kentucky University and was a 10th round draft pick by the Atlanta Braves in 2011.
- Seth Voltz joins the Fighting Irish after spending the 2022 season under Stiffler at VCU, and previously worked as an assistant coach at Wofford College.
- Voltz led the Rams to the 2022 Atlantic 10 Championship, winning 17-consecutive games `Hill Regional where they notched wins over North Carolina and Georgia.
- VCU finished the 2022 campaign with a 42-20 record, and ranked in the top 20 in Division I in ERA (3.91 -9th), WHIP (1.29 – 12th) and walks allowed per nine innings (3.12 - 10th).
- Voltz was an assistant coach with the Wofford Terriers from 2017-20.
- · He helped the Terriers win the first Southern Conference Regular Season Championship in program history in 2021, after a 36-21 regular season and a 21-9 SoCon record.
- The 492 strikeouts in the 2021 campaign is the second-most in SoCon history and the third-most in program history.
- · After graduating from VCU in 2012, where he was a four-year letterwinner under Stiffler, he began his coaching career as the Rams' volunteer coach and then coached as an assistant at UT Martin from 2015-16.
- Stiffler completed his staff with the hiring of Duke alum Ryan Munger from Davidson College as his volunteer coach. Munger has served as an assistant coach for the past seven seasons, and was elevated to recruiting coordinator in July of 2018.

Meet the Assistants

NDBASEBALL

· Assistant coach Logan Robbins joined the Irish after spending seven seasons at Old Dominion in Norfolk,

2023 NOTRE DAME BASEBALL GAME NOTES

2023 ROSTER												
No. Name	Pronunciation	CI.	Pos.	Ht.	Wt.	B/T	Hometown/Previous School					
3 Estevan Moreno		Fr.	INF	6-2	200	R/R	Hanover Park, IL /Montini Catholic					
4 Carter Putz		Gr.	INF	6-0	210	R/R	Belton, MO/Bishop Miege					
6 TJ Williams		Jr.	OF	5-11	185	R/L	Germantown, MD/Georgetown Prep					
7 Jack Zyska	ZIS-ka	Gr.	OF	5-11	180	R/R	Berkeley Heights, NJ/Seton Hall Prep					
8 Danny Neri	knee-RYE	Jr.	C	6-1	195	L/R	Macclenny, FL/ Bishop John J. Snyder					
9 RJ Rickabaugh		Fr.	C	5-11	190	L/R	Coatesville, PA/Coatesville Area					
10 Rory Fox		Fr.	INF/RHP	6-2	185	L/R	Waukesha, WI Catholic Memoria					
11 Jack Penney		So.	INF	6-0	185	L/R	Wakefield, MA/Phillips Academy					
12 Connor Hincks	HINKS	Jr.	INF	6-2	180	L/R	Western Springs, IL/Benet Academy/Virginia					
13 Joey Spence		So.	C	6-0	195	L/R	West Bend, IN/West Bend East					
14 Zack Prajzner	PRIZE-ner	Gr.	INF	6-0	200	R/R	Carlsbad, CA/San Marcos					
16 Drayk Bowen	Drake	Fr.	INF	6-2	225	R/R	Merrillville, IN/ Andrean					
17 Aidan Tyrell	TAIR-uhl	Gr.	LHP	6-0	165	L/L	Joliet, IL/Joliet Catholic Academy					
18 Nick Juaire	JU-AIR	Gr.	C/OF	5-8	180	S/R	Farmington, MN/Iowa Western JC / TCL					
19 Casey Kmet		RS Jr.	INF	5-10	210	R/R	Arlington Heights, IL/St. Viator					
20 Nick DeMarco		So.	INF/RHP	5-11	185	R/R	St. Charles, IL/St. Charles North					
21 Brady Gumpf		Jr.	OF	6-1	195	R/R	South Bend, IN/St. Joseph					
22 Peter Fasciglione		Fr.	INF	6-2	195	L/R	Harrison, NY/Iona Prep					
23 Carter Bosch		Gr.	RHP	6-2	205	R/R	McLean, VA/Potomac					
24 Jack Findlay	FIN-dlay	So.	LHP	6-3	200	L/L	Ledgewood, NJ/Roxbury					
25 Ryan Lynch		Jr.	LHP	6-2	200	R/L	Granger, IN/Penr					
26 Caden Spivey		Fr.	RHP	6-1	180	R/R	Soperton, GA/Vidalia Comprehensive					
28 Hunter Russell		Fr.	INF	6-3	190	L/R	Jacksonville, FL/Episcopa					
29 David Lally Jr.		Fr.	RHP	6-4	210	R/R	Grand Blanc, MI/Grand Blanc Community					
30 DM Jefferson		So.	OF	6-0	200	L/R						
32 Matt Bedford		Jr.	RHP	6-1	200	R/R	Staten Island, NY/St. Peter's Boys HS					
33 Radek Birkholz	RAD-ick	So.	RHP	6-0	200	R/R	Highlands Ranch, CO/Valor Christiar					
34 Vinny Martinez		Gr.	C	6-2	235	R/R	San Marcos, CA/San Marcos					
36 Zach Kempe	kemp	So.	RHP	6-1	185	R/R	St. Charles, IL/St. Charles North					
38 Xavier Hirsch	·	Fr.	RHP	6-5	185	L/R	Mansfield, TX/Mansfield					
40 Aidan Krupp		So.	RHP	6-3	220	R/R	River Forest, IL/Oak Park & River Forest					
41 Jackson Dennies		Jr.	RHP	6-4	240	R/R	New Orleans, LA/Archbishop Rumme					
42 Brooks Coetzee III	COAT-zee	Gr.	OF	6-1	210	R/R	Mahomet, IL/Mahomet-Seymou					
43 Will Mercer	22 222	Gr.	LHP	6-1	210	L/L	Houston, TX/Strake Jesuit Prep					
44 Blake Hely		Gr.	RHP	6-1	190	R/R	Coral Springs, FL/St. Thomas Aquina:					
45 Justin Moore		Gr.	RHP	6-5	235	R/R	Austin, TX/Vandergrif					
	IND-wed-uhl						St. Louis, MO/St. Louis University HS					
· · · · · · · · · · · · · · · · · · ·	LITE WCG GIR						Windermere, FL/West Orange					
45 Justin Moore 47 Tony Lindwedel 49 Ricky Reeth 50 Sammy Cooper	LIND-wed-uhl	Gr. Jr. So. Jr.	C RHP RHP	6-5 5-11 6-2 5-11	185 190 190	R/R R/R L/R R/R	St. Louis, MO/St. Louis l					

John P. and Catherine Murphy Head Baseball Coach - 5 Shawn Stiffler (George Mason '01)

Assistant Coach - 2 Logan Robbins (Western Kentucky University '12)

Assistant Coach - 5 Seth Voltz (Virginia Commonwealth University '12)

Volunteer Assistant Coach - 37 Ryan Munger (Duke '13)



Day				2023 SC	HEDULE			
Samiday	Day	Date	Opponent	Site		Time (Eastern)	Results	Decision
Sanday	Friday	Feb. 17	Lipscomb	Nashville, TN	ESPN+	3:00 p.m.	L, 5-4	L: Hely (0-1)
Finday	Saturday	Feb. 18	Lipscomb			3:00 p.m.	W, 8-4	W: Tyrell (1-0)
Saurday Feb 25								\ /
Sunday								
Firlday March Ma								
Saturday March UAB Bimmigham, Al CSPN 300,mm W,7-3 W. Merrer (1-4)								
Sunday March Sergia Tech* Affanta, GA ACOIX 600 p.m. L, 7-4 L. Bedford (1-1)	,							
Finday								
Saturday March 11 Georgia Jech* Atlanta, GA ACOIX 200 pm L15-2 L Birkholz (0-1)								
Saturday March 11 Georgia Eche*								
Tuesday								
Saturday March 18 Wale Forest* Winston-Salem, NC ACONX 12:00 pm. L, 12:3 E Bedford (1-2) Sunday March 19 Wake Forest* Winston-Salem, NC ACONX 1:00 pm. W, 3:1 W: Findlay (3-0) Winston-Salem, NC ACONX 1:00 pm. W, 3:1 W: Findlay (3-0) W:			•					
Saturday March 18 Wake Forest* Winston-Salem, NC ACON 1-00 p.m. 1,12-3 L: Bedford (1-2)								
Sunday March 21 Valparaiso Notre Dame, IN ACCNX 4:00 p.m. W, 8-4 W: Cooper (2-0)								
Tuesday March 21 Valparaiso Notre Dame, IN ACCNX 3:00 p.m. W, 8-4 W: Tyrell (3-1)								
Friday March 24 Louisville* Notre Dame, IN ACCN 3:00 p.m. W, 4-3 W: Fyrell (3-1)								
Sunday March 26 Louisville* Notre Dame, IN ACCNX 11:00 p.m. L, 2-1 L: Birkholz (0-2)								
Sunday March 26 Louisville* Notre Dame, IN ACCNX Company Louisville* Strikholz (0-2) Tuesday March 28 Butler Notre Dame, IN ACCNX Stop p.m. W, 4-0 W: Tyrell (4-1) Friday March 31 North Carolina* Notre Dame, IN ACCNX 3:00 p.m. L, 10-8 L: Birkholz (0-1) Sunday April 2 North Carolina* Notre Dame, IN ACCNX 12:00 p.m. L, 5-2 L: Findlay (4-1) Sunday April 2 North Carolina* Notre Dame, IN ACCNX 3:30 p.m. W, 9-1 W: Tyrell (5-1) Thursday April 4 Northwestern Notre Dame, IN ACCNX 3:00 p.m. W, 10-8 W: Mercer (2-0) Friday April 6 Pitt* Pittsburgh, PA ACCNX 3:00 p.m. W; 10-8 W: Mercer (2-0) Friday April 8 Pitt* Pittsburgh, PA ACCNX 3:00 p.m. W; 11-2 W: Myrell (6-1) Saturday April 8 Pitt* Pittsburgh, PA ACCNX 4:00 p.m. L: 9-5 L: Cooper (2-1) L: Lyrach (0-1) Erday April 11 Michigan State Notre Dame, IN ACCNX 4:00 p.m. L: 7-6 (11) L: Lyrach (0-1) Erday April 15 Clemson * Clemson, SC ACCNX 4:00 p.m. L: 5-1 L: Findlay (4-2) Sunday April 15 Clemson* Clemson, SC ACCNX 4:00 p.m. L: 6-4 L: Birkholz (0-3) Tuesday April 18 Valparaiso Notre Dame, IN ACCNX 4:00 p.m. L: 6-4 L: Birkholz (0-3) Tuesday April 19 Western Michigan Notre Dame, IN ACCNX 4:00 p.m. L: 6-4 L: Birkholz (0-3) Tuesday April 21 Virginia* Notre Dame, IN ACCNX 4:00 p.m. W: 2-1 W: Reeth (1-0) W: Hely (2-1) W: Hel				•				
Tuesday								
Friday								
Sunday April 2								
Sunday April 2								
Thursday								
Thursday	•							
Friday April 7 Pitt* Pittsburgh, PA ACCNX 3:00 p.m. W: 11-2 W: Tyrell (6-1)' Saturday April 8 Pitt* Pittsburgh, PA ACCNX 1:00 p.m. L: 9-5 L: Cooper (2-1) Tuesday April 11 Michigan State Notre Dame, IN ACCNX 6:00 p.m. L: 7-6 (11) L: Lynch (0-1) Friday April 14 Clemson* Clemson, SC ACCNX 4:00 p.m. L: 5-1 L: Findlay (4-2) Sunday April 16 Clemson* Clemson, SC ACCNX 4:00 p.m. L: 5-1 L: Findlay (4-2) Sunday April 18 Valparaiso Notre Dame, IN ACCNX 4:00 p.m. W: 7-3 W: Cooper (3-1) Wednesday April 19 Western Michigan Notre Dame, IN ACCNX 4:00 p.m. W: 10-2 W: Reeth (1-0) Friday April 23 Virginia* Notre Dame, IN ACCNX 2:00 p.m. W: 10-2 W: Tyrell (7-1) Sunday April 25 Michigan State Lansing, MI B1G+								
Saturday April 8								
Tuesday								
Friday								
Saturday April 15 Clemson* Clemson, SC ACCNX 4:00 p.m. L: 5-1 L: Findlay (4-2) Sunday April 16 Clemson, SC ACCNX 1:00 p.m. L: 6-4 L: Birkholz (0-3) Tuesday April 18 Valparaiso Notre Dame, IN ACCNX 4:00 p.m. W: 7-1 W: Cooper (3-1) Wednesday April 19 Western Michigan Notre Dame, IN ACCNX 6:00 p.m. W: 2-1 W: Reeth (1-0) Friday April 23 Virginia* Notre Dame, IN ACCNX 12:00 p.m. W: 10-2 W: Hely (2-1) Sunday April 23 Virginia* Notre Dame, IN ACCNX 3:30 p.m. W: 5-4 W: Spivey (2-0) Tuesday April 23 Michigan State Lansing, MI B1G+ 6:00 p.m. L: 12-5 L: Bedford (1-3) Friday April 28 Florida State* Notre Dame, IN ACCNX 4:00 p.m. W: 12-2 W: Hely (3-1) Suday April 29 Florida State* Notre Dame, IN ACCNX 3:00 p.m.								
Sunday April 16 Clemson* Clemson, SC ACCNX 1:00 p.m. L: 6-4 L: Birkholz (0-3) Tuesday April 18 Valparaiso Notre Dame, IN ACCNX 4:00 p.m. W: 7-3 W: Cooper (3-1) Wednesday April 19 Western Michigan Notre Dame, IN ACCNX 6:00 p.m. W: 2-1 W: Reeth (1-0) Friday April 21 Virginia* Notre Dame, IN ACCNX 12:00 p.m. W: 10-2 W: Tyrell (7-1) Sunday April 23 Virginia* Notre Dame, IN ACCNX 3:30 p.m. W: 5-4 W: Spivey (2-0) Tuesday April 25 Michigan State Lansing, MI B1G+ 6:00 p.m. L: 12-5 L: Bedford (1-3) Friday April 28 Florida State* Notre Dame, IN ACCNX 6:00 p.m. L: 12-5 L: Bedford (1-3) Saturday April 30 Florida State* Notre Dame, IN ACCNX 4:00 p.m. W: 12-2 W: Hely (3-1) Sunday May 2 Bowling Green Notre Dame, IN ACCN								
Tuesday April 18 Valparaiso Notre Dame, IN ACCNX 4:00 p.m. W: 7-3 W: Cooper (3-1) Wednesday April 19 Western Michigan Notre Dame, IN ACCNX 6:00 p.m. W: 2-1 W: Reeth (1-0) Friday April 21 Virginia* Notre Dame, IN ACCNX 12:00 p.m. W: 10-7 W: Tyrell (7-1) Sunday April 23 Virginia* Notre Dame, IN ACCNX 3:30 p.m. W: 5-4 W: Spivey (2-0) Tuesday April 25 Michigan State Lansing, MI B1G+ 6:00 p.m. L: 12-5 L: Bedford (1-3) Friday April 29 Florida State* Notre Dame, IN ACCNX 4:00 p.m. L: 3-2 L: Tyrell (7-2) Saturday April 29 Florida State* Notre Dame, IN ACCNX 4:00 p.m. W: 12-2 W: Hely (3-1) Sunday April 30 Florida State* Notre Dame, IN ACCNX 3:00 p.m. W: 12-8 W: Spivey (3-0) Tuesday May 2 Bowling Green Notre Dame, IN <								
Wednesday April 19 Western Michigan Notre Dame, IN ACCNX 6:00 p.m. W: 2-1 W: Reeth (1-0) Friday April 21 Virginia* Notre Dame, IN ACCNX 6:00 p.m. W: 10-7 W: Tyrell (7-1) Sunday April 23 Virginia* Notre Dame, IN ACCNX 3:30 p.m. W: 5-4 W: Spivey (2-0) Tuesday April 25 Michigan State Lansing, MI B1G+ 6:00 p.m. L: 12-5 L: Bedford (1-3) Friday April 28 Florida State* Notre Dame, IN ACCNX 6:00 p.m. L: 12-5 L: Bedford (1-3) Friday April 30 Florida State* Notre Dame, IN ACCNX 4:00 p.m. W: 12-2 W: Hely (3-1) Sunday April 30 Florida State* Notre Dame, IN ACCNX 3:00 p.m. W: 12-8 W: Spivey (3-0) Tuesday May 2 Bowling Green Notre Dame, IN ACCNX 6:00 p.m. Canceled Thursday May 4 NC State* Notre Dame, IN ACCNX 5:00 p.m.<								
Friday	•							
Sunday April 23 Virginia* Notre Dame, IN ACCNX 12:00 p.m. W: 10-2 W: Hely (2-1) Sunday April 23 Virginia* Notre Dame, IN ACCNX 3:30 p.m. W: 5-4 W: Spivey (2-0) Tuesday April 25 Michigan State Lansing, MI B1G+ 6:00 p.m. L: 12-5 L: Bedford (1-3) Friday April 28 Florida State* Notre Dame, IN ACCNX 6:00 p.m. L: 3-2 L: Tyrell (7-2) Saturday April 29 Florida State* Notre Dame, IN ACCNX 4:00 p.m. W: 12-2 W: Hely (3-1) Sunday April 30 Florida State* Notre Dame, IN ACCNX 3:00 p.m. W: 12-2 W: Hely (3-1) Sunday April 30 Florida State* Notre Dame, IN ACCNX 3:00 p.m. W: 12-2 W: Hely (3-1) Tuesday May 2 Bowling Green Notre Dame, IN ACCNX 5:00 p.m. L: 5-1 L: Hely (3-2) Friday May 5 NC State* Notre Dame, IN ACCNX								
Sunday April 23 Virginia* Notre Dame, IN ACCNX 3:30 p.m. W: 5-4 W: Spivey (2-0) Tuesday April 25 Michigan State Lansing, MI B1G+ 6:00 p.m. L: 12-5 L: Bedford (1-3) Friday April 28 Florida State* Notre Dame, IN ACCNX 6:00 p.m. L: 3-2 L: Tyrell (7-2) Saturday April 29 Florida State* Notre Dame, IN ACCNX 4:00 p.m. W: 12-2 W: Hely (3-1) Sunday April 30 Florida State* Notre Dame, IN ACCNX 6:00 p.m. Canceled Tuesday May 2 Bowling Green Notre Dame, IN ACCNX 6:00 p.m. Canceled Thursday May 4 NC State* Notre Dame, IN ACCNX 5:00 p.m. L: 5-1 L: Hely (3-2) Saturday May 6 NC State* Notre Dame, IN ACCNX 2:00 p.m. L: 6-1 L: Spivey (3-1) Friday May 12 Akron Notre Dame, IN ACCNX 7:00 p.m. W: 5-2 W: Mercer								
Tuesday April 25 Michigan State Lansing, MI B1G+ 6:00 p.m. L: 12-5 L: Bedford (1-3) Friday April 28 Florida State* Notre Dame, IN ACCNX 6:00 p.m. L: 3-2 L: Tyrell (7-2) Saturday April 29 Florida State* Notre Dame, IN ACCNX 4:00 p.m. W: 12-2 W: Hely (3-1) Sunday April 30 Florida State* Notre Dame, IN ACCNX 3:00 p.m. W: 12-8 W: Spivey (3-0) Tuesday May 2 Bowling Green Notre Dame, IN ACCNX 6:00 p.m. Canceled Thursday May 4 NC State* Notre Dame, IN ACCNX 5:00 p.m. W: 9-7 W: Birkholz (1-3) Friday May 5 NC State* Notre Dame, IN ACCNX 5:00 p.m. L: 5-1 L: Hely (3-2) Saturday May 6 NC State* Notre Dame, IN ACCNX 2:00 p.m. L: 6-1 L: Spivey (3-1) Friday May 12 Akron Notre Dame, IN ACCNX 7:00 p.m. W: 5-2 W: Mercer (3-0) Saturday May 13 Akron Notre Dame, IN ACCNX 3:00 p.m. W: 5-2 W: Mercer (3-0) Saturday May 14 Akron Notre Dame, IN ACCNX 1:00 p.m. W: 5-4 W: Spivey (4-1) Sunday May 14 Akron Notre Dame, IN ACCNX 1:00 p.m. W: 2-1 W: Birkholz (2-3) Tuesday May 16 Northwestern Wrigley Field B1G+ 6:00 p.m. L: 8-7 (11) L: Mercer (3-1) Thursday May 18 Boston College* Boston, MA ACCNX 6:00 p.m. L: 7-2 L: Hely (3-3) Saturday May 20 Boston College* Fenway Park ACCN 7:00 p.m. L: 8-4 L: Dennies (0-3) Wednesday May 24 Pitt \ Durham, NC ACCN 11:00 p.m. L: 9-5 L: Tyrell (8-3)								
Friday April 28 Florida State* Notre Dame, IN ACCNX 6:00 p.m. L:3-2 L:Tyrell (7-2) Saturday April 29 Florida State* Notre Dame, IN ACCNX 4:00 p.m. W: 12-2 W: Hely (3-1) Sunday April 30 Florida State* Notre Dame, IN ACCNX 3:00 p.m. W: 12-8 W: Spivey (3-0) Tuesday May 2 Bowling Green Notre Dame, IN ACCNX 6:00 p.m. Canceled Thursday May 4 NC State* Notre Dame, IN ACCNX 5:00 p.m. U: 5-1 L: Hely (3-2) Friday May 5 NC State* Notre Dame, IN ACCNX 5:00 p.m. L: 5-1 L: Hely (3-2) Saturday May 6 NC State* Notre Dame, IN ACCNX 2:00 p.m. L: 6-1 L: Spivey (3-1) Friday May 12 Akron Notre Dame, IN ACCNX 7:00 p.m. W: 5-2 W: Mercer (3-0) Saturday May 13 Akron Notre Dame, IN ACCNX 3:00 p.m. W: 5-4 W: Spivey (4-1) Sunday May 14 Akron Notre Dame, IN ACCNX 1:00 p.m. W: 2-1 W: Birkholz (2-3) Tuesday May 16 Northwestern Wrigley Field B1G+ 6:00 p.m. U: 8-7 (11) L: Mercer (3-1) Thursday May 18 Boston College* Boston, MA ACCNX 6:00 p.m. L: 7-2 L: Hely (3-3) Saturday May 20 Boston College* Boston, MA ACCNX 12:00 p.m. L: 8-4 L: Dennies (0-3) Wednesday May 24 Pitt^ Durham, NC ACCN 11:00 p.m. L: 9-5 L: Tyrell (8-3)								
Saturday April 29 Florida State* Notre Dame, IN ACCNX 4:00 p.m. W: 12-2 W: Hely (3-1) Sunday April 30 Florida State* Notre Dame, IN ACCNX 3:00 p.m. W: 12-8 W: Spivey (3-0) Tuesday May 2 Bowling Green Notre Dame, IN ACCNX 6:00 p.m. Canceled Thursday May 4 NC State* Notre Dame, IN ACCNX 5:00 p.m. L: 5-1 L: Hely (3-2) Friday May 6 NC State* Notre Dame, IN ACCNX 2:00 p.m. L: 6-1 L: Spivey (3-1) Friday May 12 Akron Notre Dame, IN ACCNX 7:00 p.m. W: 5-2 W: Mercer (3-0) Saturday May 13 Akron Notre Dame, IN ACCNX 3:00 p.m. W: 5-4 W: Spivey (4-1) Sunday May 14 Akron Notre Dame, IN ACCNX 1:00 p.m. W: 5-4 W: Birkholz (2-3) Tuesday May 16 Northwestern Wrigley Field B1G+ 6:00 p.m. L: 8-7 (11) L: Mercer (3-1)								
Sunday April 30 Florida State* Notre Dame, IN ACCNX 3:00 p.m. W: 12-8 W: Spivey (3-0) Tuesday May 2 Bowling Green Notre Dame, IN ACCNX 6:00 p.m. Canceled Thursday May 4 NC State* Notre Dame, IN ACCN 7:00 p.m. W: 9-7 W: Birkholz (1-3) Friday May 5 NC State* Notre Dame, IN ACCNX 5:00 p.m. L: 5-1 L: Hely (3-2) Saturday May 6 NC State* Notre Dame, IN ACCNX 2:00 p.m. L: 6-1 L: Spivey (3-1) Friday May 12 Akron Notre Dame, IN ACCNX 7:00 p.m. W: 5-2 W: Mercer (3-0) Saturday May 13 Akron Notre Dame, IN ACCNX 3:00 p.m. W: 5-4 W: Spivey (4-1) Sunday May 14 Akron Notre Dame, IN ACCNX 1:00 p.m. W: 2-1 W: Birkholz (2-3) Tuesday May 16 Northwestern Wrigley Field B1G+ 6:00 p.m. L: 8-7 (11) L: Mercer (3-1) Thursday May 18 Boston College* Boston, MA ACCNX 6:00 p.m. W: 5-1 W: Tyrell (8-2) Friday May 20 Boston College* Boston, MA ACCNX 1:00 p.m. L: 8-4 L: Dennies (0-3) Wednesday May 24 Pitt^ Durham, NC ACCN 11:00 p.m. L: 9-5 L: Tyrell (8-3)								
TuesdayMay 2Bowling GreenNotre Dame, INACCNX6:00 p.m.CanceledThursdayMay 4NC State*Notre Dame, INACCN7:00 p.m.W: 9-7W: Birkholz (1-3)FridayMay 5NC State*Notre Dame, INACCNX5:00 p.m.L: 5-1L: Hely (3-2)SaturdayMay 6NC State*Notre Dame, INACCNX2:00 p.m.L: 6-1L: Spivey (3-1)FridayMay 12AkronNotre Dame, INACCNX7:00 p.m.W: 5-2W: Mercer (3-0)SaturdayMay 13AkronNotre Dame, INACCNX3:00 p.m.W: 5-4W: Spivey (4-1)SundayMay 14AkronNotre Dame, INACCNX1:00 p.m.W: 2-1W: Birkholz (2-3)TuesdayMay 16NorthwesternWrigley FieldB1G+6:00 p.m.L: 8-7 (11)L: Mercer (3-1)ThursdayMay 18Boston College*Boston, MAACCNX6:00 p.m.W: 5-1W: Tyrell (8-2)FridayMay 19Boston College*Fenway ParkACCN7:00 p.m.L: 7-2L: Hely (3-3)SaturdayMay 20Boston College*Boston, MAACCNX12:00 p.m.L: 8-4L: Dennies (0-3)WednesdayMay 24Pitt^Durham, NCACCN11:00 p.m.L: 9-5L: Tyrell (8-3)								
Thursday May 4 NC State* Notre Dame, IN ACCN 7:00 p.m. W: 9-7 W: Birkholz (1-3) Friday May 5 NC State* Notre Dame, IN ACCNX 5:00 p.m. L: 5-1 L: Hely (3-2) Saturday May 6 NC State* Notre Dame, IN ACCNX 2:00 p.m. L: 6-1 L: Spivey (3-1) Friday May 12 Akron Notre Dame, IN ACCNX 7:00 p.m. W: 5-2 W: Mercer (3-0) Saturday May 13 Akron Notre Dame, IN ACCNX 3:00 p.m. W: 5-4 W: Spivey (4-1) Sunday May 14 Akron Notre Dame, IN ACCNX 1:00 p.m. W: 5-4 W: Spivey (4-1) Tuesday May 16 Northwestern Wrigley Field B1G+ 6:00 p.m. L: 8-7 (11) L: Mercer (3-1) Thursday May 18 Boston College* Boston, MA ACCNX 6:00 p.m. W: 5-1 W: Tyrell (8-2) Friday May 19 Boston College* Boston, MA ACCNX 12:00 p.m. <								, , ,
Friday May 5 NC State* Notre Dame, IN ACCNX 5:00 p.m. L: 5-1 L: Hely (3-2) Saturday May 6 NC State* Notre Dame, IN ACCNX 2:00 p.m. L: 6-1 L: Spivey (3-1) Friday May 12 Akron Notre Dame, IN ACCNX 7:00 p.m. W: 5-2 W: Mercer (3-0) Sunday May 13 Akron Notre Dame, IN ACCNX 3:00 p.m. W: 5-4 W: Spivey (4-1) Sunday May 14 Akron Notre Dame, IN ACCNX 1:00 p.m. W: 5-4 W: Spivey (4-1) Tuesday May 16 Northwestern Wrigley Field B1G+ 6:00 p.m. L: 8-7 (11) L: Mercer (3-1) Thursday May 18 Boston College* Boston, MA ACCNX 6:00 p.m. W: 5-1 W: Tyrell (8-2) Friday May 19 Boston College* Fenway Park ACCN 7:00 p.m. L: 7-2 L: Hely (3-3) Saturday May 20 Boston College* Boston, MA ACCN 12:00 p.m.	•						W: 9-7	W: Birkholz (1-3)
SaturdayMay 6NC State*Notre Dame, INACCNX2:00 p.m.L: 6-1L: Spivey (3-1)FridayMay 12AkronNotre Dame, INACCNX7:00 p.m.W: 5-2W: Mercer (3-0)SaturdayMay 13AkronNotre Dame, INACCNX3:00 p.m.W: 5-4W: Spivey (4-1)SundayMay 14AkronNotre Dame, INACCNX1:00 p.m.W: 2-1W: Birkholz (2-3)TuesdayMay 16NorthwesternWrigley FieldB1G+6:00 p.m.L: 8-7 (11)L: Mercer (3-1)ThursdayMay 18Boston College*Boston, MAACCNX6:00 p.m.W: 5-1W: Tyrell (8-2)FridayMay 19Boston College*Fenway ParkACCN7:00 p.m.L: 7-2L: Hely (3-3)SaturdayMay 20Boston College*Boston, MAACCNX12:00 p.m.L: 8-4L: Dennies (0-3)WednesdayMay 24Pitt^Durham, NCACCN11:00 p.m.L: 9-5L: Tyrell (8-3)			NC State*			5:00 p.m.	L: 5-1	
FridayMay 12AkronNotre Dame, INACCNX7:00 p.m.W: 5-2W: Mercer (3-0)SaturdayMay 13AkronNotre Dame, INACCNX3:00 p.m.W: 5-4W: Spivey (4-1)SundayMay 14AkronNotre Dame, INACCNX1:00 p.m.W: 2-1W: Birkholz (2-3)TuesdayMay 16NorthwesternWrigley FieldB1G+6:00 p.m.L: 8-7 (11)L: Mercer (3-1)ThursdayMay 18Boston College*Boston, MAACCNX6:00 p.m.W: 5-1W: Tyrell (8-2)FridayMay 19Boston College*Fenway ParkACCN7:00 p.m.L: 7-2L: Hely (3-3)SaturdayMay 20Boston College*Boston, MAACCNX12:00 p.m.L: 8-4L: Dennies (0-3)WednesdayMay 24Pitt^Durham, NCACCN11:00 p.m.L: 9-5L: Tyrell (8-3)	Saturday		NC State*	Notre Dame, IN	ACCNX	2:00 p.m.	L: 6-1	L: Spivey (3-1)
SundayMay 14AkronNotre Dame, INACCNX1:00 p.m.W: 2-1W: Birkholz (2-3)TuesdayMay 16NorthwesternWrigley FieldB1G+6:00 p.m.L: 8-7 (11)L: Mercer (3-1)ThursdayMay 18Boston College*Boston, MAACCNX6:00 p.m.W: 5-1W: Tyrell (8-2)FridayMay 19Boston College*Fenway ParkACCN7:00 p.m.L: 7-2L: Hely (3-3)SaturdayMay 20Boston College*Boston, MAACCNX12:00 p.m.L: 8-4L: Dennies (0-3)WednesdayMay 24Pitt^Durham, NCACCN11:00 p.m.L: 9-5L: Tyrell (8-3)	Friday		Akron	Notre Dame, IN	ACCNX	7:00 p.m.	W: 5-2	W: Mercer (3-0)
Tuesday May 16 Northwestern Wrigley Field B1G+ 6:00 p.m. L: 8-7 (11) L: Mercer (3-1) Thursday May 18 Boston College* Boston, MA ACCNX 6:00 p.m. W: 5-1 W: Tyrell (8-2) Friday May 19 Boston College* Fenway Park ACCN 7:00 p.m. L: 7-2 L: Hely (3-3) Saturday May 20 Boston College* Boston, MA ACCNX 12:00 p.m. L: 8-4 L: Dennies (0-3) Wednesday May 24 Pitt^ Durham, NC ACCN 11:00 p.m. L: 9-5 L: Tyrell (8-3)	Saturday	May 13	Akron	Notre Dame, IN	ACCNX	3:00 p.m.	W: 5-4	W: Spivey (4-1)
Thursday May 18 Boston College* Boston, MA ACCNX 6:00 p.m. W: 5-1 W: Tyrell (8-2) Friday May 19 Boston College* Fenway Park ACCN 7:00 p.m. L: 7-2 L: Hely (3-3) Saturday May 20 Boston College* Boston, MA ACCNX 12:00 p.m. L: 8-4 L: Dennies (0-3) Wednesday May 24 Pitt^ Durham, NC ACCN 11:00 p.m. L: 9-5 L: Tyrell (8-3)	Sunday		Akron	Notre Dame, IN			W: 2-1	W: Birkholz (2-3)
Friday May 19 Boston College* Fenway Park ACCN 7:00 p.m. L: 7-2 L: Hély (3-3) Saturday May 20 Boston College* Boston, MA ACCNX 12:00 p.m. L: 8-4 L: Dennies (0-3) Wednesday May 24 Pitt^ Durham, NC ACCN 11:00 p.m. L: 9-5 L: Tyrell (8-3)	Tuesday	May 16		Wrigley Field		6:00 p.m.		L: Mercer (3-1)
Saturday May 20 Boston College* Boston, MA ACCNX 12:00 p.m. L: 8-4 L: Dennies (0-3) Wednesday May 24 Pitt^ Durham, NC ACCN 11:00 p.m. L: 9-5 L: Tyrell (8-3)		May 18						
Wednesday May 24 Pitt^ Durham, NC ACCN 11:00 p.m. L: 9-5 L: Tyrell (8-3)	,							
		May 20						
Friday May 26 Wake Forest \ Durham, NC ACCN 7:00 p.m.							L: 9-5	L: Tyrell (8-3)
	Friday	May 26	Wake Forest∧	Durham, NC	ACCN	7:00 p.m.		

^{*}Atlantic Coast Conference Games // All times Eastern // All dates, times and broadcast schedules subject to change Home games in **BOLD** played at Frank Eck Stadium

ACC Network Extra games available on ESPN apps and watchespn.com



[^] ACC Championship

2023 OVERALL STATISTICS



2023 Notre Dame Baseball Overall Statistics for Notre Dame (as of May 24, 2023) (All games Sorted by Batting avg)

Record: 30-23 Home: 17-7 Away: 11-14 Neutral: 2-2 ACC: 15-15

Player	avg	gp-gs	ab	r	h	2b	3b	hr	rbi	tb	slg%	bb	hp	so	gdp	ob%	sf	sh	sb-att	ро	а	е	fld%
34 Vinny Martinez	.307	41-41	140	24	43	9	1	10	38	84	.600	18	4	40	2	.399	1	1	1-1	110	13	1	.992
14 Zack Prajzner	.304	53-53	204	43	62	15	1	7	31	100	.490	27	9	36	2	.403	3	1	4-5	63	142	6	.972
4 Carter Putz	.292	53-53	202	40	59	14	0	8	41	97	.480	25	3	31	2	.377	1	0	5-7	455	23	8	.984
42 Brooks Coetzee	.252	51-47	159	28	40	8	1	3	27	59	.371	15	30	33	1	.417	0	3	9-13	66	1	1	.985
30 DM Jefferson	.250	44-36	116	13	29	8	1	1	11	42	.362	14	6	30	2	.355	2	3	10-11	36	0	2	.947
6 TJ Williams	.249	53-52	193	35	48	8	3	4	16	74	.383	13	12	50	1	.333	1	11	9-13	130	3	2	.985
21 Brady Gumpf	.244	35-19	82	7	20	5	0	2	7	31	.378	1	3	29	0	.267	4	0	1-1	41	0	0	1.000
11 Jack Penney	.241	46-46	170	38	41	4	1	10	27	77	.453	26	2	43	3	.347	1	3	8-8	41	97	5	.965
8 Danny Neri	.208	44-36	125	18	26	3	2	4	18	45	.360	18	4	36	0	.327	0	3	1-1	317	27	2	.994
3 Estevan Moreno	.202	51-50	173	26	35	3	0	7	23	59	.341	18	6	63	0	.298	1	0	6-8	72	140	7	.968
13 Joey Spence	.333	8-1	9	1	3	0	0	1	2	6	.667	1	1	4	0	.455	0	0	0-0	1	0	0	1.000
47 Tony Lindwedel	.333	4-0	3	2	1	0	0	1	2	4	1.333	0	0	1	0	.333	0	0	0-0	1	0	0	1.000
18 Nick Juaire	.245	32-12	53	5	13	1	0	1	15	17	.321	5	2	9	2	.328	1	2	0-0	0	0	0	.000
19 Casey Kmet	.205	25-10	39	7	8	1	0	0	2	9	.231	5	2	8	0	.326	0	2	2-2	12	13	4	.862
12 Connor Hincks	.167	7-1	6	1	1	0	0	0	1	1	.167	2	0	2	0	.375	0	0	0-0	12	0	0	1.000
7 Jack Zyska	.146	17-14	48	7	7	2	0	1	10	12	.250	6	1	20	0	.250	1	0	2-2	12	0	0	1.000
20 Nick DeMarco	.059	23-6	34	5	2	0	0	0	0	2	.059	3	4	18	1	.220	0	0	1-2	5	12	0	1.000
10 Rory Fox	.000	1-0	1	0	0	0	0	0	0	0	.000	1	0	0	0	.500	0	0	0-0	0	0	0	.000
Totals	.249	53	1757	300	438	81	10	60	271	719	.409	198	89	453	16	.352	16	29	59-74	1400	526	45	.977
Opponents	.246	53	1776	269	437	98	7	60	252	729	.410	195	65	440	26	.340	15	12	39-56	1388	424	50	.973

LOB - Team (401), Opp (394). DPs turned - Team (37), Opp (26). IBB - Team (2), C Putz 1, Z Prajzner 1, Opp (3). Picked off - C Kmet 2, T Williams 2, E Moreno 1, DM Jefferson 1, D Neri 1, B Coetzee 1, J Penney 1, Z Prajzner 1.

(All games Sorted by Earned run avg)

Player	era	w-l	арр	gs	cg	sho	sv	ip	h	r	er	bb	so	2b	3b	hr	b/avg	wp	hp	bk	sfa	sha
17 Aidan Tyrell	3.36	8-3	16	6	0	0/1	1	69.2	64	36	26	26	59	11	1	9	.243	3	4	0	2	4
44 Blake Hely	5.22	3-3	16 1	14	0	0/0	0	70.2	64	42	41	28	73	20	1	13	.240	5	13	0	2	1
G Peacock	0.00	0-0	1	0	0	0/0	0	1.0	1	1	0	1	0	0	0	0	.200	1	1	0	0	0
45 Justin Moore	1.35	0-0	10	0	0	0/1	0	13.1	9	4	2	11	9	1	0	0	.214	0	2	0	0	2
43 Will Mercer	2.27	3-1	16	0	0	0/0	3	31.2	21	11	8	14	36	1	0	1	.188	3	4	0	0	2
41 Jackson Dennies	2.86	0-3	13 1	13	0	0/1	0	44.0	32	15	14	15	47	5	1	3	.199	0	10	0	1	1
24 Jack Findlay	3.79	4-2	10	5	0	0/0	0	40.1	35	18	17	11	54	13	0	4	.230	4	6	0	1	0
26 Caden Spivey	4.11	4-1	15	1	0	0/1	0	35.0	34	19	16	12	25	8	0	5	.252	4	6	1	1	0
33 Radek Birkholz	4.91	2-3	18	4	0	0/0	1	44.0	39	29	24	18	35	10	1	6	.232	4	7	0	3	0
29 David Lally Jr.	5.29	0-0	9	6	0	0/1	0	17.0	23	10	10	16	14	5	0	0	.324	1	3	2	2	0
23 Carter Bosch	6.08	1-1	17	2	0	0/1	2	26.2	26	19	18	13	25	6	0	5	.260	1	2	0	1	1
49 Ricky Reeth	6.46	1-0	8	0	0	0/1	0	15.1	11	11	11	8	12	2	0	3	.196	2	0	0	1	0
32 Matt Bedford	6.86	1-3	14	2	0	0/1	0	21.0	24	18	16	11	18	6	2	2	.282	5	5	1	1	0
50 Sammy Cooper	7.06	3-1	17	0	0	0/0	2	21.2	30	17	17	6	8	6	0	3	.330	1	1	0	0	1
25 Ryan Lynch	8.71	0-1	14	0	0	0/1	1	10.1	14	10	10	4	19	0	1	3	.326	2	1	0	0	0
10 Rory Fox	12.60	0-1	3	0	0	0/0	0	5.0	10	9	7	1	6	4	0	3	.400	2	0	0	0	0
Totals	4.57	30-23	53	53	0	2/2	10	466.2	437	269	237	195	440	98	7	60	.246	38	65	4	15	12
Opponents	5.33	23-30	53	53	0	1/1	12	462.2	438	300	274	198	453	81	10	60	.249	38	89	3	16	29

PB - Team (8), D Neri 7, V Martinez 1, Opp (18). Pickoffs - Team (8), D Neri 3, V Martinez 1, A Tyrell 1, D Lally 1, J Dennies 1, M Bedford 1, Opp (10). SBA/ATT - D Neri (29-38), V Martinez (10-15), B Hely (9-11), J Dennies (7-9), J Findlay (3-6), R Birkholz (4-5), A Tyrell (2-5), C Bosch (4-5), C Spivey (2-3), M Bedford (3-3), J Moore (1-2), W Mercer (0-2), R Reeth (1-2), R Fox (1-1), D Lally (1-1), S Cooper (1-1).

2023 FIELDING STATISTICS

2023 Notre Dame Baseball Overall Statistics for Notre Dame (as of May 24, 2023) (All games Sorted by Fielding pct)

Player	c	ро	а	е	fld%	dp	sba	csb	sba%	pb	ci
21 Brady Gumpf	41	41	0	0	1.000	0	0	0		0	0
20 Nick DeMarco	17	5	12	0	1.000	2	0	0		0	0
12 Connor Hincks	12	12	0	0	1.000	0	0	0		0	0
7 Jack Zyska	12	12	0	0	1.000	0	0	0		0	0
44 Blake Hely	11	7	4	0	1.000	0	9	2	.818	0	0
33 Radek Birkholz	9	5	4	0	1.000	1	4	1	.800	0	0
41 Jackson Dennies	8	3	5	0	1.000	0	7	2	.778	0	0
32 Matt Bedford	4	1	3	0	1.000	0	3	0	1.000	0	0
23 Carter Bosch	4	0	4	0	1.000	0	4	1	.800	0	0
24 Jack Findlay	4	1	3	0	1.000	0	3	3	.500	0	0
29 David Lally Jr.	4	0	4	0	1.000	0	1	0	1.000	0	0
45 Justin Moore	3	1	2	0	1.000	0	1	1	.500	0	0
13 Joey Spence	1	1	0	0	1.000	0	0	0		0	0
47 Tony Lindwedel	1	1	0	0	1.000	0	0	0		0	0
8 Danny Neri	346	317	27	2	.994	0	29	9	.763	7	0
34 Vinny Martinez	124	110	13	1	.992	1	10	5	.667	1	0
42 Brooks Coetzee	68	66	1	1	.985	1	0	0		0	0
6 TJ Williams	135	130	3	2	.985	0	0	0		0	0
4 Carter Putz	486	455	23	8	.984	35	0	0		0	0
14 Zack Prajzner	211	63	142	6	.972	19	0	0		0	0
3 Estevan Moreno	219	72	140	7	.968	25	0	0		0	0
11 Jack Penney	143	41	97	5	.965	11	0	0		0	0
30 DM Jefferson	38	36	0	2	.947	0	0	0		0	0
17 Aidan Tyrell	17	5	10	2	.882	1	2	3	.400	0	0
19 Casey Kmet	29	12	13	4	.862	0	0	0		0	0
43 Will Mercer	7	0	6	1	.857	1	0	2	.000	0	0
50 Sammy Cooper	6	2	3	1	.833	0	1	0	1.000	0	0
49 Ricky Reeth	4	0	3	1	.750	0	1	1	.500	0	0
26 Caden Spivey	7	1	4	2	.714	1	2	1	.667	0	0
10 Rory Fox	0	0	0	0	.000	0	1	0	1.000	0	0
18 Nick Juaire	0	0	0	0	.000	0	0	0		0	0
G Peacock	0	0	0	0	.000	0	0	0		0	0
25 Ryan Lynch	0	0	0	0	.000	0	0	0		0	0
Totals	1971	1400	526	45	.977	37	39	17	.696	8	0
Opponents	1862	1388	424	50	.973	26	59	15	.797	18	0

2023 MISCELLANEOUS STATISTICS

Score by innings	1	2	3	4	5	6	7	8	9	EX	Total
Notre Dame	43	23	35	39	40	31	40	32	17	0	300
Opponents	26	32	37	33	27	28	37	31	16	2	269

Multiple Hit Games	2	3	4	5+	Total
14 Zack Prajzner	14	3	-	-	17
4 Carter Putz	11	6	-	-	17
6 TJ Williams	11	2	-	-	13
34 Vinny Martinez	8	4		-	12
42 Brooks Coetzee	10	2	-	-	12
11 Jack Penney	7	3	1		11
3 Estevan Moreno	5	1	-	-	6
21 Brady Gumpf	4		-	-	4
30 DM Jefferson	2	2	-	-	4
8 Danny Neri	3	1	-	-	4
18 Nick Juaire	2	-	-	-	2
19 Casey Kmet	1	- 1	-0		1
7 Jack Zyska	1	-	-	-	1
TEAM	79	24	1	0	104

Multiple RBI Games	2	3	4	5+	Total
34 Vinny Martinez	7	5	-	-	12
4 Carter Putz	8	1	2	-	11
14 Zack Prajzner	7	1	-	-	8
8 Danny Neri	4	2	-	-	6
11 Jack Penney	3	-	1	1	5
42 Brooks Coetzee	1	3	-	1	5
18 Nick Juaire	3	1	-	-	4
6 TJ Williams	3	-	1	-	4
3 Estevan Moreno	1	3	-	-	4
30 DM Jefferson	3	-	-	-	3
7 Jack Zyska	1	1	-	-	2
21 Brady Gumpf	1	-	-	-	1
13 Joey Spence	1	-	-	-	1
47 Tony Lindwedel	1	-	-	_	1
TEAM	44	17	4	2	67

Hitting Streaks	Longest	Current
14 Zack Prajzner	12	12
4 Carter Putz	7	5
34 Vinny Martinez	6	6
30 DM Jefferson	6	-
18 Nick Juaire	5	-
11 Jack Penney	5	-
42 Brooks Coetzee	4	1
3 Estevan Moreno	4	1
8 Danny Neri	4	1
21 Brady Gumpf	4	3
7 Jack Zyska	4	-
6 TJ Williams	3	1
19 Casey Kmet	3	1
13 Joey Spence	3	-
20 Nick DeMarco	1	-
12 Connor Hincks	1	-
47 Tony Lindwedel	1	-

Reached Base Streaks	Longest	Current
14 Zack Prajzner	21	21
6 TJ Williams	21	21
42 Brooks Coetzee	18	1
11 Jack Penney	14	1
34 Vinny Martinez	13	13
4 Carter Putz	9	5
30 DM Jefferson	8	1
18 Nick Juaire	7	-
8 Danny Neri	6	1
3 Estevan Moreno	5	2
21 Brady Gumpf	4	3
13 Joey Spence	4	1
7 Jack Zyska	4	-
19 Casey Kmet	3	2
12 Connor Hincks	2	-
20 Nick DeMarco	2	-
47 Tony Lindwedel	1	-
10 Rory Fox	1	1

#3 ESTEVAN MORENO



Freshman | INF

Career Highs Hits: 3 (4/21/23 vs. UVA) Runs: 3 (4/21/23 vs. UVA) RBI: 3 (4/21/23 vs. UVA) HR: 3 (4/21/23 vs. UVA)

News & Notes

- Tallied three home runs on Friday, April 21 in the win over No. 8 Virginia
- Recorded his first career home run against UAB (3/4/23)
- Had his first career hit against UNC Greensboro (2/26/23)

CAREER SUMMARY

Year	avg	gp-gs	ab	r	h	2b	3b	hr	rbi	tb	slg%	bb	hbp	so	gdp	ob%	sf	sh	sb-att	ро	а	е	fld%
2023	.202	51-50	173	26	35	3	0	7	23	59	.341	18	6	63	0	.298	1	0	6-8	72	140	7	.968
TOTAL	.202	51-50	173	26	35	3	0	7	23	59	.341	18	6	63	0	.298	1	0	6-8	72	140	7	.968

2023 GAME-BY-GAME

Date Feb 17	Opponent at Lipscomb	Pos *2b	AB 3	R 0	H 0	RBI 0	2B 0	3B 0	HR 0	BB 0	SB 0	cs 0	HBP 0	SAC 0	SF 0	GDP 0	K 2	PO	A 3	E 0	.00
Feb 18	at Lipscomb	*2b		Ö	0	1	Ö	Ö	Ö	Ö	Ö	0	1	Ö	0	Ö	2		5	Ö	.00
		*2b	4	Ŏ	Ŏ	Ó	Ö	ő	Õ	1	1	Ő	1	Ő	1	Ŏ	2	1 3 2 0 0 2	5 3 2 3		.00
Feb 24	at UNC Greensboro	*2b	2	Ö	0												4	၁	သိ	0	.00
Feb 25	at UNC Greensboro	*2b	2		Ų	0	0	0	0	0	0	0	0	0	0	0	0	2	2	0	
Feb 26	at UNC Greensboro	*2b	4	1	1	Q	1	0	0	0	1	0	0	0	0	0	1	Ü		Q	.06
Mar 03	at UAB	*2b	4	0	1	1	0	0	0	0	0	0	0	0	0	0	2	0	1	1	.10
Mar 04	at UAB	*2b	3	1	1	3	0	0	1	1	0	1	0	0	0	0	1	2	4	0	.13
Mar 05	at UAB	*2b	4	0	0	1	0	0	0	0	0	0	0	0	0	0	3	2	2	0	.11
Mar 10	at Georgia Tech	*2b *2b	4	Õ	Õ	Ó	Ō	Ō	Õ	Õ	Ō	Õ	Ō	Ŏ	Õ	Ö	3	1	1	Õ	.10
Mar 11	at Georgia Tech-1	*2h	ż	Ĭ	ĭ	Ŏ	Ŏ	Ŏ	Ŏ	Ŏ	Ŏ	Ŏ	Ŏ	Ŏ	Ŏ	Ŏ	Ŏ	1		Ŏ	.12
Mar 11	at Georgia Tech-2	*2b	4	1	1	ŏ	ŏ	ŏ	ŏ	2	ŏ	ŏ	ŏ	ŏ	ŏ	Ŏ	1	3	2	1	.13
Mor 14	ve Ceint Jeanh's	*2b		Ó	Ó	Ŏ	Ö	ő	Ö	ő	Ö	Ŏ	ő	Ö	0	Ö	Ó	1	1	Ó	.12
Mar 14	vs Saint Joseph's	2D *Ob	4		Ų	0				Ų							Ų				.12
Mar 15	vs Saint Joseph's	*2b	3	0	Ţ	1	0	0	0	1	0	0	1	0	0	0		4	0	0	.14
Mar 18	at Wake Forest-1	*2b	4	0	2	1	0	0	0	0	0	0	0	0	0	0	1	1	3	0	.17
Mar 18	at Wake Forest-2	*2b/ss	4	0	1	0	0	0	0	0	0	0	0	0	0	0	2	4		1	.17
Mar 19	at Wake Forest	*2b	3	0	0	0	0	0	0	1	0	0	0	0	0	0	3	0	1	0	.16
Mar 21	VALPARAISO	*2b	4	0	0	0	0	0	0	0	0	0	0	0	0	0	0	0	1	0	.15
Mar 24	LOUISVILLE	*2b	3	1	1	1	Ō	Ō	1	1	Ō	Ō	Ō	Ō	Ō	Ö	1	2	3	Ō	.16
Mar 26	LOUISVILLE-1	*2b	4	Ó	Ó	Ó	Ŏ	ŏ	Ò	Ò	Ŏ	ŏ	Ŏ	Ŏ	Ŏ	ŏ	ż	1	3	Ŏ	.15
Mar 26	LOUISVILLE-2	*2b		ŏ	ŏ	ŏ	Ŏ	ŏ	Ŏ	ĭ	Ŏ	Ŏ	Ŏ	Ŏ	ŏ	Ŏ	0	- 1	5	Ŏ	.14
Mar 28		*2b *2b	2	ŏ	ŏ	ŏ	ŏ	ŏ	Ŏ	Ó	Ŏ	ŏ	ŏ	ŏ	ŏ	Ŏ	3	4	1	ŏ	.14
Mar 20	BUTLER	2D *Ob		~				-	~								~	1	•		. 14
Mar 31	NORTH CAROLINA	*2b	4	1	1	3	0	0	1	0	0	0	0	0	0	0	1	1	2	0	.14
Apr 02	NORTH CAROLINA-1	*2b	2	0	0	Ō	0	0	0	0	0	0	0	0	0	0	2	2	1	0	.14
Apr 02	NORTH CAROLINA-2	*2b	2	0	1	1	0	0	0	2	0	0	0	0	0	0	0	2	3	0	.15
Apr 06	at Pitt	*2b	4	1	2	1	0	0	0	0	0	1	0	0	0	0	1	1	3	1	.17
Apr 07	at Pitt	*2b *2b	4	1	1	1	0	0	0	1	1	0	0	0	0	0	0	3	3	0	.17
Apr 08	at Pitt	*2b	4	0	1	0	0	0	0	0	0	0	0	0	0	0	2	0	4	0	.17
Apr 11	MICHIGAN STATE	*2b *2b	3	Ō	0	Ŏ	Ō	Ō	Ō	Õ	Ō	Ō	Ō	Ö	Ō	Ö	2	0	6	Ō	.17
Apr 14	at Clemson	*2b	ă	ĭ	ĭ	Ŏ	Ŏ	ŏ	Ŏ	ĭ	Ŏ	Ŏ	Ŏ	Ŏ	Ŏ	ŏ	5	ň	4	Ŏ	.17
Apr 15	at Clemson	*2b	3	Ó	- 1	ŏ	ŏ	ŏ	ŏ	Ó	ŏ	ŏ	ŏ	ŏ	ŏ	ŏ	1	ž	5	ĭ	.18
	at Clemson	*2b	4	1	4	ŏ	ŏ	ŏ	ŏ	ŏ	1	ŏ	ŏ	ŏ	ŏ	ŏ	- 1	5	5	Ó	.18
Apr 16		*2b			1												- 1	2 2 2	2	1	.10
Apr 18	VALPARAISO	*2b	3	0	0	0	0	0	0	0	0	0	0	0	0	0	- 1	2	2		.17
Apr 19	WESTERN MICHIGAN	2b	1	Ŏ	0	0	0	0	0	0	0	0	0	0	0	0	1	0	1	0	.17
Apr 21	VIRGINIA	*2b	4	3	3	3	0	0	3	0	0	0	0	0	0	0	0	0	4	0	.19
Apr 23	VIRGINIA-1	*2b	4	Ŏ	1	0	0	0	0	0	0	0	1	0	0	0	3	Ŏ	3	0	.19
Apr 23	VIRGINIA-2	*2b	4	1	1	0	0	0	0	0	1	0	0	0	0	0	2	1	2	0	.20
Apr 25	at Michigan State	*2b	4	0	0	1	0	0	0	0	0	0	0	0	0	0	0	2	2	0	.19
Apr 28	FLORIDA STATE	*2b	4	1	2	2	Ŏ	Ŏ	Ĭ	Ŏ	Ŏ	Ŏ	Ŏ	Ŏ	Ŏ	Ŏ	Ĭ	2	4 3 2 2 3	Ŏ	.20
Apr 29	FLORIDA STATE	*2b	5	2	1	ō	ŏ	ŏ	ò	ŏ	ŏ	ŏ	ŏ	ŏ	ŏ	ŏ	2	2	4	ŏ	.20
Apr 30	FLORIDA STATE	*2b	2	1	Ó	ő	Ŏ	Ŏ	Ö	2	Ö	Ŏ	Ő	Ŏ	Ŏ	Ŏ	1	1	5	ő	.20
May 04	NC STATE	*2b	4	1	2	Ő	1	ő	0	0	Ő	ő	ő	Ő	0	ő	2	1	4	ő	.20
May 05	NO STATE	*2b		1	2 2 0																.20
May 05	NC STATE	20	3	1	2	0	0	0	0	1	0	0	0	0	0	0	0	2 0 2	1	0	.21
May 06	NC STATE	*2b	4	0		0	0	0	0	0	0	0	0	0	0	0	1	Ũ	1	0	.21
May 12	AKRON	*2b	2	2	0	0	0	0	0	2	1	0	0	0	0	0	1	2	5 4	0	.20
May 13	AKRON	*2b	3	1	0	0	0	0	0	1	0	0	0	0	0	0	0	1	4	0	.20
May 14	AKRON	*2b	4	0	1	0	0	0	0	0	0	0	0	0	0	0	0	3	3	0	.20
May 16	at Northwestern	*2b/3b	4	1	1	1	Ŏ	Ŏ	Ŏ	Ŏ	Ŏ	Ŏ	Ĭ	Ŏ	Ŏ	Ŏ	2	3	2	1	.20
May 18	at Boston College	*2b	4	1	1	1	ĭ	ŏ	ŏ	Ŏ	ŏ	Ŏ	Ó	ŏ	ŏ	Ŏ	0	2	3	Ó	.20
	at Boston College	*2b	3	Ó	Ó	Ó	Ó	ő	ŏ	ŏ	Ŏ	ŏ	ŏ	ŏ	Ŏ	Ŏ	2	1	4	ŏ	.20
May 19	at Boston College	*2b						•	•								4	0	4		.20
May 19	vs Boston College	*2b *2b	3	1	0	0	0	0	0	0	0	0	1	0	0	0	1	0	1	0	.20
May 24	vs Pitt	*2b 50gs	173	26	35	23	3	0	0	18	0	0	0	0	0	0	7	<u>5</u> 72	3	0	.20

13

On base pct. .298 • Slugging pct. .341

#4 CARTER PUTZ



Graduate Student | INF

Career Highs Hits: 4 (3x, MR 6/19/22 vs. OU) Runs: 3 (12x, MR 4/2/23 vs. UNC) HR: 2 (2x MR 4/31/23 vs. FSU) RBI: 5 (2x, MR 4/9/22 vs. CU)

News & Notes

- Started all 58 games last season
- Lled the team in hits (81) and runs (55) and was second on the squad in doubles (13) and batting average (.339)
- His 81 hits last season were the most hits in a single season since 2013
- Recognized by Perfect Game as one of the top 50 seniors in the country heading into the 2023 season

CAREER SUMMARY

Year	avg	gp-gs	ab	r	h	2b	3b	hr	rbi	tb	slg%	bb	hbp	so	gdp	ob%	sf	sh	sb-att	ро	а	е	fld%
2019	.264	52-47	174	27	46	8	1	1	19	59	.339	19	1	41	4	.335	3	6	5-6	21	15	2	.947
2020	.438	4-4	16	4	7	2	1	0	3	11	.688	2	0	3	0	.500	0	0	0-0	0	0	0	.000
2021	.305	47-47	187	40	57	11	3	6	45	92	.492	17	5	32	3	.369	5	1	3-3	0	0	0	.000
2022	.345	57-57	235	55	81	13	3	8	48	124	.528	21	2	51	7	.398	3	0	2-2	476	20	5	.990
2023	.292	53-53	202	40	59	14	0	8	41	97	.480	25	3	31	2	.377	1	0	5-7	455	23	8	.984
TOTAL	.307	213-208	814	166	250	48	8	23	156	383	.471	84	11	158	16	.375	12	7	15-18	952	58	15	.985

2023 GAME-BY-GAME

D-4- 0	\	D	A.D.			er Put							upp e		er opp	v	ВО.		_	A
	Opponent at Lipscomb	Pos *1b	AB 4	R 0	H 0	RBI 0	2B 0	3B 0	HR 0	BB	SB 0	0	HBP S	AC 0	SF GDP	K 2	PO 4	A 0	E	Avg .000
	at Lipscomb	*1b		1	1	ő	ŏ	Ő	ő	ő	ő	Ö	Ö	Ö	ŏŏ	2	8	Ö	Ö	.111
		*1b	5 3	1	0	0	0	0	0	1	0	0	0	Ö	0 0	0	4	0	Ö	.083
Feb 24 a	t Lipscomb	*1b	3	2	9	1		0	0				1		0 0	0		1	0	.250
	t UNC Greensboro		4	2	3	, 	0			0	0	0	ļ	0		0	7	1	0 2 0	
	t UNC Greensboro	*1b	3	Ų		0	0	0	0	0	0	0	0	Õ	0 0	_1	8	0	2	.211
	t UNC Greensboro	*1b	3	1	1	0	0	0	0	1	0	0	0	0	0 0	1	. (2		.227
	it UAB	*1b		Q	0	2	0	0	0	0	0	0	0	0	1 0	1	11	1	1	.200
	it UAB	*1b	4	1	1	0	0	0	0	0	0	0	0	0	0 0	1	11	0	0	.207
	it UAB	*1b	4	0	0	0	0	0	0	0	0	0	0	0	0 0	0	6	0	0	.182
Mar 10 a	it Georgia Tech	*1b	4	0	0 2 0 3 3	1	0	0	0	0	0	0	1	0	0 0	1	10	1	0	.216
Mar 11 a	nt Georgia Tech-1	*1b	3	0	0	0	0	0	0	0	0	0	0	0	0 0	0	11	0	0	.200
Mar 11 a	it Georgia Tech-2	*1b	5	1	3	2	1	0	1	0	0	0	0	0	0 0	1	8	0	0	.244
Mar 14 v	's Saint Joseph's	*1b	4	1	3	2	Ó	Ŏ	1	Ŏ	Ŏ	Ŏ	Ŏ	Ŏ	0 0	1	9	Ŏ	Õ	286
	's Saint Joseph's	*1b	4	1	2	2	Ŏ	Ŏ	1	Ĭ	ŏ	Ŏ	Ŏ	Ŏ	Ŏ Ŏ	Ó	8 9 8 9	Ŏ	Ŏ	.302
	it Wake Forest-1	*1b		ó	2	ō	ŏ	ŏ	Ó	1	ŏ	ŏ	ŏ	ŏ	0 0	ŏ	ğ	2	ŏ	286
	it Wake Forest-2	*1b	3 3 3	ŏ	ŏ	ŏ	ŏ	Ŏ	ŏ	Ó	ŏ	ŏ	ŏ	Ŏ	ŏŏ	1	4	Õ	1	.286
Mar 19 a	it Wake Forest	*1b	3	1	1	ő	1	Ő	0	1	ő	ő	Ö	Ŏ	0 0	2	5	2	Ó	.274
Mar 21 V	/ALPARAISO	*1b		2	1	1		0	0	1	0	0	0		0 0	0	11	1		.277
Mar 24 L	OUISVILLE	*1b	3	2	1	Ó	0	0	0	1	ő	0	0	0	0 0	0	10	2	0	204
				1	4				1	0										.294 .292 .289
Mar 26 L Mar 26 L	OUISVILLE-1 OUISVILLE-2	*1b *1b	4	0	1	3	0	0	Ó	0	0	0	0	0	0 0	0	13 11	0	1	.292
Mar 20 L				0	1		0			0						0			0	.209
Mar 28 E	BUTLER	*dh	3	1	1	0	1	0	0	-]	0	0	0	0	0 0	1	0	0	0	.291
Mar 31	ORTH CAROLINA	*1b	4	2	1	0	1	0	0	1	0	0	0	0	0 0	0	8 7 6	0	Ü	.289
Apr 02 N Apr 02 N	NORTH CAROLINA-1	*1b	4	0	Ũ	0 2 0	0 2 0	0	0	0	0	0	0	0	0 0	0	(0	0	.276
Apr 02 N	NORTH CAROLINA-2	*1b	4	3	3	2	2	0	1	1		0	0	0	0 0	0		0	0	.297
Apr ()4 N	NORTHWESTERN	*1b	4	0	3 2	0	0	0	0	0	1	0	0	0	0 0	0	5 8	0	0	.305
Apr 06 a	it Pitt	*1b	4	1	1	Ŏ	1	0	Ŏ	0	0	0		Ŏ	0 0	2	8	1	0	.303
Apr 07 a	t Pitt	*1b	5	1	2	2	0	0	0	1	0	0	0	0	0 0	1	9	1	0	.308
Abr 08 a	at Pitt	*1b	5	1	1	2	1	0	0	0	0	0	0	0	0 0	0	10	0	0	.303
Apr 11 N	MICHIGAN STATE	*1b	5	0	0	0	0	0	0	0	0	0	0	0	0 0	1	18	0	0	.289
Apr 14 a	at Clemson	*1b	3	1	0	Ĭ	Ŏ	Ŏ	Ŏ	Ž	Ŏ	Ŏ	Ŏ	Ŏ	Ŏ Ŏ	Ó	8	Ĭ	Ŏ	.282
Apr 15 a	it Clemson	*1b	3	0	1	0	0	0	0	1	0	0	Ö	0	0 0	0	10	0	0	.283
	at Clemson	*1Ď	3	ž	Ó	ŏ	ŏ	ŏ	ŏ	2	ŏ	ŏ	ĭ	ŏ	Ŏ Ŏ	ŏ	4	ĭ	0	.279
Apr 18 V	/ALPARAISO	*1b	4	1	2	ŏ	ŏ	ŏ	ŏ	ō	ŏ	ĭ	Ó	Ŏ	ŏ ŏ	ĭ	8	Ó	Ŏ	286
Apr 19 V	VESTERN MICHIGAN	*1b	4	Ó	2	ŏ	ŏ	ŏ	ŏ	ĭ	ŏ	Ó	ŏ	ŏ	0 0	- 1	12	ŏ	ŏ	.286
	/IRGINIA	*1b	1	1	1	1	ŏ	ŏ	ŏ	Ó	ŏ	ŏ	ŏ	Ŏ	0 1	Ó	12	Ŏ	Ŏ	.278
Apr 23 \	/IRGINIA-1	*1b	4 5	1		- 1	ŏ	Õ	1	ŏ	ŏ	ŏ	Ŏ	ŏ	0 0	Õ		Õ	1	.283
Apr 23 \ Apr 23 \	/IRGINIA-1	*1b	4	0	2	- 1	ŏ	0	0	Ö	0	0	Ö	Ö	0 0	2	8 8 6	Ö	1	.282
Apr 25	it Michigan State	*1b	4	1		1	1	0	0	1	ő	0	0	0	0 1	0	6	1	Ó	.288
Apr 25 a Apr 28 F	IL MICHIGAN STATE	*1b	4	0	2	0	0	0	0	0		0	0	0	0 0	2	12	2	0	.280
Apr 20	LORIDA STATE		4		1	0	0	0	0	0	0			0	0 0	0	12	0	Ŏ O	200
Apr 29 F Apr 30 F	LORIDA STATE LORIDA STATE	*1b	3 5	2	1	0	0	0	0	0	0	0	0	0		Ų	13	0	Ŏ	.281
Apr 30 F	LOKIDA STATE	*1b	D A		3	4	0		2	1	0	0	0	0		1	13	0	Ŏ	.291
May 04	NC STATE	*1b	4	2	2	1	2	0	0	1	0	0	0	0	0 0	0	13	1	0	.296
May 05	IC STATE	*1b	3	0	0	1	0	0	0	1	0	0	0	0	0 0	0	7	1	0	.291
May 06 N	IC STATE	*1b	3	0	Ũ	0	0	0	0	1	0	0	0	0	0 0	_ 1	12	1	Ü	.286
May 12 A	AKRON	*1b	5 3	1	2	1	1	0	0	0	1	0	0	0	0 0	1	8	0	Ŏ	.289
	AKRON	*1b	3	1	1	1	0	0	0	2	1	0	0	Ŏ	0 0	0	9	0	Ŏ	.290
May 14 A	AKRON	*1b	4 5	0	0	0	0	0	0	0	0	0	0	0	0 0	1	7	0	1	.283
May 16 a	t Northwestern	*1b	5	0	1	2	0	0	0	0	0	0	0	0	0 0	1	8	1	0	.281
Mav 18 a	t Boston College	*1b	4	0	1	1	0	0	0	0	0	0	0	0	0 0	0	11	0	0	.280
May 19 a	t Boston College	*1b	4	0	2	1	1	0	Ō	Ō	0	Ō	Ö	Ō	0 0	0	6	Ö	0	.285
May 19 v	s Boston College	*1b	4	Ö	-Ī	Ó	Ó	Ö	Ŏ	Ŏ	Ŏ	Ö	Ŏ	Ö	0 0	Ŏ	8	Ö	Ŏ	.284
May 24 v	's Pitt	*1b	5	2	3	2	1	ŏ	0	0	ŏ	ŏ	ŏ	Ŏ	ŏŏ	Ĭ	11	Ŏ	Ŏ	.292
Totals		53gs	202	40	59	41	14	Õ	8	25	5	2	3	Õ	1 2	31	455	23	8	.292
		0090	-32		00			•	•		•	-	•	•	. 2	0.	.50		•	
	t377 • Slugging pct.																			

#6 TJ WILLIAMS



Junior | OF

Career Highs Hits: 3 (4/11/23 vs. MSU) Runs: 3 (3/11/23 vs. GT) HR: 1 (4x MR 4/11/23 vs. MSU) RBI: 4 (4/11/23 vs. MSU)

News & Notes

- Finished 3-4 against Michigan State, recording his third home run of the season (4/11/23)
- Hit the first homerun of the 2023 season in the first game of the year at Lipscomb (2/17/23)


CAREER SUMMARY

Year	avg	gp-gs	ab	r	h	2b	3b	hr	rbi	tb	slg%	bb	hbp	so	gdp	ob%	sf	sh	sb-att	ро	а	е	fld%
2021	.333	12-0	6	7	2	0	0	0	3	2	.333	3	0	3	0	.556	0	0	0-0	4	0	1	.800
2022	.254	28-14	71	16	18	3	2	1	10	28	.394	3	1	17	0	.289	1	4	2-2	41	1	2	.955
2023	.249	53-52	193	35	48	8	3	4	16	74	.383	13	12	50	1	.333	1	11	9-13	130	3	2	.985
TOTAL	.252	93-66	270	58	68	11	5	5	29	104	.385	19	13	70	1	.329	2	15	11-15	175	4	5	.973

2023 GAME-BY-GAME

				#6	TJ W	/illian	ns - 5	3 gar	mes (All ga	ames)									
Date Feb 17	Opponent at Linescomb	Pos *of	AB 4	R 1	H 1	RBI 2	2B 0	3B 0	HR 1	BB 0	SB 0	cs 0	HBP :	SAC	SF 0	GDP 0	K 2	P0 2	A 0	E 0	Avg .250 .250
	at Lipscomb	*of			1								1	0			3	4			.250
Feb 18	at Lipscomb	*of	4	1	ı	0	0	0	0	0	0	0		0	0	0		4	0	0	.250
Feb 19	at Lipscomb	*of	3 5	0	0	~	0		0	Ŏ	0	0	0	0	0	Ŏ	1	Ī		0	.182
Feb 24	at UNC Greensboro	*of		1	0	0	0	0	0	0	0	0	0	1	0	0	0	5	0	0	.125
Feb 25	at UNC Greensboro	*of	4	0	1	0	1	0	0	0	0	0	0	0	0	0	1	1	1	1	.150
Feb 26	at UNC Greensboro	*of	5	1	2	1	0	0	0	0	1	1	0	0	0	0	0	2	0	0	.200
Mar 03	at UAB	*of	5	1	1	0	1	0	0	0	1	0	0	0	0	0	1	4	0	0	.200
Mar 04	at UAB	*of	4	0	0	0	0	0	0	0	1	0	1	0	0	0	1	2 2 0	0	0	.176
Mar 05	at UAB	*of	4	0	1	0	0	0	0	Q	0	0	0	0	0	0	0	2	1	0	.184
Mar 10	at Georgia Tech	*of	1	0	0	0	0	0	0	1	0	1	1	1	0	0	1	0	0	0	.179
Mar 11	at Georgia Tech-1	*of	2 3 3	0	0	0	0	0	0	Q	0	0	0	Q	0	0	0	3	0	0	.171
Mar 11	at Georgia Tech-2	*of	3	3	1	0	0	0	0	1	0	0	1	1	0	0	1	2	0	0	.182
Mar 14	vs Saint Joseph's	*of	3	2	0	0	Q	0	0	2	1	0	0	0	0	0	1	4	0	0	.170
Mar 15	vs Saint Joseph's	*of	5	1	1	1	1	0	0	0	0	0	0	0	0	0	2	2 1	0	0	.173
Mar 18	at Wake Forest-1	*of	2	0	1	0	0	0	0	0	0	0	1	1	0	Ŏ	0	1	0	0	.185
Mar 18	at Wake Forest-2	*of		0	0	0	0	0	0	0	0	0	0	0	0	0	2	2	0	0	.175
Mar 19	at Wake Forest	*of	4	0	Õ	0	0	0	0	0	0	0	0	0	0	0	3	1	0	1	.164
Mar 21	VALPARAISO	*of	3	0	1	0	0	0	0	0	0	1	1	0	0	0	0	2	0	0	.172
Mar 24	LOUISVILLE	*of	4	1	2	0	0	0	0	0	0	0	0	0	0	0	0	2	0	0	.191
Mar 26	LOUISVILLE-1	*of	2	0	0	0	0	0	0	1	0	0	1	0	0	0	1	3	0	0	.186
Mar 26	LOUISVILLE-2	*of	2	Ŏ	Ŏ	Ŏ	Ŏ	Ŏ	Ŏ	Ó	Ŏ	Ŏ	Ó	Ŏ	Ŏ	Ŏ	1	Ŏ	Ŏ	Ŏ	.181
Mar 28	BUTLER	ph/of	1	0	0	0	0	0	0	0	0	0	0	0	0	0	0	1	0	0	.178
Mar 31	NORTH CAROLINA	*of	3	1	0	1	Ŏ	Ŏ	1	Ĭ	Ŏ	Õ	Ŏ	Ŏ	Ŏ	Ŏ	1	4	Ŏ	Ŏ	.197
	NORTH CAROLINA-1	*of	3	Ó		Ó	Ŏ	Ŏ	Ó	Ó	Ŏ	Ŏ	Ŏ	Ŏ	Ŏ	Ö	1	2	Ŏ	Ŏ	.190
Apr 02 Apr 02	NORTH CAROLINA-2	*of	4	ŏ	0	ŏ	ŏ	ŏ	ŏ	ŏ	ŏ	ŏ	ŏ	ŏ	ŏ	ŏ	2	2	ŏ	ŏ	.181
Apr 04	NORTHWESTERN	*of	3	ĭ	ĭ	ĭ	Ŏ	Ŏ	Ŏ	Ŏ	Ŏ	Ŏ	Ŏ	Ĭ	Ŏ	Ŏ	Ō	3	Ŏ	Ŏ	.186
Apr 06	at Pitt	*of	4	1	- i	Ó	ŏ	ŏ	ŏ	ŏ	ŏ	ŏ	ŏ	Ó	ŏ	ŏ	ĭ	3	ŏ	ŏ	.189
Apr 07	at Pitt	*of	3	2	2	2	ĭ	ŏ	Ŏ	Ŏ	Ŏ	Ŏ	Ŏ	2	Ŏ	Ŏ	Ó	2	Ŏ	Ŏ	.204
Apr 08	at Pitt	*of	3	1	2	ō	Ó	ŏ	ŏ	ŏ	ŏ	ŏ	ĭ	ō	ŏ	ŏ	ĭ	2	ŏ	ŏ	.198
Apr 11	MICHIGAN STATE	*of		1	3	4	ŏ	ŏ	ĭ	ŏ	ŏ	ŏ	Ó	ŏ	ĭ	ŏ	Ó	2	ŏ	ŏ	.220
Apr 14	at Clemson	*of	4	2	1	2	ŏ	ŏ	1	1	ŏ	Õ	ŏ	1	Ó	ŏ	ŏ	4	Ŏ	Ŏ	.225
Apr 15	at Clemson	*of	4	0		0	0	Ö	Ó	Ó	Ö	0	0	Ó	Ö	0	2	1	0	Ö	.217
Apr 16	at Clemson	*of	4	ő	2	0	1	ő	ő	Ö	ő	0	ő	ő	ő	Ö	1		Ő	Ö	.227
Apr 18	VALPARAISO	*of	4	1	2	Ö	Ó	Ŏ	0	Ö	Ö	0	Ö	Ŏ	Ö	Ö	- 1	2	Ö	Ö	.237
Apr 10			4	Ó	0 2 2 2 0	0	1	0	0	1	0	0	0	ő	ő	0	1	2 3 2	0	ő	.246
Apr 19	WESTERN MICHIGAN VIRGINIA	*of	4	0	~	0	0	0	0	- 1	0	0	0	0	0	0	- 1	1	0	0	.238
Apr 21		*of		0	1		0		-	7	0	0	0			Ŏ	1			0	.234
Apr 23 Apr 23	VIRGINIA-1	*of	6		1	0	1	0	0	0	1	0	0	0	0	0	2 0	2 7	0	0	.235
Apr 25	VIRGINIA-2	*of	5	0	1	0	0	0	0	0	0	0	0	0	0	0	2	3	0	0	.235
Apr 25	at Michigan State	*of		1	1	0		0	0	1		•			0		Ü		0		.234
Apr 28	FLORIDA STATE	*of	4	0	0		0	0	0	4	2	0	0	0	0	0	0	3	0	0	.221
Apr 29	FLORIDA STATE	*of	4	1	2	0	1		0	1	0	•	0	0	0	0	2 2 2 2 2		0	0	.234
Apr 30	FLORIDA STATE	*of	5			0	0	0	0	0	0	0	0	0	0	0	2	4	1	0	.233
May 04	NC STATE	*of	4	2	2	7	0		0	0	0	0	0	1	0	0	2	1	0	0	.240
May 05	NC STATE	*of	4	0	0	0	0	0	0	0	0	0	1	0	0	0	2	2 5	0	0	.234
May 06	NC STATE	*of	4	0	7	0	0	0	Õ	0	0	0	0	0	0	Ŏ	2	5	0	0	.235
May 12	AKRON	*of	4	1	1	1	0	0	0	1	0	0	0	0	0	0	1	2	0	0	.235
May 13	AKRON	*of	3	2	1	0	0	1	0	0		0	1	1	0	0	0	1	0	0	.237
May 14	AKRON	*of	4 5	0	0	0	0	Q	0	0	0	0	1	0	0	0	0	1	0	0	.237 .231 .236
May 16	at Northwestern	*of		2	2	0	0	1	0	0	0	0	0	0	0	0	1	3	0	0	.236
May 18	at Boston College	*of	3	2	2	0	0	0	0	1	0	1	0	1	0	0	0	3	0	0	.243
May 19	at Boston College	*of	4	0	1	0	0	0	0	0	0	0	0	0	0	0	1	3	0	0	.243
May 19	vs Boston College	*of	3	0	0	0	0	0	0	0	0	0	1	0	0	0	0	4	0	0	.239
May 24	vs Pitt	*of	5	1	3	0	Ō	Ō	Ō	0	Ō	0	0	Ō	Ō	1	0	2	0	Ō	.249
Totals		52gs	193	35	48	16	8	3	4	13	9	4	12	11	1	1	50	130	3	2	.249
		-3-									-								-		

#7 JACK ZYSKA



Graduate Student | OF

Career Highs Hits: 4 (6/11/22 at UT) Runs: 3 (2x, MR 5/17/22 at NU) HR: 2 (4/24/22 vs. WF) RBI: 4 (3x, MR 5/1/22 vs. BC)

News & Notes

- Recorded his first home run of the 2023 season in win over Valpo (3/21/23)
- Hit one of four home runs in the 8-6 win over #1 Tennessee in game one last season (6/10/22)
- Also set a career high with 4 hits against #1 Tennessee (6/11/22)

CAREER SUMMARY

Year	avg	gp-gs	ab	r	h	2b	3b	hr	rbi	tb	sig%	bb	hbp	50	gdp	ob%	sf	sh	sb-att	ро	a	9	fld%
2019	.211	44-30	114	15	24	6	1	2	21	38	.333	12	1	26	2	.285	3	3	2-3	38	0	3	.927
2020	.300	4-2	10	2	3	1	0	1	2	7	.700	0	0	1	0	.300	0	0	0-0	0	0	0	.000
2021	.189	20-11	37	4	7	1	0	0	0	8	.216	8	0	14	0	.333	0	1	5-5	17	1	1	.947
2022	.298	44-37	151	34	45	12	0	13	38	96	.636	19	3	42	2	.385	1	0	7-8	29	0	0	1.000
2023	.146	17-14	48	7	7	2	0	1	10	12	.250	6	1	20	0	.250	1	0	2-2	12	0	0	1.000
TOTAL	.239	129-94	360	62	86	22	1	17	71	161	.447	45	5	103	4	.328	5	4	16-18	96	1	4	.960

2023 GAME-BY-GAME

				#7	Jack	Zysi	(a - 1	7 gar	nes (All ga	ames)									
Date	Opponent	Pos	AB	R	H	RBI	2B	3B	HR	BB	SB	CS	HBP	SAC	SF	GDP	K	PO	A	E	Avg
Feb 17	at Lipscomb	*dh	3	0	0	0	0	0	0	1	0	0	0	0	0	0	1	0	0	0	.000
Feb 18	at Lipscomb	*of	4	1	1	2	1	0	0	1	0	0	0	0	0	0	2	0	0	0	.143
Feb 19	at Lipscomb	*of	1	0	0	0	0	0	0	0	0	0	0	0	0	0	1	2	0	0	.125
Mar 11	at Georgia Tech-1	of	1	0	0	0	0	0	0	0	0	0	0	0	0	0	1	0	0	0	.111
Mar 11	at Georgia Tech-2	*of	4	1	0	1	0	0	0	- 1	0	0	0	0	0	0	2	0	0	0	.077
Mar 14	vs Saint Joseph's	*of	3	0	0	0	0	0	0	0	0	0	0	0	0	0	1	2	0	0	.062
Mar 18	at Wake Forest-1	*of	4	0	0	0	0	0	0	0	0	0	0	0	0	0	2	0	0	0	.050
Mar 18	at Wake Forest-2	*of	2	0	0	0	0	0	0	0	0	0	0	0	0	0	1	0	0	0	.045
Mar 19	at Wake Forest	*of	3	0	1	1	0	0	0	1	0	Ó	0	0	0	0	- 1	1	0	0	.080
Mar 21	VALPARAISO	*dh	3	2	1	3	0	0	1	1	1	0	0	0	0	0	0	0	0	0	.107
Mar 24	LOUISVILLE	*of	5	0	2	1	1	0	0	0	0	0	0	0	0	0	3	2	0	0	.152
Mar 26	LOUISVILLE-1	*of	3	1	1	0	0	0	0	1	1	0	0	0	0	0	0	0	0	0	.167
Mar 26	LOUISVILLE-2	*of	4	0	0	1	0	0	0	0	0	0	0	0	0	0	1	4	0	0	.150
Mar 28	BUTLER	*of	2	1	0	1	0	0	0	0	0	0	1	0	1	0	1	1	0	0	.143
Mar 31	NORTH CAROLINA	*dh	5	0	1	0	0	0	0	0	0	0	0	0	0	0	3	0	0	0	.149
Apr 06	at Pitt	pr	0	0	0	0	0	0	0	0	0	0	0	0	0	0	0	0	0	0	.149
Apr 07	at Pitt	Dr	1	1	0	0	0	0	0	0	0	0	0	0	0	0	0	0	0	0	.146
Totals		14gs	48	7	7	10	2	0	1	6	2	0	1	0	1	0	20	12	0	0	.146
		•																			

On base pct. .250 . Slugging pct. .250

#8 DANNY NERI



Junior | C

Career Highs
Hits: 3 (3x, MR 3/5/23 vs. UAB)
Runs: 3 (4/7/23 vs. Pitt)
HR: 1 (4x MR 3/5/23 vs UAB)
RBI: 3 (2/26/22~2 vs. MU)

News & Notes

- Drew walks in five consecutive plate appearances in win over Pitt (
- Has recorded four home runs so far this season
- Recorded his second homerun of the season at UAB on 3/5/23
- Hit his first homer of the season in the top of the ninth to give the Irish the 6-5 win over UNCG (2/24/23)

CAREER SUMMARY

Year	avg	gp-gs	ab	r	h	2b	3b	hr	rbi	tb	slg%	bb	hbp	so	gdp	ob%	sf	sh	sb-att	ро	а	е	fld%
2021	.261	13-8	23	3	6	0	0	0	1	6	.261	1	2	4	0	.346	0	0	1-1	60	5	0	1.000
2022	.266	26-17	64	10	17	3	1	2	11	28	.438	5	2	14	0	.333	1	0	1-1	175	29	1	.995
2023	.208	44-36	125	18	26	3	2	4	18	45	.360	18	4	36	0	.327	0	3	1-1	317	27	2	.994
TOTAL	.231	83-61	212	31	49	6	3	6	30	79	.373	24	8	54	0	.331	1	3	3-3	552	61	3	.995

2023 GAME-BY-GAME

				#8	Dan	ny Ne	ri - 44	4 gar	nes (All ga	ames):									
Date	Opponent	Pos	AB	Ŗ	H	RBI	2B	3B	HŖ	BB	SB	CS I	нвр	SAC	SF	GDP	Ķ	PO	A	E 0	Avg .500
Feb 18	at Lipscomb	*c	2	1	1	1	1	0	0	2	0	0	1	0	0	0	1	9	2		
Feb 19	at Lipscomb	*c	3	0	0	0	0	0	0	0	0	0	0	0	0	0	0	12	1	0	.200
Feb 24	at UNC Greensboro	C	1	1	1	2	0	0	1	0	Õ	0	0	0	0	Õ	0	4	Q	0	.333
Feb 25	at UNC Greensboro	*c	3	0	0	0	0	0	0	0	0	0	0	0	0	0	1	7	4	2	.222
Feb 26	at UNC Greensboro	*c	4	0	1	2	0	0	0	0	0	0	0	0	0	0	1	10	0	0	.231
Mar 03	at UAB	*c	4	1	3	4	0	0	0	0	0				0		0	7		0	.235
Mar 05	at UAB	*c *c	4	2	3	0	0	0	0	0	0	0	0	0	0	0	1	6	0	0	.308
Mar 10 Mar 11	at Georgia Tech	*C	2	0	ó	0	ő	ő	ő	0	ő	0	0	ő	0	ő	1	6	0	ő	.276
Mar 14	at Georgia Tech-1 vs Saint Joseph's	C	3	0	ő	0	ŏ	ő	ŏ	Ö	Ö	Ö	0	Ö	0	ő	- 1	3	1	ő	.267
Mar 15	vs Saint Joseph's	*c	1	1	2	3	ŏ	ő	1	1	ő	ő	0	ő	0	ő	ó	6	Ó	ő	.294
Mar 18	at Wake Forest-1	*c	7	- 1	1	ő	1	ő	Ó	Ó	Ŏ	Ŏ	0	Ŏ	0	Ŏ	2	7	ŏ	ő	.289
Mar 19	at Wake Forest	*c	4	Ó	1	0	Ó	ő	ŏ	ő	ŏ	ő	0	ő	0	ŏ	2	15	ő	ő	.286
Mar 21	VALPARAISO	*c	4	Ŏ	Ó	ŏ	ŏ	ő	ŏ	ő	ŏ	Ŏ	Ő	1	Ö	ŏ	1	7	ő	ő	.261
Mar 24	LOUISVILLE	*c	4	ŏ	ĭ	ŏ	ŏ	ŏ	ŏ	ŏ	ŏ	ŏ	ő	Ó	ŏ	ŏ	1	6	ŏ	ŏ	.260
Mar 26	LOUISVILLE-1	*c	3	ŏ	Ó	ŏ	ŏ	ŏ	ŏ	ĭ	ŏ	Ŏ	ŏ	ŏ	ŏ	ŏ	2	8	š	ŏ	.245
Mar 28	BUTLER	*c	4	Õ	ĭ	2	Ŏ	Ŏ	Ŏ	Ó	ĭ	Ŏ	Ŏ	Ŏ	Ŏ	ŏ	ō	12	Ŏ	Ŏ	.246
Mar 31	NORTH CAROLINA	C	Ó	Ŏ	Ó	0	Õ	Ö	Ŏ	Õ	Ó	Ŏ	Ö	Ŏ	Ö	Ŏ	Ŏ	2	Ö	Ŏ	.246
Apr 02	NORTH CAROLINA-1	*c	3	Ō	0	Ō	Ō	Ō	Ŏ	Ŏ	Ŏ	Ŏ	Ō	Ŏ	Ŏ	Ŏ	2	10	1	Ō	.233
Apr 04	NORTHWESTERN	*c	4	2	2	0	0	1	0	0	0	0	0	0	0	0	1	10	1	0	.250
Apr 06	at Pitt	*c	4	2	2	3	0	0	1	0	0	0	0	0	0	0	1	13	1	0	.265
Apr 07	at Pitt	*c	0	3	0	0	0	0	0	5	0	0	0	0	0	0	0	9	1	0	.265
Apr 08	at Pitt	*c	4	0	1	0	0	0	0	0	0	0	0	0	0	0		4	0	0	.264
Apr 11	MICHIGAN STATE	*c	2	1	0	0	0	0	0	1	0	0	2	0	0	0	1	5	1	0	.257
Apr 14	at Clemson	*c	4	2	1	0	0	0	0	1	0	0	0	0	0	0	2	5	0	0	.256
Apr 15	at Clemson	*c	4	0	0	0	0	0	0	0	0	0	0	0	0	0	2	/	0	0	.244
Apr 16	at Clemson	*c	4	0	1	0	0	0	0	0	0	0	0	0	0	0		8	0	0	.244
Apr 18	VALPARAISO WESTERN MICHICAN	C *C	0	0	0	0	0	0	0	0	0	0	0	0	0	0	0	3 11	0	0	.244
Apr 19 Apr 21	WESTERN MICHIGAN VIRGINIA	*c *c	4	0	0	0	0	0	0	0	0	0	0	0	0	0	1	11	1	0	.239
Apr 23	VIRGINIA VIRGINIA-1	*C	5	1	1	1	1	0	ő	0	ő	0	0	0	0	0	Ó	9	2	ő	.220
Apr 25	at Michigan State	*c	2	Ó	- 1	Ó	Ó	Ö	ő	2	0	Ö	0	Ö	0	Õ	0	5	0	Ö	.232
Apr 28	FLORIDA STATE	*c	3	ŏ	ó	ő	ŏ	ő	ŏ	1	ŏ	Õ	0	ŏ	ŏ	ŏ	1	4	1	ŏ	.225
Apr 29	FLORIDA STATE	*c	4	Ŏ	ĭ	ĭ	Ŏ	ŏ	ŏ	Ó	ŏ	Õ	ŏ	ĭ	ŏ	ŏ	1	10	Ó	ŏ	.226
Apr 30	FLORIDA STATE	Č	ó	ŏ	Ó	Ó	ŏ	ŏ	ŏ	ŏ	ŏ	ŏ	ŏ	Ó	ŏ	ŏ	Ó	Ŏ	ŏ	ŏ	.226
May 04	NC STATE	C	ŏ	Ŏ	Ŏ	Ŏ	Ŏ	Ŏ	Ŏ	Ŏ	Ŏ	Ŏ	Ŏ	Ŏ	Ŏ	ŏ	Ŏ	Ŏ	Ŏ	Ŏ	.226
May 05	NC STATE	*c	2	Ŏ	Ŏ	Ŏ	Ŏ	Ŏ	Ŏ	1	Ŏ	Ŏ	Ŏ	Ŏ	Ŏ	Ŏ	1	9	0	Ŏ	.222
May 06	NC STATE	*c	3	Ō	1	Ō	Ō	Ō	Ō	1	Ō	Ŏ	0	Ō	Ō	Ŏ	1	5	2	Ŏ	.225
May 12	AKRON	*c	4	0	0	0	0	0	0	0	0	0	0	0	0	0	0	10	2	0	.217
May 13	AKRON	*c	4	0	0	0	0	0	0	1	0	0	0	0	0	0	0	13	0	0	.210
May 14	AKRON	C	Q	0	0	0	0	0	0	0	0	0	0	0	0	0	0	.2	Q	0	.210
May 16	at Northwestern	*c	4	0	0	0	0	0	0	0	0	0	0	1	0	0	0	12	1	0	.203
May 18	at Boston College	,C	Ŏ	0	0	0	0	0	0	0	0	0	0	0	0	0	0	1	0	0	.203
May 19	at Boston College	*C	125	10	26	10	3	0	0	10	0	0	0	3	0	0	0	217	0	0	.208
Totals		36gs	125	18	26	18	3	2	4	18	- 1	U	4	3	0	U	36	317	21	2	.208
On baco	not 327 • Slugging not	360																			

On base pct. .327 • Slugging pct. .360

#10 RORY FOX



Freshman | INF/RHP

Career Highs IP: 2.0 (2/25/23 vs. UNCG) Strikeouts: 4 (2/25/23) vs. UNCG)

News & Notes

• Threw a career-high four strikeouts against UNCG (2/25/23)

CAREER SUMMARY

Year	avg	gp-gs	ab	1	h	2b	3b	hr	rbi	tb	sig%	bb	hbp	50	gdp	ob%	sf	sh	sb-att		ро	a	9	fld
2023	.000	1-0	1	0	0	0	0	0	0	0	.000	1	0	0	0	.500	0	0	0-0		0	0	0	.00
TOTAL	.000	1-0	1	0	0	0	0	0	0	0	.000	1	0	0	0	.500	0	0	0-0		0	0	0	.00
Year	era	w-l	арр	gs	cg	sho	sv	ĺр	h		r er	bb	80	2b	3b	hr		Ыf	bavg	wp	hbp	bk	sfa	sh
2023	12.60	0-1	3	0	0	0/0	0	5.0	10		9 7	1	6	4	0	3	2	26	.400	2	0	0	0	
2023						0/0	0	5.0	10		9 7		6	4	0	3		26	.400	2	0	0	0	

2023 GAME-BY-GAME

#10 Rory Fox - 1 game (All games)

Date	Opponent	Pos	AB	R	н	RBI	2B	3B	HR	ВВ	SB	CS	HBP	SAC	SF	GDP	К	PO	Α	E	Avg
Mar 18	at Wake Forest-2	ph/dh	1	0	0	0	0	0	0	1	0	0	0	0	0	0	0	0	0	0	.000
Totals		0gs	1	0	0	0	0	0	0	1	0	0	0	0	0	0	0	0	0	0	.000

On base pct. .500 . Slugging pct. .000

#10 Rory Fox - 3 appearances (All games)

Date	Opponent	GS	IP	н	R	ER	BB	so	2B	3B	HR	WP	BK	HBP	IBB	Score	W-L	Sv	ERA	NP
Feb 19	at Lipscomb		1.2	2	3	2	1	1	1	0	0	0	0	0	0	2-4	0-1	0	10.80	35
Feb 25	at UNC Greensboro		2.0	5	4	3	0	4	0	0	3	0	0	0	0	0-12	0-1	0	12.27	44
Mar 11	at Georgia Tech-1		1.1	3	2	2	0	1	3	0	0	2	0	0	0	2-15	0-1	0	12.60	32
Totals		0	5.0	10	9	7	1	6	4	0	3	2	0	0	0	4-31	0-1	0	12.60	-

#11 JACK PENNEY



Sophomore | INF

Career Highs Hits: 4 (4/23/23 vs. UVA) Runs: 4 (4/23/23 vs. UVA) HR: 1 (14x, MR 4/31/23 vs FSU) RBI: 5 (3/11/23 at GT)

News & Notes

- Leads the Irish with ten home runs this season
- Hit his second grand slam of the season in the win over FSU (4/31/23)
- Recorded a grand slam in the win over Georgia Tech (3/11/23)
- Made his collegiate debut against Manhattan (2/18/22)
- Hit his first career home run and tied a career high with 2 RBI against Valpo (4/19/22)

CAREER SUMMARY


Year	avg	gp-gs	ab	r	h	2b	3b	hr	rbi	tb	sig%	bb	hbp	80	gdp	ob%	sf	sh	sb-att	ро	а	е	fld%
2022	.288																		4-4				
2023	.241	46-46	170	38	41	4	1	10	27	77	.453	26	2	43	3	.347	1	3	8-8	41	97	5	.965
TOTAL	.255	85-64	243	54	62	10	3	14	46	120	.494	38	6	66	4	.366	3	6	12-12	67	146	8	.964

2023 GAME-BY-GAME

Date Feb 17	Opponent or Linguorph	Pos 3b	AB 4	Ŗ	H	REI 0	28 0	3B 0	HR 0	BB 0	SB	cs 0	HBP 0	SAC	SF.	GDP 0	К 1	P022003100220	Ą	0	.000 .000
Feb 17	at Lipscomb	*3b			ŏ	ő	ŏ	ŏ	ŏ	Y	-	0	ő	- 4	0	1	ó	- 5		4	7007
Feb 18	at Lipscomb	30	3	,	y	9	ő	0	7	- }	- 4	0	- 0	- 4	- 8		7	- 6	0	0	1001
Feb 19	at Lipscomb	.3p		_]	_ 1	0			1	_!_	0		0	V.	Õ	0	_1	Ų.	1	0	.100
Feb 24 Feb 25 Feb 26 Mar 03	at UNC Greensboro	*3b	4	1	ų.	, v	0	0	0	- }	0	0	0	V.	- V	0	- 1	Ų.	33353	0	.071
F60 25	at UNC Greensboro	*3b	3	Ų	Ü	0	Q	Q	0	_1_	Ų.	Õ	Ų	Ų	Ų	ų.	000	- 3	- 3	0	.059
Feb 26	at UNC Greensboro	•3b	3	- 1	Ō	1	0	0	0	- 1	0	Ŏ	0	Ų	- Q	0	0	- 1	- 3	0	.050
Mar 03	at UAB	*3b	3	- 1	1	0	Q	1	Õ	1	Ų.	Ō.	Õ	Ų	Ų	Ŏ	Ų	Ų	5	Ü	.087
Mar 04	at UAB	*3b	2	1	0	1	0	0	0	- 2	0	0	0	0000000	000000	0	1	Ų	- 3	0	.080
Mar 05	at UAB	-36	3	0	- 0	0	0	0	0	- 1	0	0	- 0	Ų	- 0	0	3	- 2	- 1	0	.071
Mar 10	at Georgia Tech	*36	5	- 1	0	0	- 0	0	0	1	0	0	0	0	0	0	- 3	- 2	4	0	.067
Mar 11	at Georgia Tech-1	*3b	5	0	- 1	1	1	- 0	0	0	0	- 0	0	Ö	0	0	2	- 0	2	0	.081
Mar 11	at Georgia Tech-2	'3b	5	2	3	- 5	1	0	1	1	0	0	0	0		0	- 2	0	2		.143
Mar 14	vs Saint Joseph's	*3b	2	- 0	- 0	1	- 0	- 0	- 0	- 2	- 0	- 0	- 0	- 0	- 0	0	-0	- 1	3	- 0	.136
Mar 15	vs Saint Joseph's	*3b	4	- 1	2	1	0	0	1	1	1	0	0	- 1	- 0	0	0	0	- 1	0	.167
Mar 18	at Wake Forest-1	"3b	4	0	- 1	- 0	0	0	0	0	0	0	- 0	- 0	- 0	0	2	- 0	3	- 0	.173
Mar 18	at Wake Forest-2	*3b	1	Ü	0	Ü	Ü	Ü	Ü	Ú	Ü	0	0	Ü	Ü	0	1	1	0	0	.170
Mar 19	at Wake Forest	*3b	4	0	П	1	0	0	0	0	1	0	0	0	- 0	0	2	- 1	- 1	- 0	.158
Mar 21	VALPARAISO	*3b	3	2	2	0	1	Ö	Ö	1	1	0	0	0	0	0		3	3	0	.183
Mar 24	LOUISVILLE	*3b	Ã.	0	2	ŏ	Ó	ű	ŭ	Ò	Ó	ő	Õ	Ĭ	ő	ő	3	3	3	Ď	.172
Mar 26	LOUISVILLE-1	*3b	3	- 1	1	1		0	1			- Ö	ō	Ó		Ŏ	ō	Ó	1	Ö	.179
Mar 26	LOUISVILLE-1 LOUISVILLE-2	*3b	Ž.	- 1	- 1	Ó	0	ő	ò	0	0	ő	ŏ	ŏ	0	ŏ	Ť	ő	- 1	ñ	.183
Mar 28	BUTLER	.3p	3	- 1	- 1	ŏ	ŭ	ŏ	ŭ	ĭ	ĭ	ŏ	ŏ	ŏ	ŏ	ŏ			- 3	ŏ	.189
Mar 31	NORTH CAROLINA	•3b	5	ń	- 1	ŏ	ŏ	ŏ	ŏ	Ó	Ó	ŏ	ŏ	ŏ	ŏ	ŏ	2	22	3	ñ	.190
April 02	NORTH CAROLINA-1	*3b	4	ŏ	ė.	ŏ		ŏ	ŏ	ŏ		ŏ	ŏ	ŏ	ŏ		- 1	- 5		ŏ	.181
Apr 02 Apr 02	NORTH CAROLINA-2	*3b	4	2	2	4	0	ŏ	ĭ	0	0	ŏ	- 4	ŏ	ő	0	-4	- 1	0 2 2 4	č	.193
Apr 04	NORTHWESTERN	*36	5	2	- 5	- 6	ŏ	ŏ	- 1	ň	ĭ	ŏ	- ò	ŏ	Ů	ŏ	4	Ó	- 5	č	240
Apr 06	at Pitt	*3b	4	- 4	- 7	- 5	ŏ	ŏ	- 1	0	ó	ŏ	0	×	- 4	ŏ	- 5	- 4	- 1	0	510
Apr 07	at Pitt	*3b	- ĉ	- 0	-	2	- X	ŏ	- 4	Y	×	ŏ	×	000000	- À	×	2 2 0	- 6	- 7		21 21 21 21 22
Apr 08	at Fitt	,3p	5	y		ó	0	ŏ	0	- 4	Õ	ŏ	0	×	0	0	- 6	×		0	210
MOL 00	at Pitt	30	9		ő					0				- X	- X	- 8	- X	0022	3		240
Apr 11	MICHIGAN STATE	*3b	5	- 2	ų,	0	0	0	0	0	1	0	0	×	Ŏ	0	2	- 6	3	9	218 235
Apr 14	at Clemson	-30			3			0			0				- 2						-23
Apr 15	at Clemson	.36	4	0	2	Ŏ	0	0	0	0	0	0	0	0	0	0	Ų.	1	3	9	244
Apr 16	at Clemson	*3b	5	Ų	Ü	0	Q.	0	Ö	0	Ų	0	Q.	Ų	Ų	1	2	0	1	1	234
Apr 18	VALPARAISO	*3b	4]	- 2	1	0	0	0	0	0	0	0	Ö	0	0		1	- 7	0	244 234 242 242
Apr 19	WESTERN MICHIGAN	*3b	4	_1	_1	0	0	0	0	0		0	0	Ų		Ŏ	0	0	4	- 0	.247
Apr 21	VIRGINIA	*3b	3	- 3	- 1	1	0	0	1	1	0	0	0	0	- 0	0	0	0	3	0	244
Apr 23 Apr 23	VIRGINIA-1	*3b	5	4	4	1	1	0	1	0	0	0	- 0	0	0	0	0	2	1	0	264 259
Apr 23	VIRGINIA-2	'36	3	1	0	0	0	0	0	0	0	0	1	0	0	0	0		0	0	259
Apr 25	at Michigan State	*3b	3	1	0	0	- 0	- 9	- 0	- 2	- 0	- 0	- 0	- 0	- 0	1	0	- 2	Ō.	Ď	-253
Apr 28	FLORIDA STATE	*36	3	0	0	0	0	0	0	1	0	0	0	0	0	0	2	- 1	3	0	248
Apr 29	FLORIDA STATE	"3b	5	2	2	4	0	- 0	1	0	0	0	0	0	0	0	Ō	0	0	0	.253
Apr 30	FLORIDA STATE	*3b	4	1	1	0	0	0	0	1	0	0	0	0	- 0	0	- 1	- 1	2 2 3	0	.253
May 04	NC STATE	*3b	4	0	1	0	0	0	0	1	0	0	- 0	0	0	0	2	- 1	2	1	25 24
May 05	NC STATE	*36	- 4	0	Û	Ó	0	0	0	Ó	Û	0	0	Ů	0	0	- 2	- 1	3	0	.247
May 06	NC STATE	*3b	4	0	0	Ü	0	0	0	0	Ü	0	0	0	0	Ö	0	2	3	0	241
May 12	AKRON	•3b	0	Ü	0	Õ	ű	0	- 0	- 1	ő	- 0	Ü	Ö	- Õ	ő	- Ö	ō	- Õ	0	24

19

#12 CONNOR HINCKS



Junior | INF

Career Highs

Hits: 1 (3/18/23 vs. Wake Forest) **Runs:** 1 (3/18/23 vs. Wake Forest) **RBI:** 1 (3/11/23 vs. Georgia Tech)

News & Notes

- Made his first start against Butler (3/28/23)
- Transfer from Virginia (2021)

CAREER SUMMARY

Year	avg	gp-gs	ab	r	h	2b	3b	hr	rbi	tb	sig%	bb	hbp	80	gdp	ob%	af	ah	ab-att	ро	а	е	fld%
2022	.000	3-0	2	0	0	0	0	0	0	0	.000	0	0	1	0	.000	0	0	0-0	2	0	0	1.000
2023	.167	7-1	6	1	1	0	0	0	1	1	.167	2	0	2	0	.375	0	0	0-0	12	0	0	1.000
TOTAL	.125	10-1	8	1	1	0	0	0	1	1	.125	2	0	3	0	.300	0	0	0-0	14	0	0	1.000


2023 GAME-BY-GAME

#12 Connor Hincks - 7 games (All games)

Date Feb 25	Opponent at UNC Greensboro	Pos ph	AB 0	R 0	H 0	RBI 0	2B 0	3B 0	HR 0	вв 1	SB 0	cs 0	HBP 0	SAC	SF 0	GDP 0	K	PO ()	A 0	E	Avg .000
Mar 11	at Georgia Tech-1	ph/1b	1	0	0	0	0	0	0	0	0	0	0	0	0	0	0	1	0	0	.000
Mar 11	at Georgia Tech-2	ph/1b	0	0	0	1	0	0	0	1	0	0	0	0	0	0	0	1	0	0	.000
Mar 18	at Wake Forest-2	1b	1	1	1	0	0	0	0	0	0	0	0	0	0	0	0	1	0	0	.500
Mar 28	BUTLER	*1b	3	Õ	0	Ō	0	0	0	Õ	0	0	0	0	0	0	_1_	8	Ō	0	.200
Apr 04	NORTHWESTERN	ph/1b	1	0	0	0	0	0	0	0	0	0	0	0	0	0	1	1	0	0	.167
May 16	at Northwestern	2b	<u>0</u>	<u>Q</u>	<u> </u>	<u> 0</u>	<u>V</u>	<u> 0</u>	<u> 0</u>	<u> 0</u>	<u> 0</u>	- 0	<u> v</u>	<u>0</u>	<u> 0</u>	<u> 0</u>	<u>0</u>	- 0	<u>0</u>	<u>V</u>	.167
Totals		1gs	6	1	- 1	1	0	0	0	- 2	0	- 0	0	0	U	0	2	12	0	U	.167

On base pct. .375 . Slugging pct. .167

#13 JOEY SPENCE



Sophomore | C

Career Highs Hits: 1 (3x, MR 3/29/22 vs. NIU) Runs:1 (2/25/22 vs. MC) HR: 1 (4/4/23 vs. NU) RBI: 1 (3x, MR 3/29/22 vs. NIU)

News & Notes

- Made his collegiate debut against Manhattan (2/18/22)
- Recorded his first career home run in the win over Northwestern (4/4/23)

CAREER SUMMARY

Year	avg	gp-gs	ab	r	h	2b	3b	hr	rbi	tb	sig%	bb	hbp	90	gdp	ob%	sf	sh	sb-att	ро	a		fld%
2022	.231	14-1	13	1	3	3	0	0	3	6	.462	2	0	5	0	.313	1	0	0-0	7	1	0	1.000
2023	.333	8-1	9	1	3	0	0	1	2	6	.667	- 1	1	4	0	.455	0	0	0-0	1	0	0	1.000
TOTAL	.273	22-2	22	2	6	3	0	1	5	12	.545	3	1	9	0	.370	1	0	0-0	8	1	0	1.000

2023 GAME-BY-GAME

				#13	Joe	y Spe	nce -	8 ga	mes	(All g	games	s)									
Date Feb 25	Opponent at UNC Greensboro	Pos ph	AB 1	R 0	Н 0	RBI 0	2B 0	3B 0	HR 0	вв 0	SB 0	cs 0	НВР ()	SAC 0	SF 0	GDP 0	K 0	PO 0	A 0	E	Avg .000
Mar 04	at UAB	dh/ph	2	0	0	0	0	0	0	0	0	0	0	0	0	0	1	0	0	0	.000 .250 .250 .333 .429
Mar 11	at Georgia Tech-1	c ·	1	0	1	0	0	0	0	0	0	0	0	0	0	0	0	1	0	0	.250
Mar 11	at Georgia Tech-2	ph	0	0	0	0	0	0	0	1	0	0	0	0	0	0	0	0	0	0	.250
Mar 18	at Wake Forest-2	ph/c	2	0	- 1	0	0	0	0	0	0	0	0	0	0	0	1	0	0	0	.333
Apr 04	NORTHWESTERN	ph	1	1	1	2	0	0	1	0	0	0	0	0	0	0	0	0	0	0	.429
Apr 15	at Clemson	ph	1	0	0	0	0	0	0	0	0	0	0	0	0	0	- 1	0	0	0	.375
Apr 23	VIRGINIA-2	*dh	1	0	0	0	0	0	0	0	0	0	1	0	0	0	1	0	0	0	.375 .333 .333
Totals		1gs	9	1	3	2	0	0	1	1	0	0	1	0	0	0	4	1	0	0	.333

On base pct. .455 . Slugging pct. .667

#14 ZACK PRAJZNER



Graduate Student | INF

Career Highs Hits: 4 (5/26/21 vs. VT) Runs: 3 (6x, MR 4/24/22 vs. WF) HR: 1 (20x, MR 4/23/23 vs. UVA) RBI: 4 (3x, MR 5/17/22 at NU)

News & Notes

- Recorded his first home run of the 2023 season in win over Valpo (3/21/23)
- 2022 Statesboro Regional All-Tournament Team
- Fourth on the team in hits (58) and runs (44) in 2022 season
- Recognized by Perfect Game as one of the top 50 seniors in the country heading into the 2023 season

CAREER SUMMARY

Year	avg	gp-gs	ab	r	h	2b	3b	hr	rbi	tb	slg%	bb	hbp	so	gdp	ob%	sf	sh	sb-att	ро	а	е	fld%
2019	.261	43-30	92	11	24	5	0	1	8	32	.348	8	10	23	5	.382	0	5	2-3	45	80	10	.926
2020	.200	6-6	20	4	4	0	0	1	4	7	.350	5	0	4	0	.360	0	1	0-0	7	12	2	.905
2021	.280	47-47	157	32	44	8	0	6	23	70	.446	21	6	42	1	.380	3	5	3-6	63	135	8	.961
2022	.287	57-57	202	44	58	8	0	6	35	84	.416	18	5	39	3	.355	3	2	2-5	67	145	10	.955
2023	.304	53-53	204	43	62	15	1	7	31	100	.490	27	9	36	2	.403	3	1	4-5	63	142	6	.972
TOTAL	.284	206-193	675	134	192	36	1	21	101	293	.434	79	30	144	11	.380	9	14	11-19	245	514	36	.955

2023 GAME-BY-GAME

Date	Opponent	Pos	ΔR	R	н	RBI	2B	3B HF	ВВ	SB	CS	HBP SAC	SF	GDP	ĸ	РО	Δ	F Avo
Feb 17	at Lipscomb	*SS	AB 3	R 0	ö	0	2B 0	3B HF 0 (1	0	0	0 0		0	K 2	1	A 0	E Avg
	at Lipscomb	*SS	3	1	Ō	Ō	Ö	0 0		Ō	Ō	1 0		Ö	2	1	2	0 .000
	at Lipscomb	*ss	3	0	1	0	0	0 0	0	0	0	0 0		0	0	2	1	0 .111
Feb 24	at UNC Greensboro	*SS	2	1	2	Ö	Ō	0 0	2	1	0	1 0	0	Ō	Ō	3	4	1 .273
Feb 25	at UNC Greensboro	*ss	4	0	1	0	1	0 0		0	0	0 0	0	0	0	0	2	0 .267
Feb 26	at UNC Greensboro	*SS	3	2	0	Ö	0	0 0	1	1	0	0 0		Ō	1	1	1	0 .267 0 .222
	at UAB	*ss	4	1	2	0	0	0 0		0	0	1 0	0	0	0	3	4	0 .273
Mar 04	at UAB	*ss	5	1	2	0	0	0 (0	0	0	0 0	0	0	0	0	1	0 .296
	at UAB	*ss	5 3	0	0	0	0	0 (0	0	1 0		0	0	3	2	0 .267
Mar 10	at Georgia Tech	*SS	5	1	1	1	0	0 (0	0	0 0		0	1	0	4	0 .257
Mar 11	at Georgia Tech-1	*ss	5 3 6 3 5	0	1	0	Q	0 (0	0	0 0		0	1	0	4	0 .263
Mar 11	at Georgia Tech-2	*ss	6	2	3	2	1	0 (0	0	1 0		0	0	0	4	0 .295
	vs Saint Joseph's	*ss	3	3	1	0	Q	0 0		0	0	0 0		0	0	1	4	0 .298
Mar 15	vs Saint Joseph's	*ss	5	1	2	0	1	0 (0	0	0 0	0	0	2	2	7	0 .308
Mar 18	at Wake Forest-1	*SS	3	0	0	0	0	0 0		0	0	0 0		0	0	3	1	0 .291
	at Wake Forest-2	*SS	3 4	0	1	1	1	0 (0	0	0 0		0	2	3	2	1 .293
Mar 19	at Wake Forest	*SS		0	0	0	0	0 (0	0	0 0		0	0	1	1	0 .274
Mar 21 Mar 24	VALPARAISO LOUISVILLE	*ss *ss	3 5	2	2	1	0	0 1	1	0	0	1 0		0	1	Ó	2	0 .277 0 .286
Mar 26	LOUISVILLE-1	*SS	3	1	0	0	0	0 0		0	0	0 0		0	3	0	4	0 .274
Mar 26	LOUISVILLE-2	*SS	4	Ó	2	ŏ	1	ŏ		ŏ	ŏ	ŏŏ		ŏ	1	3	1	0 .286
Mar 28	BUTLER	*SS	4	ĭ	1	ŏ	Ó	ŏ		ĭ	ŏ	ŏ ŏ		ŏ	1	1	2	0 .284
Mar 31	NORTH CAROLINA	*SS	4	1	1	ĭ	ŏ	ŏ i	ĭ	Ó	ŏ	ŏŏ		Ŏ	1	Ó	2	0 .282
Apr 02	NORTH CAROLINA-1	*ss	3	Ó	Ó	Ó	Ŏ	0 0	1	Ŏ	Ŏ	0 0			2	Ŏ	3	0 .273
Apr 02	NORTH CAROLINA-2	*ss	3 5	Ŏ	Ŏ	Ŏ	Ŏ	Ŏ Ó	Ó	Ŏ	Ŏ	Õ Õ	Ŏ	0	1	Ĭ	3	1 .258
Apr 04	NORTHWESTERN	*ss	5 5	2	2	1	0	0 (0	0	0	0 0	0	0	0	1	1	0 .265 0 .262
	at Pitt	*ss	5	1	1	2	0	0 1	Ŏ	0	0	Õ Õ		Ŏ	0	0	0	0 .262
Apr 07	at Pitt	*ss	5	0	1	2	1	0 (0	0	1 0		0	1	0	2	1 .259
	at Pitt	*ss	4	2	2		0	0 (0	0	0 0		0	0		3	0 .268
	MICHIGAN STATE	*SS	5 5	1	2	2	0	0 1	0	0	1	0 0		0	1	2	4	0 .274
	at Clemson	*SS		0	0	0	0	0 0		0	0			0	2	0	5	1 .270 0 .262
	at Clemson	*ss *ss	4 5	1	0	0	1	0 0		0	0	0 0		0	0	1	2	0 .262 0 .275
Apr 16 Apr 18	at Clemson VALPARAISO	*SS	3	1	1	1	Ó	0 0		0	0	0 0		0	0	1	0	0 .276
Apr 19	WESTERN MICHIGAN	*SS	4	Ó	1	Ó	Ŏ	0 0		ő	ő	0 0		Ŏ	2	Ó	3	0 .275
	VIRGINIA	*SS	4	1	- 1	Ö	Ŏ	0 0		Ŏ	Ö	ŏŏ		Ö	1	Ö	2	0 .275
Apr 23	VIRGINIA-1	*SS		2	3		ŏ	0 1	ŏ	ŏ	ŏ	0 0		ŏ	1	2	2	0 .286
Apr 23	VIRGINIA-2	*SS	5 4	2	ĭ	2	ĭ	ŏ		Ŏ	Ŏ	ŏŏ		Ŏ	Ó	3	2	0 .285
Apr 25	at Michigan State	*ss	4	2	1	Ŏ	Ó	ŏ		ŏ	ŏ	0 0		0	1	1	2 2 2	0 284
Apr 28	FLORIDA STATE	*SS	5	0	2	Ŏ	Ŏ	0 0	Ó	Ŏ	Ŏ	0 0	0	0	1	2	4	0 .287
Apr 29	FLORIDA STATE	*ss	3	0	0	0	0	0 (2	0	0	0 0	0	0	1	2	1	0 .282
Apr 30	FLORIDA STATE	*ss	5	2	2	2	0	0 (0	0	0 0		0	0	1	4	0 .286
May 04	NC STATE	*ss	4	1	2		0	0 (0	0	0 0		0	1	1	6	1 .291 0 .293
May 05	NC STATE	*ss	2	0	1	0	0	0 0		0	0	0 1		0	0	0	5	0 .293
May 06	NC STATE	*ss	2	1	1	1	0	0 1	2	Õ	0	0 0		0	0	1	3	0 295
May 12	AKRON	*SS	1	1	1	1	1	0 (0	0	1 0		0	0	2	3 3	0 .299
	AKRON	*ss	4	1	7	1	0	0 (0	0	1 0		0	0	0		0 .298
	AKRON at Northwestern	*SS	4 5	1	2	1	0	0 1	0	1	0	0 0		0	0	3	3	0 .303 0 .300
	at Northwestern	*SS	3	0	1	1	1	1 0		0	0	0 0		0	0	0	5	
May 18 May 19	at Boston College at Boston College	*ss *ss	3	1	1	0	1	0 0		0	0	0 0		1	0	0	1	0 .301 0 .299
May 10	vs Boston College	*SS	3	1	1	1	1	0 (•	0	0	0 0		0	0	2	1	0 .298
May 19 May 24	vs Pitt	*SS	4	0	2	0	1	0 0	1	0	0	0 0	0	1	0	1	5	0 .304
Totals	VO 1 11L	53gs	204	43	62	31	15	1 7	27	4	1	9 1	3	2	36	63	142	6 .304
		- 3	_,.		_								•	_		. •	_	

22

#17 AIDAN TYRELL



Senior/LHP

Career Highs IP: 8.0 (6/6/21 vs. CMU) Strikeouts: 8 (4/21/23 vs. UVA)

News & Notes

- Set a new career-high 8 strikeouts in the win over No. 8 UVA (4/23/23)
- Tied a career high with 6 strikeouts against Manhattan (2/18/22)
- Led the Irish starters in 2021 with a 2.70 ERA

CAREER SUMMARY

Year	avg	gp-gs	ab	r	h	2b	3b	hr	rbi	tb	slg%	bb	hbp	so	gdp	ob%	sf	sh	sb-att		ро	а	е	fld%
2019	.000	0-0	0	0	0	0	0	0	0	0	.000	0	0	0	0	.000	0	0	0-0		1	0	0	1.000
2020	.000	0-0	0	0	0	0	0	0	0	0	.000	0	0	0	0	.000	0	0	0-0		0	2	0	1.000
2021	.000	0-0	0	0	0	0	0	0	0	0	.000	0	0	0	0	.000	0	0	0-0		1	8	0	1.000
2022	.000	0-0	0	0	0	0	0	0	0	0	.000	0	0	0	0	.000	0	0	0-0		5	10	1	.938
2023	.000	0-0	0	0	0	0	0	0	0	0	.000	0	0	0	0	.000	0	0	0-0		5	10	2	.882
TOTAL	.000	0-0	0	0	0	0	0	0	0	0	.000	0	0	0	0	.000	0	0	0-0		12	30	3	.933
Year	era	w-l	арр	gs	cg	sho	sv	ip	h		r er	bb	so	2b	3b	hr		bf	bavg	wp	hbp	bk	sfa	sha
2019	15.00	0-1	9	1	0	0/0	0	6.0	6	12	10	12	5	2	0	1	3	38	.240	1	1	0	0	0
2020	6.75	0-0	2	0	0	0/0	0	2.2	1	2	2 2	2	3	0	0	0	•	11	.125	1	0	0	0	1
2021	2.70	5-1	17	8	0	0/2	2	60.0	50	19	18	19	43	5	2	6	24	15	.230	3	5	0	2	2
2022	3.75	5-2	26	5	0	0/2	2	48.0	55	28	3 20	15	37	9	0	4	2	16	.285	6	5	0	1	2
2023	3.36	8-3	16	6	0	0/1	1	69.2	64	36	26	26	59	11	1	9	29	99	.243	3	4	0	2	4
TOTAL	3.67	18-7	70	20	0	0/5	5	186.1	176	97	7 76	74	147	27	3	20	80)9	.249	14	15	0	5	9

2023 GAME-BY-GAME

				#17	Aida	ın Ty	rell -	11 ga	mes	(All g	ame	s)									
Date Feb 18 Mar 05 Mar 18 Mar 24 Mar 28 Apr 07	Opponent at Lipscomb at UAB at Wake Forest-1 LOUISVILLE BUTLER at Pitt	Pos p p p	AB 0 0 0 0 0 0 0 0 0 0 0 0 0 0 0 0 0 0 0	R 0 0 0 0 0 0 0 0 0	H 0 0 0 0 0 0 0 0	RBI 0 0 0 0 0 0 0 0 0 0 0 0 0 0 0 0 0 0 0	2B 0 0 0 0	3B 0 0 0 0	HR 0 0 0 0 0 0 0 0 0 0 0 0 0 0 0 0 0 0 0	BB 0 0 0 0 0 0 0 0 0 0 0 0 0 0 0 0 0 0	\$B 0 0 0 0	cs 0 0 0 0	HBP 0 0 0 0	SAC 0 0 0 0	SF 0 0 0 0	GDP 0 0 0	K 0 0 0 0 0 0 0 0	PO 0 0 0 0 0 1	A 1 1 1 2	E 0 1 0 0 0 0	Avg .000 .000 .000 .000 .000
Apr 14 Apr 28 May 04 May 12 May 24 Totals	at Clemson FLORIDA STATE NC STATE AKRON vs Pitt	*p *p *p *p *p *p 4gs	0 0 0 0	0 0 0 0	0 0 0 0	0 0 0 0	0	0	0	0 0 0 0	0 0 0 0	0 0 0 0	0 0 0 0	0 0 0 0	0 0 0 0	0 0 0 0	0 0 0 0	1 2 1 0 0 5	0 1 0 1 1 1	0 0 0 1 0	.000 .000 .000 .000 .000

On base pct. .000 • Slugging pct. .000

#17 Aidan Tyrell - 16 appearances (All games)

Date Feb 18	Opponent at Lipscomb	GS	IP 4.0	H 0	R 1	ER 0	BB 1	so 3	2B 0	3B 0	HR 0	WP 0	BK 0	HBP 0	IBB 0	Score 8-4	W-L 1-0	Sv 0	ERA 0.00	NP 55
Feb 24	at UNC Greensboro		2.2	2	4	0	1	1	1	0	1	0	0	2	0	6-5	1-0	0	0.00	40
Mar 05	at UAB		3.1	3	3	2	1	4	Ó	Ŏ	1	Ö	Ō	Ō	Ō	2-5	1-1	Ō	1.80	46
Mar 11	at Georgia Tech-2		4.0	2	0	0	1	5	0	0	0	1	0	0	0	17-4	2-1	0	1.29	60
Mar 18	at Wake Forest-1		3.1	2	1	1	2	4	0	0	1	0	0	0	0	1-4	2-1	0	1.56	58
Mar 24	LOUISVILLE		3.1	2	0	0	0	1	0	0	0	0	0	0	0	4-3	3-1	0	1.31	33
Mar 28	BUTLER		4.0	2	0	0	1	4	1	0	0	0	0	1	0	4-0	4-1	0	1.09	51
Apr 02	NORTH CAROLINA-2		4.1	4	1	1	2	4	0	0	1	0	0	0	0	9-1	5-1	0	1.24	74
Apr 07	at Pitt		4.1	3	2	2	1	3	0	0	2	0	0	0	0	11-2	6-1	0	1.62	64
Apr 14	at Clemson		3.0	2	2	2	2	1	1	1	0	0	0	0	0	10-4	6-1	1	1.98	-
Apr 21 Apr 28	VIRGINIA	*	6.0	7	5	5	1	8	3	0	0	0	0	1	0	10-7	7-1	1	2.76	98
Apr 28	FLORIDA STATE	*	7.0	5	3	3	4	3	1	0	0	0	0	0	0	2-3	7-2	1	2.92	89
May 04	NC STATE	*	4.2	8	6	3	4	3	1	0	0	0	0	0	0	9-7	7-2	1	3.17	92
May 12	AKRON	*	5.2	7	1	0	2	7	1	0	0	1	0	0	0	5-2	7-2	1	2.87	95
May 18	at Boston College	*	6.0	7	1	1	1	6	1	0	0	0	0	0	0	5-1	8-2	1	2.74	93
May 24	vs Pitt	*	4.0	8	6	6	2	2	1	0	3	1_	0	0	0	5-9	8-3	1_	3.36	77
Totals		6	69.2	64	36	26	26	59	11	1	9	3	0	4	0	108-61	8-3	1	3.36	-

#18 NICK JUAIRE



Redshirt Junior | C

Career Highs Hits: 3 (4/29/22 vs. BC) Runs: 2 (2x, MR 5/1/22 vs. BC) RBI: 2 (3x, MR 3/4/23 vs. UAB)

News & Notes

• Junior college transfer from Iowa Western JC. Originally began his career at TCU

NOTRE DAME CAREER SUMMARY


Year	avg	gp-gs	ab	r	h	2b	3b	hr	rbi	tb	slg%	bb	hbp	SO	gdp	ob%	sf	sh	sb-att	ро	а	е	fld%
2021	.286	13-0	14	1	4	0	0	0	0	4	.286	1	0	6	0	.333	0	0	0-0	4	0	0	1.000
2022	.355	27-12	62	11	22	5	1	1	10	32	.516	4	0	10	1	.388	1	0	1-1	0	0	0	.000
2023	.245	32-12	53	5	13	1	0	1	15	17	.321	5	2	9	2	.328	1	2	0-0	0	0	0	.000
TOTAL	.302	72-24	129	17	39	6	1	2	25	53	.411	10	2	25	3	.357	2	2	1-1	4	0	0	1.000

2023 GAME-BY-GAME

				#18	Nic	k Juai	re - 3	32 ga	mes	(All g	ames	s)									
Date Feb 17	Opponent at Lipscomb	Pos ph	AB 0	R 0	H 0	RBI O	2B 0	3B ()	HR 0	BB 1	SB 0	cs 0	HBP 0	SAC	SF 0	GDP ()	K 0	PO 0	A 0	E 0	Avg .000
Feb 18	at Lipscomb	*dh	3	ő	1	Ŏ	ő	ŏ	ő	1	ő	Ŏ	ŏ	Ŏ	ő	ő	1	ő	ő	Ŏ	.333
Feb 19	at Lipscomb	*dh	2	ŏ	Ó	ŏ	ŏ	ŏ	ŏ	Ò	ŏ	ŏ	ŏ	ŏ	ŏ	ŏ	Ó	ŏ	ŏ	ŏ	.200
Feb 24	at UNC Greensboro	ph	1	Ŏ	ĭ	ŏ	Ŏ	Ŏ	ŏ	ŏ	ŏ	Ŏ	ŏ	Ŏ	ŏ	ŏ	ŏ	ŏ	Ŏ	Ŏ	.333
Feb 25	at UNC Greensboro	*dh	3	Ŏ	Ó	Ŏ	Ŏ	Ŏ	Ŏ	Ŏ	Ŏ	Ŏ	Ŏ	Ŏ	Ŏ	ŏ	ĭ	Ŏ	Ŏ	Ŏ	.222
Mar 04	at UAB	pr/ph	1	1	1	2	Ō	Ŏ	Ŏ	Ŏ	Ŏ	Ō	0	Ŏ	Ŏ	Ŏ	0	Ŏ	Ō	Ō	.300
Mar 05	at UAB	dh	1	0	1	0	0	0	0	0	0	0	0	0	0	0	0	0	0	0	.364
Mar 10	at Georgia Tech	*dh	4	0	2	1	0	0	0	0	0	0	1	0	0	0	1	0	0	0	.400
Mar 11	at Georgia Tech-1	*dh	3	0	1	0	0	0	0	0	0	0	0	0	0	0	0	0	0	0	.389
Mar 11	at Georgia Tech-2	*dh	3	2	2	3	0	0	0	0	0	0	1	1	0	0	0	0	0	0	.429
Mar 14	vs Saint Joseph's	*dh	3	Ò		1	0	0	0	1	0	0	0	0	0	0	0	0	0	0	.375
Mar 15	vs Saint Joseph's	*dh	3	1	0	1	0	0	0	2	0	0	0	0	0	0	0	0	0	0	.333
Mar 18	at Wake Forest-1	*dh	4	Ŏ	Q	Ö	Ŏ	Ŏ	Ŏ.		0	Ŏ	Q	Q	Ŏ	Ö	Q	0	0	0	.290
Mar 18	at Wake Forest-2	*dh	2	0	Ų	Ü	0	0	0	0	0	0	0	Ŏ	Ü	0	2	0	0	0	.273
Mar 21	VALPARAISO	ph	1	Q	7	2	0	Ŏ	0	0	0	Q	Q	Ŏ	Q	Ü	Ŏ	0	0	0	.294
Mar 24	LOUISVILLE	ph	1	Ü	0	0	0	0	0	0	0	0	Ü	0	0	0	Q	0	0	0	.286
Mar 26	LOUISVILLE-2	*dh	3	Ŭ	0	0	0	0	0	0	0	0	0	Ŏ	0	0	4	0	0	0	.263
Mar 31	NORTH CAROLINA	ph ph	1	Ŭ	0	0	0	0	0	0	0	0	Ų	0	0	0	0	0	0	0	.256 .250
Apr 02	NORTH CAROLINA-1 at Pitt		- 1	0	1	2	1	0	0	0	0	0	0	0	0	0	0	0	0	0	.268
Apr 07 Apr 08	at Pitt	ph	- 1	0	- 1	4	7	Ŏ	ő	ő	ő	0	ő	0	ő	ď	ő	ő	ő	ő	.286
Apr 11	MICHIGAN STATE	ph	- 1	0	Ó		Ö	ő	0	0	Ö	Ö	0	Ŏ	0	1	0	Ö	Ö	Ö	.279
Apr 15	at Clemson	ph/dh	- 1	ŏ	ŏ	ŏ	ŏ	ŏ	ŏ	ŏ	ŏ	ŏ	ŏ	ŏ	ŏ	Ó	ň	ŏ	ŏ	ŏ	.273
Apr 16	at Clemson	ph/dh	1	Õ	ŏ	ŏ	ŏ	ŏ	ŏ	ŏ	ŏ	ŏ	ŏ	ĭ	ŏ	ŏ	ŏ	ŏ	Ŏ	ŏ	.267
Apr 18	VALPARAISO	*dh	ż	ŏ	ŏ	ĭ	ŏ	ŏ	ŏ	ŏ	ŏ	ŏ	ŏ	Ó	ĭ	ŏ	ŏ	ŏ	ŏ	ŏ	.255
Apr 19	WESTERN MICHIGAN	ph	ō	Ŏ	Ŏ	Ó	Ŏ	Ŏ	Ŏ	Ŏ	Ŏ	Ŏ	Õ	Ŏ	Ó	Ŏ	Ŏ	Ŏ	Ŏ	Ŏ	.255
Apr 23	VIRGINIA-1	ph	Ĭ	Ŏ	Ŏ	Ŏ	Ŏ	Ŏ	Ŏ	Ŏ	Ŏ	Ŏ	Ŏ	Ŏ	Ŏ	Ŏ	Ŏ	Ŏ	Ŏ	Ŏ	.250
May 05	NC STATE	ph	1	0	0	0	0	0	0	0	0	0	0	0	0	0	1	0	0	0	.245
May 12	AKRON	ph	1	0	0	0	0	0	0	0	0	0	0	0	0	0	0	0	0	0	.240
May 19	at Boston College	ph	1	0	0	0	0	0	0	0	0	0	0	0	0	0	0	0	0	0	.235
May 19	vs Boston College	ph	1	1	1	1	0	0	1	0	0	0	0	0	0	0	0	0	0	0	.250
May 24	vs Pitt	ph	1	0	0	0	0	0	0	0	0	0	0	0	0	1	0	0	0	0	.245
Totals		12gs	53	5	13	15	1	0	1	5	0	0	2	2	1	2	9	0	0	0	.245

On base pct. .328 • Slugging pct. .321

#19 CASEY KMET



Redshirt Junior | INF

Career Highs Hits: 1 (2/25/22 vs. MC) Runs: -1 (2/17/23 vs. Lipscomb) RBI: 1 (2/25/22 vs. MC) News & Notes

• Made his first start of the season against Lipscomb (2/17/23)

CAREER SUMMARY

V			-1-			01-	a.		4.	41-	-10/					-1-0/			-144				£1-10/
Year	avg	gp-gs	ab	r_	<u>n</u>	2D	3b	nr	rbi	tb	sig%	DD	npp	SO	gap	OD%	ST	sn	sb-att	ро	a	<u>e</u>	fld%
2021	.000	6-0	2	0	0	0	0	0	0	0	.000	0	0	1	0	.000	0	0	0-0	1	0	0	1.000
2022	.200	4-0	5	1	1	1	0	0	1	2	.400	0	0	2	0	.200	0	0	0-0	0	2	1	.667
2023	.205	25-10	39	7	8	1	0	0	2	9	.231	5	2	8	0	.326	0	2	2-2	12	13	4	.862
TOTAL	.196	35-10	46	8	9	2	0	0	3	11	.239	5	2	11	0	.302	0	2	2-2	13	15	5	.848

2023 GAME-BY-GAME

				#19	Cas	ey Kn	net - :	25 ga	mes	(All g	jame	s)									
Date Feb 17	Opponent at Lipscomb	Pos *of	AB 3	R 1	H 0	RBI 0	2B 0	3B 0	HR 0	BB 1	SB 0	cs F	HBP :	SAC 0	SF 0	GDP 0	K 0	PO 2	A 0	E 0	Avg .000
Feb 18	at Lipscomb	of	1	0	0	0	0	0	0	0	0	0	0	0	0	0	1	0	0	0	.000
Feb 19	at Lipscomb	of	3	0	1	0	0	0	0	0	0	0	0	0	0	0	0	1	1	1	.143
Feb 24	at UNC Greensboro	pr/of	0	0	0	0	0	0	0	0	1	0	0	0	0	0	0	0	0	0	.143
Feb 26	at UNC Greensboro	*of	3	0	0	1	0	0	0	0	0	0	0	1	0	0	1	2	0	0	.100
Mar 04	at UAB	*of	2	0	0	0	0	0	0	0	0	0	0	0	0	0	0	1	0	0	.083
Mar 10	at Georgia Tech	ph/of	1	0	0	0	0	0	0	0	0	0	0	0	0	0	0	1	0	0	.077
Mar 11	at Georgia Tech-2 vs Saint Joseph's	of	Q	0	0	0	0	0	0	0	0	0	0	0	0	0	0	0	0	0	.077
Mar 14	vs Saint Joseph's	of	1	Q	Q	Ŏ	Ŏ	Ŏ	Ŏ	Ŏ	Ŏ	Ŭ.	Q	Ŏ	Q	Ŏ	Ŏ	Ŏ	0	Ŏ	.071
Mar 15	vs Saint Joseph's	of	1	1	0	0	0	0	0	0	0	0	1	0	0	0	0	0	0	0	.067
Mar 18	at Wake Forest-2	3b	1	Ŏ	_1_	Ŏ	Ŏ	Ŏ	Ŏ	Ŏ	Ŏ	Ŏ	Ŏ	Ŏ	Ŏ	Ŏ	Q	Ų	Ŏ	1	.125
Mar 21	VALPARAISO	*of	3	Ü	1	Ü	Ü	Ü	Ü	Ü	Ü	0	Ü	0	Ü	Ü	2	1	0	Ü	.158
Mar 24	LOUISVILLE	ph	1	0	Ŏ	Ŏ	Ŭ	Ŭ	Ŏ	Ŭ	Ŭ	Ü	Ŏ	Q	Ŭ	Ŭ	Q	Ŏ	0	Ŏ	.150
Mar 31	NORTH CAROLINA	of	Ü	Ŭ	Ŏ	Ü	Ü	Ŭ	Ŭ	Ų	Ŭ	Ü	Ŭ	Ŭ	Ŭ	Ü	Ŭ	Ŭ	Ŭ	Ŭ	.150
Apr 04	NORTHWESTERN	ph/of	0	Ų	V	0	Ü	Ü	Ü	1	Ų	Ů.	Ŭ	0	Ü	Ŭ	Q	0	0	Ü	.150
Apr 16	at Clemson	ph/of	2	0	Ü	1	Ü	0	0	0	Ü	Ü	0	1	Ü	Ü	2	2	0	0	.136
Apr 21	VIRGINIA	pr	Ü	1	Ŭ	Ü	Ü	Ų	Ų	Ų	Ŭ	0	Ŭ	Ü	Ü	Ü	Ü	Ŏ	Ŭ	Ŭ	.136
May 12	AKRON	3b *3b	Ų	Ü	Ü	Ü	Ü	Ü	Ü	Ü	Ü	Ŭ	Ü	0	Ü	Ŭ	0	Ü	Ü	0	.136 .120
May 13	AKRON	*3b	3	Ŏ	1	Ŭ	0	0	0	1	0	0	1	0	0	Ŭ	1	Ŏ	2	1	.120
May 14	AKRON at Northwestern	*3b	1	4	1	Ŋ	V	V	V	1	1	Ŏ	7	V	V	V	1	Ŋ	2	0	.154 .167
May 16	at Northwestern	*3b	4	1	٦	0	1	0	0	0	1	0	0	0	Ü	Ü	1	1	0		.107
May 18	at Boston College	*3b	သွ	7	6	ď	7	V	V	V	0	0	V	V	V	Ŏ	V		2	0	.212 .194
May 19	at Boston College	*3b	S	1	0	0	0	0	0	2	0	0	0	0	0	0	0	1	2	0	.184
May 19 May 24	vs Boston College vs Pitt	3b	1	1	1	0	0	0	0	0	0	0	0	0	0	0	0	7	2	0	.205
Totals	vs Fill		39	7	8	2	1	0	0	5	2	0	2	2	0	0	8	12	13	\	.205
Totals		10gs	39	1	0		- 1	U	U	Э	2	U	2	2	U	U	0	12	13	4	.205

On base pct. .326 • Slugging pct. .231

#20 NICK DEMARCO



Sophomore | INF/RHP

Career Highs Hits: 1 (3x, MR 5/21/22 vs. UM) Runs: 1 (5x, MR 2/17/23 at LU)

RBI: 1 (5/21/22 vs. UM) IP: 1.0 (4/14/22 at DU) Strikeouts: 1 (4/14/22 at DU)

News & Notes

- 2021 Gatorade Illinois Player of the Year
- Hit his first career home run against #9 Miami (5/21/22)
- Made his collegiate debut against Manhattan (2/18/22)

CAREER SUMMARY

Year	avg	gp-gs	ab	r	h	2b	3b	hr	rbi	tb	slg%	bb	hbp	SO	gdp	ob%	sf	sh	sb-att		ро	а	е	fld%
2022	.333	12-0	9	4	3	0	0	1	1	6	.667	1	0	2	0	.400	0	0	0-0		2	2	1	.800
2023	.059	23-6	34	5	2	0	0	0	0	2	.059	3	4	18	1	.220	0	0	1-2		5	12	0	1.000
TOTAL	.116	35-6	43	9	5	0	0	1	1	8	.186	4	4	20	1	.255	0	0	1-2		7	14	1	.955
Year	era	w-l	арр	gs	cg	sho	sv	ip	h		r er	bb	so so	2b	3b	hr		bf	bavg	wp	hbp	bk	sfa	a sha
2022	27.00	0-0	1	0	0	0/0	0	1.0	4	,	3 3	0	1	1	0	0		8	.571	0	1	0	0) (
TOTAL	27.00	0-0	1	0	0	0/0	0	1.0	4		3 3	0	1	1	0	0		8	.571	0	1	0	0) (

2023 GAME-BY-GAME

			;	#20 I	Nick	DeMa	rco -	23 g	ames	s (All	game	es)									
Date Feb 17	Opponent at Lipscomb	Pos pr	AB O	R 1	H	RBI	2B 0	3B 0	HR 0	BB O	SB	cs 0	HBP ∩	SAC 0	SF 0	GDP ()	K 0	PO 0	A 0	E 0	.000
Feb 18	at Lipscomb		ŏ	Ó	Õ	Õ	Ŏ	Õ	Õ	Õ	Õ	ŏ	ĭ	ŏ	ŏ	ŏ	Õ	Õ	Õ	Õ	.000
Feb 19	at Lipscomb	ph *2b	ă	ŏ	ŏ	ŏ	ŏ	ŏ	ŏ	ŏ	ŏ	ŏ	ó	ŏ	ŏ	ŏ	2	ĭ	ž	ŏ	.000
Feb 24	at UNC Greensboro	*dh	5	Ŏ	Ŏ	Ŏ	Ŏ	Ŏ	Ŏ	Ŏ	Ŏ	Ŏ	Ŏ	Ŏ	Ŏ	Ŏ	2	Ó	ō	Ŏ	.000
Feb 25	at UNC Greensboro	2b	Ĭ	Ŏ	Ŏ	Ŏ	Ŏ	Ŏ	Ŏ	Õ	Ŏ	Ŏ	Ŏ	Ŏ	Ŏ	Ŏ	1	Ŏ	Ŏ	Ŏ	.000
Mar 03	at UAB	pr/dh	1	1	1	0	Ō	Ō	0	0	0	0	Ö	0	0	Ō	0	Ō	0	0	.091
Mar 04	at UAB	*dh	2	0	0	0	0	0	0	0	0	0	0	0	0	0	2	0	0	0	.077
Mar 11	at Georgia Tech-1	ph/2b	2	0	0	0	0	0	0	0	0	0	0	0	0	0	2	0	1	0	.067
Mar 11	at Georgia Tech-2 at Wake Forest-2	ph	1	0	0	0	0	0	0	0	0	0	0	0	0	0	1	0	0	0	.062
Mar 18	at Wake Forest-2	ph/3b	2	1	0	0	0	0	0	0	0	0	1	0	0	0	0	0	1	0	.056
Mar 26	LOUISVILLE-2	ph 2b	1	0	0	0	0	0	0	0	0	0	0	0	0	0	1	Ō	0	0	.053
Apr 02	NORTH CAROLINA-1	2b	0	0	0	0	0	0	0	0	0	0	0	0	0	0	0	1	0	0	.053
Apr 04	NORTHWESTERN	*2b	2	2	0	Õ	0	Õ	Ŏ	2	1	1	1	0	0	0	1	1	1	Ŏ	.048
Apr 11	MICHIGAN STATE	2b	1	Ŏ	0	0	0	0	0	0	0	0	0	0	0	0	0	1	3	0	.045
Apr 18	VALPARAISO	ph *2b	1	Ŏ	Ŏ	Ŏ.	Ŏ	Ŏ	Ŏ	Ŏ	Ŏ	Ŏ	Q	0	Ŏ	1	Q	Ŏ	Q	Ŏ	.043
Apr 19	WESTERN MICHIGAN		2	Ü	0	0	0	0	0	0	0	0	1	0	Ü	0	2	0	1	0	.040
Apr 23	VIRGINIA-2	ph/dh	2	Ŏ	Ŭ	Ŏ	Ŏ	Ŏ	Ŏ	Ŏ	Ŏ	Ŏ	Ŏ	Ŏ	Ŏ	Ŏ	2	Ŏ	Ŭ	Ŏ	.037
May 12	AKRON	3b 3b	3	Ü	0	Ŭ,	Ü	Ų	0	0	0	Ų	Ŭ	0	0	Ů,	Ü	Ü	Ü	0	.033
May 13	AKRON	SD	1	0	1	Ŏ	0	0	0	0	0	Ü	Ŏ	-	0	Ŭ	0	1	0	0	.065
May 14 May 16	AKRON at Northwestern	3b 3b	Ď.	Ŏ	0	Ü	0	V	V	1	0	V	V	0	0	Ŏ	0	1	0	0	.065 .065
		3b	1	0	0	0	0	0	0	0	0	0	0	0	0	0	0	0	1	0	.062
May 18 May 24	at Boston College vs Pitt	*3b	2	0	0	0	0	0	0	0	0	0	0	0	0	0	2	0	2	0	.052
Totals	vorin	6as	34	5	2	0	0	0	0	3	1	1	4	0	0	1	18	5	12	0	.059

26

On base pct. .220 • Slugging pct. .059

#21 BRADY GUMPF



Junior | OF

Career Highs Hits: 1 (3x, MR 4/23/22 vs. WF) Runs: 2 (4/23/22 vs. WF) HR: 1 (MR 4/21/23 vs UVA) RBI: 2 (3x, MR 4/21/23 vs UVA)

News & Notes

- Recorded his first home run of the 2023 season in win over No. 8 Virginia (4/21/23)
- Hit his first career home run against Wake Forest (4/23/22)
- Made his collegiate debut against Manhattan (2/18/22)
- Son of longtime Notre Dame softball coach Deanna Gumpf

CAREER SUMMARY

avg	gp-gs	ab	r	h	2b	3b	hr	rbi	tb	slg%	bb	hbp	so	gdp	ob%	sf	sh	sb-att	ро	а	е	fld%
.375	8-0	8	3	3	2	0	1	5	8	1.000	1	0	1	0	.444	0	0	0-0	0	0	0	.000
.244	35-19	82	7	20	5	0	2	7	31	.378	1	3	29	0	.267	4	0	1-1	41	0	0	1.000
.256	43-19	90	10	23	7	0	3	12	39	.433	2	3	30	0	.283	4	0	1-1	41	0	0	1.000
	.375 .244	avg gp-gs .375 8-0 .244 35-19 .256 43-19	.375 8-0 8 .244 35-19 82	.375 8-0 8 3 .244 35-19 82 7	.375 8-0 8 3 3 .244 35-19 82 7 20	.375 8-0 8 3 3 2 .244 35-19 82 7 20 5	.375 8-0 8 3 3 2 0 .244 35-19 82 7 20 5 0	.375 8-0 8 3 3 2 0 1 .244 35-19 82 7 20 5 0 2	.375 8-0 8 3 3 2 0 1 5 .244 35-19 82 7 20 5 0 2 7	.375 8-0 8 3 3 2 0 1 5 8 .244 35-19 82 7 20 5 0 2 7 31	.375 8-0 8 3 3 2 0 1 5 8 1.000 .244 35-19 82 7 20 5 0 2 7 31 .378	.375 8-0 8 3 3 2 0 1 5 8 1.000 1 .244 35-19 82 7 20 5 0 2 7 31 .378 1	.375 8-0 8 3 3 2 0 1 5 8 1.000 1 0 .244 35-19 82 7 20 5 0 2 7 31 .378 1 3	.375 8-0 8 3 3 2 0 1 5 8 1.000 1 0 1 .244 35-19 82 7 20 5 0 2 7 31 .378 1 3 29	.375 8-0 8 3 3 2 0 1 5 8 1.000 1 0 1 0 .244 35-19 82 7 20 5 0 2 7 31 .378 1 3 29 0	.375 8-0 8 3 3 2 0 1 5 8 1.000 1 0 1 0 .444 .244 35-19 82 7 20 5 0 2 7 31 .378 1 3 29 0 .267	.375 8-0 8 3 3 2 0 1 5 8 1.000 1 0 1 0 .444 0 .244 35-19 82 7 20 5 0 2 7 31 .378 1 3 29 0 .267 4	.375 8-0 8 3 3 2 0 1 5 8 1.000 1 0 1 0 .444 0 0 .244 35-19 82 7 20 5 0 2 7 31 .378 1 3 29 0 .267 4 0	.375 8-0 8 3 3 2 0 1 5 8 1.000 1 0 1 0 .444 0 0 0-0 .244 35-19 82 7 20 5 0 2 7 31 .378 1 3 29 0 .267 4 0 1-1	.375 8-0 8 3 3 2 0 1 5 8 1.000 1 0 1 0 .444 0 0 0-0 0 .244 35-19 82 7 20 5 0 2 7 31 .378 1 3 29 0 .267 4 0 1-1 41	.375 8-0 8 3 3 2 0 1 5 8 1.000 1 0 1 0 .444 0 0 0-0 0 0 .244 35-19 82 7 20 5 0 2 7 31 .378 1 3 29 0 .267 4 0 1-1 41 0	.375 8-0 8 3 3 2 0 1 5 8 1.000 1 0 1 0 .444 0 0 0-0 0 0 0 0 .244 35-19 82 7 20 5 0 2 7 31 .378 1 3 29 0 .267 4 0 1-1 41 0 0

2023 GAME-BY-GAME

				#21	Brad	y Gur	npf -	35 g	ames	(All	game	es)									
Date	Opponent	Pos	ΑŖ	R	Н	RBI	2B	3B	HR	ВВ	SB		НВР	SAC	SF	GDP	K	PO	A	E 0	Avg .000
Feb 17 Feb 19	at Lipscomb	ph ph	- 1	0	0	0	0	0	0	0	0	0	0	0	0	0	1	0	0	0	.000
Feb 25	at Lipscomb at UNC Greensboro	dh	- 1	ő	0	Ő	0	0	ő	Ő	Ő	0	ő	0	0	0	ή.	0	Ő	Ö	.000
Mar 05	at UAB	pr	Ó	ŏ	Ŏ	ŏ	Ŏ	Ŏ	Ŏ	Ŏ	ŏ	Ŏ	ŏ	ŏ	ŏ	Ŏ	Ŏ	ŏ	Ŏ	Ŏ	.000
Mar 11	at Georgia Tech-1	ph/of	ž	ŏ	ĭ	ŏ	ĭ	ŏ	ŏ	ŏ	ŏ	ŏ	ŏ	ŏ	ŏ	ŏ	ĭ	ĭ	ŏ	ŏ	.200
Mar 11	at Georgia Tech-2	of	ī	Ŏ	Ó	Ŏ	Ó	Ŏ	Ŏ	Ŏ	Ŏ	Ŏ	Ŏ	Ŏ	Ŏ	Ŏ	1	1	Ŏ	Ŏ	.167
Mar 15	vs Saint Joseph's	pr	0	Ō	Ō	Ŏ	Ō	Ō	Ō	Ō	Ō	Ō	Ō	Õ	Ō	Ö	Ó	Ó	Õ	Ŏ	.167
Mar 18	at Wake Forest-2	of	1	0	0	0	0	0	0	0	0	0	0	0	0	0	1	1	0	0	.143
Mar 19	at Wake Forest	of	0	0	0	0	0	0	0	0	0	0	0	0	0	0	0	0	0	0	.143
Mar 21	VALPARAISO	pr/of	0	0	0	0	0	0	0	0	1	0	0	0	0	0	0	1	0	0	.143
Mar 24	LOUISVILLE	of	Õ	0	0	0	Õ	0	0	Õ	Õ	0	0	0	0	Õ	0	1	0	0	.143
Mar 31	NORTH CAROLINA	*of	3	0	1	0	0	0	0	0	0	0	0	0	0	0	1	3	0	0	.200
Apr 02	NORTH CAROLINA-1	ph *of	1	0	0	0	0	0	0	0	0	0	0	0	0	0	3	0	0	0	.182
Apr 02	NORTH CAROLINA-2 NORTHWESTERN	ph/of	4	1	1	0	0	0	0	0	0	0	0	0	0	0	0	2	0	0	.133 .188
Apr 04 Apr 11	MICHIGAN STATE	pr/dh	- 1	Ó	Ó	Ö	Ŏ	Ö	Ö	ő	Ö	Ö	ő	Ö	0	Ö	Ŏ	Ö	ő	Ö	.176
Apr 18	VALPARAISO	*of	4	Õ	1	Õ	Õ	Õ	Õ	Õ	ŏ	Õ	Õ	Õ	Õ	ŏ	2	2	Ŏ	Ŏ	.190
Apr 19	WESTERN MICHIGAN	*of	2	ŏ	Ó	ĭ	ŏ	ŏ	ŏ	ŏ		Ŏ	ĭ	ŏ	ĭ	Ŏ	1	1	ŏ	Ŏ	.174
Apr 21	VIRGINIA	*of/of	4	ĭ	ĭ	ż	ŏ	ŏ	ĭ	ŏ	0	ŏ	Ó	ŏ	Ó	ŏ	1	ż	ŏ	ŏ	.185
Apr 23 Apr 23	VIRGINIA-1	*of	4	Ó	Ó	0	Ö	Ö	Ó	Õ	Ŏ	Ö	Ö	Ŏ	Ō	Ö	3	2	Ŏ	Ŏ	.161
Apr 23	VIRĞINIA-2	*of/of	4	0	0	0	0	0	0	0	0	0	0	0	0	0	1	2	0	0	.143
Apr 25	at Michigan State	*of	3	0	2	1	0	0	0	0	0	0	0	0	1	0	0	2	0	0	.184
Apr 29	FLORIDA STATE	ph/of	2	1		0	0	0	0	0	0	0	0		0	0	0	0	0	0	.225
Apr 30	FLORIDA STATE	*of	4	1	2	0	1	0	0	0	0	0	0	0	0	0	1	1	0	0	.250
May 04	NC STATE	*of	4	1	1	0	1	0	0	0	0	0	0		0	0	1	2		0	.250
May 05	NC STATE	of *of	2	0	0	0	0	0	0	0	0	0	0	0	0	0	2	2	0	0	.240 .241
May 06	NC STATE AKRON	*of *of	3	0	1	0	1	0	0	0	0	0	1	0	0	0	1	1	0	0	.241
May 12 May 13	AKRON	*of	3	ő	Ó	1	ď	ő	ő	0	Ŏ	ő	Ó	ő	1	0	- 1	1	ő	Ŏ	.233
May 14	AKRON	*of	3	1	2	Ó	Ŏ	Ŏ	Ŏ	1	Ŏ	Ŏ	ő		Ó	Ŏ	Ó	2		Ŏ	.254
May 16	at Northwestern	*of	5	Ó	1	ŏ	ŏ	ŏ	ŏ	Ó	ŏ	ŏ	ŏ	0	ŏ	ŏ	ŏ	2	0	ŏ	.250
May 18	at Boston College	*of	3	Ŏ	Ó	1	Ŏ	Ŏ	Ŏ	Ŏ	Ŏ	Ŏ	Ŏ	Ŏ	1	Ŏ	Õ	1	Ŏ	Ŏ	.239
May 19	at Boston College	*of	3	1	1	1	Õ	Ŏ	1	Ŏ	Ŏ	Ŏ	Ŏ	Ŏ	Ó	Ŏ	1	3	Ŏ	Ŏ	.243
May 19	vs Boston College	*of	4	0	1	0	1	0	0	0	0	0	0	0	0	0	1	1	0	0	.244
<u>May 24</u>	vs Pitt	*of	4	0	1	0	0	0	0	0	0	0	1	0	0	0	3	2	0	0	.244
Totals		19gs	82	7	20	7	5	0	2	1	1	0	3	0	4	0	29	41	0	0	.244

On base pct. .267 • Slugging pct. .378

#23 CARTER BOSCH



Graduate Student | RHP

Career Highs IP: 6.2 (2x 4/23/22 vs. Xavier, 4/30/22 vs. Seton Hall)

Strikeouts: 11 (4/23/22 vs. Xavier)

News & Notes

- Recorded a season-high six strikeouts against Valpo (3/21/23)
- Graduate transfer from Georgetown

CAREER SUMMARY (NOTRE DAME)

Year	avg	gp-gs	ab	r	h	2b	3b	hr	rbi	tb s	lg%	bb	hbp	so	gdp	ob%	sf	sh	sb-att		ро	a	е	fl
2023	.000	0-0	0	0	0	0	0	0	0	0 .	000	0	0	0	0	.000	0	0	0-0		0	4	0	1.0
TOTAL	.000	0-0	0	0	0	0	0	0	0	0 .	000	0	0	0	0	.000	0	0	0-0		0	4	0	1.0
Year	era	w-l	арр	gs	cg	sho	sv	ip	h	r	er	bb	so	2b	3b	hr		bf b	oavg	wp	hbp	bk	sfa	1 !
2023	6.08	1-1	17	2	0	0/1	2	26.2	26	19	18	13	25	6	0	5	11	17 .	260	1	2	0	1	ĺ
						0/1		26.2		19			25		_				260	1				

2023 GAME-BY-GAME

				#23	Cart	ter Bo	sch -	3 ga	mes	(All g	games	s)									
Date Mar 05	Opponent at UAB	Pos p	AB 0	R 0	H 0	RBI 0	2B 0	3B 0	HR 0	BB 0	SB 0	cs 0	HBP 0	SAC 0	SF 0	GDP 0	K 0	PO 0	A 1	E 0	Avg .000
Mar 21	VALPARAISO	p	0	0	0	0	0	0	0	0	0	0	0	0	0	0	0	0	1	0	.000
Apr 23	VIRGINIA-2	*p	0	0	0	0	0	0	0	0	0	0	0	0	0	0	0	0	2	0	.000
Totals		1gs	0	0	0	0	0	0	0	0	0	0	0	0	0	0	0	0	4	0	.000

On base pct. .000 • Slugging pct. .000

#23 Carter Bosch - 17 appearances (All games)

Date	Opponent	GS	IP	н	R	ER	BB	SO	2B	3B	HR	WP	BK	HBP	IBB	Score	W-L	Sv	ERA	NP
Feb 19	at Lipscomb		1.0	1	1	1	1	1	1	0	0	0	0	1	0	2-4	0-0	0	9.00	27
Feb 26	at UNC Greensboro		0.1	0	0	0	0	1	0	0	0	0	0	0	0	7-4	0-0	1	6.75	8
Mar 05	at UAB		1.2	2	0	0	0	2	0	0	0	0	0	0	0	2-5	0-0	1	3.00	16
Mar 11	at Georgia Tech-2		1.0	0	0	0	0	1	0	0	0	0	0	0	0	17-4	0-0	1	2.25	11
Mar 14	vs Saint Joseph's		1.0	1	0	0	1	0	0	0	0	0	0	0	0	6-3	0-0	2	1.80	26
Mar 21	VALPARAISÓ		3.2	2	0	0	1	6	1	0	0	0	0	0	0	8-4	0-0	2	1.04	54
Mar 26	LOUISVILLE-1		1.2	1	0	0	2	0	0	0	0	0	0	0	0	5-4	0-0	2	0.87	34
Mar 31	NORTH CAROLINA		0.0	6	6	6	0	0	2	0	2	0	0	1	0	8-10	0-1	2	6.10	34
Apr 04	NORTHWESTERN		2.0	0	0	0	0	5	0	0	0	0	0	0	0	12-0	1-1	2	5.11	30
Apr 08	at Pitt		1.0	1	2	2	1	0	1	0	0	0	0	0	0	5-9	1-1	2	6.08	24
Apr 15	at Clemson		1.0	1	0	0	0	2	0	0	0	0	0	0	0	1-5	1-1	2	5.65	-
Apr 18	VALPARAISO		3.0	0	0	0	1	3	0	0	0	0	0	0	0	7-3	1-1	2	4.67	36
Apr 23	VIRGINIA-2	*	4.2	4	4	3	1	2	0	0	1	0	0	0	0	5-4	1-1	2	4.91	67
Apr 30	FLORIDA STATE	*	2.1	4	4	4	2	1	0	0	1	0	0	0	0	12-8	1-1	2	5.92	48
May 06	NC STATE		0.2	1	1	1	1	0	0	0	1	0	0	0	0	1-6	1-1	2	6.12	16
May 14	AKRON		1.1	2	1	1	1	1	1	0	0	0	0	0	0	2-1	1-1	2	6.15	31
May 19	vs Boston College	- X	0.1	0	0	0	1	0	0	0	0	1	0	0	0	4-8	1-1	2	6.08	12
Totals		2	26.2	26	19	18	13	25	6	0	5	1	0	2	0	104-82	1-1	2	6.08	-

#24 JACK FINDLAY



Sophomore | LHP

Career Highs IP: 5.0 (6/13/22 at UT) Strikeouts: 8 (5/10/22 vs. MSU)

News & Notes

- Threw career-high 10 strikeouts in win over No. 4 Wake Forest (3/19/23)
- Recognized by Perfect Game as one of the top 50 sophomores in the country.
- 2022 Perfect Game Second Team Freshman All-American
- Set a career high 5.0 innings pitched against #1 Tennessee (6/13/22)
- 2022 Collegiate Baseball Freshman All-American
- No. 61 on Perfect Game's Top-75 Freshmen List

CAREER SUMMARY

Year	avg	gp-gs	ab	r	h	2b	3b	hr	rbi	tb	sig%	bb	hbp	80	gdp	ob%	sf	sh	sb-att		ро	a	e	fld%
2022	.000	0-0	0	0	0	0	0	0	0	0	.000	0	0	0	0	.000	0	0	0-0		0	3	2	.600
2023	.000	0-0	0	0	0	0	0	0	0	0	.000	0	0	0	0	.000	0	0	0-0		1	3	0	1.000
TOTAL	.000	0-0	0	0	0	0	0	0	0	0	.000	0	0	0	0	.000	0	0	0-0		1	6	2	.778
Year	era	w-l	app	gs	cg	sho	sv	ip	h	r	er	bb	50	2b	3b	hr		bf	bavg	wp	hbp	bk	sfa	sha
<u>Year</u> 2022	era 1.89	w-l 6-2	арр 19	gs 8	cg 0	sho 0/0	sv 4	ip 47.2	29	12	er 10	15		2b 2	3b 0	hr 4	18		.175	w р	hbp 3	<u>bk</u> 0	sfa 0	
							-	47.2 40.1	29 35	12 18	10			2b 2 13	3b 0 0	4 4	18							

2023 GAME-BY-GAME

				#24	Jac	k Fin	dlay -	3 ga	mes	(All ç	ame	s)									
Date Mar 10 Mar 26 Apr 02 Totals	Opponent at Georgia Tech LOUISVILLE-1 NORTH CAROLINA-1	Pos p *p *p 2gs	AB 0 0 0	0 0 0	0 0 0	0 0 0 0	2B 0 0 0	3B 0 0 0	HR 0 0 0	0 0 0 0	0 0 0 0	0 0 0 0	0 0 0 0	0 0 0 0	0 0 0	GDP 0 0 0	0 0 0	PO 0 1 0	1 0 2	0 0 0	.000 .000 .000

On base pct. .000 . Slugging pct. .000

#24 Jack Findlay - 10 appearances (All games)

Date	Opponent	GS	IP	н	R	ER	вв	so	2B	3B	HR	WP	BK	HBP	IBB	Score	W-L	Sv	ERA	NP
Feb 17	at Lipscomb		3.0	0	2	2	3	7	0	0	0	0	0	3	0	4-5	0-0	0	6.00	67
Feb 17 Feb 24	at UNC Greensboro		3.1	3	1	- 1	0	5	1	0	0	1	0	1	0	6-5	1-0	0	4.26	47
Mar 03	at UAB		4.0	3	1	0	0	6	1	0	0	0	0	0	0	7-2	2-0	0	2.61	55
Mar 10	at Georgia Tech		3.2	3	- 1	- 1	- 1	4	2	0	0	1	0	1	0	4-7	2-0	0	2.57	55
Mar 14	vs Saint Joseph's		3.0	2	- 1	- 1	0	3	2	0	0	0	0	0	0	6-3	2-0	0	2.65	43
Mar 19	at Wake Forest	•	5.2	2	0	0	0	10	0	0	0	0	0	0	0	3-1	3-0	0	1.99	93
Mar 26	LOUISVILLE-1	*	5.1	6	3	3	2	9	2	0	2	0	0	0	0	5-4	4-0	0	2.57	93
Apr 02 Apr 08	NORTH CAROLINA-1	•	5.0	4	2	2	2	6	1	0	0	1	0	0	0	2-5	4-1	0	2.73	100
Apr 08	at Pitt	*	5.1	7	2	2	2	2	2	0	1	0	0	0	0	5-9	4-1	0	2.82	101
Apr 15	at Clemson	*	2.0	5	- 5	- 5	_1	2	2	0	_ 1_	1_	- 0	1_	0	1-5	4-2	0	3.79	-
Totals		5	40.1	35	18	17	-11	54	13	- 0	4	4	- 0	6	0	43-46	4-2	0	3.79	-

#25 RYAN LYNCH



Sophomore | LHP

Career Highs IP: 2.1 (3/26/23 vs. Louisville) Strikeouts: 6 (5/16/23 vs. Northwestern)

News & Notes

- Recorded six strikeouts across 2.0 IP against Northwestern at Wrigley (5/16/23)
- Pitched a career-high 2.1 innings, recording a career-high three strikeouts against Louisville (3/26/23)

CAREER SUMMARY

Year	era	w-l	app	gs	cg	sho	sv	ip	h	r	er	bb	so	2b	3b	hr	bf	bavg	wp	hbp	bk	sfa	sha
2021	27.00	0-0	1	0	0	0/0	0	0.2	1	2	2	3	1	1	0	0	6	.333	3	0	0	0	0
2022	99.00	0-0	1	0	0	0/0	0	0.0	2	2	2	0	0	0	0	1	2	1.000	0	0	0	0	0
2023	8.71	0-1	14	0	0	0/1	1	10.1	14	10	10	4	19	0	1	3	48	.326	2	1	0	0	0
TOTAL	11.45	0-1	16	0	0	0/1	1	11.0	17	14	14	7	20	1	1	4	56	.354	5	1	0	0	0

2023 GAME-BY-GAME

				#25	Ryan	Lyn	ch - 1	4 арр	earan	ces	(All ga	ames)								
Date Mar 11	Opponent at Georgia Tech-1	GS	1 P 0.0	Н 1	R 1	ER 1	BB 1	so 0	2B 0	3B 0	HR 0	WP 0	BK 0	HBP 0	IBB 0	Score 2-15	W-L 0-0	Sv 0	ERA 999.00	NP 11
Mar 15	vs Saint Joseph's		0.1	0	0	0	0	1	0	0	0	0	0	0	0	10-9	0-0	0	27.00	3
Mar 26	LOUISVILLE-2		2.1	2	0	0	0	3	0	0	0	0	0	0	0	1-2	0-0	0	3.38	25
Mar 31	NORTH CAROLINA		0.1	0	0	0	0	1	0	0	0	0	0	0	0	8-10	0-0	0	3.00	3
Apr 04	NORTHWESTERN		1.0	0	0	0	1	1	0	0	Ó	0	0	0	0	12-0	0-0	0	2.25	20
Apr 06	at Pitt		0.0	2	2	2	0	0	0	0	1	0	0	0	0	10-8	0-0	0	6.75	6
Apr 11	MICHIGAN STATE		1.1	2	1	1	0	0	0	0	1	0	0	1	0	6-7	0-1	0	6.75	21
Apr 18	VALPARAISO		1.0	0	0	0	0	3	0	0	0	0	0	0	0	7-3	0-1	0	5.68	14
Apr 25	at Michigan State		0.1	3	4	4	1	1	0	1	0	2	0	0	0	5-12	0-1	0	10.80	19
Apr 30	FLORIDA STATE		0.1	0	0	0	0	1	0	0	0	0	0	0	0	12-8	0-1	0	10.29	4
May 05	NC STATE		0.0	1	0	0	1	0	0	0	0	0	0	0	0	1-5	0-1	0	10.29	9
May 13	AKRON		0.1	0	0	0	0	1	0	0	0	0	0	0	0	5-4	0-1	1	9.82	3
May 16	at Northwestern		2.0	3	2	2	0	6	0	0	1	0	0	0	0	7-8	0-1	1	9.64	44
May 19	vs Boston College		1.0	0	0	0	0	1	0	0	0	0	0	0	0	4-8	0-1	1	8.71	17
Totals		0	10.1	14	10	10	4	19	0	1	3	2	0	1	0	90-99	0-1	1	8.71	-

#26 CADEN SPIVEY



Freshman | RHP

Career Highs IP: 4.2 (4/31/23 vs FSU) Strikeouts: 3 (2x MR 4/31/23 vs FSU)

News & Notes

- Made his first start on Tuesday, April 18 vs. Valpo
- Made his debut at Georgia Tech on March 11, 2023

CAREER SUMMARY

Year	avg	gp-gs	ab	r	h	2b	3b	hr i	rbi	tb	slg%	bb	hbp	so	gdp	ob%	sf	sh	sb-att		ро	а	е	fld%
2023	.000	0-0	0	0	0	0	0	0	0	0	.000	0	0	0	0	.000	0	0	0-0		1	4	2	.714
TOTAL	.000	0-0	0	0	0	0	0	0	0	0	.000	0	0	0	0	.000	0	0	0-0		1	4	2	.714
Year	era	w-l	арр	gs	cg	sho	sv	ip	h	r	er	bb	so	2b	3b	hr		bf	bavg	wp	hbp	bk	sfa	sha
2023	4.11	4-1	15	1	0	0/1	0	35.0	34	19	16	12	25	8	0	5	15	54	.252	4	6	1	1	0
						0/1	0	35.0	34	19	16	12	25	8	0	5		54	.252	4	6			^

2023 GAME-BY-GAME

				#26	Cad	en Sp	ivey	- 5 ga	ames	(All	game	s)									
Date Mar 11	Opponent at Georgia Tech-1	Pos	AB 0	R 0	H 0	RBI 0	2B	3B 0	HR 0	BB 0	SB 0	cs 0	HBP 0	SAC	SF 0	GDP 0	K 0	PO 0	A	E	Avg .000
Mar 24	LOUISVILLE	p	Ŏ	Ŏ	Ŏ	Ŏ	Ŏ	Ŏ	Ŏ	Ŏ	Ŏ	Ŏ	Ŏ	Ŏ	Ö	Ŏ	Ŏ	Ŏ	Ó	1	.000
Apr 18	VALPARAISO	*p	0	0	0	0	0	0	0	0	0	0	0	0	0	0	0	0	0	1	.000
Apr 23	VIRGINIA-2	p	0	0	0	0	0	0	0	0	0	0	0	0	0	0	0	1	1	0	.000
Apr 30	FLORIDA STATE	p	0	0	0	0	0	0	0	0	0	0	0	0	0	0	0	0	2	0	.000
Totals		1gs	0	0	0	0	0	0	0	0	0	0	0	0	0	0	0	1	4	2	.000

On base pct. .000 • Slugging pct. .000

#26 Caden Spivey - 15 appearances (All games)

Date	Opponent	GS	IP	H	R	ER	BB	SO	2B	3B	HR	WP	BK	HBP	IBB	Score	W-L	Sv	ERA	NP
Mar 11	at Georgia Tech-1		2.0	1	0	0	0	2	0	0	0	1	0	0	0	2-15	0-0	0	0.00	21
Mar 15	vs Saint Joseph's		1.0	1	0	0	0	2	0	0	0	0	0	0	0	10-9	0-0	0	0.00	15
Mar 18	at Wake Forest-2		3.0	2	1	1	0	2	0	0	1	0	0	0	0	3-12	0-0	0	1.50	42
Mar 24	LOUISVILLE		2.0	1	1	0	1	1	0	0	0	0	1	0	0	4-3	0-0	0	1.12	25
Mar 28	BUTLER		1.0	0	0	0	0	1	0	0	0	0	0	0	0	4-0	0-0	0	1.00	7
Apr 02 Apr 08	NORTH CAROLINA-1		2.0	1	1	1	2	3	0	0	1	0	0	1	0	2-5	0-0	0	1.64	43
Apr 08	at Pitt		1.1	2	1	1	2	1	0	0	0	0	0	0	0	5-9	0-0	0	2.19	37
Apr 14	at Clemson		2.0	1	0	0	0	2	0	0	0	1	0	2	0	10-4	1-0	0	1.88	-
Apr 18	VALPARAISO	*	2.0	3	3	1	2	1	1	0	1	1	0	0	0	7-3	1-0	0	2.20	43
Apr 23	VIRGINIA-2		4.1	2	0	0	0	1	2	0	0	0	0	1	0	5-4	2-0	0	1.74	40
Apr 30	FLORIDA STATE		4.2	4	2	2	1	3	2	0	0	0	0	1	0	12-8	3-0	0	2.13	53
May 06	NC STATE		3.1	7	4	4	1	1	3	0	1	0	0	0	0	1-6	3-1	0	3.14	47
May 13	AKRON		3.2	3	0	0	1	3	0	0	0	0	0	0	0	5-4	4-1	0	2.78	49
May 19	vs Boston College		0.2	5	6	6	1	1	0	0	1	1	0	1	0	4-8	4-1	0	4.36	31
May 24	vs Pitt		2.0	1	0	0	1	1	0	0	0	0	0	0	0	5-9	4-1	0	4.11	31
Totals		1	35.0	34	19	16	12	25	8	0	5	4	1	6	0	79-99	4-1	0	4.11	-

31

#29 DAVID LALLY JR.



Freshman | RHP

Career Highs
IP: 1.0 (2/25/23 vs. UNCG)
Strikeouts: 1 (2x MR 2/25/23 vs.

UNCG)

News & Notes

- Made his first start against Saint Joseph's (3/15/23)
- Recognized this year as one of the top 100 freshmen in the country by Perfect Game

CAREER SUMMARY

Year	avg	gp-gs	ab	r	h	2b	3b	hr	rbi	tb	sig%	bb	hbp	80	gdp	ob%	sf	sh	sb-att		ро	8	e	fld%
2023	.000	0-0	0	0	0	0	0	0	0	0	.000	0	0	0	0	.000	0	0	0-0		0	4	0	1.000
TOTAL	.000	0-0	0	0	0	0	0	0	0	0	.000	0	0	0	0	.000	0	0	0-0		0	4	0	1.000
Year	era	w-l	арр	gs	cg	sho	8V	ip	h	r	er	bb	80	2b	3b	hr		bf	bavg	wp	hbp	bk	afa	sha
2023	5.29	0-0	9	6	0	0/1	0	17.0	23	10	10	16	14	5	0	0	9	32	.324	1	3	2	2	0
TOTAL	5.29	0-0	9	6	0	0/1	0	17.0	23	10	10	16	14	5	0	0	9	32	.324	1	3	2	2	0

2023 GAME-BY-GAME

			1	#29	Davi	d Lall	y Jr.	- 3 g	ames	(All	game	s)									
Date Mar 15	Opponent vs Saint Joseph's	Pos *p	AB 0	R 0	Н 0	RBI 0	2B 0	3B 0	HR 0	BB 0	SB 0	cs 0	НВР ()	SAC 0	SF 0	GDP 0	K 0	PO 0	A 2	E	Avg .000
Apr 19	WESTERN MICHIGAN	*p	0	0	0	0	0	0	0	0	0	0	0	0	0	0	0	0	1	0	.000
Apr 25	at Michigan State	*D	0	-0	0	0	0	0	0	- 0	0	0	0	0	- 0	0	0	0	_1_	0	.000
Totals		3gs	0	0	0	0	0	0	0	0	0	0	0	0	0	0	0	0	4	0	.000 .000 .000

On base pct. .000 . Slugging pct. .000

#29 David Lally Jr. - 9 appearances (All games)

Date	Opponent	GS	IP	н	R	ER	BB	so	2B	3B	HR	WP	BK	HBP	IBB	Score	W-L	Sv	ERA	NP
Feb 19	at Lipscomb		0.1	1	0	0	0	1	0	0	0	0	0	0	0	2-4	0-0	0	0.00	7
Feb 25	at UNC Greensboro		1.0	1	3	3	5	1	0	0	0	0	0	0	0	0-12	0-0	0	20.25	41
Mar 11	at Georgia Tech-1		1.0	- 1	1	- 1	- 1	1	1	0	0	0	0	0	0	2-15	0-0	0	15.43	20
Mar 15	vs Saint Joseph's	*	2.2	2	- 1	- 1	- 1	1	1	0	0	0	2	0	0	10-9	0-0	0	9.00	43
Mar 21	VALPARAISÓ	•	2.1	5	2	2	- 1	0	0	0	0	0	0	1	0	8-4	0-0	0	8.59	44
Apr 04	NORTHWESTERN	*	3.0	4	0	0	- 1	3	1	0	0	0	0	- 1	0	12-0	0-0	0	6.10	57
Apr 19 Apr 25	WESTERN MICHIGAN	*	3.0	5	- 1	- 1	- 1	4	1	0	0	- 1	0	- 1	0	2-1	0-0	0	5.40	63
Apr 25	at Michigan State		1.2	3	2	2	3	2	1	0	0	0	0	0	0	5-12	0-0	0	6.00	43
May 16	at Northwestern	*	2.0	-1	0	0	3	_1_	0	0	0	0	0	0	0	7-8	0-0	0	5.29	42
Totals		- 6	17.0	23	10	10	16	14	5	0	0	1	2	3	0	48-65	0-0	0	5.29	-

32

#30 DM JEFFERSON



Sophomore | OF

Career Highs Hits: 2 (3x, MR 23/15/22 vs. Valpo)

Runs: 2 (2/18/22 vs. MC) RBI: 3 (2/25/22 vs. MC)

News & Notes

- Set a career high with 3 RBI against Marist (2/25/22)
- Set career bests in hits (2), runs (2) and RBI (2) against Manhattan (2/18/22)
- Made his collegiate debut against Manhattan (2/18/22)

CAREER SUMMARY

Year	avg	gp-gs	ab	r	h	2b	3b	hr	rbi	tb	slg%	bb	hbp	so	gdp	ob%	sf	sh	sb-att	ро	а	е	fld%
2022	.220	22-9	41	7	9	0	0	0	8	9	.220	3	0	9	0	.273	0	0	2-2	0	0	0	.000
2023	.250	44-36	116	13	29	8	1	1	11	42	.362	14	6	30	2	.355	2	3	10-11	36	0	2	.947
TOTAL	.242	66-45	157	20	38	8	1	1	19	51	.325	17	6	39	2	.335	2	3	12-13	36	0	2	.947

2023 GAME-BY-GAME

				#30	DM J	leffers	son -	44 g	ames	(All	game	es)									
Date Feb 17	Opponent at Lipscomb	Pos	AB 0	R 0	H 0	RBI 0	2B	3B 0	HR 0	BB 0	SB 0	cs 0	HBP 0	SAC	SF 0	GDP ()	K	PO 0	A 0	E	Avg .000
Feb 17	at Lipscomb at Lipscomb	ph ph	1	0	0	0	0	0	0	0	0	0	0	0	0	0	0	0	0	0	.000
Feb 24	at UNC Greensboro	*of	1	0	1	1	1	0	ő	0	0	0	0	0	0	0	1	1	0	Ö	.200
Feb 25	at UNC Greensboro	*of	2	ŏ	- 1	Ó	Ó	ŏ	ŏ	1	Ŏ	Ŏ	Ŏ	Ŏ	ő	Ŏ	Ó	2	ŏ	Ŏ	.286
Mar 03	at UAB	*of	7	ŏ	ó	ŏ	Õ	Õ	ŏ	ó	1	ŏ	ő	ŏ	ő	Õ	1	1	Õ	ő	.182
Mar 04	at UAB	of	- 7	Ŏ	Ŏ	Õ	Ŏ	Ŏ	Ŏ	Ŏ	Ó	ŏ	Ö	Ŏ	ŏ	Ŏ	- 1	Ó	Ŏ	Ŏ	.167
Mar 05	at UAB	*of	3	ŏ	ŏ	ŏ	ŏ	Õ	ŏ	ŏ	ő	ŏ	ő	ŏ	ŏ	Õ	1	2	Ŏ	Ŏ	.133
Mar 10	at Georgia Tech	*of	3	1	2	Õ	Ŏ	Ŏ	ŏ	ŏ	Ŏ	ŏ	ŏ	Ŏ	ŏ	Ŏ	Ó	2	Ŏ	Ŏ	.222
Mar 11	at Georgia Tech-1	*of/of	ž	Ó	ō	ĭ	ŏ	ŏ	ŏ	ĭ	ŏ	ŏ	ŏ	ŏ	ĭ	ŏ	ĭ	ō	ŏ	ŏ	.200
Mar 15	vs Saint Joseph's	*of	1	ĭ	ŏ	Ó	ŏ	ŏ	ŏ	2	ĭ	ŏ	ŏ	ŏ	Ó	ŏ	Ó	ĭ	ŏ	ĭ	.190
Mar 18	at Wake Forest-2	ph/of	ż	Ó	ŏ	ŏ	ŏ	ŏ	ŏ	ō	Ó	ŏ	ŏ	ŏ	ŏ	ŏ	ŏ	Ó	ŏ	Ó	.174
Mar 19	at Wake Forest	*dh	4	Ĭ	Ĭ	Ŏ	Ŏ	Ŏ	Ŏ	Ŏ	Ŏ	Ŏ	Ŏ	Ŏ	Ŏ	Ŏ	Ŏ	Ŏ	Ŏ	Ŏ	.185
Mar 24	LOUISVILLE	*dh	1	1	1	ŏ	Ŏ	Ŏ	Ŏ	Ŏ	Ŏ	Ŏ	ĭ	Ŏ	Ŏ	ŏ	Ŏ	Ŏ	Ŏ	Ŏ	.214
Mar 26	LOUISVILLE-1	*dh	3	Ó	1	Ŏ	Ŏ	Ŏ	Ŏ	Ĭ	Ŏ	Ŏ	Ó	Ŏ	Ŏ	Ŏ	2	Ŏ	Ŏ	Ŏ	.226
Mar 26	LOUISVILLE-2	of	Ŏ	Ŏ	Ó	Ŏ	Ŏ	Ŏ	Ŏ	Ó	Ŏ	Ŏ	Ŏ	Ŏ	Ŏ	Ŏ	ō	Ŏ	Ŏ	Ŏ	.226
Mar 28	BUTLER	*of	Ž	Ŏ	Ŏ	Ŏ	Ŏ	Ŏ	Ŏ	Ŏ	Ŏ	Ŏ	Ŏ	Ŏ	Ŏ	Ŏ	Ŏ	2	Ŏ	Ŏ	.212
Apr 02	NORTH CAROLINA-1	*of	3	0	0	0	0	0	0	0	0	0	0	0	0	0	0	2	0	0	.194
Apr 02	NORTH CAROLINA-2	*dh	4	0	2	2	1	0	0	0	0	0	0	0	0	0	1	0	0	0	.225
Apr 04	NORTHWESTERN	*of	2	0	1	0	0	0	0	1	0	1	1	0	0	Ō	0	3	0	0	.238
Apr 06	at Pitt	*of	3	1	1	0	0	0	0	0	0	0	0	1	0	0	0	0	0	0	.244
Apr 07	at Pitt	*of	4	2	3	0	0	0	0	1	1	0	0	0	0	0	1	1	0	0	.286
Apr 08	at Pitt	*of	4	0	0	0	0	0	0	0	0	0	0	0	0	0	1	2	0	0	.264
Apr 11	MICHIGAN STATE	*of	4		1	0	0	0	0	1	1	0	0	0	0	0	1	2	0	0	.263
Apr 14	at Clemson	*of	4	0	0	0	Ō	0	0	Q	Q	0	1	0	0	0	2	2	0	Q	.246
Apr 15	at Clemson	*of	3	0	1	0	1	0	0	1	1	0	0	0	0	0	0	1	0	1	.250
Apr 16	at Clemson	*of	1	0	0	0	0	0	0	0	0	0	0	0	0	0	1	1	0	0	.246
Apr 18	VALPARAISO	*of	3	0	1		0	0	0	1	1	0	0	0	0	0	0	0	0	0	.250
Apr 19	WESTERN MICHIGAN	*of	2	0	0	0	0	0	0	1	0	0	1	0	0	0	1	1	0	0	.243
Apr 21	VIRGINIA	*of *of	3	1	1	2	0	0	1	0	•	0	0	ı	0	0	0	1	0	0	.247
Apr 23	VIRGINIA-1 VIRGINIA-2	*of	3	0	3	1	0	0	0	0	0	0	0	0	0	0	0	2	0	0	.278
Apr 23 Apr 25	at Michigan State	*of	4	1	- 1	- 1	0	1	Ö	0	Ó	0	0	0	0	0	0	3	0	0	.277
Apr 28	FLORIDA STATE	*of	4	Ó	- 1	Ó	1	Ó	0	1	0	0	0	0	0	0	1	0	0	0	.279
Apr 29	FLORIDA STATE	*of	3	1	- 1	0	1	0	Ö	0	Ö	0	Ö	0	0	0	0	2	Ö	Ö	.281
Apr 30	FLORIDA STATE	*dh	7	Ó	ó	ő	Ó	ő	ŏ	ő	ő	ő	ő	ő	0	1	1	Ó	ő	ő	.269
May 04	NC STATE	*dh	5	1	1	ŏ	ő	ő	ő	ő	Ö	ŏ	ő	ő	ő	Ó	1	Ŏ	ő	Ö	.265
May 05	NC STATE	*of	2	Ó	ó	ŏ	ő	Õ	ŏ	ŏ	ő	ŏ	Õ	ő	ŏ	Õ	2	Õ	Õ	ő	.260
May 13	AKRON	ph/of	1	ŏ	1	ŏ	Ŏ	Ŏ	ŏ	ő	2	ŏ	Ŏ	Ŏ	ő	Ö	ő	1	Ŏ	Ŏ	.267
May 14	AKRON	*dh	4	ő	Ó	ŏ	Õ	Õ	ŏ	Õ	Ó	ő	Ő	Õ	ŏ	Õ	2	Ó	Õ	Ő	.257
May 16	at Northwestern	ph	ĭ	ŏ	ŏ	ŏ	ŏ	ŏ	ŏ	ŏ	ŏ	ŏ	Ŏ	ŏ	ŏ	Ŏ	Ó	ŏ	Ŏ	ŏ	.255
May 18	at Boston College	*dh	3	ŏ	ĭ	ŏ	ĭ	ŏ	ŏ	ŏ	ŏ	ŏ	ŏ	1	ŏ	ŏ	ĭ	ŏ	ŏ	ŏ	.257
May 19	at Boston College	ph/of	ĭ	ŏ	1	ŏ	1	ŏ	ŏ	ŏ	ŏ	ŏ	ŏ	Ó	ŏ	ŏ	Ó	ŏ	ŏ	ŏ	.264
May 19	vs Boston College	*dh	3	Ŏ	Ó	Õ	Ó	Õ	Ŏ	Õ	Õ	Ŏ	Ŏ	Ŏ	Ŏ	Ŏ	3	Ō	Ŏ	Ŏ	.257
May 24	vs Pitt	*dh	3	Ŏ	Ŏ	Ŏ	Ŏ	Ŏ	Ŏ	1	1	Ŏ	1	Ŏ	Ŏ	1	2	Ŏ	Ŏ	Ŏ	.250
Totals		36gs	116	13	29	11	8	1	1	14	10	1	6	3	2	2	30	36	0	2	.250
		J																			

On base pct. .355 • Slugging pct. .362

#32 MATT BEDFORD



Sophomore/RHP

Career Highs IP: 3.0 (2/26/23 vs. UNCG) Strikeouts: 4 (2/26/23 vs. UNCG)

News & Notes

- Made his first career start at Saint Joseph's (3/14/23)
- Threw a career-high four strikeoutsim win over UNCG (2/26/23)
- Made his first career appearance against Michigan State (5/10/22)
- Missed the 2021 season due to injury

CAREER SUMMARY

Year	avg	gp-gs	ab	r	h	2b	3b	hr	rbi	tb	slg%	bb	hbp	so	gdp	ob%	sf	sh	sb-att		ро	а	е	fld%
2022	.000	0-0	0	0	0	0	0	0	0	0	.000	0	0	0	0	.000	0	0	0-0		0	1	0	1.000
2023	.000	0-0	0	0	0	0	0	0	0	0	.000	0	0	0	0	.000	0	0	0-0		1	3	0	1.000
TOTAL	.000	0-0	0	0	0	0	0	0	0	0	.000	0	0	0	0	.000	0	0	0-0		1	4	0	1.000
Year	era	w-l	арр	gs	cg	sho	sv	ip	h		r er	bb	o so	2b	3b	hr		bf	bavg	wp	hbp	bk	sfa	sha
2022	6.10	1-0	10	0	0	0/2	0	10.1	15		7 7	4	1 13	1	0	0	5	50	.341	3	2	0	0	0
2023	6.86	1-3	14	2	0	0/1	0	21.0	24	1	8 16	11	18	6	2	2	10)2	.282	5	5	1	1	0
TOTAL	6.61	2-3	24	2	0	0/3	0	31.1	39	2	5 23	15	31	7	2	2	15	52	.302	8	7	1	1	0

2023 GAME-BY-GAME

				#32	Mat	t Bed	ford -	4 ga	mes	(All g	jame	s)									
Date Mar 18	Opponent at Wake Forest-2	Pos *p	AB 0	R 0	H 0	RBI 0	2B 0	3B 0	HR 0	BB 0	SB 0	cs 0	HBP 0	SAC	SF 0	GDP 0	K 0	PO 0	A	E	Avg .000
Apr 11	MICHIGAN STATE	p	0	0	0	0	0	0	0	0	0	0	0	0	0	0	0	1	0	0	.000
Apr 25	at Michigan State	p	0	0	0	0	0	0	0	0	0	0	0	0	0	0	0	0	1	0	.000
May 19	vs Boston College	p	0	0	0	0	0	0	0	0	0	0	0	0	0	0	0	0	1	0	.000
Totals		1gs	0	0	0	0	0	0	0	0	0	0	0	0	0	0	0	1	3	0	.000

On base pct. .000 • Slugging pct. .000

#32 Matt Bedford - 14 appearances (All games)

Date Feb 18	Opponent	GS	1P 2.0	H	R	ER	BB	so	2B	3B	HR	WP	BK	HBP	IBB	Score 8-4	W-L 0-0	Sv	ERA 0.00	NP 30
Len 10	at Lipscomb			- !	Ū	Ū		4	į	Ū	Ū	Ū	Ų	Ų	Ů.			Ų	0.00	
Feb 26	at UNC Greensboro		3.0	1	0	0	0	4	0	0	0	0	0	1	0	7-4	1-0	0	0.00	39
Mar 03	at UAB		2.0	2	1	1	0	1	0	1	0	1	0	0	0	7-2	1-0	0	1.29	25
Mar 10	at Georgia Tech		1.0	3	4	4	1	2	1	0	1	2	1	1	1	4-7	1-1	0	5.62	35
Mar 14	vs Saint Joseph's	*	1.0	2	2	2	0	1	1	1	0	0	0	0	0	6-3	1-1	0	7.00	14
Mar 18	at Wake Forest-2	*	2.0	7	7	5	2	3	1	0	1	1	0	0	0	3-12	1-2	0	9.82	56
Mar 26	LOUISVILLE-2		0.1	1	0	0	2	0	0	0	0	1	0	0	0	1-2	1-2	0	9.53	19
Apr 04	NORTHWESTERN		1.0	0	0	0	0	0	0	0	0	0	0	0	0	12-0	1-2	0	8.76	12
Apr 11	MICHIGAN STATE		0.1	1	0	0	0	0	0	0	0	0	0	1	0	6-7	1-2	0	8.53	14
Apr 15	at Clemson		2.1	0	0	0	2	1	0	0	0	0	0	1	0	1-5	1-2	0	7.20	-
Apr 25 Apr 30	at Michigan State		1.2	1	2	2	1	1	0	0	0	0	0	0	0	5-12	1-3	0	7.56	31
Apr 30	FLORIDĂ STATE		0.2	2	2	2	2	1	1	0	0	0	0	0	0	12-8	1-3	0	8.31	29
May 16	at Northwestern		2.2	3	0	0	0	1	1	0	0	0	0	1	0	7-8	1-3	0	7.20	47
May 19	vs Boston College		1.0	0	0	0	0	1	0	0	0	0	0	0	0	4-8	1-3	0	6.86	11
Totals		2	21.0	24	18	16	11	18	6	2	2	5	1	5	1	83-82	1-3	0	6.86	

#33 RADEK BIRKHOLZ



Sophomore | RHP

Career Highs IP: 4.0 (4/29/22 vs. BC) Strikeouts: 7 (4/29/22 vs. BC)

News & Notes

- Set a career high with 4.0 innings pitched and 7 strikeouts against Boston College (4/29/22)
- Made his collegiate debut against Monmouth (2/26/22~1)
- 2021 Gatorade Colorado Player of the Year

CAREER SUMMARY

Year	avg	gp-gs	ab	r	h	2b	3b	hr	rbi	tb	slg%	bb	hbp	so	gdp	ob%	sf	sh	sb-att		ро	а	е	fld%
2022	.000	0-0	0	0	0	0	0	0	0	0	.000	0	0	0	0	.000	0	0	0-0		1	1	0	1.000
2023	.000	0-0	0	0	0	0	0	0	0	0	.000	0	0	0	0	.000	0	0	0-0		5	4	0	1.000
TOTAL	.000	0-0	0	0	0	0	0	0	0	0	.000	0	0	0	0	.000	0	0	0-0		6	5	0	1.000
V																						ы.	-1-	-6-
Year	era	w-l	app	gs	cg	sho	sv	ip	h	r	er	bb	so	2b	3b	hr		bf	bavg	wp	hbp	bk	sfa	sha
<u>rear</u> 2022	4.98	w-I 1-0	<u>арр</u> 21	gs 1		0/0	sv0	<u>ip</u> 21.2		16		<u>bb</u>		2b 6				bf)5	.282	wp 0	hbp 3	0 0	2	<u>sna</u>
				gs 1 4	0				24		12		29		0		10				3 7		2	1

2023 GAME-BY-GAME

			#	‡33 F	Rade	k Birl	kholz	- 8 g	ames	(All	game	es)									
Date Feb 18 Feb 24 Apr 06 Apr 16 Apr 21 Apr 28 May 04 May 18	Opponent at Lipscomb at UNC Greensboro at Pitt at Clemson VIRGINIA FLORIDA STATE NC STATE at Boston College	Pos *p p p p	AB 0 0 0 0 0	R 0 0 0 0 0 0 0 0 0 0	H 0 0 0 0 0 0 0 0 0 0 0 0 0 0 0 0 0 0 0	RBI 0 0 0 0 0	2B 0 0 0 0 0	3B 0 0 0 0	HR 0 0 0 0 0 0 0 0 0 0 0 0 0 0 0 0 0 0 0	BB 0 0 0 0 0 0 0 0 0 0 0 0 0 0 0 0 0 0	\$B 0 0 0 0		HBP 0 0 0 0 0	SAC 0 0 0 0 0	\$F 0 0 0 0 0	GDP 0 0 0 0	K 000000000000000000000000000000000000	PO 1 1 1 1 0 0 1 0 1 0	A 0 0 0 1 1 0 2	E 0 0 0 0 0	Avg .000 .000 .000 .000 .000 .000
Totals	at boston conege	2gs	0	0	0	0	0	0	0	0	0	0	0	0	0	0	0	5	4	0	.000

On base pct. .000 • Slugging pct. .000

#33 Radek Birkholz - 18 appearances (All games)

Date	Opponent	GŞ	IP.	Ĥ	R	ER	BB	so	2B	3B	HR	WP	BK	HBP	IBB	Score	W-L	Sv	ERA	NP
Feb 18	at Lipscomb		3.0	1	3	3	1	5	1	U	0	0	0	2	0	8-4	0-0	0	9.00	51
Feb 24	at UNC Greensboro	*	3.0	2	0	0	2	2	0	0	0	0	0	0	0	6-5	0-0	0	4.50	49
Mar 05	at UAB	*	3.0	3	2	2	2	1	2	0	0	0	0	0	0	2-5	0-0	0	5.00	12
Mar 11	at Georgia Tech-1	*	1.1	4	5	5	3	2	0	0	0	0	0	0	0	2-15	0-1	0	8.71	44
Mar 15	vs Saint Joseph's		2.0	3	3	3	0	2	1	0	1	1	0	0	0	10-9	0-1	0	9.49	20
Mar 18	at Wake Forest-2		2.0	2	3	0	0	2	1	0	0	0	0	0	0	3-12	0-1	0	8.16	34
Mar 26	LOUISVILLE-2		2.0	1	1	1	1	0	0	0	0	1	0	2	0	1-2	0-2	0	7.71	35
Mar 31	NORTH CAROLINA		2.2	2	0	0	2	1	0	0	0	0	0	0	0	8-10	0-2	0	6.63	42
Apr 06	at Pitt		2.1	3	2	2	2	3	1	0	0	0	0	1	0	10-8	0-2	0	6.75	52
Apr 11	MICHIGAN STATE		2.1	4	1	1	0	1	1	0	1	0	0	0	0	6-7	0-2	0	6.46	35
Apr 16	at Clemson		2.2	4	3	2	0	3	2	0	0	2	0	2	0	4-6	0-3	0	6.49	-
Apr 21	VIRGINIA		3.0	3	2	1	0	3	1	1	1	0	0	0	0	10-7	0-3	1	6.14	42
Apr 28	FLORIDA STATE		2.0	0	0	0	0	1	0	0	0	0	0	0	0	2-3	0-3	1	5.74	27
May 04	NC STATE		3.1	1	1	1	3	2	0	0	1	0	0	0	0	9-7	1-3	1	5.45	60
May 12	AKRON		0.1	0	0	0	0	0	0	0	0	0	0	0	0	5-2	1-3	1	5.40	6
May 14	AKRON		3.0	0	0	0	0	4	0	0	0	0	0	0	0	2-1	2-3	1	4.97	29
May 18	at Boston College		3.0	2	0	0	0	2	0	0	0	0	0	0	0	5-1	2-3	1	4.61	29
May 24	vs Pitt		3.0	4	3	3	2	1	0	0	2	0	0	0	1	5-9	2-3	1	4.91	58
Totals		4	44.0	39	29	24	18	35	10	1	6	4	0	7	1	98-113	2-3	1	4.91	-

35

#34 VINNY MARTINEZ



Graduate Student | C

Career Highs

Hits: 4 (9x MR 5/15/22 vs Utah) **Runs:** 3 (4/18/23 vs Valpo) **RBI:** 6 (4/10/22 vs Arizona State)

News & Notes

- Recorded two home runs in the win over No. 8 Virginia (4/18/23)
- Finished with two home runs in the win over Valparaiso on $4/18/23\,$
- Recorded his first home run of the season against Georgia Tech (3/11/23)
- Graduate transfer from Stanford

CAREER SUMMARY (NOTRE DAME)

Year	avg	ap-as	ab	r	h	2b	3b	hr	rbi	tb	sla%	bb	hbp	so	adp	ob%	sf	sh	sb-att	ро	а	e	fld%
2023		41-41																	1-1				.992
TOTAL	.307	41-41	140	24	43	9	1	10	38	84	.600	18	4	40	2	.399	1	1	1-1	110	13	1	.992

2023 GAME-BY-GAME

			#	34 V	inny	Mart	inez -	41 ç	game	s (All	gam	es)									
Date Feb 17	Opponent at Lipscomb	Pos	AB 2	R 0	H 0	RBI 0	2B 0	3B 0	HR 0	BB 1	SB 0	cs 0	HBP 0	SAC	SF 0	GDP 0	K 2	PO 9	A	E 0	Avg .000
Feb 17	at UNC Greensboro	*c *c	4	0	1	1	1	0	0	0	0	0	0	0	0	0	2	3	0	0	.167
Feb 26	at UNC Greensboro	*dh	4	1	ó	Ó	Ó	ŏ	ő	ő	ő	ő	ő	ő	ŏ	ŏ	2	ő	ő	ő	.100
Mar 03	at UAB	*dh	3	Ó	1	ŏ	ŏ	ŏ	ŏ	ŏ	ŏ	ŏ	ŏ	ŏ	ŏ	ŏ	1	ŏ	ŏ	ŏ	.154
Mar 04	at UAB	*C	3	1	Ó	1	ŏ	ŏ	ŏ	Ŏ	ŏ	ŏ	ŏ	ĭ	ŏ	ŏ	Ó	9	ĭ	Ŏ	.125
Mar 05	at UAB	*ďh	3	Ó	Ŏ	Ó	Ŏ	Ŏ	Ŏ	Ŏ	Ŏ	Ŏ	Ŏ	Ó	Ŏ	Ŏ	2	Ŏ	Ó	Ŏ	.105
Mar 11	at Georgia Tech-2	*c	5	1	1	1	Ō	Ō	1	1	Ŏ	0	Ō	Ō	Ō	Ö	2	10	Ō	Ō	.125
Mar 14	vs Saint Joseph's	*c	2	0	0	0	0	0	0	1	0	0	0	0	0	0	0	4	0	0	.115
Mar 18	at Wake Forest-2	*c	2	0	0	0	0	0	0	0	0	0	0	0	0	0		7	0	0	.107
Mar 26	LOUISVILLE-2	*c	3	0	0	0	0	0	0	0	0	0	0	0	0	0	0	7	3	0	.097
Mar 31	NORTH CAROLINA	*c	3	2	2	3	0	0	- 1	1	0	0	0	0	0	0	1	6	0	0	.147
Apr 02	NORTH CAROLINA-1	*dh	3	1	2	2	0	0	1	0	0	0	0	0	0	0	1	0	0	0	.189
Apr 02	NORTH CAROLINA-2	*C	4	2	-1	2	0	0	1	0	0	0	Ŏ	0	0	0	1	11	0	0	.195
Apr 04 Apr 06	NORTHWESTERN at Pitt	*dh *dh	4	0	- 1	3	0	0	0	0	0	0	0	0	0	0	2	0	0	0	.200
Apr 07	at Pitt	*dh	1	Ó	0	ő	0	Ö	Ö	Ó	Ö	Ö	0	0	0	Ö	2	Ö	Ö	0	.192
Apr 08	at Pitt	*dh	1	Õ	ő	Õ	ŏ	ŏ	ŏ	2	ő	Õ	ŏ	ŏ	ŏ	ŏ	Õ	ŏ	ŏ	Õ	.189
Apr 11	MICHIGAN STATE	*dh	3	ŏ	ŏ	ŏ	ŏ	ŏ	ŏ	1	ŏ	ŏ	Ŏ	ŏ	ŏ	ŏ	ĭ	ŏ	ŏ	ŏ	.179
Apr 14	at Clemson	*dh	5	ŏ	ĭ	ž	ĭ	ŏ	ŏ	Ó	ŏ	ŏ	ŏ	ŏ	ŏ	ŏ	3	ŏ	ŏ	ŏ	.180
Apr 15	at Clemson	*dh	3	Ŏ	Ó	0	Ó	0	0	Ö			Ŏ	Ŏ	0	Ŏ	1	Ō	Ŏ	Ō	.172
Apr 16	at Clemson	*dh	1	0	0	0	0	Ŏ	0	1	0	0	1	Ŏ	0	0	1	0	0	Ŏ	.169
Apr 18	VALPARAISO	*c	4	3	3	2	0	0	2	0	0	0	0	0	0	0	0	7	0	0	.203
Apr 19	WESTERN MICHIGAN	*dh	2	0	1	0	0	0			0	0	0	0	0	0	0	0	0	0	.211
Apr 21	VIRGINIA	*dh	4	0	3	1	1	0	0	0	0	0	0	0	0	0	0	0	0	0	.240
Apr 23	VIRGINIA-1	*dh	3	2	2	3	0	0	1	1	0	0	1	0	0	0	1	0	0	0	.256
Apr 23	VIRGINIA-2	*C	3	1	2	2	2	0	0	1	0	0	0	0	0	0	0	3	0	0	.272
Apr 25 Apr 28	at Michigan State FLORIDA STATE	*dh *dh	4	0	0	0	0	0	0	0	•			0	0			0	0	0	.258
Apr 29	FLORIDA STATE	*dh	4	2	3	3	Ŏ	ŏ	1	1	0	0	0	Ŏ	ŏ	0	3	Ŏ	ŏ	ő	.280
Apr 30	FLORIDA STATE	*C	3	2	1	1	ŏ	ŏ	1	1	ŏ	ŏ	1	ŏ	ŏ	ŏ	ĭ	6	2	ŏ	.281
May 04	NC STATE	*c	5	1	3	3	ŏ	ŏ	1	Ó	ŏ	ŏ	Ó	ŏ	ŏ	ŏ	Ó	4	3	ĭ	.297
May 05	NC STATE	*dh	4	Ó	2	Ō	1	Ō	0	Ŏ	Ö	Ō	Ö	Ŏ	Ö	Ö	2	0	Ö	0	.305
May 06	NC STATE	*dh	4	0	1	0	0	0	0	0	0	0	0	0	0	0	0	0	0	0	.303
May 12	AKRON	*dh	3	0	1	2	1	0	0	0	0	0	1	0	0	0	1	0	0	0	.304
May 13	AKRON	*dh	3	0	Ō	1	0	0	0	1	0	0	0	0	1	0	0	0	Ō	0	.296
May 14	AKRON	*c	4	0	1	0	0	0	0	0	0	0	0	0	0	0	0	5	1	0	.294
May 16	at Northwestern	*dh	4	1	2	0	0	0	0	1	0	0	0	0	0	0	1	0	0	0	.301
May 18	at Boston College	*c *dh	4	0	2	0	0	0	0	0	0	0	0	0	0	0	1	7	0	0	.307 .305
May 19 May 19	at Boston College vs Boston College	*C	4	0	- 1	1	0	0	0	0	0	0	0	0	0	0	1	8	1	0	.305
May 24	vs Pitt	*c	5	1	2	1	ő	1	ő	Õ	1	ő	ő	Õ	0	0	1	4	1	0	307
Totals	VO I ILL	41gs	140	24	43	38	9	1	10	18	1	Ö	4	1	1	2	40	110	13	1	.307
101010		90				•••	v					٠	7.0		•	_		•	. •		.00.

On base pct. .399 • Slugging pct. .600

#41 JACKSON DENNIES



Junior | RHP

Career Highs
IP: 4.2 (4/2/23 vs. UNC)
Strikeouts: 7 (4/2/23 vs. UNC)

News & Notes

• Threw a career-high sieven strikeouts against No. 13 North Carolina (4/2/23)

CAREER SUMMARY

Year	avg	gp-gs	ab	r	H	2b	3b	hr	rbi	tb	slg%	bb	hbp	so	gdp	ob%	sf	sh	sb-att		ро	а	е	fld%
2022	.000	0-0	0	0	0	0	0	0	0	0	.000	0	0	0	0	.000	0	0	0-0		1	1	0	1.000
2023	.000	0-0	0	0	0	0	0	0	0	0	.000	0	0	0	0	.000	0	0	0-0		3	5	0	1.000
TOTAL	.000	0-0	0	0	0	0	0	0	0	0	.000	0	0	0	0	.000	0	0	0-0		4	6	0	1.000
Year	era	w-l	арр	gs	cg	sho	sv	ip	h		r er	bb	so	2b	3b	hr	t	of	bavg	wp	hbp	bk	sfa	sha
2021	15.00	0-0	3	0	0	0/0	0	3.0	7	5	5 5	2	2	1	1	0	1	6	.500	0	0	0	0	0
2022	6.35	1-1	20	0	0	0/0	0	17.0	18	14	12	11	20	5	0	1	8	2	.277	2	2	1	4	0
2023	2.86	0-3	13	13	0	0/1	0	44.0	32	15	14	15	47	5	1	3	18	8	.199	0	10	0	1	1
TOTAL	4.36	1-4	36	13	0	0/1	0	64.0	57	34	31	28	69	11	2	4	28	6	.238	2	12	1	5	1

2023 GAME-BY-GAME

			#4	I1 Ja	icks	on De	nnie	s - 5	game	s (Al	l gan	nes)									
Date Mar 18	Opponent at Wake Forest-1	Pos *p	AB 0	R 0	H	RBI 0	2B 0	3B 0	HR 0	BB 0	SB 0	cs 0	HBP 0	SAC	SF 0	GDP 0	K 0	P0 2	A	0	Avg .000
Mar 24	LOUISVILLE	*p	0	0	0	0	0	0	0	0	0	0	0	0	0	0	0	1	0	0	.000
Apr 02	NORTH CAROLINA-2	<u>*</u> p	0	0	0	0	0	0	0	0	0	0	0	0	0	0	0	0	2	0	.000
Apr 07	at Pitt	_p	Ü	0	0	0	0	0	0	0	0	0	0	0	Ů.	0	0	0	1	0	.000
<u>Apr 14</u>	at Clemson	<u>^</u> p	0	<u> </u>	<u> </u>	0	<u> 0</u>	<u> </u>	<u> 0</u>	<u> </u>	<u> </u>	<u> </u>	<u> </u>	<u> 0</u>	Ŏ	<u> 0</u>	<u> </u>	<u>0</u>		<u> </u>	.000
Totals		5gs	0	0	0	0	0	0	0	0	0	0	0	0	0	0	0	3	5	0	.000

On base pct. .000 • Slugging pct. .000

#41 Jackson Dennies - 13 appearances (All games)

Date	Opponent	GS	IP	н	R	ER	BB	SO	2B	3B	HR	WP	BK	HBP	IBB	Score	W-L	Sv	ERA	NP
Feb 19	at Lipscomb	*	3.0	2	0	0	0	5	1	0	0	0	0	1	0	2-4	0-0	0	0.00	60
Feb 25	at UNC Greensboro	*	2.0	3	3	2	0	2	2	0	0	0	0	2	0	0-12	0-1	0	3.60	36
Mar 03	at UAB	*	3.0	0	0	0	3	0	0	0	0	0	0	0	0	7-2	0-1	0	2.25	55
Mar 11	at Georgia Tech-2	*	2.2	2	3	3	3	3	0	0	1	0	0	1	0	17-4	0-1	0	4.22	71
Mar 18	at Wake Forest-1	*	3.2	5	2	2	1	3	0	1	1	0	0	1	0	1-4	0-2	0	4.40	50
Mar 24	LOUISVILLE	*	3.2	3	2	2	2	4	0	0	0	0	0	0	0	4-3	0-2	0	4.50	72
Mar 28	BUTLER	*	4.0	0	0	0	0	6	0	0	0	0	0	0	0	4-0	0-2	0	3.68	44
Apr 02	NORTH CAROLINA-2	*	4.2	2	0	0	0	7	1	0	0	0	0	2	0	9-1	0-2	0	3.04	65
Apr 07	at Pitt	*	4.2	1	0	0	3	6	0	0	0	0	0	2	0	11-2	0-2	0	2.59	72
Apr 14	at Clemson	*	4.0	6	2	2	1	2	0	0	0	0	0	1	0	10-4	0-2	0	2.80	-
May 06	NC STATE	*	1.2	2	1	1	0	1	1	0	0	0	0	0	0	1-6	0-2	0	2.92	26
May 14	AKRON	*	2.0	2	0	0	2	2	0	0	0	0	0	0	0	2-1	0-2	0	2.77	39
May 19	vs Boston College	*	5.0	4	2	2	0	6	0	0	1	0	0	0	0	4-8	0-3	0	2.86	82
Totals		13	44.0	32	15	14	15	47	5	1	3	0	0	10	0	72-51	0-3	0	2.86	-

#42 BROOKS COETZEE



Graduate Student | OF

Career Highs Hits: 4 (2/18/22 vs. MC) Runs: 4 (4/11/23 vs. GT) HR: 2 (2/18/22 vs. MC) RBI: 5 (2x, MR 3/8/22 at EU)

News & Notes

- Hit his first home run of the season in the win over Louisville (3/26/23)
- Second on the team for home runs (12) last season
- Tied a career high with 5 RBI against Elon (3/8/22)
- Set a career high with 2 home runs and 4 hits against Manhattan (2/18/22)

CAREER SUMMARY

Year	avg	gp-gs	ab	r	h	2b	3b	hr	rbi	tb	slg%	bb	hbp	so	gdp	ob%	sf	sh	sb-att	ро	а	е	fld%
2019	.217	20-13	46	5	10	2	0	0	4	12	.261	3	3	12	0	.308	0	1	0-0	20	0	2	.909
2020	.316	6-6	19	5	6	1	0	0	3	7	.368	5	3	6	0	.519	0	0	2-2	10	0	0	1.000
2021	.274	44-37	146	25	40	8	1	6	29	68	.466	9	6	38	3	.337	2	1	11-13	73	3	1	.987
2022	.266	57-57	218	41	58	8	0	11	42	99	.454	16	16	42	3	.354	4	0	6-10	69	3	0	1.000
2023	.252	51-47	159	28	40	8	1	3	27	59	.371	15	30	33	1	.417	0	3	9-13	66	1	1	.985
TOTAL	.262	178-160	588	104	154	27	2	20	105	245	.417	48	58	131	7	.371	6	5	28-38	238	7	4	.984

2023 GAME-BY-GAME

Feb 18 at Lipscomb		Opponent t Lipscomb	Pos *of	AB 3	R 0	H 1	RBI 0	2B	3B 0	HR 0	BB 1	SB 0	cs 0	HBP S	AC	SF GDP	K 1	P0 1	A 0	E 0	.33
Feb 19 at Lipscomb **Feb 24** at Lipscomb **Feb 24** at Lipscomb **Feb 24** at LINC Greensboro **Feb 24** at LINC Greensboro **Feb 26** at LINC Greensboro						'n					Ó				•			1	Ô		.20
Feb 24 at UNC Greensboro						•								1				1			.12
Feb 25						1							1	6				'n			.15
Feb 26 at UNC Greensboro	Feb 25	t LINC Greenshore		2		'n					1		'n	1	•			1			.13
Mar 03 at UAB	Feb 26	t UNC Greenshoro		4							Ó		1	ó			1	2			.26
Mar 04 at UAB					ž			1	1				ó		~		ó	1			.29
Mar 05 at UAB Mar 10 at Georgia Tech Mar 11 at Georgia Tech Mar 11 at Georgia Tech-1 Mar 11 at Georgia Tech-1 Mar 11 at Georgia Tech-1 Mar 11 at Georgia Tech-2 Mar 12 at Georgia Tech-1 Mar 13 at Georgia Tech-1 Mar 14 at Georgia Tech-2 Mar 15 at Georgia Tech-1 Mar 15 at Georgia Tech-2 Mar 16 at Was All Mar 10 Mar 17 by Saimt Joseph's Mar 16 at Was All Mar 10 Mar 17 by Saimt Joseph's Mar 18 at Was Enest-1 Mar 19 at Mas Enest-1 Mar 10 at Mar 10				3	1	1	Ō	Ó	Ó			ĭ			•						.29
Mar 10 at Georgia Tech				3	ó	Ò						Ó		1			i				.26
Mar 11 at Georgia Tech-1				š	Ĭ				Ŏ		Ŏ		Ŏ	ż	Ŏ		1	Ĭ			.27
Mar 14 vs Sainf Joseph's "of 2 0 0 0 0 0 0 0 1 0 0 1 0 0 0 0 2 0 0 Mar 15 sey Saint Joseph's "of 2 2 1 1 1 0 0 0 0 0 0 4 0 0 0 4 0 0 Mar 18 at Wake Forest-1 "of 3 0 0 0 0 0 0 0 0 0 0 0 0 0 0 0 0 0 0	Mar 11	t Georgia Tech-1		2	Ó	Ó	Ó				1		Õ		Õ		Ó	Ó		Ó	.25
Mar 14 vs Sainf Joseph's "of 2 0 0 0 0 0 0 0 1 0 0 1 0 0 0 0 2 0 0 Mar 15 sey Saint Joseph's "of 2 2 1 1 1 0 0 0 0 0 0 4 0 0 0 4 0 0 Mar 18 at Wake Forest-1 "of 3 0 0 0 0 0 0 0 0 0 0 0 0 0 0 0 0 0 0		t Georgia Tech-2		4		2	Ŏ	Ť	Ŏ	Ŏ	1	Ŏ	Ŏ	Ĭ	Ŏ	Ŏ Ŏ	Ŏ	2	Ŏ	Ŏ	.28
Mar 15 vs Saint Joseph's	Mar 14 v	s Saint Joseph's	*of	2	0		0	0	0	0	1	0	0	1	0	0 0	0	2	0	0	.26
Mar 18	Mar 15 v	s Saint Joseph's	*of	2	2	1	1	0	0	0	0	0	0	4	0	0 0	0	4	0	0	.27
Mar 19 at Wake Forest											0			1				1			.26
Mar 24				2	0			0			1							1			.25
Mar 24 LOUISVILLE *of 3 0				4	1			1							•			1			.26
Mar 26	Mar 21 \	ALPARAISO										0			0	0 0		1		0	.25
Mar 26 LOUISVILLE-2 *of 3 0	Mar 24 L	OUISVILLE		3	Ų			•			0	1	0		1		0	2			.23
Mar 28 BUTLER	Mar 26 L	OUISVILLE-1		3	1						1	1	1	Ŭ		0 0	1	1	Ŭ	Ö	.2
Mar 31 NORTH CAROLINA *of 4 1 1 0	Mar 20 L			ွ		1		•						1			١	- 1		0	.24
Apr 02 NORTH CAROLINA-1 *of 3 1 1 0 0 0 1 0	Mar 31			3	1	1				0		2		7		0 0	1	1		0	.25
Apr 04 NORTHWESTERN *of 1 1 0 0 0 1 0 0 0 1 1 0 0 0 1 1 0 0 0 0 1 1 0	Δnr 02 N			3	- 1	1		•			1				•			1			.25
Apr 04 NORTHWESTERN *of 1 1 0 0 0 1 0 0 0 1 1 0 0 0 1 1 0 0 0 0 1 1 0	Apr 02	IORTH CAROLINA-1		4	2	1	1			Ů		1		1	•		1			ň	.25
Apr 06 at Pitt *of 3 1 0 0 0 0 1 1 0 0 0 1 1 0				- 7	1	Ó	1	•			1	Ó	ñ	- 1	1		0				2
Apr 07 at Pitt *of 5 1 2 0 0 0 1 0	Apr 06			3	- 1		ó				- 1	1	ŏ	ó	ó		1	1			.25
Apr 11 MICHIGAN STATE *of 4 0 1 0				5	i .	2					1	Ó	•				Ó	2			.25
Apr 11 MICHIGAN STATE *of 4 0 1 0	Apr 08 a			5	Ó	ō	Ŏ				Ó	ĭ				ŏŏ	ĭ	3	Ŏ	Ŏ	.23
Apr 15 at Clemson *of 3 1 0 0 0 0 0 1 0 1 0	Apr 11 N	MICHIGAN STATE	*of	4	0			0			0		0	1	0		1	0	0		.23
Apr 16 at Clemson *of 3 0 2 1 1 0 0 0 1 1 0	Apr 14 a	t Clemson	*of	5	1	3		1				0	0	0	0		1	3			.25
Apr 19 WESTERN MICHIGAN pr 0 1 0				3	1			0				1		1	0		1	2	0		.24
Apr 21 VIRGINIA of 0	Apr 16 a	t Clemson		3	Ō			1						1	1						.25
Apr 23 VIRGINIA-1 of 0	Apr 19 V			•	1																.25
Apr 23 VIRGINIA-2 of 0	Apr 21 \																		0	0	.25
Apr 29 FLORIDA STATE *of 4 1 2 3 2 0	Apr 23			0																0	.25
Apr 29 FLORIDA STATE *of 4 1 2 3 2 0	Apr 23 \			Ų	0	0		0									0		Ü	Ŏ	.25
Apr 30 FLORIDA STATE *of 3 1 2 5 0 0 1 0	Apr 20 F	LORIDA STATE		4	1	1	0	2						1			0				.25
May 04 NC STATE *of 2 0 0 0 0 1 0 2 0	Apr 30	I ODIDA STATE		3	1	2	5			1			_	1	•			0	0	0	.27
Maý 05 NC STATE *of 4 0 1 0	May 04 N	IC STATE		2	0	0	0			0	1			2			1	2	0		.27
May 12 AKRON *of 4 0 <t< td=""><td></td><td></td><td></td><td>4</td><td></td><td>1</td><td></td><td>•</td><td></td><td></td><td>0</td><td></td><td>1</td><td></td><td>•</td><td></td><td>1</td><td>3</td><td>0</td><td></td><td>.27</td></t<>				4		1		•			0		1		•		1	3	0		.27
May 12 AKRON *of 4 0 <t< td=""><td>May 06</td><td>IC STATE</td><td></td><td>4</td><td></td><td>Ó</td><td></td><td></td><td></td><td></td><td></td><td></td><td>0</td><td></td><td></td><td></td><td>Ó</td><td>Õ</td><td>0</td><td></td><td>.26</td></t<>	May 06	IC STATE		4		Ó							0				Ó	Õ	0		.26
May 13 AKRON *of 1 0 1 0 0 0 2 0 0 2 0 <t< td=""><td></td><td></td><td></td><td>4</td><td></td><td>•</td><td></td><td>•</td><td></td><td></td><td></td><td></td><td></td><td></td><td></td><td></td><td>1</td><td></td><td></td><td>Õ</td><td>.25</td></t<>				4		•		•									1			Õ	.25
May 14 AKRON *of 4 0 1 0 <t< td=""><td></td><td></td><td></td><td>1</td><td></td><td>1</td><td></td><td></td><td></td><td></td><td>2</td><td></td><td></td><td>2</td><td></td><td></td><td>Ó</td><td></td><td>0</td><td>Õ</td><td>.26</td></t<>				1		1					2			2			Ó		0	Õ	.26
May 16 at Northwestern *of 5 1 2 3 0 0 1 0 <td>May 14 /</td> <td></td> <td></td> <td>4</td> <td>Ŏ</td> <td>1</td> <td></td> <td>Ŏ</td> <td></td> <td></td> <td></td> <td></td> <td></td> <td>Ō</td> <td></td> <td></td> <td></td> <td>3</td> <td>Ŏ</td> <td></td> <td>.26</td>	May 14 /			4	Ŏ	1		Ŏ						Ō				3	Ŏ		.26
May 18 at Boston College *of 3 0 </td <td>May 16 a</td> <td></td> <td></td> <td>5</td> <td>1</td> <td>2</td> <td></td> <td></td> <td></td> <td>1</td> <td></td> <td></td> <td></td> <td></td> <td></td> <td></td> <td></td> <td>3</td> <td></td> <td></td> <td>.26</td>	May 16 a			5	1	2				1								3			.26
May 19 at Boston College *of 4 0 </td <td>May 18 a</td> <td>t Boston College</td> <td></td> <td>3</td> <td></td> <td></td> <td></td> <td></td> <td></td> <td></td> <td>1</td> <td></td> <td>0</td> <td></td> <td></td> <td></td> <td>0</td> <td>1</td> <td></td> <td></td> <td>.26</td>	May 18 a	t Boston College		3							1		0				0	1			.26
May 19 vs Boston College *of 4 0 0 0 0 0 0 0 0 0 0 0 1 2 0 0 0 May 24 vs Pitt *of 5 0 2 1 0 0 0 0 0 0 0 0 0 0 0 0 0 0 0 0 0	May 19 a	t Boston College		4	•	•		•	•			•			•			1	•		.25
May 24 vs Pitt *of 5 0 2 1 0 0 0 0 0 0 0 0 0 0 2 0 0	May 19 v	s Boston College		4		0	0					0	0				2	0			.24
Totals 47gs 159 28 40 27 8 1 3 15 9 4 30 3 0 1 33 66 1 1	May 24 v	s Pitt		5		2	1	0	0	0		0	0		0	0 0	0	2	0	0	.25
199 100 20 TO 21 O 1 O 10 O T 00 O O 1 O	Totals		47gs	159	28	40	27	8	1	3	15	9	4	30	3	0 1	33	66	1	1	.25

#43 WILL MERCER



Graduate Student | LHP

Career Highs IP: 7.0 (6/5/21 vs. UC) Strikeouts: 6 (5/16/23 vs. Northwestern)

News & Notes

- $\bullet \ \, \text{Tallied a career-high six strikeouts across 2.2 IP against Northwestern at Wrigley Field}$
- Recorded five strikeouts at Pitt (4/6/23)

CAREER SUMMARY

Year	avg	gp-gs	ab	r	h	2b	3b	hr	rbi	tb	sig5	6 1	bb	hbp	50	gdp	ob%	sf	sh	sb-att		ро	a	e	fld%
2020	.000	0-0	0	0	0	0	0	0	0	0	.000)	0	0	0	0	.000	0	0	0-0		1	0	0	1.000
2021	.000	0-0	0	0	0	0	0	0	0	0	.000)	0	0	0	0	.000	0	0	0-0		2	6	0	1.000
2022	.000	0-0	0	0	0	0	0	0	0	0	.000)	0	0	0	0	.000	0	0	0-0		0	3	0	1.000
2023	.000	0-0	0	0	0	0	0	0	0	0	.000)	0	0	0	0	.000	0	0	0-0		0	6	1	.857
TOTAL	.000	0-0	0	0	0	0	0	0	0	0	.00)	0	0	0	0	.000	0	0	0-0		3	15	1	.947
Year	era	w-l	app	gs	cg	sho	sv	ip		1	r	er	bb	80	2b	3b	hr		bf	bavg	wp	hbp	bk	sfa	sha
2020	7.94	0-0	2	2	0	0/0	0	5.2		5	5	5	1	6	1	0	0	:	26	.238	0	4	0	0	0
2021	4.92	4-3	18	11	0	0/2	2	56.2	63	3	33	31	19	44	7	0	6	25	51	.278	0	3	1	1	1
2022	4.95	2-1	12	3	0	0/1	1	20.0	21	1	11	11	8	20	4	. 0	2	1	86	.284	2	2	0	1	1
2023	2.27	3-1	16	0	0	0/0	3	31.2	21	1	11	8	14	36	1	0	1	13	32	.188	3	4	0	0	2
TOTAL	4.34	9-5	48	16	0	0/3	6	114.0	110)	60	55	42	106	13	0	9	49	95	.253	5	13	1	2	4

2023 GAME-BY-GAME

Date	Opponent at UAB	Pos	AB	R	H	RBI	2B	3B	HŖ	BB	SB	CS	HBP	SAC	SF	GDP	K	PO	A	E 1	Av.
Mar 04 Apr 02	NORTH CAROLINA-1	p	0	0		0	0	0	0	0	0	0	0	0	0	0	0	0	-1	0	.000
Apr 11	MICHIGAN STATE	p	ŏ	č	0 0	ŏ	ŏ	ŏ	ŏ	ŏ	ŏ	ŏ	ŏ	ŏ	ŏ	ŏ	ŏ	ŏ	- 1	ŏ	.000
Apr 23	VIRGINIA-1	p	Ŏ	Č	0	Ŏ	Ŏ	0	Ŏ	0	0	Ŏ	0	Ŏ	0	0	Ŏ	Ŏ	1	Ŏ	.000
Apr 29	FLORIDA STATE	р	0	Č		0	0	0	0	0	0	0	0	0	0	0	0	0	1	Ŏ	.00
May 06 Totals	NC STATE	0gs	0	- 0		0	0	0	- 6	0	0	0	0	0	0	0	0	0	6	0	.00
On base	pct000 • Slugging pct.	.000	#	43 \	Will M	ercer	- 16 a	ppea	iranc	es (A	All gan	nes)									
Date Feb 19	Opponent at Lipscomb	GS	IP 2.0	H 1	R	ER B		0	2B 0	3B 0	HR 0	WP 0	BK 0	нвр	IBB 0	Score 2-4		V-L)-0	Sv 0	ERA 0.00	NI 30
Feb 26	at UNC Greensboro		1.1											0		7-4		0-0	0	0.00	2
Mar 04	at UAB		2.1	2	0	3	0 3	3	0	0	0	0	0	ŏ	0	7-3		í-ŏ	ŏ	4.76	2:
Mar 11	at Georgia Tech-2		1.1	3	1		0	1	0	0	0	1	0	0	0	17-4		1-0	Ō	5.14	3
Mar 19	at Wake Forest		1.2				0 :	3		Ŏ	0	0		0	0	3-1		1-0	1	4.15	
Mar 26 Apr 02	LOUISVILLE-1 NORTH CAROLINA-1		2.0 1.2	0	2	0	3	1	0	0	0	0	0	0	0	5-4 2-5		1-0 1-0	2	3.38 4.38	41
Apr 06	at Pitt		2.0	1	1	1	1 !	5	ő	Ö	Ö	ő	ő	1	ő	10-8		2-0	5	4.40	5
	MICHIGAN STATE		2.2	4	1	1	2 (0	ŏ	0	0	0	0	0	ŏ	6-7	- 2	2-0	22223	4.24	4
Apr 11	at Clemson		1.1	1	0	0	0 (0	1	0	Ŏ	0	0	Ŏ	0	4-6		2-0	2	3.93	
Apr 11 Apr 16	1.05 50.00		1 ")	0	0	0	Ŏ.	1	0	0	Ŏ	0	0	0	0	10-2 12-2	- 4	2-0 2-0	2	3.60	19
Apr 11 Apr 16 Apr 23	VIRGINIA-1		1.2	2	0					u	U	0	0			1/-/	4	2=U		3.21	
Apr 11 Apr 16 Apr 23 Apr 29	FLORIDA STATE		2.0	2	0	0	0 2	ń	ň	ñ	Λ	0	Λ	0			- 1		3	3.13	10
Apr 11 Apr 16 Apr 23 Apr 29 May 04	FLORIDA STATE NC STATE		2.0 1.0	020	0	0	0 (0	0	0	0	0	0	0	0	9-7	4	2-0	3	3.13	1
Apr 11 Apr 16 Apr 23 Apr 29 May 04 May 06 May 12	PLORIDA STATE NC STATE NC STATE AKRON		2.0 1.0 3.0 3.0	003	0	0	0 (2 0 3 3	0	0	0	0	0	0		9-7 1-6 5-2	4	2-0 2-0 3-0	3	3.13 2.77 2.48	4: 5:
Apr 11 Apr 16 Apr 23 Apr 29 May 04	FLORIDA STATE NC STATE NC STATE	0	2.0 1.0 3.0	0	0	0	0 (6	0	0	0	Ŏ	0	Ō	0	9-7 1-6	40000	2-0 2-0	33333	3.13 2.77	1(42 50 6

#44 BLAKE HELY



Graduate Student | RHP

Career Highs IP: 9 (5/13/22 vs Saint Joseph's) Strikeouts: 14 (2/26/22 vs Bryant)

News & Notes

- Pitched a season-high 7.1 innings and recorded eight strikeouts in the win over No. 8 Virginia (4/23/23)
- Graduate transfer from Davidson
- Atlantic 10 Pitcher of the Year (2022) || Atlantic 10 First Team (2022) || ABCA All-Atlantic Region Team (2022)
- Held opponents to a .207 batting average, led the A-10 with 6.86 hits allowed per nine innings and was second in the league with 97 strikeouts

CAREER SUMMARY (NOTRE DAME)

Year	avg	gp-gs	ab	r	h	2b	3b	hr	rbi 1	b s	g%	bb	hbp	S0	gdp	ob%	sf	sh	sb-att		ро	а	е	fld9
2023	.000	0-0	0	0	0	0	0	0	0	00	000	0	0	0	0	.000	0	0	0-0		7	4	0	1.00
TOTAL	.000	0-0	0	0	0	0	0	0	0	0. 0	000	0	0	0	0	.000	0	0	0-0		7	4	0	1.00
V	era	w-l	арр	gs	cg	sho	sv	ip	h	r	er	bb	so	2b	3b	hr		bf	bavg	wp	hbp	bk	sfa	sh
rear																								
Year 2023	5.22	3-3	16	14	0	0/0	0	70.2	64	42	41	28	73	20	1	13	31	1	.240	5	13	0	2	

2023 GAME-BY-GAME

				#44	Bla	ke He	ly - 1	0 gar	mes (All g	ames)									
Date Feb 17	Opponent at Lipscomb	Pos *n	AB O	R 0	H	RBI	2B	3B	HR 0	BB O	SB	cs	нвр О	SAC	SF 0	GDP ()	K	PO 1	A	E	Avg .000
Feb 26	at UNC Greensboro	*p	ŏ	ŏ	Ŏ	ŏ	ŏ	ŏ	ŏ	ŏ	ŏ	ŏ	ŏ	ŏ	Ŏ	ŏ	ŏ	1	ŏ	ŏ	.000
Mar 04	at UAB	*p	0	0	0	0	0	0	0	0	0	0	0	0	0	0	0	0	1	0	.000
Mar 10	at Georgia Tech	*p	0	0	0	0	0	0	0	0	0	0	0	0	0	0	0	0	1	0	.000
Mar 14	vs Saint Joseph's	p	0	0	0	0	0	0	0	0	0	0	0	0	0	0	0	0	1	0	.000
Mar 19	at Wake Forest	p	0	0	0	0	0	0	0	0	0	0	0	0	0	0	0	2	0	0	.000
Mar 26	LOUISVILLE-2	*p	0	0	0	0	0	0	0	0	0	0	0	0	0	0	0	Ō	1	0	.000
May 05	NC STATE	*p	0	0	0	0	0	0	0	0	0	0	0	0	0	0	0	1	0	0	.000
May 13	AKRON	*p	0	0	0	0	0	0	0	0	0	0	0	0	0	0	0	- 1	0	0	.000
May 19	at Boston College	<u>*p</u>	0	0	0	0	0	0	0	0	0	0	0	0	0	0	0	1_	0	0	.000
Totals		8gs	0	0	0	0	0	0	0	0	0	0	0	0	0	0	0	7	4	0	.000

On base pct. .000 • Slugging pct. .000

#44 Blake Hely - 16 appearances (All games)

Date	Opponent	GS	IP	Н	R	ER	BB	SO	2B	3B	HR	WP	BK	HBP	IBB	Score	W-L	Sv	ERA	NP
Feb 17	at Lipscomb	*	3.0	4	3	3	3	1	1	0	1	0	0	0	0	4-5	0-1	0	9.00	65
Feb 26	at UNC Greensboro	*	3.2	2	3	3	1	1	0	0	1	0	0	1	0	7-4	0-1	0	8.10	73
Mar 04	at UAB	*	3.2	3	0	0	3	4	1	0	0	0	0	0	0	7-3	0-1	0	5.23	63
Mar 10	at Georgia Tech	*	2.1	4	2	2	1	0	2	0	0	2	0	1	0	4-7	0-1	0	5.68	50
Mar 14	vs Saint Joseph's		4.0	1	0	0	1	3	1	0	0	0	0	0	0	6-3	1-1	0	4.32	43
Mar 19	at Wake Forest		1.2	2	1	0	1	3	1	0	0	0	0	0	0	3-1	1-1	0	3.93	34
Mar 26	LOUISVILLE-2	*	4.0	4	1	1	1	6	2	0	0	0	0	0	0	1-2	1-1	0	3.63	69
Mar 31	NORTH CAROLINA	*	5.0	2	4	4	4	6	2	0	0	1	0	2	0	8-10	1-1	0	4.28	86
Apr 06	at Pitt	*	4.0	5	3	3	1	5	2	0	1	0	0	0	0	10-8	1-1	0	4.60	71
Apr 11	MICHIGAN STATE	*	4.0	3	4	4	3	3	0	1	2	0	0	0	0	6-7	1-1	0	5.09	68
Apr 16 Apr 23	at Clemson	*	4.0	6	3	3	1	5	2	0	0	0	0	0	0	4-6	1-1	0	5.26	-
Apr 23	VIRGINIA-1	*	7.1	6	2	2	3	8	1	0	1	0	0	1	0	10-2	2-1	0	4.82	116
Apr 29	FLORIDA STATE	*	7.0	5	2	2	1	8	2	0	2	0	0	0	0	12-2	3-1	0	4.53	100
May 05	NC STATE	*	7.1	6	4	4	2	7	1	0	2	0	0	0	0	1-5	3-2	0	4.57	105
May 13	AKRON	*	5.0	4	4	4	0	9	1	0	2	0	0	3	0	5-4	3-2	0	4.77	99
May 19	at Boston College	*	4.2	7	6	6	2	4	1	0	1	2	0	5	0	2-7	3-3	0	5.22	110
Totals		14	70.2	64	42	41	28	73	20	1	13	5	0	13	0	90-76	3-3	0	5.22	-

#45 JUSTIN MOORE



Graduate Student | RHP

Career Highs IP: 3 (2/19/22 vs Cal St. Fullerton) Strikeouts: 3 (4/5/22 vs St. Mary's

(CA))

News & Notes

Graduate transfer from Stanford

CAREER SUMMARY (NOTRE DAME)

Year	avg	gp-gs	ab	r	h	2b	3b	hr	rbi	tb	sig%	bb	hbp	80	gdp	ob%	af	ah	ab-att		ро	a	е	fld%
2023	.000	0-0	0	0	0	0	0	0	0	0	.000	0	0	0	0	.000	0	0	0-0		1	2	0	1.000
TOTAL	.000	0-0	0	0	0	0	0	0	0	0	.000	0	0	0	0	.000	0	0	0-0		1	2	0	1.000
Year	era	w-l	app	gs	cg	sho	s٧	ip	_ h	1	r	er b	b s	0 7	b 3t	hr hr		bf	bavg	wp	hbp	bk	sfa	sha
2023	1.35	0-0	10	0	0	0/1	0	13.1	9	}	4	2 1	1	9	1 (0 (5	7	.214	0	2	0	0	2
TOTAL	1.35	0.0	10	0		0.04	0	40.4			4		4	^		0 (-	24.4					

2023 GAME-BY-GAME

				#4	5 Ju	ıstin	Moo	re - 3	game	s (All	game	s)									
Date Mar 10 May 05 May 14 Totals	Opponent at Georgia Tech NC STATE AKRON	Pos p p o	AE () () () ()	H RI 0 0 0	BI 2 0 0 0	2B 3 0 0 0	B HR 0 0 0 0 0 0	0 0 0 0	\$B 0 0 0	0 0 0 0	0 0 0 0	SAC 0 0 0	SF 0 0	GDP 0 0 0	0 0 0 0	PO 1 0 0	A 0 1 1	0 0 0	Avg .000 .000 .000
On base	pct000 • Slugging pct.	.000		45 1	uetin	Mo	0.00	10 an			/All a										
			*	45 J	ustir	1 IMIO	ore -	iu ap	peara	nces	(All g	ames)								
Date Feb 25	Opponent at UNC Greensboro	GS	1P 2.0	Н 1	R 1	ER 0	BB 1	so 1	2B 0	3B 0	HR 0	WP 0	вк 0	нвр 2	IBB 0	Score 0-12	0	V-L)-0	Sv 0	ERA 0.00	NP 29
Mar 10 Mar 15	at Georgia Tech vs Saint Joseph's		1.0	0	2	0	2	0	0	0	0	0	0	0	0	4-7 10-9)-0)-0	0	6.00	20 10
Apr 04	NORTHWESTERN		1.0	Ő	ō	Õ	ō	1	ŏ	ŏ	Ŏ	Ŏ	Ŏ	ŏ	Ŏ	12-0)-Ö	ŏ	4.50	15

Feb 25	at UNC Greensboro		2.0	1	1	0	1	1	0	0	0	0	0	2	0	0-12	0-0	0	0.00	29
Mar 10	at Georgia Tech		1.0	0	0	0	2	0	0	0	0	0	0	0	0	4-7	0-0	0	0.00	20
Mar 15	vs Saint Joseph's		0.0	0	2	2	2	0	0	0	0	0	0	0	0	10-9	0-0	0	6.00	10
Apr 04	NORTHWESTERN		1.0	0	0	0	0	1	0	0	0	0	0	0	0	12-0	0-0	0	4.50	15
Apr 11	MICHIGAN STATE		0.1	0	0	0	0	1	0	0	0	0	0	0	0	6-7	0-0	0	4.15	4
Apr 15	at Clemson		2.2	4	0	0	2	1	0	0	0	0	0	0	0	1-5	0-0	0	2.57	-
Apr 19	WESTERN MICHIGAN		2.0	0	0	0	2	3	0	0	0	0	0	0	0	2-1	0-0	0	2.00	32
Apr 25	at Michigan State		0.2	0	0	0	0	1	0	0	0	0	0	0	0	5-12	0-0	0	1.86	4
May 05	NC STATE		1.0	2	1	0	0	1	1	0	0	0	0	0	0	1-5	0-0	0	1.69	25
May 14	AKRON		2.2	2	0	0	2	0	0	0	0	0	0	0	0	2-1	0-0	0	1.35	36
Totals	·	- 0	13.1	9	4	2	11	9	1	-0	- 0	0	-0	2	-0	43-59	0-0	0	1.35	_

#47 TONY LINDWEDEL



Junior | C

Career Highs

Hits: 1 (2x MR 4/23/22 vs Wake

Forest)

Runs: 2 (2/25/22 vs. Marist) **RBI:** 1 (4/23/22 vs. Wake Forest)

News & Notes

• Hit his first career home run against No. 4 Wake Forest (3/18/23)

CAREER SUMMARY

Year	avg	gp-gs	ab	r	h	2b	3b	hr	rbi	tb	slg%	bb	hbp	so	gdp	ob%	sf	sh	sb-att	ро	а	е	fld%
2022	.500	7-0	4	3	2	1	0	0	1	3	.750	1	0	1	0	.600	0	0	0-0	12	0	0	1.000
2023	.333	4-0	3	2	1	0	0	1	2	4	1.333	0	0	1	0	.333	0	0	0-0	1	0	0	1.000
TOTAL	.429	11-0	7	5	3	1	0	1	3	7	1.000	1	0	2	0	.500	0	0	0-0	13	0	0	1.000

2023 GAME-BY-GAME

#47 Tony Lindwedel - 4 games (All games) **PO** 0 0 1 Opponent at Georgia Tech-1 at Wake Forest-2 NORTHWESTERN at Boston College **RBI** 0 2 0 HBP SAC **2B** 0 3B 0 HR 0 **BB** 0 **SB** 0 cs 0 **SF** 0 Avg .000 .500 .333 .333 Pos **GDP** Date E0000 0000 Mar 11 ph 0 0 000 000 000 000 000 000 ph/of 000 0 0 Mar 18 Apr 04 May 19 Totals ph/c 0gs

On base pct. .333 • Slugging pct. 1.333

#49 RICKY REETH



Sophomore | RHP

Career Highs IP: 4.0 (4/19/23 vs. WMU) Strikeouts: 5.0 (4/19/23 vs. WMU)

News & Notes

- Recorded his first win against Western Michigan (4/19/23)
- Threw a career-high two strikeouts in his debut against UNCG (2/25/23)

NOTRE DAME CAREER SUMMARY

Year	avg	gp-gs	ab	r	h	2b	3b	hr ı	bi '	tb s	slg%	bb	hbp	SO	gdp	ob%	sf	sh	sb-att		ро	a	е	fld
2023	.000	0-0	0	0	0	0	0	0	0	0	.000	0	0	0	0	.000	0	0	0-0		0	3	1	.75
TOTAL	.000	0-0	0	0	0	0	0	0	0	0	.000	0	0	0	0	.000	0	0	0-0		0	3	1	.75
Year	era	w-l	арр	gs	cg	sho	sv	ip	h	r	er	bb	so	2b	3b	hr		bf	bavg	wp	hbp	bk	sfa	sh
2023	6.46	1-0	8	0	0	0/1	0	15.1	11	11	11	8	12	2	0	3	6	35	.196	2	0	0	1	
TOTAL	6.46	1.0	8	0	0	0/1	0	15.1	11	11	11	9	12	2	0	3	0	35	.196	2	0	0	1	

2023 GAME-BY-GAME

				#49	Ric	ky Re	eth -	3 ga	mes	(All g	ames	5)									
Date Apr 19 Apr 25 May 19 Totals	Opponent WESTERN MICHIGAN at Michigan State at Boston College	Pos p p p	AB 0 0 0 0	R 0 0 0	H 0 0	RBI 0 0 0	2B 0 0 0	3B 0 0 0	HR 0 0 0 0	0 0 0	\$B 0 0 0	0 0 0	0 0 0	SAC 0 0 0	\$F 0 0	GDP 0 0 0	K 0 0 0	PO 0 0 0	A 1 1 1	0 1 0	.000 .000 .000 .000
1	pct000 • Slugging pct0		J		Ū		0							V		J		U			.000

#49 Ricky Reeth - 8 appearances (All games)

Date	Opponent	GS	IP	н	R	ER	BB	SO	2B	3B	HR	WP	BK	HBP	IBB	Score	W-L	Sv	ERA	NP
Feb 25	at UNC Greensboro		1.0	1	1	1	1	2	1	0	0	0	0	0	0	0-12	0-0	0	9.00	21
Mar 11	at Georgia Tech-1		1.0	2	3	3	2	1	1	0	0	0	0	0	0	2-15	0-0	0	18.00	31
Mar 15	vs Saint Joseph's		2.0	3	3	3	0	0	0	0	1	0	0	0	0	10-9	0-0	0	15.75	28
Apr 04	NORTHWESTERN		1.0	2	0	0	0	1	0	0	0	0	0	0	0	12-0	0-0	0	12.60	19
Apr 19	WESTERN MICHIGAN		4.0	0	0	0	1	5	0	0	0	0	0	0	0	2-1	1-0	0	7.00	48
Apr 25	at Michigan State		2.2	1	3	3	4	0	0	0	1	2	0	0	0	5-12	1-0	0	7.71	57
May 06	NC STATE		0.1	0	0	0	0	0	0	0	0	0	0	0	0	1-6	1-0	0	7.50	1
May 19	at Boston College		3.1	2	1	1	0	3	0	0	1	0	0	0	0	2-7	1-0	0	6.46	46
Totals		0	15.1	11	11	11	8	12	2	0	3	2	0	0	0	34-62	1-0	0	6.46	_

#50 SAMMY COOPER



Junior | RHP

Career Highs IP: 3.0 (3/21/23 vs. Valpo) Strikeouts: 3 (2/25/22 vs. MC)

News & Notes

- Made his collegiate debut against Marist (2/25/22)
- Missed the 2021 season due to injury

CAREER SUMMARY

Year	avg	gp-gs	ab	r	h	2b	3b	hr	rbi	tb	slg%	bb	hbp	so	gdp	ob%	sf	sh	sb-att		ро	а	е	fld%
2022	.000	0-0	0	0	0	0	0	0	0	0	.000	0	0	0	0	.000	0	0	0-0		1	0	0	1.000
2023	.000	0-0	0	0	0	0	0	0	0	0	.000	0	0	0	0	.000	0	0	0-0		2	3	1	.833
TOTAL	.000	0-0	0	0	0	0	0	0	0	0	.000	0	0	0	0	.000	0	0	0-0		3	3	1	.857
Year	era	w-l	арр	gs	cg	sho	sv	ip	h		r er	bb	so	2b	3b	hr		bf	bavg	wp	hbp	bk	sfa	sha
2022	6.75	0-0	6	0	0	0/1	0	5.1	5	4	4 4	4	5	0	0	1	2	26	.227	2	0	0	0	0
2023	7.06	3-1	17	0	0	0/0	2	21.2	30	17	7 17	6	8	6	0	3	ç	99	.330	1	1	0	0	1
TOTAL	7.00	2.4	23	0	0	0/1	2	27.0	35	2	1 21	10	13	6	0	4	40	25	.310	3	4	0	0	4

2023 GAME-BY-GAME

#50 Sammy Cooper - 5 games (All games)

Date	Opponent	Pos	AB	R	н	RBI	2B	3B	HR	BB	SB	CS	HBP :	SAC	SF	GDP	Κ	PO	Α	Е	Avg
Feb 17	at Lipscomb	р	0	0	0	0	0	0	0	0	0	0	0	0	0	0	0	1	0	0	.00Ŏ
Feb 26	at UNC Greensboro	p	0	0	0	0	0	0	0	0	0	0	0	0	0	0	0	1	0	0	.000
Mar 04	at UAB	p	0	0	0	0	0	0	0	0	0	0	0	0	0	0	0	0	1	0	.000
May 05	NC STATE	p	0	0	0	0	0	0	0	0	0	0	0	0	0	0	0	0	1	0	.000
May 16	at Northwestern	p	0	0	0	0	0	0	0	0	0	0	0	0	0	0	0	0	1	1	.000
Totals		0gs	0	0	0	0	0	0	0	0	0	0	0	0	0	0	0	2	3	1	.000

On base pct. .000 • Slugging pct. .000

#50 Sammy Cooper - 17 appearances (All games)

Date	Opponent	GS	IP	н	R	ER	BB	SO	2B	3B	HR	WP	BK	HBP	IBB	Score	W-L	Sv	ERA	NP
Feb 17	at Lipscomb		2.0	2	0	0	1	1	0	0	0	0	0	0	0	4-5	0-0	0	0.00	30
Feb 26	at UNC Greensboro		0.2	2	1	1	1	1	0	0	0	0	0	0	0	7-4	0-0	0	3.38	24
Mar 04	at UAB		3.0	1	0	0	0	2	0	0	0	0	0	0	0	7-3	0-0	1	1.59	20
Mar 11	at Georgia Tech-1		1.1	5	3	3	0	0	0	0	1	0	0	0	0	2-15	0-0	1	5.14	22
Mar 15	vs Saint Joseph's		1.0	1	0	0	0	0	0	0	0	0	0	0	0	10-9	1-0	1	4.50	10
Mar 18	at Wake Forest-1		1.0	2	1	1	0	0	1	0	0	0	0	0	0	1-4	1-0	1	5.00	11
Mar 21	VALPARAISO		3.0	2	2	2	1	1	1	0	0	0	0	0	0	8-4	2-0	1	5.25	46
Mar 26	LOUISVILLE-2		0.1	0	0	0	0	0	0	0	0	0	0	0	0	1-2	2-0	1	5.11	4
Mar 31	NORTH CAROLINA		1.0	0	0	0	0	0	0	0	0	0	0	0	0	8-10	2-0	1	4.72	15
Apr 02	NORTH CAROLINA-1		0.1	1	0	0	0	0	0	0	0	0	0	0	0	2-5	2-0	1	4.61	7
Apr 06	at Pitt		0.2	0	0	0	0	0	0	0	0	0	0	0	0	10-8	2-0	2	4.40	3
Apr 08	at Pitt		0.1	4	4	4	0	0	0	0	2	0	0	0	0	5-9	2-1	2	6.75	17
Apr 18	VALPARAISO		3.0	2	0	0	0	3	0	0	0	0	0	0	0	7-3	3-1	2	5.60	33
Apr 25	at Michigan State		1.0	3	1	1	0	0	1	0	0	0	0	1	0	5-12	3-1	2	5.79	16
Apr 25 Apr 30	FLORIDA STATE		1.0	1	0	0	0	0	1	0	0	0	0	0	0	12-8	3-1	2	5.49	14
May 05	NC STATE		0.2	0	0	0	1	0	0	0	0	0	0	0	0	1-5	3-1	2	5.31	11
May 16	at Northwestern		1.1	4	5	5	2	0	2	0	0	1	0	0	0	7-8	3-1	2	7.06	31
Totals		0	21.2	30	17	17	6	8	6	0	3	1	0	1	0	97-114	3-1	2	7.06	-

PLAYER HIT A GRAND SLAM	Jack Penney, April 29, 2023 vs. Florida State (12-2 win)
PLAYER LED OFF A GAME WITH A HR	Nick Podkul, April 21, 2017 at #19 Virginia (14-4 loss/game one of DH)
PLAYER HAD A FIRST INNING HR (NOT LEAD OFF)	Zack Prajzner, May 6, 2023 vs. NC State (6-1 loss)
PLAYER LED OFF AN INNING WITH A HOMER	Zack Prajzner, May 14, 2023 vs. Akron (2-1 win)
PLAYER HIT FOR THE CYCLE	Zak Kutsulis, March 11, 2016 at #4 Louisville (4-5; 1B, HR, 3B, RBI 2B)
PLAYER HIT TWO HOME RUNS IN ONE GAME	Carter Putz, April 30, 2023 vs. Florida State (12-8 win)
PLAYER HIT THREE HOME RUNS IN A GAME	Estevan Moreno, April 21, 2023 vs #8 Virginia (3-4, 3 HR, 3R, 3RBI)
PLAYER HIT AN INSIDE-THE-PARK HOME RUN	Ryan Cole, May 1, 2022, vs. Boston College
PLAYER HAD 8 AT BATS IN A GAME	Frank DeSico & Charlie Markson, May 3, 2013 vs USF (8-2 loss in 19)
PLAYER SCORED FOUR RUNS IN A GAME	Jared Miller, February 28, 2021 at No. 16 Wake Forest (3-5, 4 R, 1 RBI)
PLAYER SCORED FIVE RUNS IN A GAME	Niko Kavadas, June 5, 2021 vs UConn (3-4, 2 HR, 2 BB, 8 RBI, 5 R)
PLAYER HAD 4 HITS IN A GAME	Jack Penney, April 23 at home vs. No. 8 Virginia (4-5, 4 R, 1 HR, 1 2B, 1 RBI)
PLAYER HAD 5 HITS IN A GAME	Jake Johnson, May 16, 2017 vs. Western Michigan (5-5, 2 RBI, R)
PLAYER HAD 6 HITS IN A GAME	Steve Sollmann, June 1, 2002 vs South Alabama NCAAs (6-7; 25-1 win)
PLAYER HAD 6 RBI IN A GAME	Ryan Cole, June 5, 2021 vs. UConn (26-3 win)
PLAYER HAD 7 RBI IN A GAME	Eric Gilgenbach, Feb. 18, 2018 at #9 LSU (11-3 win)
PLAYER HAD 8+ RBI IN A GAME	Niko Kavadas, June 5, 2021 vs UConn (3-4, 2 HR, 2 BB, 5 R, 8 RBI)
PLAYER HAD 2 GROUND-RULE DOUBLES IN A GAME	Kyle Fiala, April 28, 2015 vs. Michigan State (9-6 loss in 12)
PLAYER HAD 3 DOUBLES IN A GAME	Robert Youngdahl, March 14, 2015 at Clemson (11-6 win)
PLAYER HIT 2 TRIPLES IN A GAME	Jake Shepski, Apr. 22, 2015 vs Chicago State (3-4, 2 3B, 1 2B, 3 RBI, 2 R in 10-0 win)
PLAYER HIT 3 TRIPLES IN A GAME	Bob Roemer, Apr. 15, 1973 vs Xavier (11-3 win)
PLAYER RECORDED 10-14 TOTAL BASES	Brooks Coetzee III vs. Manhattan (4-5, 2 HR, 2 1B - 10 TB)
PLAYER RECORDED 15+ TOTAL BASES	Jake Shepski, March 24, 2016 at Virginia Tech (5-6, 3 HR, 2B, 3B, 9 RBI, 4 R, 17 TB)
PLAYER WALKED THREE TIMES IN A GAME	Jack Brannigan, April 27, 2021 vs. Valpo (8-7 win)
PLAYER WALKED FOUR TIMES IN A GAME	Danny Neri, April 7, 2023 at Pitt ~ (5 BB, 3 runs in 11-2 win)
PLAYER WAS HIT BY A PITCH THREE OR MORE TIMES	Brooks Coetzee, March 15, 2023 vs. Holly Springs (1-2, 4 HBP, 2 R, RBI, in 10-9 win with walk-off HBP)
PLAYER STRUCK OUT FIVE OR MORE TIMES IN A GAME	Ross Brezovsky, June 2, 2006 vs Coll. of Charleston in NCAA Lexington, Ky. Regional (2-8, 6 K)
PLAYER HAD TWO SAC BUNTS IN A GAME	Daniel Jung, April 26, 2017 vs. Eastern Michigan (0-2, 2 SAC)
PLAYER HAD TWO SAC FLIES IN A GAME	Daniel Jung, April 2, 2017 vs. NC State (9-2 loss)
PLAYER STOLE 3 BASES IN A GAME	Ryan Cole, May 1, 2022 vs. Boston College (16-10 win)
PLAYER STRANDED 6-9 RUNNERS ON BASE	Patrick McDonald, March 21, 2017 vs. Northern Illinois (1-5, 1 RBI, 2 R, 6 LOB)
PLAYER STRANDED 10 OR MORE RUNNERS ON BASE	Evan Sharpley, May 19, 2009 vs St. John's (1-6, RBI, 10 LOB)
NOTRE DAME STOLE FOUR OR MORE BASES IN A GAME	5, June 3, 2022 vs. #24 Texas Tech (3-2 win)
NOTRE DAME STOLE EIGHT OR MORE BASES IN A GAME	14, March 26, 2019 vs. Chicago State (6-3 win)
NOTRE DAME WAS WALKED 10 OR MORE TIMES IN A GAME	10, April 7, 2023 at Pitt (11-2 win)
NOTRE DAME WAS HIT BY FIVE OR MORE PITCHES IN A GAME	6, March 15, 2023 vs Holly Springs (10-9 win)
NOTRE DAME HIT THREE HOMERS IN AN INNING	5th inning vs. No. 2 Louisville (Jack Penney, Carter Putz, Brooks Coetzee III), March 26, 2023
NOTRE DAME HIT THREE HOMERS IN A GAME	at Pitt (Danny Neri, Jack Penney, Zack Prajzner), April 6, 2023
NOTRE DAME HIT FOUR HOMERS IN A GAME	vs. Florida State (Carter Putz x2, Vinny Martinez, Brooks Coetzee III), April 30, 2023
NOTRE DAME HIT FIVE HOMERS IN A GAME	vs. Central Michigan (Carter Putz (2), Ryan Cole, Brooks Coetzee, Niko Kavadas), June 6, 2021
NOTRE DAME HIT SIX HOMERS IN A GAME	vs. #8 Virginia (Estevan Moreno (3), Brady Gumpf, Jack Penney, and DM Jefferson), April 21, 2023
NOTRE DAME HIT BACK-TO-BACK HOME RUNS	Carter Putz and Brooks Coetzee III, March 26, 2023 (5-4 win over No. 2 Louisville)
NOTRE DAME WON ON A WALK-OFF HIT (NOT HR)	Carter Putz, April 23, 2022 (13-12 win over Wake Forest, walk-off single)
NOTRE DAME WON ON A WALK-OFF WILD PITCH	vs. Akron (Macon, Ga.), Feb. 28, 2015 (5-4 win)
	1

NOTRE DAME WON ON A WALK-OFF HOME RUN	Ryan Cole (3/27/21 vs. No. 6 Louisville; 2-run homer in the 9th; 5-3 win)
NOTRE DAME WON ON A WALK-OFF ERROR	
	vs. Wake Forest, April 1, 2016 (E6 on Throw, 6-5 win)
NOTRE DAME WON ON A WALK-OFF WALK	Niko Kavadas, May 11, 2019 (5-4 win over Canisius)
NOTRE DAME WON ON A WALK-OFF BALK	Daniel Jung, May 12, 2019 (3-2 win (11) over Canisius)
AN OPPONENT HIT THREE HOME RUNS IN ONE GAME	Adam Duvall (at Louisville), Apr. 26, 2009 (4-4, 3 HR, 7 RBI in 13-12 ND win)
AN OPPONENT HIT A WALK-OFF HOME RUN	Aidan Kane (Delaware), February 20, 2022 in DeLand, Fla. (Solo HR in 9th; DU 5 - ND 4)
Pitching Categories	
PITCHER THREW A NO-HITTER	Brian Piotrowicz, May 11, 1988 vs Ball State (2-0 win)
PITCHER THREW A PERFECT GAME	Never
PITCHER(S) THREW A ONE-HITTER	Austin Temple (W, 7 IP, 1 H) & Will Mercer (2 IP, 0 H), March 6, 2022 at Minnesota (3-1 win)
PITCHER(S) THREW A TWO-HITTER	Jack Findlay (5.2 IP, 2 H, 0 R, 0 ER, 0 BB, 10 K) March 19, 2023 at No, 4 Wake Forest (3-1 win)
PITCHER(S) THREW A THREE-HITTER	M. Hearne (7.0 IP, 3 H, 1 R, 1 ER, 2 BB, 4 SO) & S. Guenther (2.0 IP, 2 SO) May 14, 2016 at #16 UNC (3-1 win)
PITCHER THREW A COMPLETE GAME	John Michael Bertrand (9.0 IP, 5 H, 0 R, 0 ER, 1 BB, 6 K, 108 pitches) June 4, 2021 vs. Central Michigan (10-0 win)
PITCHER THREW A COMPLETE GAME (9-innings)	John Michael Bertrand (9.0 IP, 5 H, 0 R, 0 ER, 1 BB, 6 K, 108 pitches) June 4, 2021 vs. Central Michigan (10-0 win)
PITCHER THREW A COMPLETE GAME (10-innings)	Adam Norton (10 IP, 12 H, 2 ER, 6 K, 1 BB), May 4, 2013 vs USF (4-3 loss)
PITCHER THREW A HOME COMPLETE GAME	John Michael Bertrand (9.0 IP, 5 H, 0 R, 0 ER, 1 BB, 6 K, 108 pitches) June 4, 2021 vs. Central Michigan (10-0 win)
PITCHER THREW A HOME COMPLETE GAME (10-innings)	Adam Norton (10 IP, 12 H, 2 ER, 6 K, 1 BB), May 4, 2013 vs USF (4-3 loss)
PITCHER THREW A ROAD COMPLETE GAME (9-innings)	John Michael Bertrand (9.0 IP, 2 H, 2 R, 1 ER, 0 BB, 8 K, 95 pitches) May 20, 2021 vs. Virginia Tech (8-2 win)
PITCHER THREW A MIDWEEK COMPLETE GAME	Michael Hearne (9.0 IP, 7 H, 0 R, 0 ER, 0 BB, 2 K, 91 pitches) April 19, 2016 at #21 Mich. St. (1-0 win)
PITCHER THREW A MIDWEEK COMPLETE GAME SHUTOUT	Michael Hearne (9.0 IP, 7 H, 0 R, 0 ER, 0 BB, 2 K, 91 pitches) April 19, 2016 at #21 Mich. St. (1-0 win)
PITCHER THREW 9.0+ INNINGS	Adam Norton (10 IP, 12 H, 2 ER, 6 K, 1 BB), May 4, 2013 vs USF (4-3 loss)
PITCHER THREW A COMPLETE GAME SHUTOUT	John Michael Bertrand (9.0 IP, 5 H, 0 R, 0 ER, 1 BB, 6 K, 108 pitches) June 4, 2021 vs. Central Michigan (10-0 win)
PITCHER THREW A COMPLETE GAME ACC SHUTOUT	Michael Hearne (9.0 IP, 7 H, 0 R, 0 ER, 0 BB, 5 K) April 12, 2014 vs Boston Coll. (@ Chicago St.) (7-0 win)
PITCHER THREW A COMPLETE GAME HOME SHUTOUT	John Michael Bertrand (9.0 IP, 5 H, 0 R, 0 ER, 1 BB, 6 K, 108 pitches) June 4, 2021 vs. Central Michigan (10-0 win)
PITCHER THREW A COMPLETE GAME ROAD SHUTOUT	Michael Hearne (9.0 IP, 7 H, 0 R, 0 ER, 0 BB, 2 K, 91 pitches) April 19, 2016 at #21 Michigan State (1-0 win)
PITCHER THREW BACK-TO-BACK COMPLETE GAMES (9-innings)	Michael Hearne, April 13, 2016 vs. Valparaiso (3-1 win) & April 19, 2016 at #21 Michigan State (1-0 win)
AN OPPOSING PITCHER NO-HIT NOTRE DAME	Mar. 26, 2010 at USF, Randy Fontanez (12K) (4-0 loss)
AN OPPOSING PITCHER THREW A COMPLETE GAME	Brian Brown, April 14, 2018, Game One (9.0 IP, 12-2 win for #2 NC State)
PITCHER ALLOWED 12-13 HITS IN A GAME	Sean Guenther, March 19, 2016 at #13 NC State, 7.0 IP, 12 H, 4 ER, 5 K
PITCHER ALLOWED 14+ HITS IN A GAME	Eric Maust, May 10, 2009 vs USF, 7.1 IP, 14 H, 4 ER, 4 K
PITCHER ALLOWED 10 ER IN A GAME	Ryan Richter, Apr. 10, 2010 vs Rutgers, 3.0 IP, 11 H, 10 ER, 2 K
PITCHER ALLOWED 11 ER IN A GAME	Cole Johnson, Apr. 17, 2009 vs West Virginia, 5.0 IP, 10 H, 11 ER, 3 K
PITCHER ALLOWED 12 ER IN A GAME	David Phelps, May 21, 2008 vs West Virginia, 5.2 IP, 10 H, 12 ER, 3 K
PITCHER WALKED 6 IN A GAME	John Michael Bertrand, March 19, 2022 at Louisville
PITCHER WALKED 7 IN A GAME	Pat Connaughton, Apr. 6, 2014 at #1 Florida State, 5.2 IP, 7 H, 4 ER, 7 BB, 5 K
PITCHER WALKED 8 OR MORE IN A GAME	Pat Connaughton, May 9, 2014 vs #22 Clemson, 8.0 IP, 3 H, 1 ER, 8 BB, 0 K
PITCHER STRUCK OUT 10-11 BATTERS IN A GAME	Jack Findlay (5.2 IP, 2 H, 0 R, 0 ER, 0 BB, 10 K) March 19, 2023 at No, 4 Wake Forest (3-1 win)
PITCHER STRUCK OUT 12-14 BATTERS IN A GAME	John Michael Bertrand, April 1, 2022 at Florida State (7.2 IP. 12K)
PITCHER STRUCK OUT 15+ BATTERS IN A GAME	Aaron Heilman, Apr. 15, 2000 at West Virginia, 10 IP, 2 BB, 18 K
AN OPPOSING STARTING PITCHER PITCHED LESS THAN 1.0 INNING	North Carolina's Caden O'Brien, May 2, 2021 (0.0 IP, 1 H, 4 R, 4 ER, 3 BB, 19 pitches, No Decision)
AN OPPOSING PITCHER STRUCK OUT 10 OR MORE BATTERS IN A GAME	Chase Hampton - 12, June 3, 2022 vs. #24 Texas Tech (3 H, 1 R, 0 ER, 2 BB, 6.0 IP in 3-2 ND win)
AN OPPOSING PITCHER STRUCK OUT 15 OR MORE BATTERS IN A GAME	Kyle Hansen - 15 (St. John's-1), Apr. 21, 2011 (6-0 St. John's win)
PITCHER ALLOWED 3 HOME RUNS IN A GAME	John Michael Bertrand - 3 at #1 Tennessee, June 11, 2022 (12-4 Tennessee win)
PITCHER ALLOWED 4 HOME RUNS IN A GAME	David Phelps, Apr. 25, 2008 vs St. John's, 6.2 IP, 12 H, 6 ER, 1 K

PITCHER STARTED SEASON 5-0 OR BETTER	John Michael Bertrand (6-0) & Jack Findlay (5-0), 2022
PITCHER RECORDED 10 WINS IN A SEASON	Adam Norton, 2013 (10-5)
PITCHER RECORDED 15 WINS IN A SEASON	Aaron Heilman, 2001 (15-0)
PITCHER HIT THREE OR MORE BATTERS IN A GAME	Nick McCarty, March 29, 2015 vs. Virginia (3 HBP in 6.1 IP)
NOTRE DAME SHUT OUT AN OPPONENT (1 OR MORE PITCHERS)	April 4, 2023 (12-0 vs. Northwestern) (Lally 3.0 IP, Bosch 2.0, Bedford 1.0 IP, Lynch 1.0 IP, Moorel 1.0 IP, Reeth 1.0 IP)
NOTRE DAME WAS SHUT OUT	April 23, 2021 at Boston College (10-0)
NOTRE DAME WAS SHUT OUT IN CONSECUTIVE GAMES	March 9-10, 2018 at Miami (3-0, 9-0)
NOTRE DAME WAS SHUT OUT IN THREE STRAIGHT GAMES	Mar. 2-4, 2012 at Texas State (6-0, 6-0, 5-0)
NOTRE DAME DID NOT WALK A BATTER	April 19, 2022 (Jack Brannigan, Roman Kimball and Aidan Tyrell in 5-1 win over Valpo)
Fielding Categories	
PLAYER HAD 20 OR MORE FIELDING CHANCES IN A GAME	Trey Mancini (22), May 3, 2013 vs USF (8-2 loss, 19)
PLAYER HAD 15 OR MORE PUTOUTS IN A GAME	Carter Putz (16), June 5, 2022 vs. #24 Texas Tech (2-1 win)
PLAYER HAD 18 OR MORE PUTOUTS IN A GAME	Zak Kutsulis (19), March 21, 2015 vs Louisville (6-4 loss in 18)
PLAYER HAD 10 OR MORE ASSISTS IN A GAME	Mick Doyle (10), Apr. 18, 2010 at Seton Hall (7-4 win)
PLAYER COMMITTED THREE ERRORS IN A GAME	Lane Richards, Feb. 14, 2015 at Oklahoma (3 errors in 10-9 win)
PLAYER COMMITTED FOUR OR MORE ERRORS IN A GAME	Tommy Chase, Feb. 19, 2012 vs Purdue (4 errors in 15-8 loss)
NOTRE DAME HAD NO ERRORS IN A SERIES	March 19-21, 2021 vs. Duke; March 27-28, 2018 vs. Kent State (2 games)
NOTRE DAME COMMITTED FOUR ERRORS IN A GAME	June 12, 2021 at Mississippi State (9-8 loss)
NOTRE DAME COMMITTED FIVE ERRORS IN A GAME	Feb. 23, 2017 at UC Irvine (18-4 loss)
NOTRE DAME COMMITTED SIX ERRORS IN A GAME	Feb. 15, 2014 at Florida Atlantic (16-6 loss)
NOTRE DAME COMMITTED SEVEN OR EIGHT ERRORS IN A GAME(7)	Apr. 5, 2012 at Seton Hall-1 (5-4 loss)
NOTRE DAME COMMITTED NINE OR MORE ERRORS IN A GAME(9)	Feb. 19, 2012 vs Purdue (15-8 loss)
NOTRE DAME HAD TWO PLAYERS WITH 10 OR MORE PUTOUTS	Zak Kutsulis (11) & Ryan Lidge (10), April 26, 2015 at Wake Forest (5-4 loss, 11 innings)
Scoring & Miscellaneous Categories	
NOTRE DAME RECORDED 20 OR MORE HITS	20, Feb. 25, 2022 vs. Marist (20-2 win)
NOTRE DAME SCORED 20 OR MORE RUNS	21, April 23, 2022 vs. Wake Forest (21-3 win)
NOTRE DAME SCORED 30 OR MORE RUNS	34, May 25, 1900 vs Indiana (34-7 win)
NOTRE DAME SCORED 10 OR MORE RUNS IN AN INNING	May 1, 2022 vs. Boston College (11 run 6th inning in 16-10 win)
NOTRE DAME LEFT 15 OR MORE RUNNERS ON BASE	March 19, 2016 at #13 NC State (17 LOB in 8-4 win in 12 innings)
NOTRE DAME SURRENDERED A NINTH INNING LEAD	March 25, 2022 vs. Virginia Tech (led 5-4 in the ninth and lost 10-5)
NOTRE DAME SURRENDERED AN EXTRA-INNING LEAD	March 11, 2016 at #4 Louisville (led 2-1 in 10th & 3-2 in 11th), gave up 1 in 10th & 2 in 11th, 4-3 loss in 11)
NOTRE DAME BEAT A RANKED TEAM	April 23, 2023 vs #8 Virginia (5-4)
NOTRE DAME BEAT A RANKED TEAM ON THE ROAD	June 13, 2022 at #1 Tennessee (7-3)
NOTRE DAME BEAT A TOP-5 TEAM AT HOME	April 23, 2023 vs #8 Virginia (5-4)
NOTRE DAME BEAT A TOP-5 TEAM ON THE ROAD	March 19, 2023 at #2 Wake Forest (3-1)
NOTRE DAME WON A SERIES AGAINST A RANKED TEAM	April 21-23, 2023 vs #8 Virginia (10-7, 10-2, 5-4)
NOTRE DAME WON A SERIES AGAINST A RANKED TEAM ON THE ROAD	June 10-12, 2022 at #1 Tennessee (8-6, 4-12, 7-3)
NOTRE DAME SWEPT A SERIES AGAINST A RANKED TEAM	April 21-23, 2023 vs #8 Virginia (10-7, 10-2, 5-4)
NOTRE DAME SWEPT A SERIES AGAINST A TOP-10 TEAM	April 21-23, 2023 vs #8 Virginia (10-7, 10-2, 5-4)
NOTRE DAME SWEPT A 3-GAME CONFERENCE SERIES	April 21-23, 2023 vs #8 Virginia (10-7, 10-2, 5-4)
NOTRE DAME SWEPT A 3-GAME CONFERENCE SERIES (HOME)	April 21-23, 2023 vs #8 Virginia (10-7, 10-2, 5-4)
NOTRE DAME SWEPT A 3-GAME CONFERENCE SERIES (ROAD)	April 1-3, 2022 at #5 Florida State (2-0 (12), 5-4, 9-7)
NOTRE DAME SWEPT A 3-GAME NON-CONFERENCE SERIES	May 12-14, 2023 vs Akron (5-2, 5-4, 2-1)
NOTRE DAME SWEPT A 3-GAME NON-CONFERENCE SERIES (HOME)	May 12-14, 2023 vs Akron (5-2, 5-4, 2-1)

NOTRE DAME SWEPT A 3-GAME NON-CONFERENCE SERIES (ROAD)	Feb. 28-March 1, 2020 at Presbyterian (13-5, 10-4, 9-0)
NOTRE DAME SWEPT A 3-GAME NON-CONFERENCE WEEKEND	March 4-6 (Cambria College Classic) Illinois (W, 6-1), Michigan State (2-1) & Minnesota (3-1)
NOTRE DAME SWEPT A 4-GAME NON-CONFERENCE WEEKEND	Feb. 19-22, 2015 (Alamo Irish Classic) Incarnate Word (W, 14-1 & 11-1), Villanova (8-1) & Northwestern (7-3)
NOTRE DAME WAS SWEPT IN A CONFERENCE SERIES	April 14-16, 2022, at Duke (5-15, 3-4 (11), 2-6)
NOTRE DAME WAS SWEPT IN A 3-GAME CONFERENCE SERIES	April 14-16, 2022, at Duke (5-15, 3-4 (11), 2-6)
NOTRE DAME WAS SWEPT IN A CONFERENCE SERIES (HOME)	May 3-5, 2019, vs Louisville (0-2, 1-3, 2-8)
NOTRE DAME WAS SWEPT IN A 3-GAME CONFERENCE SERIES (HOME)	May 3-5, 2019, vs Louisville (0-2, 1-3, 2-8)
NOTRE DAME WAS SWEPT IN A 3-GAME NON-CONFERENCE SERIES	Feb. 15-17, 2019 at Arizona State (1-10, 7-21, 5-16)
NOTRE DAME WAS SWEPT IN 3-GAME NON-CONF. SERIES (HOME)	Mar. 20-21, 2010 vs Michigan State (0-13, 4-7, 0-3)
NOTRE DAME WAS SWEPT IN A 3-GAME NON-CONF. SERIES (ROAD)	Feb. 15-17, 2019 at Arizona State (1-10, 7-21, 5-16)
THE IRISH PLAYED EXTRA INNINGS	May 16, 2023 vs. Northwestern at Wrigley Field (Lost 8-7 in 11 innings)
THE IRISH PLAYED IN A 0-0 GAME THAT WENT TO EXTRA INNINGS	April 1, 2022 at #5 Florida State (0-0 into the 12th, ND won 2-0 in 12)
THE IRISH PLAYED 14 OR MORE INNINGS	April 18, 2015 vs. NC State (4-2 loss in 14)
THE IRISH PLAYED 18 OR MORE INNINGS	March 21, 2015 vs. #8 Louisville (6-4 loss in 18)
THE IRISH PLAYED 19 OR MORE INNINGS	May 3, 2012 vs USF (8-2 loss in 19)
THE IRISH PLAYED TWO CONSECUTIVE EXTRA-INNING GAMES	March 19, 2017 at Pitt (won 4-3 in 11 innings and lost 2-1 in 12 innings of doubleheader)
THE IRISH PLAYED THREE CONSECUTIVE EXTRA-INNING GAMES	Mar. 13-15, 2001 in Fresno, CA vs Navy (4-4/10) & vs Fresno State (5-4 win/10) & vs Miami (0H) (3-2 win/11)
NOTRE DAME PLAYED A GAME OVER 4 HOURS	March 19, 2021 vs. Duke (6-4 win in 13 innings; 4:16)
NOTRE DAME PLAYED A GAME UNDER 2 HOURS	April 19, 2022 vs. Valpo (5-1 win in 9 innings and 1:56)
NOTRE DAME PLAYED CONSECUTIVE GAMES UNDER 2 HOURS	April 3, 2009 vs Villanova (3-1 win in 9 innings; 1:41) & April 4, 2009 vs Villanova (9-3 win in 9 innings; 1:43)