

2023 SCHEDULE

SEPTEMBER

4	[9] CLEMSON* (ESPN)	W, 28-7
9	LAFAYETTE (ACCNX)	W, 42-7
16	NORTHWESTERN (ACCN)	W, 38-14
23	at Connecticut (CBSSN)	W, 41-7
30	[11] NOTRE DAME (ABC)	7:30 p.m.

OCTOBER

14	NC STATE*	TBA
21	at Florida State*	TBA
28	at Louisville*	TBA

NOVEMBER

2	WAKE FOREST* (ESPN)	7:30 p.m.
11	at North Carolina*	TBA
18	at Virginia*	TBA
25	PITTSBURGH*	TBA

*ACC game | All Times Eastern

#BLEEDBLUE



@DukeFOOTBALL

/DukeFootball





DukeFB



WHAT'S INSIDE

y .	
Game Information/Coverage	1_
Media Information/Covering the Blue Devils	2
Quick Facts	2
Inside the Series/Game Information	3
Team Notes	4-5
Offensive Notes	6-7
Defensive Notes	8-9
Special Teams Notes	10
ACC Standings/Duke in the NFL	11
Rosters/Pronunciations	12-13
Mike Elko/Coaching Staff	14
Additional Elko Notes/Starters	15
Depth Chart	16
The Last Time	17
Career Games Played/Started	18
Career Snaps	19
2023 Scoring Drives	20
2023 Duke Long Plays	21
Largest Comebacks/Wins in Final Minute	22
4th Quarter & OT Wins/Duke in Overtime	23
Duke's All-Time Longest Plays	24
Game Summaries	25-26
Statistics	27-32
Player Stats	33-53

[11] **NOTRE DAME** Fighting Irish (4-1) at [17] **DUKE** Blue Devils (4-0)

GAME 5

SATURDAY, SEPT. 30, 2023 | 7:30 P.M. | ABC | DURHAM | BROOKS FIELD AT WALLACE WADE STADIUM (40,004)



Head Coach	Mike Elko
Record at Duke/Years	13-4/2
Career Record	Same
AP/Coaches Rank	17/16



Head Coach	
Record at UConn/Yea	irs13-6/2
Career Record	
AP/Coaches Rank	11/13

BROADCAST INFORMATION

TV ABC

Play-by-Play	Rece Davis
Analyst	Kirk Herbstreit
Sideline	Holly Rowe

KADIU	Blue	from LEARFIELD
Play-by-	Play	David Shumate
Analyst		Dave Harding
Sideline		John Roth
Fnginee	r	John Rose

SIRIUS/XM SiriusXM 82 and on the SXM App

OPENING KICKOFF

- No. 17 Duke hosts No. 11 Notre Dame at Brooks Field at Wallace Wade Stadium on Saturday night ... kickoff is set for 7:30 p.m. with the game being televised live by ABC.
- The last time a nationally-ranked Duke team hosted a ranked opponent was November 5, 1994, when the No. 23 Blue Devils defeated No. 13 Virginia, 28-25, behind **Spence Fischer**'s three touchdowns (2 rush & 1 pass) and a game-sealing interception by **Ray Farmer** as time expired ... the Duke-Virginia game also marks the last regular season game between a ranked Duke team and a ranked opponent, regardless of location ... Duke's last game as a ranked squad facing another ranked team came on December 31, 2013, in the Chick-fil-A Bowl in Atlanta, Ga., with No. 20 Texas A&M earning a 52-48 win over the No. 22 Blue Devils.
- This year's game will mark the eighth on the gridiron between the two schools with Notre Dame leading the series, 5-2 ... Duke's first win over the Fighting Irish came on Dec. 2, 1961, when the Blue Devils secured a 37-13 victory in Durham ... Notre Dame comes into the game having won two consecutive, including a 27-13 victory during the teams' last meeting on Sept. 12, 2020.
- Duke's win over Connecticut last weekend marked its fourth in a row, matching the fifth-longest in-season winning streak for the Blue Devils since 1970 ... additionally, Duke had never previously started a season with four consecutive 20-plus point wins ... see additional information on page 5.
- The Blue Devils climbed to No. 17 in the Associated Press poll and No. 16 in the USA Today Coaches' polls heading into Saturday's contest, marking their highest national ranking since Oct. 25, 1994 (No. 16).
- Duke won the turnover battle, 2-0, against Connecticut during its last game, including a fumble recovery scoop-andscore by defensive tackle **DeWayne Carter** in the third quarter ... under head coach **Mike Elko**, Duke has won the turnover battle in 12 of its 17 games and has scored 115 points off those turnovers (15 touchdowns, three field goals and one two-point conversion).
- Duke head coach **Mike Elko** is 13-4 (.765) through the first 17 games of his tenure with the Blue Devils, marking the best 17-game start to a head coaching stint in school history ... additionally, Elko's record through 17 games is the best among current ACC coaches to open their respective tenures at their current institutions ... see complete list and additional information on page 5.



MEDIA INFORMATION

DUKE COMMUNICATIONS

Kat Castner, Director of Communications
Primary Football Contact and Credentialing

- 919.684.8708 (office) 984-245-5940 (cell)
- Kat.Castner@duke.edu (email)

Aaron Socha, Assistant Director of Communications Secondary Football Contact

- 919-684-6934 (office) 912-259-0603 (cell)
- Aaron.Socha@duke.edu (email)

VIRTUAL PRESS BOX

Game notes, statistics, feature stories and other pertinent information regarding Duke football can be found on GoDuke.com, the official website of Duke Athletics.

WEEKLY PRESS CONFERENCE

A weekly press conference with head coach Mike Elko is held on Mondays of a traditional game week during the season at 2:00 p.m. in Duke's Blue Devil Tower. A replay of the press conference is then posted on GoDuke.com.

MEDIA AVAILABILITY

On a traditional game week, select players will be available after practice on Tuesdays, while assistant coaches will be available by request only. Requests for student-athletes and assistant coaches can be directed to Aaron Socha.

The weekly media schedule can be found below. Please note that the schedule is subject to change.

POSTGAME INTERVIEWS

The Duke locker room is closed to the media at all times. Following all home games, head coach Mike Elko and selected student-athletes will address the media in person. On the road, Elko and select players will be made available virtually via Zoom. A link to the press conference will be made available the day of the game from a member of the Duke Communications Office.

CREDENTIALS

Requests for Duke home games may be submitted at: www.GoDuke.com/FBCredentials

COLLEGEPRESSBOX.COM

Collegepressbox is the official media website for Division I football. Access and download game notes, quotes, statistics, media guides, headshots, logos and more for all FBS schools, conferences, postseason games, awards and the College Football Playoff. For access, please register for an account at collegepressbox.com/register.

DUKE ALL-ACCESS WITH COACH MIKE ELKO

Duke All-Access with head coach **Mike Elko** is produced by LEARFIELD. The 30-minute program includes features on the team and players, insight from Elko and game analysis from former Duke letterwinner **Dave Harding**. The show first airs Thursdays on Duke Football's YouTube Channel at 5 p.m. It is also available on Fridays at 3:30 p.m. and Saturdays at 9:30 a.m. on Bally Sports South, as well as Saturdays at 8:30 a.m. on MASN and 10 a.m. on ABC11.com. Additionally, ABC-11 WTVD will air a replay of the show on Sunday at noon.

ACC MEDIA PORTAL

Press Conferences and ACC Events: The ACC Media Portal has moved to a new service provider. The Conference will continue to provide video from a variety of press conferences and select ACC Championship footage throughout the athletic year. Game highlights from regular season football and basketball games will no longer be provided. Previous accounts to the ACC Media Portal will no longer be active. If you are interested in access to the new ACC Media Portal, please contact Slim Vollinger, svollinger@ theacc.org to gain access and for additional information. The use of ACC Championship highlights provided through the ACC Media Portal remain subject to all restrictions as outlined in the ACC News Access Guidelines. Thanks for your continued support of the Atlantic Coast Conference.

$^{\prime}$ COVERING THE BLUE DEVILS - WEEK OF SEPT. 25 - OCT. 1

MONDAY	TUESDAY	WEDNESDAY	THURSDAY	FRIDAY	SATURDAY	SUNDAY
2 p.m.	10:20 a.m. (approx.) Selected Players	Upon Request and	No Media	No Media	7:30 p.m.	No Media
Mike Elko	Post-Practice	Availability	Availability	Availability	vs. No. 11 Notre Dame	Availability
Press Conference	Media Availability				Postgame	
	7				Press Conference	
	7 p.m. Mike Elko Radio Show				Mike Elko & Players	

QUICK FACTS

DUKE UNIVERSITY	
Location	Durham, N.C.
Founded	1838
Enrollment	6,994
Nickname	Blue Devils
School Colors	Duke Blue & White
Stadium Brooks Field at	Wallace Wade Stadium
Capacity/Surface	40,004/Natural grass
President	Vincent E. Price
VP & Director of Athletics	Nina E. King
Chair, Duke Athletic Council	Andrew Janiak
Faculty Athletic Representa	tive Linda Franzoni

2023 DUKE FOOTBALL INFO

Offense	Multiple
Defense	4-2-5
Lettermen Returning	37
(16 Offense; 18 Defense; 3 S	Special Teams)
Lettermen Lost	29
(16 Offense; 10 Defense; 3 S	Special Teams)
Starters Returning	19
(9 Offense; 8 Defense; 2 S	Special Teams)
Starters Lost	6
(2 Offense; 3 Defense; 1 S	Special Teams)

DUKE FOOTBALL HISTORY

<u>First Season</u>	1888
All-Time Record/Seasons	534-551-31 (.492)/110
All-Time Bowl Record	7-8
Last Bowl Game/Year	Military/2022
Result	30-13 win vs. UCF



INSIDE THE SERIES

STATISTICAL I	LEAD	ERS			
		PASSIN	G		
DUKE	CMP	ATT	INT	YDS	TD
R. Leonard	67	99	0	778	2
NOTRE DAME	СМР	ATT	INT	YDS	TD
S. Hartman	81	115	0	1,236	14
		RUSHIN	G		
DUKE	G	ATT	NET	AVG	TD
J. Waters	4	39	258	6.6	7
R. Leonard	4	29	238	8.2	4
Ja. Moore	4	35	184	5.3	2
NOTRE DAME	G	ATT	NET	AVG	TD
A. Estime	5	77	591	7.7	5
J. Love	5	26	176	6.8	1
J. Price	5	19	98	5.2	1
		RECEIVIN	NG		
DUKE	G	REC	YDS	AVG	TD
J. Calhoun	4	20	258	12.9	1
Jo. Moore	4	20	246	12.3	2
N. Dalmolin	4	9	108	12.0	0
NOTRE DAME	G	REC	YDS	AVG	TD
C. Tyree	5	9	241	26.8	2
J. Thomas	5	13	195	15.0	1
J. Greathouse	5	12	166	13.8	3
		DEFENS	E		
DUKE	G	TACKLES	TFL	SACKS	INT
C. Rivers	4	25	0.5	0.0	0
J. Stinson	4	24	0.5	0.0	0
T. Freeman	4	21	0.0	0.0	0
D. Mausi	4	21	0.5	0.0	1
N. Morris Jr.	4	19	0.0	0.0	0
B. Johnson	4	19	4.5	1.0	0
NOTRE DAME	G	TACKLES	TFL	SACKS	INT
J. Kiser	5	28	1.0	1.0	0
J. Jean-Baptist	e 5	23	2.0	0.0	0
H. Cross III	5	22	0.0	0.0	0
J. Bertrand	4	21	2.0	0.0	0
T. Harper	5	20	2.0	1.0	0
X. Watts	5	19	0.0	0.0	1

STATISTICA	L COMPARISON	
DUKE	CATEGORY	NOTRE DAME
37.3	Points/Game	39.6
8.8	Opponent Points/Game	12.8
91	First Downs	114
77	First Downs Allowed	77
200.5	Rushing Yards/Game	198.8
5.6	Yards/Rushing Attempt	5.6
15	Rushing Touchdowns	10
133.0 Rus	shing Yards Defense/Game	111.2
224.0	Passing Yards/Game	278.4
8.2	Yards/Pass Attempt	10.5
3	Passing Touchdowns	16
143.3 Pas	ssing Yards Defense/Game	149.4
424.5	Total Offense/Game	477.2
6.8	Total Offense/Play	7.7
276.3	Total Defense/Game	260.6
2.0	Sacks/Game	1.4
4	Interceptions	5
20-45 (44%)	3rd-Down Conversions	29-54 (54%)
25-58 (43%)	3rd-Down Defense	29-77 (38%)
4-7 (57%)	4th-Down Conversions	3-5 (60%)
2-9 (22%)	4th-Down Defense	6-10 (60%)
16-19 (84%)	Red-Zone Scores	16-18 (89%)
5-10 (50%)	Opp. Red-Zone Scores	9-16 (56%)
13-19 (68%)	Red-Zone TDs	15-18 (83%)
5-10 (50%)	Opp. Red-Zone TDs	5-16 (31%)
13.3	Kick Return Avg.	19.0
14.6	Punt Return Avg.	7.8
20-144	Penalties-Yards	27-250
5-7	Field Goals-Attempts	3-7
30:01 T	ime of Possession/Game	31:14

Saturday's game will mark the eighth on the gridiron between the two schools with the series currently in Notre Dame's favor at 5-2 ... the Fighting Irish won the teams' last meeting, 27-13, on Sept. 12, 2020, where No. 10 Notre Dame scored 10 points in the fourth quarter to secure the win ... Duke's last win came on Sept. 24, 2016 when kicker AJ Reed nailed a game-winning 19-yard field goal with 1:24 remaining in the fourth quarter ... the Fighting Irish then turned it over on downs at their own 40 with 40 seconds remaining.

Series History:

YEAR	LOCATION	RESULT
2020	[10] South Bend, Ind.	L, 13-27
2019	[15] Durham, N.C.	L, 7-38
2016	South Bend, Ind.	W, 38-35
2007	South Bend, Ind.	L, 7-28
1966	[1] South Bend, Ind.	L, 0-64
1961	Durham, N.C.	W, 37-13
1958	[12] South Bend, Ind.	L, 7-9

Game Notes:

Duke head coach **Mike Elko** worked at Notre Dame for the 2017 season as the defensive coordinator with then head coach Brian Kelly ... he helped the defense rank in the top half nationally in four major defensive categories and was named a semifinalist for the Frank Broyles Award, after helping guide the Irish to a 10-3 record, including a 21-17 win over LSU in the 2017 Citrus Bowl.

In the seven previous meetings, Duke has never been nationally ranked heading into the contest ... Notre Dame has been ranked four times.

These two teams have only played in Durham twice in the series history in 1961 and 2016.

Notre Dame holds a 214-109 advantage in scoring during the series.

The Blue Devils and Fighting Irish met in the 2023 NCAA Men's Lacrosse National Championship with Notre Dame holding on for a 13-9 win.

2023 GAME INFORMATION

at North Carolina at Virginia PITTSBURGH

Game	Coin Toss	Duke	Duke	Duke	Opponent	Kickoff	Game	Duke	Duke	Duke	Result
		KO/Rec.	First Play	1st Poss.	1st Poss.	Time	Length	Helmet	Jersey	Pants	
CLEMSON	Duke	KO	Leonard pass incomplete	FG	Punt	8:05	3:26	White	Blue	White	W, 28-7
LAFAYETTE	Lafayette	Rec.	Waters 17-yard run	TD	TD	6:02	2:53	White	Blue	Blue	W, 42-7
NORTHWESTERN	Duke	KO	Leonard pass incomplete	TD	Punt	3:33	2:51	Blue	Blue	Blue	W, 38-14
at Connecticut	Duke	KO	Waters 1-yard loss	Punt	Punt	3:32	3:19	White	White	White	W, 41-7
NOTRE DAME											
NC STATE											
at Florida State											
at Louisville											
WAKE FOREST											



DUKE RECORD WHE		
	2023	Elko Era
<u>Overall</u>	4-0	13-4
Home	3-0 1-0	8-1
Away	0-0	4-3 1-0
Neutral Day	2-0	7-3
Night	2-0	6-1
Overtime	0-0	0-1
Overtime Home	0-0	0-0
Overtime Away	0-0	0-1
Overtime Neutral	0-0	0-0
August	0-0	0-0
August Home	0-0	0-0
August Away	0-0	0-0 0-0
August Neutral	0-0 4-0	7-1
September Homo	3-0	5-0
September Home September Away	1-0	2-1
September Neutral	0-0	0-0
October	0-0	2-2
October Home	0-0	1-1
October Away	0-0	1-1
October Neutral	0-0	0-0
November	0-0	3-1
November Home	0-0	2-0
November Away	0-0	1-1
November Neutral	0-0	0-0
December	0-0	1-0
December Home	0-0	0-0
December Away	0-0	0-0
December Neutral	0-0	1-0
January	0-0	0-0
Margin 10 pts or less	0-0	3-4
Margin 7 pts or less	0-0	2-3
Margin 3 pts or less	0-0	1-3
Score 20+ points	4-0	13-4
Score 30+ points	3-0	11-1
Score 40+ points	2-0	4-0
Score 50+ points	0-0	0-0
Score 60+ points Allow 10 or less points	0-0 3-0	0-0 5-0
Allow 20 or less points	4-0	9-0
Following a loss	0-0	3-1
Following a win	3-0	8-3
Scoring First	4-0	11-0
Leading after 1st qtr	3-0	8-0
Trailing after 1st gtr	0-0	3-3
Tied after 1st qtr	1-0	2-1
Leading after 2nd qtr	3-0	12-1
Trailing after 2nd qtr	1-0	1-3
Tied after 2nd qtr	0-0	0-0
Leading after 3rd qtr	4-0	12-0
Trailing after 3rd qtr	0-0	1-4
Tied after 3rd qtr	0-0	0-0
With 100-yard rusher	1-0	1-1
With 300-yard passer With 100-yard receiver	0-0 1-0	2-1 3-1
Committing O turnovers	2_0	6-1
Committing 0 turnovers Committing 1 turnover	2-0 1-0	6-1 5-2
Committing 2 turnovers	1-0	2-1
Committing 3 turnovers	0-0	0-0
Committing 4 turnovers	0-0	0-0
Committing 5+ turnovers	0-0	0-0
Forcing O turnovers	0-0	1-1
Forcing 1 turnover	1-0	3-1
Forcing 2 turnovers	2-0	6-2
Forcing 3 turnovers	1-0	2-0
Forcing 4 turnovers	0-0	0-0
Forcing 5+ turnovers	0-0	1-0
Score Defensive TD	1-0	3-0
Score Special Teams TD	0-0	0-1

Score Special Teams TD

LEADING THE WAY

Elected by their teammates, four Blue Devils serve as team captains for the 2023 campaign: DT **DeWayne** Carter, DT **Ja'Mion Franklin**, QB **Riley Leonard** and OL **Jacob Monk**.

Carter becomes the first three-time team captain in program history, while Monk joins 16 others as a two-time captain.

EMBRACE THE G.R.I.N.D.

Mike Elko has implemented the motto of G.R.I.N.D. into the Blue Devil program ... G = Grit, R = Relentless Effort, I = Integrity, N = Live in the Now, D = Dependable.

COLLEGE GRADUATES

Twenty-four players on the Blue Devil roster have already earned undergraduate degrees: CB AI Blades Jr.*, LB Clayton Burton*, RB Jaylen Coleman, LB Cam Dillon, OL Scott Elliott*, OL Matt Eylander, DT Ja'Mion Franklin, K Charlie Ham, LB Joe Heffernan*, OL Ben Hoitink*, OL Jake Hornibrook*, WR Trevor Horton, CB Myles Jones*, DE Sean Kelly*, S Jeremiah Lewis*, OL Jake Long*, OL Maurice McIntyre, OL Jacob Monk, DE Anthony Nelson, OL Max Norton*, WR Eli Pancol, WR Hayes Sutton*, RB Jordan Waters, and P Porter Wilson.

*Graduate transfer

MARKED IMPROVEMENT UNDER ELKO

The Blue Devils have shown marked improvement on the field under **Mike Elko**'s leadership ... the most significant turnaround came in turnover margin where the Blue Devils jumped from 108th nationally in 2021 to an ACC-best and No. 2 national mark of +1.23 in 2022.

A comparison of Duke's national ranking over the last three years is listed below:

Category	2021	2022	2023
Net Punting	52nd	29th	1st
Passes Had Intercepted	40th	12th	1st
Red Zone Defense	123rd	98th	2nd
Scoring Defense	127th	31st	4th
Passing Yards Allowed	129th	104th	4th
Sacks Allowed	66th	27th	4th
Team Passing Eff. Def.	123rd	82nd	4th
4th Down Conv. % Def.	118th	26th	9th
Turnover Margin	108th	2nd	9th
Fumbles Recovered	76th	1st	11th
Turnovers Lost	99th	5th	13th
Tackles for Loss Allowed	116th	8th	16th
Total Defense	130th	67th	16th
Turnovers Gained	95th	9th	20th
Punt Returns	58th	1st	20th
Rushing Offense	50th	39th	27th
Completion Percentage	31st	41st	28th
Scoring Offense	102nd	31st	28th

DEFENDING BROOKS FIELD AT WALLACE WADE STADIUM

In non-conference regular season games held at Brooks Field at Wallace Wade Stadium, Duke is 19-2 (.905) in its last 10 seasons ... the Blue Devils' last out-of-conference regular season loss at home came against No. 15 Notre Dame in 2019 ... prior to that the last time Duke dropped a non-conference game at home was in 2015 in a contest with No. 23 Northwestern ... Duke is undefeated (7-0) at home over the last three seasons against out-of-conference foes.

FINDING THE END ZONE

The Blue Devils are 17-2 when scoring a touchdown on their opening possession since the start of the 2017 season.

MANNING PASSING ACADEMY

From June 22-25, quarterback **Riley Leonard** attended the Manning Passing Academy, which was held at Nicholls State University in Thibodaux, La. ... he was one of five ACC QBs in attendance and roomed with Drake Maye (UNC), Jordan Travis (FSU) and Devin Leary (Kentucky).

DUKE IN THE NATIONAL POLLS

After its top-10 win over No. 9 Clemson, Duke broke into the national poll for the first time since 2018 ... the Blue Devils are No. 17 in the Associated Press poll and No. 16 in the USA Today Coaches poll heading into Saturday's contest.

The No. 17 AP ranking is Duke's highest rank since Oct. 25, 1994 when it was No. 16 heading into a game with NC State.

HALFTIME ADJUSTMENTS

For the first time under head coach **Mike Elko**, Duke came back to win a game after trailing at halftime ... the Blue Devils were 0-3 heading into their game against No. 9 Clemson and were trailing at the break 7-6 but went on to outscore the Tigers 22-0 in the second half to secure the win.

Additionally, the Blue Devils are 4-0 this season and 12-0 overall under Elko when leading after the third quarter.

NON-CONFERENCE WINS

Since 2014, Duke holds a 28-7 (.800) regular season and 32-8 (.800) overall record against non-conference opponents ... in its last 25 non-conference games, Duke is 20-5 (.800) ... the only time during that stretch that Duke lost two non-conference games in the same season was 2019 (No. 2 Alabama and No. 15 Notre Dame).

ACADEMIC SUCCESS

Since 2012, Duke has produced a conference-best 163 All-ACC Academic selections ahead of Clemson (92), Virginia (77), Pittsburgh (76), Wake Forest (66), Virginia Tech (65), N.C. State (63), Syracuse (60), Boston College (52), Miami (49), Louisville (45), Georgia Tech (42), North Carolina (34) and Florida State (29) ... of note, Syracuse and Pittsburgh's totals do not include 2012, while Louisville's sum does not include 2012-13 ... Notre Dame is also not included on this list.

WINNING THE TURNOVER BATTLE

In 12 of Duke's 17 games under head coach **Mike Elko**, the Blue Devils have won the turnover battle ... the Blue Devils have finished 10-2 during that stretch.

2022	2023
Temple (W, 30-0)*	Clemson (W, 28-7)
Northwestern (W, 31-23)	Lafayette (W, 42-7)
North Carolina A&T (W, 49-20)	Northwestern (W, 38-14)*
Kansas (L, 27-35)*	Connecticut (W, 41-7)*
Virginia (W, 38-17)*	
North Carolina (L, 35-38)	
Miami (W, 45-21)	
UCF (W, 30-13)*	
*Indicates zero turnovers by D	uke

In 2023, Duke ranks tied for first in the ACC with a +1.25 turnover margin (three lost and eight gained) and tied for ninth nationally.

RANKED OPPONENTS

The Blue Devils are 29-146-6 all-time against nationally-ranked opponents (Associated Press poll) including ledgers of 11-61-4 versus top-10 foes after defeating No. 9 Clemson on Sept. 4. (Full list of results on page 117 of the 2023 Duke Football Media Guide)

TEAM NOTES

SCORING BY PERIODS

Since **Mike Elko** took the reins in 2022, Duke has registered points in every quarter in 11 of its 17 games ... additionally, Duke is outscoring its opponents in every quarter, except overtime.

Score By Periods (since 2022)

Team	1st	2nd	3rd	4th	OT	Total
Duke	127	180	107	162	0	535
Opponents	72	92	65	90	3	322

Additionally, the Blue Devils have yet to relinquish points during the third quarter this season and have only allowed 14 points in the second half alone (seven points to Northwestern and Connecticut).

STAYING CONSISTENT

Duke is ranked in the top-25 for the fourth straight week heading into Saturday's contest ... that marks the first time since 2014 in which the Blue Devils held a national ranking in four consecutive weeks since doing so from Oct. 26 - Nov. 16, 2014.

SCORING FIRST

Under head coach **Mike Elko**, Duke is 4-0 this season and 11-0 overall when scoring first ... in nine of those 11 games, the Blue Devils registered a touchdown to begin the scoring and seven were on the opening drive.

REACHING 40

The Blue Devils have scored 40-plus points under head coach **Mike Elko** on four occasions (twice in 2022 and twice in 2023) ... Duke is 4-0 in those games.

Additionally, the Blue Devils hold a winning record when scoring 20- and 30-plus points in a game ... Duke is currently riding a program-long 17-game streak in which it's scored 20-plus points.

	2023	Under Elko	
Scoring 20+ points	4-0	13-4	
Scoring 30+ points	3-0	11-1	_
Scoring 40+ points	2-0	4-0	

STRONG START

With Duke's 41-7 victory at Connecticut last Saturday, Duke head coach **Mike Elko** is 13-4 (.765) through the first 17 games of his tenure with the Blue Devils, marking the best 17-game start to a head coaching stint in school history.

Rank	Coach	Record	Years
1.	Mike Elko	13-4 (.765)	2022-pres.
2.	Bill Murray	11-5-1 (.676)	1951-52
	Eddie Cameron	11-5-1 (.676)	1942-43
4. 5.	Wallace Wade	10-5-2 (.647)	1931-32
5.	Fred Goldsmith	10-7 (.588)	1994-95
	Steve Spurrier	10-7 (.588)	1987-88

Additionally, Elko's record through 17 games is the best among current ACC coaches to open their respective tenures at their current institutions.

Rank	Coach	Record	First Year
1.	Mike Elko, Duke	13-4 (.765)	2022
<u>1.</u> 2.	Jeff Hafley, BC	10-7 (.588)	2020
	Dabo Swinney, Clemson	11-6 (.647)	2008
4.	Pat Narduzzi, Pitt	9-7 (.563)	2015
5.	Dave Doeren, NC State	7-10 (.412)	2013
6.	Dino Babers, Syracuse	6-11 (.353)	2016
	Mike Norvell, FSU	6-11 (.353)	2020
8.	Dave Clawson, WF	5-12 (.294)	2014
9.	Mack Brown, UNC	2-15 (.133)	1988

Coaches with fewer than 17 games:

1.	Brian Brohm, Louisville	4-0 (1.000)	2023
2.	Mario Christobal, Miami	9-7 (.563)	2022
3.	Brent Key, Georgia Tech	6-6 (.500)	2022
4.	Brent Pry, Virginia Tech	4-11 (.267)	2022
5.	Tony Elliott, Virginia	3-11 (.214)	2022

TOTAL SCORING

In the two previous years prior to head coach **Mike Elko** taking over at the helm, Duke ranked 91st and 102nd in scoring offense and 115th and 127th in scoring defense, respectively ... over the last two seasons, the Blue Devils have ranked in the top-35 in both categories.

Scoring Offense

Year	PPG	Rank	
2020*	24.8	91st	
2021*	22.8	102nd	
2022	32.8	31st	
2023	37.3	28th	

Scoring Defense

Year	PPG	Rank	
2020*	38.1	115th	
2021*	39.8	127th	
2022	22.1	31st	
2023	8.8	4th	

^{*}Prior to Mike Elko

FOUR CONSECUTIVE 20-PLUS POINT WINS

Duke has opened the 2023 season with four consecutive wins by 20-plus points, marking the first time in program history the Blue Devils have achieved that feat to begin a year ... the last time Duke strung together four consecutive 20-plus point wins was from Jan. 1, 1954-Oct. 8, 1955.

Score

Scoring Margin

30010	Judi ing margin
W, 28-7	+21
W, 42-7	+35
W, 38-14	+24
W, 41-7	+34
W, 34-7	+27
W, 33-7	+26
W, 21-0	+21
W, 47-7	+40
	W, 28-7 W, 42-7 W, 38-14 W, 41-7 W, 34-7 W, 33-7 W, 21-0

FOUR CONSECUTIVE BOWL WINS

By capturing the 2015 New Era Pinstripe Bowl, 2017 Quick Lane Bowl, 2018 Walk-On's Independence Bowl and 2022 Military Bowl, Duke enters 2023 holding the longest active bowl streak in the ACC at four wins ... Duke has been victorious in its last four bowl appearances after having won three bowl games in its history entering the 2015 season.

Mike Elko became just the second head coach in school history to lead his team to bowl eligibility in his first season (Fred Goldsmith, 1994).

Additionally, last season marked the first time ever that Duke, North Carolina, NC State and Wake Forest played in a bowl game in the same season.

FIRST-POSSESSION SCORING

Since 2022, Duke has scored on its first possession in 10 games, including eight for a touchdown ... as a defense, the Blue Devils have only allowed six opponents to score on their opening possession.

AN ANNIVERSARY TO LIVE UP TO

This season marks the 10th anniversary of Duke's 2013 team that claimed the Coastal Division Championship following a 10-4 overall record and 6-2 mark in conference play ... the **David Cutcliffe** coached Blue Devils finished 22nd in the *USA Today*/Coaches Poll, 23rd in the *Associated Press* Poll and 24th in the BCS final national rankings.

Duke started the season 2-0, before suffering back-toback losses to Georgia Tech and Pittsburgh ... the Blue Devils then finished the regular season undefeated, earning an appearance in the ACC title game against No. 1 Florida State and the Chick-fil-A Bowl against No. 20 Texas A&M.

The Blue Devils were led that season by three All-Americans in S **Jeremy Cash**, WR **Jamison Crowder**, and return specialist and S/CB **DeVon Edwards** ... in addition, Duke finished with 11 players earning All-ACC honors, including five first-team recipients.

FOUR IN A ROW

Duke's win over Connecticut marked its fourth in a row, matching the fifth-longest in-season winning streak for the Blue Devils since 1970.

Four+ game winning streaks (in-season) since 1970

	Year	Winning Streak
1.	2013	8
2.	1994	7
	1989	
4.	1988	5
<u>4.</u> 5.	1971	4
	1972	
	1974	
	2018	
	2023	

Duke and North Carolina are 4-0 in the same season for the first time since 1971.

MARGIN OF DEFEAT

There are currently three teams in the Associated Press Top-25 that have won each of their first four games by 21-plus points in No. 2 Michigan, No. 7 Washington, and No. 17 Duke.

The Blue Devils are the only one of the three that have a win over a ranked opponent.

WINNING STREAK

Duke is tied for the ninth longest current winning streak in college football.

	Team	Consecutive Games
<u>I.</u>	Georgia	21
2.	Fresno State	13
3.	Washington	11
4.	Florida State	10
5.	Georgia Fresno State Washington Florida State Air Force	9
	Penn State	9
	Marshall	8
8.	James Madison	7
9.	Duke	6
	Maryland	6

LONG DRIVES

Duke has put together 10 drives of eight-plus plays, including three of 10-plus plays.

GAMES WITH 5+ RECEPTIONS

GAMES WITH A RECEIVING TD

18 19

0 0 0 1

'18 '19 '20

0 0 0

1 0 2 2 1

0 0 0 5

GAMES WITH MULTIPLE RECEIVING TDS

GAMES WITH 100+ YARDS RECEIVING

GAMES WITH 50+ YARDS RUSHING

'18 119 120 '21 '22

GAMES WITH 100+ YARDS RUSHING

GAMES WITH A RUSHING TD

'18 119 120 121 '22

> 0 2 1 6

> 0 0 0 4

'18 '19

'18 '19

Player

Calhoun, J.

Moore, Jo.

Hagans, S.

Pancol, E.

Waters, J.

Player

Calhoun, J.

Moore, Jo.

Dalmolin, N.

Hagans, S.

Coleman, J.

Waters. J.

Player

Player

Calĥoun, J.

Hagans, S.

Moore, Jo.

Pancol, E.

Player

Leonard, R.

Waters, J.

Moore, Ja.

Coleman, J.

Moore, Jo.

Player

Leonard, R.

Moore, Jo.

Waters, J.

Plaver

Leonard, R.

Waters, J.

Moore, Ja.

Coleman, J.

Moore, Jo.

Calhoun, J.

Hagans, S.

Robertson, J.

MISCELLANEOUS OFFENSIVE STATS

1 0 0 0

0

2 4

0

0 0

'20 '21 122

1 2

'20

'21 '22

0

0

'21 '22

> 3 4

0 5

1

0 4 0

9 3

5 2 0

4

0

'21 '22

0

0

0 1

0

1

0 6 '23 Career

2

Career

Career

'23 Career

Career

11

8

5

6

14

5

4

2

0

0

2

0

0

0

'23

0 1

0

0

0

0

'23

2

0

0

1

123

3

4

2

0

'23 Career

Career

13

13

6

4

3

5

5

3

8 5 2

0 0

1

0 0

'21 '22

0

1

0 0

2 8

0 4

3 0 0

18 19 20

4 2



AVERAGE YARDS PER PLAY

Duke ranks fifth in the ACC this season with a 6.76 total offensive average per play mark ... in each of the Blue Devils' opening four contests, they have averaged 5.0plus yards per play, including a season-high 8.12 average gain per play mark against Northwestern.

Duke finished 2022 ranked second in the ACC in rushing touchdowns (31), third in rushing offense (184.15) and fourth in rushing yards (2,394).

The Blue Devils have continued that trend in 2023, ranking first in the ACC in rushing touchdowns (15), third in yards per rush (5.65) and fourth in rushing offense (200.50) and rushing yards (802).

WATERS LEADING THE RUSHING CHARGE

Graduate Jordan Waters leads the team with 39 rushes for 258 yards with seven touchdowns ... against Connecticut, the Fairmont, N.C., native tallied his fourthstraight game with a touchdown and his third consecutive contest with two rushing scores.

Waters' Multi-Touchdown Rushing Performance **TDs** Attempts **Yards** Northwestern (2022) 91 10 2 North Carolina (2022) 15 91 112 Lafayette (2023) 11 Northwestern (2023) 10 65 2 Connecticut (2023) 18

RUSHING SCORES

The 31 rushing scores last season set a program record and were anchored by a quartet of players in QB Riley Leonard (13), RB Jordan Waters (8), RB Jaquez Moore (5), and RB Jaylen Coleman (480) ... they formed the first foursome in Blue Devil history to compile four-plus rushing touchdowns in a single-season.

So far in 2023. Duke has compiled 15 rushing scores to rank tied for second nationally with Texas State ... Waters leads the charge with seven of those 15 to rank tied with North Carolina's Omarion Hampton for first in the ACC ... Duke joins Syracuse as the only two schools in the conference with two players with four-plus rushing scores on the year.

AVERAGING 200

Duke is one of four ACC schools averaging 200.00-plus rushing and passing yards, joining Louisville, Miami, and Syracuse.

WELL-ROUNDED QB

Junior QB Riley Leonard holds a Pro Football Focus offensive grade of 91.2, which ranks seventh nationally among QBs ... in addition, the Fairhope, Ala., native has a 83.3 passing and 88.9 run grade according to the organization ... his run grade ranks second nationally.

LEONARD HITTING 20

Throughout his Blue Devil tenure, QB Riley Leonard has completed 20-plus passes in seven games including a career-high 29 versus Wake Forest in 2022.

Additionally, Leonard has accounted for 68 plays of 20plus yards (61 passing and 7 rushing), including a 74-yard touchdown jaunt against North Carolina in 2022 that was the longest in program history by a QB.

LEONARD IN YEAR TWO AS QB1

Junior QB Riley Leonard concluded his first year as Duke's starter earning honorable mention All-ACC honors after completing 250-of-392 (.638) passes for 2,967 yards with 20 touchdowns and six interceptions in 13

Throughout his Blue Devil tenure, Leonard has seen action in 24 career games and has completed 354-of-553 (.640) pass attempts for 4,126 yards with 23 touchdowns and seven interceptions.

Additionally, the Fairhope, Ala., native's pass completion percentage currently ranks second in program lore, behind Sean Renfree's mark of .647 (898-1,389).

Against Connecticut, Leonard became the 11th guarterback in program history to pass for 4,000-plus yards in a career.

READING THE DEFENSE

Heading into the 2023 season, QB Riley Leonard ranked first in program lore for his career TD-to-INT ratio, which stood at 3.0-1 ... after Duke's opening four games this year, Leonard is one of eight QB nationally with zero INTs on 95-plus pass attempts and the only representative from the ACC.

LEONARD RUSHING TO PERFORM

During Duke's last outing against Connecticut, QB Rilev Leonard rushed for 30 yards on four attempts and has compiled 238 rushing yards on 29 carries with four scores so far this season ... he is currently 99 rushing yards away from matching Ace Parker for fourth all-time on Duke's career rushing chart by a quarterback.

Most Rushing Yards by a QB, Career

1.	Mike Dunn	1975-78	1,939
2.	Elmore Hackney	1935-37	1,359
3.	Daniel Jones	2016-18	1,323
4.	*Ace Parker	1934-36	1,209
5.	Riley Leonard	2021-pres.	1,110

*Moved to HB in 1936

Additionally, Leonard is second all-time on Duke's rushing touchdown chart by a QB with 23 ... he is eight away from tying Brandon Connette's program record of 31.

Most Rushing TDs by a QB, Career

	Brandon Connette	2010-13	31
2.	Riley Leonard	2021-pres.	23

VETERAN RECEIVING CORPS

Duke entered 2023 returning 98.70 percent of its receptions from the 2022 season and so far the Blue Devil receiving corps is out-gaining its opponents 896-573.

The Blue Devils are led by redshirt senior WR Jalon Calhoun and junior WR Jordan Moore, who are both averaging 12.3-plus yards per catch ... Calhoun is first on the team with 258 yards on 20 receptions, while Moore follows closely behind with 246 yards on 20 catches.

Of the eight Duke players who have caught two-plus receptions in 2023, all are upperclassmen.

SEASON POINTS

In just four games of 2023, Duke has compiled 149 points from 19 touchdowns, five field goals and one two-point conversion ... that mark ranks the Blue Devils fifth in the ACC, behind Syracuse (177), Miami (175), Florida State (173), and Louisville (172).

OFFENSIVE NOTES

OFFENSIVE LINE UNIT

One of Duke's most veteran groups this season is its offensive line ... led by team captain **Jacob Monk** and tackle **Graham Barton**, the Blue Devils entered the year ranked second nationally in games played and games started along the offensive line ... the Blue Devils trailed Florida State in both categories.

Additionally, Duke ranked fifth in the country in games started by the offensive line by players returning to the same team.

SACKS AND TACKLES FOR LOSS ALLOWED

Duke's offensive line finished 2022 ranked first in the ACC in tackles for loss allowed (3.92) and sacks allowed (1.31), while ranking eighth and 27th nationally in those categories, respectively.

Through four games of 2023, the Blue Devils rank tied for fourth in sacks allowed and tied for 16th in tackles for loss allowed nationally ... Duke has relinquished just two sacks on the year, while it's allowing 3.75 tackles for loss per outing.

TOTAL TOUCHDOWNS

Last fall, the Blue Devils registered 54 total touchdowns to rank fifth in the conference ... that total was the most since Duke set a program record with 60 in 2013.

Duke's 51 offensive touchdowns were also the most since 2013 when it recorded 54.

So far this season, the Blue Devils have posted 19 total touchdowns (15 rushing, three passing and one fumble recovery), to rank tied for 25th nationally and sixth in the ACC.

MONK'S VERSATILITY

Two-time team captain **Jacob Monk** has shown his versatility throughout his tenure as a Blue Devil ... the Clayton, N.C., native has played all three positions along the offensive line during collegiate career, including guard and center last season.

Monk has played 3,269 career snaps in 50 games (49 starts) and was named to the "Freaks List" for his power in the weight room by Bruce Feldman of *The Athletic* prior to the start of the season.

Monk's father, **Stanley**, rushed for 1,149 career yards with eight TDs in four seasons at Duke (1984-87).

COMPLETION PERCENTAGE

The Blue Devils rank third in the ACC with a completion percentage of .688 (75-of-109).

Individually, QB **Riley Leonard** also ranks third in the ACC with a .677 (67-of-99) pass completion percentage ... he sits behind Miami's Tyler Van Dyke (.748) and North Carolina's Drake Maye (.727).

FINDING SUCCESS AT WIDE RECEIVER

After transitioning to WR from QB during fall camp last year, **Jordan Moore** has quickly found success at his new position ... over the last two seasons, Moore has registered 80 receptions for 902 yards with seven scores ... he is 98 receiving yards away from becoming the 41st Blue Devil to achieve 1,000-career receiving yards in their career.

TURNOVERS LOST

The Blue Devils rank tied for second in the ACC and tied for 13th nationally in turnovers lost with just three on the year.

BACK-TO-BACK FOR CALHOUN

WR **Jalon Calhoun** became the first player to register 700 yards receiving in back-to-back seasons since **T.J. Rahming** did so in 2017 (795) and 2018 (811) ... the Greenville, S.C., native compiled 873 yards in 2022 and 718 in 2021.

CONVERTING WHEN IT'S NEEDED

Last fall, Duke ranked second in the ACC in fourth down conversations after converting on 14-of-25 (.560) fourth down chances.

In 2023, the Blue Devils rank fourth in the ACC in fourth down conversions after going 4-of-7 (.571) in their opening four games.

ROOKIE SEEING GAME ACTION

RB **Peyton Jones** has seen action in each of Duke's opening four games of 2023 and has registered 18 rushes for 65 yards for an average of 3.61 yards per carry.

Additionally, the Norfolk, Va., native recorded his first career rushing score against Northwestern, when he broke free for a 15-yard TD scamper in the fourth quarter.

PASSES HAD INTERCEPTED

Duke is the only school in the ACC that has yet to throw an interception on the year ... that mark ranks the Blue Devils tied for first nationally with eight other schools, including Notre Dame.

Leonard ranks tied with **Thaddeus Lewis** for eighth alltime in program history for most consecutive pass attempts without an interception

Rank	Name	Year/s	Pass Attempts
1.	Thaddeus Lewis	2007-08	206
2.	Daniel Jones	2016-17	202
3.	Thomas Sirk	2015	178
4.	Sean Renfree	2010	173
	Daniel Jones	2016	173
6.	Ben Bennett	1982-83	169
7.	Spence Fischer	1993	156
8	Thaddeus Lewis	2009	130
	Riley Leonard	2022-pres.	130

Additionally, Leonard ranks fourth in school lore for most consecutive pass attempts without an interception to start a season

Rank	Name	Year/s	Pass Attempts
1.	Ben Bennett	1983	126
2.	Anthony Boone	2014	125
3.	Thaddeus Lewis	2008	105
4.	Rilev Leonard	2023	99

2,000 & 3,000

Last season, the Blue Devils became just the fourth team in program lore to register 2,000 rushing (2,394) and 3,000 passing yards (3,010) in the same season (2013, 2015, and 2018).

Duke's 3,000 passing yards were the most since 2018 and marked the 12th time in program history a Blue Devil team achieved the mark -- 2022 (3,010), 2018 (3,199), 2015 (3,204), 2013 (3,474), 2012 (3,691), 2011 (3,266), 2010 (3,256), 2009 (3,660), 1989 (3,553), 1988 (3,868), 1987 (3,443), and 1982 (3,349).

LOST YARDAGE

The Blue Devils have only relinquished 34 rushing yards on the year, marking the second fewest in the ACC behind Miami's 33.

ONE LAST RIDE FOR NUMBER FIVE

After registering 20 receptions for 258 yards in his first four games of 2023, redshirt senior WR **Jalon Calhoun** ranks fourth all-time in career receptions (223) and sixth in receiving yards (2,618) ... additionally the Greenville, S.C., native has tallied 25 games with five-plus pass receptions, a mark that places him third in program lore.

Duke Career Pass Receptions

Rank	Player	Years	Rec
1.	Conner Vernon	2009-12	283
	Jamison Crowder	2011-14	283
3.	T.J. Rahming	2015-18	253
4.	Jalon Calhoun	2019-pres.	223

Over the last two years, 51 of Calhoun's 82 receptions (.622) produced a first down and 24 covered 20-plus yards with four TDs ... during Duke's last outing against Connecticut, five of Calhoun's six receptions went for a first down.

Calhoun's receptions (20) and receiving yards (258) this season rank eight and ninth in the ACC, while his receptions per game mark (5.00) and receiving yards per outing place him 10th in the conference.

CALHOUN'S CAREER

In his career, WR **Jaion Calhoun** has 47 games with two-plus receptions, including a career-high 11 catches against Wake Forest last season ... he has also registered six 100-yard receiving games to rank tied for seventh in program history with **Mark Militello**, **Doug Green**, and **Eron Riley**.

Career 100+ Yard Receiving Games

Opponent	Rec-Yards	Year
North Carolina A&T	8-105	2019
North Carolina	6-103	2021
Georgia Tech	5-103	2021
Northwestern	6-108	2022
Wake Forest	11-174	2022
Northwestern	5-112	2023

RUSHING, RECEIVING AND PASSING TDS

Since 1948, a total of 18 Duke players, including current Blue Devils **Jalon Calhoun** and **Jordan Moore**, amassed a rushing touchdown, receiving touchdown and touchdown pass in their respective careers.

Name	Years
Jalon Calhoun	2019-pres.
Jordan Moore	2021-pres.
Shaun Wilson	2014-17
Jamison Crowder	2011-14
Brandon Connette	2010-13
Clifford Harris	2005-08
D. Bryant	2000-01
Ben Erdeljac	1997-01
Scottie Montgomery	1996-99
Mike Grayson	1980-83
Ben Bennett	1980-83
Brad Evans	1970-71
Dennis Satyshur	1969-71
Billy Futrell	1961-63
George Dutrow	1956-58
Bob Pascal	1953-55
Buddy Bass	1954-56
Joe Self	1950-51

Nine of these players accomplished the feat in a single season: Bass (1954), Futrell (1963), Evans (1970), Bennett (1980), Montgomery (1999), Bryant (2000), Erdeljac (2000), Connette (2012) and Wilson (2017).



MISCELL	ANE	:0U	S DI	EFE	NSI	VE :	STATS
7+ TACKLES Player Lewis, J. Dillon, C. Stinson, J. Mausi, D. Jones, M. Carter, D. Johnson, B. Rivers, C. Blades Jr., A. Freeman, T. Morris Jr., N. Nelson, A. Pickett, Jo. *Includes two	118 0 0 - 0 - 0 - 0 - 0 - 0 - game	19 0 2 - 0 0 - 1 - 1 - s in 2	'20 3 0 0 0 2 0 - - 0 - 0	'21 0 2 2 3 0 0 0 0 0 0 0	'22 5 4 4 1 0 1 1 1 0 0 0 0	'23 1 0 1 1 0 1 1 0 0 1 1 0 0 0	Career 9 8 7 5 4* 2 2 2 1 1 1 1 1 1 1
10+ TACKLES Player Dillon, C. Freeman, T. Lewis, J. Mausi, D. Rivers, C. Stinson, J.	118 0 - 0	119 2 - 0	'20 0 0 0 0 0 0 0 0	'21 0 0 0 0 0 0	'22' 1 0 0 0 0 1	23 0 1 1 1 1 0	Career 3 1 1 1 1
GAMES WITH Player Oben, R.J. Carter, D. Dillon, C. Nelson, A. Johnson, B. Peebles, A. Smith, R. Franklin, J. Freeman, T. Hall, A. Johnson, K. Mausi, D. Pickett, Jo. Reese, M. Stinson, J.	1+ SA '18 - 0 0 - - 0 - - - - - -	CK 19 0 0 1 4 - - 0 - - -	'20 0 0 0 0 - 0 0 - 1 0 0 0	'21 5 4 3 1 0 2 0 0 0 1 0	'22 4 4 2 0 3 1 2 2 1 0 - 0 1	'23 1 0 0 0 1 1 1 0 0 0 0 0 0 0 0 0 0 0 0	Career 10 8 6 6 5 4 4 4 3 3 2 2 1 1 1 1 1 1 1 1 1 1 1 1 1 1 1 1
MULTIPLE SAM Player Dillon, C. Carter, D. Johnson, B. Nelson, A. Oben, R.J. Peebles, A.	CK GA 118 0 - - 0 -	MES 19 0 0 - 0 0	'20 0 0 - 0 0 0 0	'21 2 1 0 1 0 0	'22 1 1 2 0 1 0	'23 0 0 0 0 1	Career 3 2 2 1 1 1 1
GAMES WITH Player Jones, M. Blades Jr., A. Lewis, J. Johnson, B. Dillon, C. Mausi, D. Oben, R.J. Pickett, Jo. Rivers, C. Stinson, J. *Includes one	118 0 0 0 0 - 0 0 -	19 1 2 0 - 0 0 0 -	20 1 2 2 - 0 0 0 - 0 0 0 0 0 0 0 0 0 0 0 0 0	ON '21' 0 0 2 0 1 0 1 0 - 0	'22 0 0 0 2 0 0 0 0 1 1	'23 2 0 0 0 1 0 1 0 0	5* 4 4 2 1 1 1 1
GAMES WITH Player Carter, D. Oben, R.J. Dillon, C. Nelson, A. Smith, R. Johnson, B. Bergeron, C. Hall, A. Ham, C. Jones, M. Mausi, D. Peebles, A. Stinson, J.	A CAI '18 - 0 0 0	JSED '19 0 0 1 0 1 0	FUME '20 0 0 0 0 0 0 - - - 0 0 0 0 0 0 0 0 0 0	3 3 1 0 1 0 0 0 0 0 0 0 0 0 0 0 0 0 0 0	'22 3 2 2 1 1 2 1 0 1 0 0	'23 0 0 0 1 1 0 0 1 0 0 0 0 0 0 0 0 0 0 0	Career 6 5 3 3 3 2 1 1 1 1 1 1 1 1 1 1

GAMES WITH	A FU	MBLE	RECO	VERY	,		
Player	'18	'19	'20	'21	'22	'23	Career
Carter, D.	-	0	0	0	3	1	4
Johnson, B.	-	-	-	1	2	0	3
Stinson, J.	-	-	1	0	1	1	3
Franklin, J.	0	0	0	1	1	0	2
Lewis, J.	0	0	0	0	1	1	2
Anthony Jr., A.	-	-	-	-	1	0	1
Bergeron, C.	-	-	-	0	1	0	1
Dillón, C.	0	0	0	0	1	0	1
Jones, M.	0	0	0	0	0	0	1*
Moore, T.	-	-	-	-	1	0	1
Morris Jr., N.	-	-	-	0	0	1	1
Nelson, A.	0	0	0	0	1	0	1
*Includes one	game	in 20	17				

PASS DEFENSE EFFICIENCY & PASSING YARDS ALLOWED

Duke holds a 93.82 pass defense efficiency rating to rank first in the ACC and fourth nationally ... they trail Penn State (88.26), Notre Dame (91.37), and Marshall (92.95).

The Blue Devils are also only allowing 143.25 passing yards per outing, which place them second in the ACC and fourth in the country behind Penn State (138.00), Virginia Tech (138.50) and Northern Illinois (143.00).

SCORING DEFENSE & TOTAL DEFENSE

Duke ranks first in the ACC and tied for fourth nationally in scoring defense, allowing just 8.75 points per contest ... the Blue Devils have relinquished just 35 points on the year and only two rushing scores.

Additionally, the Blue Devils rank fifth in the ACC and 16th nationally in total defense, allowing just 276.25 yards per game.

STOUT DEFENSE

In four games of 2023, the Blue Devil defense has allowed only five scores in 10 offensive red zone possessions to rank tied for second nationally with Michigan and Texas.

Additionally, Duke shut out both Clemson and Lafayette in the second half, marking its third second-half shutout under head coach **Mike Elko** (Virginia Tech - November 12, 2022) ... in total, the Blue Devils have only allowed two touchdowns in the second half this season.

POINTS OFF TURNOVERS

Throughout Duke's 17 games under head coach **Mike Elko**, it has scored 115 points off of 34 opponent turnovers ... Duke scored an impressive 31 points off of eight Miami turnovers on Oct. 22, 2022.

RIVERS FRESHMAN ALL-AMERICA

Last year, CB **Chandler Rivers** earned honorable mention Freshman All-America honors from *College Football News* ... the Beaumont, Texas, product collected 52 tackles, 2.0 TFL, 0.5 sack, one INT, six PBUs, two QB pressures and one blocked kick during his rookie season.

In Year 2, Rivers leads the team with 25 tackles on the year ... he also has 0.5 TFL and one PBU to his credit.

HOLDING OPPONENTS TO UNDER 300

Under head coach **Mike Elko**, the Blue Devil defensive unit has held six opponents to under 300 yards of total offense, including each of their last three opponents.

NOTRE DAME CONNECTION

DT **Ja'Mion Franklin** spent the 2018, 2019 and 2020 seasons on the roster at the University of Notre Dame ... in 13 career games with the Fighting Irish, he registered four tackles.

SECONDARY ADDS VETERAN DEPTH

The Blue Devils picked up three graduate students during the offseason in S **Jeremiah Lewis** (Northwestern) and CBs **Al Blades Jr.** (Miami) and **Myles Jones** (Texas A&M).

Of Duke's projected starters in the secondary, five have started at least 18 games and own at least 1,400 career snaps played:

Player (Position)	Career Snaps	GP/GS
Al Blades Jr.	2,217	52/18
Joshua Pickett	973	28/9
Brandon Johnson	1,466	29/18
Jeremiah Lewis	1,890*	53/24
Terry Moore	367	12/1
Jaylen Stinson	2,140	40/22
Chandler Rivers	925	17/10
Myles Jones	2,259	52/22
*indicates Duke snaps on	ly	

DEFENSIVE PRESENCE

In 2022, Duke became the seventh team in program history to hold its opponents to less than 15 rushing scores in a single-season after allowing just 10 ... since 1970, there had only been five Duke teams that held its opponents to less than 15 rushing scores in a single-season.

Duke Single-Season Rushing TDs Allowed Since 1970

Kank	year	Number	
1.	2022	10	
2.	1971	11	
3.	1972	12	
	1985	12	
5	1973	1//	

Additionally last season, the Blue Devils held five opponents to 21 points or less, easily surpassing the 2021 total of one ... Duke yielded more than 35 points just two times against Kansas (35) and North Carolina (38).

So far in 2023, Duke has held all four of its opponents to under 20 points, including three to under 10 points ... the Blue Devils have also only allowed two rushing scores on the year to rank tied for ninth nationally and tied for first in the ACC with Wake Forest.

LINEBACKERS STEPPING UP

In each of Duke's opening four games of 2023, the linebackers unit has led the way in terms of tackles ... against No. 9 Clemson, redshirt sophomore **Tre Freeman** tied for the team-lead with 11 tackles, while senior **Dorian Mausi** compiled a team-high six and 11 tackles against Lafayette and Northwestern, respectively ... in Duke's most recent outing against Connecticut, redshirt sophomore Nick Morris Jr. led the way with a career-best eight tackles.

Freeman and Mausi rank third on the team with 21 tackles on the year, followed by Morris Jr. with 19.

LIMITING LONG PLAYS

The longest pass play Duke has allowed this year is 24 yards, occurring in the Blue Devils' last outing against Connecticut.

DEFENSIVE NOTES

FUMBLE RECOVERIES

Duke led the nation with 16 fumble recoveries in 2022 with 12 different Blue Devils accounting for those recoveries.

In 2023, the Blue Devils have four fumble recoveries in their opening four games, which ranks tied for first in the ACC ... Duke's fumble recoveries by **DeWayne Carter**, **Jeremiah Lewis**, **Nick Morris Jr.**, and **Jaylen Stinson** ranks tied for 11th nationally.

THE SACK GAME

Redshirt senior DT **DeWayne Carter** and junior N **Brandon Johnson** led the team in 2022 with 5.5 sacks, followed by redshirt senior DE **R.J. Oben** with 4.5.

In 2023, Duke has eight sacks by six different Blue Devils ... Aaron Hall, Aeneas Peebles and R.J. Oben lead the team with 1.5 sacks on the year ... after registering 0.5 sack against Connecticut, Oben now has 11.0 sacks in his Blue Devil tenure and is 0.5 shy of tying Dan Yellott, Scott Youmans, Travis Pearson and Shaka Heyward for 14th all-time on Duke's career chart.

STAND YOUR GROUND

Duke has four players with 21-plus tackles on the year in **Chandler Rivers** (25), **Jaylen Stinson** (24), **Tre Freeman** (21) and **Dorian Mausi** (21) ... the Blue Devils are the only school in the ACC with at least four players with 21-plus tackles on the year.

TACKLES FOR LOSS

Duke recorded 70.0 TFL last season to just 51.0 for its opponents ... leading the way for the Blue Devils was redshirt senior DT **DeWayne Carter** with 11.0 ... additionally, five other Duke players garnered 5.0 TFLs last fall in **Darius Joiner** (8.0), **Brandon Johnson** (7.5), **R.J. Oben** (6.5), **Shaka Heyward** (6.0), and **Cam Dillion** (5.0) ... Duke returned four of those six players in 2023.

In four games this season, Duke has compiled 25.0 TFL to 15.0 for its opponents ... Johnson and **Aeneas Pee-bles** lead the team with 4.5 and 3.5 TFL on the year, respectively.

Under head coach **Mike Elko**, the Blue Devils have recorded 12 games with 5.0+ TFLs, including in all four games of 2023.

LIMIT THE SCORING

The year prior to **Mike Elko** taking over, the Blue Devils finished last in the ACC and 127th nationally in scoring defense (39.8) ... last fall, Duke ranked fifth in the ACC and 31st nationally in scoring defense, limiting its opponents to just 22.1 points per game.

After allowing just 35 points through its opening four games, Duke ranks tied for fourth nationally and first in the ACC in scoring defense, allowing just 8.75 points per game.

TURNOVER MARGIN

After finishing the 2021 season last in the ACC in turnover margin, the Blue Devils ranked 2022 second nationally in the category with +1.23 turnovers per game ... they trailed Southern California (+1.57).

So far in 2023, the Blue Devils rank tied for first in the ACC and ninth nationally with a +1.25 turnover margin.

BREAKIN' UP

Duke's defensive back unit compiled 59 PBUs in 2022 to rank fourth in the ACC, trailing only Clemson (70), Pittsburgh (67), and Wake Forest (63) ... the Blue Devils were one of two schools in the conference with five players with six-plus PBUs on the year.

In Duke's opening four games, it has registered 20 PBUs to rank tied for third in the ACC with North Carolina ... the Blue Devils trail Clemson and Florida State who both hold a mark of 22 ... additionally, the Blue Devils are one of three ACC schools with five players with two-plus PBUs on the year, joining Clemson and North Carolina.

CARTER BACK FOR MORE

Redshirt senior DT **DeWayne Carter** became the first three-time team captain in program history during the spring ... in 43 career games (30 starts), he has compiled 98 tackles, 22.0 TFL, 11.0 sacks, seven caused fumbles, four fumble recoveries, 11 QB pressures and nine PBUs.

Last fall, Carter finished tied for first in the ACC and tied for third nationally in fumble recoveries (3), while his forced fumbles total (3) was tied for fourth in the league and tied for 13th nationally.

During Duke's last outing against Connecticut, the Pickerington, Ohio, native registered one fumble recovery for a touchdown, marking the second scoop-and-score of his career (North Carolina A&T, 2022) ... he now is one fumble recovery shy of eighth all-time on Duke's career chart ... additionally, he sits tied for fourth in program history in career caused fumbles and is just 0.5 sacks shy of becoming the 18th Duke player with 11.5 career sacks ... Carter's seven career forced fumbles rank tied with **Bob Grupp** and **Matt Daniels** for fourth all-time on Duke's career chart.

Carter's fumble recoveries for TDs

Yardage	Team	Year	
35 yards	North Carolina A&T	2022	
29 yards	Connecticut	2023	

TURNOVERS GAINED AND LOST

Duke had six offensive interceptions and four fumbles lost compared to its 26 turnovers gained a year ago ... the turnovers gained ranked the Blue Devils' tied for ninth in the country and second in the ACC behind Louisville (30).

In 2023, Duke ranks tied for second in the ACC and 20th nationally in turnovers gained with four fumble recoveries and four interceptions on the year ... the Blue Devils have only lost three fumbles with those turnovers coming in their opening two games.

DEFENSIVE LINE STARTERS RETURN

Of the five positional groups not to lose a starter, the Blue Devil defensive line is the only unit on the defensive side of the ball ... the returning starters are listed below:

Name	Career Snaps	GP/GS
DE Vincent Anthony Jr.	573	17/16
DT Ja'Mion Franklin*	914	42/17
DT DeWayne Carter	2,129	43/30
DE R.J. Oben	1,281	42/27
alat 11 1 D 1		

*indicates Duke snaps only

LOOKING FOR INTERCEPTIONS

After recording 10 interceptions a year ago, Duke is continuing that trend in 2023 ... the Blue Devils have four already on the year, led by a team-high two from **Myles Jones** in back-to-back games against Lafayette and Northwestern ... senior LB **Dorian Mausi** and junior CB **Joshua Pickett** hold Duke's other two picks on the season.

In 22 of the last 25 years, Duke has secured at least eight interceptions, including a high of 18 during the 2013 season.

FRANKLIN OFF THE FOOTBALL FIELD

Graduate student DT **Ja'Mion Franklin** has been involved in many organizations throughout his Blue Devil tenure ... he graduated from Duke in May with a bachelor's degree in visual studies and a certificate in policy journalism and media studies ... the is a two-time ACC Academic Honor Roll recipient and NFF Hampshire Honor Society member currently holds a 3.30 grade point average.

Away from the classroom, the 6-2, 309-pound defensive tackle has been giving back to his local communities for years ... as a part of Duke's Student-Athlete Development program, Franklin meets with local second through fifth graders from a variety of different Durham Public Schools to help them meet reading initiative goals throughout the year ... in addition, Franklin has assisted with the Durham Rescue Mission and Urban Ministries of Durham, sorting through inventory to help the faith-based, non-profit organization provide food, support and shelter to those in need ... Franklin has also worked closely with the Be the Match organization, collecting names of individuals willing to be added to the donor registry for bone marrow or cord blood transplant surgery

Earlier this month, the Ridgely, Md., native was named to the 2023 Allstate American Football Coach Association (AFCA) Good Works Team® to become the 14th Duke player to earn the prestigious honor and 10th in the last 11 years joining DeWayne Carter (2022), Rakavius Chambers (2020), Koby Quansah (2019), Johnathan Lloyd (2018), Gabe Brander (2017), DeVon Edwards (2016), Kelby Brown (2015), Laken Tomlinson (2014), Dave Harding (2013), Sean Renfree (2012), Bryan Morgan (2010), Re'quan Boyette (2008) and Zaid Abdul-Aleem (1994).

TOP IN THE NATION

Graduate **Myles Jones** has made an immediate impact on his new team ... the cornerback has six tackles, 0.5 TFL, two PBUs and two interceptions to his Blue Devil ledger.

The Magnolia, Texas, native holds a *Pro Football Focus* grade of 88.8, which ranks first nationally among cornerbacks ... his 89.7 percent coverage grade is also first in the country.

FOURTH DOWN & RED ZONE DEFENSE

The Blue Devils have held their opening four opponents to just 2-of-9 (.222) on fourth down conversions, and 5-of-10 (.500) in the red zone, marks that rank them ninth and tied for second nationally, respectively.

SPECIAL TEAMS NOTES

MISCELLA	NEO	US S	SPEC	IAL	TEA	MS S	STATS
FIELD GOALS Player Ham, C. Pelino, T.	0F 40 '18 - -	0+ YA 19 0 -	**RDS	'21 3 -	'22 1 2	'23 0 3	Career 7 5
FIELD GOALS Player Ham, C. Pelino, T.	0F 50 '18 - -	0+ YA 19 0 -	RDS '20 0 -	'21 1 -	'22 0 0	'23 0 1	Career 1
GAMES WITH Player Ham, C. Pelino, T.	3+ PA '18 - -	1 TS 1 19 0 -	'20 6 -	'21 6 -	'22 6 5	'23 0 4	Career 18 9
PUNTS OF 50 Player Wilson, P.	+ YAR '18 -	DS 119 0	'20 12	'21 17	'22 11	'23	Career 46
PUNTS OF 70- Player Wilson, P.	+ YAR '18 -	DS '19 0	'20 1	'21 0	'22 0	'23	Career 2
PUNTS DOWN Player Wilson, P.	ED IN: '18 -	19 0	THE 2 '20 21	0 '21 22	'22 15	'23 4	Career 62
GAMES WITH Player Fisher-Smith, I. Williams, W. Blades Jr., A. Lewis, J. Nelson, A. Rivers, C. Smith, R.	A BLO 18 - 0 0 0	19 - 1 0 0 -	PUN' '20 2 - 0 0 0 - 0	T/KIC '21 1 - 0 0 1 - 0	K '22 0 0 0 1 0 1	'23 0 2 0 0 0 0 0	Career 3 2 1 1 1 1 1 1 1 1
GAMES WITH Player Stinson, J.	A KIC '18 -	KOFF '19 –	RETU '20 0	RN F (21	OR TD '22 0	'23 0	Career 2
GAMES WITH Player Hagans, S.	A PUN '18 -	IT RE '19 –	TURN '20 -	FOR '21 -	TD '22	'23 0	Career

PELINO ON PLACEMENT KICKS

Sophomore **Todd Pelino** has taken over kicking duties for field goals and extra points in 2023.

He started the final six games of 2022, totaling 47 points on 8-of-9 (.888) FGs and 23-of-23 (1.000) PATs ... Pelino registered a season-long 48-yard FG against UCF in the 2022 Military Bowl and added a career-high three FGs against the Knights.

So far this season, Pelino has gone 5-of-7 on FGs and has converted all 19 of his PAT attempts ... the Cornelius, N.C., native is now a perfect 42-of-42 on PATs during his Blue Devil tenure and moves into 11th all-time in most consecutive PATs made ... additionally he ranks fifth in the ACC this season in PATs made and sixth in FGs.

NET PUNTING

Duke ranks first nationally with a 48.40 net punting average per game.

DUKE'S KOR ROLE

Duke has seen two new faces collecting kickoff this season in **Terry Moore** and **Jontavis Robertson** ... Moore leads the team with two returns for 38 yards, including a team-long 22 yard return, while Robertson has one return for two yards.

PUNT RETURN AVERAGE

The Blue Devils are coming off a season in which they led the country in punt return average with a mark of 19.92 ... the punt return unit was comprised of redshirt senior **Jalon Calhoun** (nine returns for 113 yards) and redshirt sophomore **Sahmir Hagans** (four returns for 146 yards with one score) ... both are back in 2023.

After Duke's opening four games of 2023, the Blue Devils rank third in the ACC and 20th nationally with a 14.57 punt return average from seven returns for 102 yards.

RETURNS FOR TOUCHDOWNS

Over the last 10 seasons, the Blue Devils have had 17 returns for a TD ... last season, redshirt sophomore **Sahmir Hagans** broke free for an 81-yard punt return for a TD at Georgia Tech, marking the eighth longest punt return in program history.

Year	Name	Туре
2022	Sahmir Hagans	Punt Return (1)
2021	Jaylen Stinson	Kickoff Return (2)
2020		
2019	Damond Philyaw-Johnson	Kickoff Return (2)
2018		
2017		
2016	Shaun Wilson	Kickoff Return (1)
2015	DeVon Edwards	Kickoff Return (3)
	Shaun Wilson	Kickoff Return (1)
2014	DeVon Edwards	Kickoff Return (1)
	Jamison Crowder	Punt Return (2)
2013	DeVon Edwards	Kickoff Return (2)
	Jamison Crowder	Punt Return (2)

CALHOUN BACK FOR PUNTS

For the second consecutive season, redshirt senior **Jalon Calhoun** is Duke's top option at punt returns ... Calhoun finished last year with a team-high nine punt returns for 113 yards (12.6), including a season-high two returns for 41 yards against North Carolina A&T.

Calhoun has seven punt returns for 102 yards so far in 2023 for an average of 14.57 yards per return which ranked fifth in the ACC ... his punt return yardage places him fourth in the conference.

PUNTING EXPERIENCE

Redshirt junior **Porter Wilson** has been Duke's starting punter for the last four seasons ... he has punted 170 times for 7,521 yards (45.30) with 63 boots downed inside the opponent 20-yard line against nine touchbacks in 40 career games ... he has 46 punts of 50-plus yards and registered a career-long 70-yard punt on two occasions against Georgia Tech in 2020 and Clemson in 2023.

He currently ranks first on Duke's all-time career chart for punting average, 10th in punting yards, and 11th in punts ... against Clemson he became the 11th player in program history to reach 7,000-plus career punting yards after compiling 268 yards on five boots.

In the ACC this season, Wilson ranks seventh in punting yards (529) and 10th in number of punts (10).

LIMITING PUNT RETURNS

The Blue Devils held opponents to just 74 punt return yards last season ... an average of just 5.69 yards per return ... the longest return Duke allowed was a 16-yarder against Kansas ... Duke's opponent yards per return ranked 37th nationally, and ranked fifth in the ACC behind Virginia Tech (2.91), Miami (3.80), Pittsburgh (4.83) and Louisville (5.52).

In Duke's opening four games, the Blue Devils have only relinquished 25 yards on six returns ... that mark ranks them fifth in the ACC.

BLOCK PARTY

Duke has seven players on its roster that have blocked a kick during their collegiate career.

Name	Year	Type	Opp.
Al Baldes Jr.*	2019	Punt	Louisville
Isaiah Fisher-Smith	2020	Punt	NC State
	2020	Punt	Charlotte
	2021	Punt	Louisville
Jeremiah Lewis*	2022	Kick	Southern III.
Anthony Nelson*	2021	Punt	Princeton
Chandler Rivers	2022	Punt	Pittsburgh
Ryan Smith	2022	Punt	Virginia
Wesley Williams	2023	Kick	Clemson (2)
*Indicator at provious	institution		

*Indicates at previous institution

Wesley Williams recorded two blocked kicks against Clemson to become the first Duke player to block a kick since November 3, 2018 when **Joe Giles-Harris** achieved the feat against Miami.

NEW FACE AT LONG SNAPPER

Junior **Curtis Cooper** has taken the reigns of Duke's long snapping duties for the 2023 season.

WILSON TO HOLD

Along with his punting responsibilities, **Porter Wilson** is also Duke's starting holder on placement kicks ... the Blue Devils had to replace five-year starting holder **Jackson Hubbard** during the offseason due to graduation

HAM AT KICKOFF

Graduate student kicker **Charlie Ham** serves as Duke's kickoff specialist ... throughout his four-year tenure, Ham has kicked off 164 times for 9,795 yards (59.72) with 81 touchbacks against three boots out of bounds.

So far this season, Ham has registered 16 kickoffs for 1,013 yards (63.31) with seven touchbacks.

Additionally, Ham is the Blue Devils' backup kicker, totaling 199 points on 36-of-50 (.720) FGs and 91-of-93 (.978) PATs during his Duke career ... he sits just one point shy from becoming the sixth player in Duke lore to amass 200-plus points.

ALL-PURPOSE YARDS

In seven of the last 10 seasons, Duke has had a player register 1,000-plus all-purpose yards in a single-season ... last fall, redshirt senior WR **Jalon Calhoun** registered 1,012 all-purpose yards from 873 receiving, 113 punt and 26 kick return yards ... he's doing much of the same in 2023, as he leads the team with 360 all-purpose yards (258 receiving and 102 punt return) in Duke's opening four games.

Duke Players with 1,000+ All-Purpose Yards since 2013 Year Name AP Yards

2022	Jalon Calhoun	1,012 (873 rec.,	113 PR, 2	6 Kor	?)
2021	Mataeo Durant	1,497 (1,241 rus	h, 256 re	c.)	
2020						
2019						
2018	Deon Jackson	1,602 (847 rush	, 253 rec.,	502 K	0R)
	T.J. Rahming	1,039 (82 rush,	811 rec.,1	46 PR)
2017	Shaun Wilson	1,697 (818 rush, 2	63 rec., 7 PF	R, 609 I	(OR)
2016	Shaun Wilson	1,620 (623 rush, 7	76 rec., -3 PI	R, 924 I	(OR)
2015						
2014	Jamison Crowder	1,359 (9 rush, 1,04	4 rec., 280	PR, 26 I	(0R)
2013	Jamison Crowder	1832 (71 ruch	1 360 rac	401	PR)





ACC INFORMATION

ACC Stand	dings (a	as of 9/24/2023)	
School	J • •	ACC	Overall
Florida Sta	ite	2-0	4-0
Louisville		2-0	4-0
Duke		1-0	4-0
North Card	olina	1-0	4-0
NC State		1-0	3-1
Georgia Te	ch	1-1	2-2
Miami		0-0	4-0
Syracuse		0-0	4-0
Virginia Te	ch	0-0	1-3
Wake Fore	st	0-1	3-1
Pittsburgh		0-1	1-3
Virginia		0-1	0-4
Clemson		0-2	2-2
Boston Co	llege	0-2	1-3
ACC Sched	dule (Se	ept. 22-23)	
Day		Matchup	Time
Friday	Loui	sville at NC State*	7 p.m.
Saturday	Clen	nson at Syracuse*	Noon
Saturday	Virginia	a at Boston College*	2 p.m.
Saturday	Bowling	Green at Georgia Tech	3:30 p.m.
Saturday	Not	re Dame at Duke	7:30 p.m.
Saturday	Pittsbu	rgh at Virginia Tech*	8 p.m.

#DUKEINTHENFL

Since 2013, Duke has had nine players drafted, including a pair of NFL Draft first round picks in **Laken Tomlinson** (2014) and **Daniel Jones** (2019).

10 former Blue Devils have won the Super Bowl with their respective team ... Duke's most recent winner was **Noah Gray**, who won Super Bowl LVII with the Kansas City Chiefs in 2023.

#DukeInTheNFL

Duke currently has 13 former Blue Devils on NFL rosters. A closer look:

- Josh Blackwell, Chicago Bears, CB
- Jake Bobo, Seattle Seahawks, WR
- Michael Carter II, New York Jets, CB
- Jamison Crowder, Washington Commanders WR
- Victor Dimukeje, Arizona Cardinals, OLB
- Joe Giles-Harris, New England Patriots, LB*
- Noah Gray, Kansas City Chiefs, TE
- Thomas Hennessy, New York Jets, LS
- Shaka Heyward, Cincinnati Bengals, LB*
- Daniel Jones, New York Giants, QB
- Lucas Patrick, Chicago Bears, OC
- Chris Rumph II, Los Angeles Chargers, OLB
- Laken Tomlinson, New York Jets, OG
- *Indicates practice player



>> TE **Noah Gray** is in his third year with the Kansas City Chiefs and in 2023 has recorded seven receptions for 78 yards.



BLUE DEVILS BY THE NUMBERS

- 2 Number of sacks Duke's offensive line has allowed this season, a mark that ranks tied for fourth nationally and first in the ACC
- 2 Head coach **Mike Elko** is in his second year at the helm after helping Duke to a 9-4 record during his first season which earned him ACC Coach of the Year honors
- **8.75** Points per game Duke is allowing, which ranks tied for fourth nationally and first in the ACC
- **223 -** Career catches for WR **Jaion Calhoun**, who is fourth all-time in Duke history after registering six against UConn during Duke's last game
- 93.82 Duke's pass defense efficiency mark, which ranks fourth in the country and first in the ACC
- **98.8** percentage of total yards Duke returned from the 2022 season (5,404 total yards and returned 5,340) Duke also has 99.0 percent of its rushing yards and 98.7 percent of its receiving yards back from a year ago
- **3,269** Total career snaps played by OL **Jacob Monk**, marking the most among active Blue Devils



S

K

S

QB

Riley Leonard

2023 ROSTER Wt. Ht. Yr. Hometown/High School Pos. No. Name Pos. No. Name Marquise Collins 5-9 RB 195 Bryan, Texas/College Station Quentin Ajiero CB Fr. 14 5-10 178 25 DE **Chandler Rivers** CB So. Beaumont, Texas/Beaumont United Desmond Aladuge 6-4 194 Magnolia, Texas/Magnolia West/Texas A&M TE Myles Jones CB Gr. 16 Cade Anders Jontavis Robertson WR 5-11 190 Sr. Gray, Ga./Jones County 51 David Anderson DT 5-10 R-So. Sahmir Hagans WR 185 Philadelphia, Pa./Saint Joseph's Prep 41 Grissim Anderson RB Javlen Stinson S 5-8 177 Sr. Opelika, Ala./Opelika Dawson Andrew 0B New York, N.Y./Cardinal Haves 19 Vincent Anthony Jr. DE Henry Belin IV 6-3 210 R-Fr. **Brandon Johnson** N 5-10 180 Newton, N.C./Newton-Conover 23 Edwin Barnes III WR Jr. Cameron Bergeron N 6-0 189 Albany, Ga./Westover **Graham Barton** 0L Jr. Miami, Fla./Ransom Everglades Nick Lampert WR 6-0 181 Jr. 19 Travis Bates RB 5-11 QB WR 191 Greenville, S.C./Southside Henry Belin IV Jalon Calhoun R-Sr. 3 Ridgely, Md./North Caroline/Notre Dame Ja'Mion Franklin DT 6-2 309 R-Sr. **Brock Benton** DT Virginia Beach, Va./Bayside Leon Griffin III 5-11 188 Cameron Bergeron N S Fr. Eli Pancol WR 6-3 205 Gr. Pendleton, Ind./Pendleton Heights Al Blades Jr. CB Al Blades Jr. CB 6-1 195 Gr. Fort Lauderdale, Fla./University School/Miami Tony Boggs DT Vance Bolyard 6-0 219 Fairmont, N.C./Fairmont **Jordan Waters** RB Gr. TE Detroit, Mich./Univ. of Detroit Jesuit HS 8 **Dorian Mausi** LB 6-2 233 18 Malik Bowen-Sims WR Sr. Sykesville, Md./Loyola Blakefield Jordan Moore WR 6-0 195 Jr. 17 Quran Boyd WR 5-10 201 Live Oak, Fla./Suwannee Jaquez Moore RB Jr. 14 Sean Brown WR La Prairie, Quebec, Canada/McCallie [Tenn.] Kenzy Paul S 6-0 200 R-Fr. 28 Clayton Burton LB S 6-0 Leesburg, Ga./Lee County WR 10 James Hopson II 190 Sr. Jalon Calhoun 5-10 Norfolk, Va./Maury 90 10 **Peyton Jones** RB 201 Fr. **DeWayne Carter** DT 5-11 Greensboro, N.C./Page 22 RB 11 Isaiah Fisher-Smith 203 Sr. Jaylen Coleman S Mehki Wall WR 5-9 Greensboro, N.C./Dudley RB 11 173 R-Fr. 0 Marquise Collins 12 Tre Freeman LB 6-0 231 R-So. Durham, N.C./Northern 89 **Apollos Cook** WR LS 12 **Grayson Loftis** 0B 6-3 205 Fr. Gaffney, S.C./Gaffney 57 **Curtis Cooper** 13 QB 212 Fairhope, Ala./Fairhope 0L Riley Leonard 6-4 Jr. Matt Craycraft 13 Jaden Watkins CB 6-0 189 R-Fr. Asheville, N.C./Asheville School Nicky Dalmolin TE 48 K/P 14 Quentin Ajiero CB 5-10 179 Fr. Acworth, Ga./North Cobb Ryan Deyansky 14 Sean Brown WR 5-8 160 Fr. Winston-Salem, N.C./East Forsyth 35 Cam Dillon LB N 15 Placide Djungu-Sungu Arlington, Texas/James Martin 15 Placide Djungu-Sungu N 6-1 194 R-So 6-5 Casey Donahue LS 235 Apex, N.C./Cardinal Gibbons 58 15 Jake Taylor TE R-Fr. Caleb Dorris 16 **Cade Anders** 6-2 227 R-Fr. Tifton, Ga./Tift County/Army Prep (USMAPS) 66 0L TE **Aeneas Peebles** DT 286 Raleigh, N.C./Knightdale 88 Vincent Drolet TE 16 6-1 Sr. 17 **Quran Bovd** WR 5-10 189 Fr. Virginia Beach, Va./Kempsville 70 Scott Elliott 0L Gaithersburg, Md./Quince Orchard 0L 17 Kendall Johnson LB 6-3 205 Fr. 67 Matt Eylander Mount Juliet, Tenn./Mount Juliet Senior Memorable Factor LB 18 Malik Bowen-Sims WR 6-2 198 Sr. 38 18 Jeremiah Hasley LB 6-3 239 R-Fr. Gibsonia, Pa./Pine-Richland Cole Finney TE S DT 19 Vincent Anthony Jr. DE 6-6 246 So. Durham, N.C./Jordan Isaiah Fisher-Smith RB 5-11 Tampa, Fla./Berkeley Prep 19 Travis Bates 199 R-Fr. Ja'Mion Franklin 20 **DaShawn Stone** 187 Asheville, N.C./A.C. Reynolds LB 6-3 Fr. Tre Freeman QB 206 Columbia, S.C./Ridge View S 20 **Donald Tomlin** 6-2 Fr. 6 Leon Griffin III Khilan Walker CB 5-9 168 Nesbit, Miss./Lewisburg WR 21 Sr. Sahmir Hagans 22 6-1 204 Matthews, N.C./Porter Ridge DT Jaylen Coleman RB Gr. 96 Aaron Hall 22 CB 186 Harlem, N.Y./Blair Academy 44 Moussa Kane 6-1 Fr. Charlie Ham Sr. 23 Edwin Barnes III WR 6-1 190 Charlotte, N.C./Covenant Day School 31 River Hanson 196 Washington, N.C./Washington HS 18 LB Terry Moore S 6-1 So. Jeremiah Hasley 24 Kimari Robinson CB 5-10 178 Miramar, Fla./St. Thomas Aguinas School 47 Joe Heffernan LB Fr. 25 **Desmond Aladuge** DE 6-4 252 Fr. Milford, Del./Milford Senior 27 **Brandon Hersh** CB 0L 26 Joshua Pickett CB 6-0 191 Jr. Demorest, Ga./Habersham Central 69 Ben Hoitink Montgomery, Ala./Montgomery Academy 194 10 James Hopson II S 26 William Robertson WR 6-1 Sr. Short Hills, N.J./Seton Hall Prep 0L 186 Jake Hornibrook 27 Brandon Hersh CB 6-1 Sr. 73 27 LB 6-0 211 Hudson, Mass./Cheshire Academy 84 Trevor Horton WR Jack Yates So. 225 Lake Forest, III./Lake Forest/Grinnell Ethan Hubbard 0L 28 Clayton Burton LB 6-3 Gr. 29 Todd Pelino 6-2 190 Cornelius, N.C./Cannon School **Brandon Johnson** N So. K LB 30 Carter Wyatt LB 6-1 233 R-Fr. Shallotte, N.C./West Brunswick Kendall Johnson Atlanta, Ga./Woodward Academy 31 River Hanson 6-1 202 Fr. Myles Jones CB S 5-11 199 Dallas, Texas/Highland Park **Peyton Jones** RB George Wright So. 33 **Dawson Andrew** S 5-11 189 So. Buford, Ga./Buford 83 Spencer Jones WR Luke Mergott LB 6-3 224 Fr. Berlin, Md./Stephen Decatur 22 Moussa Kane CB LB 6-2 234 Findlay, Ohio/Findlay/Columbia 45 Sean Kelly DE 35 Cam Dillon Gr. LB 6-3 231 R-So. Fairfield, Conn./Westlake [Texas] WR 36 Nick Morris Jr. 4 Nick Lampert

London, England/Westminster School

215

So.

5-11

LB

Memorable Factor



No.	Name	Pos.	Ht.	Wt.	Yr.	Hometown/High School	No	
39	Jeremiah Lewis	S	5-11	197	Gr.	Lewisville, Texas/Prestonwood Christian/Northwestern	39	
40	Ryan Smith	DE	6-2	232	Sr.	Acworth, Ga./Harrison	87	
41	Grissim Anderson	RB	6-2	223	Sr.	Knoxville, Tenn./Webb School	12	
43	Semaj Turner	DE	6-3	256	Fr.	Winston-Salem, N.C./Ronald Wilson Reagan	76	
44	Charlie Ham	K	6-2	200	Gr.	Atlanta, Ga./The Westminster Schools	8	
45	Sean Kelly	DE	6-2	240	Gr.	Clarendon Hills, III./Hinsdale Central/Brown	74	
47	Joe Heffernan	LB	6-2	227	Gr.	Brookfield, Wis./Marquette University HS/Dartmouth	71	
48	Ryan Degyansky	K/P	5-11	193	Fr.	Suwanee, Ga./Lambert	34	
49	Jack Ronilo	LS	6-1	206	Fr.	Birmingham, Ala./Oak Mountain	63	
50	Kevin O'Connor	DE	6-4	234	Fr.	Easton, Md./Easton	9	
51	David Anderson	DT	6-4	283	Fr.	Hampton, Va./Kecoughtan	8	
53	Brian Parker II	0L	6-5	300	R-Fr.	Cincinnati, Ohio/St. Xavier	23	
54	Ethan Hubbard	0L	6-6	291	Fr.	Hoover, Ala./Hoover	36	
56	Terry Simmons Jr.	DT	6-2	304	Fr.	Savannah, Ga./Calvary Day School	93	
57	Curtis Cooper	LS	6-2	221	Jr.	Huntsville, Ala./Randolph School	65	
58	Casey Donahue	LS	6-4	213	Jr.	Traverse City, Mich./Traverse City Saint Francis	50	
59	Michael Reese	DE	6-3	262	R-Jr.	Nashville, Tenn./Cane Ridge	94	
60	Tony Boggs	DT	6-4	271	Fr.	Wartrace, Tenn./Baylor School	6	
62	Graham Barton	0L	6-5	314	Sr.	Brentwood, Tenn./Ravenwood	53	
63	Jacob Monk	0L	6-3	320	Gr.	Clayton, N.C./Corinth Holders	9	
65	Max Norton	0L	6-4	299	Gr.	Washington, D.C./Maret/Georgetown	16	
66	Caleb Dorris	0L	6-6	270	Fr.	White House, Tenn./Ensworth	29	
67	Matt Eylander	0L	6-4	253	Gr.	Grantham, N.H./Lebanon/Western New England	75	
69	Ben Hoitink	0L	6-4	301	Gr.	Hartford, Wis./Slinger/Penn	26	
70	Scott Elliott	0L	6-3	297	Gr.	Holliston, Mass./Holliston/Harvard	77	
71	Maurice McIntyre	0L	6-2	314	Gr.	Jacksonville, N.C./Northside	59	
72	Matt Craycraft	0L	6-3	302	R-Fr.	Dallas, Texas/Jesuit Dallas Prep	0	
73	Jake Hornibrook	0L	6-5	300	Gr.	West Chester, Pa./Malvern Prep/Stanford	1	
74	Reagan McCranie	0L	6-2	308	Fr.	Rutherfordton, N.C./Chase	26	
75	Calib Perez	0L	6-5	303	R-Jr.	Pearland, Texas/Glenda Dawson	24	
76	Jake Long	0L	6-3	324	Gr.	Waco, Texas/Midway/Angelo State	49	
77	Justin Pickett	0L	6-7	317	R-So.	Carmel, Ind./Carmel	56	
80	Vance Bolyard	TE	6-5	235	Fr.	Greensboro, N.C./Northern Guilford	40	
81	Nicky Dalmolin	TE	6-4	241	Sr.	Cumming, Ga./North Forsyth	2	
82	Cole Finney	TE	6-7	260	R-Jr.	Hingham, Mass./Hingham	20	
83	Spencer Jones	WR	6-4	197	Fr.	Columbia, Md./Our Lady of Good Counsel	86	
84	Trevor Horton	WR	5-8	198	Gr.	Hendersonville, Tenn./Davidson Academy	15	
86	Hayes Sutton	WR	6-1	197	Gr.	Norcross, Ga./Norcross/Brown	20	
87	Beau Lilly III	WR	6-2	190	Fr.	Dallas, Texas/Highland Park	43	
88	Vincent Drolet	TE	6-5	225	Fr.	Saint-Lazare, Quebec, Canada/Choate Rosemary Hall	21	
89	Apollos Cook	WR	6-3	209	Fr.	Lexington, S.C./Airport	11	
90	DeWayne Carter	DT	6-3	305	R-Sr.	Pickerington, Ohio/Pickerington Central	7	
92	Brock Benton	DT	6-4	247	Fr.	Charlotte, N.C./Charlotte Christian School	13	
93	Anthony Nelson	DE	6-2	258	Gr.	Tampa, Fla./Jesuit/Harvard	97	
94	R.J. Oben	DE	6-4	260	R-Sr.	Montclair, N.J./St. Peters	98	
96	Aaron Hall	DT	6-4	277	R-So.	Durham, N.C./Southern School of Energy & Sustainability	32	
97	Wesley Williams	DE	6-3	278	R-Fr.	Gainesville, Va./Battlefield	30	
98	Porter Wilson	P	6-5	231	Gr.	Akron, Ohio/Copley	27	
70	ו טו נכו אווטטוו		0 3	LJI	UI.	ARIOII, OIIIO/COPIEY	<u> </u>	

No.	Name	Pos.
39	Jeremiah Lewis	Γυ3. S
87	Beau Lilly III	WR
12	Grayson Loftis	QB
76	Jake Long	OL
8	Dorian Mausi	LB
<u>o</u> 74	Reagan McCranie	OL
71	Maurice McIntyre	OL OL
34	Maurice McIlityre	LB
63	Luke Mergott	
	Jacob Monk	OL DD
9	Jaquez Moore	RB
8	Jordan Moore	WR
23	Terry Moore	S
36	Nick Morris Jr.	LB
93	Anthony Nelson	DE
65	Max Norton	<u> </u>
50	Kevin O'Connor	DE
94	R.J. Oben	DE
6	Eli Pancol	WR
53	Brian Parker II	0L
9	Kenzy Paul	S
16	Aeneas Peebles	DT
29	Todd Pelino	K
75	Calib Perez	0L
26	Joshua Pickett	CB
77	Justin Pickett	0L
59	Michael Reese	DE
0	Chandler Rivers	CB
1	Jontavis Robertson	WR
26	William Robertson	WR
24	Kimari Robinson	СВ
49	Jack Ronilo	LS
56	Terry Simmons Jr.	DT
40	Ryan Smith	DE
2	Jaylen Stinson	S
20	DaShawn Stone	S
86	Hayes Sutton	WR
15	Jake Taylor	TE
20	Donald Tomlin	QB
43	Semaj Turner	DE
21	Khilan Walker	CB
11	Mehki Wall	WR
7	Jordan Waters	RB
13	Jaden Watkins	CB
97	Wesley Williams	DE
98	Porter Wilson	P
32	George Wright	<u> </u>
30	Carter Wyatt	LB
	Lack Vator	LB
27	Jack Yates	LR

PRONUNCIATION GUIDE

2023 ROSTER

Quentin AJIERO	UH-jair-oh
Desmond ALADUGE	all-uh-DO-gay
Henry BELIN IV	BEE-lynn
QURAN Boyd	kur-0N
JALON Calhoun	JAY-len
MARQUISE Collins	mar-KEESE
Nicky DALMOLIN	dal-MOLE-in
Ryan DEGYANSKY	de-GAN-ski
PLACIDE DJUNGU-SUNG	U
pluh-SEE	D JUNE-aoo SOON-aoo

Vincent DROLET	dro-LAY
JA'MION Franklin	JAY-me-on
SAHMIR Hagans	SUH-meer
Ben HOITINK	HOY-tink
MOUSSA Kane	M00-suh
Dorian MAUSI	mah-00-see
Luke MERGOTT	mer-G0TT
JAQUEZ Moore	JAH-quez
AENEAS Peebles	a-KNEÉ-us
JONTAVIS Robertson	john-TAY-vis

KIMARI Robinson	ki-MAR-ee
DASHAWN Stone	
SEMAJ Turner	sih-MAHJ
MEHKI Wall	MUH-kv
KHILAN Walker	

COACHES

ISHMAEL ARISTIDE	ISH-mel AIR-ih-staho
Patrick DOUGHERTY	DOUGH-her-ty

HEAD COACH MIKE ELKO



first teamer Graham Barton

MIKE ELKO

HEAD COACH SECOND SEASON AT DUKE PENN, 1999

Record at Duke/Years: 13-4/2 Overall Record/Years: Same

CAREER

- Elko has 25 years of coaching experience (2 as a head coach, 18 a defensive coordinator, 2 as a recruiting coordinator, 2 as an assistant and 1 as a graduate assistant)
 He has coached in nine bowl games, helped two different teams to NCAA Division I-AA quarterfinal appearances and been part of four league championship squads
- Elko's bowl games include the 2009 Humanitarian, 2012 Military, 2013 Little Caesars,
 2016 Military, 2017 Citrus, 2018 Gator, 2019 Texas, 2020 Orange, and the 2022 Military
 As a head coach, Elko has coached nine players to all-conference honors, including
- Elko has worked with head coaches Dave Clawson, Brian Kelly, and Jimbo Fisher throughout his coaching career

AT DUKE

- Elko was named Duke's 22nd head football coach on December 10, 2021
- Elko was the 2022 ACC Coach of the Year after guiding Duke to an overall record of 9-4 capped by a 30-13 victory over UCF in the Military Bowl to become the first head coach in program history to lead his team to nine wins and a bowl victory in the first season at the helm
- After Duke recorded an 0-8 ledger in ACC play in 2021, Elko took the reins and guided the Blue Devils to a 5-3 mark last season to match the best one-year improvement by a winless team in league history
- In addition, the plus-six overall improvement (3 wins in 2021 to 9 victories in 2022) equaled the second-best turnaround in ACC history
- Elko mentored QB Riley Leonard to honorable mention All-ACC honors after he was the only quarterback in the ACC and one of just two nationally with 13-plus rushing and 20-plus passing touchdowns in 2022

AT TEXAS A&M

- As the defensive coordinator and safeties coach, Elko helped lead the Aggies to a 34-14 (.708) record and four consecutive bowl games during his four years (2018-21)
- In his final season, Elko mentored the group to the No. 3 national ranking in scoring defense, allowing just 15.92 points per game, as well as the No. 9 pass efficiency defense (112.00) and No. 7 red zone defense (.710)
- Texas A&M also ranked seventh in the country by allowing just 4.66 yards per play, tied for 10th in fourth down defense (.353), tied for 12th in total sacks (39.0) and defensive touchdowns (3), 16th in third down defense (.328) and 20th in total defense (327.5)

AT NOTRE DAME

- The Irish were 10-3 during his Ione season (2017) in South Bend, including a 21-17 win over LSU in the 2017 Citrus Bowl
- Notre Dame's unit showed marked improvement in total defense under Elko with an average of 369.2 yards allowed per game
- Additionally, the Irish improved at least 20 spots in the national rankings in rushing defense (72nd to 51st), pass efficiency defense (79th to 46th), scoring defense (62nd to 31st), third down defense (60th to 37th), turnovers gained (104th to 50th), sacks (117th to 82nd) and tackles for loss (102nd to 58th)

AT WAKE FOREST

- Elko served three seasons (2014-16) at Wake Forest University as the defensive coordinator and safeties coach
- His 2016 unit ranked in the top-20 nationally in fumbles recovered (3rd), turnovers forced (10th), sacks (12th), defensive TDs (17th), red zone defense (17th) and scoring defense (20th)
- During his stint in Winston-Salem, he mentored All-ACC and ACC Defensive Rookie of the Year runner-up Jessie Bates III, who finished with 93 tackles and five interceptions in his career, including two that were returned for a touchdown in 2016

AT BOWLING GREEN

 Elko was also on staff for five seasons (2009-13) as Bowling Green's defensive coordinator and linebackers (three seasons) and safeties (two seasons) coach

- He helped the Falcons to three bowl game appearances and saw his unit finish first in the Mid-American Conference (MAC) in scoring defense, total defense, rushing defense and pass defense efficiency in each of his last two years
- Under Elko's guidance, Bowling Green had seven different players earn 14 All-MAC honors, including three-time recipients Chris Jones and Dwayne Woods. Jones would go on to be named a 2012 First Team All-American by the Football Writers Association of America (FWAA)

ADDITIONAL COACHING STOPS

- Prior to Bowling Green, Elko was the defensive coordinator at Hofstra from 2006-08
- He also served on staff at Richmond in 2004-05 and at Fordham in 2002-03
- In 2007 the Pride's defense ranked first in the Colonial Athletic Association (CAA) and 11th in the FCS in rushing defense, second in the conference and 15th in the country in total defense, and fourth in the CAA and 37th in the FCS in scoring defense
- Elko's coaching experience also includes one-year stints at the U.S. Merchant Marine Academy (2001), where he served as defensive coordinator, and at his alma mater, the University of Pennsylvania (2000), directing the secondary
- The Quakers won the 2000 lvy League title during his lone season on staff
- He began his coaching career at Stony Brook in 1999 where he guided the linebackers in the fall and the defensive backs in the spring

PERSONA

- A native of South Brunswick, N.J., Elko was born July 28, 1977
- Elko graduated from the University of Pennsylvania in 1999 with a degree in history
- As a safety, he helped the Quakers to the 1998 lvy League crown
- Elko is married to the former Michelle Madison of Franklinville, N.J., and they have three children (Michael, Andrew and Kaitlyn) ... Michael is a member of the baseball program at the University of Richmond

COACHING STAFF

ON THE FIELD



KEVIN JOHNS



LYLE HEMPHILL (Co-DC/S)



JESS SIMPSON (AHC-Defense/DL)



TROOPER TAYLOR (AHC/RB)



ISHMAEL ARISTIDE (CB)



HARLAND BOWER (DE)



ADAM CUSHING (RGC/OL)



PATRICK DOUGHERTY (STC/TE)

IN THE PRESS BOX



TYLER SANTUCCI



ZOHN BURDEN (PGC/WR)

Quality Control Coordinator: Tanner Cotman (Defense), Gavin Spurrier (Offense)
Graduate Assistant Coaches: Xavier Garcia (Defense), Kevin Leonard (Defense), Luke Shively
(Offense), Michael Shuster (Offense)

Analysts: Alex Garwig (Defense), Rich Skrosky (Offense), Stephen Barnette (Offense), Keith Larson (Special Teams), Zach Sparber (Defense)







ADDITIONAL ELKO NOTES

ELKO YEAR-BY-YEAR

Year	School	Position	Reco	rd Notes
1999	Stony Brook	Graduate Assistant (ILB)	5-5	
2000	Penn	Assistant Coach (DB)	7-3	Ivy League champions
2001	U.S. Merchant	Defensive Coordinator (DB)	4-5	
	Marine Academ	у		
2002	Fordham	Assistant Coach (LB)	10-3	Patriot League champions
			NCAA I	Division I-AA Quarterfinal participant
2003	Fordham	Co-Defensive Coordinator (LB)	9-3	
2004	Richmond	Recruiting Coordinator (LB)	3-8	
2005	Richmond	Special Teams/Recruiting Coord.	9-4	A-10 champions
		N	CAA D	ivision I-AA Quarterfinals participant
2006	Hofstra	Defensive Coordinator (DB)	2-9	
2007	Hofstra	Defensive Coordinator (LB)	7-4	
2008	Hofstra	Asst. Head Coach/Def. Coord.	(LB)	4-8
2009	Bowling Green	Defensive Coordinator (LB)	7-6	Humanitarian Bowl participant
2010	Bowling Green	Defensive Coordinator (LB)	2-10	
2011	Bowling Green	Defensive Coordinator (LB)	5-7	
2012	Bowling Green	Defensive Coordinator (S)	8-5	Military Bowl participant
2013	Bowling Green	Defensive Coordinator (S)	10-4	MAC champions
				Little Caesars Bowl participant
2014	Wake Forest	Defensive Coordinator (S)	3-9	
2015	Wake Forest	Defensive Coordinator (S)	3-9	
2016	Wake Forest	Defensive Coordinator (S)	7-6	Military Bowl champions
2017	Notre Dame	Defensive Coordinator	10-3	Citrus Bowl champions
2018	Texas A&M	Defensive Coordinator (S)	9-4	Taxslayer Gator Bowl champions
2019	Texas A&M	Defensive Coordinator (S)	8-5	Academy Sports + Outdoor Bowl
				champions
2020	Texas A&M	Defensive Coordinator (S)	9-1	Capital One Orange Bowl champions
2021	Texas A&M	Defensive Coordinator (S)	8-4	Taxslayer Gator Bowl Participant#
2022	Duke	Head Coach	9-4	Military Bowl champions
2023	Duke	Head Coach	4-0	

Did not coach in bowl

Overall record as a head coach: 11-4 (.733) Overall record as an assistant coach: 149-125 (.544) Overall record as a defensive coordinator: 115-102 (.530) Record as a Power 5 defensive coordinator: 57-41 (.582)

ELKO POSTSEASON EXPERIENCE

2022	(2022-pres.) Military Bowl	W	30-13	UCF
2022	Military Bowi	VV	30-13	UCT
Texas	A&M (2018-21)			
2021	TaxSlayer Gator Bowl	-	-	Did not participate
2020	Capital One Orange Bowl	W	41-27	[13] North Carolina
2019	Academy Sports + Outdoors Texas Bowl	W	24-21	[25] Oklahoma State
2018	TaxSlayer Gator Bowl	W	52-13	North Carolina State
Notre	Dame (2017)			
2017	Vrbo Citrus Bowl	W	21-17	[17] Louisiana State
Wake 2016	Forest (2014-16) Military Bowl, presented by Northrop Grummar	ı W	34-26	[23] Temple
	ng Green (2009-13)		0120	[20] Temple
2013		L	27-30	Pittsburgh
2012	Military Bowl, presented by Northrop Grumma	n L	20-29	[24] San Jose State
2009		L	42-43	Idaho
Richm	nond (2004-05)			
2005	NCAA Division I-AA First Round	W	38-10	Hampton
	NCAA Division I-AA Quarterfinals	L	20-24	Furman
Fordh	am (2002-03)			
2002	NCAA Division I-AA First Round	W	29-24	Northeastern
	NCAA Division I-AA Quarterfinals	1	10-24	Villanova

₹ 2023 STAR	TING LINE	UP									
Offense	QB	RB	TE	WR	WR	WR	LT	LG	С	RG	RT
CLEMSON	Leonard	Waters	Dalmolin	Calhoun	Hagans	Moore, Jo.	Barton	McIntyre	Elliott	Monk	Hornibrook
LAFAYETTE	Leonard	Waters	Dalmolin	Calhoun	Hagans	Moore, Jo.	Barton	McIntyre	Elliott	Monk	Hornibrook
NORTHWESTERN	Leonard	Waters	Dalmolin	Calhoun	Hagans	Moore, Jo.	Barton	McIntyre	Elliott	Monk	Hornibrook
at Connecticut	Leonard	Waters	Dalmolin	Calhoun	Hagans	Moore, Jo.	Barton	McIntyre	Elliott	Monk	Hornibrook
NOTRE DAME											
NC STATE											
at Florida State											
at Louisville											
WAKE FOREST											
at North Carolina											
at Virginia											
PITTSBURGH											
Defense	DE	DT	DT	DE	MLB	WLB	СВ	N	s	s	СВ
CLEMSON	Anthony Jr.	Carter	Franklin	0ben	Mausi	Freeman	Blades Jr.	Johnson, B.	Stinson	Lewis	Rivers

Detense	DE	DT	DT	DE	MLB	WLB	CB	N	S	S	CB
CLEMSON	Anthony Jr.	Carter	Franklin	0ben	Mausi	Freeman	Blades Jr.	Johnson, B.	Stinson	Lewis	Rivers
LAFAYETTE	Anthony Jr.	Carter	Franklin	0ben	Mausi	Freeman	Jones, M.	Johnson, B.	Stinson	Moore, T.	Rivers
NORTHWESTERN	Anthony Jr.	Carter	Franklin	0ben	Mausi	Freeman	Blades Jr.	Johnson, B.	Stinson	Lewis	Rivers
at Connecticut	Anthony Jr.	Carter	Franklin	0ben	Mausi	Freeman	Blades Jr.	Johnson, B.	Stinson	Lewis	Rivers
NOTRE DAME											
NC STATE											
at Florida State											
at Louisville											
WAKE FOREST											
at North Carolina											
at Virginia											
PITTSBURGH											



DEPTH CHART

OFFE	NSE (MU	LTIPLE)	
QB	13	RILEY LEONARD	6-4, 212, Jr.
	3	Henry Belin IV	6-3, 210, R-Fr.
	12	Grayson Loftis	6-3, 205, Fr.
RB	22	JAYLEN COLEMAN	6-1, 204, Gr.
or	9	JAQUEZ MOORE	5-10, 201, Jr.
or	7	JORDAN WATERS	6-0, 219, Gr.
	10	Peyton Jones	5-10, 201, Fr.
or	19	Travis Bates	5-11, 199, R-Fr.
WR	5	JALON CALHOUN	5-11, 191, R-Sr.
	11	Mehki Wall	5-9, 173, R-Fr.
	14	Sean Brown	5-8, 160, Fr.
WR	2	SAHMIR HAGANS	5-10, 185, R-So.
	18	Malik Bowen-Sims	6-2, 198, Sr.
	15	Jake Taylor	6-5, 235, R-Fr.
	89	Apollos Cook	6-3, 209, Fr.
WR	8	JORDAN MOORE	6-0, 195, Jr.
	1	Jontavis Robertson	5-11, 190, Sr.
	83	Spencer Jones	6-4, 197, Fr.
TE	81	NICKY DALMOLIN	6-4, 241, Sr.
	82	Cole Finney	6-7, 260, R-Jr.
or	85	Jeremiah Hasley	6-3, 239, R-Fr.
LT	62	GRAHAM BARTON	6-5, 314, Sr.
	72	Matt Craycraft	6-3, 302, R-Fr.
LG	71	MAURICE MCINTYRE	6-2, 314, Gr.
	77	Justin Pickett	6-7, 317, R-So.
	65	Max Norton	6-4, 299, Gr.
C	70	SCOTT ELLIOTT	6-3, 297, Gr.
	69	Ben Hoitink	6-4, 301, Gr.
RG	63	JACOB MONK	6-3, 320, Gr.
	76	Jake Long	6-3, 324, Gr.
RT	73	JAKE HORNIBROOK	6-5, 300, Gr.
	53	Brian Parker II	6-5, 300, R-Fr.

DEFE	DEFENSE (4-2-5)							
DE	94	R.J. OBEN	6-4, 260, R-Sr.					
	97	Wesley Williams	6-3, 278, R-Fr.					
	59	Michael Reese	6-3, 262, R-Jr.					
DT	90	DEWAYNE CARTER	6-3, 305, R-Sr.					
	16	Aeneas Peebles	6-1, 286, Sr.					
DT	5	JA'MION FRANKLIN	6-2, 309, Gr.					
	96	Aaron Hall	6-4, 277, R-So.					
DE	93	ANTHONY NELSON	6-2, 258, Gr.					
or	19	VINCENT ANTHONY JR.	6-6, 246, So.					
	40	Ryan Smith	6-2, 232, Sr.					
MLB	8	DORIAN MAUSI	6-2, 233, Sr.					
	36	Nick Morris Jr.	6-3, 231, R-So.					
	47	Joe Heffernan	6-2, 227, Gr.					
WLB	12	TRE FREEMAN	6-0, 231, R-So.					
or	35	CAM DILLON	6-2, 234, Gr.					
	17	Kendall Johnson	6-3, 205, Fr.					
CB	7	AL BLADES JR.	6-1, 195, Gr.					
or	26	JOSHUA PICKETT	6-0, 191, Jr.					
	24	Kimari Robinson	5-10, 178, Fr.					
N	3	BRANDON JOHNSON	5-10, 180, Jr.					
	15	Placide Djungu-Sungu	6-1, 194, R-So.					
	4	Cameron Bergeron	6-0, 189, Jr.					
S	39	JEREMIAH LEWIS	5-11, 197, Gr.					
or	23	TERRY MOORE	6-1, 196, So.					
	20	DaShawn Stone	6-3, 187, Fr.					
S	2	JAYLEN STINSON	5-8, 177, Sr.					
	11	Isaiah Fisher-Smith	5-11, 203, Sr.					
CB	0	CHANDLER RIVERS	5-10, 178, So.					
or	1	MYLES JONES	6-4, 194, Gr.					
	24	Kimari Robinson	5-10, 178, Fr.					

SPECIAL TEAMS						
K	29	TODD PELINO	6-3, 190, So.			
	44	Charlie Ham	6-2, 200, Gr.			
Н	98	PORTER WILSON	6-5, 231, Gr.			
P	98	PORTER WILSON	6-5, 231, Gr.			
	44	Charlie Ham	6-2, 200, Gr.			
КО	44	CHARLIE HAM	6-2, 200, Gr.			
	29	Todd Pelino	6-3, 190, So.			

LS	57	CURTIS COOPER	6-2, 221, Jr.
	58	Casey Donahue	6-4, 213, Jr.
KOR	23	TERRY MOORE	6-1, 196, So.
	2	Jaylen Stinson	5-8, 177, Sr.
PR	5	JALON CALHOUN	5-11, 191, R-Sr.
	2	Sahmir Hagans	5-10, 185, R-So.

16 Game 5 vs. Notre Dame GoDuke.com

HE LAST TIME.

90+ points	96, vs. Furman, 11-14-1891
70+ points	76, vs. Boque Field, 9-29-1945
60+ points	60, vs. N.C. Central, 9-2-2017
50+ points	52, vs. Kansas, 9-25-2021
40+ points	41, at Connecticut, 9-23-2023
Three straight games with 40	
	(45), Middle Tennessee State (41),
	Virginia Tech (45), 2019
Four straight wins by 20+ poi	
	, 42-7; 35), Northwestern (w, 38-14; 24)
oremoon (w, Lo 1, Li), Laray ette (w	Connecticut (w, 41-7; 34), 2023
500+ rushing yards	614, at Davidson, 11-8-1941
400-499 rushing yards	432, at Wake Forest, 11-7-1981
300-399 rushing yards	352, at Charlotte, 9-3-2021
200-299 rushing yards 2	68, vs. Northwestern, 9-16-2023
Four+ rushing TDs	vs. Northwestern, 9-16-2023
Five+ rushing TDs	
400+ passing yards	vs. Northwestern, 9-16-2023 440, vs. Temple, 12-27-2018
Four+ passing TDs	391, vs. Wake Forest, 11-26-2022
	vs. Wake Forest, 11-26-2022 vs. Temple, 12-27-2018
Five+ passing TDs	vs. Telliple, 12-21-2010
Six+ passing TDs	vs. Georgia Tech, 10-31-1987
700+ total offensive yards	Walte Forest 11 C 1003
	s pass), vs. Wake Forest, 11-6-1982
600+ total offensive yards	
500 total offernius vanda	h; 328 pass), vs. Kansas, 9-25-2021
500+ total offensive yards	I of H- 0 0 2022
315 (261 rush;)	254 pass), vs. Lafayette, 9-9-2023
200+ yards rushing & passing	
	ss, vs. Northwestern, 9-16-2023
Zero sacks allowed	at Connecticut, 9-23-2023
Score on first offensive play	a North Carolina ACT 0 17 2022
Win an final place of no pulation	s. North Carolina A&T, 9-17-2022
Win on final play of regulation] (11 12 2004
	eld goal, vs. Clemson, 11-13-2004
Record a safety	Shaka Heyward & Caleb Oppan
F 4.1	vs. Pittsburgh, 11-6-2021
Force 4 turnovers	
at Miami (3	interceptions, 5 fumbles), 10-22-2022
Force 5 turnovers	40.00.0000
	interceptions, 5 fumbles), 10-22-2022
Force 6 turnovers at Miami (3	interceptions, 5 fumbles), 10-22-2022
Force 7 turnovers at Miami (3	interceptions, 5 fumbles), 10-22-2022
	interceptions, 5 fumbles), 10-22-2022
Score a defensive TD at	Connecticut (FUMBLE RET.), 9-23-2023
Intercept 3 passes	at Miami (3), 10-22-2022
Intercept 4 passes	vs. Tulane (4), 9-20-2014
Return two punts for TD	
George Gawo	lun (47 yards) & Earl Cook (35 yards),
	vs. Navy, 10-1-1977
Record shutout	vs. Temple (30-0), 9-2-2022
Hold opponent to less than 10	
6	t Connecticut (37-89), 9-23-2023
Hold opponent to less than 5	O rushing yards

George Gaw	uuli (47 yaras) & Edil Cook (35 yaras),
•	vs. Navy, 10-1-1977
Record shutout	vs. Temple (30-0), 9-2-2022
Hold opponent to less than 1	00 rushing yards
	at Connecticut (37-89), 9-23-2023
Hold opponent to less than 5	
* *	at Miami 10 22 2022

at Miami (31-48), 10-22-2022 Hold opponent to less than 10 rushing yards vs. Western Carolina (19-4), 9-6-2003

Hold opponent to less than 100 passing yards

vs. Lafayette (9-18, 87 yards), 9-9-2023

Hold opponent to less than 50 passing yards
vs. Army West Point (1-1, 42 yards), 11-11-2017
Hold opponent to less than 300 total offensive yards
at Connecticut (203, 89 rush & 114 pass), 9-23-2023
Hold opponent to less than 200 total offensive yards

vs. Temple (179, 65 rush & 114 pass), 9-2-2022 Score on 4 straight possessions

at Connectict (TD-FG-TD-TD), 9-23-2023 Scored TD via offense, defense & special teams

vs. Tulane (4 rush, 1 interception & 1 punt INT return), 9-20-2014 Play a two-overtime Game

at Virginia Tech (w [401]), 45-43), 10-24-2015 Play a one-overtime Game

at Georgia Tech (L [0T]), 23-20), 10-8-2022 Last successful on-side kick

Second quarter vs. North Carolina A&T (W, 45-17), 9-10-2021 Last successful on-side kick recovery

Fourth quarter at Boston College (W, 38-31), 11-4-2022

INDIVIDUAL

200+ rushing yards Mataeo Durant (29-255), at Charlotte, 9-3-2021 100-199 rushing yards

Jordan Waters (11-112), vs. Lafayette, 9-9-2023 Four rushing TDs Gunnar Holmberg (4), vs. Kansas, 9-25-2021

Three rushing TDs

Riley Leonard (3), at Miami, 10-22-2022

Two rushing TDs

ve Eurman 11-14-1901

Jordan Waters (2), at Connecticut, 9-23-2023 Two players with 100+ rushing yards

vs. Charlotte, 10-31-2020 Mataeo Durant (12-104) & Deon Jackson (10-101) Three players with 100+ rushing yards

vs. Indiana, 12-26-2015 Thomas Sirk (20-155), Jela Duncan (13-109) & Shaun Wilson (9-103)

Two players with 2+ rushing TDs vs. Northwestern, 9-16-2023

Riley Leonard (2) & Jordan Waters (2) One player with rushing TD & receiving TD

vs. Northwestern, 9-18-2021

Mataeo Durant (11-yard pass & 21-yard rush)
One player score TD via rush, pass & special teams vs. Pittsburgh, 9-21-2013 Jamison Crowder (pass, rush & punt return)

100-yard rusher & 100-yard receiver vs. Georgia Tech, 10-9-2021

Mataeo Durant (152 rush) & Jalon Calhoun (103 receiving)
One player with 100 rushing & 100 receiving yards
Roger Boone (157 rush, 138 receiving), Vs. NC, 11-19-1988
One player with 100 pass yards & 100 rush yards

Riley Leonard (130 rush, 245 pass), vs. North Carolina, 10-15-2022 Two players with 10+ pass completions

vs. Louisville, 11-18-2021 Gunnar Holmberg (19) & Riley Leonard (13) Two players with 20+ pass attempts

vs. Stanford, 9-8-2012 Sean Renfree (40) & Anthony Boone (21) Two players with 100+ pass yards

vs. Lafayette, 9-9-2023 Riley Leonard (12-12, 136) & Henry Belin IV (8-8, 118)

300-399 total offensive yards vs. Northwestern, 9-16-2023 Riley Leonard (316; 97 rush & 219 pass)

400-499 total offensive yards vs. Wake Forest, 11-26-2022 Riley Leonard (406; 15 rush & 391 pass)

300-399 passing yards Riley Leonard (391), vs. Wake Forest, 11-26-2022 400-499 passing yards

Daniel Jones (423), vs. Temple, 12-27-2018 Six+ passing TDs

Steve Slayden, vs. Georgia Tech, 10-31-1987 Five+ passing TDs Daniel Jones (5), vs. Temple, 12-27-2018

Four+ passing TDs Riley Leonard (4), vs. Wake Forest, 11-26-2022

Three+ passing TDs Riley Leonard (4), vs. Wake Forest, 11-26-2022

Four+ passing TDs in quarter David Green (4th), vs. Georgia Tech, 11-15-1997 60+ pass attempts

Steve Slayden (62), vs. N.C. State, 11-14-1987 50+ pass attempts

Daniel Jones (54), vs. North Carolina, 11-10-2018 40-49 pass attempts

Riley Leonard (41), vs. Wake Forest, 11-26-2022

40-49 pass completions Sean Renfree (41), at Boston College, 9-17-2011 30-39 pass completions

Gunnar Holmberg (31), vs. Northwestern, 9-18-2021 20-29 pass completions

Riley Leonard (23), at Connecticut, 9-23-2023 15+ consecutive pass completions

Riley Leonard (15) vs. Temple, 9-2-2022 10+ pass receptions

Jalon Calhoun (11) vs. Wake Forest, 11-26-2022 Two players with 10+ pass receptions

vs. Stanford, 9-8-2012

Desmond Scott (12) & Jamison Crowder (10)

200-299 yards receiving T.J. Rahming (240) vs. Temple, 12-27-2018

Two players with 100+ receiving yards
Jalon Calhoun (112) vs. Northwestern, 9-16-2023
Two players with 100+ receiving yards
Jalon Calhoun (174) and Sahmir Hagans (139) vs. Wake Forest, 11-16-2022
Four TD receptions
Fron Riley, at Navy, 9-22-2007
There TD receptions
Fron Riley, vs. Navy, 9-13-2008 Three TD receptions Eron Riley, vs. Navy, 9-13-2008

Two TD receptions Sahmir Hagans (2) vs. Wake Forest, 11-26-2022 True freshman score in first game

Todd Pelino (FG & PAT), at Miami, 10-22-2022 True freshman score

Peyton Jones (TD), vs. Northwestern, 9-16-2023 True freshman score TD in a game Peyton Jones (TD), vs. Northwestern, 9-16-2023 15+ tackles

Shaka Heyward (16), vs. North Carolina A&T, 9-10-2021 Three interceptions

Dennis Tabron, at Clemson, 10-18-1980

Two interceptions Jaylen Stinson, at Miami, 10-22-2022

Interception in two consecutive games Myles Jones (Lafayette & Northwestern), 2023 Interception in three consecutive games

John Talley (Alabama, Florida State & Miami), 2006 Return one INT for TD

Brandon Johnson (29), at Miami, 10-22-2022 Return two INTs for TD

DeVon Edwards (25 & 45), vs. N.C. State, 11-9-2013 Force two fumbles

DeWayne Carter, vs. Northwestern, 9-18-2021 Recover two fumbles

Ben Frye, vs. Northwestern, 9-18-2021

One player with one INT and one caused fumble
Lummie Young IV vs. Northwestern, 9-18-2021
One player with one INT and one fumble recovery
Brandon Johnson at Miami, 10-22-2022

One player with one caused fumble and one fumble recovery Darius Joiner vs. UCF, 11-28-2022

Two players with one caused fumble and one fumble recovery DeWayne Carter, Cam Dillon & Cam Bergeron at Miami, 10-22-2022
Three players with one caused fumble and one fumble recovery DeWayne Carter, Cam Dillon & Cam Bergeron at Miami, 10-22-2022
Cause Fumble and Fumble Recovery in two consecutive games

DeWayne Carter (North Carolina & Miami), 2022 Return fumble for TD (defense)

DeWayne Carter (26 yards), at Connecticut, 9-23-2023 Return fumble for TD (special teams)

Shaka Heyward (0 yards), at Georgia Tech, 11-28-2020 Return kickoff for TD

Jaylen Stinson (94-yards), vs. Miami, 11-27-2021
Return punt for TD

Sahmir Hagans (81 yards), at Georgia Tech, 10-8-2022

Block PAT Mike Ramsay, vs. Georgia Tech, 11-18-2017

Block field goal Wesley Williams, vs. Clemson (2), 9-4-2023

Block two field goals Wesley Williams, vs. Clemson, 9-4-2023

Return blocked field goal for TD

Ross Cockrell (75 yards), vs. FIU, 9-1-2012 **Defensive PAT**

Jeremiah Lewis (Fumble; 97 yards), vs. Charlotte, 10-31-2020 punt Chandler Rivers at Pittsburgh, 11-19-2022 Block punt Return blocked punt for a TD Dorian Mausi (32 yards), at N.C. State, 10-17-2020

vs. Clemson (Leonard Pass to Calhoun), 9-4-2023 Vince Fusco, at Clemson, 10-16-1976 Will Snyderwine, at Virginia, 10-31-2009 Two-point PAT Six field goals Five field goals Four field goals Ross Martin, vs. North Carolina, 10-20-2012

Three 45+ field goals Sims Lenhardt (45, 53, 54), at Vanderbilt, 10-31-1998

50+ field goal Todd Pelino (50 yards), at Connecticut, 9-23-2023 80+ punt 70-79 punt Brian Morton (80 yards), at Clemson, 11-6-1999

Porter Wilson (70 yards), vs. Clemson, 9-4-2023 60-69 punt

Porter Wilson (61 yards), at Connecticut, 9-23-2023

OPPONENT

Safety

(Team fumble out of end zone) Pittsburgh, 10-27-2018 Shutout Return INT for TD

(Andre Cisco 48 yards) Syracuse, 11-16-2019
Return fumble for TD

(Brandon Hill 30 yards) Pittsburgh, 11-19-2022

(Joe Reed 95 yards) Virginia, 10-19-2019 Return punt for TD

(Quadree Henderson 65 yards) Pittsburgh, 11-19-2016

Return blocked field goal for TD (Adonis Alexander 75 yards) Virginia Tech, 11-5-2016 Defensive PAT

(Pat Swilling 99 yard INT return) Georgia Tech, 10-28-1999

Return blocked punt for TD

(Max Fisher 8 yards) N.C. State, 10-17-2020 Two-point PAT

(Israel Abanikanda rush) Pittsburgh, 11-19-2022 Scored TD via offense, defense & special teams vs. Stanford (rush & pass, interception & punt return), 9-8-2012



	440	440	100	104	100	100	
Name	'18	'19	'20	'21	'22	'23	TOTAL
Quentin Ajiero						0/0	0/0
Desmond Aladuge						1/0	1/0
Cade Anders	_	_			0/0	0/0	0/0
David Anderson						3/0	3/0
Grissim Anderson		_	2/0	5/0	0/0	1/0	8/0
Dawson Andrew					0/0	1/0	1/0
Vincent Anthony Jr.	_	-	_	_	13/12	4/4	17/16
Edwin Barnes III	_	_	0/0	0/0	0/0	0/0	0/0
Graham Barton	_	-	6/5	12/12	13/13	4/4	35/34
Travis Bates	_	_	_	_	4/0	4/0	8/0
Henry Belin IV	_	_	_	_	1/0	2/0	3/0
Brock Benton	_	_	_	_	_	0/0	0/0
Cameron Bergeron	_	_	_	12/0	8/0	4/0	24/0
Al Blades Jr.	13/0 ⁺	13/7⁺	8/7⁺	3/0⁺	11/1 ⁺	4/3	52/18
	13/0	13/1	-	- 3/U	- 11/1	0/0	0/0
Tony Boggs Vance Bolyard						1/0	1/0
			7/0	7/0	11/0		
Malik Bowen-Sims			7/0	7/0	11/0	3/0	28/0
Quran Boyd						1/0	1/0
Sean Brown				-	- 4-0	0/0	0/0
Clayton Burton		3/3®	N/A	10/10®	8/8®	0/0	21/2
Jalon Calhoun		12/12	11/11	12/10	13/12	4/4	52/49
DeWayne Carter		3/0	11/1	12/12	13/13	4/4	43/30
Jaylen Coleman	-	9/0	2/0	9/0	9/4	1/0	30/4
Marquise Collins	_	_	_	_	-	0/0	0/0
Apollos Cook	_	-	_	_	-	1/0	1/0
Curtis Cooper	_	_	_	0/0	0/0	4/0	4/0
Matt Craycraft	_	_	_	_	0/0	4/0	4/0
Nicky Dalmolin	_	_	9/0	12/1	10/10	4/4	35/15
Ryan Degyanski	_	_		-	-	2/0	2/0
Cam Dillon	10/0~	3/3~	N/A	10/9~	13/7	4/0	40/20
Placide Djungu-Sung				2/0	7/0	3/0	12/0
Casey Donahue				0/0	0/0	0/0	0/0
•				0/0	0/0	0/0	
Caleb Dorris							0/0
Vincent Drolet				-	- 40/40	0/0	0/0
Scott Elliott		2/0!	N/A	10/10!	10/10!	4/4	26/24
Matt Eylander	0/0\$	9/6 ^{\$}	N/A	10/10 ^{\$}	0/0	2/0	21/16
Memorable Factor					0/0	0/0	0/0
Cole Finney	_	_	3/0	12/0	13/4	4/0	32/4
Isaiah Fisher-Smith	_	-	9/0	12/1	12/0	3/0	36/
Ja'Mion Franklin	1/0%	10/0%	2/0%	12/0	13/13	4/4	42/1
Tre Feeman	_	_	_	4/0	12/2	4/4	20/6
Leon Griffin III	-	-	_	_	-	1/0	1/0
Sahmir Hagans	_	_	_	4/0	13/6	4/4	21/10
Aaron Hall	_	_	_	3/0	10/0	4/0	17/0
Charlie Ham	_	2/0	11/11	11/11	10/7	3/0	37/29
River Hanson	_				0/0	1/0	1/0
Jeremiah Hasley					5/0	4/0	9/0
	0/08	1/0₺	N/A	9/3 [§]	10/10 ^{&}	2/0	
Joe Heffernan		1/0-	N/A				22/14
Brandon Hersh		4/0#	- LI /4	0/0	0/0	0/0	0/0
Ben Hoitink		4/0#	N/A	10/10#	10/10#	2/0	26/20
James Hopson II			1/0	0/0	6/0	4/0	11/0
Jake Hornibrook		7/6^	6/0^	12/6^	11/11^	4/4	40/2
Trevor Horton	_	0/0	0/0	0/0	1/0	2/0	3/0
Ethan Hubbard	_	_	_	_	_	0/0	0/0
Brandon Johnson	_	_	-	12/1	13/13	4/4	29/18
Kendall Johnson		_		_		2/0	2/0

Name	'18	'19	'20	'21	'22	'23	TOTAL
Myles Jones	12/0-	13/13 ⁻	8/8-	2/0-	1/0 -	3/1	52/22*
Peyton Jones	_	_	_			4/0	4/0
Spencer Jones	_	_	_	_	_	1/0	1/0
Moussa Kane	_	_	_	_	_	2/0	2/0
Sean Kelly	_	4/0`	N/A	10/0`	10/10`	4/0	28/10
Nick Lampert	_	- ', -	- 11,71	0/0	2/0	1/0	3/0
Riley Leonard	_		_	7/1	13/13	4/4	24/18
Jeremiah Lewis	4/0	12/0	11/8	11/2	12/12 [°]	3/3	53/24
Beau Lilly III	-,0	12/0	- 11/0	-	12/12	0/0	0/0
Grayson Loftis						2/0	2/0
Jake Long		0/0=	2/0⁼	14/14=	13/13=	3/0	32/27
Dorian Mausi		-	11/3	12/11	11/6	4/4	38/24
Reagan McCranie			11/3	12/11	11/0	0/0	0/0
	2/0	12/1	9/3	12/10	6/6	4/4	45/24
Maurice McIntyre	2/0	12/1	9/3	12/10	0/0		
Luke Mergott		12/12	11 /11	12/12	11/10	0/0	0/0
Jacob Monk		12/12	11/11	12/12	11/10	4/4	50/49
Jaquez Moore				11/0	11/0	4/0	26/0
Jordan Moore	_	_		10/0	13/11	4/4	27/15
Terry Moore	_	_			8/0	4/1	12/1
Nick Morris Jr.	-		-	0/0	6/0	4/0	10/0
Anthony Nelson	4/0 [!]	10/2!	N/A	10/0	10/1	3/0	37/3
Max Norton		_	N/A	1/1 [©]	10/10 [©]	1/0	12/11
Kevin O'Connor	_	-	-	_	_	0/0	0/0
R.J. Oben		4/0	9/0	12/10	13/13	4/4	42/27
Eli Pancol	_	12/0	11/0	12/5	9/7	0/0	44/12
Brian Parker II				_	2/0	3/0	5/0
Kenzy Paul	_	_	_	_	1/0	1/0	2/0
Aeneas Peebles	_	_	10/0	12/2	13/0	4/0	39/2
Todd Pelino	-	_	-	_	6/6	4/4	10/10
Calib Perez	-	-	0/0	4/0	7/0	0/0	11/0
Joshua Pickett	-	-	-	11/0	13/9	4/0	28/9
Justin Pickett	-	-	-	1/0	12/3	2/0	15/3
Michael Reese	_	_	2/0	12/1	13/0	4/0	31/1
Chandler Rivers	_	_		_	13/6	4/4	17/10
Jontavis Robertson	_	_	11/0	12/0	12/1	4/0	39/1
William Robertson	_	_	1/0	0/0	0/0	0/0	1/0
Kimari Robinson	_	_	_	_	_	1/0	1/0
Jack Ronilo	_	_	_	_	_	0/0	0/0
Terry Simmons Jr.	_	_	_	_	_	0/0	0/0
Ryan Smith	_	_	7/0	10/1	13/0	4/0	34/1
Jaylen Stinson	_	_	11/0	12/5	13/13	4/4	40/22
DaShawn Stone	_	_	-	, -	- 10, 10	1/0	1/0
Hayes Sutton	_	9/0`	N/A	10/10`	10/10`	0/0	29/20
Jake Taylor	_	-	- 11/1	10/10	0/0	2/0	2/0
Donald Tomlin					- 0/0	0/0	0/0
Semaj Turner						3/0	3/0
Khilan Walker	_	_		0/0	0/0	0/0	0/0
				0/0			
Mehki Wall		4/0	11/0	10/0	1/0	4/0	5/0
Jordan Waters		4/0	11/0	10/0	13/9	4/4	42/13
Jaden Watkins					0/0	1/0	1/0
Wesley Williams			-	- 40/40	1/0	4/0	5/0
Porter Wilson		0/0	11/11	12/12	13/13	4/4	40/40
George Wright					0/0	1/0	1/0
Carter Wyatt	_	_	_		0/0	0/0	0/0
Jack Yates					0/0	0/0	0/0

[†] Indicates games played/started at Miami

[®] Indicates games played/started at Grinnell

[~]Indicates games played/started at Columbia

^{&#}x27;Indicates games played/started at Harvard

^{\$} Indicates games played/started at Western New England

[%] Indicates games played/started at Notre Dame

⁸ Indicates games played/started at Notre Danie

^{*}Indicates games played/started at Pennsylvania

[^]Indicates games played/started at Fellisylvalia

Indicates games played/started at Texas A&M

^{*} Indicates 2017 games played total of 13/0

Indicates games played/started at Brown

^{&#}x27;Indicates games played/started at Northwestern

Indicates games played/started at Angelo State

[©] Indicates games played/started at Georgetown



CAREER SNAPS PLAYED									
Name	'18	'19	'20	'21	'22	'23	TOTAL		
Quentin Ajiero	_	_	_	_	_	0	0		
Desmond Aladuge	_	_	_	_	_	3	3		
Cade Anders	_	_	_	_	0	0	0		
David Anderson	_	_	_	_	_	40	40		
Grissim Anderson	_	_	2	29	0	1	32		
Dawson Andrew	_	_	_	_	0	2	2		
Vincent Anthony Jr.	_	_	_	_	490	83	573		
Edwin Barnes III	_	_	0	0	0	0	0		
Graham Barton	_	_	434	810	916	219	2,379		
Travis Bates	_	_	_	_	55	52	107		
Henry Belin IV	_	_	_	_	21	29	50		
Brock Benton	_	_	_	_	_	0	0		
Cameron Bergeron	_	_	_	113	102	99	314		
Al Blades Jr.	235	806	554	105	308	209	2,217		
Tony Boggs		_	_		_	0	0		
Vance Bolyard	_	_	_	_	_	6	6		
Malik Bowen-Sims	_	_	71	69	119	28	287		
Quran Boyd	_	_			-	8	8		
Sean Brown	_	_	_	_	_	0	0		
Clayton Burton*	_	N/A	_	N/A	N/A	0	0		
Jalon Calhoun	_	669	478	543	728	239	2,657		
DeWayne Carter		28	411	801	732	157	2,129		
Jaylen Coleman		76	2	62	270	10	420		
Marquise Collins		-		-		0	0		
Apollos Cook		_	_	_	_	4	4		
Curtis Cooper		_		0	0	36	36		
Matt Craycraft					0	53	53		
Nicky Dalmolin			107	401	569	237	1,314		
			101	401	- -	<u> </u>	1,314		
Ryan Degyansky Cam Dillon*	N/A	N/A		N/A	584	107	691		
Placide Djungu-Sungu		N/A		N/A 21	70	61	152		
						0			
Casey Donahue				0	0	0	0		
Caleb Dorris	_						0		
Vincent Drolet		- N/A	- NI /A		- N/A	0	0		
Scott Elliott*		N/A	N/A	N/A	N/A	263	263		
Matt Eylander*		N/A	N/A	N/A	0	27	27		
Memorable Factor					0	0	0		
Cole Finney	_		14	311	371	39	735		
Isaiah Fisher-Smith	-	-	96	262	197	26	581		
Ja'Mion Franklin*	N/A	N/A	N/A	246	552	116	914		
Tre Freeman				25	243	171	439		
Leon Griffin III						10	10		
Sahmir Hagans	_	-	_	83	646	209	938		
Aaron Hall				43	105	112	260		
Charlie Ham		5	71	110	107	16	309		
River Hanson						12	12		
Jeremiah Hasley				_	48	106	154		
Joe Heffernan*	_	10	-	239	552	14	815		
Brandon Hersh	_	_	_	0	0	0	0		
Ben Hoitink*	_	N/A	N/A	N/A	N/A	17	17		
James Hopson II	_		1	0	61	38	100		
Jake Hornibook	_	446	266	527	831	244	2,314		
Trevor Horton	-	0	0	0	4	2	6		
Ethan Hubbard	_	-	_	_	-	0	0		
Brandon Johnson	_	_		293	938	235	1,466		
Kendall Johnson	_					43	43		

Name	'18	'19	'20	'21	'22	'23	TOTAL
Myles Jones^	354	781	497	13	23	143	2,259
Peyton Jones	_	_	_	_	_	58	58
Spencer Jones	_	_	_	_	_	5	5
Moussa Kane	_	_	_	_	_	22	22
Sean Kelly*	_	N/A	N/A	N/A	N/A	31	31
Nick Lampert	_	_	_	0	4	1	5
Riley Leonard	_	_	_	164	873	216	1,253
Jeremiah Lewis*	57	273	827	576	N/A	157	1,890
Beau Lilly III			-	-	-	0	0
Grayson Loftis	_	_	_	_	_	12	12
Jake Long*	_	N/A	N/A	N/A	N/A	59	59
Dorian Mausi		-	423	782	454	176	1,835
Reagan McCranie	_		-			0	0
Maurice McIntyre	19	347	293	602	315	163	1,739
Luke Mergott	-	J 4 1		- 002	313	0	0
Jacob Monk		809	825	777	641	217	3,269
Jaquez Moore	_	- 009	023	174	204	113	491
_	_		_	85	683	214	982
Jordan Moore				00			
Terry Moore					205	162	367
Nick Morris Jr.		272	- NI /A	0	121	118	239
Anthony Nelson	20	273	N/A	277	341	63	971
Max Norton*		N/A	N/A	N/A	N/A	5	5
Kevin O'Connor			_	-	-	0	0
R.J. Oben		24	72	568	485	132	1,281
Eli Pancol		291	352	469	403	0	1,515
Brian Parker II					8	95	103
Kenzy Paul					9	11	20
Aeneas Peebles	_	_	88	319	434	127	968
Todd Pelino	_	_		_	49	26	75
Calib Perez			0	41	40	0	81
Joshua Pickett				120	721	132	973
Justin Pickett				11	358	47	416
Michael Reese	_	_	9	317	411	38	775
Chandler Rivers			_	_	727	198	925
Jontavis Robertson		_	108	202	265	46	621
William Robertson			1_	0	0	0	1
Kimari Robinson				_		22	22
Jack Ronilo	_	_	_	_	_	0	0
Terry Simmons Jr.	_	-	_	_	_	0	0
Ryan Smith	_	_	64	107	346	160	677
Jaylen Stinson	_	_	251	643	1,014	232	2,140
DaShawn Stone	_	_	-	_	_	18	18
Hayes Sutton*	_	N/A	N/A	N/A	N/A	0	0
Jake Taylor	_	-	_	_	0	17	17
Donald Tomlin	-	-	_	_	-	0	0
Semaj Turner	-	-	-	-	-	31	31
Khilan Walker	_	_	0	0	0	0	0
Mehki Wall	_	_	_	_	1	31	32
Jordan Waters	_	11	120	125	396	109	761
Jaden Watkins	_	_	_	_	0	3	3
Wesley Williams	_	_	_	_	12	131	143
Porter Wilson	_	0	61	65	47	36	209
George Wright	_		-		0	2	2
Carter Wyatt	_	_	_	_	0	0	0
Jake Yates	_	_	_	_	0	0	0
June 10103						<u> </u>	

^{*} Don't have snap count from previous institution ^ Includes 2017 snap count of 448

GoDuke.com Game 5 vs. Notre Dame



2023 SCORING DRIVES

DUKE

Yards	TOP	Result
57	3:26	FG
40	3:34	FG
75	2:20	TD
33	3:53	TD
49	1:46	TD
	57 40 75 33	57 3:26 40 3:34 75 2:20 33 3:53

LAFAYETTE	Quarter	Plays	Yards	TOP	Result
Calhoun 16-yard pass from Leonard	1st	8	68	3:26	TD
Waters 5-yard run	2nd	9	70	4:27	TD
Waters 16-yard run	2nd	9	76	4:36	TD
Ja. Moore 39-yard run	3rd	8	84	3:48	TD
Belin IV 1-yard run	3rd	4	60	2:13	TD
Jo. Moore 5-yard pass from Belin IV	4th	5	53	2:17	TD

NORTHWESTERN	Quarter	Plays	Yards	TOP	Result
Waters 24-yard run	1st	6	56	2:36	TD
Waters 2-yard run	2nd	8	89	4:12	TD
Pelino 35-yard FG	2nd	7	56	3:50	FG
Leonard 3-yard run	3rd	9	80	4:55	TD
Leonard 2-yard run	3rd	12	94	5:27	TD
P. Jones 15-yard run	4th	4	26	2:20	TD

CONNECTICUT	Quarter	Plays	Yards	TOP	Result
Waters 1-yard run	1st	5	44	1:58	TD
Pelino 50-yard FG	2nd	13	63	6:32	FG
Waters 10-yard run	2nd	1	10	0:05	TD
Leonard 3-yard run	2nd	9	49	4:03	TD
Pelino 40-yard FG	2nd	6	38	0:34	FG
Carter 26-yard fumble return	3rd	-	-	0:41	TD
Jo. Moore 22-yard pass from Leonard	3rd	5	60	3:07	TD

OPPONENT

CLEMSON	Quarter	Plays	Yards	TOP	Result
Shipley 2-yard pass from Klubnik	2nd	5	18	2:12	TD
LAFAYETTE	Quarter	Plays	Yards	TOP	Result
Carasia 12-yard pass from Denobile	1st	13	75	7:20	TD
NORTHWESTERN	Quarter	Plays	Yards	TOP	Result
Henning 14-yard pass from Bryant	2nd	15	73	8:26	TD
Sullivan 10-yard run	4th	13	71	5:01	TD
CONNECTICUT	Quarter	Plays	Yards	TOP	Result
Roberson 2-yard run	4th	10	83	3:43	TD



2023 DUKE LONG PLAYS

DUKE PLAYS OF 20+ YARDS FROM SCRIMMAGE

Yards	Type	Rusher/Receiver/Returner	Passer	Opponent
55	FR	Jaylen Stinson		Clemson
49	Pass	Jordan Moore	Henry Belin IV	Lafayette
44 ^{TD}	Rush	Riley Leonard		Clemson
39 ^{TD}	Rush	Jaquez Moore		Lafayette
36™	Rush	Jordan Waters		Clemson
34	Pass	Jalon Calhoun	Riley Leonard	Northwestern
33	Rush	Riley Leonard		Northwestern
32	Rush	Travis Bates		Northwestern
29	PR	Jalon Calhoun		Connecticut
28	Pass	Jaquez Moore	Riley Leonard	Clemson
28	Pass	Jalon Calhoun	Riley Leonard	Northwestern
27	PR	Jalon Calhoun		Clemson
26 ^{TD}	FR	DeWayne Carter		Connecticut
25	Pass	Jordan Waters	Riley Leonard	Clemson
25	Pass	Jordan Moore	Riley Leonard	Northwestern
24 ^{TD}	Rush	Jordan Waters		Northwestern
24	Pass	Jalon Calhoun	Riley Leonard	Northwestern
24	Pass	Jalon Calhoun	Riley Leonard	Connecticut
23	Rush	Jordan Waters		Lafayette
22	KOR	Terry Moore		Clemson
22 ^{TD}	Pass	Jordan Moore	Riley Leonard	Connecticut
21	Rush	Jaquez Moore		Clemson
21	Pass	Nicky Dalmolin	Riley Leonard	Lafayette
21	Pass	Jordan Moore	Henry Belin IV	Lafayette
20	Pass	Nicky Dalmolin	Riley Leonard	Northwestern
20	Pass	Jordan Waters	Riley Leonard	Connecticut

LONG PLAYS BY THE NUMBERS

Yards	No.	TD
100+	0	0
90-99	0	0
80-89	0	0
70-79	0	0
60-69	0	0
50-59	1	0
40-49	2	1
30-39	5	2
20-29	18	3

TD
_1
4
0
0
0
1

LONGEST PLAYS OF THE YEAR

Rushing

44 Riley Leonard vs. Clemson (9/4/2023)

Rushing Touchdown

44 Riley Leonard vs. Clemson (9/4/2023)

Passing

49 Jordan Moore from Henry Belin IV vs. Lafayette (9/9/2023)

Passing Touchdown

16 Jalon Calhoun from Riley Leonard vs. Lafayette (9/9/2023)

Punt Return

29 Jalon Calhoun at Connecticut (9/23/2023)

Kickoff Return

22 Terry Moore vs. Clemson (9/4/2023)

Interception Return

5 Myles Jones vs. Northwestern (9/16/2023)

Fumble Return

55 Jaylen Stinson vs. Clemson (9/4/2023)

Pun

70 Porter Wilson vs. Clemson (9/4/2023)

Field Goal

50 Todd Pelino at Connecticut (9/23/2023)



ARGEST COMEBACKS (TRAILING IN 2ND HALF) Location **Final Score** Date Notes 21 Duke 28, Florida 21 October 6, 1962 Jacksonville, Fla. Florida leads 21-0 at halftime; Duke scores three TDs in the third period before Mike Curtis scores the game-winning TD in the fourth 20 [16] Duke 21, Georgia Tech 20 October 30, 1954 Durham, N.C. Trailing 20-0 in the third quarter, Duke scores three TDs over the final 17 minutes; decisive score and PAT come with 42 seconds remaining 19 Duke 27, N.C. State 26 November 12, 1983 Durham, N.C. After trailing 26-7 in the third period, Ben Bennett's scoring toss to Mark Militello with 26 seconds left in the game wins the game for Duke 18 Duke 25. South Carolina 21 October 8, 1977 Columbia, S.C. Behind 21-3 at halftime, Duke's comeback is highlighted by a 30-yard interception return for a TD by Earl Cook with less than five minutes left 18 Duke 23, North Carolina 21 November 23, 1985 Chapel Hill, N.C. The Tar Heels lead 21-3 late in the third quarter, but Steve Slayden hooks up with Doug Green for three TDs in the final 17 minutes for the victory; trailing by five points with less than two minutes left, Duke's Fonda Williams recovers a fumble at the Blue Devil 44 yard line and, with no timeouts, Slayden engineers a drive that ends with a five-yard scoring strike to Green 15 Duke 25, Georgia Tech 24 October 29, 1977 Atlanta, Ga. The Blue Devils trail 24-9 at the end of three quarters, and Mike Dunn's seven-yard TD pass to Tom Hall with 13 seconds remaining caps the rally 15 Duke 35, Virginia 22 October 19, 2013 Charlottesville, Va. Duke scores 35 unanswered points after trailing 22-0 (22-7 at halftime), with Brandon Connette's 47-yard TD pass to Braxton Deaver with 11:44 left in the fourth period providing the go-ahead points 14 Duke 31, Wake Forest 21 November 5, 1983 Winston-Salem, N.C. Wake Forest leads 21-7 in the third quarter, but Duke scores 24 second half points as Mike Grayson finds the end zone twice on the ground Duke 21, [7] Clemson 17 September 30, 1989 14 Durham, N.C. Duke rallies from 14-0 halftime deficit to beat No. 7 Clemson on Billy Ray's seven-yard TD pass to Chris Brown with 3:18 remaining in the fourth period 12 Duke 25, Tennessee 24 September 4, 1982 Knoxville, Tenn. Down 24-12 late in the third quarter, Greg Boone takes a kickoff 100 yards for a TD and Joel Blunk scores on a 13-yard run in the fourth period 12 October 29, 1983 Duke 32, Georgia Tech 26 Durham, N.C. Behind 26-14 in the third quarter, Duke scores the final 18 points of the game for the win; Darryl Brunson ices the win with a late fourth quarter INT 10 Duke 31, FIU 27 October 1, 2011 Miami, Fla. **Juwan Thompson** scores two TDs in the fourth quarter as Duke rallies from a 27-17 deficit to win, 31-27; Jordan DeWalt-Ondijo sets up the game-winning score with a sack & caused fumble of FIU quarterback Wes Carroll 10 Duke 31. Wake Forest 23 November 25, 2017 Winston-Salem, N.C. Trailing 20-10 with less than 10 minutes to play in the third quarter, Duke goes on a 21-3 march in the remainder of the game to secure bowl eligibility with its sixth win of the season; quarter back Daniel Jones scores the go-ahead touchdown on a one-yard plunge with 13:53 to play in the contest. Duke 29, Virginia 24 September 26, 1981 Charlottesville, Va. Down 24-15 with 10 minutes left, Duke rallies for the win on a 25-yard TD pass from Ron Sally to Gary Frederick with 8:51 remaining and a two-yard TD run by Mike Grayson with just 59

WINS IN THE FINAL MINUTE (1938-PRESENT)				
Date	Final Score	Location	Game-Winning Scoring Play	Time
September 26, 1952	[19] Duke 14, SMU 7	Dallas, Texas	Howard Pitt 3-yard pass from Worth Lutz	0:05
October 10, 1953	[8] Duke 20, Purdue 14	Durham, N.C.	Jerry Barger 7-yard run	0:39
October 30, 1954	[16] Duke 21, Georgia Tech 20	Durham, N.C.	Ed Post 4-yard run (Jim Nelson PAT)	0:40
November 18, 1961	Duke 6, North Carolina 3	Durham, N.C.	Bill Reynolds 39-yard field goal	0:02
November 24, 1962	Duke 16, North Carolina 14	Chapel Hill, N.C.	Bill Reynolds 20-yard field goal	0:46
October 5, 1968	Duke 30, Maryland 28	Norfolk, Va.	David Pugh 27-yard field goal	0:00
September 19, 1970	Duke 13, Maryland 12	Durham, N.C.	David Wright 45-yard field goal	0:01
October 29, 1977	Duke 25, Georgia Tech 24	Atlanta, Ga.	Tom Hall 7-yard pass from Mike Dunn (Scott Wolcott PAT)	0:13
September 26, 1981	Duke 29, Virginia 24	Charlottesville, Va.	Mike Grayson 2-yard run	0:59
October 10, 1981	Duke 14, Virginia Tech 7	Durham, N.C.	Dennis Tabron 10-yard interception return	0:56
November 12, 1983	Duke 27, N.C. State 26	Durham, N.C.	Mark Militello 7-yard pass from Ben Bennett	0:26
November 8, 1986	Duke 38, Wake Forest 36	Durham, N.C.	Doug Peterson 32-yard field goal	0:07
November 19, 1988	Duke 35, North Carolina 29	Durham, N.C.	Roger Boone 6-yard run	0:23
September 8, 1990	Duke 27, Northwestern 24	Evanston, III.	Marc Mays 9-yard pass from Dave Brown	0:38
September 16, 1995	Duke 23, Army 21	West Point, N.Y.	Tom Cochran 28-yard field goal	0:04
September 20, 1997	Duke 20, Army 17	Durham, N.C.	Sims Lenhardt 27-yard field goal	0:51
November 13, 2004	Duke 16, Clemson 13	Durham, N.C.	Matt Brooks 53-yard field goal	0:00
November 6, 2010	Duke 55, Virginia 48	Durham, N.C.	Desmond Scott 35-yard run	0:40
October 20, 2012	Duke 33, North Carolina 30	Durham, N.C.	Jamison Crowder 5-yard pass from Sean Renfree	0:13

WINS ON FINAL SNAP OF REGULATION (1938-PRESENT)				
Date	Final Score	Location	Game-Winning Scoring Play	
October 5, 1968	Duke 30, Maryland 28	Norfolk, Va.	David Pugh 27-yard field goal	
November 13, 2004	Duke 16, Clemson 13	Durham, N.C.	Matt Brooks 53-yard field goal	



FOURTH QUARTER & OVERTIME WINS (1933-PRESENT; DUKE TIED OR TRAILING IN THE 4TH PERIOD)

,		
0 28, 1933	Kentucky	A W 14-7
N 25, 1933	N.C. State	Robert Cox 1-yard run (-) H W 7-0
N 3, 1934	Auburn	Jack Alexander 2-yard run (-) A W 13-6
N 26, 1938	Pittsburgh (3/4	
0 30, 1943	Georgia Tech (
N 4, 1944	Georgia Tech (
J 1, 1945	Alabama (11/-)	Smith 10-yard pass from Cliff Lewis (–) N¹6 W 29-26
0 13, 1945	Wake Forest (13	
S 27, 1947	N.C. State	George Clark 58-yard run (−) H W 7-0
0.25 10.47		en 40-yard interception return (11:00)
0 25, 1947	Wake Forest (15	George Clark 4-yard run (2:00)
0 14, 1950	N.C. State	A W 7-0 John Mounie 5-yard run (11:28)
N 4, 1950	Georgia Tech	H W 30-21 John Mounie 2-yard run (—)
S 29, 1951	Pittsburgh	A W 19-14 Charlie Smith 1-yard run (13:40)
0 13, 1951	N.C. State	H W 27-21 Charlie Smith 2-yard run (3:25)
S 26, 1952	SMU (19/-) Howard P	A W 14-7 itt 3-yard pass from Worth Lutz (0:05)
0 10, 1953	Purdue (8/-)	H W 20-14 Jerry Barger 7-yard run (0:39)
0 30, 1954	Georgia Tech (
0 15, 1955	Ohio State (11/1	
0 11, 1958	Baylor	H W 12-7 George Dutrow 16-yard run (12:20)
0 25, 1958	N.C. State	H W 20-13
0 31, 1959	Georgia Tech (
0 29, 1960	Georgia Tech (
J 2, 1961	Arkansas (10/7)	Dean Wright 1-yard run (11:30) N ²⁰ W 7-6
Tee Mo		from Don Altman (Art Browning PAT) (2:45)
S 23, 1961	South Carolina Dave Burc	A W 7-6 n 3-yard run (Bill Reynolds PAT) (2:00)
N 18, 1961	North Carolina	H W 6-3 Bill Reynolds 39-yard field goal (0:02)
0 6, 1962	Florida	N ²¹ W 28-21 Mike Curtis 1-yard run (11:19)
0 27, 1962	N.C. State	H W 21-14 15-yard pass from Walt Rappold (1:20)
N 24, 1962	North Carolina	A W 16-14
0 5, 1963		Bill Reynolds 20-yard field goal (0:46) N ² W 30-12
S 18, 1965	Virginia	-yard pass from Scotty Glacken (9:03) A W 21-7
N 5, 1966	Navy	James Devonshire 55-yard run (12:31) A W 9-7
0 7, 1967	Army West Poi	
0 14, 1967	Ed Hickl Virginia	in 9-yard pass from Larry Davis (9:54) A W 13-6
0 5, 1968	Maryland	Don Baglien 2-yard run (2:05) N° W 30-28
		David Pugh 27-yard field goal (0:00)

S 19, 1970	Maryland H W 13-12
N 14, 1970	David Wright 45-yard field goal (0:01) South Carolina A W 42-38 Art Bosetti 2-yard run (2:00)
S 22, 1973	Washington H W 23-21 Randy Cobb 11-yard pass from Mark Johnson (1:37)
S 21, 1974	South Carolina A W 20-14 Larry Martinez 1-yard run (4:53)
0 5, 1974	Purdue H W 16-14 Tony Benjamin 1-yard run (8:18)
0 18, 1975	Clemson H W 25-21 Tony Benjamin 19-yard run (1:38)
N 13, 1976	N.C. State A W 28-14 Art Gore 1-yard run (12:46)
0 8, 1977	South Carolina A W 25-21 Earl Cook 30-yard interception return (4:45)
0 29, 1977 Tom H	Georgia Tech A W 25-24 all 7-yard pass from Mike Dunn (Scott Wolcott PAT) (0:13)
S 23, 1978	South Carolina H W 16-12
S 15, 1979	Greg Rhett 26-yard run (3:07) East Carolina H W 28-14
S 26, 1981	Stanley Driskell 6-yard run (14:54) Virginia A W 29-24
0 10, 1981	Mike Grayson 2-yard run (0:59) Virginia Tech H W 14-7
S 4, 1982	Dennis Tabron 10-yard interception return (0:56) Tennessee A W 25-24
N 20, 1982	Joel Blunk 13-yard run (John Tolish PAT) (10:31) North Carolina H W 23-17
N 5. 1983	Carl Franks 5-yard pass from Ben Bennett (12:06) Wake Forest A W 31-21
	Mike Grayson 1-yard run (12:46)
N 12, 1983	N.C. State H W 27-26 Mark Militello 7-yard pass from Ben Bennett (0:26)
S 8, 1984	Indiana H W 31-24 Julius Grantham 1-yard run (1:33)
N 17, 1984	N.C. State A W 16-13 Ken Harper 29-yard field goal (1:52)
N 23, 1984	North Carolina A W 23-21 Doug Green 5-yard pass from Steve Slayden (1:10)
N 8, 1986	Wake Forest H W 38-36 Doug Peterson 32-yard field goal (0:07)
S 19, 1987	Vanderbilt H W 35-31 Stanley Monk 2-yard run (3:45)
0 1, 1988	Vanderbilt A W 17-15
0 29, 1988	Doug Peterson 44-yard field goal (3:45) Georgia Tech A W 31-21
N 19, 1988	Doug Peterson 37-yard field goal (9:12) North Carolina H W 35-29
S 30, 1989	Roger Boone 6-yard run (0:23) Clemson (-/7) H W 21-17
S 8, 1990	Chris Brown 7-yard pass from Billy Ray (3:18) Northwestern A W 27-24
0 6, 1990	Marc Mays 9-yard pass from Dave Brown (0:38) Army West Point A W 17-16
	Randy Cuthbert 6-yard run (Randy Gardner PAT) (2:48)
0 26, 1991	Maryland A W 17-13 Brad Breedlove 27-yard pass from Dave Brown (11:56)
S 10, 1994	East Carolina H W 13-10 Tom Cochran 28-yard field goal (6:14)
S 15, 1994	Clemson (25/-) H W 19-13 Ray Farmer blocked punt recovery in end zone (3:37)
S 9, 1995	Rutgers H W 24-14 Joe Opalenick 13-yard pass from Spence Fischer (4:08)
S 16, 1995	Army West Point A W 23-21
S 20, 1997	Tom Cochran 28-yard field goal (0:04) Army West Point H W 20-17
	Sims Lenhardt 27-yard field goal (0:51)

0 10, 1998	Wake Forest	A W 19-16			
0.0.1000		Sims Lenhardt 32-yard field goal (1:48)			
0 9, 1999	Virginia	A ⁰⁷ W 24-17			
		vard pass from Spencer Romine (2nd OT)			
0 30, 1999	Maryland	A W 25-22			
		4-yard pass from Spencer Romine (1:42)			
S 13, 2003	Rice	H ^{ot} W 27-24			
		Brent Garber 30-yard field goal (1st OT)			
N 13, 2004	Clemson	H W 16-13			
		Matt Brooks 53-yard field goal (0:00)			
0 31, 2009	Virginia	A W 28-17			
Cor	nner Vernon 4	2-yard pass from Thaddeus Lewis (3:45)			
N 6, 2010	Virginia	H W 55-48			
	•	Desmond Scott 35-yard run (0:40)			
S 17, 2011	Boston Colle	ge A W 20-19			
,		Sean Renfree 1-yard run (9:57)			
0 1. 2011	FIU	A W 31-27			
0 ., 20		Juwan Thompson 9-yard run (6:52)			
S 29, 2012	Wake Forest	A W 34-27			
3 L7, LUIL	make rolest	Anthony Boone 4-yard run (11:35)			
0 20, 2012	North Caroli				
		er 5-yard pass from Sean Renfree (0:13)			
S 7, 2013	Memphis	// II			
		yard pass from Brandon Connette (9:50)			
0 19, 2013	Virginia	A W 35-22			
		yard pass from Brandon Connette (11:44)			
N 9, 2013	N.C. State	H W 38-20			
		Brandon Connette 5-yard run (3:31)			
N 30, 2013	North Caroli				
		Ross Martin 27-yard field goal (2:22)			
0 18, 2014	Virginia	H W 20-13			
	David Ree	ves 3-yard pass from Thomas Sirk (7:23)			
N 1, 2014	Pittsburgh (2	24/-) A ^{ot} W 51-48			
		Thomas Sirk 5-yard run (2nd OT)			
N 8, 2014	Syracuse (22)	/-) A W 27-10			
	Jamis	son Crowder 52-yard punt return (12:45)			
0 24, 2015	Virginia Tech				
,		chneider 25-yard pass from Thomas Sirk			
		nomas Sirk 2-point conversion) (4th OT)			
D 26, 2015	Indiana	N ^{15 07} W 44-41			
D 20, 2015	maiana	Ross Martin 36-yard field goal (1st OT)			
S 24, 2016	Notre Dame	A W 38-35			
3 24, 2010	Notic Daine	AJ Reed 19-yard field goal (1:24)			
S 23, 2017	North Caroli				
3 23, 2011	NOI LII Carolli	· · · · · · · · · · · · · · · · · · ·			
N 2E 2017	Wales Farrat	Shaun Wilson 1-yard run (6:09)			
N 25, 2017	Wake Forest	A W 31-23			
11 20 2010		Daniel Jones 1-yard run (13:53)			
N 30, 2019	Miami	H W 27-17			
		Deon Jackson 2-yard run (9:37)			
N 26, 2022	Wake Forest	H W 34-31			
S	ahmir Hagans	20-yard pass from Riley Leonard (2:04)			
MELITOA	NEUTRAL SITE KEY				
ILUIKA	LOILEN				

N ¹	Raleigh, N.C.
N ²	Richmond, Va.
N^3	Columbia, S.C.
N ⁴	Atlanta, Ga.
N ⁵	Lynchburg, Va.
N ⁶	Rocky Mount, N.C.
N^7	Greensboro, N.C.
N ⁸	Charlotte, N.C.
N ⁹	Norfolk, Va.
N^{10}	Goldsboro, N.C.
N ¹¹	Buffalo, N.Y.
N ¹²	Winston-Salem, N.C.
N^{13}	Pasadena, Calif.
N ¹⁴	Baltimore, Md.
N ¹⁵	New York, N.Y.

N ¹⁶	New Orleans, La.
N ¹⁷	Washington, D.C.
N ¹⁸	Roanoke, Va.
N ¹⁹	Miami, Fla.
N ²⁰	Dallas, Texas
N ²¹	Jacksonville, Fla.
N ²²	Tampa, Fla.
N ²³	Birmingham, Ala.
N ²⁴	Tokyo, Japan
N ²⁵	Orlando, Fla.
N ²⁶	El Paso, Texas
N ²⁷	Detroit, Mich.
N ²⁸	Shreveport, La.
N ²⁹	Annapolis, Md.

DUKE IN OVERTIME

Date	Final Score	ОТ	Location	Game-Winning Scoring Play
November 8, 1997	Clemson 29, Duke 20	1	Clemson, S.C.	David Richardson 36-yard FG & Rahim Abdullah 63-yard INT return
October 31, 1998	Vanderbilt 36, Duke 33	2	Nashville, Tenn.	John Markham 19-yard FG
September 18, 1999	Northwestern 15, Duke 12	1	Durham, N.C.	Sam Simmons 27-yard pass from Nick Kreinbrink
October 9, 1999	Duke 24, Virginia 17	2	Charlottesville, Va.	Benjamin Watson 7-yard pass from Spencer Romine
October 23, 1999	N.C. State 31, Duke 24	1	Durham, N.C.	Jamie Barnette 7-yard run
September 13, 2003	Duke 27, Rice 24	1	Durham, N.C.	Brent Garber 30-yard FG
November 24, 2007	North Carolina 20, Duke 14	1	Chapel Hill, N.C.	Greg Little 25-yard rush
November 1, 2008	Wake Forest 33, Duke 30	1	Winston-Salem, N.C.	Shane Popham 28-yard FG
November 1, 2014	[24] Duke 51, Pittsburgh 48	2	Pittsburgh, Pa.	Thomas Sirk 5-yard run
October 24, 2015	[23] Duke 45, Virginia Tech 43	4	Blacksburg, Va.	Erich Schneider 25-yard reception & Thomas Sirk 2-point PAT
December 26, 2015	Duke 44, Indiana 41	1	New York, N.Y.	Ross Martin 36-yard FG
October 8, 2022	Georgia Tech 23, Duke 20	1	Atlanta, Ga.	Gavin Stewart 37-yard FG

DUKE'S ALL-TIME LONGEST PLAYS

Rusi	1		
1.	85™ Charlie Smith vs. Virginia Tech, 1951		
	85 ^{TD}	Shaun Wilson vs. Indiana, 2015	
3.	83 ^{TD}	Joel Arrington vs. Georgia Tech, 1959	
	83	Ernie Jackson vs. Navy, 1971	
	83 ^{TD}	Justin Boyle vs. The Citadel, 2004	
6.	82 ^{TD}	Billy Cox vs. Maryland, 1948	
7.	81 ^{TD}	Ronnie Drummer vs. Miami, 2005	
8.	80 ^{TD}	Moffat Storer vs. Colgate, 1940	
	80 ^{TD}	Buddy Luper vs. North Carolina, 1943	
	80 ^{TD}	Bernie Blaney vs. Tennessee, 1955	
11.	79 ^{TD}	Jasper Davis vs. Georgia Tech, 1940	
12.	78 ^{TD}	Jack Alexander vs. North Carolina, 1935	
	78™	Billy Cox vs. North Carolina, 1949	
	78 ^{TD}	Re'quan Boyette vs. Florida State, 2005	
15.	77	Parker Boehme vs. Pittsburgh, 2015	
16.	76	Leroy Gallman vs. Virginia, 1991	
17.	75 ^{TD}	Herbert Field vs. Virginia Tech, 1951	
	75 ^{TD}	Deon Jackson vs. Miami, 2018	
19.	74 ^{TD}	Riley Leonard vs. North Carolina, 2022	
20.	73 ^{TD}	Buddy Mulligan vs. Richmond, 1946	
	73	Red Smith vs. Army West Point, 1953	
	73 ^{TD}	Bill Thompson vs. Georgia Tech, 1970	
	73 ^{TD}	Thomas Sirk vs. Indiana, 2015	
24.	72 ^{TD}	Gordon Carver vs. Virginia, 1943	
25.	70 ^{TD}	George Clark vs. Georgia Tech, 1944	
	70 ^{TD}	Mark Leggett vs. Clemson, 1960	
	70	Jordan Waters vs. Charlotte, 2020	
28.	69™	George Clark vs. Wake Forest, 1945	
	69™	Mark Johnson vs. Maryland, 1972	
69™	Chris	Douglas vs. North Carolina, 2000	
69™	Senterrio Landrum vs. Navy, 2002		
	69 ^{TD}	Shaun Wilson vs. Kansas, 2014	

Pas	S	
1.	99 ™	Sean Renfree to Jamison Crowder
		vs. Miami, 2012
2.	97™	Dave Brown to Clarkston Hines
	vs. W	ake Forest, 1989
3.	89 [™]	Thomas Sirk to Shaun Wilson
		vs. N.C. Central, 2015
4.	88 ^{TD}	Ben Bennett to Chris Castor
	vs. Te	nnessee, 1982
	88 ^{TD}	Bobby Campbell to Scottie Montgomery
	vs. Va	anderbilt, 1998
6.	85 ^{TD}	Daniel Jones to T.J. Rahming
		vs. Temple, 2018
7.	81™	Leo Hart to Wes Chesson
	vs. W	ake Forest, 1968
	81	Riley Leonard to Eli Pancol
		vs. Northwestern, 2022
9.	80 ^{TD}	Craig Browning to Cedric Jones
	vs. W	ake Forest, 1979
	80 ^{TD}	Spence Fischer to Jon Jensen
	vs. No	orth Carolina, 1993
	80 ^{TD}	Gunnar Holmberg to Jalon Calhoun
		vs. North Carolina, 2021
12.	78 ^{TD}	D. Bryant to Chris Douglas
	vs. Fl	orida State, 2001
13	77 ^{TD}	Walt Rannold to Jay Wilkinson

77^{TD} Sean Renfree to Jamison Crowder vs. Clemson, 2012

vs. Navy, 1961

Kickoff Return

KICK	on ke	turn
1.	105™	Ace Parker vs. North Carolina, 1936
2.	100 ^{TD}	Greg Boone vs. Tennessee, 1982
	100 ^{TD}	Leroy Gallman vs. Tennessee, 1993
	100 ^{TD}	Ronnie Drummer vs. East Carolina, 2005
	100 ^{TD}	DeVon Edwards vs. N.C. State, 2013
	100 ^{TD}	DeVon Edwards vs. Georgia Tech, 2015
7.	99 ^{TD}	Scottie Montgomery vs. Wake Forest, 1999
	99 ^{TD}	DeVon Edwards vs. North Carolina, 2013
	99™	DeVon Edwards vs. Pittsburgh, 2014
10.	98™	Shaun Wilson vs. Indiana, 2015
	98™	Damond Philyaw-Johnson vs. Wake Forest, 2019
12.	97 ^{TD}	Bernie Blaney vs. Pittsburgh, 1956
	97 ^{TD}	Cedric Jones vs. Wake Forest, 1979
	97 ™	Randy Jones vs. Wake Forest, 1990
	97 ™	Damond Philyaw-Johnson vs. Wake Forest, 2019
16.	96 ^{TD}	Quinton McCracken vs. Clemson, 1988
	96 ^{TD}	Shaun Wilson vs. Notre Dame, 2016
18.	95™	Harwood Smith vs. Wake Forest, 1935
	95™	DeVon Edwards vs. Tulane, 2015
20.	94 [™]	Troy Slade vs. North Carolina, 1973
	94 ^{TD}	Chris Davis vs. Maryland, 2004
94™	Jabari	Marshall vs. Connecticut, 2007
	94 ^{TD}	DeVon Edwards vs. Virginia, 2015
	94 ^{TD}	Jaylen Stinson vs. Miami, 2021

Punt Return

ı uı	I unt Neturn				
1.	95™	George Clark vs. Wake Forest, 1944			
2.	92 [™]	George McAfee vs. Wash. & Lee, 1937			
3.	85 [™]	Troy Slade vs. Tulane, 1973			
4.	84 ^{TD}	Ronnie Hamilton vs. Florida State, 2000			
5.	82 ^{TD}	Jay Wilkinson vs. N.C. State, 1961			
	82 ^{TD}	Ernie Jackson vs. Pittsburgh, 1969			
	82 ^{TD}	Jamison Crowder vs. Pittsburgh, 2013			
8.	81™	Sahmir Hagans vs. Georgia Tech, 2022			
9.	76™	John Gutekunst vs. Maryland, 1963			
	76™	Jamison Crowder vs. N.C. Central, 2013			
11.	75 ^{TD}	Dave Lerps vs. N.C. State, 1953			

Interception Return

1.	90™	Jack Alexander vs. North Carolina, 1935			
2.	88 ^{TD}	Gordon Carver vs. Bogue Field, 1945			
3.	87 ^{TD}	Dennis Tabron vs. Clemson, 1980			
4.	85™	Bill Duncan vs. George Washington, 1948			
	85™	John Talley vs. Maryland, 2004			
6.	84 ^{TD}	Sean Thomas vs. East Carolina, 1992			
7.	83 ^{TD}	John Gutekunst vs. N.C. State, 1964			
8.	76™	Lee Butler vs. Stanford, 2011			
9.	72 ^{TD}	Fred Crawford vs. Tennessee, 1932			
10.	68™	Carl McGee vs. Army West Point, 1975			
		·			

Fumble Return

l.	95"	August Campbell Vs. Boston College, 2010		
2.	78 ^{TD}	Ed Rushton vs. Pittsburgh, 1956		

Blocked Field Goal Return

1.	75 ^{TD}	Ross Cockrell vs. FIU, 2012
2.	70 ^{TD}	Kenneth Stanford vs. North Carolina, 2004

Defensive PAT Return

1.	100	Lamar Grant vs. Maryland, 1996 (INT)
2.	98	Kyler Brown vs. N.C. Central, 2012 (INT)
3.	60	Tawambi Settles vs. Florida St, 1995 (BLK PAT)

Fiel	d Goa	ní					
1.	57	7 Vince Fusco vs. Clemson, 1976					
2.	56	Brent Garber vs. East Carolina, 2002					
3.	55	Doug Peterson vs. North Carolina, 1987					
	55	Joe Surgan vs. North Carolina, 2008					
5.	54	Sims Lenhardt vs. Vanderbilt, 1998					
	54	Brent Garber vs. Tennessee, 2003					
7.	53	Sims Lenhardt vs. Vanderbilt, 1998					
	53	Matt Brooks vs. Clemson, 2004					
	53	Ross Martin vs. Virginia Tech, 2013					
	53	Ross Martin vs. Boston College, 2015					
11.	52	Brent Garber vs. N.C. State, 2002					
52	Joe	Surgan vs. Navy, 2008					
	52	Will Snyderwine vs. Georgia Tech, 2010					
	52 Ross Martin vs. Cincinnati, 2012						
	52 Ross Martin vs. Indiana, 2015						
16.	51 David Wright vs. N.C. State, 1970						
51	Sims	ıs Lenhardt vs. Florida State, 1998					
51	Matt	Matt Brooks vs. North Carolina, 2004					
51	Will	Snyderwine vs. Wake Forest, 2009					
	51	Ross Martin vs. Virginia Tech, 2013					
	51	Ross Martin vs. Pittsburgh, 2015					
	51	Ross Martin vs. Wake Forest, 2015					
	51	AJ Reed vs. Syracuse, 2019					
24.	50	Sims Lenhardt vs. Navy, 1997					
	50	Si-ms Lenhardt vs. Georgia Tech, 1998					
	50	Sims Lenhardt vs. N.C. State, 1999					
	50	Brent Garber vs. Navy, 2002					
	50	Ross Martin vs. Georgia Tech, 2012					
	50	AJ Reed vs. North Carolina A&T, 2019					
	50	Charlie Ham vs. Northwestern, 2021					
	50	Todd Pelino at Connecticut, 2023					

Punt

81	Billy Cox vs. Navy, 1949			
80	Brian Morton vs. Clemson, 1999			
79	Tom Davis vs. N.C. Pre-Flight, 1943			
79	Will Monday vs. Cincinnati, 2012			
76	Harry Rossiter vs. Tennessee, 1932			
75	Ace Parker vs. Georgia Tech, 1934			
74	Spence Fischer vs. Georgia Tech, 1994			
73	Rodney Stewart vs. North Carolina, 1965			
73	Ricky Brummitt vs. Georgia Tech, 1978			
72	Eric Tipton vs. North Carolina, 1938			
72	Worth Lutz vs. Wake Forest, 1947			
72	Will Monday vs. Georgia Tech, 2013			
72	Austin Parker vs. Syracuse, 2019			
	80 79 79 76 75 74 73 73 72 72 72			



2023 GAME SUMMARIES

Game 1 • Duke 28, [9]Clemson 7

September 4, 2023 • Brooks Field at Wallace Wade Stadium • Durham, N.C.

- Sophomore **Todd Pelino** put the Blue Devils up 3-0 following a 22-yard field goal midway through the opening quarter.
- The Cornelius, N.C., native added another field goal, this time from 42-yards out, early in the second guarter to extend Duke's advantage to 6-0.
- The Blue Devils forced the Tigers to punt during the ensuing Clemson drive, but a muffed return handed the ball back to Clemson at the Duke 18-yard line. Five plays later, the Tigers found the end zone from two yards out for their lone score of the night.
- On the opening drive of the second half, **Riley Leonard** broke free for a 44-yard touchdown jaunt to put Duke up 13-7 with 1:40 remaining in the third quarter.
- The Blue Devils controlled much of the final frame, finding the end zone twice on nine and 36-yard touchdown runs by Jaquez Moore and Jordan Waters, respectively, to ultimately seal the win.

	1	2	3	4		Final
Clemson	0	7	0	0	=	7
Duke	3	3	7	15	=	28

Attendance: 31,638

Team	Qtr	Time	Play	Drive
DU	1	9:19	Pelino 22 Yd Field Goal	10-57; 3:26
DU	2	14:19	Pelino 42 Yd Field Goal	7-40; 3:34
CLEM	2	10:09	Shipley 2 Yd Catch from Klubnik (Gunn III Kick)	5-18; 2:12
DU	3	12:40	Leonard 44 Yd Rush (Pelino Kick)	5-75; 2:20
DU	4	10:33	Ja. Moore 9 Yd Rush (Pelino Kick)	6-33; 3:53
DU	4	3:15	Waters 36 Yd Rush (Leonard Pass)	4-49; 1:46
				11, 111

	Clemson	Duke
First Downs	29	17
Rush-Pass-Penalty	15-14-0	8-9-0
Rushing Attempts-Net Yards	40-213	30-199
Passing CompAttInt	27-43-1	17-34-0
Passing Yards	209	175
Total Offensive Plays-Yards	83-422	64-374
Fumbles-Lost	3-2	2-2
Penalties-Yards	1-5	7-45
Punts-Yards-Average	4-178-44.5	5-268-53.6
Time of Possession	33:33	26:27
Sacks By	0-0	2-13
Third Down / Fourth Down Conversions	7-15/0-2	5-15/1-1
Red Zone	1-4	2-2

RUSHING - **Duke:** Leonard 8-98, Waters 11-63, Ja. Moore 8-43, TEAM 3--5

Clemson: Shipley 17-114, Mafah 11-65, Klubnik 12-34

PASSING - Duke: Leonard 17-33-175-0, TEAM 0-1-0-0

Clemson: Klubnik 27-43-209-1

RECEIVING - Duke: Calhoun 5-32, Waters 4-46, Hagans 3-25, Jo. Moore 3-20, Ja. Moore 1-28, Dalmolin 1-16, Robertson 1-8

Clemson: Williams 7-56, Shipley 6-29, Collins 5-50, Turner 2-21, Brown 2-21, Mafah 2-14, Briningstool 1-10, Randall 1-8, Spector 1-0

TACKLES – Duke: Rivers 7-4=11, Lewis 5-6=11, Freeman 3-8=11, Stinson 1-8=9, Johnson 3-4=7, Carter 1-6=7, Mausi 0-5=5, Nelson Jr. 3-1=4, Blades Jr. 2-2=4, Oben 2-1=3, Peebles 1-2=3, Jones 1-2=3, Morris Jr. 0-3=3, Williams 1-1=2, Franklin 1-1=2, Smith 1-1=2, Hall 1-1=2, Dillon 0-2=2

Clemson: Trotter Jr. 5-4=9, 3-4=7, Carter 5-1=6, Mascoll 3-3=6, Phillips 4-0=4, Davis 1-3=4, Mickens 3-0=3, Jones 3-0=3, Covil Jr. 2-0=2, Woodaz 1-1=2, Orhorhoro 0-2=2

Game 2 • [21] Duke 42, Lafayette 7

September 9, 2023 • Brooks Field at Wallace Wade Stadium • Durham, N.C.

- Redshirt senior **Jalon Calhoun** started the scoring for the Blue Devils when he registered a 16-yard touchdown reception on Duke's opening drive of the game.
- The Leopards answered back with a 13-play, 75-yard game-tying drive, capped by a 12-yard touchdown reception by Chris Carasia from quarterback Dean Denobile to knot the score at 7-all.
- Duke responded with 35-unanswered points to ultimately put the game out of reach. The Blue Devils scored five touchdowns during that stretch, including four by way of the run game.

	1	2	3	4		Final
Lafayette	7	0	0	0	=	7
Duke	7	14	14	7	=	42

Attendance: 17,481

Team	Qtr	Time	Play	Drive
DU	1	11:31	Calhoun 16 Yd Catch from Leonard (Pelino Kick)	8-68; 3:26
LAF	1	4:11	Carasia 12 Yd Catch from Denobile (Simonetta Kick)	13-75; 7:20
DU	2	12:45	Waters 5 Yd Rush (Pelino Kick)	9-70; 4:27
DU	2	1:17	Waters 16 Yd Rush (Pelino Kick)	9-76; 4:36
DU	3	7:52	Ja. Moore 39 Yd Rush (Pelino Kick)	8-84; 3:48
DU	3	1:50	Belin IV 1 Yd Rush (Pelino Kick)	4-60; 2:13
DU	4	13:45	Jo. Moore 5 Yd Catch from Belin IV (Pelino Kick)	5-53; 2:17

	Lafayette	Duke
First Downs	14	29
Rush-Pass-Penalty	7-6-1	12-12-5
Rushing Attempts-Net Yards	33-126	45-261
Passing CompAttInt	9-18-2	20-21-0
Passing Yards	87	254
Total Offensive Plays-Yards	51-213	66-515
Fumbles-Lost	0-0	1-1
Penalties-Yards	6-74	4-25
Punts-Yards-Average	4-153-38.2	0-0-0.0
Time of Possession	27:19	32:41
Sacks By	0-0	2-8
Third Down / Fourth Down Conversions	4-11/1-2	5-8/2-3
Red Zone	1-1	4-6

RUSHING - Duke: Waters 11-112, Ja. Moore 10-72, P. Jones 9-33, Boyd 6-16, Leonard 4-13, Bates 3-8, Belin IV 2-7

Lafayette: Curtis 10-40, Denobile 6-28, Conyers 8-24, Bruce 3-19, Adams 6-15
PASSING - Duke: Leonard 12-12-136-0, Belin IV 8-8-118-0, TEAM 0-1-0-0

Lafayette: Denobile 9-17-87-2, Davis 0-1-0-0

RECEIVING – Duke: Jo. Moore 4-84, Calhoun 4-38, Hagans 3-39, Dalmolin 2-27, Robertson 2-16, Bowen-Sims 2-16, Ja. Moore 1-18, Taylor 1-14, Wall 1-2

Lafayette: Steward 4-37, Gilbert 2-23, Carasia 2-15, Smith 1-12

TACKLES - Duke: Mausi 2-4=6, Stinson 3-2=5, Rivers 4-0=4, Johnson 3-1=4, T. Moore 3-1=4, Morris Jr. 1-3=4, Freeman 2-1=3, Hall 1-2=3, Peebles 0-3=3, Anthony Jr. 2-0=2, Smith 1-1=2, Anderson 0-2=2

Lafayette: White 3-8=11, Olivas 6-3=9, Forney 1-5=6, DuBois 3-2=5, Ordonez 2-3=5, Shaeffer 3-1=4, Brown 1-3=4, Riley 1-3=4, Peiffer 1-3=4, McDonald 1-3=4, Ntantang 2-1=3, Thomas 1-2=3, Meite 0-3=3, Cross 0-3=3, Cannon 0-3=3, Roundtree 1-1=2, Langan 0-2=2



4-26; 2:20

13-71; 5:01

2023 GAME SUMMARIES

Game 3 • [21]Duke 38, Northwestern 14

September 16, 2023 • Brooks Field at Wallace Wade Stadium • Durham, N.C.

- Jordan Waters opened the scoring early in the first quarter when he found pay dirt for his first rushing score of the night.
- Forty-one seconds into the second quarter, Waters added a second rushing touchdown to cap an eight-play, 89-yard drive, that extended the Blue Devils' edge to 14-0.
- With a little more than nine minutes remaining before half, Duke increased its advantage to 17-0 following a 35-yard field goal by sophomore Todd Pelino.
- Northwestern finally got on the scoreboard with 34 seconds left in the half when Ben Bryant connected with A.J. Henning for a 14-yard touchdown reception.
- The Blue Devils started the second half strong, scoring the game's next three touchdowns to put the game out of reach. Riley Leonard posted two of those scores, both rushing, while rookie Peyton Jones accounted for the other rushing touchdown.
- The Wildcats found the end zone one final time with 1:27 remaining in the game after Brendan Sullivan rushed in from 10 yards out.

	1	2	3	4		Final
Northwestern	0	7	0	7	=	14
Duke	7	10	14	7	=	38

Attenda	ance: 1	8,141		
Team	Qtr	Time	Play	Drive
DU	1	11:06	Waters 24 Yd Rush (Pelino Kick)	6-56; 2:36
DU	2	14:19	Waters 2 Yd Rush (Pelino Kick)	8-89; 4:12
DU	2	9:06	Pelino 34 Yard FG	7-56; 3:50
NU	2	0:34	Henning 14 Yd Catch from Bryant (Olsen Kick)	15-73; 8:26
DU	3	10:01	Leonard 3 Yd Rush (Pelino Kick)	9-80; 4:55
DU	3	3:08	Leonard 2 Yd Rush (Pelino Kick)	12-94; 5:27

P. Jones 15 Yd Rush (Pelino Kick)

Sullivan 10 Yd Rush (Olsen Kick)

	Northwestern	Duke
First Downs	20	25
Rush-Pass-Penalty	9-10-1	13-12-0
Rushing Attempts-Net Yards	30-104	40-268
Passing CompAttInt	22-40-1	15-20-0
Passing Yards	163	219
Total Offensive Plays-Yards	70-267	60-487
Fumbles-Lost	0-0	0-0
Penalties-Yards	1-8	1-15
Punts-Yards-Average	5-172-34.4	1-53-53.0
Time of Possession	28:54	31:06
Sacks By	2-9	2-11
Third Down / Fourth Down Conversions	10-18/1-3	5-9/0-1
Red Zone	2-3	5-5

RUSHING - **Duke:** Leonard 13-97, Waters 10-65, Ja. Moore 10-61, Bates 1-32, P. Jones 4-22, TEAM 1--2, Belin IV 1--7

Northwestern: Porter 10-49, Sullivan 5-22, Himon II 6-19, Henning 3-17, Lausch 2-4, Bryant 4--7 PASSING - Duke: Leonard 15-20-219-0, Belin 0-0-0-0

Northwestern: Byrant 17-34-123-1, Sullivan 5-6-40-0

DU

NU

1:27

RECEIVING - Duke: Calhoun 5-112, Jo. Moore 5-56, Dalmolin 3-37, Waters 1-10, Hagans 1-4 Northwestern: Johnson 5-45, Henning 5-24, Kirtz 4-42, Komolafe 3-26, Porter 2-4, Lang 1-8, Albright 1-6

TACKLES - Duke: Mausi 2-8=10, Rivers 5-1=6, Pickett 2-4=6, Stinson 3-2=5, K. Johnson 3-2=5, B. Johnson 2-2=4, Freeman 0-4=4, Blades Jr. 2-1=3, Anthony Jr. 1-2=3, Dillon 1-2=3, Morris Jr. 1-2=3, T. Moore 1-1=2, Jones 1-1=2, Hopson II 1-1=2, Carter 0-2=2, Peebles 0-2=2, Smith 0-2=2, Oben 0-2=2, Hall 0-2=2, Turner 0-2=2

Northwestern: Gallagher 2-11=13, Turner 4-5=9, Mueller 1-6=7, Johnson 3-2=5, Heard II 1-3=4, Azema 1-3=4, Hollis Jr. 2-1=3, Uihlein 2-1=3, Adeyi 1-2=3, Bastone 1-2=3, Hagarty 0-3=3, Story 1-1=2, Saka 1-1=2, Fitzgerald 1-1=2, Spencer 0-2=2

Game 4 ● [18]Duke 41, UConn 7

September 23, 2023 • Pratt & Whitney Stadium at Rentschler Field • East Hartford, Conn.

- Jordan Waters started the scoring with a one-yard touchdown rush midway through the first quarter to put the Blue Devils up 7-0.
- Duke extended its lead to 10-0 after a **Todd Pelino** career-long 50-yard field goal capped a 13-play, 63-yard drive early in the second frame.
- On the ensuing drive, the Blue Devils recovered a fumble and turned it into points when Waters found pay dirt for the second time in the game.
- Duke added 10 additional points before halftime following a three-yard rushing touchdown by Riley Leonard and another Pelino field goal, this time from 40-yards out, to take a 27-0 lead into the break.
- Midway through the third quarter, Ryan Smith forced a Huskies' fumble, which DeWayne Carter recovered and returned into the end zone for Duke's third-straight game with four-plus total touchdowns.
- Duke continued to add on with a 22-yard touchdown reception by Jordan Moore to make it a 41-0 ballgame with three minutes remaining in the third quarter.
- The Huskies closed out the scoring with 12 seconds remaining in the game after Ta'Quan Roberson scored from two yards out.

	1	2	3	4		Final
Duke	7	20	14	0	=	41
UConn	0	0	0	7	=	7
Attendance: 29,033						

Team	Qtr	Time	Play	Drive
DU	1	6:16	Waters 1 Yd TD Rush (Pelino Kick)	5-44; 1:58
DU	2	12:42	Pelino 50 Yd Field Goal	13-63; 6:32
DU	2	12:25	Waters 10 Yd TD Rush (Pelino Kick)	1-10; :05
DU	2	4:55	Leonard 3 Yd TD Rush (Pelino Kick)	9-49; 4:03
DU	2	:00	Pelino 40 Yd Field Goal	6-38; :34
DU	3	7:13	Carter 26 Yd Fumble Return TD (Pelino Kick)	0-0; :00
DU	3	3:01	Jo. Moore 22 Yd Catch from Leonard (Pelino Kick)	5-60; 3:07
UCONN	4	:12	Roberson 2 Yd TD Rush (Ruelas Kick)	10-83: 3:43

14 8-5-1
8-5-1
001
37-89
13-28-0
114
65-203
2-2
4-49
7-295-42.1
30:10
0-0
4-14/0-2
1-2

RUSHING - Duke: Leonard 4-30, Waters 7-18, P. Jones 5-10, Ja. Moore 7-8, Coleman 3-8, Bates 1-0

UConn: Rosa 14-68, Edwards 12-43, Mitchell 4-10, Houston 1-2, Burns 0--5, Ross 1--6, Roberson 4--8, Domino 1--15

PASSING - Duke: Leonard 23-34-248-0

UConn: Roberson 13-28-114-0

RECEIVING - Duke: Jo. Moore 8-86, Calhoun 6-76, Hagans 4-33, Dalmolin 3-28, Waters 1-20, Hasley 1-5

UConn: Ross 3-9, Buckman 2-31, Joly 2-26, Burns 2-21, Hicks 1-16, Edwards 1-5, Clercius 1-4, Porter 1-2

TACKLES - Duke: Morris Jr. 6-2=8, Stinson 3-2=5, Johnson 3-1=4, Rivers 3-1=4, Peebles 2-2=4. T. Moore 2-1=3, Hopson II 2-1=3, Freeman 1-2=3, Dillon 1-2=3, Williams 2-0=2, Pickett 2-0=2, Smith 2-0=2, Robinson 2-0=2, Hall 1-1=2, Blades Jr. 0-2=2, Carter 0-2=2

UConn: Faumuina-Brown 1-6=7, Archie 5-0=5, Plack 3-2=5, Dixon-Williams 3-1=4, Bell 3-1=4, Stafford 2-2=4, Jones 2-2=4, Gourdine 1-3=4, Cross 2-1=3, Watts 2-1=3, Bin-Wahad 1-2=3, Brinson 2-0=2, Yates 0-2=2, Mitchell 0-2=2



2023 TEAM STATISTICS

	DU	OPP
Scoring	149	35
Points per game	37.3	8.8
Points Off Turnovers	43	7
First Downs	91	77
Rushing	35	39
Passing	48	35
Penalty	8	3
Rushing Yardage	802	532
Yards gained rushing	836	647
Yards lost rushing	34	115
Rushing attempts	142	140
Average per rush	5.6	3.8
Average per game	200.5	133.0
TDs Rushing	15	2
Passing Yardage	896	573
Comp-Att-Int	75-109-0	71-129-4
Average per pass	8.2	4.4
Average per catch	11.9	8.1
Average per game	224.0	143.3
TDs Passing	3	3
Total offense	1698	1105
Total plays	251	269
Average per play	6.8	4.1
Average per game	424.5	276.3
Kick returns: #-Yards	3-40	9-189
Punt returns: #-Yards	7-102	6-25
Int returns: #-Yards	4-5	0-0
Kick return average	13.3	21.0
Punt return average	14.6	4.2
Int return average	1.3	0.0
Fumbles-Lost	4-3	5-4
Penalties-Yards	20-144	13-151
Average per game	36.0	37.8
Punts-Yards	10-529	20-798
Average per punt	52.9	39.9
Net punt average	48.4	34.8
Kickoffs-Yards	27-1688	9-416
Average per kick	62.5	46.2
Net kick average	39.7	33.2
Time of possession / game	30:01	29:59
3rd-down conversion	20/45	25/58
3rd-down pct	44%	43%
4rd-down conversion	4/7	2/9
4rd-down pct	57%	22%
Sacks by-Yards	8-48	2-9
Misc Yards	0	0
Touchdowns scored	19	5
Field goals - attempts	5-7	0-3
On-Side kicks	0-0	0-0
Red-zone scores	(16-19) 84%	(5-10) 50%
Red-zone touchdowns	(13-19) 68%	(5-10) 50%
PAT-attempts	(18-18) 100%	(5-5) 100%
2-point conversion-attempts	(1-1) 100%	(0-0) 0%
Attendance	67260	29038
Games / Avg per game	3/22420	1/29038
Neutral site games	-	0/0

Score by Periods

	-					
Team	1st	2nd	3rd	4th	ОТ	тот
Duke	24	47	49	29	0	149
Opponents	7	14	0	14	0	35



2023 INDIVIDUAL STATISTICS

Rushing

11415111119									
Player	gp	att	gain	loss	net	avg	td	lg	avg/g
Jordan Waters	4	39	263	5	258	6.6	7	36	64.5
Riley Leonard	4	29	240	2	238	8.2	4	44	59.5
Jaquez Moore	4	35	195	11	184	5.3	2	39	46.0
Peyton Jones	4	18	65	0	65	3.6	1	15	16.3
Travis Bates	4	5	40	0	40	8.0	0	32	10.0
Quran Boyd	1	6	18	2	16	2.7	0	9	16.0
Jaylen Coleman	1	3	8	0	8	2.7	0	5	8.0
Team	4	4	0	7	-7	-1.8	0	0	-1.8
Total	4	142	836	34	802	5.6	15	44	200.5
Opponents	4	140	647	115	532	3.8	2	49	133.0

Passing

Player	gp	effic	comp-att-int	pct	yds	td	lg	avg/g
Riley Leonard	4	140.4	67-99-0	67.7	778	2	34	194.5
Henry Belin IV	2	265.2	8-8-0	100.0	118	1	49	59.0
Team	4	0.0	0-2-0	0.0	0	0	0	0.0
Total	4	146.9	75-109-0	68.8	896	3	49	224.0
Opponents	4	93.8	71-129-4	55.0	573	3	24	143.3

Receiving

Player	gp	no.	yds	avg	td	lg	avg/g
Jalon Calhoun	4	20	258	12.9	1	34	64.5
Jordan Moore	4	20	246	12.3	2	49	61.5
Sahmir Hagans	4	11	101	9.2	0	19	25.3
Nicky Dalmolin	4	9	108	12.0	0	21	27.0
Jordan Waters	4	5	76	15.2	0	25	19.0
Jontavis Robertson	4	3	24	8.0	0	11	6.0
Malik Bowen-Sims	3	2	16	8.0	0	12	5.3
Jaquez Moore	4	2	46	23.0	0	28	11.5
Mehki Wall	4	1	2	2.0	0	2	0.5
Jake Taylor	2	1	14	14.0	0	14	7.0
Jeremiah Hasley	4	1	5	5.0	0	5	1.3
Total	4	75	896	11.9	3	49	224.0
Opponents	4	71	573	8.1	3	24	143.3

Punt Returns

Player	no.	yds	avg	td	lg
Jalon Calhoun	7	102	14.6	0	29
Total	7	102	14.6	0	29
Opponents	6	25	4.2	0	16

Interceptions

Player	no.	yds	avg	td	lg
Myles Jones	2	8	4.0	0	5
Dorian Mausi	1	0	0.0	0	0
Joshua Pickett	1	-3	-3.0	0	0
Total	4	5	1.3	0	5
Opponents	0	0	0.0	0	0

Kick Returns

Player	no.	yds	avg	td	lg
Terry Moore	2	38	19.0	0	22
Jontavis Robertson	1	2	2.0	0	2
Total	3	40	13.3	0	22
Opponents	9	189	21.0	0	28

Fumble Returns

Player	no.	yds	avg	td	lg
Jaylen Stinson	1	55	55.0	0	55
DeWayne Carter	1	26	26.0	0	26
Jeremiah Lewis	1	0	0.0	0	0
Nick Morris Jr.	1	0	0.0	0	0
Total	4	81	20.3	1	55
Opponents	3	0	0.0	0	0



2023 INDIVIDUAL STATISTICS

			PAT						
Player	td	fg	kick	rush	rcv	pass	dxp	saf	pts
Jordan Waters	7	-	-	-	-	-	-	-	42
Todd Pelino	-	5-7	18-18	-	-	-	-	-	33
Riley Leonard	4	-	-	-	-	1	-	-	24
Jordan Moore	2	-	-	-	-	-	-	-	12
Jaquez Moore	2	-	-	-	-	-	-	-	12
Jalon Calhoun	1	-	-	-	1	-	-	-	8
Henry Belin IV	1	-	-	-	-	-	-	-	6
Peyton Jones	1	-	-	-	-	-	-	-	6
Total	19	5-7	18-18	0	1	1	0	0	149
Opponents	5	0-3	5-5	0	0	0	0	0	35

Player	g	plays	rush	pass	total	avg/g
Riley Leonard	4	128	238	778	1016	254.0
Jordan Waters	4	39	258	0	258	64.5
Jaquez Moore	4	35	184	0	184	46.0
Henry Belin IV	2	11	0	118	118	59.0
Peyton Jones	4	18	65	0	65	16.3
Travis Bates	4	5	40	0	40	10.0
Quran Boyd	1	6	16	0	16	16.0
Jaylen Coleman	1	3	8	0	8	8.0
Team	4	0	-7	0	-7	-1.8
Total	4	251	802	896	1698	424.5
Opponents	4	269	532	573	1105	276.3

Field Goals

Player	fg	pct.	01-19	20-29	30-39	40-49	50-99	lg	blk
Todd Pelino	5-7	71.4	0-0	1-2	1-1	2-3	1-1	50	0
Opponents	0-3	0.0	0-0	0-1	0-0	0-2	0-0	0	2

Punting

Player	no.	yds	avg	lg	tb	fc	i20	50+	blk
Porter Wilson	10	529	52.9	70	1	2	4	6	0
Total	10	529	52.9	70	1	2	4	6	0
Opponents	20	798	39.9	52	0	4	7	2	0

FG Sequence

Team Name	Duke	Opponents
Northwestern	(35)	
Clemson	(22),(42)	41,23
Lafayette	29	
UConn	(50),,(40),45	42

Numbers in (parentheses) indicate field goal was made

Kickoffs

Player	no.	yds	avg	tb	ob	retn	net	ydln
Charlie Ham	16	1013	63.3	7	0			
Ryan Degyansky	11	675	61.4	3	0			
Total	27	1688	62.5	10	0	9	39.7	25
Opponents	9	416	46.2	2	1	3	33.2	31

GoDuke.com Game 5 vs. Notre Dame 29



2023 INDIVIDUAL STATISTICS - DEFENSE

	INDIVIDUAL STATISTICS	444	II JNS											
##	Player	gp	ua	a		tfl/yds	no-yds	int-yds	brup	qbh	fr-yds	ff	kick	saf
0	Chandler Rivers	4	19	6	25	0.5-1			1					
2	Jaylen Stinson	4	10	14	24	0.5-5			3		1-55			
12	Tre Freeman	4	6	15	21				1]
8	Dorian Mausi	4	4	17	21	0.5-1		1-0	1					
36	Nick Morris Jr.	4	8	11	19						1-0			
3	Brandon Johnson	4	11	8	19	4.5-15	1-1		3	1				
39	Jeremiah Lewis	3	5	7	12				1		1-0			
16	Aeneas Peebles	4	3	9	12	3.5-20	1.5-14		1	2				
90	DeWayne Carter	4	1	11	12	0.5-1			2		1-26			
23	Terry Moore	4	7	3	10	1-1								
96	Aaron Hall	4	3	6	9	1.5-6	1.5-6		1	1		1		
7	Al Blades, Jr.	4	4	5	9				2	1				
35	Cam Dillon	4	3	6	9	1-2			1					\Box
40	Ryan Smith	4	4	4	8	2-11	1-7			2		1		
26	Joshua Pickett	4	4	4	8			13						\Box
19	Vincent Anthony Jr.	4	5	2	7	1.5-2				1				
94	R.J. Oben	4	2	4	6	1.5-11	1.5-11			2				\Box
1	Myles Jones	3	3	3	6	0.5-1		2-8	2					
97	Wesley Williams	4	4	2	6	2-7			1	1			2	
17	Kendall Johnson	2	3	3	6	1-8	1-8							
93	Anthony Nelson, Jr.	3	3	2	5	2-15						1		
10	James Hopson II	4	3	2	5									
5	Ja'Mion Franklin	4	2	2	4									
43	Semaj Turner	3	1	2	3									
51	David Anderson	3		3	3									
85	Jeremiah Hasley	4	1	2	3									
47	Joe Heffernan	2	2		2									
15	Placide Djungu-Sungu	3	1	1										
24	Kimari Robinson	1	2		2									
59	Michael Reese	4		2		1-2	0.5-1							
6	Leon Griffin III	1		1	1									
11	Isaiah Fisher-Smith	3	1		1									
44	Charlie Ham	3	1		1									
20	DaShawn Stone	1		1	1									
45	Sean Kelly	4	1		1									
19	Travis Bates	4		1	1									
22	Moussa Kane	2		1	1									
4	Cameron Bergeron	4	1		1									
9	Kenzy Paul	1	1		1									
	Totals	4	130	160	290	25-109	8-48	4-5	20		4-81		2	0
	Opponents	4	119	146	265	15-31	2-9	0-0	8	9	3-0	3	0	0





2023 TEAM GAME-BY-GAME STATISTICS

			Rushi	ng		R	eceiv	/ing	g	Pass	sing			Kic	k Re	tur	ns	Pur	nt Re	tur	ns	tot
Date 0	Opponent	no.	yds	td	lg	no.	yds	td	lg	cmp-att-int	yds	td	lg	no.	yds	td	lg	no.	yds	td	lg	off
09/04/2023	Clemson	30	199	3	44	17	175	0	28	17-34-0	175	0	28	1	22	0	22	2	27	0	27	374
09/09/2023	Lafayette	45	261	4	39	20	254	2	49	20-21-0	254	2	49	1	2	0	2	1	2	0	2	515
09/16/2023	Northwestern	40	268	5	33	15	219	0	34	15-20-0	219	0	34	1	16	0	16	0	0	0	0	487
09/23/2023	at UConn	27	74	3	17	23	248	1	24	23-34-0	248	1	24	0	0	0	0	4	73	0	29	322
Duke		142	802	15	44	75	896	3	49	75-109-0	896	3	49	3	40	0	22	7	102	0	29	1698
Opponents		140	532	2	49	71	573	3	24	71-129-4	573	3	24	9	189	0	28	6	25	0	16	1105

Duke Averages

Games	Avg/ rush	Avg/ catch	Pass effic	KR avg	PR avg	All purpose avg/game	Total offense avg/game
4	5.6	11.9	146.9	13.3	14.6	461.3	424.5

		Т	ackle	S	Sacks	Fu	mble	Pass	Defe	nse	blkd	PAT a	ttemp	ts	off	
Date Opponent	ua	a	total	tfl-yds	no-yds	ff	fr-yds	int-yds	qbh	brup	kick	kick	rush r	cv	saf t/o	pts
09/04/2023 Clemson	36	58	94	6.0-33	2-13	2	2-55	1-0	5	9	2	2-2	0	1	0 15	28
09/09/2023 Lafayette	26	26	52	6.0-14	2-8	0	0-0	2-0	1	3	0	6-6	0	0	0 7	42
09/16/2023 Northwestern	25	54	79	5.0-17	2-11	0	0-0	1-5	3	5	0	5-5	0	0	0 7	38
09/23/2023 at UConn	43	22	65	8.0-45	2-16	1	2-26	0-0	2	3	0	5-5	0	0	0 14	41
Duke	130	160	290	25.0-109	8-48	3	4-81	4-5	11	20	2	18-18	0	1	0 43	149
Opponents	119	146	265	15.0-31	2-9	3	3-0	0-0	9	8	0	5-5	0	0	0 7	35

					Punt	ing					Field	l Goa	ls		Kic	koffs	
Date	Opponent	no.	yds	avg	long	blkd t	t b 1	fc	50+	i20	md-att	long	blkd	no.	yds	avg	tb o
09/04/2023	Clemson	5	268	53.6	70	0	1	1	3	1	2-2	42	0	6	385	64.2	5
09/09/2023	Lafayette	0	0	0.0	0	0	0	0	0	0	0-1	0	0	7	427	61.0	1
09/16/2023	Northwestern	1	53	53.0	53	0	0	0	1	1	1-1	35	0	7	441	63.0	2
09/23/2023	at UConn	4	208	52.0	61	0	0	1	2	2	2-3	50	0	7	435	62.1	2
Duke		10	529	52.9	70	0	1	2	6	4	5-7	50	0	27	1688	62.5	10
Opponents		20	798	39.9	52	0	0	4	2	7	0-3	0	2	9	416	46.2	2

GoDuke.com Game 5 vs. Notre Dame 3



2023 OPPONENT GAME-BY-GAME STATISTICS

								_														
			Rushi	ing		R	\ecei\	/ing	g	Pass	sing			Kic	k Re	tur	ns	Pur	nt Re	turı	ns	tot
Date	Opponent	no.	yds	td	lg	no.	yds	td	lg	cmp-att-int	yds	td	lg	no.	yds	td	lg	no.	yds	td	lg	off
09/04/2023	Clemson	40	213	0	49	27	209	1	21	27-43-1	209	1	21	1	22	0	22	2	3	0	2	422
09/09/2023	Lafayette	33	126	0	18	9	87	1	17	9-18-2	87	1	17	1	0	0	0	0	0	0	0	213
09/16/2023	Northwestern	30	104	1	25	22	163	1	20	22-40-1	163	1	20	4	101	0	28	1	-3	0	0	267
09/23/2023	at UConn	37	89	1	39	13	114	0	24	13-28-0	114	0	24	3	66	0	25	3	25	0	16	203
Opponents	3	140	532	2	49	71	573	3	24	71-129-4	573	3	24	9	189	0	28	6	25	0	16	1105
Duke		142	802	15	44	75	896	3	49	75-109-0	896	3 4	49	3	40	0	22	7	102	0	29	1698

Opponents Averages

	Games	Avg/ rush	Avg/ catch	Pass effic	KR avg	PR avg	All purpose avg/game	Total offense avg/game
İ	4	3.8	8.1	93.8	21.0	4.2	329.8	276.3

		Т	ackle	s	Sacks	Fu	mble	Pass	Defe	nse	blkd	PAT a	ttemp	ots		off	
Date Opponent	ua	a	total	tfl-yds	no-yds	ff	fr-yds	int-yds	qbh	brup	kick	kick	rush	rcv	saf	t/o	pts
09/04/2023 Clemson	32	20	52	4.0-12	0-0	1	2-0	0-0	8	3	0	1-1	0	0	0	7	7
09/09/2023 Lafayette	30	52	82	3.0-3	0-0	1	1-0	0-0	0	0	0	1-1	0	0	0	0	7
09/16/2023 Northwester	n 24	46	70	5.0-12	2-9	0	0-0	0-0	1	1	0	2-2	0	0	0	0	14
09/23/2023 at UConn	33	28	61	3.0-4	0-0	1	0-0	0-0	0	4	0	1-1	0	0	0	0	7
Opponents	119	146	265	15.0-31	2-9	3	3-0	0-0	9	8	0	5-5	0	0	0	7	35
Duke	130	160	290	25.0-109	8-48	3	4-81	4-5	11	20	2	18-18	0	1	0	43	149

					Punt	ing					Field	l Goal	ls		Kic	koffs		
Date	Opponent	no.	yds	avg	long	blkd	tb	fc	50+	i20	md-att	long	blkd	no.	yds	avg	tb	ob
09/04/2023	Clemson	4	178	44.5	52	0	0	2	1	2	0-2	0	2	2	129	64.5	1	0
09/09/2023	Lafayette	4	153	38.3	48	0	0	0	0	2	0-0	0	0	2	85	42.5	0	1
09/16/2023	Northwestern	5	172	34.4	46	0	0	1	0	2	0-0	0	0	3	160	53.3	0	0
09/23/2023	at UConn	7	295	42.1	52	0	0	1	1	1	0-1	0	0	2	42	21.0	1	0
Opponents		20	798	39.9	52	0	0	4	2	7	0-3	0	2	9	416	46.2	2	1
Duke		10	529	52.9	70	0	1	2	6	4	5-7	50	0	27	1688	62.5	10	0









<u>tnon</u>	IY JE	. DE							
	_								
Solo	Ast	Total	TFL	QBS	INT	PBU	CF	FR	QBH
0	1	1	0.0-0	0.0-0	0	0	0	0	1
2	0	2	1.0-7	0.0-0	0	1	0	0	1
2	0	2	1.0-3	0.0-0	0	0	0	1	0
3	0	3	0.0-0	0.0-0	0	0	0	0	0
0	3	3	0.0-0	0.0-0	0	0	0	0	1
2	0	2	0.0-0	0.0-0	0	1	0	0	0
1	1	2	0.0-0	0.0-0	0	0	0	0	0
2	1	3	0.0-0	0.0-0	0	0	0	0	0
0	0	0	0.0-0	0.0-0	0	0	0	0	1
0	0	0	0.0-0	0.0-0	0	0	0	0	0
0	3	3	0.0-0	0.0-0	0	0	0	0	0
0	3	3	0.5-4	0.5-4	0	0	0	0	0
2	2	4	0.0-0	0.0-0	0	0	0	0	0
	Solo 0 2 3 3 0 2 1 2 0 0 0 0 0 0 0	Solo	0 1 1 2 0 2 3 0 3 0 3 3 2 0 2 1 1 2 2 1 3 0 0 0 0 0 0 0 0 0 0 3 3 0 3 3	Solo Ast Total TFL 0 1 1 0.0-0 2 0 2 1.0-7 2 0 2 1.0-3 3 0 3 0.0-0 0 3 3 0.0-0 2 0 2 0.0-0 1 1 2 0.0-0 2 1 3 0.0-0 0 0 0.0-0 0 0 0 0 0.0-0 0 3 3 0.0-0 0 3 3 0.0-0 0 3 3 0.5-4	Solo Ast Total TFL QBS 0 1 1 0.0-0 0.0-0 2 0 2 1.0-7 0.0-0 2 0 2 1.0-3 0.0-0 3 0 3 0.0-0 0.0-0 0 3 3 0.0-0 0.0-0 2 0 2 0.0-0 0.0-0 1 1 2 0.0-0 0.0-0 2 1 3 0.0-0 0.0-0 0 0 0.0-0 0.0-0 0 0 0.0-0 0.0-0 0 0 0.0-0 0.0-0 0 3 3 0.0-0 0.0-0 0 3 3 0.0-0 0.0-0 0 3 3 0.5-4 0.5-4	Solo Ast Total TFL QBS INT 0 1 1 0.0-0 0.0-0 0 2 0 2 1.0-7 0.0-0 0 2 0 2 1.0-3 0.0-0 0 3 0 3 0.0-0 0.0-0 0 0 3 3 0.0-0 0.0-0 0 2 0 2 0.0-0 0.0-0 0 1 1 2 0.0-0 0.0-0 0 2 1 3 0.0-0 0.0-0 0 0 0 0 0.0-0 0.0-0 0 0 0 0 0.0-0 0.0-0 0 0 0 0 0.0-0 0.0-0 0 0 3 3 0.0-0 0.0-0 0 0 3 3 0.0-0 0.0-0 0 0 3 3 <td>Solo Ast Total TFL QBS INT PBU 0 1 1 0.0-0 0.0-0 0 0 2 0 2 1.0-7 0.0-0 0 1 2 0 2 1.0-3 0.0-0 0 0 0 3 0 3 0.0-0 0.0-0 0 0 0 0 3 3 0.0-0 0.0-0 0 0 0 2 0 2 0.0-0 0.0-0 0 1 1 1 1 2 0.0-0 0.0-0 0 0 0 0 2 1 3 0.0-0 0.0-0 0 0 0 2 1 3 0.0-0 0.0-0 0 0 0 0 0 0 0.0-0 0.0-0 0 0 0 0 0 0 0.0-0 0<!--</td--><td>Solo Ast Total TFL QBS INT PBU CF 0 1 1 0.0-0 0.0-0 0 0 0 2 0 2 1.0-7 0.0-0 0 0 0 2 0 2 1.0-3 0.0-0 0 0 0 3 0 3 0.0-0 0.0-0 0 0 0 0 3 3 0.0-0 0.0-0 0 0 0 2 0 2 0.0-0 0.0-0 0 1 0 1 1 2 0.0-0 0.0-0 0 0 0 2 1 3 0.0-0 0.0-0 0 0 0 2 1 3 0.0-0 0.0-0 0 0 0 2 1 3 0.0-0 0.0-0 0 0 0 0 0 0</td><td>Solo Ast Total TFL QBS INT PBU CF FR 0 1 1 0.0-0 0.0-0 0 0 0 0 2 0 2 1.0-7 0.0-0 0 1 0 0 2 0 2 1.0-3 0.0-0 0 0 0 0 1 3 0 3 0.0-0 0.0-0 0</td></td>	Solo Ast Total TFL QBS INT PBU 0 1 1 0.0-0 0.0-0 0 0 2 0 2 1.0-7 0.0-0 0 1 2 0 2 1.0-3 0.0-0 0 0 0 3 0 3 0.0-0 0.0-0 0 0 0 0 3 3 0.0-0 0.0-0 0 0 0 2 0 2 0.0-0 0.0-0 0 1 1 1 1 2 0.0-0 0.0-0 0 0 0 0 2 1 3 0.0-0 0.0-0 0 0 0 2 1 3 0.0-0 0.0-0 0 0 0 0 0 0 0.0-0 0.0-0 0 0 0 0 0 0 0.0-0 0 </td <td>Solo Ast Total TFL QBS INT PBU CF 0 1 1 0.0-0 0.0-0 0 0 0 2 0 2 1.0-7 0.0-0 0 0 0 2 0 2 1.0-3 0.0-0 0 0 0 3 0 3 0.0-0 0.0-0 0 0 0 0 3 3 0.0-0 0.0-0 0 0 0 2 0 2 0.0-0 0.0-0 0 1 0 1 1 2 0.0-0 0.0-0 0 0 0 2 1 3 0.0-0 0.0-0 0 0 0 2 1 3 0.0-0 0.0-0 0 0 0 2 1 3 0.0-0 0.0-0 0 0 0 0 0 0</td> <td>Solo Ast Total TFL QBS INT PBU CF FR 0 1 1 0.0-0 0.0-0 0 0 0 0 2 0 2 1.0-7 0.0-0 0 1 0 0 2 0 2 1.0-3 0.0-0 0 0 0 0 1 3 0 3 0.0-0 0.0-0 0</td>	Solo Ast Total TFL QBS INT PBU CF 0 1 1 0.0-0 0.0-0 0 0 0 2 0 2 1.0-7 0.0-0 0 0 0 2 0 2 1.0-3 0.0-0 0 0 0 3 0 3 0.0-0 0.0-0 0 0 0 0 3 3 0.0-0 0.0-0 0 0 0 2 0 2 0.0-0 0.0-0 0 1 0 1 1 2 0.0-0 0.0-0 0 0 0 2 1 3 0.0-0 0.0-0 0 0 0 2 1 3 0.0-0 0.0-0 0 0 0 2 1 3 0.0-0 0.0-0 0 0 0 0 0 0	Solo Ast Total TFL QBS INT PBU CF FR 0 1 1 0.0-0 0.0-0 0 0 0 0 2 0 2 1.0-7 0.0-0 0 1 0 0 2 0 2 1.0-3 0.0-0 0 0 0 0 1 3 0 3 0.0-0 0.0-0 0

2022										
2023 Opponent	Solo	Ast	Total	TFL	QBS	INT	PBU	CF	FR	QBH
Clemson ¹³	1	0	1	0.0-0	0.0-0	0	0	0	0	0
Lafayette ¹⁴	2	0	2	1.0-1	0.0-0	0	0	0	0	0
Northwestern ¹⁵	1	2	3	0.5-1	0.0-0	0	0	0	0	1
Connecticut ¹⁶	1	0	1	0.0-0	0.0-0	0	0	0	0	0
Notre Dame										
NC State										
Florida State										
Louisville										
Wake Forest										
North Carolina										
Virginia										
Pittsburgh										

Year	G/GS	Solo	Ast	Total	TFL	QBS	INT	PBU	CF	FR	QBH
2022	13/12	14	14	28	2.5-14	0.5-4	0	2	0	1	4
2023	4/4	5	2	7	1.5-2	0.0-0	0	0	0	0	1
Total	17/16	19	16	35	4.0-16	0.5-4	0	2	0	1	5

Cameron Bergeron N

2021										
Opponent	Solo	Ast	Total	TFL	QBS	INT	PBU	CF	FR	QBH
Charlotte	0	0	0	0.0-0	0.0-0	0	0	0	0	0
North Carolina A&T	0	0	0	0.0-0	0.0-0	0	0	0	0	0
Northwestern	1	0	1	0.0-0	0.0-0	0	0	0	0	0
Kansas	0	0	0	0.0-0	0.0-0	0	0	0	0	0
North Carolina	0	0	0	0.0-0	0.0-0	0	0	0	0	0
Georgia Tech	0	0	0	0.0-0	0.0-0	0	0	0	0	0
Virginia	0	0	0	0.0-0	0.0-0	0	0	0	0	0
Wake Forest	0	0	0	0.0-0	0.0-0	0	0	0	0	0
Pittsburgh	0	0	0	0.0-0	0.0-0	0	0	0	0	0
Virginia Tech	0	0	0	0.0-0	0.0-0	0	0	0	0	0
Louisville	0	0	0	0.0-0	0.0-0	0	0	0	0	0
Miami	0	0	0	0.0-0	0.0-0	0	0	0	0	0

2022										
Opponent	Solo	Ast	Total	TFL	QBS	INT	PBU	CF	FR	QBH
Temple		- DNP -								
Northwestern	0	0	0	0.0-0	0.0-0	0	0	0	0	0
North Carolina A&T	0	0	0	0.0-0	0.0-0	0	0	0	0	0
Kansas	0	0	0	0.0-0	0.0-0	0	0	0	0	0
Virginia	0	0	0	0.0-0	0.0-0	0	0	0	0	0
Georgia Tech	0	0	0	0.0-0	0.0-0	0	0	0	0	0
North Carolina	0	0	0	0.0-0	0.0-0	0	0	0	0	0
Miami	1	0	1	0.0-0	0.0-0	0	0	1	1	0
Boston College	0	0	0	0.0-0	0.0-0	0	0	0	0	0
Virginia Tech		- DNP -								
Pittsburgh		- DNP -								
Wake Forest		- DNP -								
UCF		- DNP -								

2023										
Opponent	Solo	Ast	Total	TFL	QBS	INT	PBU	CF	FR	QBH
Clemson	0	0	0	0.0-0	0.0-0	0	0	0	0	0
Lafayette	0	0	0	0.0-0	0.0-0	0	0	0	0	0
Northwestern	0	0	0	0.0-0	0.0-0	0	0	0	0	0
Connecticut	1	0	1	0.0-0	0.0-0	0	0	0	0	0
Notre Dame										
NC State										
Florida State										
Louisville										
Wake Forest										
North Carolina										
Virginia										
Pittsburgh										

Year	-,	Solo	Ast	Total	TFL	QBS	INT	PBU	CF	FR	QBH
2021	12/0	1	0	1	0.0-0	0.0-0	0	0	0	0	0
2022	8/0	1	0	1	0.0-0	0.0-0	0	0	1	1	0
2023	4/0	1	0	1	0.0-0	0.0-0	0	0	0	0	0
Total	24/0	3	0	3	0.0-0	0.0-0	0	0	1	1	0

Al Blades Jr. CB

2018											
Opponent	Solo	Ast	Total	TFL	QBS	INT	PBU	CF	FR	QBH	
LSU	2	0	2	0.0-0	0.0-0	0	0	0	0	0	
Savannah State	0	1	1	0.0-0	0.0-0	0	0	0	0	0	
Toledo	0	0	0	0.0-0	0.0-0	0	0	0	0	0	
FIU	2	0	2	1.0-1	0.0-0	0	0	0	0	0	
North Carolina	1	1	2	0.0-0	0.0-0	0	0	0	0	0	
Florida State	1	0	1	0.0-0	0.0-0	0	0	0	0	0	
Virginia	0	0	0	0.0-0	0.0-0	0	0	0	0	0	
Boston College	0	1	1	0.0-0	0.0-0	0	0	0	0	0	
Duke	0	0	0	0.0-0	0.0-0	0	0	0	0	0	
Georgia Tech	0	0	0	0.0-0	0.0-0	0	0	0	0	0	
Virginia Tech	1	0	1	0.0-0	0.0-0	0	0	0	0	0	
Pittsburgh	2	0	2	0.0-0	0.0-0	0	0	0	0	0	
Wisconsin	0	1	1	0.0-0	0.0-0	0	0	0	0	0	

2019

Opponent	Solo	Ast	Total	TFL	QBS	INT	PBU	CF	FR	QBH	
Florida ¹	3	1	4	0.0-0	0.0-0	0	0	0	0	0	
North Carolina	1	1	2	0.0-0	0.0-0	0	0	0	0	0	
Bethune-Cookman	0	4	4	0.0-0	0.0-0	0	0	0	0	0	
Central Michigan	0	3	3	0.0-0	0.0-0	1	1	0	0	1	
Virginia Tech	1	0	1	0.0-0	0.0-0	0	0	0	0	0	
Virginia	3	1	4	0.0-0	0.0-0	0	1	0	0	0	
Georgia Tech	2	0	2	0.0-0	0.0-0	0	0	0	0	0	
Pittsburgh ²	4	0	4	0.0-0	0.0-0	0	1	0	0	0	
Florida State ³	0	0	0	0.0-0	0.0-0	0	0	0	0	0	
Louisville ⁴	2	2	4	0.0-0	0.0-0	1	1	0	0	0	
FIU⁵	0	0	0	0.0-0	0.0-0	0	1	0	0	0	
Duke ⁶	0	0	0	0.0-0	0.0-0	0	0	0	0	0	
Louisiana Tech ⁷	6	2	8	0.0-0	0.0-0	0	1	0	0	0	

2020

Opponent	Solo	Ast	Total	TFL	QBS	INT	PBU	CF	FR	QBH	
UAB ⁸	2	1	3	0.0-0	0.0-0	0	2	0	0	0	
Louisville9	5	1	6	0.0-0	0.0-0	1	1	0	0	0	
Florida State ¹⁰	1	0	1	0.0-0	0.0-0	1	0	0	0	0	
Clemson ¹¹	4	0	4	0.0-0	0.0-0	0	1	0	0	0	
Pittsburgh ¹²	0	1	1	0.0-0	0.0-0	0	2	0	0	0	
Virginia ¹³	2	3	5	0.0-0	0.0-0	0	0	0	0	0	
N.C. State ¹⁴	3	2	5	0.0-0	0.0-0	0	1	0	0	0	
Virginia Tech	2	2	4	0.0-0	0.0-0	0	0	0	0	0	
Duke		- DNP	-								
North Carolina		- DNP	-								
Oklahoma State		- DNP	-								



2021											
Opponent	Solo	Ast	Total	TFL	QBS	INT	PBU	CF	FR	QBH	
Alabama	1	1	2	0.5-2	0.0-0	0	0	0	0	0	
Appalachian State	0	0	0	0.0-0	0.0-0	0	0	0	0	0	
Michigan State		- DNP -	•								
Central Conn. State	0	2	2	0.0-0	0.0-0	0	0	0	0	0	
Virginia		- DNP -									
North Carolina		- DNP -	•								
N.C. State		- DNP -									
Pittsburgh		- DNP -	•								
Georgia Tech		- DNP -	•								
Florida State		- DNP -									
Virginia Tech		- DNP -	•								
Duke		- DNP -									

2022											
Opponent	Solo	Ast	Total	TFL	QBS	INT	PBU	CF	FR	QBH	
Bethune-Cookman	0	0	0	0.0-0	0.0-0	0	0	0	0	0	
Southern Miss	0	1	1	0.0-0	0.0-0	0	0	0	0	0	
Texas A&M	1	0	1	0.0-0	0.0-0	0	0	0	0	0	
Middle Tennessee	0	0	0	0.0-0	0.0-0	0	0	0	0	0	
North Carolina	0	0	0	0.0-0	0.0-0	0	0	0	0	0	
Virginia Tech	0	0	0	0.0-0	0.0-0	0	0	0	0	0	
Duke	4	1	5	0.0-0	0.0-0	0	1	0	0	0	
Virginia ¹⁵	3	0	3	0.0-0	0.0-0	0	0	0	0	0	
Florida State	0	0	0	0.0-0	0.0-0	0	0	0	0	0	
Georgia Tech	0	0	0	0.0-0	0.0-0	0	0	0	0	0	
Clemson	1	0	1	0.0-0	0.0-0	0	0	0	0	0	
Pittsburgh		- DNP	-								

2023										
Opponent	Solo	Ast	Total	TFL	QBS	INT	PBU	CF	FR	QBH
Clemson ¹⁶	2	2	4	0.0-0	0.0-0	0	1	0	0	1
Lafayette	0	0	0	0.0-0	0.0-0	0	0	0	0	0
Northwestern ¹⁷	2	1	3	0.0-0	0.0-0	0	0	0	0	0
Connecticut ¹⁸	0	2	2	0.0-0	0.0-0	0	1	0	0	0
Notre Dame										
NC State										
Florida State										
Louisville										
Wake Forest										
North Carolina										
Virginia										
Pittsburgh										

Year	G/GS	Solo	Ast	Total	TFL	QBS	INT	PBU	CF	FR	QBH	
2018	13/0	9	4	13	1.0-1	0.0-0	0	0	0	0	0	
2019	13/7	22	14	36	0.0-0	0.0-0	2	6	0	0	1	
2020	8/7	19	10	29	0.0-0	0.0-0	2	7	0	0	0	
2021	3/0	1	3	4	0.5-2	0.0-0	0	0	0	0	0	
2022	11/1	9	2	11	0.0-0	0.0-0	0	1	0	0	0	
2023	4/3	4	5	9	0.0-0	0.0-0	0	2	0	0	1	
Total	52/18	64	38	102	1.5-3	0.0-0	4	16	0	0	2	

NOTE: Played the 2018, 2019, 2020, 2021, and 2022 seasons at Miami **NOTE:** Blocked one punt against Louisville (11/9/2019)

2020	P	V.J		TD	P1	V-1-		
Opponent Notre Dame	Rec	Yds – DNP –	Lg	TD	Rush	Yds	Lg	TD
Boston College		- DNP -						
Virginia	0	0	0	0	0	0	0	0
Virginia Tech	3	36	13	0	0	0	0	0
Syracuse	0	0	0	0	0	0	0	0
NC State		- DNP -						
Charlotte	0	0	0	0	0	0	0	0
North Carolina		- DNP -						
Georgia Tech	0	0	0	0	0	0	0	0
Miami	0	0	0	0	0	0	0	0
Florida State	0	0	0	0	0	0	0	0
2021								
Opponent Charlotte	Rec	Yds – DNP –	Lg	TD	Rush	Yds	Lg	TD
North Carolina A&T	0	0	0	0	0	0	0	0
Northwestern		- DNP -						
Kansas	0	0	0	0	0	0	0	0
North Carolina		- DNP -		-	-			
Georgia Tech	0	0	0	0	0	0	0	0
Virginia	1	9	0	0	0	0	0	0
Wake Forest		– DNP –						
Pittsburgh		- DNP -						
Virginia Tech	2	13	11	0	0	0	0	0
Louisville	1	4	4	0	0	0	0	0
Miami	1	14	14	0	0	0	0	0
2022								
Opponent	Rec	Yds	Lg	TD	Rush	Yds	Lg	TD
Temple	0	0	0	0	0	0	0	0
Northwestern		- DNP -						
North Carolina A&T	0	0	0	0	0	0	0	0
Kansas	•	- DNP -	•			•	•	•
Virginia	0	0	0	0	0	0	0	0
Georgia Tech	1	6	6	0	0	0	0	0
North Carolina	1	12	12	0	0	0	0	0
Miami Boston College	0	0	0	0	0	0	0	0
Virginia Tech	0	0	0	0	0	0	0	0
Pittsburgh	0	0	0	0	0	0	0	0
Wake Forest	0	0	0	0	0	0	0	0
UCF	0	0	0	0	0	0	0	0
2023 Opponent	Rec	Yds	Lg	TD	Rush	Yds	Lg	TD
Clemson	Nec	- DNP -	Ly	10	Kusii	ius	Ly	ייי
Lafayette	2	16	12	0	0	0	0	0
Northwestern	0	0	0	0	0	0	0	0
Connecticut	0	0	0	0	0	0	0	0
Notre Dame								
NC State								
Florida State								
Louisville								
Wake Forest								
North Carolina								
Virginia								
Pittsburgh								
Year	G/GS	Rec		Yards	Avg.	TD		Lg
2020	7/0	3		36	12.00	0		13
2021	7/0	5		40	8.00	0		14
2022	11/0	2		18	9.00	0		12
2023	3/0	2		16	8.00	0		12
	3/0				0.00	U		14
Total	28/0	12		110	9.16	0		14



2019	_		_				_	
Opponent Alabamai	Rec 1	Yds 2	Lg 2	TD 0	Rush O	Yds O	Lg 0	TD 0
Alabama¹ North Carolina A&T²	8	105	38	2	0	0	0	0
Middle Tennessee ³	6	46	14	1	0	0	0	0
Virginia Tech⁴	3	6	8	0	0	0	0	0
Pittsburgh ⁵	5	27	13	0	0	0	0	0
Georgia Tech ⁶	4	68	42	0	0	0	0	0
Virginia ⁷	4	3	5	0	1	<u>2</u> -4	-4	0
North Carolina ⁸ Notre Dame ⁹	<u>6</u> 3	37 11	20 6	0	1 0	0	0	0
Syracuse ¹⁰	2	0	4	0	0	0	0	0
Wake Forest ¹¹	1	33	33	0	2	4	3	0
Miami ¹²	3	82	49	1	0	0	0	0
2020 Opponent	Rec	Yds	Lg	TD	Rush	Yds	Lg	TD
Notre Dame ¹³	5	62	25	0	0	0	0	0
Boston College ¹⁴	1	3	3	0	0	0	0	0
Virginia ¹⁵	2	40	34	0	0	0	0	0
Virginia Tech ¹⁶	2	15	8	0	0	0	0	0
Syracuse ¹⁷	3	38	26	1	0	0	0	0
NC State ¹⁸	4	29	12	0	0	0	0	0
Charlotte ¹⁹ North Carolina ²⁰	4	36 34	14 12	0	0	0	0	0
Georgia Tech ²¹	4	50	22	0	1	-4	0	0
Miami ²²	6	21	12	0	0	0	0	0
Florida State ²³	4	21	9	0	0	0	0	0
Opponent	KOR	Yds	Lg	TD	PR	Yds	Lg	TD
Notre Dame ¹³	0	0	0	0	0	0	0	0
Boston College ¹⁴	0	0	0	0	0	0	0	0
Virginia ¹⁵	0	0	0	0	1	3	3	0
Virginia Tech ¹⁶	0	0	0	0	1	0	0	0
Syracuse ¹⁷	0	0	0	0	0	0	0	0
NC State ¹⁸	0	0	0	0	0	0	0	0
Charlotte ¹⁹	0	0	0	0	0	0	0	0
North Carolina ²⁰ Georgia Tech ²¹	0	0	0	0	0	0	0	0
Miami ²²	0	0	0	0	0	0	0	0
Florida State ²³	0	0	0	0	0	0	0	0
2021								
2021 Opponent	Rec	Yds	Lg	TD	Rush	Yds	Lg	TD
Charlotte ²⁴	4	25	16	0	0	0	ó	0
N 11 0 " 10=0=			25	0	0	0	0	0
	5	98	35					
Northwestern ²⁶	5 5	32	18	0	0	0	0	0
Northwestern ²⁶ Kansas ²⁷	5 5 5	32 67	18 26	1	0	0	0	0
Northwestern ²⁶ Kansas ²⁷ North Carolina ²⁸	5 5 5 6	32 67 103	18 26 80	1	0 0 0	0	0	0
North Carolina ²⁸ Georgia Tech ²⁹	5 5 5 6 5	32 67 103 103	18 26 80 36	1 1 0	0 0 0	0 0 7	0 0 7	0 0 0
Northwestern ²⁶ Kansas ²⁷ North Carolina ²⁸ Georgia Tech ²⁹ Virginia ³⁰	5 5 5 6 5	32 67 103 103 53	18 26 80 36 19	1 1 0 0	0 0 0 1	0 0 7 0	0 0 7 0	0 0 0
Northwestern ²⁶ Kansas ²⁷ North Carolina ²⁸ Georgia Tech ²⁹ Virginia ³⁰	5 5 5 6 5	32 67 103 103 53 50	18 26 80 36 19 39	1 1 0	0 0 0	0 0 7	0 0 7	0 0 0 0
Northwestern ²⁶ Kansas ²⁷ North Carolina ²⁸ Georgia Tech ²⁹ Virginia ³⁰ Wake Forest ³¹ Pittsburgh	5 5 5 6 5 5 3	32 67 103 103 53	18 26 80 36 19	1 1 0 0	0 0 0 1 0	0 0 7 0	0 0 7 0 0	0 0 0
Northwestern ²⁶ Kansas ²⁷ North Carolina ²⁸ Georgia Tech ²⁹ Virginia ³⁰ Wake Forest ³¹ Pittsburgh Virginia Tech Louisville ³²	5 5 6 5 5 3 3 4 7	32 67 103 103 53 50 78 21	18 26 80 36 19 39 32 12	1 0 0 0 1 0	0 0 0 1 0 0 0 0	0 0 7 0 0 0 0	0 0 7 0 0 0 0	0 0 0 0 0 0
Northwestern ²⁶ Kansas ²⁷ North Carolina ²⁸ Georgia Tech ²⁹ Virginia ³⁰ Wake Forest ³¹ Pittsburgh Virginia Tech	5 5 6 5 5 3 3	32 67 103 103 53 50 78 21	18 26 80 36 19 39 32	1 1 0 0 0 1	0 0 0 1 0 0 0	0 0 7 0 0 0	0 0 7 0 0 0	0 0 0 0 0
Northwestern ²⁶ Kansas ²⁷ North Carolina ²⁸ Georgia Tech ²⁹ Virginia ³⁰ Wake Forest ³¹ Pittsburgh Virginia Tech Louisville ³²	5 5 6 5 5 3 3 4 7	32 67 103 103 53 50 78 21	18 26 80 36 19 39 32 12	1 0 0 0 1 0	0 0 0 1 0 0 0 0	0 0 7 0 0 0 0	0 0 7 0 0 0 0	0 0 0 0 0 0
Northwestern ²⁶ Kansas ²⁷ North Carolina ²⁸ Georgia Tech ²⁹ Virginia ³⁰ Wake Forest ³¹ Pittsburgh Virginia Tech Louisville ³² Miami ³³	5 5 6 5 5 3 3 4 7	32 67 103 103 53 50 78 21	18 26 80 36 19 39 32 12	1 0 0 0 1 0	0 0 0 1 0 0 0 0	0 0 7 0 0 0 0	0 0 7 0 0 0 0	0 0 0 0 0 0
Northwestern ²⁶ Kansas ²⁷ North Carolina ²⁸ Georgia Tech ²⁹ Virginia ³⁰ Wake Forest ³¹ Pittsburgh Virginia Tech Louisville ³² Miami ³³ 2022 Opponent Temple ³⁴	5 5 5 6 5 5 3 3 4 7 4	32 67 103 103 53 50 78 21 55 33	18 26 80 36 19 39 32 12 19 11	1 1 0 0 0 1 0 0 0 0 0	0 0 0 1 0 0 0 0 1 0	0 0 7 0 0 0 0 0 6 0	0 0 7 0 0 0 0 0 6 0	0 0 0 0 0 0 0 1 0
Northwestern ²⁶ Kansas ²⁷ North Carolina ²⁸ Georgia Tech ²⁹ Virginia ³⁰ Wake Forest ³¹ Pittsburgh Virginia Tech Louisville ³² Miami ³³ 2022 Opponent Temple ³⁴ Northwestern ³⁵	5 5 5 6 5 5 3 3 4 7 4	32 67 103 103 53 50 78 21 55 33 Yds 90 108	18 26 80 36 19 39 32 12 19 11 Lg 32 51	1 1 0 0 0 1 0 0 0 0 0	0 0 0 1 0 0 0 0 1 0 0 0 0 0 0 0 0 0 0 0	0 0 7 0 0 0 0 0 6 0	0 0 7 0 0 0 0 0 6 0	0 0 0 0 0 0 0 1 0
Northwestern ²⁶ Kansas ²⁷ North Carolina ²⁸ Georgia Tech ²⁹ Virginia ³⁰ Wake Forest ³¹ Pittsburgh Virginia Tech Louisville ³² Miami ³³ 2022 Opponent Temple ³⁴ Northwestern ³⁵ North Carolina A&T ³⁶	5 5 5 6 5 5 3 3 4 7 4	32 67 103 103 53 50 78 21 55 33 Yds 90 108	18 26 80 36 19 39 32 12 19 11 Lg 32 51 0	1 1 0 0 0 1 1 0 0 0 0	0 0 0 1 0 0 0 0 1 0 0 0 0 0 0 0 0 0 0 0	0 0 7 0 0 0 0 0 6 0 0 7	0 0 7 0 0 0 0 0 6 0	0 0 0 0 0 0 0 1 0 0 TD 0
Northwestern ²⁶ Kansas ²⁷ North Carolina ²⁸ Georgia Tech ²⁹ Virginia ³⁰ Wake Forest ³¹ Pittsburgh Virginia Tech Louisville ³² Miami ³³ 2022 Opponent Temple ³⁴ Northwestern ³⁵ North Carolina A&T ³⁶ Kansas ³⁷	5 5 5 6 5 5 3 3 4 7 4 Rec 6 6 0 5	32 67 103 103 53 50 78 21 55 33 Yds 90 108 0	18 26 80 36 19 39 32 12 19 11 Lg 32 51 0	1 1 0 0 0 0 1 1 0 0 0 0 0 0 0 0 0 0 0 0	0 0 0 1 1 0 0 0 0 1 1 0 0 Rush 0 0	0 0 7 0 0 0 0 6 0 0 Yds 0 0	0 0 7 0 0 0 0 6 0	0 0 0 0 0 0 0 1 0 0 TD 0
Northwestern ²⁶ Kansas ²⁷ North Carolina ²⁸ Georgia Tech ²⁹ Virginia ³⁰ Wake Forest ³¹ Pittsburgh Virginia Tech Louisville ³² Miami ³³ 2022 Opponent Temple ³⁴ Northwestern ³⁵ North Carolina A&T ³⁶ Kansas ³⁷ Virginia ³⁸	5 5 5 6 5 5 3 3 4 7 4 Rec 6 6 0 5	32 67 103 103 53 50 78 21 55 33 Yds 90 108 0	18 26 80 36 19 39 32 12 19 11 Lg 32 51 0 40 23	1 1 0 0 0 0 1 0 0 0 0 0 0 0 0 0 0 0 0 0	0 0 0 1 1 0 0 0 0 1 0 0 Rush 0 0	0 0 7 0 0 0 0 0 6 0 0 Yds 0 0	0 0 7 0 0 0 0 6 0 0 Lg 0 0	0 0 0 0 0 0 0 1 1 0
Northwestern ²⁶ Kansas ²⁷ North Carolina ²⁸ Georgia Tech ²⁹ Virginia ³⁰ Wake Forest ³¹ Pittsburgh Virginia Tech Louisville ³² Miami ³³ 2022 Opponent Temple ³⁴ Northwestern ³⁵ North Carolina A&T ³⁶ Kansas ³⁷ Virginia ³⁸ Georgia Tech	5 5 5 6 5 3 3 4 7 4 Rec 6 6 6 0 5 5	32 67 103 103 53 50 78 21 55 33 Yds 90 108 0 93 65	18 26 80 36 19 39 32 12 19 11 Lg 40 23 0	1 1 0 0 0 0 1 0 0 0 0 0 0 0 0 0 0 0 0 0	0 0 0 1 0 0 0 0 1 0 0 Rush 0 0 0	0 0 7 0 0 0 0 0 6 0 0 Yds 0 0	0 0 7 0 0 0 0 0 6 0 0 0 0 0 0 0 0 0 0 0	0 0 0 0 0 0 0 0 0 0 0 0 0 0 0 0 0 0 0
Northwestern ²⁶ Kansas ²⁷ North Carolina ²⁸ Georgia Tech ²⁹ Virginia ³⁰ Wake Forest ³¹ Pittsburgh Virginia Tech Louisville ³² Miami ³³ 2022 Opponent Temple ³⁴ Northwestern ³⁵ North Carolina A&T ³⁶ Kansas ³⁷ Virginia ³⁸ Georgia Tech North Carolina ³⁹	5 5 5 6 5 5 3 3 4 7 4 Rec 6 6 0 5	32 67 103 103 53 50 78 21 55 33 Yds 90 108 0	18 26 80 36 19 39 32 12 19 11 Lg 32 51 0 40 23	1 1 0 0 0 0 1 0 0 0 0 0 0 0 0 0 0 0 0 0	0 0 0 1 1 0 0 0 0 1 0 0 Rush 0 0	0 0 7 0 0 0 0 0 6 0 0 Yds 0 0	0 0 7 0 0 0 0 6 0 0 Lg 0 0	0 0 0 0 0 0 0 0 0 0 0 0 0 0 0 0 0 0 0
Northwestern ²⁶ Kansas ²⁷ North Carolina ²⁸ Georgia Tech ²⁹ Virginia ³⁰ Wake Forest ³¹ Pittsburgh Virginia Tech Louisville ³² Miami ³³ 2022 Opponent Temple ³⁴ Northwestern ³⁵ North Carolina A&T ³⁶ Kansas ³⁷ Virginia ³⁸ Georgia Tech North Carolina ³⁹ Miami ⁴⁰ Boston Colleqe ⁴¹	5 5 5 6 5 5 3 3 4 7 4 Rec 6 6 6 0 5 5	32 67 103 103 53 50 78 21 55 33 Yds 90 108 0 93 65 0	18 26 80 36 19 39 32 12 19 11 Lg 32 51 0 40 23 0 16	1 1 0 0 0 0 1 0 0 0 0 0 0 0 0 0 0 0 0 0	0 0 0 1 0 0 0 0 0 1 0 0 Rush 0 0 0	0 0 7 0 0 0 0 0 6 0 0 7 6 0 0 0 0 0 0 0	0 0 7 0 0 0 0 6 0 0 0 0 0 0 0 0 0 0 0 0	0 0 0 0 0 0 0 0 0 0 0 0 0 0 0 0 0 0 0
Northwestern ²⁶ Kansas ²⁷ North Carolina ²⁸ Georgia Tech ²⁹ Virginia ³⁰ Wake Forest ³¹ Pittsburgh Virginia Tech Louisville ³² Miami ³³ 2022 Opponent Temple ³⁴ Northwestern ³⁵ North Carolina A&T ³⁶ Kansas ³⁷ Virginia ³⁸ Georgia Tech North Carolina ³⁹ Miami ⁴⁰ Boston Colleqe ⁴¹	5 5 5 6 5 5 3 3 4 7 4 Rec 6 6 0 5 5	32 67 103 103 53 50 78 21 55 33 Yds 90 108 0 93 65 0 55 24 94	18 26 80 36 19 39 32 12 19 11 Lg 32 51 0 40 23 0 16 20	1 1 0 0 0 0 1 0 0 0 0 0 0 0 0 0 0 0 0 0	0 0 0 1 0 0 0 0 0 1 0 0 0 0 0 0 0 0 0 0	0 0 7 0 0 0 0 6 0 0 0 0 0 0 0 0 0 0 0 0	0 0 7 0 0 0 0 6 0 0 0 0 0 0 0 0 0 0 0 0	00 00 00 00 00 00 00 00 00 00 00 00 00
Northwestern ²⁶ Kansas ²⁷ North Carolina ²⁸ Georgia Tech ²⁹ Virginia ³⁰ Wake Forest ³¹ Pittsburgh Virginia Tech Louisville ³² Miami ³³ 2022 Opponent Temple ³⁴ Northwestern ³⁵ North Carolina A&T ³⁶ Kansas ³⁷ Virginia ³⁸ Georgia Tech North Carolina ³⁹ Miami ⁴⁰ Boston College ⁴¹ Virginia Tech ⁴² Pittsburgh ⁴³	5 5 5 5 5 5 3 3 4 7 4 7 4 Rec 6 6 0 5 6 0 6 0 6 0 6 0 6 0 6 0 6 0 6 0	32 67 103 103 53 50 78 21 55 33 Yds 90 108 0 93 65 0 55 32 48 94 52	18 26 80 36 19 39 32 12 19 11 Lg 32 51 0 40 23 0 16 20 21 21 35 28	1 1 0 0 0 0 1 0 0 0 0 0 0 0 0 0 0 0 0 0	0 0 0 0 1 0 0 0 0 0 1 0 0 0 0 0 0 0 0 0	0 0 7 0 0 0 0 0 6 0 0 0 0 0 0 0 0 0 0 0	0 0 7 0 0 0 0 0 0 0 0 0 0 0 0 0 0 0 0 0	00 00 00 00 00 00 00 00 00 00 00 00 00
Northwestern ²⁶ Kansas ²⁷ North Carolina ²⁸ Georgia Tech ²⁹ Virginia ³⁰ Wake Forest ³¹ Pittsburgh Virginia Tech Louisville ³² Miami ³³ 2022 Opponent Temple ³⁴	5 5 5 6 5 5 3 3 4 7 4 8 8 6 6 6 6 0 0 5 6 6 0 0 0 0 0 0 0 0 0 0 0	32 67 103 103 53 50 78 21 55 33 Yds 90 108 0 93 65 0 55 24 94	18 26 80 36 19 39 32 12 19 11 Lg 32 51 0 40 23 0 16 20 21 35	1 1 0 0 0 0 1 1 0 0 0 0 0 0 0 0 0 0 0 0	0 0 0 0 1 0 0 0 0 1 0 0 0 0 0 0 0 0 0 0	0 0 7 0 0 0 0 6 0 0 0 0 0 0 0 0 0 0 0 0	0 0 7 0 0 0 0 0 6 0 0 0 0 0 0 0 0 0 0 0	0 0 0 0 0 0 0 0

Opponent	KOR	Yds	Lg	TD		PR	Yds	Lg	Т
emple ³⁴ Iorthwestern ³⁵	0	0	0	0		<u>1</u> 1	<u>0</u> -11	0	
lorth Carolina A&T ³⁶	0	0	0	0		2	41	24	
ansas ³⁷	0	0	0	0		0	0	0	
irginia ³⁸	1	24	24	0		1	43	43	
eorgia Tech	0	0	0	0		1	19	19	
lorth Carolina ³⁹	0	0	0	0		1	3	3	
fiami ⁴⁰	0	0	0	0		0	0	0	
oston College41	0	0	0	0		0	0	0	
'irginia Tech ⁴²	0	0	0	0		1	22	22	
ittsburgh ⁴³	1	2	2	0		1	-4	-4	
Vake Forest⁴⁴	0	0	0	0		0	0	0	
JCF ⁴⁵	0	0	0	0		0	0	0	
2023	D	V.1-				D t	W.1-		
Opponent	Rec	Yds	Lg	TD		Rush	Yds	Lg	T
Clemson ⁴⁶	5	32	10	0		0	0	0	
afayette ⁴⁷	4	38	16	0		0	0	0	
Northwestern ⁴⁸	5	112	34			0	0	0	
Connecticut ⁴⁹	6	76	24	0		0	0	0	
lotre Dame IC State									
Torida State									
ouisville									
Vake Forest									
Vake rorest North Carolina									
irginia									
ittsburgh									
•									
Opponent	KOR	Yds	Lg	TD		PR	Yds	Lg 27	1
Clemson ⁴⁶	0	0	0	0		2	27	27	
.afayette ⁴⁷	0	0	0	0		1	2	2	
lorthwestern ⁴⁸	0	0	0	0		0	0	0	
Connecticut ⁴⁹	0	0	0	0		4	73	29	
lotre Dame									
IC State									
Florida State									
ouisville									
Wake Forest									
North Carolina									
/irginia Pittsburgh									
ittsburgii									
Year G/G	S	Rec	Ya	rds	Avg.	TD		Lg	
2019 12/1		46		20	9.13	4		49	
						2			
2020 11/1		39		49	8.95			34	
2021 12/1		56		18	12.82	3		80	
2022 13/1		62		73	14.08	4		51	
2023 4/4		20	2	58	12.90	1		34	
otal 52/4		223		618	11.73	14		80	
Year G/G	S	Rush	Ya	rds	Avg.	TD		Lg	
2019 12/1		4		2	0.50	0		3	
2020 11/1		1		- <u>-</u> -4	-4.00	0		0	
2021 12/1		2		i3	6.50	1		7	
2022 13/1		0		0		0		0	
					0.00				
2023 4/4 Total 52/ 4		7		0 11	0.00 1.57	0 1		0 7	
								1-	
/ear G/G 2019 12/1		PR 0		r ds O	Avg.	TD 0		Lg 0	
2020 11/1		2		3	1.50	0		3	
2021 12/1		0		0	-	0		0	
2022 13/1		9		13	12.55	0		43	
2023 4/4 Fotal 52/ 4		7 18		00 1 6	14.28 12.00	0		29 43	
iviai 32/4	•7	10	2	IU	12.00	U		43	
Year G/G		KOR		rds	Avg.	TD		Lg	
2019 12/1		0		0	-	0		0	
2020 11/1		0		0	-	0		0	
2021 12/1		0		0	-	0		0	
2022 13/1		2		26	13.00	0		24	
2023 4/4		0 2		0 26	0.00 13.00	0		0 24	

0

0.00 **13.00**

26

24

Total

4/4 **52/49**



2019 Opponent	Solo	Ast	Total	TFL	QBS	INT	PBU	CF	FR	QBH
Mabama	0	1	1	0.0-0	0.0-0	0	0	0	0	0
lorth Carolina A&T	0	0	0	0.0-0	0.0-0	0	0	0	0	
Middle Tennessee		- DNP -								
/irginia Tech		- DNP -								
Pittsburgh Georgia Tech		– DNP – – DNP –								
/irginia	0	0	0	0.0-0	0.0-0	0	0	0	0	(
North Carolina		– DNP –		0.0 0	0.0 0					
lotre Dame		– DNP –								
Svracuse		- DNP -								
Wake Forest		– DNP –								
Miami		– DNP –								
2020										
Opponent	Solo	Ast	Total	TFL	QBS	INT	PBU	CF	FR	QBH
Notre Dame	0	1	1	0.0-0	0.0-0	0	0	0	0	
Boston College	0	1	1	0.5-3	0.5-3	0	0	0	0	(
/irginia¹	0	4	4	0.0-0	0.0-0	0	0	0	0	(
/irginia Tech	0	1	1	0.5-4	0.5-4	0	0	0	0	(
Syracuse	0	0	0	0.0-0	0.0-0	0	0	0	0	(
NC State	0	0	0	0.0-0	0.0-0	0	0	0	0	(
Charlotte	0	0	0	0.0-0	0.0-0	0	0	0	0	(
North Carolina	1	0	1	0.0-0	0.0-0	0	0	0	0	(
Georgia Tech	2	1	3	1.0-5	0.0-0	0	0	0	0	(
Miami	0	0	0	0.0-0	0.0-0	0	0	0	0	(
Florida State	11	0	1	1.0-3	0.0-0	0	0	0	0	(
2021										
Opponent	Solo	Ast	Total	TFL	QBS	INT	PBU	CF	FR	QBH
Charlotte ²	3	1	4	0.0-0	0.0-0	0	0	0	0	(
North Carolina A&T3	1	3	4	0.5-0	0.0-0	0	0	0	0	2
Northwestern4	2	1	3	1.0-11	1.0-11	0	1	2	0	
Kansas ⁵	<u>2</u> 1	3	4	1.0-1	0.0-0	0	0	0	0	
North Carolina ⁶		4	4	2.0-11	1.5-10	0	0	1	0	(
Georgia Tech ⁷	1	0	<u>5</u> 1	0.0-0	0.0-0 1.0-8	0	1	1	0	
Virginia ⁸ Wake Forest ⁹	0	0	0	1.0-8	0.0-0	0	1	0	0	
Pittsburgh ¹⁰	1	1	2	0.0-0 1.0-1	1.0-1	0	0	0	0	(
Virginia Tech ¹¹	2	4	6	1.0-3	0.0-0	0	0	0	0	
Louisville ¹²	0	1	1	0.0-0	0.0-0	0	0	0	0	
Miami ¹³	0	3	3	0.0-0	0.0-0	0	0	0	0	Č
2022										
Opponent	Solo	Ast	Total	TFL	QBS	INT	PBU	CF	FR	QBH
Temple ¹⁴	1	1	2	1.5-11	0.5-4	0	0	0	0	
Northwestern ¹⁵	3	1	4	1.0-4	1.0-4	0	0	1	0	(
North Carolina A&T ¹⁶	0	1	1	0.0-0	0.0-0	0	0	0	1	(
Kansas ¹⁷	0	1	1	0.0-0	0.0-0	0	0	0	0	(
Virginia ¹⁸	0	1	1	0.5-1	0.0-0	0	1	0	0	(
Georgia Tech ¹⁹	6	3	9	1.0-1	0.0-0	0	0	0	0	(
North Carolina ²⁰	3	0	3	2.0-17	1.0-9	0	0	1	1	(
Miam ²¹	2	0	2	1.0-11	0.0-0	0	0	1	1	(
Boston College ²²	2	3	5	2.0-10	2.0-10	0	0	0	0	2
/irginia Tech ²³	0	0	0	0.0-0	0.0-0	0	1	0	0	
Pittsburgh ²⁴	2	1	3	0.0-0	0.0-0	0	0	0	0	
Wake Forest ²⁵ UCF ²⁶	1	0	1	2.0-7 0.0-0	1.0-6 0.0-0	0	2	0	0	(
		<u> </u>		0.0-0	0.0 0	U		<u> </u>	U	
2023 Opponent	Solo	Ast	Total	TFL	QBS	INT	PBU	CF	FR	QBH
Clemson ²⁷	1	6	7	0.0-0	0.0-0	0	1	0	0	QDI
Lafayette ²⁸	0	1	1	0.0-0	0.0-0	0	0	0	0	
Northwestern ²⁹	0	2	2	0.5-1	0.0-0	0	1	0	0	
Connecticut ³⁰	0	2	2	0.0-0	0.0-0	0	0	0	1	(
Notre Dame									· ·	
NC State										
Florida State										
_ouisville										
Vake Forest										
North Carolina										

Year	G/GS	Solo	Ast	Total	TFL	QBS	INT	PBU	CF	FR	QBH
2019	3/0	0	1	1	0.0-0	0.0-0	0	0	0	0	0
2020	11/1	4	8	12	3.0-15	1.0-7	0	0	0	0	0
2021	12/12	14	23	37	7.5-35	4.5-30	0	3	4	0	6
2022	13/13	21	15	36	11.0-62	5.5-33	0	4	3	3	5
2023	4/4	1	11	12	0.5-1	0.0-0	0	2	0	1	0
Total	43/30	40	58	98	22.0-113	11.0-70	0	9	7	4	11
Year	G/GS	Rec	Yards	Avg.	TD	Lg					
Year 2019	G/GS 3/0	Rec 0	Yards 0	Avg.	TD 0	Lg 0					
	-					-					
2019	3/0	0	0	0	0	0					
2019 2020	3/0 11/1	0	0 11	0 11.00	0	0					
2019 2020 2021	3/0 11/1 12/12	0 1 0	0 11 0	0 11.00	0 0 0	0 11 0					
2019 2020 2021 2022	3/0 11/1 12/12 13/13	0 1 0 0	0 11 0 0	0 11.00 -	0 0 0	0 11 0 0					

NOTE: Returned a fumble 35 yards for a TD vs. North Carolina A&T, 2022 **NOTE:** Returned a fumble 26 yards for a TD vs. UConn, 2023

Jaylen Coleman RB

2019								
Opponent	Rush	Yds	Lg	TD	Rec	Yds	Lg	TD
Alabama		- DNP -						
North Carolina A&T	5	34	23	0	0	0	0	0
Middle Tennessee	1	-6	-6	0	0	0	0	0
Virginia Tech		- DNP -						
Pittsburgh	0	0	0	0	0	0	0	0
Georgia Tech	4	8	5	0	0	0	0	0
Virginia	3	1	2	0	0	0	0	0
North Carolina	0	0	0	0	0	0	0	0
Notre Dame		- DNP -						
Syracuse	2	5	3	0	0	0	0	0
Wake Forest	0	0	0	0	0	0	0	0
Miami	0	0	0	0	0	0	0	0

2020

Opponent	Rush	Yds	Lg	TD	Rec	Yds	Lg	TD
Notre Dame		- DNP -						
Boston College		- DNP -						
Virginia		- DNP -						
Virginia Tech		- DNP -						
Syracuse		- DNP -						
NC State		- DNP -						
Charlotte	0	0	0	0	0	0	0	0
North Carolina		- DNP -						
Georgia Tech		- DNP -						
Miami		- DNP -						
Florida State	0	0	0	0	0	0	0	0

2021

Opponent	Rush	Yds	Lg	TD		Rec	Yds	Lg	TD
Charlotte		- DNP -							
North Carolina A&T	3	3	4	0		0	0	0	0
Northwestern	0	0	0	0		0	0	0	0
Kansas	1	2	2	0		0	0	0	0
North Carolina		- DNP -							
Georgia Tech	2	3	2	0		0	0	0	0
Virginia	1	2	2	0		0	0	0	0
Wake Forest	2	5	5	0		0	0	0	0
Pittsburgh	0	0	0	0		0	0	0	0
Virginia Tech		- DNP -							
Louisville	1	-1	-1	0		0	0	0	0
Miami	1	0	0	0	•	0	0	0	0

2022 Opponent

opponent	itasii		-9		1100		-9	
Temple ¹	8	43	20	1	0	0	0	0
Northwestern	11	83	16	1	0	0	0	0
North Carolina A&T	10	51	14	1	1	2	2	0
Kansas	10	34	9	1	1	26	26	0
Virginia ²	19	96	10	0	0	0	0	0
Georgia Tech		- DNP -						
North Carolina		- DNP -						
Miami		- DNP -						
Boston College		- DNP -						
Virginia Tech	13	50	11	0	0	0	0	0
Pittsburgh	12	33	7	0	2	18	19	1
Wake Forest ³	12	37	9	0	1	1	1	0
IICF ⁴	7	53	37	0	1	2	2	0

100	1
W	

2023								
Opponent	Rush	Yds	Lg	TD	Rec	Yds	Lg	TD
Clemson		- DNP -						
Lafayette		- DNP -						
Northwestern		- DNP -						
Connecticut	3	8	5	0	0	0	0	0
Notre Dame								
NC State								
Florida State								
Louisville								
Wake Forest								
North Carolina								
Virginia								
Pittsburgh								

year	6/65	Kusn	Yaras	AVG.	עו	Lg	
2019	9/0	15	42	2.80	0	23	
2020	2/0	0	0	-	0	0	
2021	9/0	11	14	1.27	0	5	
2022	9/4	102	480	4.70	4	37	
2023	1/0	3	8	2.66	0	5	
Total	30/4	131	544	4.15	4	37	
Year	0/00	Rec	Yards	Avg.	TD	I a	
icui	G/GS	Rec	1 al u s	Avy.	עו	Lg	
2019	6/65 9/0	0	0	Avy.	0	0	
	-			- -			
2019	9/0	0	0	- - -	0	0	
2019 2020	9/0 2/0	0	0	- - - 8.16	0	0	
2019 2020 2021	9/0 2/0 9/0	0 0 0	0 0 0	-	0	0 0 0	

Nicky Dalmolin TE

2020								
Opponent	Rec	Yds	Lg	TD	Rush	Yds	Lg	TD
Notre Dame		- DNP -						
Boston College		- DNP -						
Virginia	0	0	0	0	0	0	0	0
Virginia Tech	0	0	0	0	0	0	0	0
Syracuse	0	0	0	0	0	0	0	0
NC State	0	0	0	0	0	0	0	0
Charlotte	0	0	0	0	0	0	0	0
North Carolina	0	0	0	0	0	0	0	0
Georgia Tech	0	0	0	0	0	0	0	0
Miami	1	13	13	0	0	0	0	0
Florida State	2	29	17	0	0	0	0	0

2021								
Opponent	Rec	Yds	Lg	TD	Rush	Yds	Lg	TD
Charlotte	0	0	0	0	0	0	0	0
North Carolina A&T	2	30	28	0	0	0	0	0
Northwestern	1	3	3	0	0	0	0	0
Kansas	2	12	6	0	0	0	0	0
North Carolina	0	0	0	0	0	0	0	0
Georgia Tech	1	7	7	1	0	0	0	0
Virginia	3	24	10	0	0	0	0	0
Wake Forest	0	0	0	0	0	0	0	0
Pittsburgh	3	22	12	0	0	0	0	0
Virginia Tech ¹	1	9	9	0	0	0	0	0
Louisville	2	14	11	0	0	0	0	0
Miami	0	0	0	0	0	0	0	0

2022								
Opponent	Rec	Yds	Lg	TD	Rush	Yds	Lg	TD
Temple ²	2	7	5	0	0	0	0	0
Northwestern ³	2	3	3	0	0	0	0	0
North Carolina A&T⁴	1	38	38	1	0	0	0	0
Kansas⁵	2	3	2	0	0	0	0	0
Virginia ⁶	3	36	17	0	0	0	0	0
Georgia Tech ⁷	3	9	6	1	0	0	0	0
North Carolina ⁸	3	37	30	0	0	0	0	0
Miami ⁹	2	10	8	1	0	0	0	0
Boston College ¹⁰	0	0	0	0	0	0	0	0
Virginia Tech ¹¹	3	27	24	1	0	0	0	0
Pittsburgh		- DNP -						
Wake Forest		- DNP -						
UCF		- DNP -						

2023								
Opponent	Rec	Yds	Lg	TD	Rush	Yds	Lg	TD
Clemson ¹²	1	16	16	0	0	0	0	0
Lafayette ¹³	2	27	21	0	0	0	0	0
Northwestern ¹⁴	3	37	20	0	0	0	0	0
Connecticut ¹⁵	3	28	16	0	0	0	0	0
Notre Dame								
NC State								
Florida State								
Louisville								
Wake Forest								
North Carolina								
Virginia								
5111.1								

Year	G/GS	Rec	Yards	Avg.	TD	Lg	
2020	9/0	3	42	14.00	0	17	
2021	12/1	15	121	8.06	1	28	
2022	10/10	21	170	8.09	4	38	
2023	4/4	9	108	12.00	0	21	
Total	35/15	48	441	9.18	5	38	

Cam Dillon LB

2018										
Opponent	Solo	Ast	Total	TFL	QBS	INT	PBU	CF	FR	QBH
Central Connecticut	0	1	1	0.0-0	0.0-0	0	0	0	0	0
Georgetown	0	0	0	0.0-0	0.0-0	0	0	0	0	0
Princeton	0	0	0	0.0-0	0.0-0	0	0	0	0	0
Marist	0	2	2	0.0-0	0.0-0	0	0	0	0	0
Pennsylvania	0	0	0	0.0-0	0.0-0	0	0	0	0	0
Dartmouth	0	1	1	0.0-0	0.0-0	0	0	0	0	0
Yale	2	1	3	0.0-0	0.0-0	0	1	0	0	0
Harvard	0	1	1	0.0-0	0.0-0	0	0	0	0	0
Brown	0	0	0	0.0-0	0.0-0	0	0	0	0	0
Cornell	0	0	0	0.0-0	0.0-0	0	0	0	0	0

2019										
Opponent	Solo	Ast	Total	TFL	QBS	INT	PBU	CF	FR	QBH
Saint Francis (Pa.)1	6	4	10	2.5-8	1.0-3	0	0	0	0	0
Georgetown ²	4	6	10	0.0-0	0.0-0	0	1	0	0	1
Princeton ³	1	1	2	0.0-0	0.0-0	0	0	0	0	0
Central Connecticut		- DNP -	-							
Pennsylvania		- DNP -	-							
Dartmouth		- DNP -	•							
Yale		- DNP -	-							
Harvard		- DNP -	-							
Brown		- DNP -	-							
Cornell		- DNP -	•							

Solo	Ast	Total	TFL	QBS	INT	PBU	CF	FR	QBH
1	1	2	1.5-7	1.5-7	1	0	0	0	0
0	4	4	0.0-0	0.0-0	0	0	0	0	0
2	3	5	1.0-1	0.0-0	0	0	0	0	0
5	3	8	5.5-47	5.5-47	0	0	2	0	0
3	4	7	0.0-0	0.0-0	0	0	0	0	1
5	0	5	1.0-1	0.0-0	0	0	0	0	0
5	1	6	1.0-2	0.0-0	0	0	0	0	0
1	2	3	0.5-2	0.0-0	0	0	0	0	0
5	1	6	2.0-9	1.0-8	0	1	0	0	0
3	2	5	0.5-6	0.5-6	0	0	0	0	0
	1 0 2 5 3 5 5 1	1 1 0 4 2 3 5 3 4 5 0 5 1 1 2 5 1	1 1 2 0 4 4 2 3 5 5 3 8 3 4 7 5 0 5 5 1 6 1 2 3 5 1 6	1 1 2 1.5-7 0 4 4 0.0-0 2 3 5 1.0-1 5 3 8 5.5-47 3 4 7 0.0-0 5 0 5 1.0-1 5 1 6 1.0-2 1 2 3 0.5-2 5 1 6 2.0-9	1 1 2 1.5-7 1.5-7 0 4 4 0.0-0 0.0-0 2 3 5 1.0-1 0.0-0 5 3 8 5.5-47 5.5-47 3 4 7 0.0-0 0.0-0 5 0 5 1.0-1 0.0-0 5 1 6 1.0-2 0.0-0 1 2 3 0.5-2 0.0-0 5 1 6 2.0-9 1.0-8	1 1 2 1.5-7 1.5-7 1 0 4 4 0.0-0 0.0-0 0 2 3 5 1.0-1 0.0-0 0 5 3 8 5.5-47 5.5-47 0 3 4 7 0.0-0 0.0-0 0 5 0 5 1.0-1 0.0-0 0 5 1 6 1.0-2 0.0-0 0 1 2 3 0.5-2 0.0-0 0 5 1 6 2.0-9 1.0-8 0	1 1 2 1.5-7 1.5-7 1 0 0 4 4 0.0-0 0.0-0 0 0 2 3 5 1.0-1 0.0-0 0 0 5 3 8 5.5-47 5.5-47 0 0 3 4 7 0.0-0 0.0-0 0 0 5 0 5 1.0-1 0.0-0 0 0 5 1 6 1.0-2 0.0-0 0 0 1 2 3 0.5-2 0.0-0 0 0 5 1 6 2.0-9 1.0-8 0 1	1 1 2 1.5-7 1.5-7 1 0 0 0 4 4 0.0-0 0.0-0 0 0 0 2 3 5 1.0-1 0.0-0 0 0 0 5 3 8 5.5-47 5.5-47 0 0 2 3 4 7 0.0-0 0.0-0 0 0 0 5 0 5 1.0-1 0.0-0 0 0 0 5 1 6 1.0-2 0.0-0 0 0 0 1 2 3 0.5-2 0.0-0 0 0 0 5 1 6 2.0-9 1.0-8 0 1 0	1 1 2 1.5-7 1.5-7 1 0 0 0 0 4 4 0.0-0 0.0-0 0 0 0 0 2 3 5 1.0-1 0.0-0 0 0 0 0 5 3 8 5.5-47 5.5-47 0 0 2 0 3 4 7 0.0-0 0.0-0 0 0 0 0 5 0 5 1.0-1 0.0-0 0 0 0 0 5 1 6 1.0-2 0.0-0 0 0 0 0 1 2 3 0.5-2 0.0-0 0 0 0 0 5 1 6 2.0-9 1.0-8 0 1 0

2022										
Opponent	Solo	Ast	Total	TFL	QBS	INT	PBU	CF	FR	QBH
Temple ¹³	1	1	2	1.0-3	0.0-0	0	0	1	0	0
Northwestern	2	1	3	0.0-0	0.0-0	0	0	0	0	0
North Carolina A&T14	1	0	1	1.0-4	0.0-0	0	0	0	0	0
Kansas	2	0	2	0.0-0	0.0-0	0	0	0	0	0
Virginia	2	4	6	0.0-0	0.0-0	0	0	0	0	0
Georgia Tech ¹⁵	2	7	9	0.0-0	0.0-0	0	0	0	0	0
North Carolina	0	0	0	0.0-0	0.0-0	0	0	0	0	0
Miami	2	0	2	1.0-17	1.0-17	0	0	1	1	0
Boston College	6	3	9	0.0-0	0.0-0	0	0	0	0	0
Virginia Tech ¹⁶	1	1	2	0.0-0	0.0-0	0	0	0	0	0
Pittsburgh ¹⁷	2	4	6	0.0-0	0.0-0	0	0	0	0	0
Wake Forest ¹⁸	2	8	10	0.0-0	0.0-0	0	1	0	0	0
UCF ¹⁹	6	3	9	2.0-20	2.0-20	0	0	0	0	0

2023 Opponent	Solo	Ast	Total	TFL	QBS	INT	PBU	CF	FR	QBH
Clemson	0	2	2	0.0-0	0.0-0	0	0	0	0	0
Lafayette	1	0	1	1.0-2	0.0-0	0	0	0	0	0
Northwestern	1	2	3	0.0-0	0.0-0	0	0	0	0	0
Connecticut	1	2	3	0.0-0	0.0-0	0	1	0	0	0

NC State Florida State Louisville Wake Forest

Notre Dame

North Carolina Virginia Pittsburgh

Year	G/GS	Solo	Ast	Total	TFL	QBS	INT	PBU	CF	FR	QBH
2018	10/0	2	6	8	0.0-0	0.0-0	0	1	0	0	0
2019	3/3	11	11	22	2.5-8	1.0-3	0	1	0	0	1
2020	– SE	ASON CA	ANCELE	D DUE	TO COVID1	9 –					
2021	10/9	30	21	51	12.0-74	8.5-68	1	1	2	0	1
2022	13/7	29	32	61	5.0-44	3.0-37	0	1	2	1	0
2023	4/0	3	6	9	1.0-2	0.0-0	0	1	0	0	0
Total	40/19	75	76	151	20.5-128	12.5-108	1	5	4	1	2

NOTE: Played the 2018, 2019, 2020, and 2021 seasons at Columbia

Placide Djungu-Sungu N

2021										
Opponent	Solo	Ast	Total	TFL	QBS	INT	PBU	CF	FR	QBH
Charlotte		– DNP –								
North Carolina A&T		– DNP –								
Northwestern		- DNP -								
Kansas		- DNP -								
North Carolina		– DNP –								
Georgia Tech		- DNP -								
Virginia		– DNP –								
Wake Forest		– DNP –								
Pittsburgh		- DNP -								
Virginia Tech		– DNP –								
Louisville	0	3	3	0.0-0	0.0-0	0	0	0	0	0
Miami	0	0	0	0.0-0	0.0-0	0	0	0	0	0

2	0	2	2	
0	p	p	0	ne

Opponent	Solo	Ast	Total	TFL	QBS	INT	PBU	CF	FR	QBH
Temple	1	1	2	0.0-0	0.0-0	0	0	0	0	0
Northwestern	0	0	0	0.0-0	0.0-0	0	0	0	0	0
North Carolina A&T		- DNP -								
Kansas		- DNP -								
Virginia		- DNP -								
Georgia Tech		- DNP -								
North Carolina		- DNP -								
Miami		- DNP -								
Boston College	1	0	1	0.0-0	0.0-0	0	0	0	0	0
Virginia Tech	0	0	0	0.0-0	0.0-0	0	0	0	0	0
Pittsburgh	1	1	2	0.0-0	0.0-0	0	0	0	0	0
Wake Forest	0	0	0	0.0-0	0.0-0	0	0	0	0	0
UCF	1	2	3	0.0-0	0.0-0	0	0	0	0	0

2023
Oppon

Clemson - DNP - Lafayette 0 0 0 0.0-0 Northwestern 0 1 0 0.0-0 Connecticut 1 0 1 0.0-0 Notre Dame NC State Florida State Louisville	0.0-0	0	0 0 0	0 0 0	0 0	0
Northwestern 0 1 0 0.0-0 Connecticut 1 0 1 0.0-0 Notre Dame NC State Florida State Louisville	0.0-0	0	0	0	0	0
Connecticut 1 0 1 0.0-0 Notre Dame NC State Florida State Louisville						
Notre Dame NC State Florida State Louisville	0.0-0	0	0	0	0	
NC State Florida State Louisville						0
Florida State Louisville						
Louisville						
Wake Forest						
North Carolina						
<u>Virginia</u>						
Pittsburgh						

Year	G/GS	Solo	Ast	Total	TFL	QBS	INT	PBU	CF	FR	QBH
2021	2/0	0	3	3	0.0-0	0.0-0	0	0	0	0	0
2022	7/0	4	4	8	0.0-0	0.0-0	0	0	0	0	0
2023	3/0	1	1	2	0.0-0	0.0-0	0	0	0	0	0
Total	12/0	5	8	13	0.0-0	0.0-0	0	0	0	0	0

Cole Finney TE

2021								
Opponent	Rec	Yds	Lg	TD	Rush	Yds	Lg	TD
Charlotte	1	20	20	0	0	0	0	0
North Carolina A&T	0	0	0	0	0	0	0	0
Northwestern	1	36	36	0	0	0	0	0
Kansas	1	39	39	0	0	0	0	0
North Carolina	0	0	0	0	0	0	0	0
Georgia Tech	0	0	0	0	0	0	0	0
Virginia	0	0	0	0	0	0	0	0
Wake Forest	0	0	0	0	0	0	0	0
Pittsburgh	0	0	0	0	0	0	0	0
Virginia Tech	0	0	0	0	0	0	0	0
Louisville	1	3	3	0	0	0	0	0
Miami	1	3	3	0	0	0	0	0

2022

Opponent	Rec	Yds	Lg	TD	Rush	Yds	Lg	TD
Temple	2	32	20	0	0	0	0	0
Northwestern	0	0	0	0	0	0	0	0
North Carolina A&T	0	0	0	0	0	0	0	0
Kansas ¹	0	0	0	0	0	0	0	0
Virginia	0	0	0	0	0	0	0	0
Georgia Tech	0	0	0	0	0	0	0	0
North Carolina	0	0	0	0	0	0	0	0
Miami	0	0	0	0	0	0	0	0
Boston College	0	0	0	0	0	0	0	0
Virginia Tech	0	0	0	0	0	0	0	0
Pittsburgh ²	1	3	3	0	0	0	0	0
Wake Forest ³	0	0	0	0	0	0	0	0
UCF ⁴	1	12	12	0	0	0	0	0

2023								
Opponent	Rec	Yds	Lg	TD	Rush	Yds	Lg	TD
Clemson	0	0	0	0	0	0	0	0
Lafayette	0	0	0	0	0	0	0	0
Northwestern	0	0	0	0	0	0	0	0
Connecticut		- DNP -						
Notre Dame								
NC State								
Florida State								
Louisville								
Wake Forest								
North Carolina								
Virginia					·			
Pittsburgh								

Year	G/GS	Rec	Yards	Avg.	TD	Lg	
2020	3/0	0	0	-	0	0	
2021	12/0	5	101	20.20	0	39	
2022	13/4	4	47	11.75	0	20	
2023	3/0	0	0	0.00	0	0	
Total	31/4	9	148	16.44	0	39	



Isaiah Fisher-Smith s TFL QBS INT PBU CF FR QBH Opponent Solo Ast Total Notre Dame - DNP -Boston College 0 0 0.0-0 0.0-0 0 0 Virginia 0 0 0.0-0 0.0-0 0 0 0 0 0 - DNP -Virginia Tech 0.0-0 0.0-0 0 0 0 Syracuse 0 0 NC State 0 0.0-0 0.0-0 0 0 0 0 0 Charlotte 0 0.0-0 0.0-0 0 0 0 0 0 North Carolina 0 0.0-0 0.0-0 0 0 0 0 0 0 0.0-0 0.0-0 0 0 0 0 Georgia Tech 0 Miami 0 0 0.0-0 0.0-0 0 0 0 0 0 Florida State 0 0 0 0.0-0 0.0-0 0 0 0 0 0 2021 Opponent Solo Ast Total TFL QBS INT PBU CF FR QBH 0.0-0 Charlotte 0 0 0 0.0-0 0 0 0 0 North Carolina A&T 0 0.0-0 0 0 0.0-0 0 Northwestern 0 0.0-0 0.0-0 0 0 0 0 0 Kansas 0.0-0 0.0-0 0 0 0 0 0 North Carolina 0 0.0-0 0.0-0 0 0 0 0 Georgia Tech 0.0-0 0 0.0-0 0 0 0 0 0.0-0 0 0 0

Virginia

Wake Forest

Pittsburgh

Virginia Tech

Louisville ¹	1	0	1	0.0-0	0.0-0	0	0	0	0	0
Miami	1	1	2	0.0-0	0.0-0	0	0	0	0	0
2022										
Opponent	Solo	Ast	Total	TFL	QBS	INT	PBU	CF	FR	QBH
Temple	1	0	1	0.0-0	0.0-0	0	0	0	0	0
Northwestern	0	0	0	0.0-0	0.0-0	0	0	0	0	0
North Carolina A&T	3	2	5	0.0-0	0.0-0	0	0	0	0	0
Kansas	1	0	1	0.0-0	0.0-0	0	0	0	0	0
Virginia	1	1	2	1.0-7	0.0-0	0	0	0	0	0
Georgia Tech	0	0	0	0.0-0	0.0-0	0	0	0	0	0
North Carolina	0	1	1	0.0-0	0.0-0	0	0	0	0	0
Miami	1	0	1	0.0-0	0.0-0	0	0	0	0	0
Boston College	0	0	0	0.0-0	0.0-0	0	0	0	0	0
Virginia Tech	0	0	0	0.0-0	0.0-0	0	0	0	0	0
Pittsburgh	0	0	0	0.0-0	0.0-0	0	0	0	0	0
Wake Forest	0	0	0	0.0-0	0.0-0	0	0	0	0	0
UCF		- DNP -								

0.0-0

0.0-0

0.0-0

0.0-0

0.0-0

0.0-0

0.0-0

0

0

0

0

0

0

0

0

0

0 0

0 0

0

0

0

0

0

0

0

0

2023										
Opponent	Solo	Ast	Total	TFL	QBS	INT	PBU	CF	FR	QBH
Clemson	0	0	0	0.0-0	0.0-0	0	0	0	0	0
Lafayette	0	0	0	0.0-0	0.0-0	0	0	0	0	0
Northwestern		- DNP -								
Connecticut	1	0	1	0.0-0	0.0-0	0	0	0	0	0
Notre Dame										
NC State										
Florida State										
Louisville										
Wake Forest										
North Carolina										
Virginia										
Pittsburgh										

Year	G/GS	Solo	Ast	Total	TFL	QBS	INT	PBU	CF	FR	QBH
2020	9/0	0	2	2	0.0-0	0.0-0	0	0	0	0	0
2021	12/1	8	7	15	0.0-0	0.0-0	0	1	0	0	0
2022	12/0	7	4	11	1.0-7	0.0-0	0	0	0	0	0
2023	3/0	1	0	1	0.0-0	0.0-0	0	0	0	0	0
Total	36/1	16	13	29	1.0-7	0.0-0	0	1	0	0	0

NOTE: Blocked one punt against N.C. State (10/17/2020), Charlotte (10/31/2020) and Louisville (11/18/2021)

Ja Milvii Flaiikiiii Di	Ja'	'Mion	Franklin	DT
-------------------------	-----	-------	-----------------	----

2021										
Opponent	Solo	Ast	Total	TFL	QBS	INT	PBU	CF	FR	QBH
Charlotte	0	0	0	0.0-0	0.0-0	0	0	0	0	0
North Carolina A&T	0	3	3	0.5-1	0.0-0	0	0	0	0	0
Northwestern	1	1	2	1.0-1	0.0-0	0	0	0	0	0
Kansas	0	0	0	0.0-0	0.0-0	0	0	0	0	0
North Carolina	0	1	1	0.0-0	0.0-0	0	0	0	0	0
Georgia Tech	2	1	3	0.0-0	0.0-0	0	0	0	0	0
Virginia	0	1	1	0.0-0	0.0-0	0	0	0	0	0
Wake Forest	1	0	1	0.0-0	0.0-0	0	0	0	0	0
Pittsburgh	0	0	0	0.0-0	0.0-0	0	0	0	1	0
Virginia Tech	0	1	1	0.0-0	0.0-0	0	0	0	0	0
Louisville	0	0	0	0.0-0	0.0-0	0	0	0	0	0
Miami	0	2	2	0.0-0	0.0-0	0	0	0	0	0

2022

0	0-1-	8 -4	T-4-1	751	ADC	INT	DDII	0.5	ED	ABII
Opponent	Solo	Ast	Total	TFL	QBS	INT	PBU	CF	FR	QBH
Temple ¹	0	2	2	0.5-3	0.5-3	0	1	0	1	0
Northwestern ²	4	0	4	1.0-5	1.0-5	0	0	0	0	0
North Carolina A&T ³	1	1	2	0.5-0	0.0-0	0	1	0	0	0
Kansas ⁴	0	2	2	0.0-0	0.0-0	0	0	0	0	0
Virginia⁵	1	1	2	1.0-11	1.0-11	0	2	0	0	0
Georgia Tech ⁶	0	5	5	0.0-0	0.0-0	0	0	0	0	0
North Carolina ⁷	0	3	3	0.0-0	0.0-0	0	0	0	0	1
Miami ⁸	1	1	2	0.0-0	0.0-0	0	1	0	0	1
Boston College ⁹	1	0	1	0.0-0	0.0-0	0	0	0	0	0
Virginia Tech ¹⁰	0	1	1	0.0-0	0.0-0	0	0	0	0	0
Pittsburgh ¹¹	0	1	1	0.0-0	0.0-0	0	0	0	0	0
Wake Forest ¹²	0	1	1	0.5-1	0.5-1	0	0	0	0	0
UCF ¹³	0	0	0	0.0-0	0.0-0	0	0	0	0	0

2023

2023										
Opponent	Solo	Ast	Total	TFL	QBS	INT	PBU	CF	FR	QBH
Clemson ¹⁴	1	1	2	0.0-0	0.0-0	0	0	0	0	0
Lafayette15	0	0	0	0.0-0	0.0-0	0	0	0	0	0
Northwestern ¹⁶	0	1	1	0.0-0	0.0-0	0	0	0	0	0
Connecticut ¹⁷	1	0	1	0.0-0	0.0-0	0	0	0	0	0
Notre Dame										
NC State										
Florida State										
Louisville										
Wake Forest										
North Carolina										
Virginia										
Pittsburgh										

Year	G/GS	Solo	Ast	Total	TFL	QBS	INT	PBU	CF	FR	QBH
2018	1/0	0	0	0	0.0-0	0.0-0	0	0	0	0	0
2019	10/0	3	1	4	0.0-0	0.0-0	0	0	0	0	0
2020	2/0	0	0	0	0.0-0	0.0-0	0	0	0	0	0
2021	12/0	4	10	14	1.5-2	0.0-0	0	0	0	1	0
2022	13/13	8	18	26	3.5-20	3.0-20	0	5	0	1	2
2023	4/4	2	2	4	0.0-0	0.0-0	0	0	0	0	0
Total	42/17	17	31	48	5.0-22	3.0-20	0	5	0	2	2

NOTE: Played the 2018, 2019 and 2020 seasons at Notre Dame

T	A	4
	V	

Tre Freemai	1 LB									
2021										
Opponent	Solo	Ast	Total	TFL	QBS	INT	PBU	CF	FR	QBH
Charlotte	0	0	0	0.0-0	0.0-0	0	0	0	0	0
North Carolina A&T		- DNP -								
Northwestern		- DNP -								
Kansas	0	0	0	0.0-0	0.0-0	0	0	0	0	0
North Carolina		- DNP -								
Georgia Tech		- DNP -								
Virginia		- DNP -								
Wake Forest		- DNP -								
Pittsburgh	0	0	0	0.0-0	0.0-0	0	0	0	0	0
Virginia Tech	1	0	1	0.0-0	0.0-0	0	0	0	0	0
Louisville		- DNP -								
Miami		- DNP -								

2022										
Opponent	Solo	Ast	Total	TFL	QBS	INT	PBU	CF	FR	QBH
Temple	1	0	1	0.0-0	0.0-0	0	0	0	0	0
Northwestern	0	0	0	0.0-0	0.0-0	0	0	0	0	0
North Carolina A&T	0	4	4	0.5-0	0.0-0	0	0	0	0	0
Kansas	1	0	1	0.0-0	0.0-0	0	0	0	0	0
Virginia ¹	0	2	2	0.0-0	0.0-0	0	0	0	0	0
Georgia Tech		- DNP -								
North Carolina	0	0	60	0.0-0	0.0-0	0	0	0	0	0
Miami	0	0	0	0.0-0	0.0-0	0	0	0	0	0
Boston College	2	0	2	0.0-0	0.0-0	0	0	0	0	0
Virginia Tech	0	2	2	0.0-0	0.0-0	0	0	0	0	0
Pittsburgh	1	0	1	0.0-0	0.0-0	0	0	0	0	0
Wake Forest	1	1	2	0.0-0	0.0-0	0	0	0	0	0
UCF ²	3	2	5	1.0-7	1.0-7	0	0	0	0	0

2023										
Opponent	Solo	Ast	Total	TFL	QBS	INT	PBU	CF	FR	QBH
Clemson ³	3	8	11	0.0-0	0.0-0	0	1	0	0	0
Lafayette⁴	2	1	3	0.0-0	0.0-0	0	0	0	0	0
Northwestern ⁵	0	4	4	0.0-0	0.0-0	0	0	0	0	0
Connecticut ⁶	1	2	3	0.0-0	0.0-0	0	0	0	0	0
Notre Dame										
NC State										
Florida State										
Louisville										
Wake Forest										
North Carolina										
Virginia										
Pittsburgh										

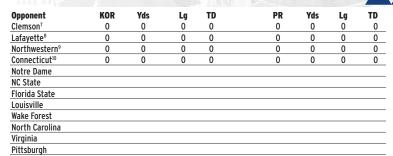
Year	G/GS	Solo	Ast	Total	TFL	QBS	INT	PBU	CF	FR	QBH
2021	4/0	1	0	1	0.0-0	0.0-0	0	0	0	0	0
2022	12/2	9	11	20	1.5-7	1.0-7	0	0	0	0	0
2023	4/4	6	15	21	0.0-0	0.0-0	0	1	0	0	0
Total	20/6	16	26	42	1.5-7	1.0-7	0	1	0	0	0

Sahmir Haga	INS WR							
2021								
Opponent	Rec	Yds	Lg	TD	Rush	Yds	Lg	TI
Charlotte		– DNP –						
North Carolina A&T	0	0	0	0	0	0	0	(
Northwestern		- DNP -						
Kansas		- DNP -						
North Carolina		- DNP -						
Georgia Tech		- DNP -						
Virginia		- DNP -						
Wake Forest	0	0	0	0	0	0	0	(
Pittsburgh	0	0	0	0	0	0	0	(
Virginia Tech		- DNP -						
Louisville		- DNP -						
Miami	1	5	5	0	0	0	0	
Opponent	KOR	Yds	Lg	TD	PR	Yds	Lg	Т
Charlotte		- DNP -	,				•	
North Carolina A&T	0	0	0	0	0	0	0	(
Northwestern		- DNP -						
Kansas		- DNP -						
North Carolina		- DNP -						
Georgia Tech		- DNP -						
Virginia		- DNP -						
Wake Forest	1	16	16	0	0	0	0	(
Pittsburgh	2	56	30	0	0	0	0	
Virginia Tech		- DNP -						
Louisville		- DNP -						
Miami	2	37	27	0	0	0	0	
2022								
Opponent	Rec	Yds	la.	TD	Rush	Yds	Lg	T
Temple	кес 2	7 us 54	Lg 39	עו 1	Rusii O	Yus O	Lg	- 11
Northwestern	0	0	0	0	0	0	0	
North Carolina A&T	2	48	41	0	0	0	0	
Kansas	1	12	12	0	0	0	0	
Virginia ¹	2	1	4	0	0	0	0	
	0	0	0	0	0	0	0	
Georgia Tech North Carolina	2	31	20	1	0	0	0	
Miami					0	0	0	

Rec	Yds	Lg	TD	Rush	Yds	Lg	TD
2	54	39	1	0	0	0	0
0	0	0	0	0	0	0	0
2	48	41	0	0	0	0	0
1	12	12	0	0	0	0	0
2	1	4	0	0	0	0	0
0	0	0	0	0	0	0	0
2	31	20	1	0	0	0	0
0	0	0	0	0	0	0	0
5	45	16	1	0	0	0	0
2	20	13	0	0	0	0	0
3	18	11	0	0	0	0	0
8	139	30	2	0	0	0	0
4	32	16	0	0	0	0	0
	2 0 2 1 2 0 2 0 5 2 3 8	2 54 0 0 2 48 1 12 2 1 0 0 2 31 0 0 5 45 2 20 3 18 8 139	2 54 39 0 0 0 0 2 48 41 1 12 12 2 1 4 0 0 0 0 2 31 20 0 0 0 0 5 45 16 2 20 13 3 18 11 8 139 30	2 54 39 1 0 0 0 0 0 2 48 41 0 1 12 12 0 2 1 4 0 0 0 0 0 2 31 20 1 0 0 0 0 5 45 16 1 2 20 13 0 3 18 11 0 8 139 30 2	2 54 39 1 0 0 0 0 0 0 2 48 41 0 0 1 12 12 0 0 2 1 4 0 0 0 0 0 0 0 2 31 20 1 0 0 0 0 0 0 5 45 16 1 0 2 20 13 0 0 3 18 11 0 0 8 139 30 2 0	2 54 39 1 0 0 0 0 0 0 0 0 2 48 41 0 0 0 1 12 12 0 0 0 2 1 4 0 0 0 0 0 0 0 0 0 2 31 20 1 0 0 0 0 0 0 0 0 5 45 16 1 0 0 2 20 13 0 0 0 3 18 11 0 0 0 8 139 30 2 0 0	2 54 39 1 0 0 0 0 0 0 0 0 0 0 2 48 41 0 0 0 0 0 1 12 12 0 0 0 0 0 2 1 4 0 0 0 0 0 0 0 0 0 0 0 0 2 31 20 1 0 0 0 0 0 0 0 0 0 0 5 45 16 1 0 0 0 2 20 13 0 0 0 0 3 18 11 0 0 0 0 8 139 30 2 0 0 0

Opponent	KOR	Yds	Lg	TD	PR	Yds	Lg	TD
Temple	0	0	0	0	0	0	0	0
Northwestern	2	40	21	0	0	0	0	0
North Carolina A&T	0	0	0	0	0	0	0	0
Kansas	0	0	0	0	0	0	0	0
Virginia ¹	0	0	0	0	0	0	0	0
Georgia Tech	0	0	0	0	3	139	81	1
North Carolina	0	0	0	0	0	0	0	0
Miami	0	0	0	0	0	0	0	0
Boston College ²	0	0	0	0	0	0	0	0
Virginia Tech ³	0	0	0	0	1	7	7	0
Pittsburgh ⁴	0	0	0	0	0	0	0	0
Wake Forest⁵	0	0	0	0	0	0	0	0
UCF ⁶	0	0	0	0	0	0	0	0

2023	D	V-1-		TD	D t	V-1-		
Opponent	Rec	Yds	Lg	TD	Rush	Yds	Lg	TD
Clemson ⁷	3	25	25	0	0	0	0	0
Lafayette8	3	39	19	0	0	0	0	0
Northwestern ⁹	1	4	4	0	0	0	0	0
Connecticut ¹⁰	4	33	11	0	0	0	0	0
Notre Dame								
NC State								
Florida State								
Louisville								
Wake Forest								
North Carolina								
Virginia								
Pittsburah								



Year	G/GS	Rec	Yards	Avg.	TD	Lg
2021	4/0	1	5	5.00	0	5
2022	13/6	31	400	12.90	5	41
2023	4/4	11	101	9.18	0	19
Total	21/10	43	506	11.76	5	41
Year	G/GS	KOR	Yards	Avg.	TD	Lg
2021	4/0	5	109	21.80	0	30
2022	13/6	2	40	20.00	0	21
2023	4/4	0	0	0.00	0	0
Total	21/10	7	149	21.28	0	30
Year	G/GS	PR	Yards	Avg.	TD	Lg
2021	4/0	0	0	-	0	0
2022	13/6	4	146	36.50	1	81
2023	4/4	0	0	0.00	0	0
Total	21/10	4	146	36.50	1	81

NOTE: Returned a punt 81 yards for a TD vs. Georgia Tech, 2022

Aaron Hall DT

2021										
Opponent	Solo	Ast	Total	TFL	QBS	INT	PBU	CF	FR	QBH
Charlotte		- DNP -								
North Carolina A&T	0	2	2	0.0-0	0.0-0	0	0	0	0	0
Northwestern		- DNP -								
Kansas		- DNP -								
North Carolina		- DNP -								
Georgia Tech		- DNP -								
Virginia		- DNP -								
Wake Forest		- DNP -								
Pittsburgh		- DNP -								
Virginia Tech	0	2	2	0.0-0	0.0-0	0	0	0	0	0
Louisville	1	0	1	1.0-1	0.0-0	0	0	0	0	0
Miami		– DNP –								

2022										
Opponent	Solo	Ast	Total	TFL	QBS	INT	PBU	CF	FR	QBH
Temple	0	1	1	0.0-0	0.0-0	0	0	0	0	0
Northwestern		- DNP -								
North Carolina A&T	0	2	2	0.5-1	0.5-1	0	0	0	0	0
Kansas		- DNP -								-
Virginia		- DNP -								
Georgia Tech	0	0	0	0.0-0	0.0-0	0	0	0	0	0
North Carolina	0	0	0	0.0-0	0.0-0	0	0	0	0	0
Miami	1	0	1	0.0-0	0.0-0	0	0	0	0	0
Boston College	0	0	0	0.0-0	0.0-0	0	0	0	0	0
Virginia Tech	0	0	0	0.0-0	0.0-0	0	0	0	0	0
Pittsburgh	0	0	0	0.0-0	0.0-0	0	0	0	0	0
Wake Forest	1	0	1	0.0-0	0.0-0	0	0	0	0	0
UCF	0	0	0	0.0-0	0.0-0	0	0	0	0	0

2023										
Opponent	Solo	Ast	Total	TFL	QBS	INT	PBU	CF	FR	QBH
Clemson	1	1	2	1.0-4	1.0-4	0	0	1	0	0
Lafayette	1	2	3	0.0-0	0.0-0	0	0	0	0	0
Northwestern	0	2	2	0.5-2	0.0-0	0	1	0	0	0
Connecticut	1	1	2	0.0-0	0.0-0	0	0	0	0	1
Notre Dame										
NC State										
Florida State										
Louisville										
Wake Forest										
North Carolina										
Virginia										
Pittsburgh										

Year	G/GS	Solo	Ast	Total	TFL	QBS	INT	PBU	CF	FR	QBH
2021	3/0	1	4	5	1.0-1	0.0-0	0	0	0	0	0
2022	10/0	2	3	5	0.5-1	0.5-1	0	0	0	0	0
2023	4/0	3	6	9	1.5-2	1.0-4	0	1	1	0	1
Total	17/0	6	13	19	3.0-8	1.5-5	0	1	1	0	1

Charlie Ham ĸ

2020						
Opponent	FG-A	Made	Missed	Bik	PAT-A	Pts
Notre Dame ¹	2-2	29, 30	-	0	1-1	7
Boston College ²	0-1	-	35	0	0-1	0
Virginia ³	2-2	25, 47	-	0	2-2	8
Virginia Tech ⁴	1-1	39	-	0	4-4	7
Syracuse ⁵	3-3	36, 45, 21	-	0	3-3	12
NC State ⁶	2-3	46, 29	45	0	2-2	8
Charlotte ⁷	1-1	32	-	0	6-7	9
North Carolina ⁸	1-1	29	-	0	3-3	6
Georgia Tech ⁹	1-1	35	-	0	4-4	7
Miami ¹⁰	0-0	-	-	-	0-0	0
Florida State ¹¹	0-0	-	-	-	5-5	5

Opponent	FG-A	Made	Missed	Blk	PAT-A	Pts
Charlotte ¹²	0-0	-	-	-	4-4	4
North Carolina A&T ¹³	1-1	36	-	0	6-6	9
Northwestern ¹⁴	3-4	23, 27, 50	52	0	3-3	12
Kansas ¹⁵	1-1	30	-	0	7-7	10
North Carolina ¹⁶	0-1	-	56	0	1-1	1
Georgia Tech ¹⁷	2-4	35, 22	42, 31	0	3-3	9
Virginia		- DNP -				
Wake Forest ¹⁸	0-1	-	40	0	1-1	1
Pittsburgh ¹⁹	2-2	46, 31	-	0	3-3	9
Virginia Tech ²⁰	1-2	27	39	0	2-2	5
Louisville ²¹	3-3	22, 28, 26	-	0	1-1	10
Miami ²²	1-1	40	-	0	1-1	4
Virginia Tech ²⁰ Louisville ²¹	1-2 3-3	27 22, 28, 26		0 0	2-2 1-1	

2	0	2	2

Opponent	FG-A	Made	Missed	Blk	PAT-A	Pts
Temple ²³	3-6	29, 37, 38	26, 32, 51	0	3-3	12
Northwestern ²⁴	1-2	18	38	0	4-4	7
North Carolina A&T ²⁵	0-0	-	-	-	7-7	7
Kansas ²⁶	2-2	22, 37	-	-	3-3	9
Virginia ²⁷	1-1	34	-	-	5-5	8
Georgia Tech ²⁸	2-3	28, 45	52	-	2-2	8
North Carolina ²⁹	0-1	-	43	-	5-5	5
Miami		- DNP -				
Boston College		- DNP -				
Virginia Tech		- DNP -				
Pittsburgh	0-0	-	-	-	0-0	-
Wake Forest	0-0	-	-	-	0-0	-
UCF	0-0	-	-	-	0-0	-



2023						
Opponent	FG-A	Made	Missed	Bik	PAT-A	Pts
Clemson	0-0	-	-	-	0-0	-
Lafayette	0-0	-	-	-	0-0	-
Northwestern		- DNP -				
Connecticut	0-0	-	-	-	0-0	-
Notre Dame						
NC State						
Florida State						
Louisville						
Wake Forest						
North Carolina						
Virginia						
Pittsburgh						

Year	G/GS	1-19	20-29	30-39	40-49	50+	Total	Lg	Blk	PAT	Pts
2019	2/0	0-0	0-0	0-0	0-0	0-0	0-0	-	0	0-0	0
2020	11/11	0-0	5-5	5-6	3-4	0-0	13-15	47	0	30-32	69
2021	11/11	0-0	7-7	4-6	2-4	1-3	14-20	50	0	32-32	74
2022	10/7	1-1	3-4	4-6	1-2	0-2	9-15	45	0	29-29	56
2023	3/0	0-0	0-0	0-0	0-0	0-0	0-0	0	0	0-0	0
Total	37/29	1-1	15-16	13-18	6-10	1-5	36-50	50	0	91-93	199
Year	G/GS	KO	Yards	Avg.	TB	0B					
2019	2/0	5	282	56.40	1	0					
2020	11/11	22	1,384	62.91	10	1					
2021	11/11	55	3,211	58.38	22	2					
2022	10/7	62	3,807	62.96	41	1					
2023	3/0	16	1,013	63.31	7	0					
Total	37/29	160	9 697	60 60	81	4					

Brandon Johnson N

Solo 0 0	0 0	Total 0	TFL 0.0-0	QBS 0.0-0	INT	PBU	CF	FR	QBH
0			0.0-0	0.0-0	^				
	0	•		0.0	0	0	0	0	0
^		0	0.0-0	0.0-0	0	0	0	0	0
U	0	0	0.0-0	0.0-0	0	0	0	0	0
0	0	0	0.0-0	0.0-0	0	0	0	0	0
2	0	2	0.0-0	0.0-0	0	0	0	0	0
0	0	0	0.0-0	0.0-0	0	0	0	0	0
0	1	1	0.0-0	0.0-0	0	0	0	1	0
1	1	2	0.0-0	0.0-0	0	0	0	0	0
1	1	2	0.0-0	0.0-0	0	0	0	0	0
2	0	2	0.0-0	0.0-0	0	0	0	0	0
2	1	3	0.0-0	0.0-0	0	0	0	0	0
3	2	5	0.0-0	0.0-0	0	0	0	0	0
	2 0 0 1 1 2 2	0 0 2 0 0 0 0 1 1 1 1 1 2 0 2 1	0 0 0 0 2 0 2 0 0 0 0 0 0 0 1 1 1 1 1 2 1 1 2 2 0 2 1 3	0 0 0 0 0.0-0 2 0 2 0.0-0 0 0 0 0,0-0 1 1 0,0-0 1 1 2 0,0-0 1 1 2 0,0-0 2 0 2 0,0-0 2 1 3 0,0-0	0 0 0 0.0-0 0.0-0 2 0 2 0.0-0 0.0-0 0 0 0 0.0-0 0.0-0 0 1 1 0.0-0 0.0-0 1 1 2 0.0-0 0.0-0 1 1 2 0.0-0 0.0-0 2 0 2 0.0-0 0.0-0 2 1 3 0.0-0 0.0-0	0 0 0 0.0-0 0.0-0 0 2 0 2 0.0-0 0.0-0 0 0 0 0 0.0-0 0.0-0 0 0 1 1 0.0-0 0.0-0 0 1 1 2 0.0-0 0.0-0 0 1 1 2 0.0-0 0.0-0 0 2 0 2 0.0-0 0.0-0 0 2 1 3 0.0-0 0.0-0 0	0 0 0 0.0-0 0.0-0 0 0 2 0 2 0.0-0 0.0-0 0 0 0 0 0 0.0-0 0.0-0 0 0 0 1 1 0.0-0 0.0-0 0 0 1 1 2 0.0-0 0.0-0 0 0 1 1 2 0.0-0 0.0-0 0 0 2 0 2 0.0-0 0.0-0 0 0 2 1 3 0.0-0 0.0-0 0 0	0 0 0 0.0-0 0.0-0 0 0 0 2 0 2 0.0-0 0.0-0 0 0 0 0 0 0 0 0.0-0 0.0-0 0 0 0 0 1 1 1 0.0-0 0.0-0 0 0 0 0 1 1 2 0.0-0 0.0-0 0	0 0 0 0.0-0 0.0-0 0 0 0 2 0 2 0.0-0 0.0-0 0 0 0 0 0 0 0 0.0-0 0.0-0 0 0 0 0 0 1 1 0.0-0 0.0-0 0 0 0 1 1 1 2 0.0-0 0.0-0 0 0 0 0 1 1 2 0.0-0 0.0-0 0 0 0 0 2 0 2 0.0-0 0.0-0 0 0 0 0 2 1 3 0.0-0 0.0-0 0 0 0 0

2022										
Opponent	Solo	Ast	Total	TFL	QBS	INT	PBU	CF	FR	QBH
Temple ²	1	3	4	0.0-0	0.0-0	0	1	0	0	0
Northwestern ³	0	0	0	0.0-0	0.0-0	1	2	0	1	0
North Carolina A&T4	1	5	6	2.0-8	1.0-7	0	0	1	0	0
Kansas ⁵	2	0	2	0.0-0	0.0-0	0	0	0	0	0
Virginia ⁶	1	4	5	1.0-1	0.0-0	0	0	0	0	0
Georgia Tech ⁷	2	0	2	0.0-0	0.0-0	0	0	0	0	0
North Carolina ⁸	2	2	4	0.5-4	0.5-4	0	0	0	0	0
Miami ⁹	8	1	9	2.0-16	2.0-16	1	0	0	1	0
Boston College ¹⁰	0	3	3	0.0-0	0.0-0	0	1	0	0	2
Virginia Tech ¹¹	4	2	6	2.0-16	2.0-16	0	1	0	0	1
Pittsburgh ¹²	1	3	4	0.0-0	0.0-0	0	1	0	0	1
Wake Forest ¹³	4	0	4	0.0-0	0.0-0	0	1	0	0	0
UCF ¹⁴	4	2	6	0.0-0	0.0-0	0	0	1	0	0

2023										
Opponent	Solo	Ast	Total	TFL	QBS	INT	PBU	CF	FR	QBH
Clemson ¹⁵	3	4	7	1.0-3	0.0-0	0	2	0	0	0
Lafayette16	3	1	4	1.0-1	1.0-1	0	0	0	0	1
Northwestern ¹⁷	2	2	4	1.0-2	0.0-0	0	1	0	0	0
Connecticut ¹⁸	3	1	4	1.5-9	0.0-0	0	0	0	0	0
Notre Dame										
NC State										
Florida State										
Louisville										
Wake Forest										
North Carolina										
Virginia										
Pittsburgh										

Year	G/GS	Solo	Ast	Total	TFL	QBS	INT	PBU	CF	FR	QBH
2021	12/1	11	6	17	0.0-0	0.0-0	0	0	0	1	0
2022	13/13	30	25	55	7.5-45	5.5-43	2	7	2	2	4
2023	4/4	11	8	19	4.5-15	1.0-1	0	3	0	0	1
Total	29/18	49	38	87	12.0-60	6.5-44	2	10	2	3	5

NOTE: Returned interception 29 yards for a TD vs. Miami, 2022

Myles Jones DB

Solo	Ast	Total	TFL	QBS	INT	PBU	CF	FR	QBH	
3	0	3	1.0-1	0.0-0	0	2	0	1	0	
2	0	2	0.0-0	0.0-0	0	1	0	0	0	
5	2	7	0.0-0	0.0-0	0	1	0	0	0	
5	0	5	0.0-0	0.0-0	0	0	0	0	0	
1	0	1	0.0-0	0.0-0	0	0	0	0	0	
0	0	0	0.0-0	0.0-0	0	0	0	0	0	
2	0	2	0.0-0	0.0-0	0	0	0	0	0	
0	0	0	0.0-0	0.0-0	0	0	0	0	0	
4	1	5	0.0-0	0.0-0	0	0	0	0	0	
0	1	1	0.0-0	0.0-0	1	3	0	0	0	
0	0	0	0.0-0	0.0-0	0	0	0	0	0	
0	0	0	0.0-0	0.0-0	0	0	0	0	0	
5	4	9	0.0-0	0.0-0	0	1	0	0	0	
	3 2 5 5 1 0 2 0 4 0 0	3 0 2 0 5 2 5 0 1 0 0 0 2 0 0 0 4 1 0 1 0 0 0 0	3 0 3 2 0 2 5 2 7 5 0 5 1 0 1 0 0 0 2 0 2 0 0 0 4 1 5 0 1 1 0 0 0 0 0 0 0 0 0 0 0 0	3 0 3 1.0-1 2 0 2 0.0-0 5 2 7 0.0-0 5 0 5 0.0-0 1 0 1 0.0-0 0 0 0 0.0-0 2 0 2 0.0-0 4 1 5 0.0-0 0 1 1 0.0-0 0 1 1 0.0-0 0 0 0 0.0-0 4 1 5 0.0-0 0 1 1 0.0-0 0 0 0 0.0-0	3 0 3 1.0-1 0.0-0 2 0 2 0.0-0 0.0-0 5 2 7 0.0-0 0.0-0 5 0 5 0.0-0 0.0-0 1 0 1 0.0-0 0.0-0 0 0 0.0-0 0.0-0 0.0-0 2 0 2 0.0-0 0.0-0 0 0 0.0-0 0.0-0 0.0-0 4 1 5 0.0-0 0.0-0 0 0 0.0-0 0.0-0 0.0-0 0 0 0.0-0 0.0-0 0.0-0 0 0 0.0-0 0.0-0 0.0-0	3 0 3 1.0-1 0.0-0 0 2 0 2 0.0-0 0.0-0 0 5 2 7 0.0-0 0.0-0 0 5 0 5 0.0-0 0.0-0 0 1 0 1 0.0-0 0.0-0 0 0 0 0 0.0-0 0.0-0 0 2 0 2 0.0-0 0.0-0 0 0 0 0 0.0-0 0.0-0 0 4 1 5 0.0-0 0.0-0 0 0 1 1 0.0-0 0.0-0 1 0 0 0 0.0-0 0.0-0 0 0 0 0 0.0-0 0.0-0 0	3 0 3 1.0-1 0.0-0 0 2 2 0 2 0.0-0 0.0-0 0 1 5 2 7 0.0-0 0.0-0 0 1 5 0 5 0.0-0 0.0-0 0 0 0 1 0 1 0.0-0 0.0-0 0 0 0 0 0 0 0.0-0 0.0-0 0 0 0 2 0 2 0.0-0 0.0-0 0 0 0 0 0 0 0.0-0 0.0-0 0 0 0 4 1 5 0.0-0 0.0-0 0 0 0 0 1 1 0.0-0 0.0-0 1 3 0 0 0 0 0 0 0 0 0 0 0 0 0 0 0 0 0 0 <td>3 0 3 1.0-1 0.0-0 0 2 0 2 0 2 0.0-0 0.0-0 0 1 0 5 2 7 0.0-0 0.0-0 0 1 0 5 0 5 0.0-0 0.0-0 0 0 0 1 0 1 0.0-0 0.0-0 0 0 0 0 0 0 0.0-0 0.0-0 0 0 0 2 0 2 0.0-0 0.0-0 0 0 0 0 0 0 0.0-0 0.0-0 0 0 0 0 0 0 0.0-0 0.0-0 0 0 0 0 1 1 0.0-0 0.0-0 0 0 0 0 1 1 0.0-0 0.0-0 0 0 0 0 1 1 <</td> <td>3 0 3 1.0-1 0.0-0 0 2 0 1 2 0 2 0.0-0 0.0-0 0 1 0 0 5 2 7 0.0-0 0.0-0 0 1 0 0 5 0 5 0.0-0 0.0-0 0 0 0 0 1 0 1 0.0-0 0.0-0 0 0 0 0 0 0 0 0.0-0 0.0-0 0 0 0 0 2 0 2 0.0-0 0.0-0 0 0 0 0 2 0 2 0.0-0 0.0-0 0 0 0 0 0 0 0 0.0-0 0 0 0 0 0 4 1 5 0.0-0 0.0-0 0 0 0 0 0 0 0</td> <td>3 0 3 1.0-1 0.0-0 0 2 0 1 0 2 0 2 0.0-0 0.0-0 0 1 0 0 0 5 2 7 0.0-0 0.0-0 0 1 0 0 0 0 5 0 5 0.0-0 0.0-0 0</td>	3 0 3 1.0-1 0.0-0 0 2 0 2 0 2 0.0-0 0.0-0 0 1 0 5 2 7 0.0-0 0.0-0 0 1 0 5 0 5 0.0-0 0.0-0 0 0 0 1 0 1 0.0-0 0.0-0 0 0 0 0 0 0 0.0-0 0.0-0 0 0 0 2 0 2 0.0-0 0.0-0 0 0 0 0 0 0 0.0-0 0.0-0 0 0 0 0 0 0 0.0-0 0.0-0 0 0 0 0 1 1 0.0-0 0.0-0 0 0 0 0 1 1 0.0-0 0.0-0 0 0 0 0 1 1 <	3 0 3 1.0-1 0.0-0 0 2 0 1 2 0 2 0.0-0 0.0-0 0 1 0 0 5 2 7 0.0-0 0.0-0 0 1 0 0 5 0 5 0.0-0 0.0-0 0 0 0 0 1 0 1 0.0-0 0.0-0 0 0 0 0 0 0 0 0.0-0 0.0-0 0 0 0 0 2 0 2 0.0-0 0.0-0 0 0 0 0 2 0 2 0.0-0 0.0-0 0 0 0 0 0 0 0 0.0-0 0 0 0 0 0 4 1 5 0.0-0 0.0-0 0 0 0 0 0 0 0	3 0 3 1.0-1 0.0-0 0 2 0 1 0 2 0 2 0.0-0 0.0-0 0 1 0 0 0 5 2 7 0.0-0 0.0-0 0 1 0 0 0 0 5 0 5 0.0-0 0.0-0 0

2018										
Opponent	Solo	Ast	Total	TFL	QBS	INT	PBU	CF	FR	QBH
Northwestern State	0	0	0	0.0-0	0.0-0	0	0	0	0	0
Clemson		- DNP -	-							
Louisiana-Monroe	0	0	0	0.0-0	0.0-0	0	0	0	0	0
Alabama	0	0	0	0.0-0	0.0-0	0	0	0	0	0
Arkansas	0	0	0	0.0-0	0.0-0	0	0	0	0	0
Kentucky	0	0	0	0.0-0	0.0-0	0	0	0	0	0
South Carolina	0	0	0	0.0-0	0.0-0	0	1	0	0	0
Mississippi State	0	0	0	0.0-0	0.0-0	0	0	0	0	0
Auburn	2	0	2	0.0-0	0.0-0	0	1	0	0	0
Ole Miss	6	0	6	1.0-2	0.0-0	0	2	0	0	0
UAB	2	3	5	0.0-0	0.0-0	0	1	0	0	0
LSU	1	2	3	0.0-0	0.0-0	0	2	0	0	0
N.C. State	1	1	2	0.0-0	0.0-0	0	2	0	0	0

2019											
Opponent	Solo	Ast	Total	TFL	QBS	INT	PBU	CF	FR	QBH	
Texas State ¹	1	1	2	0.0-0	0.0-0	2	0	0	0	0	
Clemson ²	3	0	3	1.0-1	0.0-0	0	2	0	0	0	
Lamar ³	1	0	1	0.0-0	0.0-0	0	0	0	0	0	
Auburn ⁴	0	1	1	0.0-0	0.0-0	0	0	0	0	0	
Arkansas ⁵	2	1	3	0.0-0	0.0-0	0	0	0	0	0	
Alabama ⁶	3	1	4	0.0-0	0.0-0	0	0	0	0	0	
Ole Miss ⁷	2	0	2	0.0-0	0.0-0	0	0	0	0	0	
Mississippi State ⁸	2	1	3	0.5-4	0.0-0	0	0	1	0	0	
UTSA9	1	0	1	0.0-0	0.0-0	0	0	0	0	0	
South Carolina ¹⁰	0	0	0	0.0-0	0.0-0	0	0	0	0	0	
Georgia ¹¹	1	0	1	0.0-0	0.0-0	0	0	0	0	0	
LSU ¹²	2	3	5	0.5-0	0.0-0	0	2	0	0	0	
Oklahoma State ¹³	0	3	3	0.0-0	0.0-0	0	2	0	0	0	

2020										
Opponent	Solo	Ast	Total	TFL	QBS	INT	PBU	CF	FR	QBH
Vanderbilt ¹⁴	2	2	4	0.0-0	0.0-0	0	1	0	0	0
Alabama ¹⁵	2	0	2	0.0-0	0.0-0	0	0	0	0	0
Florida ¹⁶	3	3	6	0.0-0	0.0-0	0	0	0	0	0
Mississippi State ¹⁷	3	3	6	1.0-3	0.0-0	1	0	0	0	0
Arkansas ¹⁸	6	1	7	1.0-4	0.0-0	0	2	0	0	0
South Carolina ¹⁹	4	0	4	0.0-0	0.0-0	0	0	0	0	0
LSU ²⁰	2	0	2	0.0-0	0.0-0	0	2	0	0	1
Auburn ²¹	8	0	8	0.0-0	0.0-0	0	0	0	0	0
Tennessee		- DNP -								
North Carolina		- DNP -								



2021											
Opponent	Solo	Ast	Total	TFL	QBS	INT	PBU	CF	FR	QBH	
Kent State		- DNP -									
Colorado		- DNP -									
New Mexico	2	0	2	0.0-0	0.0-0	0	0	0	0	0	
Arkansas	0	0	0	0.0-0	0.0-0	0	0	0	0	0	
Mississippi State		- DNP -									
Alabama		- DNP -									
Missouri		- DNP -									
South Carolina		- DNP -									
Auburn		- DNP -									
Ole Miss		- DNP -									
Prairie View A&M		- DNP -									
LSU		- DNP -									

2022										
Opponent	Solo	Ast	Total	TFL	QBS	INT	PBU	CF	FR	QBH
Sam Houston		- DNP -								
Appalachian State		- DNP -								
Miami		- DNP -								
Arkansas	1	0	1	0.0-0	0.0-0	0	1	0	0	0
Mississippi State		- DNP -								
Alabama		- DNP -								
South Carolina		- DNP -	•							
Ole Miss		- DNP -								
Florida		- DNP -								
Auburn		- DNP -								•
Massachusetts		- DNP -								
LSU		- DNP -								

2023											
Opponent	Solo	Ast	Total	TFL	QBS	INT	PBU	CF	FR	QBH	
Clemson	1	2	3	0.0-0	0.0-0	0	1	0	0	0	
Lafayette ²²	1	0	1	0.0-0	0.0-0	1	0	0	0	0	
Northwestern	1	1	2	0.5-1	0.0-0	1	1	0	0	0	
Connecticut		- DNP	-								
Notre Dame											
NC State											
Florida State											
Louisville											
Wake Forest											
North Carolina											
Virginia											
Dittchurgh											

Year	G/GS	Solo	Ast	Total	TFL	QBS	INT	PBU	CF	FR	QBH	
2017	13/0	27	8	35	1.0-1	0.0-0	1	8	0	1	0	
2018	12/0	12	6	18	1.0-2	0.0-0	0	9	0	0	0	
2019	13/13	18	11	29	2.0-5	0.0-0	2	6	1	0	0	
2020	8/8	30	9	39	2.0-7	0.0-0	1	5	0	0	1	
2021	2/0	2	0	2	0.0-0	0.0-0	0	0	0	0	0	
2022	1/0	1	0	1	0.0-0	0.0-0	0	1	0	0	0	
2023	3/1	3	3	6	0.5-1	0.0-0	2	2	0	0	0	
Total	52/22	93	37	130	6.5-16	0.0-0	6	31	1	1	1	

NOTE: Played the 2017, 2018, 2019, 2020, 2021, and 2022 seasons at Texas A&M

2021 Opponent Charlotte	C-A	Pct. – DNP –	Yds	TD-INT	Lg	Rush	Yds	Lg	TD
North Carolina A&1	0-0	- DNY -	0	0-0		0	0	-	- (
Northwestern	0.0	- DNP -	U	0-0		U	U		
Kansas		- DNP -							
North Carolina		- DNP -							
Georgia Tech		- DNP -							
Virginia	8-12	.667	81	0-0	19	6	18	10	(
Wake Forest	2-6	.333	45	0-0	39	6	39	17	
Pittsburgh	6-13	.462	63	1-1	25	11	31	10	(
Virginia Tech¹	7-16	.438	84	0-0	33	16	30	10	(
Louisville	13-13	1.000	99	0-0	14	7	70	35	
Miami	1-2	.500	9	0-0	9	1	-15	0	(
2022					_			_	
Opponent	C-A	Pct.	Yds	TD-INT	Lg	Rush		•	TE
Temple ²	24-30	.800	328	2-0	52	11	64	30	(
Northwestern ³	13-24	.542	240	1-1	81	6	17	10	(
North Carolina A&1		.917	155	2-1	41	5	66	56	
Kansas ⁵ Virginia ⁶	24-35 18-24	.685 .750	324 129	1-0 1-0	49 23	10 9	54 60	19 17	- (
Georgia Tech ⁷	20-42	.476	136	1-1	22	9	29	9	
North Carolina ⁸	20-42	.645	245	1-1	30	14	130	74	
Miami ⁹	13-25	.520	136	1-0	21	14	61	13	3
Boston College ¹⁰	16-24	.666	158	1-0	27	13	96	60	
Virginia Tech ¹¹	19-31	.612	262	2-1	35	9	48	13	
Pittsburgh ¹²	24-45	.533	290	3-0	49	7	-4	6	
Wake Forest ¹³	29-41	.707	391	4-1	46	7	15	9	(
UCF ¹⁴	19-28	.679	173	0-0	32	10	63	13	- 7
2023									
Opponent	C-A	Pct.	Yds	TD-INT	Lg	Rush		•	TE
Clemson ¹⁵	17-33	.515	175	0-0	28	8	98	44	
Lafayette16	12-12	1.000	136	1-0	21	4	13	6	(
Northwestern ¹⁷	15-20	.750	219	0-0	34	13	97	33	i
Connecticut ¹⁸	23-34	.676	248	1-0	24	4	30	17	
Notre Dame									
NC State									
Florida State									
Louisville Wake Forest									
North Carolina									
Virginia									
Pittsburgh									
Year	G/GS	Comp	Att	Pct.	Yar	ds	TD	INT	Lo
2021	7/1	37	62	.597	38		1	1	39
2022	13/13	250	392	.638	2,9		20	6	8
2022	4/4	67	99	.676	<u>2,5</u> 77		2	0	34
	4/4 24/18	354	553	.640	4,1		23	7	8
			V1-		-				
Vaar									
	G/GS	Rush	Yards	Avg.	TI		Lg		
Year 2021 2022	G/GS 7/1 13/13	47 124	173 699	3.68 5.63	2 13		35 74		

1,110 NOTE: 74-yard TD run against UNC was the longest in program history for a QB, 2022

238

8.20

5.55

4

44

74

4/4 **24/18**

2023

Total

29

200

Game 5 vs. Notre Dame GoDuke.com

laramia	sh I	awic	c

2018											
Opponent	Solo	Ast	Total	TFL	QBS	INT	PBU	CF	FR	QBH	
Army West Point		– DNP –									
Northwestern		– DNP –									
Baylor		– DNP –									
N.C. Central		- DNP -									
Virginia Tech		- DNP -									
Georgia Tech		– DNP –									
Virginia		- DNP -									
Pittsburgh		- DNP -									
Miami		– DNP –									
North Carolina	0	0	0	0.0-0	0.0-0	0	0	0	0	0	
Clemson	0	0	0	0.0-0	0.0-0	0	0	0	0	0	
Wake Forest	0	0	0	0.0-0	0.0-0	0	0	0	0	0	
Temple	1	0	1	0.0-0	0.0-0	0	0	0	0	0	

2019

Opponent	Solo	Ast	Total	TFL	QBS	INT	PBU	CF	FR	QBH	
Alabama	0	0	0	0.0-0	0.0-0	0	0	0	0	0	
North Carolina A&T	0	0	0	0.0-0	0.0-0	0	0	0	0	0	
Middle Tennessee	0	0	0	0.0-0	0.0-0	0	0	0	0	0	
Virginia Tech	0	1	1	0.0-0	0.0-0	0	0	0	0	0	
Pittsburgh	1	0	1	0.0-0	0.0-0	0	0	0	0	0	
Georgia Tech	0	0	0	0.0-0	0.0-0	0	0	0	0	0	
Virginia	2	2	4	0.0-0	0.0-0	0	1	0	0	0	
North Carolina	0	0	0	0.0-0	0.0-0	0	0	0	0	0	
Notre Dame	0	0	0	0.0-0	0.0-0	0	0	0	0	0	
Syracuse	1	0	1	0.0-0	0.0-0	0	0	0	0	0	
Wake Forest	0	0	0	0.0-0	0.0-0	0	0	0	0	0	
Miami	0	0	0	0.0-0	0.0-0	0	0	0	0	0	

2020

Opponent	Solo	Ast	Total	TFL	QBS	INT	PBU	CF	FR	QBH	
Notre Dame	2	0	2	0.0-0	0.0-0	0	0	0	0	0	
Boston College	0	0	0	0.0-0	0.0-0	0	0	0	0	0	
Virginia	4	4	8	0.0-0	0.0-0	0	2	0	0	0	
Virginia Tech¹	5	2	7	0.5-0	0.0-0	- 1	2	0	0	0	
Syracuse ²	1	2	3	1.0-1	0.0-0	0	0	0	0	0	
NC State ³	1	1	2	0.0-0	0.0-0	1	2	0	0	0	
Charlotte⁴	1	2	3	0.0-0	0.0-0	0	2	0	0	0	
North Carolina⁵	3	1	4	1.0-1	0.0-0	0	1	0	0	0	
Georgia Tech ⁶	3	2	5	0.5-1	0.0-0	0	0	0	0	0	
Miami ⁷	3	4	7	0.0-0	0.0-0	0	1	0	0	0	
Florida State ⁸	2	3	5	0.5-0	0.0-0	0	0	0	0	0	

2021

Opponent	Solo	Ast	Total	TFL	QBS	INT	PBU	CF	FR	QBH	
Charlotte ⁹	0	1	1	0.0-0	0.0-0	0	0	0	0	0	
North Carolina A&T		– DNP –	-								
Northwestern	1	0	1	0.0-0	0.0-0	1	1	0	0	0	
Kansas	0	0	0	0.0-0	0.0-0	0	0	0	0	0	
North Carolina	2	0	2	0.0-0	0.0-0	0	1	0	0	0	
Georgia Tech ¹⁰	4	2	6	0.0-0	0.0-0	1	0	0	0	0	
Virginia	1	2	3	0.0-0	0.0-0	0	0	0	0	0	
Wake Forest	2	1	3	0.0-0	0.0-0	0	0	0	0	0	
Pittsburgh	2	4	6	0.0-0	0.0-0	0	0	0	0	0	
Virginia Tech	0	1	1	0.0-0	0.0-0	0	0	0	0	0	
Louisville	0	2	2	0.0-0	0.0-0	0	0	0	0	0	
Miami	0	5	5	0.0-0	0.0-0	0	0	0	0	0	

2022

Opponent	Solo	Ast	Total	TFL	QBS	INT	PBU	CF	FR	QBH	
Nebraska ¹¹	4	2	6	0.0-0	0.0-0	0	1	0	0	0	
Duke ¹²	5	2	7	0.0-0	0.0-0	0	2	0	0	0	
Southern Illinois ¹³	6	2	8	1.0-1	0.0-0	0	0	0	0	0	
Miami (OH)14	3	1	4	0.0-0	0.0-0	0	0	0	0	0	
Penn State ¹⁵	4	3	7	0.0-0	0.0-0	0	1	0	1	0	
Wisconsin ¹⁶	5	1	6	0.0-0	0.0-0	0	0	0	0	0	
Maryland ¹⁷	3	3	6	0.5-1	0.0-0	0	0	0	0	0	
lowa ¹⁸	5	3	8	1.5-3	0.0-0	0	0	0	0	0	
Ohio State ¹⁹	5	0	5	0.0-0	0.0-0	0	0	0	0	0	
Minnesota ²⁰	4	3	7	0.0-0	0.0-0	0	0	0	0	0	
Purdue ²¹	3	1	4	0.0-0	0.0-0	0	0	0	0	0	
Illinois ²²	1	1	2	0.0-0	0.0-0	0	0	0	0	0	

2023											
Opponent	Solo	Ast	Total	TFL	QBS	INT	PBU	CF	FR	QBH	
Clemson ²³	5	6	11	0.0-0	0.0-0	0	1	0	1	0	
Lafayette		- DNP -									
Northwestern ²⁴	0	1	1	0.0-0	0.0-0	0	0	0	0	0	
Connecticut ²⁵	0	0	0	0.0-0	0.0-0	0	0	0	0	0	
Notre Dame											
NC State											
Florida State											
Louisville											
Wake Forest											
North Carolina											
Virginia											
Pittsburgh											

Year	G/GS	Solo	Ast	Total	TFL	QBS	INT	PBU	CF	FR	QBH
2018	4/0	1	0	1	0.0-0	0.0-0	0	0	0	0	0
2019	12/0	4	3	7	0.0-0	0.0-0	0	1	0	0	0
2020	11/8	25	21	46	3.5-3	0.0-0	2	10	0	0	0
2021	11/2	12	18	30	0.0-0	0.0-0	2	2	0	0	0
2022	12/12	48	22	70	3.0-5	0.0-0	0	4	0	1	0
2023	3/3	5	7	12	0.0-0	0.0-0	0	1	0	1	0
Total	53/25	95	71	166	6.5-8	0.0-0	4	18	0	2	0

NOTE: Played the 2018, 2019, 2020, and 2021 seasons at Duke **NOTE:** Played the 2022 season at Northwestern

NOTE: Blocked one kick against Southern Illinois (9/17/2022)

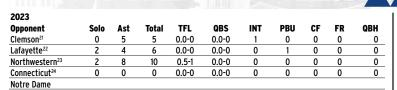
Dorian Mausi LB

2020										
Opponent	Solo	Ast	Total	TFL	QBS	INT	PBU	CF	FR	QBH
Notre Dame	1	1	2	0.0-0	0.0-0	0	0	0	0	0
Boston College	0	1	1	0.0-0	0.0-0	0	0	0	0	0
Virginia	0	3	3	0.0-0	0.0-0	0	0	0	0	0
Virginia Tech	0	2	2	0.0-0	0.0-0	0	0	0	0	0
Syracuse	0	2	2	0.5-3	0.5-3	0	0	0	0	0
NC State	1	0	1	0.0-0	0.0-0	0	0	0	0	1
Charlotte	0	0	0	0.0-0	0.0-0	0	0	0	0	0
North Carolina	3	2	5	1.0-6	1.0-6	0	0	0	0	0
Georgia Tech ¹	3	1	4	0.0-0	0.0-0	0	0	0	0	0
Miami ²	1	2	3	0.0-0	0.0-0	0	0	0	0	0
Florida State ³	4	2	6	0.5-1	0.0-0	0	0	0	0	0

2021

Opponent	Solo	Ast	Total	TFL	QBS	INT	PBU	CF	FR	QBH
Charlotte⁴	2	3	5	0.5-2	0.0-0	0	0	0	0	0
North Carolina A&T⁵	3	6	9	0.0-0	0.0-0	0	0	0	0	0
Northwestern ⁶	3	4	7	0.0-0	0.0-0	0	1	0	0	0
Kansas ⁷	1	3	4	0.5-1	0.0-0	0	0	0	0	0
North Carolina ⁸	2	1	3	0.0-0	0.0-0	0	0	0	0	1
Georgia Tech ⁹	0	5	5	0.0-0	0.0-0	0	0	0	0	0
Virginia ¹⁰	2	1	3	0.0-0	0.0-0	0	0	0	0	0
Wake Forest ¹¹	1	3	4	0.5-3	0.5-3	0	0	0	0	0
Pittsburgh ¹²	4	4	8	0.0-0	0.0-0	0	0	1	0	0
Virginia Tech	0	2	2	0.5-1	0.0-0	0	0	0	0	0
Louisville ¹³	4	1	5	0.0-0	0.0-0	0	0	0	0	0
Miami ¹⁴	1	3	4	0.0-0	0.0-0	0	0	0	0	0

Opponent	Solo	Ast	Total	TFL	QBS	INT	PBU	CF	FR	QBH
Temple ¹⁵	2	4	6	0.0-0	0.0-0	0	1	0	0	0
Northwestern ¹⁶	6	3	9	0.0-0	0.0-0	0	0	0	0	0
North Carolina A&T		- DNP -								
Kansas ¹⁷	6	0	6	0.0-0	0.0-0	0	0	0	0	0
Virginia		- DNP -								
Georgia Tech	0	3	3	0.0-0	0.0-0	0	0	0	0	1
North Carolina ¹⁸	1	1	2	0.0-0	0.0-0	0	0	0	0	0
Miami ¹⁹	3	3	6	0.0-0	0.0-0	0	0	0	0	0
Boston College ²⁰	0	3	3	0.0-0	0.0-0	0	0	0	0	0
Virginia Tech	0	4	4	0.0-0	0.0-0	0	0	0	0	0
Pittsburgh	0	0	0	0.0-0	0.0-0	0	0	0	0	0
Wake Forest	0	1	1	0.0-0	0.0-0	0	0	0	0	0
UCF	1	3	4	1.0-1	0.0-0	0	0	0	0	0



NC State
Florida State
Louisville
Wake Forest

North Carolina Virginia Pittsburgh

Year	G/GS	Solo	Ast	Total	TFL	QBS	INT	PBU	CF	FR	QBH
2020	11/3	13	16	29	2.0-10	1.5-9	0	0	0	0	1_
2021	12/11	23	36	59	2.0-7	0.5-3	0	1	1	0	1
2022	11/6	19	25	44	1.0-1	0.0-0	0	1	0	0	1
2023	4/4	4	17	21	0.5-1	0.0-0	1	1	0	0	0
Total	38/24	59	94	153	5.5-19	2.0-12	1	3	1	0	3

NOTE: Returned a blocked punt 32 yards for a TD at N.C. State, 2020

Jaquez Moore RB

2021									
Opponent	Rush	Yds	Lg	TD	R	ec	Yds	Lg	TD
Charlotte	0	0	0	0		0	0	0	0
North Carolina A&T	0	0	0	0		0	0	0	0
Northwestern	0	0	0	0		0	0	0	0
Kansas	0	0	0	0	(0	0	0	0
North Carolina	0	0	0	0		0	0	0	0
Georgia Tech	0	0	0	0		0	0	0	0
Virginia	4	9	5	0		0	0	0	0
Wake Forest	0	0	0	0		0	0	0	0
Pittsburgh	0	0	0	0	(0	0	0	0
Virginia Tech	1	3	3	0		0	0	0	0
Louisville	0	0	0	0	1	0	0	0	0
Miami		- DNP -							

2022								
Opponent	Rush	Yds	Lg	TD	Rec	Yds	Lg	TD
Temple	7	25	12	0	0	0	0	0
Northwestern	4	9	3	0	0	0	0	0
North Carolina A&T	4	55	42	0	0	0	0	0
Kansas		- DNP -						
Virginia	3	67	59	1	0	0	0	0
Georgia Tech	12	59	21	0	1	7	7	0
North Carolina	7	36	13	1	0	0	0	0
Miami	6	63	31	0	2	15	10	0
Boston College	15	82	24	2	1	23	23	0
Virginia Tech	3	7	5	0	1	3	3	0
Pittsburgh		- DNP -						
Wake Forest	6	62	24	0	1	1	1	0
UCF	12	43	14	1	1	32	32	0

2023								
Opponent	Rush	Yds	Lg	TD	Rec	Yds	Lg	TD
Clemson	8	43	21	1	1	28	28	0
Lafayette	10	72	39	1	1	18	18	0
Northwestern	10	61	19	0	0	0	0	0
Connecticut	7	8	5	0	0	0	0	0
Notre Dame								
NC State								
Florida State								
Louisville								
Wake Forest								
North Carolina								
Virginia								
Pittshurah								

Year	G/GS	Rush	Yards	Avg.	TD	Lg	
2021	11/0	5	12	2.40	0	5	
2022	11/0	79	508	6.43	5	59	
2023	4/0	35	184	5.25	2	39	
Total	25/0	119	704	5.91	7	59	

100000000000000000000000000000000000000							
Year	G/GS	Rec	Yards	Avg.	TD	Lg	
2021	11/0	0	0	-	0	0	
2022	11/0	7	81	11.57	0	32	
2023	4/0	2	46	23.00	0	28	
Total	26/0	9	127	14.11	0	32	

JC)rd	an	М	OO	re	WR

I C III								
C-A	Pct.	Yds	TD-INT	Lg	Rush	Yds	Lg	TD
0-0	-	0	0-0	-	1	38	38	0
1-4	.250	-4	0-0	-4	3	18	11	1
1-1	1.000	36	0-0	36	11	37	9	1
0-0	-	0	0-0	-	2	6	6	0
0-0	-	0	0-0	-	4	-3	5	0
0-0	-	0	0-0	-	1	-1	-1	0
0-0	-	0	0-0	-	1	3	3	0
0-0	-	0	0-0	-	3	6	3	0
	- DNP -							
6-12	.500	63	1-0	28	17	113	40	1
1-2	.500	0	0-0	0	1	4	4	0
	- DNP -							
	C-A 0-0 1-4 1-1 0-0 0-0 0-0 0-0 0-0	C-A Pct. 0-0 - 1-4 .250 1-1 1.000 0-0 - 0-0 - 0-0 - 0-0 - 0-0 - 0-0 DNP - 6-12 .500	C-A Pct. Yds 0-0 - 0 1-4 .250 -4 1-1 1.000 36 0-0 - 0 0-0 - 0 0-0 - 0 0-0 - 0 0-0 - 0 0-0 - 0 0-0 - 0 0-0 - 0 -DNP - - 6-12 .500 63 1-2 .500 0	C-A Pct. Yds TD-INT 0-0 - 0 0-0 1-4 .250 -4 0-0 1-1 1.000 36 0-0 0-0 - 0 0-0 0-0 - 0 0-0 0-0 - 0 0-0 0-0 - 0 0-0 0-0 - 0 0-0 0-0 - 0 0-0 0-0 - 0 0-0 0-0 - 0 0-0 0-0 - 0 0-0 0-0 - 0 0-0 0-0 - 0 0-0 0-0 - 0 0-0 0-0 - 0 0-0 0-0 - 0 0-0 0-0 - 0 0-0 0-0 - 0 0-0 0-0 - <td>C-A Pct. Yds TD-INT Lg 0-0 - 0 0-0 - 1-4 .250 -4 0-0 -4 1-1 1.000 36 0-0 36 0-0 - 0 0-0 - 0-0 - 0 0-0 - 0-0 - 0 0-0 - 0-0 - 0 0-0 - 0-0 - 0 0-0 - 0-0 - 0 0-0 - 0-0 - 0 0-0 - 0-0 - 0 0-0 - 0-0 - 0 0-0 - 0-0 - 0 0-0 - 0-1 - 0 0-0 - 0-1 - 0 0 0 0 0-1 0 0 0 0 0</td> <td>C-A Pct. Yds TD-INT Lg Rush 0-0 - 0 0-0 - 1 1-4 .250 -4 0-0 -4 3 1-1 1.000 36 0-0 36 11 0-0 - 0 0-0 - 2 0-0 - 0 0-0 - 4 0-0 - 0 0-0 - 1 0-0 - 0 0-0 - 1 0-0 - 0 0-0 - 3 - - DNP - - 3 6-12 .500 63 1-0 28 17 1-2 .500 0 0-0 0 1</td> <td>C-A Pct. Yds TD-INT Lg Rush Yds 0-0 - 0 0-0 - 1 38 1-4 .250 -4 0-0 -4 3 18 1-1 1.000 36 0-0 36 11 37 0-0 - 0 0-0 - 2 6 0-0 - 0 0-0 - 4 -3 0-0 - 0 0-0 - 1 -1 0-0 - 0 0-0 - 1 3 0-0 - 0 0-0 - 1 3 0-0 - 0 0-0 - 1 3 0-0 - 0 0-0 - 3 6 - - 0 0 0 - 3 1 1 - 1 4 - 1</td> <td>C-A Pct. Yds TD-INT Lg Rush Yds Lg 0-0 - 0 0-0 - 1 38 38 1-4 .250 -4 0-0 -4 3 18 11 1-1 1.000 36 0-0 36 11 37 9 0-0 - 0 0-0 - 2 6 6 0-0 - 0 0-0 - 4 -3 5 0-0 - 0 0-0 - 1 -1 -1 0-0 - 0 0-0 - 1 3 3 0-0 - 0 0-0 - 1 3 3 0-0 - 0 0-0 - 3 6 3 0-0 - 0 0 - 3 6 3 0 0 0 0</td>	C-A Pct. Yds TD-INT Lg 0-0 - 0 0-0 - 1-4 .250 -4 0-0 -4 1-1 1.000 36 0-0 36 0-0 - 0 0-0 - 0-0 - 0 0-0 - 0-0 - 0 0-0 - 0-0 - 0 0-0 - 0-0 - 0 0-0 - 0-0 - 0 0-0 - 0-0 - 0 0-0 - 0-0 - 0 0-0 - 0-0 - 0 0-0 - 0-0 - 0 0-0 - 0-1 - 0 0-0 - 0-1 - 0 0 0 0 0-1 0 0 0 0 0	C-A Pct. Yds TD-INT Lg Rush 0-0 - 0 0-0 - 1 1-4 .250 -4 0-0 -4 3 1-1 1.000 36 0-0 36 11 0-0 - 0 0-0 - 2 0-0 - 0 0-0 - 4 0-0 - 0 0-0 - 1 0-0 - 0 0-0 - 1 0-0 - 0 0-0 - 3 - - DNP - - 3 6-12 .500 63 1-0 28 17 1-2 .500 0 0-0 0 1	C-A Pct. Yds TD-INT Lg Rush Yds 0-0 - 0 0-0 - 1 38 1-4 .250 -4 0-0 -4 3 18 1-1 1.000 36 0-0 36 11 37 0-0 - 0 0-0 - 2 6 0-0 - 0 0-0 - 4 -3 0-0 - 0 0-0 - 1 -1 0-0 - 0 0-0 - 1 3 0-0 - 0 0-0 - 1 3 0-0 - 0 0-0 - 1 3 0-0 - 0 0-0 - 3 6 - - 0 0 0 - 3 1 1 - 1 4 - 1	C-A Pct. Yds TD-INT Lg Rush Yds Lg 0-0 - 0 0-0 - 1 38 38 1-4 .250 -4 0-0 -4 3 18 11 1-1 1.000 36 0-0 36 11 37 9 0-0 - 0 0-0 - 2 6 6 0-0 - 0 0-0 - 4 -3 5 0-0 - 0 0-0 - 1 -1 -1 0-0 - 0 0-0 - 1 3 3 0-0 - 0 0-0 - 1 3 3 0-0 - 0 0-0 - 3 6 3 0-0 - 0 0 - 3 6 3 0 0 0 0

2022								
Opponent	Rec	Yds	Lg	TD	Rush	Yds	Lg	TD
Temple ¹	6	77	52	1	0	0	0	0
Northwestern ²	2	14	8	1	2	23	12	0
North Carolina A&T ³	5	37	14	1	0	0	0	0
Kansas	7	68	29	0	2	10	7	0
Virginia	2	19	11	0	0	0	0	0
Georgia Tech⁴	3	22	10	0	0	0	0	0
North Carolina⁵	2	43	28	0	0	0	0	0
Miami ⁶	2	15	11	0	0	0	0	0
Boston College ⁷	3	36	27	0	0	0	0	0
Virginia Tech ⁸	3	37	18	0	0	0	0	0
Pittsburgh ⁹	14	199	49	1	0	0	0	0
Wake Forest ¹⁰	8	76	30	1	0	0	0	0
UCF ¹¹	3	13	8	0	0	0	0	0

2023								
Opponent	Rec	Yds	Lg	TD	Rush	Yds	Lg	TD
Clemson ¹²	3	20	19	0	0	0	0	0
Lafayette ¹³	4	84	49	1	0	0	0	0
Northwestern ¹⁴	5	56	25	0	0	0	0	0
Connecticut ¹⁵	8	86	22	1	0	0	0	0
Notre Dame								
NC State								
Florida State								
Louisville								
Wake Forest								
North Carolina								
Virginia								
Pittsburgh								

Year	G/GS	Rec	Yards	Avg.	TD	Lg		
2021	10/0	0	0	0.00	0	0		
2022	13/11	60	656	10.93	5	52		
2023	4/4	20	246	12.30	2	49		
Total	27/15	80	902	11.27	7	52		
Year	G/GS	Comp	Att	Pct.	Yards	TD	INT	Lg
2021	10/0	9	19	.474	95	1	0	36
2022	13/11	0	0	-	0	0	0	0
2023	4/4	0	0	-	0	0	0	0
Total	27/15	9	19	.474	95	1	0	36
Year	G/GS	Rush	Yards	Avg.	TD	Lg		
2021	10/0	44	221	5.02	3	40		
2022	13/11	4	33	8.25	0	12		
2023	4/4	0	0	0.00	0	0		
Total	27/15	48	254	5.29	3	40		

V		
	V	

Terry Moore	S									
2022										
Opponent	Rush	Yds	Lg	TD			Rec	Yds	Lg	TD
Temple		- DNP -								
Northwestern		- DNP -								
North Carolina A&T		- DNP -								
Kansas	0	0	0	0			0	0	0	0
Virginia	2	6	4	0			0	0	0	0
Georgia Tech	5	30	11	0			1	3	3	0
North Carolina	5	42	17	0			2	15	15	0
Miami	10	30	9	0			0	0	0	0
Boston College	1	4	4	0			0	0	0	0
Virginia Tech		- DNP -								
Pittsburgh		- DNP -								
Wake Forest	0	0	0	0			0	0	0	0
UCF	6	16	6	0			1	8	8	0
2023										
Opponent	Solo	Ast	Total	TFL	QBS	INT	PE	BU CF	FR	QBH
01		^		000	000	•	,		•	•

2023										
Opponent	Solo	Ast	Total	TFL	QBS	INT	PBU	CF	FR	QBH
Clemson	1	0	1	0.0-0	0.0-0	0	0	0	0	0
Lafayette ¹	3	1	4	1.0-1	0.0-0	0	0	0	0	0
Northwestern	1	1	2	0.0-0	0.0-0	0	0	0	0	0
Connecticut	2	1	3	0.0-0	0.0-0	0	0	0	0	0
Notre Dame										
NC State										
Florida State										
Louisville										
Wake Forest										
North Carolina										
VIrginia										
Pittsburgh										

TFL

0.0-0

0.0-0

QBS INT PBU CF FR QBH

2023	4/1	7	3	10	1.0-1	0.0-0	0	0	0	0	0
Total	12/1	7	3	10	1.0-1	0.0-0	0	0	0	0	0
Year	G/GS		Rush	Y	ards	Avg.		TI)	Lg	
2022	8/0		29		128	4.41		0		17	
2023	4/1		0		0	0.00		0		0	
Total	12/1		29		128	4.41		0		17	
Year	G/GS		Rec	Y	ards	Avg.		TE)	Lg	
2022	8/0		4		26	6.50		0		15	
2023	4/1		0		0	0.00		0		0	
Total	12/1		4		26	6.50		0		15	

NOTE: Moved to safety following the 2022 season

Year

2022

G/GS

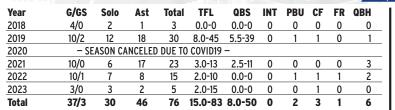
8/0

Solo

Ast

Total

Anthony N	elson d	E								
2018 Opponent San Diego	Solo 0	Ast 0	Total 0	TFL 0.0-0	QBS 0.0-0	INT 0	PBU 0	CF 0	FR 0	QBH 0
Brown		- DNP -		0.0 0	0.0 0			- 0	- 0	- 0
Rhode Island		- DNP -								
Cornell		- DNP -								
Holy Cross	0	0	0	0.0-0	0.0-0	0	0	0	0	0
Princeton		- DNP -								
Dartmouth		- DNP -								
Columbia	2	0	2	0.0-0	0.0-0	0	0	0	0	0
Pennsylvania	0	1	11	0.0-0	0.0-0	0	0	0	0	0
Yale		- DNP -	•							
2019										
Opponent	Solo	Ast	Total	TFL	QBS	INT	PBU	CF	FR	QBH
San Diego¹	0	2	2	1.0-4	0.5-2	0	0	0	0	0
Brown	1	2	3	0.5-3	0.5-3	0	0	0	0	0
Howard ²	<u>2</u> 1	<u>1</u> 1	2	2.0-9	1.0-7	0	<u>0</u> 1	0	0	0
Cornell Holy Cross	2	0	2	1.0-11 1.0-8	1.0-11	0	0	0	0	0 1
Princeton	3	4	7	0.5-3	0.5-3	0	0	0	0	0
Dartmouth	0	1	1	0.5-1	0.0-0	0	0	0	0	0
Columbia	1	5	6	0.0-0	0.0-0	0	0	0	0	0
Pennsylvania	0	2	2	0.5-1	0.0-0	0	0	0	0	0
Yale	2	0	2	1.0-5	1.0-5	0	0	0	0	0
2021										
Opponent	Solo	Ast	Total	TFL	QBS	INT	PBU	CF	FR	QBH
Georgetown	0	3	3	0.0-0	0.0-0	0	0	0	0	0
Brown	0	1	1	0.0-0	0.0-0	0	0	0	0	1
Holy Cross	1	1	2	0.5-3	0.5-3	0	0	0	0	0
Cornell	0	1	11	0.5-2	0.0-0	0	0	0	0	1
Lafayette	1	11	2	0.5-0	0.5-0	0	0	0	0	0
Princeton	1	2	3	1.5-8	1.5-8	0	0	0	0	0
Dartmouth	1	3	4	0.0-0	0.0-0	0	0	0	0	1
Columbia	0	1	1	0.0-0	0.0-0	0	0	0	0	0
Pennsylvania Yale	0	3	3	0.0-0	0.0-0	0	0	0	0	0
	0			0.0-0	0.0-0			- 0		- 0
2022										
Opponent	Solo	Ast	Total	TFL	QBS	INT	PBU	CF	FR	QBH
Temple	0	0	0	1.0-5	0.0-0	0	<u>0</u> 1	0	<u>0</u> 1	0
Northwestern North Carolina A&1		1	1	0.0-0	0.0-0	0	0	0	0	0
Kansas	2	0	2	0.0-0	0.0-0	0	0	1	0	0
Virginia Virginia	1	3	4	1.0-5	0.0-0	0	0	0	0	0
Georgia Tech	<u> </u>	- DNP -		1.0 3	0.0 0					
North Carolina		- DNP -								
Miami		- DNP -								
Boston College	0	0	0	0.0-0	0.0-0	0	0	0	0	0
Virginia Tech	1	1	2	0.0-0	0.0-0	0	0	0	0	0
Pittsburgh	1	1	2	0.0-0	0.0-0	0	0	0	0	0
Wake Forest ¹	1	1	2	0.0-0	0.0-0	0	0	0	0	2
UCF	0	0	0	0.0-0	0.0-0	0	0	0	0	0
2023										
Opponent	Solo	Ast	Total	TFL	QBS	INT	PBU	CF	FR	QBH
Clemson	3	1	4	2.0-15	0.0-0	0	0	1	0	0
Lafayette	0	11	11	0.0-0	0.0-0	0	0	0	0	0
Northwestern		- DNP -								
Connecticut	0	0	0	0.0-0	0.0-0	0	0	0	0	0
Notre Dame										
NC State										
Florida State										
Louisville Wake Forest										
Wake Forest										
North Carolina										
Virginia Dittaburah										
Pittsburgh										



NOTE: Played the 2018, 2019, 2020, and 2021 seasons at Harvard

NOTE: Blocked one punt against Princeton, 2021

R.J. Oben DE

2019										
Opponent	Solo	Ast	Total	TFL	QBS	INT	PBU	CF	FR	QBH
Alabama	0	0	0	0.0-0	0.0-0	0	0	0	0	0
North Carolina A&T	0	1	1	0.0-0	0.0-0	0	0	0	0	0
Middle Tennessee		- DNP -								
Virginia Tech		- DNP -								
Pittsburgh		- DNP -								
Georgia Tech	0	0	0	0.0-0	0.0-0	0	0	0	0	0
Virginia	0	0	0	0.0-0	0.0-0	0	0	0	0	0
North Carolina		- DNP -								
Notre Dame		- DNP -								
Syracuse		- DNP -								
Wake Forest		- DNP -								
Miami		- DNP -								

2020										
Opponent	Solo	Ast	Total	TFL	QBS	INT	PBU	CF	FR	QBH
Notre Dame	0	0	0	0.0-0	0.0-0	0	0	0	0	0
Boston College	0	1	1	0.0-0	0.0-0	0	0	0	0	0
Virginia	0	1	1	0.5-4	0.0-0	0	0	0	0	0
Virginia Tech	0	0	0	0.0-0	0.0-0	0	0	0	0	0
Syracuse		- DNP -								
NC State		- DNP -								
Charlotte	0	0	0	0.0-0	0.0-0	0	0	0	0	0
North Carolina	0	0	0	0.0-0	0.0-0	0	0	0	0	0
Georgia Tech	1	1	2	0.0-0	0.0-0	0	0	0	0	0
Miami	0	0	0	0.0-0	0.0-0	0	0	0	0	0
Florida State	0	0	0	0.0-0	0.0-0	0	0	0	0	0

2021										
Opponent	Solo	Ast	Total	TFL	QBS	INT	PBU	CF	FR	QBH
Charlotte	3	2	5	2.5-7	1.0-4	0	0	1	0	2
North Carolina A&T1	0	1	1	0.0-0	0.0-0	0	0	0	0	0
Northwestern ²	1	2	3	0.0-0	0.0-0	0	0	0	0	0
Kansas ³	1	0	1	0.0-0	0.0-0	0	0	0	0	2
North Carolina⁴	0	0	0	0.0-0	0.0-0	0	0	0	0	3
Georgia Tech⁵	2	1	3	0.0-0	0.0-0	0	0	0	0	0
Virginia ⁶	1	0	1	1.0-4	1.0-4	0	0	1	0	0
Wake Forest	1	0	1	1.0-6	1.0-6	0	0	0	0	0
Pittsburgh ⁷	3	2	5	1.0-2	1.0-2	0	0	1	0	0
Virginia Tech ⁸	1	1	2	0.5-1	0.0-0	1	0	0	0	0
Louisville ⁹	1	0	1	1.0-6	1.0-6	0	0	0	0	0
Miami ¹⁰	0	2	2	0.0-0	0.0-0	0	0	0	0	1

2022										
Opponent	Solo	Ast	Total	TFL	QBS	INT	PBU	CF	FR	QBH
Temple ¹¹	0	0	0	0.0-0	0.0-0	0	0	0	0	1
Northwestern ¹²	3	0	3	1.0-2	0.0-0	0	0	0	0	2
North Carolina A&T13	0	2	2	0.5-1	0.0-0	0	0	0	0	0
Kansas ¹⁴	0	0	0	0.0-0	0.0-0	0	0	0	0	1
Virginia ¹⁵	0	1	1	0.0-0	0.0-0	0	0	0	0	0
Georgia Tech ¹⁶	1	0	1	1.0-6	1.0-6	0	0	0	0	0
North Carolina ¹⁷	1	1	2	1.0-2	1.0-2	0	0	1	0	0
Miami ¹⁸	1	1	2	1.5-12	1.5-12	0	0	1	0	0
Boston College ¹⁹	1	1	2	0.5-0	0.0-0	0	0	0	0	3
Virginia Tech ²⁰	2	1	3	0.0-0	0.0-0	0	0	0	0	0
Pittsburgh ²¹	1	1	2	0.0-0	0.0-0	0	0	0	0	1
Wake Forest ²²	0	1	1	0.0-0	0.0-0	0	0	0	0	1
UCF ²³	1	0	1	1.0-3	1.0-3	0	0	0	0	1

2023										
Opponent	Solo	Ast	Total	TFL	QBS	INT	PBU	CF	FR	QBH
Clemson ²⁴	2	1	3	1.0-9	1.0-9	0	0	0	0	0
Lafayette ²⁵	0	0	0	0.0-0	0.0-0	0	0	0	0	0
Northwestern ²⁶	0	2	2	0.0-0	0.0-0	0	0	0	0	2
Connecticut ²⁷	0	1	1	0.5-2	0.5-2	0	0	0	0	0
Notre Dame										
NC State										
Florida State										
Louisville										
Wake Forest										
North Carolina										
Virginia										
Pittsburgh										

Year	G/GS	Solo	Ast	Total	TFL	QBS	INT	PBU	CF	FR	QBH
2019	4/0	0	1	1	0.0-0	0.0-0	0	0	0	0	0
2020	9/0	1	3	4	0.5-4	0.0-0	0	0	0	0	0
2021	12/10	14	11	25	7.0-26	5.0-22	1	0	3	0	8
2022	13/13	11	9	20	6.5-26	4.5-23	0	0	2	0	10
2023	4/4	2	4	6	1.5-11	1.5-11	0	0	0	0	2
Total	42/27	28	27	55	15.5-67	11.0-56	1	0	5	0	20

Aeneas Peebles DT

2020										
Opponent	Solo	Ast	Total	TFL	QBS	INT	PBU	CF	FR	QBH
Notre Dame	0	0	0	0.0-0	0.0-0	0	0	0	0	0
Boston College	0	0	0	0.0-0	0.0-0	0	0	0	0	0
Virginia	0	0	0	0.0-0	0.0-0	0	0	0	0	0
Virginia Tech	0	0	0	0.0-0	0.0-0	0	0	0	0	0
Syracuse	0	0	0	0.0-0	0.0-0	0	0	0	0	0
NC State	0	0	0	0.0-0	0.0-0	0	0	0	0	0
Charlotte	0	1	1	0.0-0	0.0-0	0	0	0	0	0
North Carolina	1	1	2	0.0-0	0.0-0	0	0	0	0	0
Georgia Tech		- DNP -								
Miami	0	0	0	0.0-0	0.0-0	0	0	0	0	0
Florida State	0	0	0	0.0-0	0.0-0	0	0	0	0	0

2021										
Opponent	Solo	Ast	Total	TFL	QBS	INT	PBU	CF	FR	QBH
Charlotte ¹	0	2	2	0.0-0	0.0-0	0	0	0	0	0
North Carolina A&T ²	1	5	6	1.0-1	0.0-0	0	0	0	0	0
Northwestern	1	0	1	1.0-2	1.0-2	0	0	0	0	2
Kansas	0	2	2	0.0-0	0.0-0	0	0	0	0	0
North Carolina	1	0	1	1.0-10	1.0-10	0	0	0	0	0
Georgia Tech	0	2	2	0.0-0	0.0-0	0	0	0	0	0
Virginia	1	0	1	0.0-0	0.0-0	0	0	0	0	0
Wake Forest	1	1	2	0.0-0	0.0-0	0	0	0	0	0
Pittsburgh	1	2	3	0.0-0	0.0-0	0	0	0	0	0
Virginia Tech	0	0	0	0.0-0	0.0-0	0	0	0	0	0
Louisville	0	4	4	0.0-0	0.0-0	0	0	0	0	0
Miami	0	2	2	0.0-0	0.0-0	0	0	0	0	0

2022										
Opponent	Solo	Ast	Total	TFL	QBS	INT	PBU	CF	FR	QBH
Temple	0	1	1	0.0-0	0.0-0	0	0	0	0	3
Northwestern	2	0	2	0.0-0	0.0-0	0	0	0	0	0
North Carolina A&T	1	0	1	1.0-6	1.0-6	0	0	1	0	0
Kansas	0	0	0	0.0-0	0.0-0	0	0	0	0	0
Virginia	0	0	0	0.0-0	0.0-0	0	0	0	0	0
Georgia Tech	0	0	0	0.0-0	0.0-0	0	0	0	0	0
North Carolina	0	0	0	0.0-0	0.0-0	0	0	0	0	0
Miami	2	1	3	0.5-3	0.5-3	0	0	0	0	0
Boston College	0	0	0	0.0-0	0.0-0	0	0	0	0	1
Virginia Tech	2	2	4	0.5-1	0.0-0	0	0	0	0	1
Pittsburgh	0	0	0	0.0-0	0.0-0	0	0	0	0	1
Wake Forest	0	2	2	0.0-0	0.0-0	0	0	0	0	0
UCF	1	1	2	0.0-0	0.0-0	0	1	0	0	0



2023										
Opponent	Solo	Ast	Total	TFL	QBS	INT	PBU	CF	FR	QBH
Clemson	1	2	3	1.0-2	0.0-0	0	1	0	0	2
Lafayette	0	3	3	0.0-0	0.0-0	0	0	0	0	0
Northwestern	0	2	2	0.0-0	0.0-0	0	0	0	0	0
Connecticut	2	2	4	2.5-18	1.5-14	0	0	0	0	0
Notre Dame										
NC State										
Florida State										
Louisville										
Wake Forest										
North Carolina										
Virginia										
Pittsburgh										

Year	G/GS	Solo	Ast	Total	TFL	QBS	INT	PBU	CF	FR	QBH
2020	10/0	1	2	3	0.0-0	0.0-0	0	0	0	0	0
2021	12/2	6	20	26	3.0-13	2.0-12	0	0	0	0	2
2022	13/0	8	7	15	2.0-10	1.5-9	0	1	1	0	6
2023	4/0	3	9	12	3.5-20	1.5-14	0	1	0	0	2
Total	39/2	18	38	56	8.5-43	5.0-35	0	2	1	0	10

Todd Pelino ĸ

2022						
Opponent	FG-A	Made	Missed	Blk	PAT-A	Pts
Temple		- DNP -				
Northwestern		- DNP -				
North Carolina A&T		- DNP -				
Kansas		- DNP -				
Virginia		- DNP -				
Georgia Tech		- DNP -				
North Carolina		- DNP -				
Miami ¹	1-1	28	-	-	6-6	9
Boston College ²	1-1	39	-	-	5-5	8
Virginia Tech ³	1-2	25	45	-	3-3	6
Pittsburgh ⁴	0-0	-	-	-	2-2	2
Wake Forest ⁵	2-2	32, 42	-	-	4-4	10
UCF ⁶	3-3	22, 48, 38	-	-	3-3	12

Opponent	FG-A	Made	Missed	Blk	PAT-A	Pts
Clemson ⁷	2-2	22, 42	-	-	3-3	9
Lafayette8	0-1	-	29	-	6-6	6
Northwestern ⁹	1-1	35	-	-	5-5	8
Connecticut ¹⁰	2-3	50, 40	45		5-5	11
Notre Dame						
NC State						
Florida State						
Louisville						
Wake Forest						
North Carolina						
Virginia						
Pittsburgh						

Year	G/GS	1-19	20-29	30-39	40-49	50+	Total	Lg	Blk	PAT	Pts
2022	6/6	0-0	3-3	3-3	2-3	0	8-9	48	0	23-23	47
2023	4/4	0-0	1-2	1-1	2-3	1-1	5-7	50	0	19-19	34
Total	10/10	0-0	4-5	4-4	4-6	1-1	13-16	50	0	42-42	81
Year	G/GS	КО	Yards	Avg.	TB	ОВ					
Year 2022	G/GS 6/6	KO 17	Yards 1,021	Avg. 60.05	TB 4	OB					
				•		OB 1					

Joshua Pickett CB

2021										
Opponent	Solo	Ast	Total	TFL	QBS	INT	PBU	CF	FR	QBH
Charlotte	0	0	0	0.0-0	0.0-0	0	0	0	0	0
North Carolina A&T	2	1	3	0.0-0	0.0-0	0	0	0	0	0
Northwestern		- DNP -								
Kansas	0	0	0	0.0-0	0.0-0	0	0	0	0	0
North Carolina	0	1	1	0.0-0	0.0-0	0	0	0	0	0
Georgia Tech	0	0	0	0.0-0	0.0-0	0	0	0	0	0
Virginia	0	0	0	0.0-0	0.0-0	0	0	0	0	0
Wake Forest	0	0	0	0.0-0	0.0-0	0	0	0	0	0
Pittsburgh	1	0	1	0.0-0	0.0-0	0	0	0	0	0
Virginia Tech	0	0	0	0.0-0	0.0-0	0	0	0	0	0
Louisville	0	0	0	0.0-0	0.0-0	0	0	0	0	0
Miami	0	0	0	0.0-0	0.0-0	0	0	0	0	0

2022

Opponent	Solo	Ast	Total	TFL	QBS	INT	PBU	CF	FR	QBH
Temple ¹	2	0	2	0.0-0	0.0-0	0	1	0	0	0
Northwestern ²	5	4	9	0.0-0	0.0-0	0	3	0	0	0
North Carolina A&T3	1	0	1	0.0-0	0.0-0	0	0	0	0	0
Kansas ⁴	3	0	3	1.0-4	1.0-4	0	0	0	0	0
Virginia⁵	1	4	5	0.0-0	0.0-0	0	0	0	0	0
Georgia Tech ⁶	3	3	6	0.0-0	0.0-0	0	0	0	0	0
North Carolina ⁷	2	1	3	0.0-0	0.0-0	0	2	0	0	0
Miami ⁸	1	0	1	0.0-0	0.0-0	0	0	0	0	0
Boston College ⁹	3	0	3	0.0-0	0.0-0	0	0	0	0	0
Virginia Tech	2	0	2	0.0-0	0.0-0	0	0	0	0	0
Pittsburgh	1	1	2	0.0-0	0.0-0	0	0	0	0	0
Wake Forest ¹⁰	1	2	3	0.0-0	0.0-0	0	1	0	0	0
UCF	0	1	1	0.0-0	0.0-0	0	0	0	0	0

2023

LULJ										
Opponent	Solo	Ast	Total	TFL	QBS	INT	PBU	CF	FR	QBH
Clemson	0	0	0	0.0-0	0.0-0	0	0	0	0	0
Lafayette	0	0	0	0.0-0	0.0-0	1	0	0	0	0
Northwestern	2	4	6	0.0-0	0.0-0	0	0	0	0	0
Connecticut	2	0	2	0.0-0	0.0-0	0	0	0	0	0
Notre Dame										
NC State										
Florida State										

Louisville Wake Forest North Carolina

	•••	• • •	•
Viro	gin	ia	
Pitt	sh	ura	h

Year	G/GS	Solo	Ast	Total	TFL	QBS	INT	PBU	CF	FR	QBH
2021	11/0	3	2	5	0.0-0	0.0-0	0	0	0	0	0
2022	13/9	25	16	41	1.0-4	1.0-4	0	7	0	0	0
2023	4/0	4	4	8	0.0-0	0.0-0	1	0	0	0	0
Total	20/0	22	22	E4	10-4	10-4	1	7			



Pittsburgh4

Wake Forest⁵

Michael Reese DE TFL QBS INT PBU CF FR QBH Opponent Solo Ast Total Notre Dame - DNP -**Boston College** - DNP -Virginia - DNP -0.0-0 0.0-0 0 0 Virginia Tech 0 0 0 0 0 0 - DNP Syracuse NC State - DNP -Charlotte - DNP -North Carolina 0.0-0 0.0-0 0 0 0 - DNP Georgia Tech - DNP Miami Florida State - DNP 2021 Opponent Solo Ast Total TFL QBS INT **PBU** CF FR QBH Charlotte¹ 0 0.0-0 0.0-0 0 0 0 0 North Carolina A&T 0.0-0 0.0-0 0 0 0 0 Northwestern 0 0 0 0.0-0 0.0-0 0 0 0 0 0 Kansas 0 0.0-0 0.0-0 0 0 0 0 0 North Carolina 0 0 0 0.0-0 0.0-0 0 0 0 0 0 Georgia Tech 0 0.0-0 0.0-0 0 0 0 0 0 0 1.0-1 1.0-1 0 0 Virginia 0 1 0.0-0 **Wake Forest** 0.0-0 0 0 0 0 0 Pittsburgh 0 0.0-0 0.0-0 0 0 0 0 0 Virginia Tech 0 0.0-0 0.0-0 0 0 0 0 0 0 0 0.0-0 0.0-0 0 0 0 Louisville 0 0 0 Miami 0.0-0 0.0-0 0 0 0 0 2022 QBS TFL PBU CF FR QBH Opponent Solo Ast Total INT Temple 0.5-1 0.0-0 0 0 3 0 0.0-0 0 0 Northwestern 0.0-0 0 2 North Carolina A&T 0.5-1 0.0-0 0 4 0 0 6 0 0 Kansas 0 0.0-0 0.0-0 0 0 0 0 0 Virginia 0 0.0-0 0.0-0 0 0 0 0 Georgia Tech 3 2 5 0.0-0 0.0-0 0 0 0 0 0 North Carolina 0.0-0 0.0-0 0 0 1 Miami 0.0-0 0.0-0 0 0 0 **Boston College** 0 0.0-0 0.0-0 0 0 0 0 0 0 0 Virginia Tech 0 0.0-0 0.0-0 0 0 0 0 0 Pittsburgh 4 0.0-0 0.0-0 0 0 0 0 0 Wake Forest 0 0 0 0.0-0 0.0-0 0 0 0 0 UCF 0 0 0 0.0-0 0.0-0 0 0 0 0 0 2023 TFL QBS INT PBU CF FR OBH Opponent Solo Ast Total Clemson 0 0 0 0.0-0 0.0-0 0 0 0 0 0 0.0-0 0 0 Lafayette 0 0 0 0.0-0 0 0 0 Northwestern 0 0.5-1 0.5-1 0 0 0 0 0 0.5-1 0.0-0 0 0 0 Connecticut 0 0 0 Notre Dame NC State Florida State Louisville Wake Forest North Carolina Virginia Pittsburgh

Year

2020

2021

2022

2023

Total

G/GS

2/0

12/1

13/0

4/0

31/1

Solo Ast

7 8

11 17

0 2

19

0

27

Total

1

15

28

2

46

TFL

0.0-0

1.0-1

1.0-2

1.0-2

3.0-5

QBS

0.0-0

1.0-1

0.0-0

0.5-1

1.5-2

INT

0

0

0

0

0

PBU

0

0

2

0

CF FR

0

0 0

0 0

0

0

0

0

QBH

0

2

4

0

Chandler Ri	vers c	В								
2022										
Opponent	Solo	Ast	Total	TFL	QBS	INT	PBU	CF	FR	QBH
Temple	2	1	3	0.0-0	0.0-0	0	1	0	0	0
Northwestern	4	0	4	0.0-0	0.0-0	0	0	0	0	0
North Carolina A&T	1	0	1	0.0-0	0.0-0	0	0	0	0	0
Kansas	2	1	3	0.0-0	0.0-0	0	0	0	0	0
Virginia	2	2	4	0.0-0	0.0-0	0	0	0	0	0
Georgia Tech	1	0	1	0.0-0	0.0-0	0	0	0	0	0
North Carolina	2	5	7	0.5-3	0.5-3	0	0	0	0	0
Miami ¹	5	1	6	0.0-0	0.0-0	0	2	0	0	0
Boston College ²	2	2	4	0.5-1	0.0-0	0	0	0	0	0
Virginia Tech ³	3	2	5	0.0-0	0.0-0	0	0	0	0	1

0.0-0

0.0-0

0.0-0

0.0-0

0

0

UCF ⁶	5	1	6	1.0-2	0.0-0	111	0	0	0	0
2023										
Opponent	Solo	Ast	Total	TFL	QBS	INT	PBU	CF	FR	QBH
Clemson ⁷	7	4	11	0.0-0	0.0-0	0	0	0	0	0
Lafayette8	4	0	4	0.0-0	0.0-0	0	0	0	0	0
Northwestern ⁹	5	1	6	0.0-0	0.0-0	0	1	0	0	0
Connecticut ¹⁰	3	1	4	0.5-1	0.0-0	0	0	0	0	0
Notre Dame										
NC State										
Florida State										
Louisville										
Wake Forest										
North Carolina										
Virginia										
Pittsburgh										

Year	G/GS	Solo	Ast	Total	TFL	QBS	INT	PBU	CF	FR	QBH
2022	13/6	33	19	52	2.0-6	0.5-3	1	6	0	0	2
2023	4/4	19	6	25	0.5-1	0.0-0	0	1	0	0	0
Total	17/10	52	25	77	2.5-7	0.5-3	1	7	0	0	2

NOTE: Blocked one punt against Pittsburgh, 2022

Jontavis Robertson wr

2020								
Opponent	Rec	Yds	Lg	TD	Rush	Yds	Lg	TD
Notre Dame	1	13	13	0	0	0	0	0
Boston College	0	0	0	0	0	0	0	0
Virginia	1	4	4	0	0	0	0	0
Virginia Tech	0	0	0	0	0	0	0	0
Syracuse	0	0	0	0	0	0	0	0
NC State	0	0	0	0	0	0	0	0
Charlotte	0	0	0	0	0	0	0	0
North Carolina	0	0	0	0	0	0	0	0
Georgia Tech	0	0	0	0	0	0	0	0
Miami	2	8	6	0	0	0	0	0
Florida State	0	0	0	0	0	0	0	0
Opponent	KOR	Yds	Lg	TD	PR	Yds	Lg	TD

	ls Lg	TD	PR	Yds	Lg	TD
) (0	0	0	0	0	0
) (0	0	0	0	0	0
) (0	0	0	0	0	0
) (0	0	0	0	0	0
) (0	0	2	5	3	0
) (0	0	1	10	0	0
) (0	0	1	21	21	0
) (0	0	2	20	15	0
) (0	0	0	0	0	0
) (0	0	0	0	0	0
) (0	0	1	-1	0	0
) (0) (0) (0) (0) (0) (0) (0) (0	0 0 0 0 0 0 0 0 0 0 0 0 0 0 0 0 0 0 0	0 0 0 0 0 0 0 0 0 0 0 0 0 0 0 0 0 0 0	0 0 0 0 0 0 0 0 0 0 0 0 0 0 0 0 0 0 0	0 0 0 0 0 0 0 0 0 0 0 0 0 0 0 0 0 0 0	0 0 0 0 0 0 0 0 0 0 0 0 0 0 0 0 0 0 0



Miami

ponent	KOR	Yds	Lg	TD	PR	Yds	Lg
Charlotte	0	0	0	0	0	0	0
North Carolina A&T	0	0	0	0	0	0	0
Northwestern	0	0	0	0	0	0	0
Kansas	0	0	0	0	0	0	0
North Carolina	0	0	0	0	0	0	0
Georgia Tech	0	0	0	0	0	0	0
Virginia	0	0	0	0	0	0	0
Wake Forest	0	0	0	0	0	0	0
Pittsburgh	1	13	13	0	0	0	0
Virginia Tech	0	0	0	0	0	0	0
Louisville	0	0	0	0	0	0	0
Miami	0	0	0	0	0	0	0

Opponent	Rec	Yds	Lg	TD	Rush	Yds	Lg	TD
Temple	1	5	5	0	0	0	0	0
Northwestern	0	0	0	0	0	0	0	0
North Carolina A&T	1	15	15	0	0	0	0	0
Kansas	2	40	38	0	0	0	0	0
Virginia	1	3	3	0	0	0	0	0
Georgia Tech ¹	3	41	22	0	0	0	0	0
North Carolina	0	0	0	0	0	0	0	0
Miami	1	6	6	0	0	0	0	0
Boston College	0	0	0	0	0	0	0	0
Virginia Tech	5	81	28	1	0	0	0	0
Pittsburgh	0	0	0	0	0	0	0	0
Wake Forest		- DNP -						
UCF	0	0	0	0	0	0	0	0

Opponent	KOR	Yds	Lg	TD	PR	Yds	Lg	TD
Temple	0	0	0	0	0	0	0	0
Northwestern	0	0	0	0	0	0	0	0
North Carolina A&T	0	0	0	0	0	0	0	0
Kansas	2	59	33	0	0	0	0	0
Virginia	0	0	0	0	0	0	0	0
Georgia Tech ¹	1	20	20	0	0	0	0	0
North Carolina	0	0	0	0	0	0	0	0
Miami	0	0	0	0	0	0	0	0
Boston College	0	0	0	0	0	0	0	0
Virginia Tech	1	9	9	0	0	0	0	0
Pittsburgh	2	42	24	0	0	0	0	0
Wake Forest		- DNP -						
UCF	0	0	0	0	0	0	0	0

2023									
Opponent	Rec	Yds	Lg	TD		Rush	Yds	Lg	
Clemson	1	8	8	0		0	0	0	
Lafayette	2	16	11	0		0	0	0	
Northwestern	0	0	0	0		0	0	0	
Connecticut	0	0	0	0		0	0	0	
Notre Dame									
NC State									
Florida State									
Louisville									
Wake Forest					-				
North Carolina									
Virginia									
Pittsburgh									

Opponent	KOR	Yds	Lg	TD	PR	Yds	Lg	TD
Clemson	0	0	0	0	0	0	0	0
Lafayette	1	2	2	0	0	0	0	0
Northwestern	0	0	0	0	0	0	0	0
Connecticut	0	0	0	0	0	0	0	0
Notre Dame								
NC State								
Florida State								
Louisville								
Wake Forest								
North Carolina								
Virginia					 			
Pittsburgh								

Year	G/GS	Rec	Yards	Avg.	TD	Lg
2020	11/0	4	25	6.25	0	13
2021	12/0	17	115	6.76	0	18
2022	12/1	14	191	13.64	1	38
2023	4/0	3	24	8.00	0	11
Total	39/1	38	355	9.34	1	38
Year	G/GS	Rush	Yards	Avg.	TD	Lg
2020	11/0	0	0	-	0	-
2021	12/0	1	4	4.00	0	4
2022	12/1	0	0	-	0	-
2023	4/0	0	0	0.00	0	0
Total	39/1	1	4	4.00	0	4
Year	G/GS	PR	Yards	Avg.	TD	Lg
Year 2020	G/GS 11/0	PR 7	Yards 55	Avg. 7.86	TD 0	Lg 21
	-			-		-
2020	11/0	7	55	7.86	0	21
2020 2021	11/0 12/0	7 0	55 0	7.86 -	0	21
2020 2021 2022	11/0 12/0 12/1	7 0 0	55 0 0	7.86 - -	0 0 0	21 0 0
2020 2021 2022 2023	11/0 12/0 12/1 4/0	7 0 0 0	55 0 0 0	7.86 - - 0.00	0 0 0	21 0 0
2020 2021 2022 2023 Total	11/0 12/0 12/1 4/0 39/1	7 0 0 0 7	55 0 0 0 55	7.86 - - 0.00 7.86	0 0 0 0	21 0 0 0 21
2020 2021 2022 2023 Total	11/0 12/0 12/1 4/0 39/1 G/GS	7 0 0 0 7 KOR	55 0 0 0 55 Yards	7.86 - - 0.00 7.86	0 0 0 0 0	21 0 0 0 21
2020 2021 2022 2023 Total Year 2020	11/0 12/0 12/1 4/0 39/1 G/GS 11/0	7 0 0 0 7 KOR 0	55 0 0 0 55 Yards	7.86 - - 0.00 7.86 Avg.	0 0 0 0 0 TD	21 0 0 0 21 Lg 0
2020 2021 2022 2023 Total Year 2020 2021	11/0 12/0 12/1 4/0 39/1 G/GS 11/0	7 0 0 0 7 KOR 0	55 0 0 0 55 Yards 0	7.86 - - 0.00 7.86 Avg. -	0 0 0 0 0 TD 0	21 0 0 0 21 Lg 0



Duan Cmith										
Ryan Smith	DE									
2020										AD
Opponent Natra Dama	Solo	Ast	Total	TFL	QBS	INT	PBU	CF	FR	QBH
Notre Dame Boston College		- DNP -								
Virginia		- DNP -								
Virginia Tech	0	0	0	0.0-0	0.0-0	0	0	0	0	0
Syracuse	0	0	0	0.0-0	0.0-0	0	0	0	0	0
NC State		- DNP -	- 0	0.0 0	0.0 0					
Charlotte	1	0	1	0.0-0	0.0-0	0	0	0	0	0
North Carolina	0	0	0	0.0-0	0.0-0	0	0	0	0	0
Georgia Tech	0	0	0	0.0-0	0.0-0	0	0	0	0	0
Miami	0	0	0	0.0-0	0.0-0	0	0	0	0	0
Florida State	0	0	0	0.0-0	0.0-0	0	0	0	0	0
2021										
Opponent	Solo	Ast	Total	TFL	QBS	INT	PBU	CF	FR	QBH
Charlotte		- DNP -		000	200					
North Carolina A&T	0	0	0	0.0-0	0.0-0	0	0	0	0	0
Northwestern Kansas	0	- DNP -	0	0.0.0	0.0.0	0	0	0	0	
North Carolina	0	0	0	0.0-0	0.0-0	0	0	0	0	0
Georgia Tech	0	0	0	0.0-0	0.0-0	0	0	0	0	0
Virginia	1	0	1	1.0-7	0.0-0	0	0	0	0	0
Wake Forest	2	1	3	0.0-0	0.0-0	0	1	1	0	0
Pittsburgh	1	0	1	0.0-0	0.0-0	0	0	0	0	0
Virginia Tech ¹	0	0	0	0.0-0	0.0-0	0	0	0	0	0
Louisville	0	2	2	0.0-0	0.0-0	0	0	0	0	0
Miami	0	3	3	0.0-0	0.0-0	0	0	0	0	0
2022										
LULL										
Opponent	Solo	Ast	Total	TFL	QBS	INT	PBU	CF	FR	QBH
Opponent Temple	1	0	1	0.0-0	0.0-0	0	0	0	0	0
Opponent Temple Northwestern	1	0	1	0.0-0	0.0-0 0.0-0	0	0	0	0	0
Opponent Temple Northwestern North Carolina A&T	0 0	0 1 0	1 1 0	0.0-0 0.0-0 0.0-0	0.0-0 0.0-0 0.0-0	0 0 0	0 0	0 0	0 0	0 0
Opponent Temple Northwestern North Carolina A&T Kansas	1 0 0	0 1 0	1 0 1	0.0-0 0.0-0 0.0-0 0.0-0	0.0-0 0.0-0 0.0-0 0.0-0	0 0 0	0 0 0	0 0 0	0 0 0	0 0 0
Opponent Temple Northwestern North Carolina A&T Kansas Virginia	1 0 0 0	0 1 0 1 0	1 1 0 1 0	0.0-0 0.0-0 0.0-0 0.0-0 0.0-0	0.0-0 0.0-0 0.0-0 0.0-0 0.0-0	0 0 0 0	0 0 0 0	0 0 0 0	0 0 0 0	0 0 0 0
Opponent Temple Northwestern North Carolina A&T Kansas Virginia Georgia Tech	1 0 0 0 0	0 1 0 1 0	1 1 0 1 0 3	0.0-0 0.0-0 0.0-0 0.0-0 0.0-0 1.0-2	0.0-0 0.0-0 0.0-0 0.0-0 0.0-0 0.0-0	0 0 0 0 0	0 0 0 0 0	0 0 0 0 0	0 0 0 0 0	0 0 0 0 0
Opponent Temple Northwestern North Carolina A&T Kansas Virginia Georgia Tech North Carolina	1 0 0 0 0 0 3	0 1 0 1 0 0 0	1 1 0 1 0 3 0	0.0-0 0.0-0 0.0-0 0.0-0 0.0-0 1.0-2 0.0-0	0.0-0 0.0-0 0.0-0 0.0-0 0.0-0 0.0-0	0 0 0 0 0 0	0 0 0 0 0	0 0 0 0 0 0	0 0 0 0 0 0	0 0 0 0 0
Opponent Temple Northwestern North Carolina A&T Kansas Virginia Georgia Tech North Carolina Miami	1 0 0 0 0 0 3 0	0 1 0 1 0 0 0 0	1 0 1 0 3 0	0.0-0 0.0-0 0.0-0 0.0-0 0.0-0 1.0-2 0.0-0 0.0-0	0.0-0 0.0-0 0.0-0 0.0-0 0.0-0 0.0-0 0.0-0 0.0-0	0 0 0 0 0 0	0 0 0 0 0 0 0	0 0 0 0 0 0	0 0 0 0 0 0	0 0 0 0 0 0
Opponent Temple Northwestern North Carolina A&T Kansas Virginia Georgia Tech North Carolina Miami Boston College	1 0 0 0 0 0 3 0 0	0 1 0 1 0 0 0 0 0	1 0 1 0 3 0 0	0.0-0 0.0-0 0.0-0 0.0-0 0.0-0 1.0-2 0.0-0 0.0-0 0.0-0	0.0-0 0.0-0 0.0-0 0.0-0 0.0-0 0.0-0 0.0-0 0.0-0	0 0 0 0 0 0 0	0 0 0 0 0 0 0 0	0 0 0 0 0 0 0	0 0 0 0 0 0 0	0 0 0 0 0 0 0
Opponent Temple Northwestern North Carolina A&T Kansas Virginia Georgia Tech North Carolina Miami Boston College Virginia Tech	1 0 0 0 0 0 3 0 0 0	0 1 0 1 0 0 0 0 0 0	1 0 1 0 3 0 0	0.0-0 0.0-0 0.0-0 0.0-0 0.0-0 1.0-2 0.0-0 0.0-0 0.0-0	0.0-0 0.0-0 0.0-0 0.0-0 0.0-0 0.0-0 0.0-0 0.0-0 0.0-0	0 0 0 0 0 0 0 0	0 0 0 0 0 0 0 0	0 0 0 0 0 0 0 0	0 0 0 0 0 0 0 0	0 0 0 0 0 0 0 0
Opponent Temple Northwestern North Carolina A&T Kansas Virginia Georgia Tech North Carolina Miami Boston College Virginia Tech Pittsburgh	1 0 0 0 0 0 3 0 0 0	0 1 0 1 0 0 0 0 0	1 0 1 0 3 0 0	0.0-0 0.0-0 0.0-0 0.0-0 0.0-0 1.0-2 0.0-0 0.0-0 0.0-0 0.0-0 1.0-2	0.0-0 0.0-0 0.0-0 0.0-0 0.0-0 0.0-0 0.0-0 0.0-0 0.0-0 0.0-0	0 0 0 0 0 0 0 0 0	0 0 0 0 0 0 0 0 0	0 0 0 0 0 0 0 0 0	0 0 0 0 0 0 0 0 0	0 0 0 0 0 0 0 0 0
Opponent Temple Northwestern North Carolina A&T Kansas Virginia Georgia Tech North Carolina Miami Boston College Virginia Tech	1 0 0 0 0 0 3 0 0 0	0 1 0 1 0 0 0 0 0 0	1 0 1 0 3 0 0 0 0	0.0-0 0.0-0 0.0-0 0.0-0 0.0-0 1.0-2 0.0-0 0.0-0 0.0-0	0.0-0 0.0-0 0.0-0 0.0-0 0.0-0 0.0-0 0.0-0 0.0-0 0.0-0	0 0 0 0 0 0 0 0	0 0 0 0 0 0 0 0	0 0 0 0 0 0 0 0	0 0 0 0 0 0 0 0	0 0 0 0 0 0 0 0
Opponent Temple Northwestern North Carolina A&T Kansas Virginia Georgia Tech North Carolina Miami Boston College Virginia Tech Pittsburgh Wake Forest	1 0 0 0 0 0 3 0 0 0 0 0	0 1 0 1 0 0 0 0 0 0 0	1 0 1 0 3 0 0 0 0 0	0.0-0 0.0-0 0.0-0 0.0-0 0.0-0 1.0-2 0.0-0 0.0-0 0.0-0 0.0-0 1.0-8 0.0-0	0.0-0 0.0-0 0.0-0 0.0-0 0.0-0 0.0-0 0.0-0 0.0-0 0.0-0 1.0-8 0.0-0	0 0 0 0 0 0 0 0 0 0 0	0 0 0 0 0 0 0 0 0 0	0 0 0 0 0 0 0 0 0 0	0 0 0 0 0 0 0 0 0	0 0 0 0 0 0 0 0 0 0
Opponent Temple Northwestern North Carolina A&T Kansas Virginia Georgia Tech North Carolina Miami Boston College Virginia Tech Pittsburgh Wake Forest	1 0 0 0 0 0 3 0 0 0 0 0	0 1 0 1 0 0 0 0 0 0 0	1 0 1 0 3 0 0 0 0 0	0.0-0 0.0-0 0.0-0 0.0-0 0.0-0 1.0-2 0.0-0 0.0-0 0.0-0 0.0-0 1.0-8 0.0-0	0.0-0 0.0-0 0.0-0 0.0-0 0.0-0 0.0-0 0.0-0 0.0-0 0.0-0 1.0-8 0.0-0	0 0 0 0 0 0 0 0 0 0 0	0 0 0 0 0 0 0 0 0 0	0 0 0 0 0 0 0 0 0 0	0 0 0 0 0 0 0 0 0	0 0 0 0 0 0 0 0 0 0
Opponent Temple Northwestern North Carolina A&T Kansas Virginia Georgia Tech North Carolina Miami Boston College Virginia Tech Pittsburgh Wake Forest UCF	1 0 0 0 0 0 3 0 0 0 0 0	0 1 0 1 0 0 0 0 0 0 0	1 0 1 0 3 0 0 0 0 0	0.0-0 0.0-0 0.0-0 0.0-0 0.0-0 1.0-2 0.0-0 0.0-0 0.0-0 1.0-8 0.0-0 1.0-6	0.0-0 0.0-0 0.0-0 0.0-0 0.0-0 0.0-0 0.0-0 0.0-0 0.0-0 1.0-8 0.0-0	0 0 0 0 0 0 0 0 0 0 0	0 0 0 0 0 0 0 0 0 0 0 0 0	0 0 0 0 0 0 0 0 0 0 0	0 0 0 0 0 0 0 0 0 0 0 0	0 0 0 0 0 0 0 0 0
Opponent Temple Northwestern North Carolina A&T Kansas Virginia Georgia Tech North Carolina Miami Boston College Virginia Tech Pittsburgh Wake Forest UCF 2023 Opponent Clemson	1 0 0 0 0 0 3 0 0 0 0 0 2 0 1	0 1 0 1 0 0 0 0 0 0 0 1 1 1 2	1 0 1 0 3 0 0 0 0 0 0 3 1 3 7	0.0-0 0.0-0 0.0-0 0.0-0 0.0-0 0.0-0 1.0-2 0.0-0 0.0-0 0.0-0 1.0-8 0.0-0 1.0-6	0.0-0 0.0-0 0.0-0 0.0-0 0.0-0 0.0-0 0.0-0 0.0-0 0.0-0 1.0-8 0.0-0 1.0-6	0 0 0 0 0 0 0 0 0 0 0 0 0 0	0 0 0 0 0 0 0 0 0 0 0 0 0 0	0 0 0 0 0 0 0 0 0 0 0 0 0 0 0 0	0 0 0 0 0 0 0 0 0 0 0 0	0 0 0 0 0 0 0 0 0 0 0 0 0
Opponent Temple Northwestern North Carolina A&T Kansas Virginia Georgia Tech North Carolina Miami Boston College Virginia Tech Pittsburgh Wake Forest UCF 2023 Opponent Clemson Lafayette	1 0 0 0 0 3 0 0 0 0 0 0 0 0 1	0 1 0 1 0 0 0 0 0 0 0 1 1 1 2	1 0 1 0 3 0 0 0 0 0 3 1 3 7	0.0-0 0.0-0 0.0-0 0.0-0 0.0-0 0.0-0 0.0-0 0.0-0 0.0-0 0.0-0 1.0-8 0.0-0 1.0-6	0.0-0 0.0-0 0.0-0 0.0-0 0.0-0 0.0-0 0.0-0 0.0-0 0.0-0 0.0-0 1.0-8 0.0-0 1.0-6	0 0 0 0 0 0 0 0 0 0 0 0 0 0 0 0 0 0 0	0 0 0 0 0 0 0 0 0 0 0 0 0 0 0 0 0 0 0	0 0 0 0 0 0 0 0 0 0 0 0 0 0 0 0 0 0 0	0 0 0 0 0 0 0 0 0 0 0 0 0 0 0 0 0 0 0	0 0 0 0 0 0 0 0 0 0 0 0 0 0
Opponent Temple Northwestern North Carolina A&T Kansas Virginia Georgia Tech North Carolina Miami Boston College Virginia Tech Pittsburgh Wake Forest UCF 2023 Opponent Clemson Lafayette Northwestern	1 0 0 0 0 3 0 0 0 0 0 2 0 1	0 1 0 1 0 0 0 0 0 0 0 1 1 1 2	1 1 0 1 0 3 0 0 0 0 0 3 1 3 3	0.0-0 0.0-0 0.0-0 0.0-0 0.0-0 0.0-0 0.0-0 0.0-0 0.0-0 0.0-0 1.0-2 0.0-0 1.0-8 0.0-0 1.0-6	0.0-0 0.0-0 0.0-0 0.0-0 0.0-0 0.0-0 0.0-0 0.0-0 0.0-0 1.0-6 QBS 0.0-0 1.0-7 0.0-0	0 0 0 0 0 0 0 0 0 0 0 0 0 0 0 0 0 0 0	0 0 0 0 0 0 0 0 0 0 0 0 0 0 0 0 0 0 0	0 0 0 0 0 0 0 0 0 0 0 0 0 0 0 0 0 0 0	0 0 0 0 0 0 0 0 0 0 0 0 0 0 0 0 0 0 0	0 0 0 0 0 0 0 0 0 0 0 0 0 0 0
Opponent Temple Northwestern North Carolina A&T Kansas Virginia Georgia Tech North Carolina Miami Boston College Virginia Tech Pittsburgh Wake Forest UCF 2023 Opponent Clemson Lafayette Northwestern Connecticut	1 0 0 0 0 3 0 0 0 0 0 0 0 0 1	0 1 0 1 0 0 0 0 0 0 0 1 1 1 2	1 0 1 0 3 0 0 0 0 0 3 1 3 7	0.0-0 0.0-0 0.0-0 0.0-0 0.0-0 0.0-0 0.0-0 0.0-0 0.0-0 0.0-0 1.0-8 0.0-0 1.0-6	0.0-0 0.0-0 0.0-0 0.0-0 0.0-0 0.0-0 0.0-0 0.0-0 0.0-0 0.0-0 1.0-8 0.0-0 1.0-6	0 0 0 0 0 0 0 0 0 0 0 0 0 0 0 0 0 0 0	0 0 0 0 0 0 0 0 0 0 0 0 0 0 0	0 0 0 0 0 0 0 0 0 0 0 0 0 0 0 0 0 0 0	0 0 0 0 0 0 0 0 0 0 0 0 0 0 0 0 0 0 0	0 0 0 0 0 0 0 0 0 0 0 0 0 0
Opponent Temple Northwestern North Carolina A&T Kansas Virginia Georgia Tech North Carolina Miami Boston College Virginia Tech Pittsburgh Wake Forest UCF 2023 Opponent Clemson Lafayette Northwestern Connecticut Notre Dame	1 0 0 0 0 3 0 0 0 0 0 2 0 1	0 1 0 1 0 0 0 0 0 0 0 1 1 1 2	1 1 0 1 0 3 0 0 0 0 0 3 1 3 3	0.0-0 0.0-0 0.0-0 0.0-0 0.0-0 0.0-0 0.0-0 0.0-0 0.0-0 0.0-0 1.0-2 0.0-0 1.0-8 0.0-0 1.0-6	0.0-0 0.0-0 0.0-0 0.0-0 0.0-0 0.0-0 0.0-0 0.0-0 0.0-0 1.0-6 QBS 0.0-0 1.0-7 0.0-0	0 0 0 0 0 0 0 0 0 0 0 0 0 0 0 0 0 0 0	0 0 0 0 0 0 0 0 0 0 0 0 0 0 0 0 0 0 0	0 0 0 0 0 0 0 0 0 0 0 0 0 0 0 0 0 0 0	0 0 0 0 0 0 0 0 0 0 0 0 0 0 0 0 0 0 0	0 0 0 0 0 0 0 0 0 0 0 0 0 0 0
Opponent Temple Northwestern North Carolina A&T Kansas Virginia Georgia Tech North Carolina Miami Boston College Virginia Tech Pittsburgh Wake Forest UCF 2023 Opponent Clemson Lafayette Northwestern Connecticut Notre Dame NC State	1 0 0 0 0 3 0 0 0 0 0 2 0 1	0 1 0 1 0 0 0 0 0 0 0 1 1 1 2	1 1 0 1 0 3 0 0 0 0 0 3 1 3 3	0.0-0 0.0-0 0.0-0 0.0-0 0.0-0 0.0-0 0.0-0 0.0-0 0.0-0 0.0-0 1.0-2 0.0-0 1.0-8 0.0-0 1.0-6	0.0-0 0.0-0 0.0-0 0.0-0 0.0-0 0.0-0 0.0-0 0.0-0 0.0-0 1.0-6 QBS 0.0-0 1.0-7 0.0-0	0 0 0 0 0 0 0 0 0 0 0 0 0 0 0 0 0 0 0	0 0 0 0 0 0 0 0 0 0 0 0 0 0 0 0 0 0 0	0 0 0 0 0 0 0 0 0 0 0 0 0 0 0 0 0 0 0	0 0 0 0 0 0 0 0 0 0 0 0 0 0 0 0 0 0 0	0 0 0 0 0 0 0 0 0 0 0 0 0 0 0
Opponent Temple Northwestern North Carolina A&T Kansas Virginia Georgia Tech North Carolina Miami Boston College Virginia Tech Pittsburgh Wake Forest UCF 2023 Opponent Clemson Lafayette Northwestern Connecticut Notre Dame NC State Florida State	1 0 0 0 0 3 0 0 0 0 0 2 0 1	0 1 0 1 0 0 0 0 0 0 0 1 1 1 2	1 1 0 1 0 3 0 0 0 0 0 3 1 3 3	0.0-0 0.0-0 0.0-0 0.0-0 0.0-0 0.0-0 0.0-0 0.0-0 0.0-0 0.0-0 1.0-2 0.0-0 1.0-8 0.0-0 1.0-6	0.0-0 0.0-0 0.0-0 0.0-0 0.0-0 0.0-0 0.0-0 0.0-0 0.0-0 1.0-6 QBS 0.0-0 1.0-7 0.0-0	0 0 0 0 0 0 0 0 0 0 0 0 0 0 0 0 0 0 0	0 0 0 0 0 0 0 0 0 0 0 0 0 0 0 0 0 0 0	0 0 0 0 0 0 0 0 0 0 0 0 0 0 0 0 0 0 0	0 0 0 0 0 0 0 0 0 0 0 0 0 0 0 0 0 0 0	0 0 0 0 0 0 0 0 0 0 0 0 0 0 0
Opponent Temple Northwestern North Carolina A&T Kansas Virginia Georgia Tech North Carolina Miami Boston College Virginia Tech Pittsburgh Wake Forest UCF 2023 Opponent Clemson Lafayette Northwestern Connecticut Notre Dame NC State Florida State Louisville	1 0 0 0 0 3 0 0 0 0 0 2 0 1	0 1 0 1 0 0 0 0 0 0 0 1 1 1 2	1 1 0 1 0 3 0 0 0 0 0 3 1 3 3	0.0-0 0.0-0 0.0-0 0.0-0 0.0-0 0.0-0 0.0-0 0.0-0 0.0-0 0.0-0 1.0-2 0.0-0 1.0-8 0.0-0 1.0-6	0.0-0 0.0-0 0.0-0 0.0-0 0.0-0 0.0-0 0.0-0 0.0-0 0.0-0 1.0-6 QBS 0.0-0 1.0-7 0.0-0	0 0 0 0 0 0 0 0 0 0 0 0 0 0 0 0 0 0 0	0 0 0 0 0 0 0 0 0 0 0 0 0 0 0 0 0 0 0	0 0 0 0 0 0 0 0 0 0 0 0 0 0 0 0 0 0 0	0 0 0 0 0 0 0 0 0 0 0 0 0 0 0 0 0 0 0	0 0 0 0 0 0 0 0 0 0 0 0 0 0 0
Opponent Temple Northwestern North Carolina A&T Kansas Viriginia Georgia Tech North Carolina Miami Boston College Virginia Tech Pittsburgh Wake Forest UCF 2023 Opponent Clemson Lafayette Northwestern Connecticut Notre Dame NC State Florida State Louisville Wake Forest	1 0 0 0 0 3 0 0 0 0 0 2 0 1	0 1 0 1 0 0 0 0 0 0 0 1 1 1 2	1 1 0 1 0 3 0 0 0 0 0 3 1 3 3	0.0-0 0.0-0 0.0-0 0.0-0 0.0-0 0.0-0 0.0-0 0.0-0 0.0-0 0.0-0 1.0-2 0.0-0 1.0-8 0.0-0 1.0-6	0.0-0 0.0-0 0.0-0 0.0-0 0.0-0 0.0-0 0.0-0 0.0-0 0.0-0 1.0-6 QBS 0.0-0 1.0-7 0.0-0	0 0 0 0 0 0 0 0 0 0 0 0 0 0 0 0 0 0 0	0 0 0 0 0 0 0 0 0 0 0 0 0 0 0 0 0 0 0	0 0 0 0 0 0 0 0 0 0 0 0 0 0 0 0 0 0 0	0 0 0 0 0 0 0 0 0 0 0 0 0 0 0 0 0 0 0	0 0 0 0 0 0 0 0 0 0 0 0 0 0 0
Opponent Temple Northwestern North Carolina A&T Kansas Virginia Georgia Tech North Carolina Miami Boston College Virginia Tech Pittsburgh Wake Forest UCF 2023 Opponent Clemson Lafayette Northwestern Connecticut Notre Dame NC State Florida State Louisville Wake Forest North Carolina	1 0 0 0 0 3 0 0 0 0 0 2 0 1	0 1 0 1 0 0 0 0 0 0 0 1 1 1 2	1 1 0 1 0 3 0 0 0 0 0 3 1 3 3	0.0-0 0.0-0 0.0-0 0.0-0 0.0-0 0.0-0 0.0-0 0.0-0 0.0-0 0.0-0 1.0-2 0.0-0 1.0-8 0.0-0 1.0-6	0.0-0 0.0-0 0.0-0 0.0-0 0.0-0 0.0-0 0.0-0 0.0-0 0.0-0 1.0-6 QBS 0.0-0 1.0-7 0.0-0	0 0 0 0 0 0 0 0 0 0 0 0 0 0 0 0 0 0 0	0 0 0 0 0 0 0 0 0 0 0 0 0 0 0 0 0 0 0	0 0 0 0 0 0 0 0 0 0 0 0 0 0 0 0 0 0 0	0 0 0 0 0 0 0 0 0 0 0 0 0 0 0 0 0 0 0	0 0 0 0 0 0 0 0 0 0 0 0 0 0 0
Opponent Temple Northwestern North Carolina A&T Kansas Viriginia Georgia Tech North Carolina Miami Boston College Virginia Tech Pittsburgh Wake Forest UCF 2023 Opponent Clemson Lafayette Northwestern Connecticut Notre Dame NC State Florida State Louisville Wake Forest	1 0 0 0 0 3 0 0 0 0 0 2 0 1	0 1 0 1 0 0 0 0 0 0 0 1 1 1 2	1 1 0 1 0 3 0 0 0 0 0 3 1 3 3	0.0-0 0.0-0 0.0-0 0.0-0 0.0-0 0.0-0 0.0-0 0.0-0 0.0-0 0.0-0 1.0-2 0.0-0 1.0-8 0.0-0 1.0-6	0.0-0 0.0-0 0.0-0 0.0-0 0.0-0 0.0-0 0.0-0 0.0-0 0.0-0 1.0-6 QBS 0.0-0 1.0-7 0.0-0	0 0 0 0 0 0 0 0 0 0 0 0 0 0 0 0 0 0 0	0 0 0 0 0 0 0 0 0 0 0 0 0 0 0 0 0 0 0	0 0 0 0 0 0 0 0 0 0 0 0 0 0 0 0 0 0 0	0 0 0 0 0 0 0 0 0 0 0 0 0 0 0 0 0 0 0	0 0 0 0 0 0 0 0 0 0 0 0 0 0 0

Year 2020	G/GS 7/0	Solo 1	Ast 0	Total	TFL 0.0-0	QBS 0.0-0	INT 0	PBU 0	CF 0	FR 0	QBH 0
2021	10/1	4	6	10	1.0-7	0.0-0	0	1	1	0	0
2022	13/0	7	6	13	3.0-16	2.0-14	0	0	1	0	0
2023	4/0	4	4	8	2.0-11	1.0-7	0	0	1	0	2
Total	34/1	16	16	32	6.0-34	3.0-21	0	1	3	0	2

NOTE: Blocked one punt against Virginia, 2022

2020										
Opponent	Solo	Ast	Total	TFL	QBS	INT	PBU	CF	FR	QBH
Notre Dame	0	0	0	0.0-0	0.0-0	0	0	0	0	0
Boston College	1	1	2	0.0-0	0.0-0	0	0	0	0	0
Virginia	0	0	0	0.0-0	0.0-0	0	0	0	0	0
Virginia Tech	0	1	1	0.0-0	0.0-0	0	0	0	1	0
Syracuse	2	0	2	0.0-0	0.0-0	0	0	0	0	0
NC State	0	1	1	0.0-0	0.0-0	0	0	0	0	0
Charlotte	1	1	2	0.0-0	0.0-0	0	0	0	0	0
North Carolina	0	0	0	0.0-0	0.0-0	0	0	0	0	0
Georgia Tech	0	0	0	0.0-0	0.0-0	0	0	0	0	0
Miami	2	0	2	0.0-0	0.0-0	0	0	0	0	0
Florida State	2	0	2	0.0-0	0.0-0	0	0	0	0	0

Opponent	KOR	Yds	Lg	TD	PR	Yds	Lg	TD
Notre Dame	0	0	0	0	0	0	0	0
Boston College	0	0	0	0	0	0	0	0
Virginia	0	0	0	0	0	0	0	0
Virginia Tech	2	39	27	0	0	0	0	0
Syracuse	1	17	17	0	0	0	0	0
NC State	4	75	22	0	0	0	0	0
Charlotte	0	0	0	0	0	0	0	0
North Carolina	0	0	0	0	0	0	0	0
Georgia Tech	6	145	40	0	0	0	0	0
Miami	1	23	23	0	0	0	0	0
Florida State	3	56	21	0	0	0	0	0

2021										
Opponent	Solo	Ast	Total	TFL	QBS	INT	PBU	CF	FR	QBH
Charlotte	2	0	2	0.0-0	0.0-0	0	0	0	0	0
North Carolina A&T	0	2	2	0.0-0	0.0-0	0	0	0	0	0
Northwestern	0	2	2	0.0-0	0.0-0	0	1	0	0	0
Kansas	4	4	8	0.0-0	0.0-0	0	0	0	0	0
North Carolina ¹	2	0	2	1.0-1	0.0-0	0	1	0	0	0
Georgia Tech ²	1	1	2	0.0-0	0.0-0	0	0	0	0	0
Virginia	1	1	2	0.0-0	0.0-0	0	1	0	0	0
Wake Forest ³	4	0	4	0.0-0	0.0-0	0	0	0	0	0
Pittsburgh	2	1	3	0.0-0	0.0-0	0	0	0	0	0
Virginia Tech	3	0	3	0.0-0	0.0-0	0	0	0	0	0
Louisville ⁴	5	1	6	0.0-0	0.0-0	0	0	0	0	0
Miami ⁵	4	3	7	0.0-0	0.0-0	0	0	0	0	0

Opponent	KOR	Yds	Lg	TD	PR	Yds	Lg	TD	
Charlotte	3	66	25	0	0	0	0	0	
North Carolina A&T	3	47	18	0	0	0	0	0	
Northwestern	3	64	32	0	0	0	0	0	
Kansas	0	0	0	0	0	0	0	0	
North Carolina ¹	2	43	23	0	0	0	0	0	
Georgia Tech ²	3	61	28	0	0	0	0	0	
Virginia	2	37	22	0	0	0	0	0	
Wake Forest ³	3	43	19	0	0	0	0	0	
Pittsburgh	7	195	86	1	0	0	0	0	
Virginia Tech	3	51	20	0	0	0	0	0	
Louisville ⁴	3	80	28	0	0	0	0	0	
Miami ⁵	2	131	94	1	0	0	0	0	

2022										
Opponent	Solo	Ast	Total	TFL	QBS	INT	PBU	CF	FR	QBH
Temple ⁶	2	2	4	0.0-0	0.0-0	0	0	0	0	0
Northwestern ⁷	6	5	11	0.0-0	0.0-0	0	1	1	0	0
North Carolina A&T ⁸	5	1	6	1.5-2	1.0-1	0	0	0	0	0
Kansas ⁹	4	0	4	0.0-0	0.0-0	0	0	0	1	0
Virginia ¹⁰	1	4	5	0.0-0	0.0-0	0	0	0	0	0
Georgia Tech ¹¹	5	3	8	0.0-0	0.0-0	0	0	0	0	1
North Carolina ¹²	4	4	8	0.0-0	0.0-0	0	0	0	0	0
Miami ¹³	4	0	4	0.0-0	0.0-0	2	0	0	0	0
Boston College ¹⁴	2	1	3	0.0-0	0.0-0	0	0	0	0	0
Virginia Tech ¹⁵	3	2	5	0.0-0	0.0-0	0	0	0	0	0
Pittsburgh ¹⁶	5	4	9	0.0-0	0.0-0	0	0	0	0	0
Wake Forest ¹⁷	1	1	2	0.0-0	0.0-0	0	0	0	0	0
UCF ¹⁸	2	3	5	0.0-0	0.0-0	0	0	0	0	0



2023										
Opponent	Solo	Ast	Total	TFL	QBS	INT	PBU	CF	FR	QBH
Clemson ¹⁹	1	8	9	0.0-0	0.0-0	0	1	0	1	0
Lafayette ²⁰	3	2	5	0.0-0	0.0-0	0	1	0	0	0
Northwestern ²¹	3	2	5	0.0-0	0.0-0	0	0	0	0	0
Connecticut ²²	3	2	5	0.5-5	0.0-0	0	1	0	0	0
Notre Dame										
NC State										
Florida State										
Louisville										
Wake Forest										
North Carolina										
Virginia										
Pittsburgh										

Opponent	KOR	Yds	Lg	TD	PR	Yds	Lg	TD
Clemson ¹⁹	0	0	0	0	0	0	0	0
Lafayette ²⁰	0	0	0	0	0	0	0	0
Northwestern ²¹	0	0	0	0	0	0	0	0
Connecticut ²²	0	0	0	0	0	0	0	0
Notre Dame								
NC State								
Florida State								
Louisville								
Wake Forest								
North Carolina								
Virginia								
Pittsburah								

Year	G/GS	Solo	Ast	Total	TFL	QBS	INT	PBU	CF	FR	QBH
2020	11/0	8	4	12	0.0-0	0.0-0	0	0	0	1	0
2021	12/5	28	15	43	1.0-1	0.0-0	0	3	0	0	0
2022	13/13	44	30	74	1.5-2	1.0-1	2	1	1	1	1
2023	4/4	10	14	24	0.5-5	0.0-0	0	3	0	1	0
Total	40/22	90	63	153	3.0-8	1.0-1	2	7	1	3	1
Year	G/GS	KOR	Yards	Avg.	TD	Lg					
Year 2020	G/GS 11/0	KOR 17	Yards 355	Avg. 20.88	TD 0	Lg 40					
	-			•							
2020	11/0	17	355	20.88	0	40					
2020 2021	11/0 12/5	17 34	355 818	20.88	0 2	40 94					

NOTE: Recovered one muffed punt for a TD against Virginia Tech, 2020 NOTE: Returned one kickoff 86 yards for a TD against Pittsburgh, 2021 NOTE: Returned one kickoff 94 yards for a TD against Miami, 2021

Jordan Wate	ers RB							
2019								
Opponent	Rush	Yds	Lg	TD	Rec	Yds	Lg	TI
Alabama	0	0	0	0	0	0	0	- (
North Carolina A&T	-	- DNP -						
Middle Tennessee	1	7 – DNP –	7	0	0	0	0	-
/irginia Tech Pittsburgh	1	1	1	0	0	0	0	
Georgia Tech	0	0	0	0	0	0	0	
/irginia		- DNP -						_
North Carolina		- DNP -						
Notre Dame		- DNP -						
Syracuse		- DNP -						
Vake Forest		- DNP -						
Miami		- DNP -						_
2020								
Opponent	Rush	Yds	Lg	TD	Rec	Yds	Lg	T
Notre Dame	0	0	0	0	0	-7	0	
Boston College	1 2	10	6	0	1 0	-7	0	
/irginia /irginia Tech	<u>3</u> 0	10 0	<u>5</u> 0	0	0	0	0	
virginia iech Syracuse	0	0	0	0	0	0	0	
NC State	0	0	0	0	0	0	0	
Charlotte	5	78	70	1	0	0	0	
North Carolina	2	2	2	<u>i</u>	0	0	0	
Georgia Tech	0	0	0	0	0	0	0	
Miami	2	-2	1	0	0	0	0	
Florida State	3	6	3	0	0	0	0	
2021								
Opponent	Rush	Yds	Lg	TD	Rec	Yds	Lg	T
Charlotte	5	65	30	0	2	40	43	
North Carolina A&T	3	9	6	0	0	0	0	
Northwestern	6	34	18	0	2	6	5	
(ansas	11	59	15	1	1	19	19	
North Carolina	6	19	8	0	0	0	0	
Georgia Tech	4	2	4	0	0	0	0	
/irginia	11	-2	-2	0	0	0	0	
Vake Forest		- DNP -						
Pittsburgh	3	11	8	0	0	0	0	
/irginia Tech	0	0	0	0	1	11	11	
.ouisville Miami	0	<u>– DNP –</u> 0	0	0	0	0	0	
2022								
2022 Opponent	Rush	Yds	Lg	TD	Rec	Yds	Lg	Т
emple	5	32	19	0	1	14	14	
lorthwestern1	10	91	42	2	1	9	9	
North Carolina A&T2	10	51	29	0	1 2	10	10	
(ansas³	13 13	41 33	8 12	1	<u>3</u>	20 6	12 6	
/irginia Georgia Tech⁴	7	24	6	0	<u>ı</u> 5	21	12	
Seorgia Tech. North Carolina5	15	91	38	2	<u>5</u> 1	1	1	
Miami ⁶	10	47	16	1	1	19	19	
Boston College ⁷	11	51	13	1	2	6	5	
/irginia Tech ⁸	15	61	14	0	0	0	0	
Pittsburgh ⁹	7	35	12	0	0	0	0	
Vake Forest	4	4	3	0	0	0	0	
JCF	3	5	3	0	0	0	0	
2023								
-023	Rush	Yds	Lg	TD	Rec	Yds	Lg	T
		(2	20	1	3	46	25	
Opponent Clemson ¹⁰	11	63	36					
Opponent Clemson ¹⁰ .afayette ¹¹	11	112	23	2	0	0	0	
Opponent Clemson ¹⁰					0 1 1		0 10 20	

Louisville Wake Forest North Carolina Virginia Pittsburgh



Year	G/GS	Rush	Yards	Avg.	TD	Lg
2019	4/0	2	8	4.00	0	7
2020	11/0	16	100	6.25	2	70
2021	10/0	39	197	5.05	1	30
2022	13/9	123	566	4.60	8	42
2023	4/4	39	258	6.61	7	36
Total	42/13	219	1,129	5.15	18	70
Year	G/GS	Rec	Yards	Avg.	TD	Lg
2019	4/0	0	0	-	0	-
2020	11/0	1	-7	-7.0	0	-
2021	10/0	6	76	12.67	1	43
2022	13/9	16	106	6.62	0	19
2023	4/4	5	76	15.20	0	25

0										
Year	G/GS	Punt	Yds	Avg	Lg	Blk	TB	50+	FC	120
2019	0/0	0	0	-	-	0	0	0	0	0
2020	11/11	53	2,276	42.94	70	1	2	12	14	21
2021	12/12	61	2,732	44.79	69	0	3	17	16	22
2022	13/13	46	1,984	43.13	64	0	3	12	16	16
2023	4/4	10	529	53.50	70	0	1	6	2	4
Total	40/40	170	7,521	44.24	70	1	9	47	48	63
Year	G/GS	ко	Yards	Avg.	ТВ	ОВ				
2019	0/0	0	0	-	0	0				
2020	11/11	1	58	58.00	0	0				
2021	12/12	0	0	-	0	0				
2022	13/13	0	0	-	0	0				
2023	4/4	0	0	0.00	0	0				
Total	40/40	1	58	58.00	0	0				

Porter	Wilson P
--------	----------

Punts	Yards	Avg.	Lg	Blk	TB	50+	FC	120
6	274	45.67	60	0	0	2	3	4
4	159	39.75	47	0	0	0	0	1
4	160	40.00	42	0	0	0	4	1
9	409	45.44	63	0	0	4	1	3
1	47	47.00	47	0	0	0	0	0
5	187	37.40	45	1	0	0	0	1_
2	85	42.50	49	0	0	0	1	1
4	175	43.75	47	0	1	0	1	0
6	264	44.00	70	0	0	1	2	4
7	312	44.57	57	0	1	4	0	6
5	204	40.80	52	0	0	1	2	0
	6 4 4 9 1 5 2 4 6	6 274 4 159 4 160 9 409 1 47 5 187 2 85 4 175 6 264 7 312	6 274 45.67 4 159 39.75 4 160 40.00 9 409 45.44 1 47 47.00 5 187 37.40 2 85 42.50 4 175 43.75 6 264 44.00 7 312 44.57	6 274 45.67 60 4 159 39.75 47 4 160 40.00 42 9 409 45.44 63 1 47 47.00 47 5 187 37.40 45 2 85 42.50 49 4 175 43.75 47 6 264 44.00 70 7 312 44.57 57	6 274 45.67 60 0 4 159 39.75 47 0 4 160 40.00 42 0 9 409 45.44 63 0 1 47 47.00 47 0 5 187 37.40 45 1 2 85 42.50 49 0 4 175 43.75 47 0 6 264 44.00 70 0 7 312 44.57 57 0	6 274 45.67 60 0 0 4 159 39.75 47 0 0 4 160 40.00 42 0 0 9 409 45.44 63 0 0 1 47 47.00 47 0 0 5 187 37.40 45 1 0 2 85 42.50 49 0 0 4 175 43.75 47 0 1 6 264 44.00 70 0 0 7 312 44.57 57 0 1	6 274 45.67 60 0 0 2 4 159 39.75 47 0 0 0 4 160 40.00 42 0 0 0 9 409 45.44 63 0 0 4 1 47 47.00 47 0 0 0 5 187 37.40 45 1 0 0 2 85 42.50 49 0 0 0 4 175 43.75 47 0 1 0 6 264 44.00 70 0 0 1 7 312 44.57 57 0 1 4	6 274 45.67 60 0 0 2 3 4 159 39.75 47 0 0 0 0 4 160 40.00 42 0 0 0 4 9 409 45.44 63 0 0 4 1 1 47 47.00 47 0 0 0 0 5 187 37.40 45 1 0 0 0 2 85 42.50 49 0 0 0 1 4 175 43.75 47 0 1 0 1 6 264 44.00 70 0 0 1 2 7 312 44.57 57 0 1 4 0

2021									
Opponent	Punts	Yards	Avg.	Lg	Bik	TB	50+	FC	120
Charlotte ¹²	5	201	40.20	49	0	1	0	2	2
North Carolina A&T13	3	160	53.33	69	0	0	1	1	2
Northwestern ¹⁴	4	183	45.75	64	0	0	1	0	0
Kansas ¹⁵	4	176	44.00	52	0	0	1	1	1
North Carolina ¹⁶	9	395	38.33	61	0	1	3	1	2
Georgia Tech ¹⁷	5	219	43.80	50	0	0	1	2	3
Virginia ¹⁸	5	232	46.40	52	0	0	1	3	3
Wake Forest ¹⁹	7	329	47.00	56	0	0	3	2	3
Pittsburgh ²⁰	6	272	45.33	58	0	0	3	1	0
Virginia Tech ²¹	6	235	39.17	43	0	0	0	3	2
Louisville ²²	2	105	52.50	57	0	0	1	0	1
Miami ²³	5	225	45.00	57	0	1	2	0	3

2022									
Opponent	Punts	Yards	Avg.	Lg	Blk	TB	50+	FC	120
Temple ²⁴	2	98	49.00	53	0	0	1	1	11
Northwestern ²⁵	4	188	47.00	53	0	1	1	1	0
North Carolina A&T ²⁶	1	42	42.00	42	0	0	0	0	1
Kansas ²⁷	3	154	51.30	64	0	0	0	0	1
Virginia ²⁸	3	123	41.00	57	0	0	1	2	1
Georgia Tech ²⁹	4	177	44.25	54	0	1	2	1	1
North Carolina ³⁰	2	85	42.50	47	0	0	0	0	1
Miami ³¹	5	197	39.40	49	0	0	0	3	1
Boston College ³²	6	246	41.00	48	0	1	0	2	2
Virginia Tech ³³	3	136	45.33	58	0	0	1	2	1
Pittsburgh ³⁴	6	236	39.33	57	0	0	2	1	1
Wake Forest ³⁵	3	131	43.67	54	0	0	1	2	1
UCF ³⁶	4	171	42.75	57	0	0	2	0	3

2023									
Opponent	Punts	Yards	Avg.	Lg	Blk	TB	50+	FC	120
Clemson ³⁷	5	268	53.60	70	0	1	1	1	1
Lafayette ³⁸	0	0	0.00	0	0	0	0	0	0
Northwestern ³⁹	1	53	53.00	53	0	0	1	0	1
Connecticut ⁴⁰	4	208	52.00	61	0	0	3	1	2
Notre Dame									
NC State									
Florida State									
Louisville									
Wake Forest									
North Carolina									
Virginia									
Pittsburgh									