FIGHTING IRISH MEDIA Assistant Athletics Communications Director rhamman@nd.edu

Robby Hamman 574-808-9575 (cell)

#20 NOTRE DAME (4-0-1, 0-0-0 ACC)

MICHIGAN STATE

| GAME INFORMATION | | | | | |
|------------------|--|---------------------------------|--|--|--|
| | Tuesday, September 12 at 8 PM ET Alumni Stadium - South Bend, IN | | | | |
| TV | | Live Stats at Fightinglrish.com | | | |

| | | THE SERIES |
|---------------------|------------------|------------------------------|
| All-Time vs. MSU | ND Leads, 18-8-6 | Last: W, 3-2 (Aug. 29, 2022) |

| THE COACHES | | | | | |
|-------------|--|-------------------|-------------------|--|--|
| | Head Coach At School (Years) Overall (Years) | | | | |
| ND | Chad Riley | 55-36-12 (6th) | 106-62-26 (11th) | | |
| MSU | Damon Rensing | 139-103-38 (15th) | 139-103-38 (15th) | | |

| SCH | IEDUL | E/RESULTS | | |
|-------|------------|---------------------|-------|-------------|
| Date | ND Rank | Opponent | TV | Time/Result |
| 8/24 | | #2 INDIANA | ACCNX | D, 1-1 |
| 8/27 | | IUPUI | ACCNX | W, 5-0 |
| 9/1 | | NIU | ACCNX | W, 1-0 |
| 9/5 | #20 | DETROIT MERCY | ACCNX | W, 1-0 |
| 9/9 | #20 | CLEMSON \$ | ACCNX | W, 3-2 |
| 9/12 | | MICHIGAN STATE | ACCN | 8 PM |
| 9/15 | | at UNC \$ | ACCNX | 7 PM |
| 9/19 | | at Akron | FL0 | 7 PM |
| 9/22 | | VIRGINIA \$ | ACCN | 8 PM |
| 10/1 | | at NC State \$ | ACCNX | 7 PM |
| 10/7 | | DUKE \$ | ACCNX | 7 PM |
| 10/10 | | OBERLIN | ACCNX | 7 PM |
| 10/13 | | at Virginia Tech \$ | ACCN | 6 PM |
| 10/17 | | at Michigan | BTN+ | 7 PM |
| 10/20 | | at Wake Forest \$ | ACCN | 8 PM |
| 10/27 | | PITT \$ | ACCNX | 7 PM |

All times Eastern. Home games in **BOLD CAPS** played at Alumni Stadium in South Bend, Ind.

\$ - ACC Game

| | NOTRE DAME: BY THE NUMBERS |
|-----|--|
| 106 | Career wins for McFarland Family Head Men's Soccer Coach Chad Riley. Fifty-five wins have come while coaching at Notre Dame while 51 came during his time at Dartmouth. Riley is the fifth Notre Dame men's soccer coach to reach the 100-career win mark. |
| 46 | Career starts in goal by Bryan Dowd heading into Saturday's match. He has started every match for the Irish over the past two seasons and has 111 career saves. Dowd has three clean sheets through four matches in 2023. |
| 32 | Matches that have been played between the Irish and Spartans in the all-time series. Notre Dame holds a lead in the series with a mark of 18-8-6. Notre Dame is 11-4-2 against Michigan State when playing in South Bend. |
| 10 | Points from Notre Dame soccer alum Brandon Aubrey in his NFL debut as the Dallas Cowboys kicker. Aubrey finished 2-2 from FGs and 4-5 on extra points. |
| 6 | ND players that have scored a goal this season through two matches. Roou leads the way with five followed by Eno Nto (2) Paddy Burns (1), KK Baffour (1) and Daniel Russo (1). |
| 5 | Goals from Matthew Roou in the last four matches. The junior's five goals rank tied for sixth in the nation for goals scored during the 2023 season. |
| 5 | Through five matches, Notre Dame is off to its best start to a season at 4-0-1 since beginning 2017 with a mark of 6-0-0. |
| 5 | The Irish have scored the opening goal in all five contests this season and have not trailed for a single minute of the 2023 campaign. All five opening goals were scored in the first half. |
| 3 | Notre Dame scored three goals in the win over Clemson, which are the most the program has ever scored in a match against the Tigers, spanning 14 matchups. |
| 3 | Goals allowed over the first five matches of the season for an average of 0.6 goals per game. This ranks tied for first in the ACC and tied for 17th in the country. |
| 1 | Notre Dame men's soccer national championship, earned by way of a 2-1 win over Maryland in the final game of the 2013 NCAA College Cup in West Chester, Pennsylvania. |
| 0 | Minutes the Irish have trailed through five matches of the 2023 season. |







MICHIGAN STATE

2023 NOTRE DAME ROSTER

| No. | Name | Pos. | Yr. | Ht. | Wt. | Hometown/Previous School |
|-----|----------------------|------|-----|------|-----|--|
| 0 | Simone Baravelli | GK | JR | 6-1 | 180 | Educandato Statale Agli Angeli |
| 1 | Owen Cornell | GK | SO | 6-0 | 167 | La Grange, IL / Lyons Township |
| 2 | Mitch Ferguson | D | SO | 6-4 | 190 | Glen Carbon, IL / Baker Web Academy |
| 3 | Sean McDowd | D | FR | 6-0 | 165 | Lake Oswego, OR / Lake Oswego |
| 4 | Jack Ross | D | FR | 6-3 | 190 | Naples, FL / Shattuck St. Mary's School |
| 5 | Kyle Genenbacher | D | JR | 5-10 | 182 | Farmington, MO / Farmington |
| 6 | Wyatt Lewis | М | SO | 6-1 | 170 | St. Charles, MO / St. Louis Priory School |
| 7 | Ethan O'Brien | М | GS | 5-11 | 145 | Bellevue, WA / Eastside Catholic / New Albany |
| 8 | Matthew Radivojsa | М | SR | 5-10 | 150 | Oakville, ON / Saint Thomas Aquinas |
| 9 | Eno Nto | F | JR | 5-11 | 157 | Derby, England / Repton School |
| 10 | Matthew McLaughlin | M | SR | 6-0 | 160 | Broadview Heights, OH / Saint Ignatius |
| 11 | Daniel Russo | F | SR | 6-0 | 165 | Jackson, NJ / Jackson Memorial |
| 12 | Daniel Boateng | M | SO | 5-6 | 140 | Carpinteria, California & Accra, Ghana / Cate School |
| 13 | Bryce Boneau | M | JR | 5-10 | 160 | Keller, TX / Keller |
| 14 | Mo Williams | D | GS | 6-2 | 190 | West Orange, NJ / West Orange |
| 15 | Paddy Burns | D | SR | 6-0 | 175 | Crumlin, Northern Ireland / St. Malachy's College |
| 16 | KK Baffour | М | SO | 5-8 | 145 | Southport, Connecticut & Kumasi, Ghana / The Taft School |
| 17 | Mateo Acosta | D | JR | 6-0 | 165 | Skokie, IL / Niles West |
| 18 | Josh Ramsey | D | JR | 6-0 | 190 | Plano, TX / Texas Connections Academy |
| 19 | Michael Rossi | F | JR | 6-5 | 225 | Glen Ellyn, IL / Glenbard West |
| 20 | Nate Zimmermann | F | FR | 5-9 | 150 | Mendham, NJ / Players Development Academy |
| 21 | Matthew Roou | F | JR | 5-10 | 155 | Germantown, WI / Laurel Springs |
| 22 | Nolan Spicer | М | FR | 5-8 | 150 | Bay Village, OH / Saint Ignatius |
| 23 | Alex Salvino | F | SR | 6-3 | 190 | Western Springs, IL / Lyons Township |
| 24 | Sebastian Green | M | SO | 5-9 | 155 | Monterey, California / Northwood School (NY) |
| 25 | Nico Bartlett | M | FR | 5-5 | 151 | Bloomingdale, IL / Lake Park |
| 26 | Jack Flanagan | F | FR | 5-10 | 155 | Rancho Palos Verdes, CA / Palos Verdes |
| 27 | Wyatt Borso | F | SO | 6-1 | 180 | Aurora, Illinois |
| 28 | Nicholas Legendre | F | SO | 5-9 | 150 | Rio Rancho, New Mexico / Cleveland |
| 29 | Cleveland Sellers IV | D | JR | 6-2 | 170 | Charlotte, NC / Northwest School of the Arts |
| 30 | Liam Egan | GK | JR | 6-5 | 165 | Louisville, KY / Bridgton Academy |
| 31 | Bryan Dowd | GK | SR | 6-3 | 175 | Willow Springs, IL / Fenwick |
| 32 | Lukas Kamrath | D | FR | 6-4 | 200 | Longboat Key, FL |
| 33 | Michael Pellegrino | М | SR | 6-0 | 175 | Wenonah, NJ / YSC Academy |

| HC | Chad Riley | 6th | Notre Dame '04 |
|----|--------------|-----|----------------|
| AC | Mike Graczyk | 4th | New Mexico '07 |
| AC | Jeff Rowland | 3rd | New Mexico '06 |

| Egan | EE-gan |
|-------------|----------------|
| Genenbacher | gen-en-BOCK-er |
| Graczyk | GRAY-zack |
| Legendre | le-jen-DREE |
| Eno Nto | EN-oh IN-tow |
| Radivojsa | rad-ih-VOY-suh |
| Roou | rue |



ATLANTIC REGION

| Overall |
|---------|
| 4-0 |
| 3-0-1 |
| 2-0-2 |
| 2-1-1 |
| 2-1-1 |
| 2-2 |
| |

COASTAL REGION

| | ACC | Overall |
|----------------|-------|---------|
| Notre Dame | 1-0 | 4-0-1 |
| Duke | 1-0 | 4-0-1 |
| Pitt | 1-0 | 2-2-1 |
| North Carolina | 0-0-1 | 2-0-2 |
| Virginia Tech | 0-0-1 | 0-2-3 |
| Virginia | 0-1 | 3-2 |

ACC Preseason Coaches Poll

Atlantic Division 1. Clemson (5), 58 2. Wake Forest (3), 56 3. Syracuse (4), 53 4. Louisville, 34 5. Boston College, 23 6. NC State, 22

Coastal Division

1. Pitt (5), 56 2. Duke (3), 51 3. Virginia (3), 50 4. North Carolina (1), 39 5. Notre Dame, 28 6. Virginia Tech, 22

ACC PRESEASON WATCH LIST


Augustine Boadi, So., M, Boston College Ousmane Sylla, Sr., M, Clemson Nick Pariano, Sr., M, Duke Sander Roed, Jr., M, Louisville Sam Williams, So., M, North Carolina Will Buete, Jr., M, NC State Paddy Burns, Sr., D, Notre Dame Filip Mirkovic, Sr., M, Pitt Giona Leibold, Jr., M, Syracuse Leo Afonso, Sr., F, Virginia Connor Jordan-Hyde, R-Sr., GK, Virginia Tech Hosei Kijima, Sr., M, Wake Forest

| RISH FACTS & FIGURES | |
|--|-------------------------------------|
| SETTING THE STAGE • The Irish cap off their six-match homestand to open the season with an 8 p.m. ET tilt against Michigan State at Alumni Stadium on Tuesday, Sept. 12. The match will air on ACCN. | Notre Dame Record in 2023 Season |
| MICHIGAN STATE SERIES • The Irish and Spartans will meet on the pitch for the 33rd time on | |
| Tuesday evening. • Notre Dame leads Michigan State in the all-time series at 18-8-6 | Home4-0-1 |
| • Notre Dame defeated the Spartans in East Lansing in the most recent matchup, coming away with a 3-2 victory on . | Away0-0-0 |
| In last season's meeting between the two sides Paddy Burns and Sebastian Green each scored a goal to go along with an MSU own goal. | Neutral0-0-0 |
| Bryce Boneau added a career-high two assists. | Vs. Ranked teams0-0-1 |
| | Scoring first4-0-1 |
| • Notre Dame opened ACC play with a thrilling 3-2 win over Clemson at Alumni Stadium to improve to 4-0-1 on the season. | Opponent scores first 0-0-0 |
| • Eno Nto and Bryce Boneau each scored in the first half before the Tigers drew level at 2-2 right before the half. | Leading at halftime3-0-0 |
| • Daniel Russo provided the game winner in the 50th minute off a sublime free kick on the edge of the box. | Trailing at halftime0-0-0 |
| • Notre Dame's three goals are the most the Irish have ever scored in a match against Clemson, spanning 14 contests. | Tied at halftime1-0-1 |
| STRONG STARTS | In overtime0-0-0 |
| • Notre Dame has made it a habit of jumping out to an early lead this | Scoring 1 goal2-0-1 |
| season, as the Irish have scored the opening goal in all five matches in 2023. | Scoring 2 goals0-0-0 |
| •All five opening goals have come in the first 25 minutes of play. •The quickest goal to start a match came from Eno Nto in the 8th | Scoring 3 or more goals |
| minute in the win over IUPUI. •The Irish have not trailed at any point through five matches this | Allowing 1 goal0-0-1 |
| season. | Allowing 2 goals1-0-0 |
| DOMINATING DEFENSE • The Fighting Irish have allowed just three goals through five matches | Allowing 3 or more goals0-0-0 |
| during the 2023 campaign. | One-goal games |
| • The 0.6 goals against average ranks tied for first in the ACC and 17th in the country. | Two-goal games0-0-0 |
| • Since allowing a goal to No. 2 Indiana in the 28th minute in the season opener, the Irish went gone 376 minutes without allowing a | Three-plus goal games1-0-0 |
| score before giving up a score to Clemson in the 44th minute. Opponents have registered a combined 14 shots on target in 2023. | Wins more corners |
| BALANCED ATTACK | Opp. wins more corners 1-0-0 |
| • Six different players have scored in Notre Dame's five matches to open the 2013 season. | Corners are equal0-0-0 |
| Matthew Roou paces the Irish with five goals. Eno Nto has added two goals while KK Baffour, Paddy Burns, Bryce | More shots than opp |
| Boneau and Daniel Russo have each added one. | Opp. has more shots 1-0-1 |
| ROOU'S RUN OF FORM | Shots are the same0-0-0 |
| • Junior Matthew Roou leads the Irish attack through five matches this season, producing 11 points off five goals and an assist. | More saves than opp1-0-1 |
| • All 11 points have come over the last four matches, all victories for the Fighting Irish. | Opp. has more saves |
| • Roou's hat trick in the win over IUPUI was the first of his career and the first of the season for the Irish. | Saves are the same0-0-0 |
| • The junior forward finished with seven points off three goals and an assist, becoming the first Notre Dame player to record seven or more | In August1-0-1 |
| points in a match since Dave Donohue also had seven points against Marquette on Sept. 11, 2008. | In September3-0-0 |
| • Roou currently has 16 career goals to go along with eight career | In October0-0-0 |
| assists, totaling 40 career points for the forward. | In November0-0-0 |
| • Bryan Dowd is back for his senior season after being the team's | Day Games0-0-0 |
| primary goalie for each of the last two seasons. • The shot stopper has 46 career starts while appearing in 47 matches | Night Games4-0-1 |
| over his previous three seasons in South Bend. • Dowd has amassed 111 career saves and has recorded 16 clean sheets | |
| over his time in South Bend, including three in the first five matches of the 2023 campaign. | |
| The senior made a huge save in the 88th minute of the win over Clemson to keep the 3-2 advantage intact. | |
| | |

3

UND.COM

CHAD RILEY - MCFARLAND FAMILY MEN'S HEAD SOCCER COACH



CHAD RILEY PROFILE

- Hire Date: Jan. 4, 2018
- Career Record: 106-62-26 (.613)
- ND Record: 55-36-12 (.592)
- NCAA Tournament Appearances: 7 (3, Notre Dame head coach, 4 Dartmouth head coach)
- Hometown: Houston, Texas
- Education: Theology
- Maritial Status: Wife Caitlin
- Children: Georgina, Prescott, Bernadette

| COA | ٩C٢ | ΗN | G |
|-----|-----|----|---|
| | | | |

| EXPER | IENCE |
|--------------|----------------------------|
| 2004 | Assistant Coach |
| | Oberlin College |
| 2005 | Assistant Coach |
| | St. John's University |
| 2006-11 | Assistant Coach |
| | University of Notre |
| | Dame |
| 2012 | Assistant Coach |
| | Dartmouth College |
| 2013-2017 | Head Coach |
| | Dartmouth College |
| 2018-present | t Head Coach |
| | University of Notre Dame |
| PLAYIN | IG |
| EXPER | |
| | University of Notre Dame |
| | BIG FAST Conference |

```
BIG EAST Conference
3-Time All-BIG EAST
2003 Notre Dame Captain
```

| Year | School | Record | Postseason/Honors/Final Ranking |
|--|------------------------|-----------------|---|
| 2004 | Oberlin (assistant) | 9-8-3 | |
| Totals Oberlin Assist | ant | 9-8-3 (.525) | 1 season |
| 2005 | St. John's (assistant) | 11-6-5 | NCAA Round of 16 |
| Totals | | 11-6-5 (.614) | 1 season |
| St. John's Assistant | | | NCAA Quarterfinals |
| 2006 | Notre Dame (assistant) | 15-6-2 | #6 NSCAA |
| 2007 | Notre Dame (assistant) | 14-5-5 | NCAA Quarterfinals #6 NSCAA |
| 2008 | Notre Dame (assistant) | 12-7-2 | NCAA Second Round #16 NSCAA |
| 2009 | Notre Dame (assistant) | 11-8-4 | NCAA Second Round |
| 2010 | Notre Dame (assistant) | 10-6-4 | NCAA Second Round |
| 2011 | Notre Dame (assistant) | 9-5-4 | #21 NSCAA |
| Totals | | 71-37-21 (.632) | 6 seasons |
| Notre Dame Assistar | | | 0 56850115 |
| 2012 Totals | Dartmouth (assistant) | 9-7-0 | |
| Dartmouth Assistan | t | 9-7-0 (.632) | 1 season |
| 2013 | Dartmouth | 6-7-4 | |
| | | | Ivy League Champion |
| 2014 | Dartmouth | 12-5-2 | NCAA Second Round #25 NSCAA |
| | | | Ivy League Coach of the Year |
| 2015 | Dartmouth | 12-6-1 | lvy League Champion NCAA Second Round |
| 2013 | Dartmouth | 12-0-1 | Ivy League Coach of the Year |
| 2016 | Dartmouth | 9-5-5 | lvy League Champion |
| | | | NCAA Second Round Ivy League Champion |
| 2017 | Dartmouth | 12-3-2 | NCAA Second Round |
| 2017 | Dartmouth | 12-3-2 | #23 United Soccer Coaches |
| Totals | | | lvy League Coach of the Year |
| Dartmouth Head Coa | ach | 51-26-14 (.637) | 5 seasons |
| 2018 | Notre Dame | 11-7-3 (.595) | NCAA Quarterfinal #8 United Soccer Coaches |
| 2019 | Notre Dame | 10-8-1 (.553) | NCAA First Round |
| 2020-21 | Notre Dame | 8-9-0 (.471) | |
| 2021 | Notre Dame | 14-5-5 (.696) | NCAA College Cup ACC Champion |
| 2022 | Notre Dame | 8-7-2 (.529) | nee enumpion |
| 2023 | Notre Dame | 4-0-1 (.900) | |
| Totals McFarland Family Me Head Soccer Coach | en's | 55-36-12 (.592) | 6 seasons |

쳊 4

MICHIGAN STATE

MICHIGAN STATE

| 2023 | NCAA TE | EAM | RAN | NKINGS | | | |
|---|------------------|--------------------|-------|---------------------------|-------|--------------------------------|-------------------------|
| Statistic | National Rank | Conterence Rank | value | National Leader | Value | Conterence Leader | Value |
| Assists Per Game (197 ranked) | 35 | 4 | 2.00 | Stanford | 4.25 | Clemson Duke Louisville | 2.20 2.20 2.20 |
| Corner Kicks Per Game (202 ranked) | 9 | 3 | 7.40 | Davidson | 9.33 | Syracuse | 8.60 |
| Fouls Per Game (202 ranked) | 85 | 6 | 11.80 | American | 6.50 | Syracuse | 8.00 |
| Goal Differential (201 ranked) | 12 | 2 | 8 | Marshall | 15 | Duke | 12 |
| Penalty Kicks (96 ranked) | 1 | 1 | 1.000 | 79 teams tied | 1.000 | 8 teams tied | 1.000 |
| Points Per Game (200 ranked) | 26 | 4 | 6.40 |) Marshall | 10.60 | Duke | 8.20 |
| Red Cards (18 ranked) | | | | Houston Christian | 3 | 4 teams tied | 1 |
| Save Pct (201 ranked) | 50 | 3 | 0.786 | Bryant San Diego St. | 1.000 | Duke | 0.812 |
| Saves Per Game (202 ranked) | 173 | 9 | 2.20 | Princeton | 8.50 | Virginia Tech | 3.80 |
| Scoring Offense (200 ranked) | 25 | 4 | 2.20 | Marshall | 3.40 | Duke | 3.00 |
| Shot Accuracy (202 ranked) | 78 | 1 | 0.440 | lona | 0.633 | Notre Dame | 0.440 |
| Shots Per Game (202 ranked) | 35 | 5 | 15.00 | Marshall | 19.80 | Duke | 18.40 |
| Shots on Goal Per Game (202 ranked) | 26 | 3 | 6.60 | Duquesne | 9.25 | Duke | 7.60 |
| Shutout Percentage (145 ranked) | 11 | 1 | 0.600 | Bryant San Diego St. | 1.000 | 5 teams tied | 0.600 |
| Team Goals Against Average (202 ranked) | 17 | 1 | 0.600 |) San Diego St. Bryant | | Duke Notre Dame Syracuse | 0.600 0.600 0.600 |
| Total Assists (188 ranked) | 28 | 4 | 10 | Marshall | 19 | Clemson Duke Louisville | 11 11 11 |
| Total Goals (199 ranked) | 20 | 4 | 11 | Marshall | 17 | Duke | 15 |
| Total Points (200 ranked) | 22 | 4 | 32 | 2 Marshall | 53 | Duke | 41 |
| Won-Lost-Tied Percentage (198 ranked) | 6 | 1 | 0.900 | 5 teams tied | 1.000 | Duke | 0.900 |

2023 NCAA INDIVIDUAL STAT RANKINGS

| Statistic | Player | National Co Rank | onference Rank | Value | National Leader | Value | Conference Leader | Value |
|------------------------------------|---|---|--------------------------------|-------------------------|---|----------------|--|----------------------|
| Assists Per Game (118 ranked) | Bryce Boneau KK Baffour | 65 118 | 4 7 | 0.50 0.40 | Kevin Bonilla, Portland | 1.25 | Jeorgio Kocevski, Syracuse Nick Pariano, Duke Nathan Richmond, Clemson | 0.60 0.60 0.60 |
| Game-Winning Goals (41 ranked) | Matthew Roou Eno Nto Daniel Russo | 5 41 41 | 2 5 5 | | Oje Ofunrein, Denver Lineker Rodrigues dos Santos, Memphis | 4 4 | Gage Guerra, Louisville | 3 |
| Goalie Minutes Played (150 ranked) | Bryan Dowd | 11 | 1 | 450:00 | 8 players tied | 540:00 | 5 players tied | 450:00 |
| Goals Against Average (150 ranked) | Bryan Dowd | 22 | 3 | 0.600 | Logan Erb, San Diego St. Antreas Hadjigavriel, Bryant | 0.000 | Brennan Klein, Boston College | 0.500 |
| Goals Per Game (99 ranked) | Matthew Roou | 8 | 2 | 1.00 | Tyrese Spicer, Lipscomb | 1.33 | Gage Guerra, Louisville | 1.20 |
| Penalty Kicks (115 ranked) | Matthew Roou | 1 | 1 | 1.000 | 112 players tied | 1.000 | 12 players tied | 1.000 |
| Points Per Game (146 ranked) | Matthew Roou | 14 | 3 | 2.20 | Tyrese Spicer, Lipscomb | 3.00 | Gage Guerra, Louisville | 2.40 |
| Red Cards (3 ranked) | | | | | Alan Melendez, UAB Martin Palinic, CSUN | 2 | 4 players tied | 1 |
| Save Pct (137 ranked) | Bryan Dowd | 54 | 4 | 0.786 | Logan Erb, San Diego St. Antreas Hadjigavriel, Bryant | 1.000 1.000 | Brennan Klein, Boston College | 0.846 |
| Saves Per Game (150 ranked) | | | | | Khamari Hadaway, Princeton Benjamin Hoeslii, Howard | 8.00 8.00 | Connor Jordan-Hyde, Virginia Tech | 3.67 |
| Shot Accuracy (150 ranked) | Matthew Roou KK Baffour Eno Nto | 36 56 64 | 2 5 7 | 0.600 0.545 0.533 | | 0.857 | Gage Guerra, Louisville | 0.667 |
| Shots Per Game (126 ranked) | Eno Nto Matthew Roou | 47 47 | 5 5 | 3.00 3.00 | Emil Jaaskelainen, LIU | 5.60 | Forster Ajago, Duke | 4.40 |
| Shots on Goal Per Game (144 ranked |) Matthew Roou Eno Nto KK Baffour | 27 47 117 | 2 3 10 | 1.80 1.60 1.20 | | 3.67 | Gage Guerra, Louisville | 2.40 |
| Shutouts (49 ranked) | Bryan Dowd | 6 | 1 | 3 | 5 players tied | 4 | 4 players tied | 3 |
| Total Assists (65 ranked) | KK Baffour Bryce Boneau | 65 65 | 4 4 | 2 2 | Nick Zielonka, Massachusetts | 6 | Jeorgio Kocevski, Syracuse Nick Pariano, Duke Nathan Richmond, Clemson | 3 3 3 |
| Total Goals (106 ranked) | Matthew Roou Eno Nto | 6 106 | 2 10 | 5 2 | Oje Ofunrein, Denver | 7 | Gage Guerra, Louisville | 6 |
| Total Points (140 ranked) | Matthew Roou Eno Nto | 7 140 | 2 12 | 11 5 | Oje Ofunrein, Denver | 14 | Gage Guerra, Louisville | 12 |
| Total Saves (143 ranked) | Bryan Dowd | 125 | 4 | 11 | Alex Aitken, Houston Christian | 40 | Alex Svetanoff, Louisville | 17 |
| Yellow Cards (381 ranked) | KK Baffour Mitch Ferguson Wyatt Borso Paddy Burns Kyle Genenbacher Sebastian Green | 70 70 381 381 381 381 381 | 6 6 29 29 29 29 | | Joaquin Acuna, North Florida Oscar Cervantes, UC Irvine | 5 | 5 players tied | 3 |
| | Matthew Radivojsa Nate Zimmermann | 381 381 | 29 29 | 1 | | | | |

₩ 5

2023 TEAM STATISTICS

| | Date | Opponent | | Score | Att. |
|---|------------|---------------|---|-------|------|
| | 08/24/2023 | Indiana | Т | 1-1 | 2092 |
| | 08/27/2023 | IUPUI | W | 5-0 | 512 |
| | 09/01/2023 | NIU | W | 1-0 | 1301 |
| | 09/05/2023 | Detroit Mercy | W | 1-0 | 204 |
| * | 09/09/2023 | Clemson | W | 3-2 | 1703 |

Team statistics

| | ND | OPP |
|------------------------|--------|-------|
| SHOT STATISTICS | | |
| Goals-Shot attempts | 11-75 | 3-51 |
| Goals scored per game | 2.2 | 0.6 |
| Shot pct. | .147 | .059 |
| Shots on goal-Attempts | 33-75 | 14-51 |
| SOG pct. | .440 | .275 |
| Shots/Game | 15 | 10.2 |
| Assists | 10 | 3 |
| GOAL BREAKDOWN | | |
| Total Goals | 11 | 3 |
| Penalty | 1 | 0 |
| Unassisted | - | - |
| Overtime | 0 | 0 |
| Goals scored average | 2.2 | 0.6 |
| CORNER KICKS | 37 | 21 |
| PENALTY KICKS | 1-1 | 0-0 |
| OFFSIDES | 13 | 4 |
| PENALTIES | | |
| Fouls | 59 | 68 |
| Yellow cards | 10 | 13 |
| Red cards | 0 | 1 |
| ATTENDANCE | | |
| Total | 5812 | 0 |
| Dates/Avg Per Date | 5/1162 | 0/0 |
| Neutral Site #/Avg | 0/0 | - |

| Record | | Ov | eral | | Но | ome | A | way | Ne | utral | | |
|--------------------------|------|-------|------|-----|-----------|-------|------------|--------------|-------|----------|--|--|
| All Games | | 4- | 0-1 | | 4- | -0-1 | 0 | -0-0 | 0-0-0 | | | |
| Conference | | 1-0-0 | | | 1-0-0 | | 0 | -0-0 | 0-0-0 | | | |
| Non-Conference | | 3-0-1 | | | 3-0-1 | | 0-0-0 | | 0-0-0 | | | |
| # Player | GP | G | Α | PTS | SH | SH% | SOG | SOG% | GWG | PK-ATT | | |
| 21 Roou, Matthew | 5 | 5 | 1 | 11 | 15 | .333 | 9 | .600 | 2 | 1-1 | | |
| 9 Nto, Eno | 5 | 2 | 1 | 5 | 15 | .133 | 8 | .533 | 1 | 0-0 | | |
| 16 Baffour, KK | 5 | 1 | 2 | 4 | 11 | .091 | 6 | .545 | 0 | 0-0 | | |
| 13 Boneau, Bryce | 4 | 1 | 2 | 4 | 2 | .500 | 1 | .500 | 0 | 0-0 | | |
| 15 Burns, Paddy | 5 | 1 | 1 | 3 | 1 | 1.000 | 1 | 1.000 | 0 | 0-0 | | |
| 11 Russo, Daniel | 5 | 1 | 0 | 2 | 10 | .100 | 3 | .300 | 1 | 0-0 | | |
| 5 Genenbacher, Kyle | 5 | 0 | 1 | 1 | 4 | .000 | 1 | .250 | 0 | 0-0 | | |
| 27 Borso, Wyatt | 3 | 0 | 1 | 1 | 1 | .000 | 0 | .000 | 0 | 0-0 | | |
| 18 Ramsey, Josh | 5 | 0 | 1 | 1 | 1 | .000 | 0 | .000 | 0 | 0-0 | | |
| 2 Ferguson, Mitch | 5 | 0 | 0 | 0 | 4 | .000 | 1 | | 0 | 0-0 | | |
| 24 Green, Sebastian | 5 | 0 | 0 | 0 | 3 | .000 | 0 | - | 0 | 0-0 | | |
| 22 Spicer, Nolan | 4 | 0 | 0 | 0 | 3 | .000 | 2 | | 0 | 0-0 | | |
| 8 Radivojsa, Matthew | 5 | 0 | 0 | 0 | 2 | .000 | 0 | .007 | 0 | 0-0 | | |
| 6 Lewis, Wyatt | 5 | 0 | 0 | 0 | 2 | .000 | 1 | .500 | 0 | 0-0 | | |
| 33 Pellegrino, Michael | 3 | 0 | 0 | 0 | 2 | | | 1 | 0 | 0-0 | | |
| | 3 | 0 | 0 | 0 | 1 | .000 | 0 | .000 .000 | 0 | 0-0 | | |
| 17 Acosta, Mateo | | | | | | .000 | | | | | | |
| 23 Salvino, Alex | 1 | 0 | 0 | 0 | 0 | .000 | 0 | .000 | 0 | 0-0 | | |
| 28 Legendre, Nicholas | 4 | 0 | 0 | 0 | 0 | .000 | 0 | .000 | 0 | 0-0 | | |
| 20 Zimmermann, Nate | 1 | 0 | 0 | 0 | 0 | .000 | 0 | .000 | 0 | 0-0 | | |
| 3 McDowd, Sean | 4 | 0 | 0 | 0 | 0 | .000 | 0 | | 0 | 0-0 | | |
| 14 Williams, Maurice | 1 | 0 | 0 | 0 | 0 | .000 | 0 | .000 | 0 | 0-0 | | |
| 31 Dowd, Bryan | 5 | 0 | 0 | 0 | 0 | .000 | 0 | .000 | 0 | 0-0 | | |
| 10 McLaughlin, Matthew | 1 | 0 | 0 | 0 | 0 | .000 | 0 | .000 | 0 | 0-0 | | |
| Total | 5 | 11 | 10 | 32 | 75 | .147 | 33 | .440 | - | 1-1 | | |
| Opponents | 5 | 3 | 3 | 9 | 51 | .059 | 14 | .275 | - | 0-0 | | |
| ## Goalie GP | М | IN. | GA | GA/ | ٩VG | SAVE | S P | CT W-I | L-T S | HO/CBO | | |
| 31 Dowd, Bryan 5 4 | 450: | :00 | 3 | C | .60 | 11 | L.7 | 86 4-0 |)-1 | 3/0 | | |
| TM TEAM - | 00: | 00 | 0 | C | 0.00 | (| 0. (| 00 0-0 | 0-0 | 0/0 | | |
| Total 5 4 | 50: | 00 | 3 | 0 | .60 | 11 | L .7 | 86 4-0 |)-1 | 3 | | |
| Opponents 5 4 | 50: | 00 | 11 | 2 | .20 | 22 | 2.6 | 67 0-4 | -1 | 0 | | |
| Goals by Periods | | | | | | | | | | | | |
| Team | | | 1st | ŀ | 2n | d (| OT1 | ОТ | 2 | TOTAL | | |
| ND | _ | | 7 | - | | - | 0 | 0.1 | _ | 11 | | |
| Opponents | | | 3 | | |) | 0 | C | | 3 | | |
| | | | | | | | | | | | | |
| Shots by Periods Team | | | 1st | - | 2n | d | 0Т1 | ОТ | | TOTAL | | |
| | | | | - | | _ | | | | | | |
| ND | | | 40 | | | 5 | 0 | 0 | | 75 | | |
| Opponents | | | 24 | | 2 | / | 0 | C |) | 51 | | |
| Saves by Periods | | | | | | | | | | | | |
| Team | | | 1st | | 2n | _ | от1 | OT2 | 2 | TOTAL | | |
| ND | | | 6 | | ļ | 5 | 0 | 0 | | 11 | | |
| Opponents | | | 11 | | 11 | 1 | 0 | 0 | | 22 | | |
| Corners by Periods | | | | | | | | | | | | |
| Team | I | | 1st | | 2n | d (| DT1 | ОТ2 | 2 | TOTAL | | |
| | | | | | | _ | | | | | | |
| ND | I | | 7 | | 30 |) | 0 | 0 | | 371 | | |
| ND Opponents | | | 7 | | 30 14 | | 0 | 0 | - | 37 21 | | |

Fouls by Periods Tear

| Team | 1st | 2nd | 0T1 | 0Т2 | TOTAL |
|-----------|-----|-----|-----|-----|-------|
| ND | 30 | 29 | 0 | 0 | 59 |
| Opponents | 33 | 35 | 0 | 0 | 68 |



2023 INDIVIDUAL SEASON STATISTICS



2023-24 Notre Dame Men's Soccer Individual Statistics All games

Page 1/2 as of Sep 11, 2023

| Gam | ame Records | | | | | | | | | | | | | | | | | | |
|-----|---------------------|-------|-------|-------|----|-----|----|-----------|------|-------|----|-----------|------|--------|----|-----------|------|-------|-----|
| | Overall | | Confe | |) | | | | lome | | | | Away | | | | Neut | | |
| | 4 - 0 - 1 | | 1-0 |) - 0 | | | | 4 - 0 - 1 | | | | 0 - 0 - 0 | | | | 0 - 0 - 0 | | | |
| Tea | m Box Score | | | | | | | | | | | | | | | | | | |
| No. | Player | GP-GS | MIN | G | Α | PTS | SH | SH% | SOG | SOG% | YC | RC | GWG | PK-ATT | FG | ОТ | HAT | GTG F | OUL |
| 21 | Roou, Matthew | 5-5 | 381 | 5 | 1 | 11 | 15 | .333 | 9 | .600 | 0 | 0 | 2 | 1-1 | 2 | 0 | 1 | 0 | 3 |
| 9 | Nto, Eno | 5-5 | 323 | 2 | 1 | 5 | 15 | .133 | 8 | .533 | 0 | 0 | 1 | 0-0 | 2 | 0 | 0 | 0 | 6 |
| 16 | Baffour, KK | 5-5 | 366 | 1 | 2 | 4 | 11 | .091 | 6 | .545 | 2 | 0 | 0 | 0-0 | 0 | 0 | 0 | 0 | 8 |
| 13 | Boneau, Bryce | 4-4 | 330 | 1 | 2 | 4 | 2 | .500 | 1 | .500 | 0 | 0 | 0 | 0-0 | 0 | 0 | 0 | 0 | 4 |
| 15 | Burns, Paddy | 5-4 | 367 | 1 | 1 | 3 | 1 | 1.000 | 1 | 1.000 | 1 | 0 | 0 | 0-0 | 1 | 0 | 0 | 0 | 3 |
| 11 | Russo, Daniel | 5-5 | 304 | 1 | 0 | 2 | 10 | .100 | 3 | .300 | 0 | 0 | 1 | 0-0 | 0 | 0 | 0 | 0 | 3 |
| 5 | Genenbacher, Kyle | 5-5 | 449 | 0 | 1 | 1 | 4 | .000 | 1 | .250 | 1 | 0 | 0 | 0-0 | 0 | 0 | 0 | 0 | 4 |
| 27 | Borso, Wyatt | 3-0 | 72 | 0 | 1 | 1 | 1 | .000 | 0 | .000 | 1 | 0 | 0 | 0-0 | 0 | 0 | 0 | 0 | 4 |
| 18 | Ramsey, Josh | 5-5 | 450 | 0 | 1 | 1 | 1 | .000 | 0 | .000 | 0 | 0 | 0 | 0-0 | 0 | 0 | 0 | 0 | 6 |
| 2 | Ferguson, Mitch | 5-5 | 450 | 0 | 0 | 0 | 4 | .000 | 1 | .250 | 2 | 0 | 0 | 0-0 | 0 | 0 | 0 | 0 | 0 |
| 24 | Green, Sebastian | 5-1 | 175 | 0 | 0 | 0 | 3 | .000 | 0 | .000 | 1 | 0 | 0 | 0-0 | 0 | 0 | 0 | 0 | 1 |
| 22 | Spicer, Nolan | 4-0 | 85 | 0 | 0 | 0 | 3 | .000 | 2 | .667 | 0 | 0 | 0 | 0-0 | 0 | 0 | 0 | 0 | 6 |
| 8 | Radivojsa, Matthew | 5-5 | 314 | 0 | 0 | 0 | 2 | .000 | 0 | .000 | 1 | 0 | 0 | 0-0 | 0 | 0 | 0 | 0 | 6 |
| 6 | Lewis, Wyatt | 5-0 | 231 | 0 | 0 | 0 | 2 | .000 | 1 | .500 | 0 | 0 | 0 | 0-0 | 0 | 0 | 0 | 0 | 1 |
| 33 | Pellegrino, Michael | 3-0 | 77 | 0 | 0 | 0 | 1 | .000 | 0 | .000 | 0 | 0 | 0 | 0-0 | 0 | 0 | 0 | 0 | 4 |
| 17 | Acosta, Mateo | 1-0 | 1 | 0 | 0 | 0 | 0 | .000 | 0 | .000 | 0 | 0 | 0 | 0-0 | 0 | 0 | 0 | 0 | 0 |
| 23 | Salvino, Alex | 1-0 | 5 | 0 | 0 | 0 | 0 | .000 | 0 | .000 | 0 | 0 | 0 | 0-0 | 0 | 0 | 0 | 0 | 0 |
| 28 | Legendre, Nicholas | 4-0 | 19 | 0 | 0 | 0 | 0 | .000 | 0 | .000 | 0 | 0 | 0 | 0-0 | 0 | 0 | 0 | 0 | 0 |
| 20 | Zimmermann, Nate | 1-0 | 12 | 0 | 0 | 0 | 0 | .000 | 0 | .000 | 1 | 0 | 0 | 0-0 | 0 | 0 | 0 | 0 | 0 |
| 3 | McDowd, Sean | 4-1 | 84 | 0 | 0 | 0 | 0 | .000 | 0 | .000 | 0 | 0 | 0 | 0-0 | 0 | 0 | 0 | 0 | 0 |
| 14 | Williams, Maurice | 1-0 | 12 | 0 | 0 | 0 | 0 | .000 | 0 | .000 | 0 | 0 | 0 | 0-0 | 0 | 0 | 0 | 0 | 0 |
| 31 | Dowd, Bryan | 5-5 | 450 | 0 | 0 | 0 | 0 | .000 | 0 | .000 | 0 | 0 | 0 | 0-0 | 0 | 0 | 0 | 0 | 0 |
| 10 | McLaughlin, Matthew | 1-0 | 5 | 0 | 0 | 0 | 0 | .000 | 0 | .000 | 0 | 0 | 0 | 0-0 | 0 | 0 | 0 | 0 | 0 |
| Tot | al | 5 | - | 11 | 10 | 32 | 75 | .147 | 33 | .440 | 10 | 0 | - | 1-1 | 5 | 0 | 1 | - | 59 |
| Ор | oonents | 5 | - | 3 | 3 | 9 | 51 | .059 | 14 | .275 | 13 | 1 | - | 0-0 | 0 | 0 | 0 | - | 68 |

| | | Goal | Avera | ge | Sav | Record | | | | | | |
|----------------|---------|--------|-------|-------|-------|--------|---|---|---|---------|--|--|
| No. Goali | e GP-GS | MINS | GA | GAAVG | SAVES | РСТ | W | L | Т | SHO/CBO | | |
| 31 Dowd, Bryan | 5-5 | 450:00 | 3 | 0.60 | 11 | .786 | 4 | 0 | 1 | 3/0 | | |
| TM TEAM | - | 00:00 | 0 | 0.00 | 0 | .000 | 0 | 0 | 0 | 0/0 | | |
| Total | 5 | 450:00 | 3 | 0.60 | 11 | .786 | 4 | 0 | 1 | 3 | | |
| Opponents | 5 | 450:00 | 11 | 2.20 | 22 | .667 | 0 | 4 | 1 | 0 | | |

| Goals by Periods | | | | | | Corners by Periods | | | | | |
|------------------|-----|-----|-----|-----|-------|--------------------|-----|-----|-----|-----|-------|
| Team | 1st | 2nd | 0T1 | OT2 | TOTAL | Team | 1st | 2nd | 0T1 | 0Т2 | TOTAL |
| ND | 7 | 4 | 0 | 0 | 11 | ND | 7 | 30 | 0 | 0 | 37 |
| Opponents | 3 | 0 | 0 | 0 | 3 | Opponents | 7 | 14 | 0 | 0 | 21 |

| Shots by Periods | | | | | | Fouls by Periods | | | | | |
|------------------|-----|-----|-----|-----|-------|------------------|-----|-----|-----|-----|-------|
| Team | 1st | 2nd | 0T1 | OT2 | TOTAL | Team | 1st | 2nd | 0T1 | 0Т2 | TOTAL |
| ND | 40 | 35 | 0 | 0 | 75 | ND | 30 | 29 | 0 | 0 | 59 |
| Opponents | 24 | 27 | 0 | 0 | 51 | Opponents | 33 | 35 | 0 | 0 | 68 |

@NDMenSoccer

2023 GAME-BY-GAME COMPARISON



2023-24 Notre Dame Men's Soccer Team Game-by-Game Comparison All games

Page 1/1 as of Sep 11, 2023

| Date | Opponent | Score | Goals | Assists | Shots | On Goal | Corners | Fouls | YC | RC | Offsides |
|------------|---------------|-------|-------|---------|-------|---------|---------|-------|-------|-----|----------|
| 08/24/2023 | Indiana | 1-1 | 1/1 | 1/1 | 9/17 | 2/5 | 7/3 | 17/10 | 1/0 | 0/0 | 0/1 |
| 08/27/2023 | IUPUI | 5-0 | 5/0 | 5/0 | 14/5 | 6/2 | 11/6 | 12/18 | 1/2 | 0/0 | 5/1 |
| 09/01/2023 | NIU | 1-0 | 1/0 | 1/0 | 26/8 | 11/1 | 4/3 | 8/14 | 3/8 | 0/1 | 2/1 |
| 09/05/2023 | Detroit Mercy | 1-0 | 1/0 | 1/0 | 15/8 | 6/1 | 10/2 | 8/8 | 2/2 | 0/0 | 6/1 |
| 09/09/2023 | Clemson | 3-2 | 3/2 | 2/2 | 11/13 | 8/5 | 5/7 | 14/18 | 3/1 | 0/0 | 0/0 |
| Totals | | 11-3 | 11/3 | 10/3 | 75/51 | 33/14 | 37/21 | 59/68 | 10/13 | 0/1 | 13/4 |

Note: Game totals are displayed in the format TEAM/OPPONENT for each category

2022 GAME-BY-GAME COMPARISON

| Date | Opponent | Score | Goals | Assists | Shots | On Goal | Corners | Fouls | YC | RC | Offsides |
|------------|----------------|-------|-------|---------|---------|---------|---------|---------|-------|-----|----------|
| 08/25/2022 | Seattle U | 1-3 | 1/3 | 2/2 | 19/10 | 4/4 | 10/5 | 9/15 | 2/4 | 0/0 | 2/2 |
| 08/29/2022 | Michigan St. | 3-2 | 3/2 | 3/2 | 22/15 | 6/5 | 6/8 | 15/12 | 2/1 | 0/0 | 1/1 |
| 09/06/2022 | DePaul | 1-1 | 1/1 | 1/1 | 16/6 | 5/2 | 9/1 | 12/9 | 1/5 | 0/1 | 5/0 |
| 09/10/2022 | Syracuse | 0-1 | 0/1 | 0/1 | 3/22 | 1/9 | 1/6 | 14/19 | 0/0 | 0/0 | 2/0 |
| 09/16/2022 | Virginia | 2-1 | 2/1 | 1/0 | 8/20 | 3/8 | 3/9 | 13/13 | 4/4 | 0/0 | 0/0 |
| 09/21/2022 | Chicago St. | 4-0 | 4/0 | 4/0 | 17/2 | 4/0 | 8/0 | 9/12 | 0/4 | 0/0 | 5/0 |
| 09/24/2022 | North Carolina | 0-1 | 0/1 | 0/0 | 10/6 | 2/2 | 4/2 | 11/12 | 1/1 | 0/0 | 3/2 |
| 09/27/2022 | Kalamazoo | 8-0 | 8/0 | 6/0 | 20/1 | 13/1 | 5/1 | 10/13 | 0/4 | 0/0 | 0/1 |
| 09/30/2022 | Boston College | 2-1 | 2/1 | 3/0 | 12/12 | 4/5 | 7/2 | 8/12 | 1/4 | 0/0 | 2/2 |
| 10/05/2022 | Indiana | 0-1 | 0/1 | 0/0 | 9/12 | 1/5 | 1/3 | 12/15 | 2/0 | 0/0 | 9/4 |
| 10/08/2022 | Louisville | 0-2 | 0/2 | 0/3 | 15/5 | 3/4 | 8/2 | 8/12 | 0/2 | 0/0 | 4/3 |
| 10/14/2022 | Duke | 0-2 | 0/2 | 0/2 | 8/4 | 4/4 | 6/3 | 11/11 | 3/2 | 0/0 | 1/0 |
| 10/18/2022 | UIC | 4-2 | 4/2 | 3/1 | 14/14 | 12/4 | 6/4 | 7/13 | 3/4 | 0/0 | 5/0 |
| 10/21/2022 | Virginia Tech | 1-0 | 1/0 | 0/0 | 15/12 | 7/0 | 2/5 | 9/11 | 0/4 | 0/0 | 1/2 |
| 10/25/2022 | Michigan | 3-2 | 3/2 | 3/2 | 19/6 | 9/4 | 0/3 | 5/10 | 1/1 | 0/0 | 1/1 |
| 10/28/2022 | Pittsburgh | 1-1 | 1/1 | 1/1 | 18/21 | 10/10 | 4/4 | 9/4 | 3/2 | 0/1 | 1/4 |
| 11/02/2022 | Clemson | 1-3 | 1/3 | 0/1 | 10/13 | 7/3 | 6/4 | 14/21 | 6/4 | 1/0 | 1/0 |
| Totals | | 31-23 | 31/23 | 27/16 | 235/181 | 95/70 | 86/62 | 176/214 | 29/46 | 1/2 | 43/22 |

Note: Game totals are displayed in the format TEAM/OPPONENT for each category

2023 CAREER STATISTICS

ACOSTA, Mateo

| SEASON | TEAM | GP-GS | Min. | G | Α | Pts | Shot | Shot% | SOG | SOG% | GW | PK-Att |
|---------|------|-------|-------|---|---|-----|------|-------|-----|-------|----|--------|
| 2022-23 | ND | 1 - 0 | 61:33 | 0 | 0 | 0 | 1 | .000 | 1 | 1.000 | 0 | 0 - 0 |
| 2023-24 | ND | 1 - 0 | 00:39 | 0 | 0 | 0 | 0 | .000 | 0 | .000 | 0 | 0 - 0 |
| ΤΟΤΑ | L | 2 - 0 | 62:12 | 0 | 0 | 0 | 1 | .000 | 1 | 1.000 | 0 | 0 - 0 |

Single Game Highs

| Statistic | Value | |
|-----------|-------|-----------------------|
| Shots | 1 | vs Kalamazoo 09/27/22 |

BAFFOUR, Kk

| SEASON | TEAM | GP-GS | Min. | G | Α | Pts | Shot | Shot% | SOG | SOG% | GW | PK-Att |
|---------|------|---------|---------|---|---|-----|------|-------|-----|------|----|--------|
| 2022-23 | ND | 16 - 9 | 744:56 | 2 | 3 | 7 | 19 | .105 | 7 | .368 | 1 | 0 - 0 |
| 2023-24 | ND | 5 - 5 | 365:09 | 1 | 2 | 4 | 11 | .091 | 6 | .545 | 0 | 0 - 0 |
| ТОТА | L | 21 - 14 | 1110:05 | 3 | 5 | 11 | 30 | .100 | 13 | .433 | 1 | 0 - 0 |

Single Game Highs

| Statistic | Value | |
|-----------|-------|--|
| Points | 4 | vs Kalamazoo 09/27/22 |
| Goals | 1 | at Virginia 09/16/22, vs Kalamazoo 09/27/22, vs IUPUI 08/27/23 |
| Assists | 2 | vs Kalamazoo 09/27/22 |
| Shots | 6 | vs NIU 09/01/23 |

BOATENG, Daniel

| SEASON | TEAM | GP-GS | Min. | G | Α | Pts | Shot | Shot% | SOG | SOG% | GW | PK-Att |
|---------|------|-------|-------|---|---|-----|------|-------|-----|------|----|--------|
| 2022-23 | ND | 1 - 0 | 45:00 | 0 | 0 | 0 | 0 | .000 | 0 | .000 | 0 | 0 - 0 |
| ΤΟΤΑ | L | 1 - 0 | 45:00 | 0 | 0 | 0 | 0 | .000 | 0 | .000 | 0 | 0 - 0 |



2023 CAREER STATISTICS

BONEAU, Bryce

| SEASON | TEAM | GP-GS | Min. | G | Α | Pts | Shot | Shot% | SOG | SOG% | GW | PK-Att |
|---------|------|---------|---------|---|---|-----|------|-------|-----|------|----|--------|
| 2022-23 | ND | 17 - 17 | 1216:32 | 0 | 3 | 3 | 16 | .000 | 3 | .188 | 0 | 0 - 0 |
| 2023-24 | ND | 4 - 4 | 329:33 | 1 | 2 | 4 | 2 | .500 | 1 | .500 | 0 | 0 - 0 |
| ТОТА | L | 21 - 21 | 1546:05 | 1 | 5 | 7 | 18 | .056 | 4 | .222 | 0 | 0 - 0 |

Single Game Highs

| Statistic | Value | |
|-----------|-------|---|
| Points | 2 | at Michigan St. 08/29/22, vs Clemson 09/09/23 |
| Goals | 1 | vs Clemson 09/09/23 |
| Assists | 2 | at Michigan St. 08/29/22 |
| Shots | 3 | at Michigan St. 08/29/22 |

BORSO, Wyatt

| SEASON | TEAM | GP-GS | Min. | G | Α | Pts | Shot | Shot% | SOG | SOG% | GW | PK-Att |
|---------|------|---------|--------|---|---|-----|------|-------|-----|------|----|--------|
| 2022-23 | ND | 17 - 12 | 908:53 | 2 | 1 | 5 | 25 | .080 | 11 | .440 | 1 | 0 - 0 |
| 2023-24 | ND | 3 - 0 | 71:49 | 0 | 1 | 1 | 1 | .000 | 0 | .000 | 0 | 0 - 0 |
| ΤΟΤΑ | L | 20 - 12 | 980:42 | 2 | 2 | 6 | 26 | .077 | 11 | .423 | 1 | 0 - 0 |

Single Game Highs

| Statistic | Value | |
|-----------|-------|---|
| Points | 2 | vs Boston College 09/30/22, vs Kalamazoo 09/27/22 |
| Goals | 1 | vs Boston College 09/30/22, vs Kalamazoo 09/27/22 |
| Assists | 1 | vs Michigan 10/25/22, vs IUPUI 08/27/23 |
| Shots | 3 | 4 times |

BURNS, Paddy

| SEASON | TEAM | GP-GS | Min. | G | Α | Pts | Shot | Shot% | SOG | SOG% | GW | PK-Att |
|---------|------|---------|---------|---|---|-----|------|-------|-----|-------|----|--------|
| 2020-21 | ND | 17 - 13 | 1221:41 | 0 | 1 | 1 | 6 | .000 | 0 | .000 | 0 | 0 - 0 |
| 2021-22 | ND | 24 - 24 | 2173:58 | 3 | 5 | 11 | 17 | .176 | 8 | .471 | 0 | 0 - 0 |
| 2022-23 | ND | 17 - 17 | 1416:27 | 5 | 0 | 10 | 27 | .185 | 9 | .333 | 2 | 1 - 2 |
| 2023-24 | ND | 5 - 4 | 366:58 | 1 | 1 | 3 | 1 | 1.000 | 1 | 1.000 | 0 | 0 - 0 |
| ΤΟΤΑ | L | 63 - 58 | 5179:04 | 9 | 7 | 25 | 51 | .176 | 18 | .353 | 2 | 1 - 2 |

Single Game Highs

| Statistic | Value | |
|-----------|-------|-------------------------|
| Points | 4 | vs Chicago St. 09/21/22 |
| Goals | 2 | vs Chicago St. 09/21/22 |
| Assists | 2 | vs Trine 09/28/21 |
| Shots | 5 | vs Chicago St. 09/21/22 |



2023 CAREER STATISTICS

| DOWD, Brya | n | | | | | | | | | | | | | |
|------------|------|---------|---------|----|---|-------|------|------|-----|-----------|----|-----|----|----------|
| SEASON | TEAM | GP-GS | Min. | G | Α | Pts | Shot | Shot | % | SOG | S | OG% | G۱ | V PK-Att |
| 2020-21 | ND | 4 - 3 | 314:31 | 0 | 0 | 0 | 0 | .000 |) | 0 | | 000 | 0 | 0 - 0 |
| 2021-22 | ND | 21 - 21 | 2015:35 | 0 | 0 | 0 | 0 | .000 |) | 0 | | 000 | 0 | 0 - 0 |
| 2022-23 | ND | 17 - 17 | 1485:00 | 0 | 1 | 1 | 0 | .000 |) | 0 | | 000 | 0 | 0 - 0 |
| 2023-24 | ND | 5 - 5 | 450:00 | 0 | 0 | 0 | 0 | .000 |) | 0 | | 000 | 0 | 0 - 0 |
| ΤΟΤΑ | L | 47 - 46 | 4265:06 | 0 | 1 | 1 | 0 | .00 |) | 0 | | 000 | 0 | 0 - 0 |
| | | | | | | | | | | · | | | | |
| SEASON | TEAM | GP-GS | Minutes | GA | 0 | GAAve | g Sa | ves | Sav | e% | W | L | Т | SHO/CBO |
| 2020-21 | ND | 4 - 3 | 314:31 | 4 | | 1.15 | 1 | .1 | .73 | 33 | 1 | 2 | 0 | 1/0 |
| 2021-22 | ND | 21 - 21 | 2015:35 | 19 | | 0.85 | 4 | 6 | .70 | 08 | 11 | 5 | 5 | 10/0 |
| 2022-23 | ND | 17 - 17 | 1485:00 | 23 | | 1.4 | 4 | 3 | .65 | 52 | 8 | 7 | 2 | 2/1 |
| 2023-24 | ND | 5 - 5 | 450:00 | 3 | | 0.6 | 1 | .1 | .78 | 36 | 4 | 0 | 1 | 3/0 |
| ΤΟΤΑ | L | 47 - 46 | 4265:06 | 49 | | 1.04 | 1 | 11 | .69 | 94 | 24 | 14 | 8 | 16/1 |

Single Game Highs

| Statistic | Value | |
|-----------|-------|--|
| Points | 1 | vs Boston College 09/30/22 |
| Assists | 1 | vs Boston College 09/30/22 |
| Saves | 7 | at Syracuse 09/10/22, at Virginia 09/16/22, at Pittsburgh 10/28/22 |

EGAN, Liam

| SEASON | TEAM | GP-GS | Min. | G | Α | Pts | Shot | Shot% | SOG | SOG% | GW | PK-Att |
|---------|------|-------|-------|---|---|-----|------|-------|-----|------|----|--------|
| 2022-23 | ND | 1 - 0 | 45:00 | 0 | 0 | 0 | 0 | .000 | 0 | .000 | 0 | 0 - 0 |
| TOTA | L | 1 - 0 | 45:00 | 0 | 0 | 0 | 0 | .000 | 0 | .000 | 0 | 0 - 0 |

| SEASON | TEAM | GP-GS | Minutes | GA | GAAvg | Saves | Save% | W | L | Τ | SHO/CBO |
|---------|------|-------|---------|----|-------|-------|-------|---|---|---|---------|
| 2022-23 | ND | 1 - 0 | 45:00 | 0 | 0 | 1 | 1.000 | 0 | 0 | 0 | 0/1 |
| TOTAL | | 1 - 0 | 45:00 | 0 | 0 | 1 | 1.000 | 0 | 0 | 0 | 0/1 |

Single Game Highs

| Statistic | Value | |
|-----------|-------|-----------------------|
| Saves | 1 | vs Kalamazoo 09/27/22 |

FERGUSON, Mitch

| SEASON | TEAM | GP-GS | Min. | G | Α | Pts | Shot | Shot% | SOG | SOG% | GW | PK-Att |
|---------|------|---------|---------|---|---|-----|------|-------|-----|------|----|--------|
| 2022-23 | ND | 17 - 5 | 932:08 | 1 | 2 | 4 | 9 | .111 | 3 | .333 | 0 | 0 - 0 |
| 2023-24 | ND | 5 - 5 | 450:00 | 0 | 0 | 0 | 4 | .000 | 1 | .250 | 0 | 0 - 0 |
| ΤΟΤΑ | L | 22 - 10 | 1382:08 | 1 | 2 | 4 | 13 | .077 | 4 | .308 | 0 | 0 - 0 |



MICHIGAN STATE

2023 CAREER STATISTICS

GENENBACHER, Kyle

| SEASON | TEAM | GP-GS | Min. | G | Α | Pts | Shot | Shot% | SOG | SOG% | GW | PK-Att |
|---------|------|---------|---------|---|---|-----|------|-------|-----|------|----|--------|
| 2021-22 | ND | 23 - 2 | 803:34 | 0 | 1 | 1 | 4 | .000 | 2 | .500 | 0 | 0 - 0 |
| 2022-23 | ND | 17 - 12 | 1062:52 | 2 | 3 | 7 | 9 | .222 | 4 | .444 | 0 | 0 - 0 |
| 2023-24 | ND | 5 - 5 | 449:00 | 0 | 1 | 1 | 4 | .000 | 1 | .250 | 0 | 0 - 0 |
| ΤΟΤΑ | L | 45 - 19 | 2315:26 | 2 | 5 | 9 | 17 | .118 | 7 | .412 | 0 | 0 - 0 |

Single Game Highs

| Statistic | Value | |
|-----------|-------|--|
| Points | 2 | vs Seattle U 08/25/22, at UIC 10/18/22 |
| Goals | 1 | vs Seattle U 08/25/22, at UIC 10/18/22 |
| Assists | 1 | 5 times |
| Shots | 2 | at Michigan St. 08/29/22, at UIC 10/18/22, vs IUPUI 08/27/23 |

GREEN, Sebastian

| SEASON | TEAM | GP-GS | Min. | G | Α | Pts | Shot | Shot% | SOG | SOG% | GW | PK-Att |
|---------|------|--------|--------|---|---|-----|------|-------|-----|------|----|--------|
| 2022-23 | ND | 17 - 5 | 686:05 | 1 | 0 | 2 | 4 | .250 | 2 | .500 | 0 | 0 - 0 |
| 2023-24 | ND | 5 - 1 | 174:20 | 0 | 0 | 0 | 3 | .000 | 0 | .000 | 0 | 0 - 0 |
| TOTA | L | 22 - 6 | 860:25 | 1 | 0 | 2 | 7 | .143 | 2 | .286 | 0 | 0 - 0 |

Single Game Highs

| Statistic | Value | |
|-----------|-------|---------------------------|
| Points | 2 | at Michigan St. 08/29/22 |
| Goals | 1 | at Michigan St. 08/29/22 |
| Shots | 2 | vs Detroit Mercy 09/05/23 |

LEGENDRE, Nicholas

| SEASON | TEAM | GP-GS | Min. | G | Α | Pts | Shot | Shot% | SOG | SOG% | GW | PK-Att |
|---------|------|--------|--------|---|---|-----|------|-------|-----|-------|----|--------|
| 2022-23 | ND | 8 - 0 | 109:24 | 1 | 1 | 3 | 2 | .500 | 2 | 1.000 | 0 | 0 - 0 |
| 2023-24 | ND | 4 - 0 | 18:12 | 0 | 0 | 0 | 0 | .000 | 0 | .000 | 0 | 0 - 0 |
| ΤΟΤΑ | L | 12 - 0 | 127:36 | 1 | 1 | 3 | 2 | .500 | 2 | 1.000 | 0 | 0 - 0 |

Single Game Highs

| Statistic | Value | |
|-----------|-------|-----------------------|
| Points | 3 | vs Kalamazoo 09/27/22 |
| Goals | 1 | vs Kalamazoo 09/27/22 |
| Assists | 1 | vs Kalamazoo 09/27/22 |
| Shots | 2 | vs Kalamazoo 09/27/22 |



@NDMenSoccer

₩ 12

2023 CAREER STATISTICS

LEWIS, Wyatt

| SEASON | TEAM | GP-GS | Min. | G | Α | Pts | Shot | Shot% | SOG | SOG% | GW | PK-Att |
|---------|------|-------|--------|---|---|-----|------|-------|-----|------|----|--------|
| 2023-24 | ND | 5 - 0 | 230:42 | 0 | 0 | 0 | 2 | .000 | 1 | .500 | 0 | 0 - 0 |
| TOTAL | | 5 - 0 | 230:42 | 0 | 0 | 0 | 2 | .000 | 1 | .500 | 0 | 0 - 0 |

Single Game Highs

| Statistic | Value | |
|-----------|-------|---------------------------|
| Shots | 2 | vs Detroit Mercy 09/05/23 |

MCDOWD, Sean

| SEASON | TEAM | GP-GS | Min. | G | Α | Pts | Shot | Shot% | SOG | SOG% | GW | PK-Att |
|---------|------|-------|-------|---|---|-----|------|-------|-----|------|----|--------|
| 2023-24 | ND | 4 - 1 | 83:11 | 0 | 0 | 0 | 0 | .000 | 0 | .000 | 0 | 0 - 0 |
| ΤΟΤΑ | L | 4 - 1 | 83:11 | 0 | 0 | 0 | 0 | .000 | 0 | .000 | 0 | 0 - 0 |

MCLAUGHLIN, Matthew

| SEASON | TEAM | GP-GS | Min. | G | Α | Pts | Shot | Shot% | SOG | SOG% | GW | PK-Att |
|---------|------|-------|--------|---|---|-----|------|-------|-----|------|----|--------|
| 2020-21 | ND | 4 - 0 | 50:14 | 0 | 0 | 0 | 0 | .000 | 0 | .000 | 0 | 0 - 0 |
| 2021-22 | ND | 2 - 0 | 41:08 | 0 | 3 | 3 | 2 | .000 | 1 | .500 | 0 | 0 - 0 |
| 2022-23 | ND | 1 - 0 | 58:18 | 0 | 0 | 0 | 1 | .000 | 0 | .000 | 0 | 0 - 0 |
| 2023-24 | ND | 1 - 0 | 04:07 | 0 | 0 | 0 | 0 | .000 | 0 | .000 | 0 | 0 - 0 |
| ΤΟΤΑ | L | 8 - 0 | 153:47 | 0 | 3 | 3 | 3 | .000 | 1 | .333 | 0 | 0 - 0 |

Single Game Highs

| Statistic | Value | |
|-----------|-------|---|
| Points | 3 | vs Trine 09/28/21 |
| Assists | 3 | vs Trine 09/28/21 |
| Shots | 1 | vs Trine 09/28/21, vs Purdue Fort Wayne 10/05/21, vs Kalamazoo 09/27/22 |

2023 CAREER STATISTICS

| NTO, Eno | | | | | | | | | | | | |
|----------|------|---------|---------|---|---|-----|------|-------|-----|------|----|--------|
| SEASON | TEAM | GP-GS | Min. | G | Α | Pts | Shot | Shot% | SOG | SOG% | GW | PK-Att |
| 2021-22 | ND | 19 - 12 | 660:44 | 5 | 0 | 10 | 13 | .385 | 7 | .538 | 1 | 0 - 0 |
| 2022-23 | ND | 17 - 5 | 635:54 | 2 | 3 | 7 | 13 | .154 | 9 | .692 | 1 | 0 - 0 |
| 2023-24 | ND | 5 - 5 | 322:31 | 2 | 1 | 5 | 15 | .133 | 8 | .533 | 1 | 0 - 0 |
| TOTAL | | 41 - 22 | 1619:09 | 9 | 4 | 22 | 41 | .220 | 24 | .585 | 3 | 0 - 0 |

Single Game Highs

| Statistic | Value | |
|-----------|-------|-------------------|
| Points | 6 | vs Trine 09/28/21 |
| Goals | 3 | vs Trine 09/28/21 |
| Assists | 1 | 4 times |
| Shots | 6 | vs NIU 09/01/23 |

O'BRIEN, Ethan

| SEASON | TEAM | GP-GS | Min. | G | Α | Pts | Shot | Shot% | SOG | SOG% | GW | PK-Att |
|---------|------|---------|---------|---|---|-----|------|-------|-----|------|----|--------|
| 2020-21 | ND | 11 - 8 | 645:39 | 0 | 0 | 0 | 1 | .000 | 0 | .000 | 0 | 0 - 0 |
| 2021-22 | ND | 20 - 12 | 1082:43 | 2 | 5 | 9 | 13 | .154 | 2 | .154 | 0 | 0 - 0 |
| TOTAL | | 31 - 20 | 1728:22 | 2 | 5 | 9 | 14 | .143 | 2 | .143 | 0 | 0 - 0 |

Single Game Highs

| Statistic | Value | |
|-----------|-------|---|
| Points | 2 | vs Trine 09/28/21, at North Carolina 10/29/21 |
| Goals | 1 | vs Trine 09/28/21, at North Carolina 10/29/21 |
| Assists | 1 | 5 times |
| Shots | 2 | vs Trine 09/28/21, vs Virginia 10/01/21, vs Pittsburgh 12/04/21 |

PELLEGRINO, Michael

| SEASON | TEAM | GP-GS | Min. | G | Α | Pts | Shot | Shot% | SOG | SOG% | GW | PK-Att |
|---------|------|---------|---------|---|---|-----|------|-------|-----|------|----|--------|
| 2019-20 | ND | 19 - 10 | 1082:48 | 1 | 0 | 2 | 12 | .083 | 3 | .250 | 1 | 0 - 0 |
| 2020-21 | ND | 16 - 14 | 1185:35 | 1 | 0 | 2 | 15 | .067 | 3 | .200 | 0 | 0 - 0 |
| 2021-22 | ND | 14 - 9 | 536:25 | 0 | 1 | 1 | 4 | .000 | 1 | .250 | 0 | 0 - 0 |
| 2023-24 | ND | 3 - 0 | 76:01 | 0 | 0 | 0 | 1 | .000 | 0 | .000 | 0 | 0 - 0 |
| TOTAL | | 52 - 33 | 2880:50 | 2 | 1 | 5 | 32 | .063 | 7 | .219 | 1 | 0 - 0 |

Single Game Highs

| Statistic | Value | |
|-----------|-------|--|
| Points | 2 | at Michigan St. 09/24/19, vs Pittsburgh 09/26/20 |
| Goals | 1 | at Michigan St. 09/24/19, vs Pittsburgh 09/26/20 |
| Assists | 1 | vs Virginia 10/01/21 |



@NDMenSoccer

2023 CAREER STATISTICS

RADIVOJSA, Matthew

| SEASON | TEAM | GP-GS | Min. | G | Α | Pts | Shot | Shot% | SOG | SOG% | GW | PK-Att |
|---------|------|---------|---------|---|---|-----|------|-------|-----|------|----|--------|
| 2020-21 | ND | 17 - 8 | 900:19 | 1 | 0 | 2 | 17 | .059 | 5 | .294 | 1 | 0 - 0 |
| 2022-23 | ND | 16 - 1 | 382:12 | 1 | 2 | 4 | 7 | .143 | 3 | .429 | 0 | 0 - 0 |
| 2023-24 | ND | 5 - 5 | 313:04 | 0 | 0 | 0 | 2 | .000 | 0 | .000 | 0 | 0 - 0 |
| TOTA | L | 38 - 14 | 1595:35 | 2 | 2 | 6 | 26 | .077 | 8 | .308 | 1 | 0 - 0 |

Single Game Highs

| Statistic | Value | |
|-----------|-------|--|
| Points | 2 | at Butler 02/27/21, at Clemson 11/02/22 |
| Goals | 1 | at Butler 02/27/21, at Clemson 11/02/22 |
| Assists | 1 | vs Chicago St. 09/21/22, vs Kalamazoo 09/27/22 |
| Shots | 4 | vs Kentucky 09/17/20 |

RAMSEY, Josh

| SEASON | TEAM | GP-GS | Min. | G | Α | Pts | Shot | Shot% | SOG | SOG% | GW | PK-Att |
|---------|------|---------|---------|---|---|-----|------|-------|-----|------|----|--------|
| 2021-22 | ND | 24 - 23 | 2058:43 | 0 | 1 | 1 | 0 | .000 | 0 | .000 | 0 | 0 - 0 |
| 2022-23 | ND | 17 - 17 | 1460:47 | 0 | 0 | 0 | 1 | .000 | 0 | .000 | 0 | 0 - 0 |
| 2023-24 | ND | 5 - 5 | 450:00 | 0 | 1 | 1 | 1 | .000 | 0 | .000 | 0 | 0 - 0 |
| ΤΟΤΑ | L | 46 - 45 | 3969:30 | 0 | 2 | 2 | 2 | .000 | 0 | .000 | 0 | 0 - 0 |

Single Game Highs

| Statistic | Value | |
|-----------|-------|---|
| Points | 1 | at Boston College 09/10/21, vs IUPUI 08/27/23 |
| Assists | 1 | at Boston College 09/10/21, vs IUPUI 08/27/23 |
| Shots | 1 | vs Louisville 10/08/22, vs NIU 09/01/23 |

ROOU, Matthew

| SEASON | TEAM | GP-GS | Min. | G | Α | Pts | Shot | Shot% | SOG | SOG% | GW | PK-Att |
|---------|------|---------|---------|----|---|-----|------|-------|-----|------|----|--------|
| 2021-22 | ND | 24 - 13 | 1453:33 | 7 | 3 | 17 | 31 | .226 | 18 | .581 | 0 | 0 - 0 |
| 2022-23 | ND | 17 - 16 | 1162:29 | 4 | 4 | 12 | 35 | .114 | 15 | .429 | 1 | 0 - 0 |
| 2023-24 | ND | 5 - 5 | 380:09 | 5 | 1 | 11 | 15 | .333 | 9 | .600 | 2 | 1 - 1 |
| ТОТА | L | 46 - 34 | 2996:11 | 16 | 8 | 40 | 81 | .198 | 42 | .519 | 3 | 1 - 1 |

Single Game Highs

| Statistic | Value | |
|-----------|-------|---|
| Points | 7 | vs IUPUI 08/27/23 |
| Goals | 3 | vs IUPUI 08/27/23 |
| Assists | 2 | vs Trine 09/28/21, vs Michigan 10/25/22 |
| Shots | 6 | vs Michigan 10/25/22 |



2023 CAREER STATISTICS

ROSSI, Michael

| , | | | | | | | | | | | | |
|---------|------|--------|--------|---|---|-----|------|-------|-----|------|----|--------|
| SEASON | TEAM | GP-GS | Min. | G | Α | Pts | Shot | Shot% | SOG | SOG% | GW | PK-Att |
| 2021-22 | ND | 7 - 0 | 83:54 | 2 | 2 | 6 | 4 | .500 | 3 | .750 | 0 | 0 - 0 |
| 2022-23 | ND | 4 - 0 | 42:19 | 0 | 0 | 0 | 0 | .000 | 0 | .000 | 0 | 0 - 0 |
| TOTA | L | 11 - 0 | 126:13 | 2 | 2 | 6 | 4 | .500 | 3 | .750 | 0 | 0 - 0 |

Single Game Highs

| Statistic | Value | |
|-----------|-------|-------------------|
| Points | 6 | vs Trine 09/28/21 |
| Goals | 2 | vs Trine 09/28/21 |
| Assists | 2 | vs Trine 09/28/21 |
| Shots | 4 | vs Trine 09/28/21 |

RUSSO, Daniel

| SEASON | TEAM | GP-GS | Min. | G | Α | Pts | Shot | Shot% | SOG | SOG% | GW | PK-Att |
|---------|------|---------|---------|----|---|-----|------|-------|-----|------|----|--------|
| 2020-21 | ND | 13 - 5 | 525:00 | 1 | 1 | 3 | 4 | .250 | 2 | .500 | 1 | 0 - 0 |
| 2021-22 | ND | 24 - 11 | 1253:26 | 3 | 4 | 10 | 28 | .107 | 10 | .357 | 2 | 0 - 0 |
| 2022-23 | ND | 17 - 11 | 901:13 | 6 | 4 | 16 | 35 | .171 | 16 | .457 | 1 | 1 - 1 |
| 2023-24 | ND | 5 - 5 | 303:26 | 1 | 0 | 2 | 10 | .100 | 3 | .300 | 1 | 0 - 0 |
| ТОТА | L | 59 - 32 | 2983:05 | 11 | 9 | 31 | 77 | .143 | 31 | .403 | 5 | 1 - 1 |

Single Game Highs

| Statistic | Value | |
|-----------|-------|--|
| Points | 6 | vs Michigan 10/25/22 |
| Goals | 3 | vs Michigan 10/25/22 |
| Assists | 2 | at Michigan 09/21/21 |
| Shots | 6 | at Michigan St. 08/29/22, vs Michigan 10/25/22 |

SALVINO, Alex

| SEASON | TEAM | GP-GS | Min. | G | Α | Pts | Shot | Shot% | SOG | SOG% | GW | PK-Att |
|---------|------|-------|-------|---|---|-----|------|-------|-----|------|----|--------|
| 2021-22 | ND | 1 - 0 | 32:45 | 1 | 1 | 3 | 3 | .333 | 1 | .333 | 0 | 0 - 0 |
| 2022-23 | ND | 1 - 0 | 45:00 | 0 | 0 | 0 | 0 | .000 | 0 | .000 | 0 | 0 - 0 |
| 2023-24 | ND | 1 - 0 | 04:07 | 0 | 0 | 0 | 0 | .000 | 0 | .000 | 0 | 0 - 0 |
| ΤΟΤΑ | L | 3 - 0 | 81:52 | 1 | 1 | 3 | 3 | .333 | 1 | .333 | 0 | 0 - 0 |

Single Game Highs

| Statistic | Value | |
|-----------|-------|-------------------|
| Points | 3 | vs Trine 09/28/21 |
| Goals | 1 | vs Trine 09/28/21 |
| Assists | 1 | vs Trine 09/28/21 |



@NDMenSoccer

2023 CAREER STATISTICS

SELLERS IV, Cleveland

| SEASON | TEAM | GP-GS | Min. | G | Α | Pts | Shot | Shot% | SOG | SOG% | GW | PK-Att |
|---------|-----------|-------|-------|---|---|-----|------|-------|-----|------|----|--------|
| 2022-23 | ND | 1 - 0 | 45:00 | 0 | 0 | 0 | 0 | .000 | 0 | .000 | 0 | 0 - 0 |
| ΤΟΤΑ | TOTAL 1-0 | | 45:00 | 0 | 0 | 0 | 0 | .000 | 0 | .000 | 0 | 0 - 0 |

SPICER, Nolan

| SEASON | TEAM | GP-GS | Min. | G | Α | Pts | Shot | Shot% | SOG | SOG% | GW | PK-Att |
|---------|------|-------|-------|---|---|-----|------|-------|-----|------|----|--------|
| 2023-24 | ND | 4 - 0 | 84:04 | 0 | 0 | 0 | 3 | .000 | 2 | .667 | 0 | 0 - 0 |
| TOTAL | | 4 - 0 | 84:04 | 0 | 0 | 0 | 3 | .000 | 2 | .667 | 0 | 0 - 0 |

Single Game Highs

| Statistic | Value | |
|-----------|-------|---------------------|
| Shots | 2 | vs Clemson 09/09/23 |

WILLIAMS, Maurice

| SEASON | TEAM | GP-GS | Min. | G | Α | Pts | Shot | Shot% | SOG | SOG% | GW | PK-Att |
|----------|-------|---------|---------|---|---|-----|------|-------|-----|------|----|--------|
| 2019-20 | UC | 16 - 15 | 1318:24 | 0 | 0 | 0 | 7 | .000 | 4 | .571 | 0 | 0 - 0 |
| 2020-21 | SHU | 15 - 14 | 1288:22 | 4 | 1 | 9 | 9 | .444 | 6 | .667 | 2 | 0 - 0 |
| 2021-22 | SHU | 17 - 13 | 1210:30 | 0 | 2 | 2 | 10 | .000 | 1 | .100 | 0 | 0 - 0 |
| 2022-23 | ND | 14 - 14 | 1139:13 | 0 | 0 | 0 | 6 | .000 | 2 | .333 | 0 | 0 - 0 |
| 2023-24 | ND | 1 - 0 | 11:51 | 0 | 0 | 0 | 0 | .000 | 0 | .000 | 0 | 0 - 0 |
| TOTAL FO | DR ND | 15 - 14 | 1151:04 | 0 | 0 | 0 | 6 | .000 | 2 | .333 | 0 | 0 - 0 |
| ТОТА | L | 63 - 56 | 4968:20 | 4 | 3 | 11 | 32 | .125 | 13 | .406 | 2 | 0 - 0 |

Single Game Highs

| Statistic | Value | |
|-----------|-------|---------------------------|
| Points | 4 | vs Marquette 04/15/21 |
| Goals | 2 | vs Marquette 04/15/21 |
| Assists | 2 | vs Virginia Tech 09/06/21 |
| | - | |

ZIMMERMANN, Nate

| SEASON | TEAM | GP-GS | Min. | G | Α | Pts | Shot | Shot% | SOG | SOG% | GW | PK-Att |
|---------|------|-------|-------|---|---|-----|------|-------|-----|------|----|--------|
| 2023-24 | ND | 1 - 0 | 11:07 | 0 | 0 | 0 | 0 | .000 | 0 | .000 | 0 | 0 - 0 |
| TOTAL | | 1 - 0 | 11:07 | 0 | 0 | 0 | 0 | .000 | 0 | .000 | 0 | 0 - 0 |

#2 FERGUSON, Mitch

| Date | Opponent | SCORE | GP | GS | G | Α | PTS | SH | SH% | SOG | SOG% | GW | PK-ATT | YC | RC | MIN |
|------------|---------------|-------|----|----|---|---|-----|----|------|-----|------|----|--------|----|----|-----|
| 08/24/2023 | Indiana | 1-1 | * | * | 0 | 0 | 0 | 0 | .000 | 0 | .000 | 0 | 0-0 | 0 | 0 | 90 |
| 08/27/2023 | IUPUI | 5-0 | * | * | 0 | 0 | 0 | 0 | .000 | 0 | .000 | 0 | 0-0 | 0 | 0 | 90 |
| 09/01/2023 | NIU | 1-0 | * | * | 0 | 0 | 0 | 2 | .000 | 1 | .500 | 0 | 0-0 | 0 | 0 | 90 |
| 09/05/2023 | Detroit Mercy | 1-0 | * | * | 0 | 0 | 0 | 1 | .000 | 0 | .333 | 0 | 0-0 | 1 | 0 | 90 |
| 09/09/2023 | Clemson | 3-2 | * | * | 0 | 0 | 0 | 1 | .000 | 0 | .250 | 0 | 0-0 | 1 | 0 | 90 |
| Totals | | 11-3 | 5 | 5 | 0 | 0 | 0 | 4 | .000 | 1 | .250 | 0 | 0-0 | 2 | 0 | 450 |

| Games Played | Shots per game | Assists per game | Goals per game | Points per game |
|--------------|----------------|------------------|----------------|-----------------|
| 5 | 0.80 | 0.00 | 0.00 | 0.00 |

#3 MCDOWD, Sean

| Date | Opponent | SCORE | GP | GS | G | Α | PTS | SH | SH% | SOG | SOG% | GW | PK-ATT | YC | RC | MIN |
|------------|---------------|-------|----|----|---|---|-----|----|------|-----|------|----|--------|----|----|-----|
| 08/24/2023 | Indiana | 1-1 | * | * | 0 | 0 | 0 | 0 | .000 | 0 | .000 | 0 | 0-0 | 0 | 0 | 69 |
| 08/27/2023 | IUPUI | 5-0 | * | | 0 | 0 | 0 | 0 | .000 | 0 | .000 | 0 | 0-0 | 0 | 0 | 6 |
| 09/05/2023 | Detroit Mercy | 1-0 | * | | 0 | 0 | 0 | 0 | .000 | 0 | .000 | 0 | 0-0 | 0 | 0 | 8 |
| 09/09/2023 | Clemson | 3-2 | * | | 0 | 0 | 0 | 0 | .000 | 0 | .000 | 0 | 0-0 | 0 | 0 | 1 |
| Totals | | 10-3 | 4 | 1 | 0 | 0 | 0 | 0 | .000 | 0 | .000 | 0 | 0-0 | 0 | 0 | 84 |

| Games Played | Shots per game | Assists per game | Goals per game | Points per game |
|--------------|----------------|------------------|----------------|-----------------|
| 4 | 0.00 | 0.00 | 0.00 | 0.00 |

#5 GENENBACHER, Kyle

| Date | Opponent | SCORE | GP | GS | G | Α | PTS | SH | SH% | SOG | SOG% | GW | PK-ATT | YC | RC | MIN |
|------------|---------------|-------|----|----|---|---|-----|----|------|-----|------|----|--------|----|----|-----|
| 08/24/2023 | Indiana | 1-1 | * | * | 0 | 0 | 0 | 0 | .000 | 0 | .000 | 0 | 0-0 | 1 | 0 | 90 |
| 08/27/2023 | IUPUI | 5-0 | * | * | 0 | 0 | 0 | 2 | .000 | 0 | .000 | 0 | 0-0 | 0 | 0 | 90 |
| 09/01/2023 | NIU | 1-0 | * | * | 0 | 0 | 0 | 0 | .000 | 0 | .000 | 0 | 0-0 | 0 | 0 | 90 |
| 09/05/2023 | Detroit Mercy | 1-0 | * | * | 0 | 0 | 0 | 1 | .000 | 0 | .000 | 0 | 0-0 | 0 | 0 | 90 |
| 09/09/2023 | Clemson | 3-2 | * | * | 0 | 1 | 1 | 1 | .000 | 1 | .250 | 0 | 0-0 | 0 | 0 | 89 |
| Totals | | 11-3 | 5 | 5 | 0 | 1 | 1 | 4 | .000 | 1 | .250 | 0 | 0-0 | 1 | 0 | 449 |

| Games Played | Shots per game | Assists per game | Goals per game | Points per game |
|--------------|----------------|------------------|----------------|-----------------|
| 5 | 0.80 | 0.20 | 0.00 | 0.20 |

#6 LEWIS, Wyatt

| Date | Opponent | SCORE | GP | GS | G | Α | PTS | SH | SH% | SOG | SOG% | GW | PK-ATT | YC | RC | MIN |
|------------|---------------|-------|----|----|---|---|-----|----|------|-----|------|----|--------|----|----|-----|
| 08/24/2023 | Indiana | 1-1 | * | | 0 | 0 | 0 | 0 | .000 | 0 | .000 | 0 | 0-0 | 0 | 0 | 45 |
| 08/27/2023 | IUPUI | 5-0 | * | | 0 | 0 | 0 | 0 | .000 | 0 | .000 | 0 | 0-0 | 0 | 0 | 34 |
| 09/01/2023 | NIU | 1-0 | * | | 0 | 0 | 0 | 0 | .000 | 0 | .000 | 0 | 0-0 | 0 | 0 | 57 |
| 09/05/2023 | Detroit Mercy | 1-0 | * | | 0 | 0 | 0 | 2 | .000 | 1 | .500 | 0 | 0-0 | 0 | 0 | 53 |
| 09/09/2023 | Clemson | 3-2 | * | | 0 | 0 | 0 | 0 | .000 | 0 | .500 | 0 | 0-0 | 0 | 0 | 45 |
| Totals | | 11-3 | 5 | 0 | 0 | 0 | 0 | 2 | .000 | 1 | .500 | 0 | 0-0 | 0 | 0 | 231 |

| Games Played | Shots per game | Assists per game | Goals per game | Points per game |
|--------------|----------------|------------------|----------------|-----------------|
| 5 | 0.40 | 0.00 | 0.00 | 0.00 |

#8 RADIVOJSA, Matthew

| Date | Opponent | SCORE | GP | GS | G | Α | PTS | SH | SH% | SOG | SOG% | GW | PK-ATT | YC | RC | MIN |
|------------|---------------|-------|----|----|---|---|-----|----|------|-----|------|----|--------|----|----|-----|
| 08/24/2023 | Indiana | 1-1 | * | * | 0 | 0 | 0 | 1 | .000 | 0 | .000 | 0 | 0-0 | 0 | 0 | 67 |
| 08/27/2023 | IUPUI | 5-0 | * | * | 0 | 0 | 0 | 0 | .000 | 0 | .000 | 0 | 0-0 | 0 | 0 | 57 |
| 09/01/2023 | NIU | 1-0 | * | * | 0 | 0 | 0 | 1 | .000 | 0 | .000 | 0 | 0-0 | 1 | 0 | 57 |
| 09/05/2023 | Detroit Mercy | 1-0 | * | * | 0 | 0 | 0 | 0 | .000 | 0 | .000 | 0 | 0-0 | 0 | 0 | 70 |
| 09/09/2023 | Clemson | 3-2 | * | * | 0 | 0 | 0 | 0 | .000 | 0 | .000 | 0 | 0-0 | 0 | 0 | 65 |
| Totals | | 11-3 | 5 | 5 | 0 | 0 | 0 | 2 | .000 | 0 | .000 | 0 | 0-0 | 1 | 0 | 314 |

| Games Played | Shots per game | Assists per game | Goals per game | Points per game |
|--------------|----------------|------------------|----------------|-----------------|
| 5 | 0.40 | 0.00 | 0.00 | 0.00 |

#9 NTO, Eno

| Date | Opponent | SCORE | GP | GS | G | A | PTS | SH | SH% | SOG | SOG% | GW | PK-ATT | YC | RC | MIN |
|------------|---------------|-------|----|----|---|---|-----|----|------|-----|------|----|--------|----|----|-----|
| 08/24/2023 | Indiana | 1-1 | * | * | 0 | 0 | 0 | 2 | .000 | 0 | .000 | 0 | 0-0 | 0 | 0 | 60 |
| 08/27/2023 | IUPUI | 5-0 | * | * | 1 | 0 | 2 | 2 | .250 | 2 | .500 | 1 | 0-0 | 0 | 0 | 66 |
| 09/01/2023 | NIU | 1-0 | * | * | 0 | 0 | 0 | 6 | .100 | 3 | .500 | 0 | 0-0 | 0 | 0 | 67 |
| 09/05/2023 | Detroit Mercy | 1-0 | * | * | 0 | 0 | 0 | 3 | .077 | 2 | .538 | 0 | 0-0 | 0 | 0 | 71 |
| 09/09/2023 | Clemson | 3-2 | * | * | 1 | 1 | 3 | 2 | .133 | 1 | .533 | 0 | 0-0 | 0 | 0 | 60 |
| Totals | | 11-3 | 5 | 5 | 2 | 1 | 5 | 15 | .133 | 8 | .533 | 1 | 0-0 | 0 | 0 | 323 |

| Games Played | Shots per game | Assists per game | Goals per game | Points per game |
|--------------|----------------|------------------|----------------|-----------------|
| 5 | 3.00 | 0.20 | 0.40 | 1.00 |

#10 MCLAUGHLIN, Matthew

| Date | Opponent | SCORE | GP | GS | G | Α | PTS | SH | SH% | SOG | SOG% | GW | PK-ATT | YC | RC | MIN |
|------------|----------|-------|----|----|---|---|-----|----|------|-----|------|----|--------|----|----|-----|
| 08/27/2023 | IUPUI | 5-0 | * | | 0 | 0 | 0 | 0 | .000 | 0 | .000 | 0 | 0-0 | 0 | 0 | 5 |
| Totals | | 5-0 | 1 | 0 | 0 | 0 | 0 | 0 | .000 | 0 | .000 | 0 | 0-0 | 0 | 0 | 5 |

| Games Played | Shots per game | Assists per game | Goals per game | Points per game |
|--------------|----------------|------------------|----------------|-----------------|
| 1 | 0.00 | 0.00 | 0.00 | 0.00 |

#11 RUSSO, Daniel

| Date | Opponent | SCORE | GP | GS | G | A | PTS | SH | SH% | SOG | SOG% | GW | PK-ATT | YC | RC | MIN |
|------------|---------------|-------|----|----|---|---|-----|----|------|-----|------|----|--------|----|----|-----|
| 08/24/2023 | Indiana | 1-1 | * | * | 0 | 0 | 0 | 1 | .000 | 0 | .000 | 0 | 0-0 | 0 | 0 | 62 |
| 08/27/2023 | IUPUI | 5-0 | * | * | 0 | 0 | 0 | 3 | .000 | 0 | .000 | 0 | 0-0 | 0 | 0 | 52 |
| 09/01/2023 | NIU | 1-0 | * | * | 0 | 0 | 0 | 3 | .000 | 1 | .143 | 0 | 0-0 | 0 | 0 | 67 |
| 09/05/2023 | Detroit Mercy | 1-0 | * | * | 0 | 0 | 0 | 2 | .000 | 1 | .222 | 0 | 0-0 | 0 | 0 | 63 |
| 09/09/2023 | Clemson | 3-2 | * | * | 1 | 0 | 2 | 1 | .100 | 1 | .300 | 1 | 0-0 | 0 | 0 | 61 |
| Totals | | 11-3 | 5 | 5 | 1 | 0 | 2 | 10 | .100 | 3 | .300 | 1 | 0-0 | 0 | 0 | 304 |

| Games Played | Shots per game | Assists per game | Goals per game | Points per game |
|--------------|----------------|------------------|----------------|-----------------|
| 5 | 2.00 | 0.00 | 0.20 | 0.40 |

#13 BONEAU, Bryce

| Date | Opponent | SCORE | GP | GS | G | Α | PTS | SH | SH% | SOG | SOG% | GW | PK-ATT | YC | RC | MIN |
|------------|---------------|-------|----|----|---|---|-----|----|------|-----|------|----|--------|----|----|-----|
| 08/27/2023 | IUPUI | 5-0 | * | * | 0 | 1 | 1 | 0 | .000 | 0 | .000 | 0 | 0-0 | 0 | 0 | 85 |
| 09/01/2023 | NIU | 1-0 | * | * | 0 | 0 | 0 | 0 | .000 | 0 | .000 | 0 | 0-0 | 0 | 0 | 87 |
| 09/05/2023 | Detroit Mercy | 1-0 | * | * | 0 | 1 | 1 | 1 | .000 | 0 | .000 | 0 | 0-0 | 0 | 0 | 76 |
| 09/09/2023 | Clemson | 3-2 | * | * | 1 | 0 | 2 | 1 | .500 | 1 | .500 | 0 | 0-0 | 0 | 0 | 83 |
| Totals | | 10-2 | 4 | 4 | 1 | 2 | 4 | 2 | .500 | 1 | .500 | 0 | 0-0 | 0 | 0 | 330 |

| Games Played | Shots per game | Assists per game | Goals per game | Points per game |
|--------------|----------------|------------------|----------------|-----------------|
| 4 | 0.50 | 0.50 | 0.25 | 1.00 |

#14 WILLIAMS, Maurice

| Date | Opponent | SCORE | GP GS | G | Α | PTS | SH | SH% | SOG | SOG% | GW | PK-ATT | YC RC | MIN |
|------------|----------|-------|-------|---|---|-----|----|------|-----|------|----|--------|-------|-----|
| 09/09/2023 | Clemson | 3-2 | * | 0 | 0 | 0 | 0 | .000 | 0 | .000 | 0 | 0-0 | 0 0 | 12 |
| Totals | | 3-2 | 1 0 | 0 | 0 | 0 | 0 | .000 | 0 | .000 | 0 | 0-0 | 0 0 | 12 |

| Games P | layed | Shots per game | Assists per game | Goals per game | Points per game |
|---------|-------|----------------|------------------|----------------|-----------------|
| | 1 | 0.00 | 0.00 | 0.00 | 0.00 |

#15 BURNS, Paddy

| Date | Opponent | SCORE | GP | GS | G | Α | PTS | SH | SH% | SOG | SOG% | GW | PK-ATT | YC | RC | MIN |
|------------|---------------|-------|----|----|---|---|-----|----|-------|-----|-------|----|--------|----|----|-----|
| 08/24/2023 | Indiana | 1-1 | * | * | 1 | 0 | 2 | 1 | 1.000 | 1 | 1.000 | 0 | 0-0 | 0 | 0 | 72 |
| 08/27/2023 | IUPUI | 5-0 | * | * | 0 | 0 | 0 | 0 | 1.000 | 0 | 1.000 | 0 | 0-0 | 0 | 0 | 67 |
| 09/01/2023 | NIU | 1-0 | * | * | 0 | 1 | 1 | 0 | 1.000 | 0 | 1.000 | 0 | 0-0 | 0 | 0 | 90 |
| 09/05/2023 | Detroit Mercy | 1-0 | * | | 0 | 0 | 0 | 0 | 1.000 | 0 | 1.000 | 0 | 0-0 | 0 | 0 | 49 |
| 09/09/2023 | Clemson | 3-2 | * | * | 0 | 0 | 0 | 0 | 1.000 | 0 | 1.000 | 0 | 0-0 | 1 | 0 | 90 |
| Totals | | 11-3 | 5 | 4 | 1 | 1 | 3 | 1 | 1.000 | 1 | 1.000 | 0 | 0-0 | 1 | 0 | 367 |

| Games Played | Shots per game | Assists per game | Goals per game | Points per game |
|--------------|----------------|------------------|----------------|-----------------|
| 5 | 0.20 | 0.20 | 0.20 | 0.60 |

#16 BAFFOUR, Kk

| Date | Opponent | SCORE | GP | GS | G | A | PTS | SH | SH% | SOG | SOG% | GW | PK-ATT | YC | RC | MIN |
|------------|---------------|-------|----|----|---|---|-----|----|------|-----|------|----|--------|----|----|-----|
| 08/24/2023 | Indiana | 1-1 | * | * | 0 | 1 | 1 | 1 | .000 | 0 | .000 | 0 | 0-0 | 0 | 0 | 76 |
| 08/27/2023 | IUPUI | 5-0 | * | * | 1 | 1 | 3 | 2 | .333 | 1 | .333 | 0 | 0-0 | 0 | 0 | 73 |
| 09/01/2023 | NIU | 1-0 | * | * | 0 | 0 | 0 | 6 | .111 | 4 | .556 | 0 | 0-0 | 1 | 0 | 68 |
| 09/05/2023 | Detroit Mercy | 1-0 | * | * | 0 | 0 | 0 | 1 | .100 | 1 | .600 | 0 | 0-0 | 0 | 0 | 75 |
| 09/09/2023 | Clemson | 3-2 | * | * | 0 | 0 | 0 | 1 | .091 | 0 | .545 | 0 | 0-0 | 1 | 0 | 75 |
| Totals | | 11-3 | 5 | 5 | 1 | 2 | 4 | 11 | .091 | 6 | .545 | 0 | 0-0 | 2 | 0 | 366 |

| Games Played | Shots per game | Assists per game | Goals per game | Points per game |
|--------------|----------------|------------------|----------------|-----------------|
| 5 | 2.20 | 0.40 | 0.20 | 0.80 |

#17 ACOSTA, Mateo

| Date | Opponent | SCORE | GP GS | G | Α | PTS | SH | SH% | SOG | SOG% | GW | PK-ATT | YC | RC | MIN |
|------------|----------|-------|-------|---|---|-----|----|------|-----|------|----|--------|----|----|-----|
| 08/24/2023 | Indiana | 1-1 | * | 0 | 0 | 0 | 0 | .000 | 0 | .000 | 0 | 0-0 | 0 | 0 | 1 |
| Totals | | 1-1 | 1 0 | 0 | 0 | 0 | 0 | .000 | 0 | .000 | 0 | 0-0 | 0 | 0 | 1 |

| Games Played | Shots per game | Assists per game | Goals per game | Points per game |
|--------------|----------------|------------------|----------------|-----------------|
| 1 | 0.00 | 0.00 | 0.00 | 0.00 |

#18 RAMSEY, Josh

| Date | Opponent | SCORE | GP | GS | G | Α | PTS | SH | SH% | SOG | SOG% | GW | PK-ATT | YC | RC | MIN |
|------------|---------------|-------|----|----|---|---|-----|----|------|-----|------|----|--------|----|----|-----|
| 08/24/2023 | Indiana | 1-1 | * | * | 0 | 0 | 0 | 0 | .000 | 0 | .000 | 0 | 0-0 | 0 | 0 | 90 |
| 08/27/2023 | IUPUI | 5-0 | * | * | 0 | 1 | 1 | 0 | .000 | 0 | .000 | 0 | 0-0 | 0 | 0 | 90 |
| 09/01/2023 | NIU | 1-0 | * | * | 0 | 0 | 0 | 1 | .000 | 0 | .000 | 0 | 0-0 | 0 | 0 | 90 |
| 09/05/2023 | Detroit Mercy | 1-0 | * | * | 0 | 0 | 0 | 0 | .000 | 0 | .000 | 0 | 0-0 | 0 | 0 | 90 |
| 09/09/2023 | Clemson | 3-2 | * | * | 0 | 0 | 0 | 0 | .000 | 0 | .000 | 0 | 0-0 | 0 | 0 | 90 |
| Totals | | 11-3 | 5 | 5 | 0 | 1 | 1 | 1 | .000 | 0 | .000 | 0 | 0-0 | 0 | 0 | 450 |

| Games Played | Shots per game | Assists per game | Goals per game | Points per game |
|--------------|----------------|------------------|----------------|-----------------|
| 5 | 0.20 | 0.20 | 0.00 | 0.20 |

#20 ZIMMERMANN, Nate

| Date | Opponent | SCORE | GP GS | G | A | PTS | SH | SH% | SOG | SOG% | GW | PK-ATT | YC | RC | MIN |
|------------|---------------|-------|-------|---|---|-----|----|------|-----|------|----|--------|----|----|-----|
| 09/05/2023 | Detroit Mercy | 1-0 | * | 0 | 0 | 0 | 0 | .000 | 0 | .000 | 0 | 0-0 | 1 | 0 | 12 |
| Totals | | 1-0 | 1 0 | 0 | 0 | 0 | 0 | .000 | 0 | .000 | 0 | 0-0 | 1 | 0 | 12 |

| Games Played | Shots per game | Assists per game | Goals per game | Points per game |
|--------------|----------------|------------------|----------------|-----------------|
| 1 | 0.00 | 0.00 | 0.00 | 0.00 |

#21 ROOU, Matthew

| Date | Opponent | SCORE | GP | GS | G | A | PTS | SH | SH% | SOG | SOG% | GW | PK-ATT | YC | RC | MIN |
|------------|---------------|-------|----|----|---|---|-----|----|------|-----|------|----|--------|----|----|-----|
| 08/24/2023 | Indiana | 1-1 | * | * | 0 | 0 | 0 | 3 | .000 | 1 | .333 | 0 | 0-0 | 0 | 0 | 77 |
| 08/27/2023 | IUPUI | 5-0 | * | * | 3 | 1 | 7 | 4 | .429 | 3 | .571 | 0 | 1-1 | 0 | 0 | 63 |
| 09/01/2023 | NIU | 1-0 | * | * | 1 | 0 | 2 | 5 | .333 | 2 | .500 | 1 | 0-0 | 0 | 0 | 77 |
| 09/05/2023 | Detroit Mercy | 1-0 | * | * | 1 | 0 | 2 | 1 | .385 | 1 | .538 | 1 | 0-0 | 0 | 0 | 81 |
| 09/09/2023 | Clemson | 3-2 | * | * | 0 | 0 | 0 | 2 | .333 | 2 | .600 | 0 | 0-0 | 0 | 0 | 84 |
| Totals | | 11-3 | 5 | 5 | 5 | 1 | 11 | 15 | .333 | 9 | .600 | 2 | 1-1 | 0 | 0 | 381 |

| Games Played | Shots per game | Assists per game | Goals per game | Points per game |
|--------------|----------------|------------------|----------------|-----------------|
| 5 | 3.00 | 0.20 | 1.00 | 2.20 |



#22 SPICER, Nolan

| Date | Opponent | SCORE | GP GS | G | Α | PTS | SH | SH% | SOG | SOG% | GW | PK-ATT | YC | RC | MIN |
|------------|---------------|-------|-------|---|---|-----|----|------|-----|------|----|--------|----|----|-----|
| 08/24/2023 | Indiana | 1-1 | * | 0 | 0 | 0 | 0 | .000 | 0 | .000 | 0 | 0-0 | 0 | 0 | 9 |
| 08/27/2023 | IUPUI | 5-0 | * | 0 | 0 | 0 | 0 | .000 | 0 | .000 | 0 | 0-0 | 0 | 0 | 22 |
| 09/05/2023 | Detroit Mercy | 1-0 | * | 0 | 0 | 0 | 1 | .000 | 0 | .000 | 0 | 0-0 | 0 | 0 | 30 |
| 09/09/2023 | Clemson | 3-2 | * | 0 | 0 | 0 | 2 | .000 | 2 | .667 | 0 | 0-0 | 0 | 0 | 26 |
| Totals | | 10-3 | 4 0 | 0 | 0 | 0 | 3 | .000 | 2 | .667 | 0 | 0-0 | 0 | 0 | 85 |

| Games Played | Shots per game | Assists per game | Goals per game | Points per game |
|--------------|----------------|------------------|----------------|-----------------|
| 4 | 0.75 | 0.00 | 0.00 | 0.00 |



#23 SALVINO, Alex

| Date | Opponent | SCORE | GP | GS | G | A | PTS | SH | SH% | SOG | SOG% | GW | PK-ATT | YC | RC | MIN |
|------------|----------|-------|----|----|---|---|-----|----|------|-----|------|----|--------|----|----|-----|
| 08/27/2023 | IUPUI | 5-0 | * | | 0 | 0 | 0 | 0 | .000 | 0 | .000 | 0 | 0-0 | 0 | 0 | 5 |
| Totals | | 5-0 | 1 | 0 | 0 | 0 | 0 | 0 | .000 | 0 | .000 | 0 | 0-0 | 0 | 0 | 5 |

| Games Played | Shots per game | Assists per game | Goals per game | Points per game |
|--------------|----------------|------------------|----------------|-----------------|
| 1 | 0.00 | 0.00 | 0.00 | 0.00 |



#24 GREEN, Sebastian

| Date | Opponent | SCORE | GP | GS | G | A | PTS | SH | SH% | SOG | SOG% | GW | PK-ATT | YC | RC | MIN |
|------------|---------------|-------|----|----|---|---|-----|----|------|-----|------|----|--------|----|----|-----|
| 08/24/2023 | Indiana | 1-1 | * | | 0 | 0 | 0 | 0 | .000 | 0 | .000 | 0 | 0-0 | 0 | 0 | 38 |
| 08/27/2023 | IUPUI | 5-0 | * | | 0 | 0 | 0 | 1 | .000 | 0 | .000 | 0 | 0-0 | 0 | 0 | 38 |
| 09/01/2023 | NIU | 1-0 | * | | 0 | 0 | 0 | 0 | .000 | 0 | .000 | 0 | 0-0 | 1 | 0 | 26 |
| 09/05/2023 | Detroit Mercy | 1-0 | * | * | 0 | 0 | 0 | 2 | .000 | 0 | .000 | 0 | 0-0 | 0 | 0 | 42 |
| 09/09/2023 | Clemson | 3-2 | * | | 0 | 0 | 0 | 0 | .000 | 0 | .000 | 0 | 0-0 | 0 | 0 | 33 |
| Totals | | 11-3 | 5 | 1 | 0 | 0 | 0 | 3 | .000 | 0 | .000 | 0 | 0-0 | 1 | 0 | 175 |

| Games Played | Shots per game | Assists per game | Goals per game | Points per game |
|--------------|----------------|------------------|----------------|-----------------|
| 5 | 0.60 | 0.00 | 0.00 | 0.00 |



#27 BORSO, Wyatt

| Date | Opponent | SCORE | GP | GS | G | A | PTS | SH | SH% | SOG | SOG% | GW | PK-ATT | YC | RC | MIN |
|------------|----------|-------|----|----|---|---|-----|----|------|-----|------|----|---------------|----|----|-----|
| 08/24/2023 | Indiana | 1-1 | * | | 0 | 0 | 0 | 0 | .000 | 0 | .000 | 0 | 0-0 | 0 | 0 | 31 |
| 08/27/2023 | IUPUI | 5-0 | * | | 0 | 1 | 1 | 0 | .000 | 0 | .000 | 0 | 0-0 | 1 | 0 | 19 |
| 09/01/2023 | NIU | 1-0 | * | | 0 | 0 | 0 | 1 | .000 | 0 | .000 | 0 | 0-0 | 0 | 0 | 24 |
| Totals | | 7-1 | 3 | 0 | 0 | 1 | 1 | 1 | .000 | 0 | .000 | 0 | 0-0 | 1 | 0 | 72 |

| Games Played | Shots per game | Assists per game | Goals per game | Points per game |
|--------------|----------------|------------------|----------------|-----------------|
| 3 | 0.33 | 0.33 | 0.00 | 0.33 |



#28 LEGENDRE, Nicholas

| Date | Opponent | SCORE | GP GS | 5 G | Α | PTS | SH | SH% | SOG | SOG% | GW | PK-ATT | YC | RC | MIN |
|------------|---------------|-------|-------|-----|---|-----|----|------|-----|------|----|--------|----|----|-----|
| 08/24/2023 | Indiana | 1-1 | * | 0 | 0 | 0 | 0 | .000 | 0 | .000 | 0 | 0-0 | 0 | 0 | 1 |
| 08/27/2023 | IUPUI | 5-0 | * | 0 | 0 | 0 | 0 | .000 | 0 | .000 | 0 | 0-0 | 0 | 0 | 11 |
| 09/01/2023 | NIU | 1-0 | * | 0 | 0 | 0 | 0 | .000 | 0 | .000 | 0 | 0-0 | 0 | 0 | 1 |
| 09/05/2023 | Detroit Mercy | 1-0 | * | 0 | 0 | 0 | 0 | .000 | 0 | .000 | 0 | 0-0 | 0 | 0 | 7 |
| Totals | | 8-1 | 4 0 | 0 | 0 | 0 | 0 | .000 | 0 | .000 | 0 | 0-0 | 0 | 0 | 19 |

| Games Played | Shots per game | Assists per game | Goals per game | Points per game |
|--------------|----------------|------------------|----------------|-----------------|
| 4 | 0.00 | 0.00 | 0.00 | 0.00 |



2023 INDIVIDUAL GAME-BY-GAME

#31 DOWD, Bryan

| Date | Opponent | SCORE | GP | GS | G | A | PTS | SH | SH% | SOG | SOG% | GW | PK-ATT | YC | RC | MIN |
|------------|---------------|-------|----|----|---|---|-----|----|------|-----|------|----|--------|----|----|-----|
| 08/24/2023 | Indiana | 1-1 | * | * | 0 | 0 | 0 | 0 | .000 | 0 | .000 | 0 | 0-0 | 0 | 0 | 90 |
| 08/27/2023 | IUPUI | 5-0 | * | * | 0 | 0 | 0 | 0 | .000 | 0 | .000 | 0 | 0-0 | 0 | 0 | 90 |
| 09/01/2023 | NIU | 1-0 | * | * | 0 | 0 | 0 | 0 | .000 | 0 | .000 | 0 | 0-0 | 0 | 0 | 90 |
| 09/05/2023 | Detroit Mercy | 1-0 | * | * | 0 | 0 | 0 | 0 | .000 | 0 | .000 | 0 | 0-0 | 0 | 0 | 90 |
| 09/09/2023 | Clemson | 3-2 | * | * | 0 | 0 | 0 | 0 | .000 | 0 | .000 | 0 | 0-0 | 0 | 0 | 90 |
| Totals | | 11-3 | 5 | 5 | 0 | 0 | 0 | 0 | .000 | 0 | .000 | 0 | 0-0 | 0 | 0 | 450 |

| Games Played | Shots per game | Assists per game | Goals per game | Points per game |
|--------------|----------------|------------------|----------------|-----------------|
| 5 | 0.00 | 0.00 | 0.00 | 0.00 |

| Date | Opponent | SCORE | GP | GS | Minutes | GA | GAAVG | Saves | Save% | W | L | Т | SHO/CBO |
|------------|---------------|-------|----|----|---------|----|-------|-------|-------|---|---|---|---------|
| 08/24/2023 | Indiana | 1-1 | * | * | 90:00 | 1 | 1.00 | 4 | .800 | 0 | 0 | 1 | 0/0 |
| 08/27/2023 | IUPUI | 5-0 | * | * | 90:00 | 0 | 0.00 | 2 | 1.000 | 1 | 0 | 1 | 1/0 |
| 09/01/2023 | NIU | 1-0 | * | * | 90:00 | 0 | 0.00 | 1 | 1.000 | 2 | 0 | 1 | 1/0 |
| 09/05/2023 | Detroit Mercy | 1-0 | * | * | 90:00 | 0 | 0.00 | 1 | 1.000 | 3 | 0 | 1 | 1/0 |
| 09/09/2023 | Clemson | 3-2 | * | * | 90:00 | 2 | 2.00 | 3 | .600 | 4 | 0 | 1 | 0/0 |
| Totals | | | 5 | 5 | 450:00 | 3 | 0.60 | 11 | .786 | 4 | 0 | 1 | 3/0 |



2023 NOTRE DAME MEN'S SOCCER BROADCAST ROSTER



#0 Simone Baravelli Jr. • GK • Verona, Italy

#1 Owen Cornell

So. • GK • La Grange, IL

#7 Ethan O'Brien

GS • M • Bellevue, Washington

#13 Bryce Boneau

Jr. • M • Keller, Texas

#19 Michael Rossi

Jr. • F • Glen Ellyn, Illinois

#25 Nico Bartlett

Fr. • M • Bloomingdale, Illinois







#12 Daniel Boateng So. • M • Carpinteria, CA/Accra, Ghana



#18 Josh Ramsey Jr. • D • Plano, Texas



#24 Sebastian Green So. • M/D • Monterey, California



#**30 Liam Egan** Jr. • GK • Louisville, Kentucky



Chad Riley Head Coach



Mike Graczyk



Assistant Coach

#31 Bryan Dowd Sr. • GK • Willow Springs, Illinois



#2 Mitch Ferguson So. • D • Glen Carbon, IL



#8 Matthew Radivojsa Sr. • M • Oakville, Ontario



#14 Mo Williams GS • D • West Orange, New Jersey





#26 Jack Flanagan Fr. • F • Rancho Palos Verdes, California




Fr. • D • Longboat Key, Florida



Jeff Rowland Assistant Coach



#3 Sean McDowd Fr. • D • Lake Oswego, Oregon



#15 Paddy Burns

#21 Matthew Roou





#20 Nate Zimmermann Fr. • F • Mendham, New Jersey



#27 Wyatt Borso So. • F • Aurora, Illinois



#33 Michael Pellegrino Sr. • M • Wenonah, New Jersey

种


NDMenSoccer



#4 Jack Ross Fr. • D • Naples, Florida



#10 Matthew McLaughlin Sr. • M • Broadview Heights, Ohio



#16 KK Baffour So. • D • Southport, CT/Kumas, Ghana Jr. • D • Crumlin, Northern Ireland



#22 Nolan Spicer Fr. • M • Bay Village, Ohio



#28 Nicholas Legendre So. • F • Rio Rancho, New Mexico



#29 Cleveland Sellers IV Jr. • D • Charlotte, NC



#5 Kyle Genenbacher

Jr. • D • Farmington, Missouri



#17 Mateo Acosta Jr. • D • Skokie, Illinois



#23 Alex Salvino Sr. • F • Western Springs, Illinois









