# NOTRE DAME MEN'S SOCCER

FIGHTING IRISH MEDIA
Associate Athletics Communications Director
rhamman@nd.edu

Robby Hamman 574-808-9575 (cell)

## #6 NOTRE DAME (10-1-3, 5-0-1 ACC)

## **#3 WAKE FOREST**

GAME INFORMATION				
	Tuesday, October 17 at 8 PM ET     Spry Stadium - Winston-Salem, NC			
ΤV	ACCN	Live Stats at Fightinglrish.com		

		THE SERIES
All-Time vs. WF	ND Trails 5-7-2	Last: W, 2-0 (Nov. 10, 2021)

THE COACHES				
	Head Coach	At School (Years)	Overall (Years)	
ND	Chad Riley	61-37-14 (6th)	112-63-28 (11th)	
WF	Bobby Muuss	140-33-15 (9th)	214-89-40 (17th)	

SCH	SCHEDULE/RESULTS							
Date	ND Rank	Opponent	TV	Time/Result				
8/24		<b>#2 INDIANA</b>	ACCNX	D, 1-1				
8/27		IUPUI	ACCNX	W, 5-0				
9/1		NIU	ACCNX	W, 1-0				
9/5	<b>#20</b>	DETROIT MERCY	ACCNX	W, 1-0				
9/9	<b>#20</b>	CLEMSON \$	ACCNX	W, 3-2				
9/12	#10	MICHIGAN STATE	ACCN	L, 0-1				
9/15	#10	at UNC \$	ACCNX	D, 1-1				
9/19	#15	at #4 Akron	FL0	D, 0-0				
9/22	#15	RV VIRGINIA \$	ACCN	W, 3-1				
10/1	#15	at NC State \$	ACCNX	W, 3-1				
10/7	#11	#14 DUKE \$	ACCNX	W, 1-0				
10/10	#8	OBERLIN	ACCNX	W, 6-0				
10/13	#8	at Virginia Tech \$	ACCN	W, 1-0				
10/17	#6	at Michigan	BTN+	W, 3-0				
10/20	#6	at #3 Wake Forest \$	ACCN	8 PM				
10/27		PITT \$	ACCNX	7 PM				

All times Eastern. Home games in **BOLD CAPS** played at Alumni Stadium in South Bend, Ind.

\$ - ACC Game

	NOTRE DAME: BY THE NUMBERS
415	Minutes the Irish have gone without allowing a goal entering Friday's match, for an exact time of 415:37.
60	Points from Notre Dame soccer alum Brandon Aubrey as the kicker for the Dallas Cowboys, which is tied for fourth in the NFL. Aubrey is currently 16-for-16 on field goals and 12-for-13 on PATs. Aubrey connected on a career-long 55-yard FG in the win over the Jets.
30	Consecutive matches the Irish are unbeaten in when scoring the first goal of the match with a record of 29-0-1. The streak stretches back to the 2021 season. The last time Notre Dame lost a match after scoring first came against Michigan State in a 4-3 defeat on Sept. 14, 2021.
16	Points in the ACC table for the Irish with a record of 5-0-1, which puts them on the top of the table. The next closest team currently has 13 points. This is ND's best start in ACC play in program history.
14	Unanswered goals for the Irish entering Friday's match, which ranks third in program history for most consecutive goals scored by Notre Dame without allowing one from the opposition.
13	ND players that have scored a goal this season. Roou leads the way with nine followed by Eno Nto (6), Daniel Russo (2), Paddy Burns (2), KK Baffour (2), Bryce Boneau (1), Ethan O'Brien (1), Wyatt Lewis (1), Michael Rossi (1), Nicholas Legendre (1), Matthew McLaughlin (1), Nate Zimmermann (1) and Alex Salvino (1).
9	Goals from Matthew Roou during the 2023 season. The junior leads the Irish in goals and points (21) this season.
7	Clean sheets on the season recorded by Bryan Dowd, which ranks second in the country and leads the ACC. Dowd also has an elite save percentage, ranking third in the country (.863) and is sixth in the nation in goals against average (.538).
7	Goals allowed over 14 matches this season for an average of 0.5 goals per game. This ranks first in the ACC and fourth in the country.
1	With just one loss through 14 matches, the Irish are off to their best start in the Chad Riley era and have the fewest losses over their first 14 matches since starting 8-1-5 during the 2013 season.
1	Notre Dame men's soccer national championship, earned by way of a 2-1 win over Maryland in the final game of the 2013 NCAA College Cup in West Chester, Pennsylvania.
1	Goal allowed by the Irish on set pieces this season. On the other side, 11 of Notre Dame's 29 goals have come off set pieces during the 2023 season.



## **#3 WAKE FOREST**

## 2023 NOTRE DAME ROSTER

No.	Name	Pos.	Yr.	Ht.	Wt.	Hometown/Previous School
0	Simone Baravelli	GK	JR	6-1	180	Educandato Statale Agli Angeli
1	Owen Cornell	GK	SO	6-0	167	La Grange, IL / Lyons Township
2	Mitch Ferguson	D	SO	6-4	190	Glen Carbon, IL / Baker Web Academy
3	Sean McDowd	D	FR	6-0	165	Lake Oswego, OR / Lake Oswego
4	Jack Ross	D	FR	6-3	190	Naples, FL / Shattuck St. Mary's School
5	Kyle Genenbacher	D	JR	5-10	182	Farmington, MO / Farmington
6	Wyatt Lewis	M	SO	6-1	170	St. Charles, MO / St. Louis Priory School
7	Ethan O'Brien	М	GS	5-11	145	Bellevue, WA / Eastside Catholic / New Albany
8	Matthew Radivojsa	М	SR	5-10	150	Oakville, ON / Saint Thomas Aquinas
9	Eno Nto	F	JR	5-11	157	Derby, England / Repton School
10	Matthew McLaughlin	М	SR	6-0	160	Broadview Heights, OH / Saint Ignatius
11	Daniel Russo	F	SR	6-0	165	Jackson, NJ / Jackson Memorial
12	Daniel Boateng	М	SO	5-6	140	Carpinteria, California & Accra, Ghana / Cate School
13	Bryce Boneau	M	JR	5-10	160	Keller, TX / Keller
14	Mo Williams	D	GS	6-2	190	West Orange, NJ / West Orange
15	Paddy Burns	D	SR	6-0	175	Crumlin, Northern Ireland / St. Malachy's College
16	KK Baffour	M	SO	5-8	145	Southport, Connecticut & Kumasi, Ghana / The Taft School
17	Mateo Acosta	D	JR	6-0	165	Skokie, IL / Niles West
18	Josh Ramsey	D	JR	6-0	190	Plano, TX / Texas Connections Academy
19	Michael Rossi	F	JR	6-5	225	Glen Ellyn, IL / Glenbard West
20	Nate Zimmermann	F	FR	5-9	150	Mendham, NJ / Players Development Academy
21	Matthew Roou	F	JR	5-10	155	Germantown, WI / Laurel Springs
22	Nolan Spicer	М	FR	5-8	150	Bay Village, OH / Saint Ignatius
23	Alex Salvino	F	SR	6-3	190	Western Springs, IL / Lyons Township
24	Sebastian Green	М	SO	5-9	155	Monterey, California / Northwood School (NY)
25	Nico Bartlett	М	FR	5-5	151	Bloomingdale, IL / Lake Park
26	Jack Flanagan	F	FR	5-10	155	Rancho Palos Verdes, CA / Palos Verdes
27	Wyatt Borso	F	SO	6-1	180	Aurora, Illinois
28	Nicholas Legendre	F	SO	5-9	150	Rio Rancho, New Mexico / Cleveland
29	Cleveland Sellers IV	D	JR	6-2	170	Charlotte, NC / Northwest School of the Arts
30	Liam Egan	GK	JR	6-5	165	Louisville, KY / Bridgton Academy
31	Bryan Dowd	GK	SR	6-3	175	Willow Springs, IL / Fenwick
32	Lukas Kamrath	D	FR	6-4	200	Longboat Key, FL
33	Michael Pellegrino	М	SR	6-0	175	Wenonah, NJ / YSC Academy

HC	Chad Riley	6th	Notre Dame '04
AC	Mike Graczyk	4th	New Mexico '07
AC	Jeff Rowland	3rd	New Mexico '06

Egan	EE-gan
Genenbacher	gen-en-BOCK-er
Graczyk	GRAY-zack
Legendre	le-jen-DREE
Eno Nto	EN-oh IN-tow
Radivojsa	rad-ih-VOY-suh
Roou	rue

Notre Dame Record in

## **RISH FACTS & FIGURES**

The No. 6 Irish head travel to Winston-Salem for one of the highest anticipated matches of the regular season, as they will face No. 3 Wake Forest at 8 p.m. ET on Friday, Oct. 20. The game will air on ACCN.

• The Irish and Demon Deacons will meet on the pitch for the 15th time in program

• Notre Dame trails in the all-time series with a record of 5-7-2, however, the Irish have The last time the two sides faced each other came in the 2021 NCAA Tournament

Round of 16, as the Irish defeated the Demon Deacons by a score of 2-0 at Alumni

• Matthew Roou and Mohammed Omar each scored in the win and Bryan Dowd

Notre Dame turned in a complete performance in a 3-0 win at Michigan.
The Irish recorded their eighth clean sheet of the year and fourth straight shutout.
Eno Nto, KK Baffour and Matthew Roou each scored in the victory. • The three-goal win over Michigan marked the larges Notre Dame win in the series

Bryan Dowd has been masterful in goal this season for the Irish, making a claim as one of the top goalies in the country despite playing some of the best attacking units

• The senior ranks second in the country in shutouts (7), third in save percentage (.863)

while appearing in 55 matches over his previous

since defeating the Wolverines 3-0 during the 2013 season.

and sixth in goals against average (.538).

SETTING THE STAGE

THE WAKE FOREST SERIES

history on Friday evening.

recorded the clean sheet. LAST TIME OUT

DOWD DELIVERS

in the nation.

Stadium.



#### ATLANTIC REGION

	ACC	Overall
Wake Forest	4-1-1	11-1-3
Clemson	3-2-1	8-3-2
Syracuse	2-1-3	6-3-4
Louisville	2-3-1	9-3-2
NC State	1-5	6-8-1
Boston College	0-4-2	3-7-4

## COASTAL REGION

	ACC	Overall
Notre Dame	5-0-1	10-1-3
Virginia	3-2-1	7-3-3
Duke	3-3	8-3-1
Pitt	2-2-2	6-4-3
Virginia Tech	2-3-1	4-5-4
North Carolina	1-2-3	6-2-5

#### **ACC Preseason Coad**

**Atlantic Division** 1. Clemson (5), 58 2. Wake Forest (3), 56 3. Syracuse (4), 53 4. Louisville, 34 5. Boston College, 23 6. NC State, 22

#### **Coastal Division**

1. Pitt (5), 56 2. Duke (3), 51 3. Virginia (3), 50 4. North Carolina (1), 39 5. Notre Dame, 28 6. Virginia Tech, 22

#### ACC PRESEASON WA

Augustine Boadi, So., M, Bostor Ousmane Sylla, Sr., M, Clemson Nick Pariano, Sr., M, Duke Sander Roed, Jr., M, Louisville Sam Williams, So., M, North Car Will Buete, Jr., M, NC State Paddy Burns, Sr., D, Notre Da Filip Mirkovic, Sr., M, Pitt Giona Leibold, Jr., M, Syracuse Leo Afonso, Sr., F, Virginia Connor Jordan-Hyde, R-Sr., GK, Hosei Kijima, Sr., M, Wake Fores

6-4-3 4-5-4 6-2-5 <b>:hes Poll</b>	<ul> <li>The shot stopper has 54 career starts while appearing in 55 matches over his previous three seasons in South Bend.</li> <li>Dowd has amassed 144 career saves and has recorded 20 clean sheets over his time in South Bend.</li> <li>The senior produced his best performance of his career in the 0-0 draw at Akron, making a career-high 12 saves to keep the clean sheet intact.</li> <li>The 12 saves are the most by an ACC goalkeeper this season and the third most of any goalie at the DI level.</li> </ul>
	<ul> <li>TOP OF THE TABLE</li> <li>The Irish are off to its best start in ACC play in program history through six games, totaling 16 points with a record of 5-0-1 to lead the league.</li> <li>Notre Dame has scored 12 goals in its six matches, which are the most of any league team.</li> <li>The Irish have a +7 goal differential through six ACC matches, which is the best in the conference.</li> <li>With the win over Virginia Tech and Virginia's win over Pitt on Friday, Oct. 13, the Irish clinched a top-2 seed in the ACC Tournament and at least a share of the ACC Coastal division regular season title.</li> </ul>
<u>TCH LIST</u>	<ul> <li>ROOU'S RUN OF FORM</li> <li>Junior Matthew Roou leads the Irish attack through 14 matches this season, producing 21 points off nine goals and three assists.</li> <li>The junior ranks second in the ACC in both goals per game (.69) and points per game (1.62).</li> <li>Roou's hat trick in the win over IUPUI was the first of his career and the first of the season for the Irish.</li> <li>The junior forward finished with seven points off three goals and an assist, becoming the first Notre Dame player to record seven or more points in a match since Dave Donohue also had seven points against Marquette on Sept. 11, 2008.</li> <li>Roou currently has 20 career goals to go along with 10 career assists, totaling 50 career points for the forward.</li> </ul>
n College olina <b>me</b>	<ul> <li>STRONG STARTS</li> <li>Notre Dame has made it a habit of jumping out to an early lead this season, as the Irish have scored the opening goal in 10 of 14 matches in 2023.</li> <li>Nine of the 10 opening goals have come in the first 45 minutes of play.</li> <li>The quickest goal to start a match came from Matthew Roou in the 4th minute in the win over Clemson.</li> <li>The Fighting Irish are unbeaten when scoring the opening goal over the last 30 occurrences, posting a record of 29-0-1 spanning back to the early stages of the 2021 season.</li> </ul>
Virginia Tech t	<ul> <li>FIGHT TO THE FINISH <ul> <li>As good as the Irish have been at the beginning of matches, they have been even better in the final 45 minutes of play.</li> <li>Notre Dame has outscored its opponents by a combined score of 15-1 in second halves this season.</li> <li>The lone goal allowed came via a deflected own goal in the win over Virginia.</li> </ul> </li> <li>SET-PIECE SUCCESS <ul> <li>ND has excelled on both ends of the field on set pieces during the 2023 season.</li> <li>The lrish defense has allowed just one goal off a set piece all season while in attack 11 of the team's 29 goals have come via a set piece.</li> <li>Notre Dame has scored off three free kicks, three corners, three penalty kicks and two from throw-ins.</li> </ul> </li> <li>DOMINATING DEFENSE</li> </ul>
	• The Fighting Irish have allowed just seven goals through 14 matches during the 2023

have allowed just seven goals through 14 matches during the 2023 campaign.

• With eight shutouts over 14 matches, the Irish are eighth in the country. percentage with a mark 57.1.


Notre Dame has given up just one or no goals in 13 of 14 matches this season. • With three straight shutouts coming into Friday, Notre Dame hasn't allowed a goal over the last 415:37 of play.

@NDMenSoccer

... 10-1-3

Night Games.....

## CHAD RILEY - MCFARLAND FAMILY MEN'S HEAD SOCCER COACH



#### CHAD RILEY PROFILE

- Hire Date: Jan. 4, 2018
- Career Record: 112-63-28 (.621)
- ND Record: 61-37-14 (.607) • NCAA Tournament Appearances: 7
- (3, Notre Dame head coach, 4 Dartmouth head coach)
- Hometown: Houston, Texas
- Education: Theology
- Maritial Status: Wife Caitlin • Children: Georgina, Prescott, Bernadette

## <u>COACHING</u>

<u>EXPER</u>	<u>IENCE</u>
2004	Assistant Coach
	Oberlin College
2005	Assistant Coach
	St. John's University
2006-11	Assistant Coach
	University of Notre
	Dame
2012	Assistant Coach
	Dartmouth College
2013-2017	Head Coach
	Dartmouth College
2018-present	Head Coach
	University of Notre Dame
PLAYIN	IG
EXPER	
2000-03	University of Notre Dame
2000 00	BIG EAST Conference
	3-Time All-BIG EAST

2003 Notre Dame Captain

Year	School	Record	Postseason/Honors/Final Ranking
2004	Oberlin (assistant)	9-8-3	
Totals Oberlin A	ssistant	9-8-3 (.525)	1 season
2005	St. John's (assistant)	11-6-5	NCAA Round of 16
Totals St. John's Assista	ant	11-6-5 (.614)	1 season
2006	Notre Dame (assistant)	15-6-2	NCAA Quarterfinals #6 NSCAA
2007	Notre Dame (assistant)	14-5-5	NCAA Quarterfinals #6 NSCAA
2008	Notre Dame (assistant)	12-7-2	NCAA Second Round #16 NSCAA
2009	Notre Dame (assistant)	11-8-4	NCAA Second Round
2010	Notre Dame (assistant)	10-6-4	NCAA Second Round #21 NSCAA
2011	Notre Dame (assistant)	9-5-4	
Totals Notre Dame Assi	istant	71-37-21 (.632)	6 seasons
2012	Dartmouth (assistant)	9-7-0	
Totals Dartmouth Assis	stant	9-7-0 (.632)	1 season
2013	Dartmouth	6-7-4	
2014	Dartmouth	12-5-2	Ivy League Champion NCAA Second Round #25 NSCAA Ivy League Coach of the Year
2015	Dartmouth	12-6-1	Ivy League Champion NCAA Second Round
2016	Dartmouth	9-5-5	Ivy League Coach of the Year Ivy League Champion NCAA Second Round
2017	Dartmouth	12-3-2	Ivy League Champion NCAA Second Round #23 United Soccer Coaches Ivy League Coach of the Year
Totals Dartmouth Head	d Caach	51-26-14 (.637)	5 seasons
2018	Notre Dame	11-7-3 (.595)	NCAA Quarterfinal #8 United Soccer Coaches
2019	Notre Dame	10-8-1 (.553)	NCAA First Round
2020-21	Notre Dame	8-9-0 (.471)	
2021	Notre Dame	14-5-5 (.696)	NCAA College Cup ACC Tournament Champion
2022	Notre Dame	8-7-2 (.529)	L.
2023	Notre Dame	10-1-3 (.821)	
Totals McFarland Fami Head Soccer Coa	•	61-37-14 (.607)	6 seasons

**#3 WAKE FOREST** 

## 2023 NOTRE DAME MEN'S SOCCER

## **#3 WAKE FOREST**

## 2023 NCAA TEAM RANKINGS

Statistic	National Rank	Conference Rank	Value	National Leader	Value	Conference Leader	Value
Assists Per Game (202 ranked)	26	4	2.14	Marshall	3.30	3 Pittsburgh	2.38
Corner Kicks Per Game (202 ranked)	33	5	5.86	Syracuse	7.92	2 Syracuse	7.92
Fouls Per Game (202 ranked)	41	3	10.43	Boston College	8.07	7 Boston College	e 8.07
Goal Differential (202 ranked)	5	3	22	Marshall	33	Clemson Wake Forest	23 23
Penalty Kicks (166 ranked)	129	12	0.600	93 teams tied	1.000	9 teams tied	1.000
Points Per Game (202 ranked)	23	5	6.29	Marshall	9.67	7 Clemson	7.62
Red Cards (67 ranked)				Omaha St. John's (NY)	6	Pittsburgh	4
Save Pct (202 ranked)	2	1	0.870	Bryant	0.900	Notre Dame	0.870
Saves Per Game (202 ranked)	102	2	3.36	Saint Peter's	6.18	3 Louisville	3.71
Scoring Offense (200 ranked)	25	6	2.07	Marshall	3.17	7 Clemson	2.69
Shot Accuracy (202 ranked)	90	2	0.427	lona	0.541	I Virginia	0.429
Shots Per Game (202 ranked)	36	5	13.71	Akron	19.07	7 Duke	18.42
Shots on Goal Per Game (202 ranked)	49	5	5.86	Akron	8.29	Duke	7.25
Shutout Percentage (196 ranked)	8	1	0.571	Bryant	0.786	Notre Dame	0.571
Team Goals Against Average (202 ranked)	4	1	0.500	Bryant	0.214	1 Notre Dame	0.500
Total Assists (202 ranked)	15	3	30	Cal St. Fullerton	41	Wake Forest	33
Total Goals (199 ranked)	14	4	29	Marshall	38	3 Clemson	35
Total Points (202 ranked)	13	3	88	Marshall	116	Clemson Wake Forest	99 99
Won-Lost-Tied Percentage (202 ranked)	7	2	0.821	Marshall	1.000	Wake Forest	0.833
Yellow Cards (202 ranked)	181	12	16	USC Upstate	48	BLouisville	36

## 2023 NCAA INDIVIDUAL STAT RANKINGS

Statistic	Player	National Co Rank	onference Rank	Value	National Leader	Value	Conference Leader	Value
Assists Per Game (148 ranked)	KK Baffour	102	8	0.36	Matthew Bell, Marshall	0.82	Filip Mirkovic, Pittsburgh	0.75
Game-Winning Goals (17 ranked)	Matthew Roou	17	2	3	Lineker Rodrigues dos Santos, Memphis Dylan Sing, Western Mich. Ben Zakowski, Monmouth	5 5 5	Stephen Annor Gyamfi, Virginia	4
Goalie Minutes Played (150 ranked)	Bryan Dowd	18	3	1170:00	Wessel Speel, Hofstra	1440:00	Trace Alphin, Wake Forest	1316:41
Goals Against Average (150 ranked)	Bryan Dowd	6	2	0.538	Antreas Hadjigavriel, Bryant	0.214	Andrew Cordes, North Carolina	0.387
Goals Per Game (130 ranked)	Matthew Roou Eno Nto	25 98	2 9	0.69 0.43	Camil Azzam Ruiz, Iona	1.25	Forster Ajago, Duke	0.92
Penalty Kicks (248 ranked)	Matthew McLaughlin Matthew Roou Paddy Burns Daniel Russo	1 1 224 248	1 1 22 24	1.000 1.000 0.500 0.000		1.000	20 players tied	1.000
Points Per Game (150 ranked)	Matthew Roou Eno Nto	20 150	2 13	1.62 0.93	Camil Azzam Ruiz, Iona	2.88	Forster Ajago, Duke	1.83
Red Cards (9 ranked)					8 players tied	2	13 players tied	1
Save Pct (150 ranked)	Bryan Dowd	3	2	0.863	Antreas Hadjigavriel, Bryant Andrew Cordes, North Carolina	0.900 0.900	Andrew Cordes, North Carolina	0.900
Saves Per Game (150 ranked)	Bryan Dowd	77	2	3.38	Pedro Alves, Saint Peter's	6.18	Alex Svetanoff, Louisville	3.57
Shot Accuracy (148 ranked)	Matthew Roou Eno Nto KK Baffour	29 31 103	1 2 5	0.556 0.552 0.448		0.750	Matthew Roou, Notre Dame	0.556
Shots Per Game (144 ranked)					Camil Azzam Ruiz, Iona	5.62	Forster Ajago, Duke	4.25
Shots on Goal Per Game (136 ranked	Matthew Roou Eno Nto	96 104	4 5	1.15 1.14	Camil Azzam Ruiz, Iona	3.88	Forster Ajago, Duke	1.67
Shutouts (39 ranked)	Bryan Dowd	2	1	7	Antreas Hadjigavriel, Bryant	11	Bryan Dowd, Notre Dame	7
Total Assists (100 ranked)	KK Baffour	54	6	5	Ploutarchos Alonefti, Lipscomb Roberto Ordonez, Cal St. Fullerton		Jeorgio Kocevski, Syracuse Filip Mirkovic, Pittsburgh	9 9
Total Goals (92 ranked)	Matthew Roou Eno Nto	18 62	2 8	9	Jason Shokalook, Akron	13	Forster Ajago, Duke	11
Total Points (127 ranked)	Matthew Roou Eno Nto	19 101	2 9	21 13	Jason Shokalook, Akron	30	Forster Ajago, Duke	22
Total Saves (149 ranked)	Bryan Dowd	42	2	44	Mac Learned, Sacramento St.	78	Alex Svetanoff, Louisville	50
Yellow Cards (235 ranked)					4 players tied	7	6 players tied	5

## 2023 TEAM STATISTICS

	Data	<b>A</b>		<b>C</b>	
	Date	Opponent		Score	Att.
	08/24/2023	Indiana	Т	1-1	2092
	08/27/2023	IUPUI	W	5-0	512
	09/01/2023	NIU	W	1-0	1301
	09/05/2023	Detroit Mercy	W	1-0	204
*	09/09/2023	Clemson	W	3-2	1703
	09/12/2023	Michigan St.	L	0-1	532
*	09/15/2023	at North Carolina	Т	1-1	4298
	09/19/2023	at Akron	Т	0-0	2535
*	09/22/2023	Virginia	W	3-1	1710
*	10/01/2023	at NC State	W	3-1	1615
*	10/07/2023	Duke	W	1-0	1451
	10/10/2023	Oberlin	W	6-0	229
*	10/13/2023	at Virginia Tech	W	1-0	2115
	10/17/2023	at Michigan	W	3-0	1893

#### Team statistics

	ND	OPP
SHOT STATISTICS		
Goals-Shot attempts	29-192	7-161
Goals scored per game	2.07	0.5
Shot pct.	.151	.043
Shots on goal-Attempts	82-192	53-161
SOG pct.	.427	.329
Shots/Game	13.7	11.5
Assists	30	6
GOAL BREAKDOWN		
Total Goals	29	7
Penalty	3	0
Unassisted	-	-
Overtime	0	0
Goals scored average	2.07	0.5
CORNER KICKS	82	69
PENALTY KICKS	3-5	0-0
OFFSIDES	21	7
PENALTIES		
Fouls	146	173
Yellow cards	16	27
Red cards	0	1
ATTENDANCE		
Total	9734	12456
Dates/Avg Per Date	9/1082	5/2491
Neutral Site #/Avg	0/0	-

Rec				-						1				
A 11 /			_		erall			me		vay	Neutral			
	Games				-1-3			1-1		0-2	0-0-0			
	ference				0-1			0-0		0-1	0-0-0			
Non	-Conference			5-	1-2		4-	1-1	1-	0-1	(	0-0-0		
#	Player		GP	G	Λ	PTS	SH	CII%	SOC	SOC%	GWG	<b>PK-ATT</b>		
21	Roou, Matthew		13	9	3	21	27	.333	15	.556	3			
	Nto, Eno		14	6	1	13	29	.207	16		2	-		
	Baffour, KK		14	2	5	9	29	.069	13	.448	0			
	Burns, Paddy		14	2	1	5	5	.400	3		1			
1	Russo, Daniel		14	2	0	4	28	.071	8		1			
-	Boneau, Bryce		9	1	2	4	4	.250	1		0			
-	O'Brien, Ethan		7	1	1	3	11	.091	6		1	-		
	Rossi, Michael		6	1	1	3	6	.167	3		1			
	Legendre, Nicho	olas	7	1	1	3	1	1.000	1	1.000	0			
-	Salvino, Alex	145	2	1	1	3	1	1.000	1		0	-		
	Genenbacher, K	vle	12	0	3	3	7	.000	1	.143	0			
	Lewis, Wyatt	cy i c	12	1	0	2	7	.143	2	-	1			
20	Zimmermann, N	late	5	1	0	2	2	.500	1		0			
	McLaughlin, Mat			1	0	2	2	.500	1		0			
22	Spicer, Nolan		12	0	2	2	6	.000	4	.667	0			
-	Ferguson, Mitch		14	0	2	2	6	.000	2	.333	0			
27	Borso, Wyatt		5	0	2	2	3	.000	1		0			
	Radivojsa, Mattl	hew	14	0	1	1	5	.000	2		0			
18	Ramsey, Josh	IC W	14	0	1	1	3	.000	1		0			
	McDowd, Sean		14	0	1	1	2	.000	0		0			
1	Dowd, Bryan		10	0	1	1	2	.000	0	.000	0			
	Acosta, Mateo		13	0	1	1	0	.000	0	.000	0			
-	Green, Sebastia	n	14	0	0	1	6	.000	0		0			
			14	0	0	0	6 1							
	Williams, Maurio							.000	0	.000	0			
	Pellegrino, Mich		3	0	0	0	1	.000	0		0	-		
	Sellers IV, Cleve	eland	1	0	0	0	0	.000	0		0	1		
	Cornell, Owen		1	0	0	0	0	.000	0	.000	0			
IOT	Fotal 1		14	29	30	88	192	.151	82	.427	-	3-5		
			1/	7	6	20	-		-					
	oonents		14	7	6	20	161	.043	53	.329	-			
	oonents Goalie	GP	:	7 MIN.			161		53	.329	-			
<b>Op</b> ## 31	<b>Goalie</b> Dowd, Bryan	13	117	<b>MIN.</b> 0:00	<b>GA</b> 7	GA.	<b>161</b> AVG 9	.043 SAVES 44	<b>53</b> <b>PC</b> .86	<b>.329</b> <b>T W-L</b> 3 9-1	- <b>T S</b> -3	0-0 HO/CBO 7/0		
<b>Op</b> ## 31	<b>Goalie</b> Dowd, Bryan Cornell, Owen	-	117 9	<b>MIN.</b> 0:00 0:00	<b>GA</b> 7 0	GA (	<b>161 AVG 9 161 1</b>	.043 5AVES 44 1	<b>53</b> <b>PC</b> .86 1.00	.329 CT W-L 3 9-1 0 1-0	- <b>T S</b> -3 -0	0-0 6HO/CBO 7/0 1/0		
<b>Op</b> ## 31 1 TM	Goalie Dowd, Bryan Cornell, Owen TEAM	13 1 -	117 9 0	<b>MIN.</b> 0:00 0:00 0:00	<b>GA</b> 7 0 0	<b>GA</b> ( ( (	<b>161 AVG 9 0.54 0.00 0.00</b>	.043 5AVES 44 1 2	<b>53</b> <b>PC</b> .86 1.00 1.00	.329 T W-L 3 9-1 0 1-0 0 0-0	- <b>T S</b> -3 -0 -0	0-0 5HO/CBO 7/0 1/0 0/0		
<b>Opp</b> ## 31 1 TM <b>Tot</b>	Goalie Dowd, Bryan Cornell, Owen TEAM al	13 1 - <b>14</b>	117 9 0 <b>1260</b>	MIN. 0:00 0:00 0:00 0:00	<b>GA</b> 7 0 0 <b>7</b>	GA/ ( ( ( 0	<b>161 AVG 5 5 5 5 5 5 5 5 6 5 5 5 5 5 5 5 5 5 5</b>	.043 5AVES 44 1 2 47	<b>53</b> <b>PC</b> .86 1.00 1.00 <b>.87</b>	.329 T W-L 3 9-1 0 1-0 0 0-0 0 10-1	- <b>T S</b> -3 -0 -0 L- <b>3</b>	0-0 6HO/CBO 7/0 1/0 0/0 8		
<b>Opp</b> ## 31 1 TM <b>Tot</b>	Goalie Dowd, Bryan Cornell, Owen TEAM	13 1 -	117 9 0	MIN. 0:00 0:00 0:00 0:00	<b>GA</b> 7 0 0 <b>7</b>	GA/ ( ( ( 0	<b>161 AVG 9 0.54 0.00 0.00</b>	.043 5AVES 44 1 2	<b>53</b> <b>PC</b> .86 1.00 1.00	.329 T W-L 3 9-1 0 1-0 0 0-0 0 10-1	- <b>T S</b> -3 -0 -0 L- <b>3</b>	0-0 5HO/CBO 7/0 1/0 0/0		
Орр ## 31 1 ТМ Тот Орр	Goalie Dowd, Bryan Cornell, Owen TEAM al Donents	13 1 - <b>14</b>	117 9 0 <b>1260</b>	MIN. 0:00 0:00 0:00 0:00	<b>GA</b> 7 0 0 <b>7</b>	GA/ ( ( ( 0	<b>161 AVG 5 5 5 5 5 5 5 5 6 5 5 5 5 5 5 5 5 5 5</b>	.043 5AVES 44 1 2 47	<b>53</b> <b>PC</b> .86 1.00 1.00 <b>.87</b>	.329 T W-L 3 9-1 0 1-0 0 0-0 0 10-1	- <b>T S</b> -3 -0 -0 L- <b>3</b>	0-0 6HO/CBO 7/0 1/0 0/0 8		
Орр ## 31 1 ТМ Тот Орр	Goalie Dowd, Bryan Cornell, Owen TEAM al conents Is by Periods	13 1 - <b>14</b>	117 9 0 <b>1260</b>	MIN. 0:00 0:00 0:00 0:00	GA 7 0 0 7 29	GA/ ( ( ( 0 2	<b>161 AVG 5 5 5 5 5 5 5 5 5 5</b>	.043 5AVES 44 1 2 47 53	<b>53</b> <b>PC</b> .86 1.00 1.00 <b>.87</b>	.329 T W-L 3 9-1 0 1-0 0 0-0 0 10-1	T S -3 -0 -0 L-3 D-3	0-0 5HO/CBO 7/0 1/0 0/0 8 2		
Opp ## 31 1 TM Tot Opp	Goalie Dowd, Bryan Cornell, Owen TEAM al conents Is by Periods	13 1 - <b>14</b>	117 9 0 <b>1260</b>	MIN. 0:00 0:00 0:00 0:00	<b>GA</b> 7 0 0 <b>7</b>	GA/ ( ( ( 0 2	<b>161 AVG 5 5 5 5 5 5 5 5 6 5 5 5 5 5 5 5 5 5 5</b>	.043 5AVES 44 1 2 47 53	53 PC .86 1.00 1.00 .87 .64	.329 T W-L 3 9-1 0 1-0 0 0-0 0 10-1 6 1-10	T S 3 0 0 L-3 D-3	0-0 6HO/CBO 7/0 1/0 0/0 8		
<b>Op</b> ## 31 1 TM <b>Tot</b> <b>Op</b> <b>Goa</b> <b>Tea</b> ND	Goalie Dowd, Bryan Cornell, Owen TEAM al conents Is by Periods	13 1 - <b>14</b>	117 9 0 <b>1260</b>	MIN. 0:00 0:00 0:00 0:00	GA 7 0 7 29 1st	GA/ ( ( ( ( ( ( ( ) ( ) ( ) ( ) ( ) ( ) (	161 AVG 0.54 0.00 0.00 0.50 2.07 2nc	.043 5AVES 44 1 2 47 53	53 PC .86 1.00 1.00 .87 .64	.329 T W-L 3 9-1 0 1-0 0 0-0 0 10-1 6 1-10 OT2	T S -3 -0 -0 L-3 D-3	0-0 5HO/CBO 7/0 1/0 0/0 8 2 7 TOTAL		
<b>Op</b> ## 31 1 TM <b>Tot</b> <b>Op</b> <b>Goa</b> <b>Tea</b> ND	Goalie Dowd, Bryan Cornell, Owen TEAM al conents Is by Periods m	13 1 - <b>14</b>	117 9 0 <b>1260</b>	MIN. 0:00 0:00 0:00 0:00	GA 7 0 7 29 1st	GA/ ( ( ( ( 2	<b>161 AVG 5 0.54 0.00 0.00 0.50 0.50 0.07 2nc</b> 15	.043 5AVES 44 1 2 47 53	<b>53</b> <b>PC</b> .86 1.00 1.00 <b>.87</b> .64	.329 T W-L 3 9-1 0 1-0 0 0-0 0 10-1 6 1-10 0 0 0 0 0 0 0 0 0 0 0 0 0	T S -3 -0 -0 L-3 D-3	0-0 HO/CBO 7/0 1/0 0/0 8 2 TOTAL 29		
Opp ## 31 1 TM Tot Opp Goal Tea ND Opp Shot	Goalie Dowd, Bryan Cornell, Owen TEAM al conents by Periods m conents ts by Periods	13 1 - <b>14</b>	117 9 0 <b>1260</b>	MIN. 0:00 0:00 0:00 0:00	<b>GA</b> 7 0 <b>0</b> <b>7</b> <b>29</b> <b>1st</b> 14	GA/ (( (( 00 2	161 AVG 9 0.54 0.00 0.00 0.50 2.07 2nc 15 1	.043 5AVES 44 1 2 47 53	<b>53</b> <b>PC</b> .86 1.00 1.00 <b>.87</b> .64 <b>DT1</b> 0 0	.329 T W-L 3 9-1 0 1-0 0 0-0 0 10-1 6 1-10 0 0 0 0 0 0 0 0 0 0 0 0 0	T S -3 -0 -0 L-3 D-3	0-0 5HO/CBO 7/0 1/0 0/0 8 2 TOTAL 29 7		
Opp ## 31 1 TM Tot Opp Goal Tea ND Opp Shot	Goalie Dowd, Bryan Cornell, Owen TEAM al conents by Periods m conents ts by Periods	13 1 - <b>14</b>	117 9 0 <b>1260</b>	MIN. 0:00 0:00 0:00 0:00	<b>GA</b> 7 0 7 <b>29</b> <b>1st</b> 14 6	GA/ (( (( 00 2	161 AVG 9 0.54 0.00 0.00 0.50 2.07 15 1 2nc 2nc	.043 5AVES 44 1 2 47 53	<b>53</b> <b>PC</b> .86 1.00 1.00 <b>.87</b> .64	.329 T W-L 3 9-1 0 1-0 0 0-0 0 10-1 6 1-10 0 0 0 0 0 0 0 0 0 0 0 0 0	T S -3 -0 -0 L-3 D-3	0-0 5HO/CBO 7/0 1/0 0/0 8 2 TOTAL 29 7 TOTAL		
<b>Opp</b> <b>##</b> 31 1 TM <b>Tot</b> <b>Opp</b> <b>Goal</b> <b>Tea</b> ND Opp <b>Shot</b> <b>Tea</b> ND	Goalie Dowd, Bryan Cornell, Owen TEAM al bonents by Periods m bonents ts by Periods m	13 1 - <b>14</b>	117 9 0 <b>1260</b>	MIN. 0:00 0:00 0:00 0:00	<b>GA</b> 7 0 <b>7</b> <b>29</b> <b>1st</b> 14 6 <b>1st</b> 91	GA/ (( (( 00 2	161 AVG (	.043 5AVES 44 1 2 47 53	53 PC .86 1.00 1.00 .87 .64 DT1 0 0 0	.329 T W-L 3 9-1 0 1-0 0 0-0 0 10-3 6 1-10 0 0 0 0 0 0 0 0 0 0 0 0 0	T S -3 -0 -0 L-3 D-3	0-0 HO/CBO 7/0 1/0 0/0 8 2 TOTAL 29 7 TOTAL 192		
Opp           ##           31           1           TM           Tot           Opp           Goal           Tea           ND           Opp           Shot           Teaa           ND           Opp	Goalie Dowd, Bryan Cornell, Owen TEAM al conents by Periods m conents ts by Periods	13 1 - <b>14</b>	117 9 0 <b>1260</b>	MIN. 0:00 0:00 0:00 0:00	<b>GA</b> 7 0 7 <b>29</b> <b>1st</b> 14 6	GA/ (( (( 00 2	161 AVG 9 0.54 0.00 0.00 0.50 2.07 15 1 2nc 2nc	.043 5AVES 44 1 2 47 53	53 PC .86 1.000 1.000 .87 .64 DT1 0 0 0	.329 T W-L 3 9-1 0 1-0 0 0-0 0 10-3 6 1-10 0 0 0 0 0 0 0 0 0 0 0 0 0	T S -3 -0 -0 L-3 D-3	0-0 5HO/CBO 7/0 1/0 0/0 8 2 TOTAL 29 7 TOTAL		
Opp ## 31 1 TM Tot Opp Goal Tea ND Opp Shot Tea ND Opp	Goalie Dowd, Bryan Cornell, Owen TEAM al conents Is by Periods m conents ts by Periods m	13 1 - <b>14</b>	117 9 0 <b>1260</b>	MIN. 0:00 0:00 0:00 0:00	<b>GA</b> 7 0 <b>7</b> <b>29</b> <b>1st</b> 14 6 <b>1st</b> 91	GA/ (( (( 00 2	161 AVG (	.043 5AVES 44 1 2 47 53	53 PC .86 1.00 1.00 .87 .64 DT1 0 0 0	.329 T W-L 3 9-1 0 1-0 0 0-0 0 10-3 6 1-10 0 0 0 0 0 0 0 0 0 0 0 0 0	T S -3 -0 -0 L-3 D-3	0-0 HO/CBO 7/0 1/0 0/0 8 2 TOTAL 29 7 TOTAL 192		
Opp ## 31 1 TM Tot Opp Goal Tea ND Opp Shot Opp Shot	Goalie Dowd, Bryan Cornell, Owen TEAM al connents by Periods m connents ts by Periods m connents cs by Periods m connents cs by Periods cs by Per	13 1 - <b>14</b>	117 9 0 <b>1260</b>	MIN. 0:00 0:00 0:00 0:00	<b>GA</b> 7 0 <b>7</b> <b>29</b> <b>1st</b> 14 6 <b>1st</b> 91 82		161           AVG           0.54           0.00           0.00           0.00           0.50           2.07           2ncc           15           1           2nc           101           79	.043 5AVES 44 1 2 47 53 4 1 0	53 PC .86 1.00 1.00 .87 .64 DT1 0 0 0	.329 T W-L 3 9-1 0 1-0 0 0-0 0 10-3 6 1-10 0 0 0 0 0 0 0 0 0 0 0 0 0	-T S -3 -0 -0 -0 -0 -0 -0 -0 -0 -0 -0 -0 -0 -0	0-0 HO/CBO 7/0 1/0 0/0 8 2 TOTAL 29 7 TOTAL 192 161		
Opp ## 31 1 TM Tot Opp Goa Tea ND Opp Shot Opp Shot Tea	Goalie Dowd, Bryan Cornell, Owen TEAM al connents by Periods m connents ts by Periods m connents cs by Periods m connents cs by Periods cs by Per	13 1 - <b>14</b>	117 9 0 <b>1260</b>	MIN. 0:00 0:00 0:00 0:00	GA 7 0 7 29 1st 14 6 91 82 1st		161           AVG           0.54           0.00           0.00           0.00           0.50           2000           150           2000           101           79           2000           2000	.043 5AVES 44 1 2 47 53 4 1 0	53 PC .86 1.00 1.00 .87 .64 DT1 0 0 0	.329 T W-L 3 9-1 0 1-0 0 0-0 0 10-3 6 1-10 0 0 0 0 0 0 0 0 0 0 0 0 0	-T S -3 -0 -0 -0 -0 -0 -0 -0 -0 -0 -0 -0 -0 -0	0-0 HO/CBO 7/0 1/0 0/0 8 2 TOTAL 29 7 TOTAL 192 161 TOTAL		
Opp ## 31 1 TM Tot Opp Goa Tea ND Opp Shot Opp Shot Tea ND	Goalie Dowd, Bryan Cornell, Owen TEAM al connents by Periods m connents ts by Periods m connents es by Periods m connents es by Periods m	13 1 - <b>14</b>	117 9 0 <b>1260</b>	MIN. 0:00 0:00 0:00 0:00	GA 7 0 7 29 1st 14 6 91 82 91 82 1st 24		161           AVG           0.54           0.00 </td <td>.043 5AVES 44 1 2 47 53 4 4 0</td> <td>53 PC .86 1.00 1.00 .87 .64 .64 .01 .00 .01 .01 .01 .01 .01 .01</td> <td>.329 T W-L 3 9-1 0 1-0 0 0-0 0 10-3 6 1-10 0 0 0 0 0 0 0 0 0 0 0 0 0</td> <td>T \$ -3 -0 -0 -0 -0 -0 -0 -0 -0 -0 -0 -0 -0 -0</td> <td>0-0 HO/CBO 7/0 1/0 0/0 8 2 TOTAL 29 7 TOTAL 192 161 192 161 47</td>	.043 5AVES 44 1 2 47 53 4 4 0	53 PC .86 1.00 1.00 .87 .64 .64 .01 .00 .01 .01 .01 .01 .01 .01	.329 T W-L 3 9-1 0 1-0 0 0-0 0 10-3 6 1-10 0 0 0 0 0 0 0 0 0 0 0 0 0	T \$ -3 -0 -0 -0 -0 -0 -0 -0 -0 -0 -0 -0 -0 -0	0-0 HO/CBO 7/0 1/0 0/0 8 2 TOTAL 29 7 TOTAL 192 161 192 161 47		
Opp ## 31 1 TM Tot Opp Goa Tea ND Opp Shot Opp Shot Tea ND	Goalie Dowd, Bryan Cornell, Owen TEAM al connents by Periods m connents ts by Periods m connents cs by Periods m connents cs by Periods cs by Per	13 1 - <b>14</b>	117 9 0 <b>1260</b>	MIN. 0:00 0:00 0:00 0:00	GA 7 0 7 29 1st 14 6 91 82 1st		161           AVG           0.54           0.00           0.00           0.00           0.50           2000           150           2000           101           79           2000           2000	.043 5AVES 44 1 2 47 53 4 4 0	53 PC .86 1.00 1.00 .87 .64 DT1 0 0 0	.329 T W-L 3 9-1 0 1-0 0 0-0 0 10-3 6 1-10 0 0 0 0 0 0 0 0 0 0 0 0 0	T \$ -3 -0 -0 -0 -0 -0 -0 -0 -0 -0 -0 -0 -0 -0	0-0 HO/CBO 7/0 1/0 0/0 8 2 TOTAL 29 7 TOTAL 192 161 TOTAL		
Opp ## 31 TM Tot Opp Goal Tea ND Opp Shot Opp Shot Opp Shot Opp Shot Opp Opp Shot Opp Opp Opp Opp Opp Opp Opp Opp Opp Op	Goalie Dowd, Bryan Cornell, Owen TEAM al connents by Periods m connents by Periods by Pe	13 1 14 14	117 9 0 <b>1260</b>	MIN. 0:00 0:00 0:00 0:00	GA 7 0 7 29 1st 14 6 91 82 91 82 1st 24		161           AVG           0.54           0.00 </td <td>.043 5AVES 44 1 2 47 53 4 4 0</td> <td>53 PC .86 1.00 1.00 .87 .64 .64 .01 .00 .01 .01 .01 .01 .01 .01</td> <td>.329 T W-L 3 9-1 0 1-0 0 0-0 0 10-3 6 1-10 0 0 0 0 0 0 0 0 0 0 0 0 0</td> <td>T \$ -3 -0 -0 -0 -0 -0 -0 -0 -0 -0 -0 -0 -0 -0</td> <td>0-0 HO/CBO 7/0 1/0 0/0 8 2 TOTAL 29 7 TOTAL 192 161 192 161 47</td>	.043 5AVES 44 1 2 47 53 4 4 0	53 PC .86 1.00 1.00 .87 .64 .64 .01 .00 .01 .01 .01 .01 .01 .01	.329 T W-L 3 9-1 0 1-0 0 0-0 0 10-3 6 1-10 0 0 0 0 0 0 0 0 0 0 0 0 0	T \$ -3 -0 -0 -0 -0 -0 -0 -0 -0 -0 -0 -0 -0 -0	0-0 HO/CBO 7/0 1/0 0/0 8 2 TOTAL 29 7 TOTAL 192 161 192 161 47		
<pre>     Opp     ##     31     1     TM     Tot     Opp     Goal     Tea     ND     Opp     Shot     Tea     ND     Opp     Shot     Tea     ND     Opp     Corr </pre>	Goalie Dowd, Bryan Cornell, Owen TEAM al connents by Periods m connents by Periods by Pe	13 1 14 14	117 9 0 <b>1260</b>	MIN. 0:00 0:00 0:00 0:00	<b>GA</b> 7 0 0 7 <b>29</b> <b>1st</b> 14 6 <b>1st</b> 91 82 <b>1st</b> 24 26		161           AVG           0.54           0.00 </td <td>.043 5AVES 44 1 2 47 53 4 4 0</td> <td>53 PC .86 1.00 1.00 .87 .64 DT1 0 0 0 0 0 0 0 0</td> <td>.329 T W-L 3 9-1 0 1-0 0 0-0 0 10-1 6 1-10 0 0 0 0 0 0 0 0 0 0 0 0 0</td> <td>T S -3 -0 -0 -0 -0 -0 -0 -0 -0 -0 -0 -0 -0 -0</td> <td>0-0 HO/CBO 7/0 1/0 0/0 8 2 TOTAL 29 7 TOTAL 29 7 TOTAL 192 161 47 53</td>	.043 5AVES 44 1 2 47 53 4 4 0	53 PC .86 1.00 1.00 .87 .64 DT1 0 0 0 0 0 0 0 0	.329 T W-L 3 9-1 0 1-0 0 0-0 0 10-1 6 1-10 0 0 0 0 0 0 0 0 0 0 0 0 0	T S -3 -0 -0 -0 -0 -0 -0 -0 -0 -0 -0 -0 -0 -0	0-0 HO/CBO 7/0 1/0 0/0 8 2 TOTAL 29 7 TOTAL 29 7 TOTAL 192 161 47 53		
<pre>Opp ## 31 TM Tot Opp Goal Tea ND Opp Shot Tea ND Opp Shot Tea ND Opp Corr Tea</pre>	Goalie Dowd, Bryan Cornell, Owen TEAM al connents by Periods m connents by Periods by Pe	13 1 14 14	117 9 0 <b>1260</b>	MIN. 0:00 0:00 0:00 0:00	GA 7 0 0 7 29 1st 14 6 91 82 91 82 1st 24 26		161           AVG           0.54           0.00 </td <td>.043 5AVES 44 1 2 47 53 4 4 0</td> <td>53 PC .86 1.00 1.00 .87 .64 DT1 0 0 0 .0 .0 .0 .0 .0 .0 .0</td> <td>.329 T W-L 3 9-1 0 1-0 0 0-0 0 10-1 6 1-10 0 0 0 0 0 0 0 0 0 0 0 0 0</td> <td>T S -3 -0 -0 -0 -0 -0 -0 -0 -0 -0 -0 -0 -0 -0</td> <td>0-0 HO/CBO 7/0 1/0 0/0 8 2 TOTAL 29 7 TOTAL 192 161 192 161 47 53 TOTAL</td>	.043 5AVES 44 1 2 47 53 4 4 0	53 PC .86 1.00 1.00 .87 .64 DT1 0 0 0 .0 .0 .0 .0 .0 .0 .0	.329 T W-L 3 9-1 0 1-0 0 0-0 0 10-1 6 1-10 0 0 0 0 0 0 0 0 0 0 0 0 0	T S -3 -0 -0 -0 -0 -0 -0 -0 -0 -0 -0 -0 -0 -0	0-0 HO/CBO 7/0 1/0 0/0 8 2 TOTAL 29 7 TOTAL 192 161 192 161 47 53 TOTAL		
Opp ## 31 1 TM Tot Opp Goal Tea ND Opp Shot Tea ND Opp Savo Tea ND Opp Corr Tea ND	Goalie Dowd, Bryan Cornell, Owen TEAM al connents by Periods m con	13 1 14 14	117 9 0 <b>1260</b>	MIN. 0:00 0:00 0:00 0:00	<b>GA</b> 7 0 <b>0</b> 7 29 <b>1st</b> 4 6 <b>1st</b> 29 <b>1st</b> 24 26 <b>1st</b> 30		161           AVG           0.54           0.00 </td <td>.043 5AVES 44 1 2 47 53 4 4 0 4 0</td> <td>53 PC .86 1.00 1.00 .87 .64 DT1 0 0 .0 .0 .0 .0 .0 .0 .0 .0</td> <td>.329 T W-L 3 9-1 0 1-0 0 0-0 0 10-1 6 1-10 0 0 0 0 0 0 0 0 0 0 0 0 0</td> <td>T S 3 -0 0 -0 3 -3 3 -3 3 -3 </td> <td>0-0 HO/CBO 7/0 1/0 0/0 8 2 TOTAL 29 7 TOTAL 29 7 TOTAL 192 161 47 53 TOTAL 47 53</td>	.043 5AVES 44 1 2 47 53 4 4 0 4 0	53 PC .86 1.00 1.00 .87 .64 DT1 0 0 .0 .0 .0 .0 .0 .0 .0 .0	.329 T W-L 3 9-1 0 1-0 0 0-0 0 10-1 6 1-10 0 0 0 0 0 0 0 0 0 0 0 0 0	T S 3 -0 0 -0 3 -3 3 -3 3 -3 	0-0 HO/CBO 7/0 1/0 0/0 8 2 TOTAL 29 7 TOTAL 29 7 TOTAL 192 161 47 53 TOTAL 47 53		
Opp ## 31 1 TM Tot Opp Goal Tea ND Opp Shot Tea ND Opp Savo Tea ND Opp Corr Tea ND	Goalie Dowd, Bryan Cornell, Owen TEAM al connents by Periods m connents by Periods by Pe	13 1 14 14	117 9 0 <b>1260</b>	MIN. 0:00 0:00 0:00 0:00	GA 7 0 0 7 29 1st 14 6 91 82 91 82 1st 24 26		161           AVG           0.54           0.00 </td <td>.043 5AVES 44 1 2 47 53 4 4 0 4 0</td> <td>53 PC .86 1.00 1.00 .87 .64 DT1 0 0 0 .0 .0 .0 .0 .0 .0 .0</td> <td>.329 T W-L 3 9-1 0 1-0 0 0-0 0 10-1 6 1-10 0 0 0 0 0 0 0 0 0 0 0 0 0</td> <td>T S 3 -0 0 -0 3 -3 3 -3 3 -3 </td> <td>0-0 HO/CBO 7/0 1/0 0/0 8 2 TOTAL 29 7 TOTAL 192 161 192 161 47</td>	.043 5AVES 44 1 2 47 53 4 4 0 4 0	53 PC .86 1.00 1.00 .87 .64 DT1 0 0 0 .0 .0 .0 .0 .0 .0 .0	.329 T W-L 3 9-1 0 1-0 0 0-0 0 10-1 6 1-10 0 0 0 0 0 0 0 0 0 0 0 0 0	T S 3 -0 0 -0 3 -3 3 -3 3 -3 	0-0 HO/CBO 7/0 1/0 0/0 8 2 TOTAL 29 7 TOTAL 192 161 192 161 47		
Opp ## 31 1 TM Tot Opp Goal ND Opp Shot Tea ND Opp Shot Tea ND Opp Corr Tea ND Opp	Goalie Dowd, Bryan Cornell, Owen TEAM al connents by Periods m con	13 1 14 14	117 9 0 <b>1260</b>	MIN. 0:00 0:00 0:00 0:00	<b>GA</b> 7 0 <b>0</b> 7 29 <b>1st</b> 4 6 <b>1st</b> 29 <b>1st</b> 24 26 <b>1st</b> 30		161           AVG           0.54           0.00 </td <td>.043 5AVES 44 1 2 47 53 4 4 0 4 0</td> <td>53 PC .86 1.00 1.00 .87 .64 DT1 0 0 .0 .0 .0 .0 .0 .0 .0 .0</td> <td>.329 T W-L 3 9-1 0 1-0 0 0-0 0 10-1 6 1-10 0 0 0 0 0 0 0 0 0 0 0 0 0</td> <td>T S 3 -0 0 -0 3 -3 3 -3 3 -3 </td> <td>0-0 HO/CBO 7/0 1/0 0/0 8 2 TOTAL 29 7 TOTAL 29 7 TOTAL 192 161 47 53 TOTAL 47 53</td>	.043 5AVES 44 1 2 47 53 4 4 0 4 0	53 PC .86 1.00 1.00 .87 .64 DT1 0 0 .0 .0 .0 .0 .0 .0 .0 .0	.329 T W-L 3 9-1 0 1-0 0 0-0 0 10-1 6 1-10 0 0 0 0 0 0 0 0 0 0 0 0 0	T S 3 -0 0 -0 3 -3 3 -3 3 -3 	0-0 HO/CBO 7/0 1/0 0/0 8 2 TOTAL 29 7 TOTAL 29 7 TOTAL 192 161 47 53 TOTAL 47 53		
Opp ## 31 1 TM Tot Opp Goal ND Opp Shot Tea ND Opp Shot Tea ND Opp Corr Tea ND Opp	Goalie Dowd, Bryan Cornell, Owen TEAM al connents by Periods m connents by Periods m connents	13 1 14 14	117 9 0 <b>1260</b>	MIN. 0:00 0:00 0:00 0:00	<b>GA</b> 7 0 <b>0</b> 7 29 <b>1st</b> 4 6 <b>1st</b> 29 <b>1st</b> 24 26 <b>1st</b> 30		161           AVG           0.54           0.00 </td <td>.043 5AVES 44 1 2 47 53 4 6 0</td> <td>53 PC .86 1.00 1.00 .87 .64 DT1 0 0 .0 .0 .0 .0 .0 .0 .0 .0</td> <td>.329 T W-L 3 9-1 0 1-0 0 0-0 0 10-1 6 1-10 0 0 0 0 0 0 0 0 0 0 0 0 0</td> <td>T S 3 -0 0 -0 3 -3 3 -3 3 -3 </td> <td>0-0 HO/CBO 7/0 1/0 0/0 8 2 TOTAL 29 7 TOTAL 29 7 TOTAL 192 161 47 53 TOTAL 47 53</td>	.043 5AVES 44 1 2 47 53 4 6 0	53 PC .86 1.00 1.00 .87 .64 DT1 0 0 .0 .0 .0 .0 .0 .0 .0 .0	.329 T W-L 3 9-1 0 1-0 0 0-0 0 10-1 6 1-10 0 0 0 0 0 0 0 0 0 0 0 0 0	T S 3 -0 0 -0 3 -3 3 -3 3 -3 	0-0 HO/CBO 7/0 1/0 0/0 8 2 TOTAL 29 7 TOTAL 29 7 TOTAL 192 161 47 53 TOTAL 47 53		
Opp ## 31 1 TM Tot Opp Goal ND Opp Shot Tea ND Opp Shot Tea ND Opp Corr Tea ND Opp Foul	Goalie Dowd, Bryan Cornell, Owen TEAM al connents by Periods m connents by Periods m connents	13 1 14 14	117 9 0 <b>1260</b>	MIN. 0:00 0:00 0:00 0:00	GA 7 0 0 7 29 1st 14 6 91 82 91 82 24 26 30 37		161           AVG           0.54           0.55           0.00 </td <td>.043 5AVES 44 1 2 47 53 4 6 0</td> <td>53 PC .86 1.00 1.00 .87 .64 DT1 0 0 .0 .0 .0 .0 .0 .0 .0 .0</td> <td>.329 T W-L 3 9-1 0 1-0 0 0-0 0 10-3 6 1-10 0 0 0 0 0 0 0 0 0 0 0 0 0</td> <td>T S 3 -0 -0 -0 -0 -0 -0 -0 -0 -0 -0 -0 -0 -0</td> <td>0-0 HO/CBO 7/0 1/0 0/0 8 2 TOTAL 29 7 TOTAL 192 161 192 161 47 53 TOTAL 47 53 47 53</td>	.043 5AVES 44 1 2 47 53 4 6 0	53 PC .86 1.00 1.00 .87 .64 DT1 0 0 .0 .0 .0 .0 .0 .0 .0 .0	.329 T W-L 3 9-1 0 1-0 0 0-0 0 10-3 6 1-10 0 0 0 0 0 0 0 0 0 0 0 0 0	T S 3 -0 -0 -0 -0 -0 -0 -0 -0 -0 -0 -0 -0 -0	0-0 HO/CBO 7/0 1/0 0/0 8 2 TOTAL 29 7 TOTAL 192 161 192 161 47 53 TOTAL 47 53 47 53		
Opp ### 31 1 TM Tot Opp Goal ND Opp Shot Tea ND Opp Shot Tea ND Opp Corr Tea ND Opp Foul Tea ND	Goalie Dowd, Bryan Cornell, Owen TEAM al connents by Periods m connents by Periods m connents	13 1 14 14	117 9 0 <b>1260</b>	MIN. 0:00 0:00 0:00 0:00	GA 7 0 0 7 29 1st 14 6 91 82 91 82 24 26 1st 30 37 37 1st		161           AVG           0.54           0.55           0.00 </td <td>.043 5AVES 44 1 2 47 53 4 6 0</td> <td>53 PC .86 1.00 1.00 .87 .64 DT1 0 0 .0 .0 .0 .0 .0 .0 .0 .0</td> <td>.329 T W-L 3 9-1 0 1-0 0 0-0 0 10-3 6 1-10 0 0 0 0 0 0 0 0 0 0 0 0 0 0 0 0</td> <td>T S 3 -0 -0 -0 -0 -0 -0 -0 -0 -0 -0 -0 -0 -0</td> <td>0-0 HO/CBO 7/0 1/0 0/0 8 2 TOTAL 29 7 TOTAL 192 161 192 161 192 161 192 161 82 69 TOTAL 82 69</td>	.043 5AVES 44 1 2 47 53 4 6 0	53 PC .86 1.00 1.00 .87 .64 DT1 0 0 .0 .0 .0 .0 .0 .0 .0 .0	.329 T W-L 3 9-1 0 1-0 0 0-0 0 10-3 6 1-10 0 0 0 0 0 0 0 0 0 0 0 0 0 0 0 0	T S 3 -0 -0 -0 -0 -0 -0 -0 -0 -0 -0 -0 -0 -0	0-0 HO/CBO 7/0 1/0 0/0 8 2 TOTAL 29 7 TOTAL 192 161 192 161 192 161 192 161 82 69 TOTAL 82 69		



S

C F

F F

## 2023 INDIVIDUAL SEASON STATISTICS



2023-24 Notre Dame Men's Soccer Individual Statistics All games

Page 1/2 as of Oct 18, 2023

Gan	ne Records																		
	Overall			eren	ce				Home				Away	•			Neut		
	10 - 1 - 3		5 -	0 - 1				1	- 1 - 1				3 - 0 -	2			0 - 0	- 0	
Теа	m Box Score																		
No.	Player	GP-GS	MIN	G	A	PTS	SH	SH%	SOG	SOG%	YC F	۲C	GWG	PK-ATT	FG	ОТ	HAT	GTG	FOUL
21	Roou, Matthew	13-13	936	9	3	21	27	.333	15	.556	0	0	3	1-1	4	0	1	0	7
9	Nto, Eno	14-11	729	6	1	13	29	.207	16	.552	0	0	2	0-0	3	0	0	0	16
16	Baffour, KK	14-12	939	2	5	9	29	.069	13	.448	2	0	0	0-0	0	0	0	0	14
15	Burns, Paddy	14-12	1023	2	1	5	5	.400	3	.600	1	0	1	1-2	1	0	0	0	7
11	Russo, Daniel	14-13	868	2	0	4	28	.071	8	.286	0	0	1	0-1	0	0	0	1	11
13	Boneau, Bryce	9-9	737	1	2	4	4	.250	1	.250	1	0	0	0-0	0	0	0	0	7
7	O'Brien, Ethan	7-6	412	1	1	3	11	.091	6	.545	1	0	1	0-0	1	0	0	0	7
19	Rossi, Michael	6-1	117	1	1	3	6	.167	3	.500	0	0	1	0-0	1	0	0	0	2
28	Legendre, Nicholas	7-0	81	1	1	3	1	1.000	1	1.000	0	0	0	0-0	0	0	0	0	1
23	Salvino, Alex	2-0	34	1	1	3	1	1.000	1	1.000	0	0	0	0-0	0	0	0	0	0
5	Genenbacher, Kyle	12-12	1072	0	3	3	7	.000	1	.143	2	0	0	0-0	0	0	0	0	8
6	Lewis, Wyatt	12-4	578	1	0	2	7	.143	2	.286	0	0	1	0-0	0	0	0	0	8
20	Zimmermann, Nate	5-0	93	1	0	2	2	.500	1	.500	1	0	0	0-0	0	0	0	0	2
10	McLaughlin, Matthew	2-1	95	1	0	2	2	.500	1	.500	0	0	0	1-1	0	0	0	0	1
22	Spicer, Nolan	12-3	435	0	2	2	6	.000	4	.667	0	0	0	0-0	0	0	0	0	9
2	Ferguson, Mitch	14-13	1120	0	2	2	6	.000	2	.333	2	0	0	0-0	0	0	0	0	4
27	Borso, Wyatt	5-1	140	0	2	2	3	.000	1	.333	1	0	0	0-0	0	0	0	0	6
8	Radivojsa, Matthew	14-9	695	0	1	1	5	.000	2	.400	1	0	0	0-0	0	0	0	0	10
18	Ramsey, Josh	14-13	1189	0	1	1	3	.000	1	.333	0	0	0	0-0	0	0	0	0	14
3	McDowd, Sean	10-2	271	0	1	1	2	.000	0	.000	2	0	0	0-0	0	0	0	0	0
31	Dowd, Bryan	13-13	1170	0	1	1	0	.000	0	.000	0	0	0	0-0	0	0	0	0	0
17	Acosta, Mateo	2-0	26	0	1	1	0	.000	0	.000	0	0	0	0-0	0	0	0	0	1
24	Green, Sebastian	14-3	567	0	0	0	6	.000	0	.000	1	0	0	0-0	0	0	0	0	5
14	Williams, Maurice	9-2	353	0	0	0	1	.000	0	.000	1	0	0	0-0	0	0	0	0	2
33	Pellegrino, Michael	3-0	77	0	0	0	1	.000	0	.000	0	0	0	0-0	0	0	0	0	4
29	Sellers IV, Cleveland	1-0	26	0	0	0	0	.000	0	.000	0	0	0	0-0	0	0	0	0	0
1	Cornell, Owen	1-1	90	0	0	0	0	.000	0	.000	0	0	0	0-0	0	0	0	0	0
Tot	al	14	-	29	30	88	192	.151	82	.427	16	0	-	3-5	10	0	1	-	146
Ор	ponents	14	-	7	6	20	161	.043	53	.329	27	1	-	0-0	3	0	0	-	173

		Goal Average Saves Record							rd	
No. Goalie	GP-GS	MINS	GA	GAAVG	SAVES	РСТ	W	L	Т	SHO/CBO
31 Dowd, Bryan	13-13	1170:00	7	0.54	44	.863	9	1	3	7/0
1 Cornell, Owen	1-1	90:00	0	0.00	1	1.000	1	0	0	1/0
TM TEAM	-	00:00	0	0.00	2	1.000	0	0	0	0/0
Total	14	1260:00	7	0.50	47	.870	10	1	3	8
Opponents	14	1260:00	29	2.07	53	.646	1	10	3	2

Goals by Periods	Corners by Periods										
Team	1st	2nd	<b>OT1</b>	OT2	TOTAL	Team	1st	2nd	0T1	0Т2	TOTAL
ND	14	15	0	0	29	ND	30	52	0	0	82
Opponents	6	1	0	0	7	Opponents	37	32	0	0	69

## 2023 GAME-BY-GAME COMPARISON



2023-24 Notre Dame Men's Soccer Team Game-by-Game Comparison All games

Page 1/1 as of Oct 18, 2023

Date	Opponent	Score	Goals	Assists	Shots	On Goal	Corners	Fouls	YC	RC	Offsides
08/24/2023	Indiana	1-1	1/1	1/1	9/17	2/5	7/3	17/10	1/0	0/0	0/1
08/27/2023	IUPUI	5-0	5/0	5/0	14/5	6/2	11/6	12/18	1/2	0/0	5/1
09/01/2023	NIU	1-0	1/0	1/0	26/8	11/1	4/3	8/14	3/8	0/1	2/1
09/05/2023	Detroit Mercy	1-0	1/0	1/0	15/8	6/1	10/2	8/8	2/2	0/0	6/1
09/09/2023	Clemson	3-2	3/2	2/2	11/13	8/5	5/7	14/18	3/1	0/0	0/0
09/12/2023	Michigan St.	0-1	0/1	0/1	11/5	4/3	5/3	7/9	2/0	0/0	0/0
09/15/2023	North Carolina	1-1	1/1	0/1	10/19	1/5	5/7	5/11	1/1	0/0	0/0
09/19/2023	Akron	0-0	0/0	0/0	3/23	0/12	1/8	8/9	1/1	0/0	3/0
09/22/2023	Virginia	3-1	3/1	4/0	9/13	5/5	4/6	16/9	0/2	0/0	0/1
10/01/2023	NC State	3-1	3/1	2/1	20/10	7/5	11/7	8/13	1/1	0/0	1/0
10/07/2023	Duke	1-0	1/0	0/0	9/13	5/3	2/4	10/20	0/4	0/0	1/0
10/10/2023	Oberlin	6-0	6/0	8/0	32/2	17/1	8/1	12/8	0/0	0/0	2/0
10/13/2023	Virginia Tech	1-0	1/0	2/0	6/14	3/3	2/8	10/14	0/2	0/0	0/1
10/17/2023	Michigan	3-0	3/0	4/0	17/11	7/2	7/4	11/12	1/3	0/0	1/1
Totals		29-7	29/7	30/6	192/161	82/53	82/69	146/173	16/27	0/1	21/7

Note: Game totals are displayed in the format TEAM/OPPONENT for each category

## 2022 GAME-BY-GAME COMPARISON

Date	Opponent	Score	Goals	Assists	Shots	On Goal	Corners	Fouls	YC	RC	Offsides
08/25/2022	Seattle U	1-3	1/3	2/2	19/10	4/4	10/5	9/15	2/4	0/0	2/2
08/29/2022	Michigan St.	3-2	3/2	3/2	22/15	6/5	6/8	15/12	2/1	0/0	1/1
09/06/2022	DePaul	1-1	1/1	1/1	16/6	5/2	9/1	12/9	1/5	0/1	5/0
09/10/2022	Syracuse	0-1	0/1	0/1	3/22	1/9	1/6	14/19	0/0	0/0	2/0
09/16/2022	Virginia	2-1	2/1	1/0	8/20	3/8	3/9	13/13	4/4	0/0	0/0
09/21/2022	Chicago St.	4-0	4/0	4/0	17/2	4/0	8/0	9/12	0/4	0/0	5/0
09/24/2022	North Carolina	0-1	0/1	0/0	10/6	2/2	4/2	11/12	1/1	0/0	3/2
09/27/2022	Kalamazoo	8-0	8/0	6/0	20/1	13/1	5/1	10/13	0/4	0/0	0/1
09/30/2022	Boston College	2-1	2/1	3/0	12/12	4/5	7/2	8/12	1/4	0/0	2/2
10/05/2022	Indiana	0-1	0/1	0/0	9/12	1/5	1/3	12/15	2/0	0/0	9/4
10/08/2022	Louisville	0-2	0/2	0/3	15/5	3/4	8/2	8/12	0/2	0/0	4/3
10/14/2022	Duke	0-2	0/2	0/2	8/4	4/4	6/3	11/11	3/2	0/0	1/0
10/18/2022	UIC	4-2	4/2	3/1	14/14	12/4	6/4	7/13	3/4	0/0	5/0
10/21/2022	Virginia Tech	1-0	1/0	0/0	15/12	7/0	2/5	9/11	0/4	0/0	1/2
10/25/2022	Michigan	3-2	3/2	3/2	19/6	9/4	0/3	5/10	1/1	0/0	1/1
10/28/2022	Pittsburgh	1-1	1/1	1/1	18/21	10/10	4/4	9/4	3/2	0/1	1/4
11/02/2022	Clemson	1-3	1/3	0/1	10/13	7/3	6/4	14/21	6/4	1/0	1/0
Totals		31-23	31/23	27/16	235/181	95/70	86/62	176/214	29/46	1/2	43/22

Note: Game totals are displayed in the format TEAM/OPPONENT for each category

#### ACOSTA, Mateo

SEASON	TEAM	GP-GS	Min.	G	Α	Pts	Shot	Shot%	SOG	SOG%	GW	PK-Att
2022-23	ND	1 - 0	61:33	0	0	0	1	.000	1	1.000	0	0 - 0
2023-24	ND	2 - 0	25:46	0	1	1	0	.000	0	.000	0	0 - 0
ΤΟΤΑ	L	3 - 0	87:19	0	1	1	1	.000	1	1.000	0	0 - 0

#### **Single Game Highs**

Statistic	Value	
Points	1	vs Oberlin 10/10/23
Assists	1	vs Oberlin 10/10/23
Shots	1	vs Kalamazoo 09/27/22

#### **BAFFOUR, Kk**

SEASON	TEAM	GP-GS	Min.	G	Α	Pts	Shot	Shot%	SOG	SOG%	GW	PK-Att
2022-23	ND	16 - 9	744:56	2	3	7	19	.105	7	.368	1	0 - 0
2023-24	ND	14 - 12	938:01	2	5	9	29	.069	13	.448	0	0 - 0
TOTA	L	30 - 21	1682:57	4	8	16	48	.083	20	.417	1	0 - 0

#### **Single Game Highs**

Statistic	Value	
Points	4	vs Kalamazoo 09/27/22
Goals	1	4 times
Assists	2	vs Kalamazoo 09/27/22
Shots	6	vs NIU 09/01/23

### **BOATENG, Daniel**

SEASON	TEAM	GP-GS	Min.	G	Α	Pts	Shot	Shot%	SOG	SOG%	GW	PK-Att
2022-23	ND	1 - 0	45:00	0	0	0	0	.000	0	.000	0	0 - 0
ΤΟΤΑ	L	1 - 0	45:00	0	0	0	0	.000	0	.000	0	0 - 0



### **BONEAU, Bryce**

SEASON	TEAM	GP-GS	Min.	G	Α	Pts	Shot	Shot%	SOG	SOG%	GW	PK-Att
2022-23	ND	17 - 17	1216:32	0	3	3	16	.000	3	.188	0	0 - 0
2023-24	ND	9 - 9	736:54	1	2	4	4	.250	1	.250	0	0 - 0
ТОТА	L	26 - 26	1953:26	1	5	7	20	.050	4	.200	0	0 - 0

### **Single Game Highs**

Statistic	Value	
Points	2	at Michigan St. 08/29/22, vs Clemson 09/09/23
Goals	1	vs Clemson 09/09/23
Assists	2	at Michigan St. 08/29/22
Shots	3	at Michigan St. 08/29/22

### BORSO, Wyatt

SEASON	TEAM	GP-GS	Min.	G	Α	Pts	Shot	Shot%	SOG	SOG%	GW	PK-Att
2022-23	ND	17 - 12	908:53	2	1	5	25	.080	11	.440	1	0 - 0
2023-24	ND	5 - 1	139:27	0	2	2	3	.000	1	.333	0	0 - 0
ΤΟΤΑ	L.	22 - 13	1048:20	2	3	7	28	.071	12	.429	1	0 - 0

### Single Game Highs

Statistic	Value	
Points	2	vs Boston College 09/30/22, vs Kalamazoo 09/27/22
Goals	1	vs Boston College 09/30/22, vs Kalamazoo 09/27/22
Assists	1	vs Michigan 10/25/22, vs IUPUI 08/27/23, vs Oberlin 10/10/23
Shots	3	4 times

### **BURNS**, Paddy

SEASON	TEAM	GP-GS	Min.	G	Α	Pts	Shot	Shot%	SOG	SOG%	GW	PK-Att
2020-21	ND	17 - 13	1221:41	0	1	1	6	.000	0	.000	0	0 - 0
2021-22	ND	24 - 24	2173:58	3	5	11	17	.176	8	.471	0	0 - 0
2022-23	ND	17 - 17	1416:27	5	0	10	27	.185	9	.333	2	1 - 2
2023-24	ND	14 - 12	1022:17	2	1	5	5	.400	3	.600	1	1 - 2
ΤΟΤΑ	L	72 - 66	5834:24	10	7	27	55	.182	20	.364	3	2 - 4

#### **Single Game Highs**

Statistic	Value	
Points	4	vs Chicago St. 09/21/22
Goals	2	vs Chicago St. 09/21/22
Assists	2	vs Trine 09/28/21
Shots	5	vs Chicago St. 09/21/22



#### **CORNELL**, Owen

SEASON	TEAM	GP-GS	Min.	G	Α	Pts	Shot	Shot	% !	SOG	SO	G%	G	w	PK-Att
2023-24	ND	1 - 1	90:00	0	0	0	0	.000	)	0	.0	00	0	)	0 - 0
ΤΟΤΑ	L	1 - 1	90:00	0	0	0	0	.000	)	0	.0	00	0	)	0 - 0
	1	1	1												
SEASON	TEAM	GP-GS	Minutes	5	GA	GA	Avg	Saves	Sav	ve%	W	L	Т	S	HO/CBO
<b>SEASON</b> 2023-24	TEAM ND	<b>GP-GS</b> 1 - 1	<b>Minute:</b> 90:00	5	<b>GA</b> 0	GA	Avg	Saves		<b>ve%</b>	<b>W</b> 1	<b>L</b> 0	<b>T</b> 0	S	<b>HO/CBO</b> 1/0

#### **Single Game Highs**

Statistic	Value	
Saves	1	vs Oberlin 10/10/23

#### DOWD, Bryan

SEASON	TEAM	GP-GS	Min.	G	Α	Pts	Shot	Shot%	SOG	SOG%	GW	PK-Att
2020-21	ND	4 - 3	314:31	0	0	0	0	.000	0	.000	0	0 - 0
2021-22	ND	21 - 21	2015:35	0	0	0	0	.000	0	.000	0	0 - 0
2022-23	ND	17 - 17	1485:00	0	1	1	0	.000	0	.000	0	0 - 0
2023-24	ND	13 - 13	1170:00	0	1	1	0	.000	0	.000	0	0 - 0
ΤΟΤΑ	L	55 - 54	4985:06	0	2	2	0	.000	0	.000	0	0 - 0

SEASON	TEAM	GP-GS	Minutes	GA	GAAvg	Saves	Save%	W	L	Т	SHO/CBO
2020-21	ND	4 - 3	314:31	4	1.15	11	.733	1	2	0	1/0
2021-22	ND	21 - 21	2015:35	19	0.85	46	.708	11	5	5	10/0
2022-23	ND	17 - 17	1485:00	23	1.4	43	.652	8	7	2	2/1
2023-24	ND	13 - 13	1170:00	7	0.54	44	.863	9	1	3	7/0
ΤΟΤΑ	TOTAL 55 - 54 4985:06 53		0.96	144	.731	29	15	10	20/1		

### Single Game Highs

Statistic	Value	
Points	1	vs Boston College 09/30/22, vs Virginia 09/22/23
Assists	1	vs Boston College 09/30/22, vs Virginia 09/22/23
Saves	12	at Akron 09/19/23

#### EGAN, Liam

SEASON	TEAM	GP-GS	Min.	G	Α	Pts	Shot	Shot%	SOG	SOG%	GW	PK-Att
2022-23	ND	1 - 0	45:00	0	0	0	0	.000	0	.000	0	0 - 0
ТОТА	L	1 - 0	45:00	0	0	0	0	.000	0	.000	0	0 - 0



## 2023 NOTRE DAME MEN'S SOCCER

## 2023 CAREER STATISTICS

#### FERGUSON, Mitch

SEASON	TEAM	GP-GS	Min.	G	Α	Pts	Shot	Shot%	SOG	SOG%	GW	PK-Att
2022-23	ND	17 - 5	932:08	1	2	4	9	.111	3	.333	0	0 - 0
2023-24	ND	14 - 13	1119:24	0	2	2	6	.000	2	.333	0	0 - 0
ТОТА	L	31 - 18	2051:32	1	4	6	15	.067	5	.333	0	0 - 0

### Single Game Highs

Statistic	Value	
Points	3	at UIC 10/18/22
Goals	1	at UIC 10/18/22
Assists	1	4 times
Shots	3	at Michigan St. 08/29/22, at UIC 10/18/22

#### **GENENBACHER**, Kyle

SEASON	TEAM	GP-GS	Min.	G	Α	Pts	Shot	Shot%	SOG	SOG%	GW	PK-Att
2021-22	ND	23 - 2	803:34	0	1	1	4	.000	2	.500	0	0 - 0
2022-23	ND	17 - 12	1062:52	2	3	7	9	.222	4	.444	0	0 - 0
2023-24	ND	12 - 12	1071:31	0	3	3	7	.000	1	.143	0	0 - 0
TOTAL		52 - 26	2937:57	2	7	11	20	.100	7	.350	0	0 - 0

### **Single Game Highs**

Statistic	Value	
Points	2	vs Seattle U 08/25/22, at UIC 10/18/22
Goals	1	vs Seattle U 08/25/22, at UIC 10/18/22
Assists	1	7 times
Shots	2	4 times

#### **GREEN**, Sebastian

SEASON	TEAM	GP-GS	Min.	G	Α	Pts	Shot	Shot%	SOG	SOG%	GW	PK-Att
2022-23	ND	17 - 5	686:05	1	0	2	4	.250	2	.500	0	0 - 0
2023-24	ND	14 - 3	566:36	0	0	0	6	.000	0	.000	0	0 - 0
TOTA	L	31 - 8	1252:41	1	0	2	10	.100	2	.200	0	0 - 0

#### **Single Game Highs**

Statistic	Value	
Points	2	at Michigan St. 08/29/22
Goals	1	at Michigan St. 08/29/22
Shots	2	vs Detroit Mercy 09/05/23



## **LEGENDRE**, Nicholas

SEASON	TEAM	GP-GS	Min.	G	Α	Pts	Shot	Shot%	SOG	SOG%	GW	PK-Att
2022-23	ND	8 - 0	109:24	1	1	3	2	.500	2	1.000	0	0 - 0
2023-24	ND	7 - 0	80:41	1	1	3	1	1.000	1	1.000	0	0 - 0
TOTA	L	15 - 0	190:05	2	2	6	3	.667	3	1.000	0	0 - 0

### Single Game Highs

Statistic	Value	
Points	3	vs Kalamazoo 09/27/22, vs Oberlin 10/10/23
Goals	1	vs Kalamazoo 09/27/22, vs Oberlin 10/10/23
Assists	1	vs Kalamazoo 09/27/22, vs Oberlin 10/10/23
Shots	2	vs Kalamazoo 09/27/22

### LEWIS, Wyatt

SEASON	TEAM	GP-GS	Min.	G	Α	Pts	Shot	Shot%	SOG	SOG%	GW	PK-Att
2023-24	ND	12 - 4	577:46	1	0	2	7	.143	2	.286	1	0 - 0
ΤΟΤΑ	L	12 - 4	577:46	1	0	2	7	.143	2	.286	1	0 - 0

## Single Game Highs

Statistic	Value	
Points	2	vs Virginia 09/22/23
Goals	1	vs Virginia 09/22/23
Shots	2	vs Michigan St. 09/12/23, vs Detroit Mercy 09/05/23

### MCDOWD, Sean

SEASON	TEAM	GP-GS	Min.	G	Α	Pts	Shot	Shot%	SOG	SOG%	GW	PK-Att
2023-24	ND	10 - 2	270:10	0	1	1	2	.000	0	.000	0	0 - 0
ΤΟΤΑ	L	10 - 2	270:10	0	1	1	2	.000	0	.000	0	0 - 0

## Single Game Highs

Statistic	Value	
Points	1	vs Oberlin 10/10/23
Assists	1	vs Oberlin 10/10/23
Shots	2	vs Oberlin 10/10/23

## 2023 NOTRE DAME MEN'S SOCCER

## 2023 CAREER STATISTICS

### **MCLAUGHLIN, Matthew**

SEASON	TEAM	GP-GS	Min.	G	Α	Pts	Shot	Shot%	SOG	SOG%	GW	PK-Att
2020-21	ND	4 - 0	50:14	0	0	0	0	.000	0	.000	0	0 - 0
2021-22	ND	2 - 0	41:08	0	3	3	2	.000	1	.500	0	0 - 0
2022-23	ND	1 - 0	58:18	0	0	0	1	.000	0	.000	0	0 - 0
2023-24	ND	2 - 1	94:07	1	0	2	2	.500	1	.500	0	1 - 1
ΤΟΤΑ	L	9 - 1	243:47	1	3	5	5	.200	2	.400	0	1 - 1

## Single Game Highs

Statistic	Value	
Points	3	vs Trine 09/28/21
Goals	1	vs Oberlin 10/10/23
Assists	3	vs Trine 09/28/21
Shots	2	vs Oberlin 10/10/23

### NTO, Eno

SEASON	TEAM	GP-GS	Min.	G	Α	Pts	Shot	Shot%	SOG	SOG%	GW	PK-Att
2021-22	ND	19 - 12	660:44	5	0	10	13	.385	7	.538	1	0 - 0
2022-23	ND	17 - 5	635:54	2	3	7	13	.154	9	.692	1	0 - 0
2023-24	ND	14 - 11	728:18	6	1	13	29	.207	16	.552	2	0 - 0
ТОТА	L	50 - 28	2024:56	13	4	30	55	.236	32	.582	4	0 - 0

### **Single Game Highs**

Statistic	Value	
Points	6	vs Trine 09/28/21
Goals	3	vs Trine 09/28/21
Assists	1	4 times
Shots	6	vs NIU 09/01/23

### **O'BRIEN, Ethan**

SEASON	TEAM	GP-GS	Min.	G	Α	Pts	Shot	Shot%	SOG	SOG%	GW	PK-Att
2020-21	ND	11 - 8	645:39	0	0	0	1	.000	0	.000	0	0 - 0
2021-22	ND	20 - 12	1082:43	2	5	9	13	.154	2	.154	0	0 - 0
2023-24	ND	7 - 6	411:26	1	1	3	11	.091	6	.545	1	0 - 0
ΤΟΤΑ	L	38 - 26	2139:48	3	6	12	25	.120	8	.320	1	0 - 0

### Single Game Highs

Statistic	Value	
Points	2	vs Trine 09/28/21, at North Carolina 10/29/21, vs Duke 10/07/23
Goals	1	vs Trine 09/28/21, at North Carolina 10/29/21, vs Duke 10/07/23



## **PELLEGRINO**, Michael

SEASON	TEAM	GP-GS	Min.	G	Α	Pts	Shot	Shot%	SOG	SOG%	GW	PK-Att
2019-20	ND	19 - 10	1082:48	1	0	2	12	.083	3	.250	1	0 - 0
2020-21	ND	16 - 14	1185:35	1	0	2	15	.067	3	.200	0	0 - 0
2021-22	ND	14 - 9	536:25	0	1	1	4	.000	1	.250	0	0 - 0
2023-24	ND	3 - 0	76:01	0	0	0	1	.000	0	.000	0	0 - 0
ΤΟΤΑ	L	52 - 33	2880:50	2	1	5	32	.063	7	.219	1	0 - 0

## Single Game Highs

Statistic	Value	
Points	2	at Michigan St. 09/24/19, vs Pittsburgh 09/26/20
Goals	1	at Michigan St. 09/24/19, vs Pittsburgh 09/26/20
Assists	1	vs Virginia 10/01/21
Shots	4	vs Virginia Tech 04/09/21

### **RADIVOJSA**, Matthew

SEASON	TEAM	GP-GS	Min.	G	Α	Pts	Shot	Shot%	SOG	SOG%	GW	PK-Att
2020-21	ND	17 - 8	900:19	1	0	2	17	.059	5	.294	1	0 - 0
2022-23	ND	16 - 1	382:12	1	2	4	7	.143	3	.429	0	0 - 0
2023-24	ND	14 - 9	694:56	0	1	1	5	.000	2	.400	0	0 - 0
ΤΟΤΑ	L	47 - 18	1977:27	2	3	7	29	.069	10	.345	1	0 - 0

### Single Game Highs

Statistic	Value	
Points	2	at Butler 02/27/21, at Clemson 11/02/22
Goals	1	at Butler 02/27/21, at Clemson 11/02/22
Assists	1	vs Chicago St. 09/21/22, vs Kalamazoo 09/27/22, vs Oberlin 10/10/23
Shots	4	vs Kentucky 09/17/20

### **RAMSEY**, Josh

SEASON	TEAM	GP-GS	Min.	G	Α	Pts	Shot	Shot%	SOG	SOG%	GW	PK-Att
2021-22	ND	24 - 23	2058:43	0	1	1	0	.000	0	.000	0	0 - 0
2022-23	ND	17 - 17	1460:47	0	0	0	1	.000	0	.000	0	0 - 0
2023-24	ND	14 - 13	1188:19	0	1	1	3	.000	1	.333	0	0 - 0
ΤΟΤΑ	L	55 - 53	4707:49	0	2	2	4	.000	1	.250	0	0 - 0

### Single Game Highs

Statistic	Value	
Points	1	at Boston College 09/10/21, vs IUPUI 08/27/23
Assists	1	at Boston College 09/10/21, vs IUPUI 08/27/23



### **ROOU, Matthew**

SEASON	TEAM	GP-GS	Min.	G	Α	Pts	Shot	Shot%	SOG	SOG%	GW	PK-Att
2021-22	ND	24 - 13	1453:33	7	3	17	31	.226	18	.581	0	0 - 0
2022-23	ND	17 - 16	1162:29	4	4	12	35	.114	15	.429	1	0 - 0
2023-24	ND	13 - 13	935:22	9	3	21	27	.333	15	.556	3	1 - 1
ΤΟΤΑ	Ĺ	54 - 42	3551:25	20	10	50	93	.215	48	.516	4	1 - 1

### Single Game Highs

Statistic	Value	
Points	7	vs IUPUI 08/27/23
Goals	3	vs IUPUI 08/27/23
Assists	2	vs Trine 09/28/21, vs Michigan 10/25/22
Shots	6	vs Michigan 10/25/22

### **ROSSI**, Michael

SEASON	TEAM	GP-GS	Min.	G	Α	Pts	Shot	Shot%	SOG	SOG%	GW	PK-Att
2021-22	ND	7 - 0	83:54	2	2	6	4	.500	3	.750	0	0 - 0
2022-23	ND	4 - 0	42:19	0	0	0	0	.000	0	.000	0	0 - 0
2023-24	ND	6 - 1	116:43	1	1	3	6	.167	3	.500	1	0 - 0
ΤΟΤΑ	L	17 - 1	242:56	3	3	9	10	.300	6	.600	1	0 - 0

## Single Game Highs

Statistic	Value	
Points	6	vs Trine 09/28/21
Goals	2	vs Trine 09/28/21
Assists	2	vs Trine 09/28/21
Shots	4	vs Trine 09/28/21, vs Oberlin 10/10/23

### **RUSSO, Daniel**

SEASON	TEAM	GP-GS	Min.	G	Α	Pts	Shot	Shot%	SOG	SOG%	GW	PK-Att
2020-21	ND	13 - 5	525:00	1	1	3	4	.250	2	.500	1	0 - 0
2021-22	ND	24 - 11	1253:26	3	4	10	28	.107	10	.357	2	0 - 0
2022-23	ND	17 - 11	901:13	6	4	16	35	.171	16	.457	1	1 - 1
2023-24	ND	14 - 13	867:01	2	0	4	28	.071	8	.286	1	0 - 1
ΤΟΤΑ	L	68 - 40	3546:40	12	9	33	95	.126	36	.379	5	1 - 2

## Single Game Highs

Statistic	Value	
Points	6	vs Michigan 10/25/22
Goals	3	vs Michigan 10/25/22



### SALVINO, Alex

SEASON	TEAM	GP-GS	Min.	G	Α	Pts	Shot	Shot%	SOG	SOG%	GW	PK-Att
2021-22	ND	1 - 0	32:45	1	1	3	3	.333	1	.333	0	0 - 0
2022-23	ND	1 - 0	45:00	0	0	0	0	.000	0	.000	0	0 - 0
2023-24	ND	2 - 0	33:59	1	1	3	1	1.000	1	1.000	0	0 - 0
TOTA	L	4 - 0	111:44	2	2	6	4	.500	2	.500	0	0 - 0

## Single Game Highs

Statistic	Value	
Points	3	vs Trine 09/28/21, vs Oberlin 10/10/23
Goals	1	vs Trine 09/28/21, vs Oberlin 10/10/23
Assists	1	vs Trine 09/28/21, vs Oberlin 10/10/23
Shots	3	vs Trine 09/28/21

### **SELLERS IV, Cleveland**

SEASON	TEAM	GP-GS	Min.	G	Α	Pts	Shot	Shot%	SOG	SOG%	GW	PK-Att
2022-23	ND	1 - 0	45:00	0	0	0	0	.000	0	.000	0	0 - 0
2023-24	ND	1 - 0	25:07	0	0	0	0	.000	0	.000	0	0 - 0
ΤΟΤΑ	L	2 - 0	70:07	0	0	0	0	.000	0	.000	0	0 - 0

#### SPICER, Nolan

SEASON	TEAM	GP-GS	Min.	G	Α	Pts	Shot	Shot%	SOG	SOG%	GW	PK-Att
2023-24	ND	12 - 3	434:32	0	2	2	6	.000	4	.667	0	0 - 0
ΤΟΤΑ	L	12 - 3	434:32	0	2	2	6	.000	4	.667	0	0 - 0

## Single Game Highs

Statistic	Value	
Points	1	at Michigan 10/17/23, vs Oberlin 10/10/23
Assists	1	at Michigan 10/17/23, vs Oberlin 10/10/23
Shots	2	vs Clemson 09/09/23, vs Oberlin 10/10/23

## 2023 NOTRE DAME MEN'S SOCCER

## 2023 CAREER STATISTICS

## WILLIAMS, Maurice

SEASON	TEAM	GP-GS	Min.	G	Α	Pts	Shot	Shot%	SOG	SOG%	GW	PK-Att
2019-20	UC	16 - 15	1318:24	0	0	0	7	.000	4	.571	0	0 - 0
2020-21	SHU	15 - 14	1288:22	4	1	9	9	.444	6	.667	2	0 - 0
2021-22	SHU	17 - 13	1210:30	0	2	2	10	.000	1	.100	0	0 - 0
2022-23	ND	14 - 14	1139:13	0	0	0	6	.000	2	.333	0	0 - 0
2023-24	ND	9 - 2	352:59	0	0	0	1	.000	0	.000	0	0 - 0
TOTAL FO	OR ND	23 - 16	1492:12	0	0	0	7	.000	2	.286	0	0 - 0
TOTA	L	71 - 58	5309:28	4	3	11	33	.121	13	.394	2	0 - 0

## Single Game Highs

Statistic	Value	
Points	4	vs Marquette 04/15/21
Goals	2	vs Marquette 04/15/21
Assists	2	vs Virginia Tech 09/06/21
Shots	3	vs Cleveland St. 10/09/19, vs Marquette 09/24/21

### ZIMMERMANN, Nate

SEASON	TEAM	GP-GS	Min.	G	Α	Pts	Shot	Shot%	SOG	SOG%	GW	PK-Att
2023-24	ND	5 - 0	92:37	1	0	2	2	.500	1	.500	0	0 - 0
ТОТА	L	5 - 0	92:37	1	0	2	2	.500	1	.500	0	0 - 0

### Single Game Highs

Statistic	Value	
Points	2	vs Oberlin 10/10/23
Goals	1	vs Oberlin 10/10/23
Shots	2	vs Oberlin 10/10/23

#### #2 FERGUSON, Mitch

Date	Opponent	SCORE	GP	GS	G	Α	PTS	SH	SH%	SOG	SOG%	GW	PK-ATT	YC	RC	MIN
08/24/2023	Indiana	1-1	*	*	0	0	0	0	.000	0	.000	0	0-0	0	0	90
08/27/2023	IUPUI	5-0	*	*	0	0	0	0	.000	0	.000	0	0-0	0	0	90
09/01/2023	NIU	1-0	*	*	0	0	0	2	.000	1	.500	0	0-0	0	0	90
09/05/2023	Detroit Mercy	1-0	*	*	0	0	0	1	.000	0	.333	0	0-0	1	0	90
09/09/2023	Clemson	3-2	*	*	0	0	0	1	.000	0	.250	0	0-0	1	0	90
09/12/2023	Michigan St.	0-1	*	*	0	0	0	0	.000	0	.250	0	0-0	0	0	90
09/15/2023	at North Carolina	1-1	*	*	0	0	0	1	.000	0	.200	0	0-0	0	0	90
09/19/2023	at Akron	0-0	*	*	0	0	0	0	.000	0	.200	0	0-0	0	0	70
09/22/2023	Virginia	3-1	*		0	0	0	0	.000	0	.200	0	0-0	0	0	45
10/01/2023	at NC State	3-1	*	*	0	0	0	0	.000	0	.200	0	0-0	0	0	90
10/07/2023	Duke	1-0	*	*	0	0	0	0	.000	0	.200	0	0-0	0	0	90
10/10/2023	Oberlin	6-0	*	*	0	0	0	1	.000	1	.333	0	0-0	0	0	55
10/13/2023	at Virginia Tech	1-0	*	*	0	1	1	0	.000	0	.333	0	0-0	0	0	52
10/17/2023	at Michigan	3-0	*	*	0	1	1	0	.000	0	.333	0	0-0	0	0	90
Totals		29-7	14	13	0	2	2	6	.000	2	.333	0	0-0	2	0	1120

Games Played	Shots per game	Assists per game	Goals per game	Points per game
14	0.43	0.14	0.00	0.14

#### #3 MCDOWD, Sean

Date	Opponent	SCORE	GP	GS	G	Α	PTS	SH	SH%	SOG	SOG%	GW	PK-ATT	YC	RC	MIN
08/24/2023	Indiana	1-1	*	*	0	0	0	0	.000	0	.000	0	0-0	0	0	69
08/27/2023	IUPUI	5-0	*		0	0	0	0	.000	0	.000	0	0-0	0	0	6
09/05/2023	Detroit Mercy	1-0	*		0	0	0	0	.000	0	.000	0	0-0	0	0	8
09/09/2023	Clemson	3-2	*		0	0	0	0	.000	0	.000	0	0-0	0	0	1
09/12/2023	Michigan St.	0-1	*	*	0	0	0	0	.000	0	.000	0	0-0	1	0	63
09/15/2023	at North Carolina	1-1	*		0	0	0	0	.000	0	.000	0	0-0	1	0	37
09/19/2023	at Akron	0-0	*		0	0	0	0	.000	0	.000	0	0-0	0	0	22
09/22/2023	Virginia	3-1	*		0	0	0	0	.000	0	.000	0	0-0	0	0	3
10/10/2023	Oberlin	6-0	*		0	1	1	2	.000	0	.000	0	0-0	0	0	59
10/17/2023	at Michigan	3-0	*		0	0	0	0	.000	0	.000	0	0-0	0	0	5
Totals		23-6	10	2	0	1	1	2	.000	0	.000	0	0-0	2	0	271

Games Played	Shots per game	Assists per game	Goals per game	Points per game
10	0.20	0.10	0.00	0.10

#### **#5 GENENBACHER, Kyle**

Date	Opponent	SCORE	GP	GS	G	A	PTS	SH	SH%	SOG	SOG%	GW	PK-ATT	YC	RC	MIN
08/24/2023	Indiana	1-1	*	*	0	0	0	0	.000	0	.000	0	0-0	1	0	90
08/27/2023	IUPUI	5-0	*	*	0	0	0	2	.000	0	.000	0	0-0	0	0	90
09/01/2023	NIU	1-0	*	*	0	0	0	0	.000	0	.000	0	0-0	0	0	90
09/05/2023	Detroit Mercy	1-0	*	*	0	0	0	1	.000	0	.000	0	0-0	0	0	90
09/09/2023	Clemson	3-2	*	*	0	1	1	1	.000	1	.250	0	0-0	0	0	89
09/15/2023	at North Carolina	1-1	*	*	0	0	0	2	.000	0	.167	0	0-0	0	0	90
09/19/2023	at Akron	0-0	*	*	0	0	0	0	.000	0	.167	0	0-0	0	0	90
09/22/2023	Virginia	3-1	*	*	0	0	0	0	.000	0	.167	0	0-0	0	0	88
10/01/2023	at NC State	3-1	*	*	0	1	1	1	.000	0	.143	0	0-0	0	0	90
10/07/2023	Duke	1-0	*	*	0	0	0	0	.000	0	.143	0	0-0	0	0	90
10/13/2023	at Virginia Tech	1-0	*	*	0	1	1	0	.000	0	.143	0	0-0	0	0	90
10/17/2023	at Michigan	3-0	*	*	0	0	0	0	.000	0	.143	0	0-0	1	0	86
Totals		23-6	12	12	0	3	3	7	.000	1	.143	0	0-0	2	0	1072

Games Played	Shots per game	Assists per game	Goals per game	Points per game
12	0.58	0.25	0.00	0.25

#### #6 LEWIS, Wyatt

Date	Opponent	SCORE	GP	GS	G	A	PTS	SH	SH%	SOG	SOG%	GW	PK-ATT	YC	RC	MIN
08/24/2023	Indiana	1-1	*		0	0	0	0	.000	0	.000	0	0-0	0	0	45
08/27/2023	IUPUI	5-0	*		0	0	0	0	.000	0	.000	0	0-0	0	0	34
09/01/2023	NIU	1-0	*		0	0	0	0	.000	0	.000	0	0-0	0	0	57
09/05/2023	Detroit Mercy	1-0	*		0	0	0	2	.000	1	.500	0	0-0	0	0	53
09/09/2023	Clemson	3-2	*		0	0	0	0	.000	0	.500	0	0-0	0	0	45
09/12/2023	Michigan St.	0-1	*	*	0	0	0	2	.000	0	.250	0	0-0	0	0	77
09/15/2023	at North Carolina	1-1	*	*	0	0	0	0	.000	0	.250	0	0-0	0	0	74
09/19/2023	at Akron	0-0	*	*	0	0	0	0	.000	0	.250	0	0-0	0	0	67
09/22/2023	Virginia	3-1	*		1	0	2	1	.200	1	.400	1	0-0	0	0	34
10/01/2023	at NC State	3-1	*		0	0	0	1	.167	0	.333	0	0-0	0	0	30
10/07/2023	Duke	1-0	*		0	0	0	0	.167	0	.333	0	0-0	0	0	3
10/10/2023	Oberlin	6-0	*	*	0	0	0	1	.143	0	.286	0	0-0	0	0	66
Totals		25-7	12	4	1	0	2	7	.143	2	.286	1	0-0	0	0	578

<b>Games Played</b>	Shots per game	Assists per game	Goals per game	Points per game
12	0.58	0.00	0.08	0.17

### #7 O'BRIEN, Ethan

Date	Opponent	SCORE	GP	GS	G	A	PTS	SH	SH%	SOG	SOG%	GW	PK-ATT	YC F	RC	MIN
09/15/2023	at North Carolina	1-1	*		0	0	0	0	.000	0	.000	0	0-0	0	0	25
09/19/2023	at Akron	0-0	*	*	0	0	0	0	.000	0	.000	0	0-0	1	0	42
09/22/2023	Virginia	3-1	*	*	0	1	1	1	.000	1	1.000	0	0-0	0	0	71
10/01/2023	at NC State	3-1	*	*	0	0	0	4	.000	2	.600	0	0-0	0	0	69
10/07/2023	Duke	1-0	*	*	1	0	2	3	.125	3	.750	1	0-0	0	0	74
10/13/2023	at Virginia Tech	1-0	*	*	0	0	0	0	.125	0	.750	0	0-0	0	0	61
10/17/2023	at Michigan	3-0	*	*	0	0	0	3	.091	0	.545	0	0-0	0	0	73
Totals		12-3	7	6	1	1	3	11	.091	6	.545	1	0-0	1	0	412

Games Played	Shots per game	Assists per game	Goals per game	Points per game
7	1.57	0.14	0.14	0.43

#### #8 RADIVOJSA, Matthew

Date	Opponent	SCORE	GP	GS	G	A	PTS	SH	SH%	SOG	SOG%	GW	PK-ATT	YC	RC	MIN
08/24/2023	Indiana	1-1	*	*	0	0	0	1	.000	0	.000	0	0-0	0	0	67
08/27/2023	IUPUI	5-0	*	*	0	0	0	0	.000	0	.000	0	0-0	0	0	57
09/01/2023	NIU	1-0	*	*	0	0	0	1	.000	0	.000	0	0-0	1	0	57
09/05/2023	Detroit Mercy	1-0	*	*	0	0	0	0	.000	0	.000	0	0-0	0	0	70
09/09/2023	Clemson	3-2	*	*	0	0	0	0	.000	0	.000	0	0-0	0	0	65
09/12/2023	Michigan St.	0-1	*	*	0	0	0	0	.000	0	.000	0	0-0	0	0	90
09/15/2023	at North Carolina	1-1	*	*	0	0	0	0	.000	0	.000	0	0-0	0	0	61
09/19/2023	at Akron	0-0	*	*	0	0	0	0	.000	0	.000	0	0-0	0	0	52
09/22/2023	Virginia	3-1	*		0	0	0	1	.000	0	.000	0	0-0	0	0	37
10/01/2023	at NC State	3-1	*		0	0	0	0	.000	0	.000	0	0-0	0	0	13
10/07/2023	Duke	1-0	*		0	0	0	0	.000	0	.000	0	0-0	0	0	15
10/10/2023	Oberlin	6-0	*	*	0	1	1	1	.000	1	.250	0	0-0	0	0	56
10/13/2023	at Virginia Tech	1-0	*		0	0	0	0	.000	0	.250	0	0-0	0	0	32
10/17/2023	at Michigan	3-0	*		0	0	0	1	.000	1	.400	0	0-0	0	0	29
Totals		29-7	14	9	0	1	1	5	.000	2	.400	0	0-0	1	0	695

Games Played	Shots per game	Assists per game	Goals per game	Points per game
14	0.36	0.07	0.00	0.07

#### #9 NTO, Eno

Date	Opponent	SCORE	GP	GS	G	Α	PTS	SH	SH%	SOG	SOG%	GW	PK-ATT	YC	RC	MIN
08/24/2023	Indiana	1-1	*	*	0	0	0	2	.000	0	.000	0	0-0	0	0	60
08/27/2023	IUPUI	5-0	*	*	1	0	2	2	.250	2	.500	1	0-0	0	0	66
09/01/2023	NIU	1-0	*	*	0	0	0	6	.100	3	.500	0	0-0	0	0	67
09/05/2023	Detroit Mercy	1-0	*	*	0	0	0	3	.077	2	.538	0	0-0	0	0	71
09/09/2023	Clemson	3-2	*	*	1	1	3	2	.133	1	.533	0	0-0	0	0	60
09/12/2023	Michigan St.	0-1	*	*	0	0	0	4	.105	1	.474	0	0-0	0	0	75
09/15/2023	at North Carolina	1-1	*	*	0	0	0	0	.105	0	.474	0	0-0	0	0	53
09/19/2023	at Akron	0-0	*	*	0	0	0	0	.105	0	.474	0	0-0	0	0	56
09/22/2023	Virginia	3-1	*		1	0	2	1	.150	1	.500	0	0-0	0	0	36
10/01/2023	at NC State	3-1	*	*	1	0	2	3	.174	1	.478	0	0-0	0	0	56
10/07/2023	Duke	1-0	*	*	0	0	0	1	.167	1	.500	0	0-0	0	0	58
10/10/2023	Oberlin	6-0	*		1	0	2	2	.192	1	.500	0	0-0	0	0	18
10/13/2023	at Virginia Tech	1-0	*	*	0	0	0	1	.185	1	.519	0	0-0	0	0	29
10/17/2023	at Michigan	3-0	*		1	0	2	2	.207	2	.552	1	0-0	0	0	29
Totals		29-7	14	11	6	1	13	29	.207	16	.552	2	0-0	0	0	729

Games Played	Shots per game	Assists per game	Goals per game	Points per game
14	2.07	0.07	0.43	0.93

#### #11 RUSSO, Daniel

Date	Opponent	SCORE	GP	GS	G	A	PTS	SH	SH%	SOG	SOG%	GW	PK-ATT	YC	RC	MIN
08/24/2023	Indiana	1-1	*	*	0	0	0	1	.000	0	.000	0	0-0	0	0	62
08/27/2023	IUPUI	5-0	*	*	0	0	0	3	.000	0	.000	0	0-0	0	0	52
09/01/2023	NIU	1-0	*	*	0	0	0	3	.000	1	.143	0	0-0	0	0	67
09/05/2023	Detroit Mercy	1-0	*	*	0	0	0	2	.000	1	.222	0	0-0	0	0	63
09/09/2023	Clemson	3-2	*	*	1	0	2	1	.100	1	.300	1	0-0	0	0	61
09/12/2023	Michigan St.	0-1	*	*	0	0	0	2	.083	1	.333	0	0-0	0	0	79
09/15/2023	at North Carolina	1-1	*	*	1	0	2	1	.154	1	.385	0	0-0	0	0	67
09/19/2023	at Akron	0-0	*	*	0	0	0	1	.143	0	.357	0	0-0	0	0	80
09/22/2023	Virginia	3-1	*	*	0	0	0	0	.143	0	.357	0	0-0	0	0	60
10/01/2023	at NC State	3-1	*	*	0	0	0	3	.118	0	.294	0	0-0	0	0	66
10/07/2023	Duke	1-0	*	*	0	0	0	1	.111	0	.278	0	0-0	0	0	58
10/10/2023	Oberlin	6-0	*		0	0	0	5	.087	2	.304	0	0-1	0	0	33
10/13/2023	at Virginia Tech	1-0	*	*	0	0	0	1	.083	0	.292	0	0-0	0	0	59
10/17/2023	at Michigan	3-0	*	*	0	0	0	4	.071	1	.286	0	0-0	0	0	66
Totals		29-7	14	13	2	0	4	28	.071	8	.286	1	0-1	0	0	868

Games Played	Shots per game	Assists per game	Goals per game	Points per game
14	2.00	0.00	0.14	0.29

#### #13 BONEAU, Bryce

Date	Opponent	SCORE	GP	GS	G	Α	PTS	SH	SH%	SOG	SOG%	GW	PK-ATT	YC	RC	MIN
08/27/2023	IUPUI	5-0	*	*	0	1	1	0	.000	0	.000	0	0-0	0	0	85
09/01/2023	NIU	1-0	*	*	0	0	0	0	.000	0	.000	0	0-0	0	0	87
09/05/2023	Detroit Mercy	1-0	*	*	0	1	1	1	.000	0	.000	0	0-0	0	0	76
09/09/2023	Clemson	3-2	*	*	1	0	2	1	.500	1	.500	0	0-0	0	0	83
09/22/2023	Virginia	3-1	*	*	0	0	0	0	.500	0	.500	0	0-0	0	0	66
10/01/2023	at NC State	3-1	*	*	0	0	0	1	.333	0	.333	0	0-0	1	0	83
10/07/2023	Duke	1-0	*	*	0	0	0	0	.333	0	.333	0	0-0	0	0	90
10/13/2023	at Virginia Tech	1-0	*	*	0	0	0	0	.333	0	.333	0	0-0	0	0	90
10/17/2023	at Michigan	3-0	*	*	0	0	0	1	.250	0	.250	0	0-0	0	0	80
Totals		21-4	9	9	1	2	4	4	.250	1	.250	0	0-0	1	0	737

Games Played	Shots per game	Assists per game	Goals per game	Points per game
9	0.44	0.22	0.11	0.44

## #14 WILLIAMS, Maurice

Date	Opponent	SCORE	GP	GS	G	A	PTS	SH	SH%	SOG	SOG%	GW	PK-ATT	YC	RC	MIN
09/09/2023	Clemson	3-2	*		0	0	0	0	.000	0	.000	0	0-0	0	0	12
09/12/2023	Michigan St.	0-1	*		0	0	0	0	.000	0	.000	0	0-0	1	0	28
09/15/2023	at North Carolina	1-1	*		0	0	0	0	.000	0	.000	0	0-0	0	0	29
09/19/2023	at Akron	0-0	*		0	0	0	1	.000	0	.000	0	0-0	0	0	58
09/22/2023	Virginia	3-1	*	*	0	0	0	0	.000	0	.000	0	0-0	0	0	80
10/07/2023	Duke	1-0	*		0	0	0	0	.000	0	.000	0	0-0	0	0	10
10/10/2023	Oberlin	6-0	*	*	0	0	0	0	.000	0	.000	0	0-0	0	0	65
10/13/2023	at Virginia Tech	1-0	*		0	0	0	0	.000	0	.000	0	0-0	0	0	67
10/17/2023	at Michigan	3-0	*		0	0	0	0	.000	0	.000	0	0-0	0	0	7
Totals		18-5	9	2	0	0	0	1	.000	0	.000	0	0-0	1	0	353

Games Play	yed	Shots per game	Assists per game	Goals per game	Points per game
	9	0.11	0.00	0.00	0.00

### #15 BURNS, Paddy

Date	Opponent	SCORE	GP	GS	G	A	PTS	SH	SH%	SOG	SOG%	GW	PK-ATT	YC	RC	MIN
08/24/2023	Indiana	1-1	*	*	1	0	2	1	1.000	1	1.000	0	0-0	0	0	72
08/27/2023	IUPUI	5-0	*	*	0	0	0	0	1.000	0	1.000	0	0-0	0	0	67
09/01/2023	NIU	1-0	*	*	0	1	1	0	1.000	0	1.000	0	0-0	0	0	90
09/05/2023	Detroit Mercy	1-0	*		0	0	0	0	1.000	0	1.000	0	0-0	0	0	49
09/09/2023	Clemson	3-2	*	*	0	0	0	0	1.000	0	1.000	0	0-0	1	0	90
09/12/2023	Michigan St.	0-1	*	*	0	0	0	0	1.000	0	1.000	0	0-0	0	0	90
09/15/2023	at North Carolina	1-1	*	*	0	0	0	1	.500	0	.500	0	0-0	0	0	78
09/19/2023	at Akron	0-0	*	*	0	0	0	0	.500	0	.500	0	0-0	0	0	61
09/22/2023	Virginia	3-1	*	*	0	0	0	0	.500	0	.500	0	0-0	0	0	67
10/01/2023	at NC State	3-1	*	*	1	0	2	1	.667	1	.667	1	1-1	0	0	90
10/07/2023	Duke	1-0	*	*	0	0	0	1	.500	1	.750	0	0-0	0	0	90
10/10/2023	Oberlin	6-0	*		0	0	0	0	.500	0	.750	0	0-0	0	0	11
10/13/2023	at Virginia Tech	1-0	*	*	0	0	0	1	.400	0	.600	0	0-1	0	0	87
10/17/2023	at Michigan	3-0	*	*	0	0	0	0	.400	0	.600	0	0-0	0	0	84
Totals		29-7	14	12	2	1	5	5	.400	3	.600	1	1-2	1	0	1023

Games Played	Shots per game	Assists per game	Goals per game	Points per game
14	0.36	0.07	0.14	0.36

#### **#16 BAFFOUR, Kk**

Date	Opponent	SCORE	GP	GS	G	A	PTS	SH	SH%	SOG	SOG%	GW	PK-ATT	YC	RC	MIN
08/24/2023	Indiana	1-1	*	*	0	1	1	1	.000	0	.000	0	0-0	0	0	76
08/27/2023	IUPUI	5-0	*	*	1	1	3	2	.333	1	.333	0	0-0	0	0	73
09/01/2023	NIU	1-0	*	*	0	0	0	6	.111	4	.556	0	0-0	1	0	68
09/05/2023	Detroit Mercy	1-0	*	*	0	0	0	1	.100	1	.600	0	0-0	0	0	75
09/09/2023	Clemson	3-2	*	*	0	0	0	1	.091	0	.545	0	0-0	1	0	75
09/12/2023	Michigan St.	0-1	*	*	0	0	0	3	.071	2	.571	0	0-0	0	0	76
09/15/2023	at North Carolina	1-1	*	*	0	0	0	4	.056	0	.444	0	0-0	0	0	57
09/19/2023	at Akron	0-0	*	*	0	0	0	0	.056	0	.444	0	0-0	0	0	69
09/22/2023	Virginia	3-1	*		0	1	1	1	.053	0	.421	0	0-0	0	0	52
10/01/2023	at NC State	3-1	*	*	0	1	1	2	.048	0	.381	0	0-0	0	0	67
10/07/2023	Duke	1-0	*	*	0	0	0	1	.045	0	.364	0	0-0	0	0	74
10/10/2023	Oberlin	6-0	*		0	0	0	3	.040	3	.440	0	0-0	0	0	33
10/13/2023	at Virginia Tech	1-0	*	*	0	0	0	2	.037	1	.444	0	0-0	0	0	80
10/17/2023	at Michigan	3-0	*	*	1	1	3	2	.069	1	.448	0	0-0	0	0	69
Totals		29-7	14	12	2	5	9	29	.069	13	.448	0	0-0	2	0	939

Games Played	Shots per game	Assists per game	Goals per game	Points per game
14	2.07	0.36	0.14	0.64

#### #18 RAMSEY, Josh

Date	Opponent	SCORE	GP	GS	G	A	PTS	SH	SH%	SOG	SOG%	GW	PK-ATT	YC	RC	MIN
08/24/2023	Indiana	1-1	*	*	0	0	0	0	.000	0	.000	0	0-0	0	0	90
08/27/2023	IUPUI	5-0	*	*	0	1	1	0	.000	0	.000	0	0-0	0	0	90
09/01/2023	NIU	1-0	*	*	0	0	0	1	.000	0	.000	0	0-0	0	0	90
09/05/2023	Detroit Mercy	1-0	*	*	0	0	0	0	.000	0	.000	0	0-0	0	0	90
09/09/2023	Clemson	3-2	*	*	0	0	0	0	.000	0	.000	0	0-0	0	0	90
09/12/2023	Michigan St.	0-1	*	*	0	0	0	0	.000	0	.000	0	0-0	0	0	90
09/15/2023	at North Carolina	1-1	*	*	0	0	0	0	.000	0	.000	0	0-0	0	0	75
09/19/2023	at Akron	0-0	*	*	0	0	0	1	.000	0	.000	0	0-0	0	0	90
09/22/2023	Virginia	3-1	*	*	0	0	0	0	.000	0	.000	0	0-0	0	0	90
10/01/2023	at NC State	3-1	*	*	0	0	0	1	.000	1	.333	0	0-0	0	0	90
10/07/2023	Duke	1-0	*	*	0	0	0	0	.000	0	.333	0	0-0	0	0	90
10/10/2023	Oberlin	6-0	*		0	0	0	0	.000	0	.333	0	0-0	0	0	35
10/13/2023	at Virginia Tech	1-0	*	*	0	0	0	0	.000	0	.333	0	0-0	0	0	90
10/17/2023	at Michigan	3-0	*	*	0	0	0	0	.000	0	.333	0	0-0	0	0	90
Totals		29-7	14	13	0	1	1	3	.000	1	.333	0	0-0	0	0	1189

Games Played	Shots per game	Assists per game	Goals per game	Points per game
14	0.21	0.07	0.00	0.07

#### #19 ROSSI, Michael

Date	Opponent	SCORE	GP	GS	G	A	PTS	SH	SH%	SOG	SOG%	GW	<b>PK-ATT</b>	YC	RC	MIN
09/19/2023	at Akron	0-0	*		0	0	0	0	.000	0	.000	0	0-0	0	0	5
09/22/2023	Virginia	3-1	*		0	1	1	1	.000	0	.000	0	0-0	0	0	9
10/01/2023	at NC State	3-1	*		0	0	0	1	.000	0	.000	0	0-0	0	0	22
10/07/2023	Duke	1-0	*		0	0	0	0	.000	0	.000	0	0-0	0	0	23
10/10/2023	Oberlin	6-0	*	*	1	0	2	4	.167	3	.500	1	0-0	0	0	43
10/13/2023	at Virginia Tech	1-0	*		0	0	0	0	.167	0	.500	0	0-0	0	0	18
Totals		14-2	6	1	1	1	3	6	.167	3	.500	1	0-0	0	0	117

Games Played	Shots per game	Assists per game	Goals per game	Points per game
6	1.00	0.17	0.17	0.50

### #20 ZIMMERMANN, Nate

Date	Opponent	SCORE	GP	GS	G	Α	PTS	SH	SH%	SOG	SOG%	GW	PK-ATT	YC	RC	MIN
09/05/2023	Detroit Mercy	1-0	*		0	0	0	0	.000	0	.000	0	0-0	1	0	12
09/12/2023	Michigan St.	0-1	*		0	0	0	0	.000	0	.000	0	0-0	0	0	12
09/15/2023	at North Carolina	1-1	*		0	0	0	0	.000	0	.000	0	0-0	0	0	28
09/19/2023	at Akron	0-0	*		0	0	0	0	.000	0	.000	0	0-0	0	0	13
10/10/2023	Oberlin	6-0	*		1	0	2	2	.500	1	.500	0	0-0	0	0	30
Totals		8-2	5	0	1	0	2	2	.500	1	.500	0	0-0	1	0	93

Games Played	Shots per game	Assists per game	Goals per game	Points per game
5	0.40	0.00	0.20	0.40

### #21 ROOU, Matthew

Date	Opponent	SCORE	GP	GS	G	A	PTS	SH	SH%	SOG	SOG%	GW	PK-ATT	YC	RC	MIN
08/24/2023	Indiana	1-1	*	*	0	0	0	3	.000	1	.333	0	0-0	0	0	77
08/27/2023	IUPUI	5-0	*	*	3	1	7	4	.429	3	.571	0	1-1	0	0	63
09/01/2023	NIU	1-0	*	*	1	0	2	5	.333	2	.500	1	0-0	0	0	77
09/05/2023	Detroit Mercy	1-0	*	*	1	0	2	1	.385	1	.538	1	0-0	0	0	81
09/09/2023	Clemson	3-2	*	*	0	0	0	2	.333	2	.600	0	0-0	0	0	84
09/12/2023	Michigan St.	0-1	*	*	0	0	0	0	.333	0	.600	0	0-0	0	0	85
09/15/2023	at North Carolina	1-1	*	*	0	0	0	1	.313	0	.563	0	0-0	0	0	82
09/22/2023	Virginia	3-1	*	*	1	0	2	1	.353	1	.588	0	0-0	0	0	54
10/01/2023	at NC State	3-1	*	*	1	0	2	2	.368	2	.632	0	0-0	0	0	73
10/07/2023	Duke	1-0	*	*	0	0	0	1	.350	0	.600	0	0-0	0	0	84
10/10/2023	Oberlin	6-0	*	*	0	1	1	3	.304	0	.522	0	0-0	0	0	28
10/13/2023	at Virginia Tech	1-0	*	*	1	0	2	1	.333	1	.542	1	0-0	0	0	77
10/17/2023	at Michigan	3-0	*	*	1	1	3	3	.333	2	.556	0	0-0	0	0	75
Totals		29-7	13	13	9	3	21	27	.333	15	.556	3	1-1	0	0	936

Games Played	Shots per game	Assists per game	Goals per game	Points per game
13	2.08	0.23	0.69	1.62



### #22 SPICER, Nolan

Date	Opponent	SCORE	GP	GS	G	A	PTS	SH	SH%	SOG	SOG%	GW	<b>PK-ATT</b>	YC	RC	MIN
08/24/2023	Indiana	1-1	*		0	0	0	0	.000	0	.000	0	0-0	0	0	9
08/27/2023	IUPUI	5-0	*		0	0	0	0	.000	0	.000	0	0-0	0	0	22
09/05/2023	Detroit Mercy	1-0	*		0	0	0	1	.000	0	.000	0	0-0	0	0	30
09/09/2023	Clemson	3-2	*		0	0	0	2	.000	2	.667	0	0-0	0	0	26
09/12/2023	Michigan St.	0-1	*		0	0	0	0	.000	0	.667	0	0-0	0	0	22
09/15/2023	at North Carolina	1-1	*		0	0	0	0	.000	0	.667	0	0-0	0	0	38
09/19/2023	at Akron	0-0	*		0	0	0	0	.000	0	.667	0	0-0	0	0	59
09/22/2023	Virginia	3-1	*	*	0	0	0	1	.000	1	.750	0	0-0	0	0	54
10/01/2023	at NC State	3-1	*		0	0	0	0	.000	0	.750	0	0-0	0	0	24
10/10/2023	Oberlin	6-0	*	*	0	1	1	2	.000	1	.667	0	0-0	0	0	50
10/13/2023	at Virginia Tech	1-0	*		0	0	0	0	.000	0	.667	0	0-0	0	0	34
10/17/2023	at Michigan	3-0	*	*	0	1	1	0	.000	0	.667	0	0-0	0	0	73
Totals		27-7	12	3	0	2	2	6	.000	4	.667	0	0-0	0	0	435

Games Played	Shots per game	Assists per game	Goals per game	Points per game
12	0.50	0.17	0.00	0.17



### #24 GREEN, Sebastian

Date	Opponent	SCORE	GP	GS	G	Α	PTS	SH	SH%	SOG	SOG%	GW	<b>PK-ATT</b>	YC	RC	MIN
08/24/2023	Indiana	1-1	*		0	0	0	0	.000	0	.000	0	0-0	0	0	38
08/27/2023	IUPUI	5-0	*		0	0	0	1	.000	0	.000	0	0-0	0	0	38
09/01/2023	NIU	1-0	*		0	0	0	0	.000	0	.000	0	0-0	1	0	26
09/05/2023	Detroit Mercy	1-0	*	*	0	0	0	2	.000	0	.000	0	0-0	0	0	42
09/09/2023	Clemson	3-2	*		0	0	0	0	.000	0	.000	0	0-0	0	0	33
09/12/2023	Michigan St.	0-1	*		0	0	0	0	.000	0	.000	0	0-0	0	0	18
09/15/2023	at North Carolina	1-1	*		0	0	0	0	.000	0	.000	0	0-0	0	0	21
09/19/2023	at Akron	0-0	*		0	0	0	0	.000	0	.000	0	0-0	0	0	58
09/22/2023	Virginia	3-1	*	*	0	0	0	1	.000	0	.000	0	0-0	0	0	64
10/01/2023	at NC State	3-1	*		0	0	0	0	.000	0	.000	0	0-0	0	0	42
10/07/2023	Duke	1-0	*		0	0	0	1	.000	0	.000	0	0-0	0	0	56
10/10/2023	Oberlin	6-0	*	*	0	0	0	0	.000	0	.000	0	0-0	0	0	56
10/13/2023	at Virginia Tech	1-0	*		0	0	0	0	.000	0	.000	0	0-0	0	0	40
10/17/2023	at Michigan	3-0	*		0	0	0	1	.000	0	.000	0	0-0	0	0	41
Totals		29-7	14	3	0	0	0	6	.000	0	.000	0	0-0	1	0	567

Games Played	Shots per game	Assists per game	Goals per game	Points per game
14	0.43	0.00	0.00	0.00



### #27 BORSO, Wyatt

Date	Opponent	SCORE	GP	GS	G	Α	PTS	SH	SH%	SOG	SOG%	GW	<b>PK-ATT</b>	YC	RC	MIN
08/24/2023	Indiana	1-1	*		0	0	0	0	.000	0	.000	0	0-0	0	0	31
08/27/2023	IUPUI	5-0	*		0	1	1	0	.000	0	.000	0	0-0	1	0	19
09/01/2023	NIU	1-0	*		0	0	0	1	.000	0	.000	0	0-0	0	0	24
10/10/2023	Oberlin	6-0	*	*	0	1	1	2	.000	1	.333	0	0-0	0	0	58
10/17/2023	at Michigan	3-0	*		0	0	0	0	.000	0	.333	0	0-0	0	0	11
Totals	·	16-1	5	1	0	2	2	3	.000	1	.333	0	0-0	1	0	140

Games Played	Shots per game	Assists per game	Goals per game	Points per game
5	0.60	0.40	0.00	0.40



### **#28 LEGENDRE, Nicholas**

Date	Opponent	SCORE	GP GS	5 G	A	PTS	SH	SH%	SOG	SOG%	GW	PK-ATT	YC	RC	MIN
08/24/2023	Indiana	1-1	*	0	0	0	0	.000	0	.000	0	0-0	0	0	1
08/27/2023	IUPUI	5-0	*	0	0	0	0	.000	0	.000	0	0-0	0	0	11
09/01/2023	NIU	1-0	*	0	0	0	0	.000	0	.000	0	0-0	0	0	1
09/05/2023	Detroit Mercy	1-0	*	0	0	0	0	.000	0	.000	0	0-0	0	0	7
09/12/2023	Michigan St.	0-1	*	0	0	0	0	.000	0	.000	0	0-0	0	0	10
09/19/2023	at Akron	0-0	*	0	0	0	0	.000	0	.000	0	0-0	0	0	13
10/10/2023	Oberlin	6-0	*	1	1	3	1	1.000	1	1.000	0	0-0	0	0	41
Totals		14-2	70	1	1	3	1	1.000	1	1.000	0	0-0	0	0	81

Games Played	Shots per game	Assists per game	Goals per game	Points per game
7	0.14	0.14	0.14	0.43



### #31 DOWD, Bryan

Date	Opponent	SCORE	GP	GS	G	A	PTS	SH	SH%	SOG	SOG%	GW	<b>PK-ATT</b>	YC	RC	MIN
08/24/2023	Indiana	1-1	*	*	0	0	0	0	.000	0	.000	0	0-0	0	0	90
08/27/2023	IUPUI	5-0	*	*	0	0	0	0	.000	0	.000	0	0-0	0	0	90
09/01/2023	NIU	1-0	*	*	0	0	0	0	.000	0	.000	0	0-0	0	0	90
09/05/2023	Detroit Mercy	1-0	*	*	0	0	0	0	.000	0	.000	0	0-0	0	0	90
09/09/2023	Clemson	3-2	*	*	0	0	0	0	.000	0	.000	0	0-0	0	0	90
09/12/2023	Michigan St.	0-1	*	*	0	0	0	0	.000	0	.000	0	0-0	0	0	90
09/15/2023	at North Carolina	1-1	*	*	0	0	0	0	.000	0	.000	0	0-0	0	0	90
09/19/2023	at Akron	0-0	*	*	0	0	0	0	.000	0	.000	0	0-0	0	0	90
09/22/2023	Virginia	3-1	*	*	0	1	1	0	.000	0	.000	0	0-0	0	0	90
10/01/2023	at NC State	3-1	*	*	0	0	0	0	.000	0	.000	0	0-0	0	0	90
10/07/2023	Duke	1-0	*	*	0	0	0	0	.000	0	.000	0	0-0	0	0	90
10/13/2023	at Virginia Tech	1-0	*	*	0	0	0	0	.000	0	.000	0	0-0	0	0	90
10/17/2023	at Michigan	3-0	*	*	0	0	0	0	.000	0	.000	0	0-0	0	0	90
Totals		23-7	13	13	0	1	1	0	.000	0	.000	0	0-0	0	0	1170

Games Played Shots per ga			er game		Ass	sists per ga	ame	Goa	game	Points per game				
13 0			0.00	0.08					0.00	0.08				
Date	Орро	nent	SCORE	GP	GS	Minutes	GA	GAAVG	Saves	Save%	W	LT	SHO/CBO	
08/24/2023	India	na	1-1	*	*	90:00	1	1.00	4	.800	0	0 1	0/0	
08/27/2023	IUPUI		5-0	*	*	90:00	0	0.00	2	1.000	1	0 1	1/0	
09/01/2023	NIU		1-0	*	*	90:00	0	0.00	1	1.000	2	0 1	1/0	
09/05/2023	Detroit Mercy		1-0	*	*	90:00	0	0.00	1	1.000	3	0 1	1/0	
09/09/2023	Clem	son	3-2	*	*	90:00	2	2.00	3	.600	4	0 1	0/0	
09/12/2023	Michigan St.		0-1	*	*	90:00	1	1.00	2	.667	4	1 1	0/0	
09/15/2023	at North Carolina		1-1	*	*	90:00	1	1.00	4	.800	4	1 2	0/0	
09/19/2023	at Ak	ron	0-0	*	*	90:00	0	0.00	12	1.000	4	1 3	1/0	
09/22/2023	Virgir	nia	3-1	*	*	90:00	1	1.00	5	.833	5	1 3	0/0	
10/01/2023	at NC	State	3-1	*	*	90:00	1	1.00	4	.800	6	1 3	0/0	
10/07/2023	Duke		1-0	*	*	90:00	0	0.00	3	1.000	7	1 3	1/0	
10/13/2023	at Vir	ginia Tech	1-0	*	*	90:00	0	0.00	1	1.000	8	1 3	1/0	
10/17/2023	at Michigan		3-0	*	*	90:00	0	0.00	2	1.000	9	1 3	1/0	
Totals				13	13	1170:00	7	0.54	44	.863	9	13	7/0	



## 2023 NOTRE DAME MEN'S SOCCER BROADCAST ROSTER



#0 Simone Baravelli Jr. • GK • Verona, Italy

#1 Owen Cornell

So. • GK • La Grange, IL

#7 Ethan O'Brien

GS • M • Bellevue, Washington

#13 Bryce Boneau

Jr. • M • Keller, Texas

#19 Michael Rossi

Jr. • F • Glen Ellyn, Illinois

#25 Nico Bartlett

Fr. • M • Bloomingdale, Illinois







#12 Daniel Boateng So. • M • Carpinteria, CA/Accra, Ghana



#18 Josh Ramsey Jr. • D • Plano, Texas



#24 Sebastian Green So. • M/D • Monterey, California



#**30 Liam Egan** Jr. • GK • Louisville, Kentucky



Chad Riley Head Coach



Mike Graczyk



Assistant Coach

#31 Bryan Dowd Sr. • GK • Willow Springs, Illinois



#2 Mitch Ferguson So. • D • Glen Carbon, IL



#8 Matthew Radivojsa Sr. • M • Oakville, Ontario



#14 Mo Williams GS • D • West Orange, New Jersey





#26 Jack Flanagan Fr. • F • Rancho Palos Verdes, California




Fr. • D • Longboat Key, Florida



Jeff Rowland Assistant Coach



#3 Sean McDowd Fr. • D • Lake Oswego, Oregon



#15 Paddy Burns

#21 Matthew Roou





#20 Nate Zimmermann Fr. • F • Mendham, New Jersey



#27 Wyatt Borso So. • F • Aurora, Illinois



**#33 Michael Pellegrino** Sr. • M • Wenonah, New Jersey

种


**NDMenSoccer** 



#4 Jack Ross Fr. • D • Naples, Florida



#10 Matthew McLaughlin Sr. • M • Broadview Heights, Ohio



#16 KK Baffour So. • D • Southport, CT/Kumas, Ghana Jr. • D • Crumlin, Northern Ireland



#22 Nolan Spicer Fr. • M • Bay Village, Ohio



#28 Nicholas Legendre So. • F • Rio Rancho, New Mexico



#29 Cleveland Sellers IV Jr. • D • Charlotte, NC



#5 Kyle Genenbacher

Jr. • D • Farmington, Missouri



#17 Mateo Acosta Jr. • D • Skokie, Illinois



#23 Alex Salvino Sr. • F • Western Springs, Illinois









