Roby Hamman (International) (I

#2 NOTRE DAME (12-2-4, 6-0-2 ACC)

NCAA CHAMPIONSHIPS ROUND OF 16 - WESTERN MICHIGAN

	GAME INFORMATION						
		Sunday, November 26 at 5 PM ET	Alumni Stadium - South Bend, Ind.				
,	TV	ESPN +	Live Stats at FightingIrish.com				

			THE SERIES
A	All-Time vs. WMU	ND Leads, 8-3-2	Last: L, 0-1 (Sept. 7, 1999)

THE COACHES						
	Head Coach	At School (Years)	Overall (Years)			
ND	Chad Riley	62-38-15 (6th)	113-64-29 (11th)			
WMU	Chad Wiseman	123-55-30 (11th)	176-80-36 (15th)			

SCHEDULE/RESULTS									
Date	ND Rank	Opponent	TV	Time/Result					
8/24		#2 INDIANA	ACCNX	D, 1-1					
8/27		IUPUI	ACCNX	W, 5-0					
9/1		NIU	ACCNX	W, 1-0					
9/5	#20	DETROIT MERCY	ACCNX	W, 1-0					
9/9	#20	CLEMSON \$	ACCNX	W, 3-2					
9/12	#10	MICHIGAN STATE	ACCN	L, 0-1					
9/15	#10	at UNC \$	ACCNX	D, 1-1					
9/19	#15	at #4 Akron	FL0	D, 0-0					
9/22	#15	RV VIRGINIA \$	ACCN	W, 3-1					
10/1	#15	at NC State \$	ACCNX	W, 3-1					
10/7	#11	#14 DUKE \$	ACCNX	W, 1-0					
10/10	#8	OBERLIN	ACCNX	W, 6-0					
10/13	#8	at Virginia Tech \$	ACCN	W, 1-0					
10/17	#6	at Michigan	BTN+	W, 3-0					
10/20	#6	at #3 Wake Forest \$	ACCN	D, 1-1					
10/27	#5	#20 PITT \$	ACCNX	W, 6-0					
11/5	#2	Louisville (ACC QF)	ACCN	L, 3-4					
11/19	#2	Kentucky (NCAA 2nd Round)	ESPN+	W, 2-0					
11/26	#2	W. Michigan (NCAA 3rd Round)	ESPN+	5 PM					

All times Eastern. Home games in **BOLD CAPS** played at Alumni Stadium in South Bend, Ind.

\$ - ACC Game

	NOTRE DAME: BY THE NUMBERS
32	Consecutive matches the Irish are unbeaten in when scoring the first goal of the match with a record of 31-0-1. The streak stretches back to the 2021 season. The last time Notre Dame lost a match after scoring first came against Michigan State in a 4-3 defeat on Sept. 14, 2021.
29	Goal differential for Notre Dame entering Sunday, as the Irish have outscored the opposition 41-12 on the season. The +29 goal differential is the seventh best in the country.
28	Home matches for the Irish in NCAA Tournament history. ND is 16-8-4 when playing at home in the NCAA Championships and have advanced to the next round in 19 of the 28 matches.
24	NCAA Championship appearances earned by Notre Dame since 1988. Notre Dame has appeared in 20 of the last 23 tournaments.
22	Wins the Irish have accrued in program history in the NCAA Championship. The Irish have an overall record of 22-20-5.
19	Goals scored by the Irish over the eight regular season conference matches, the most by any ACC team in league play this season.
14	Sunday evening will be the 14th between Notre Dame and Western Michigan in program history, with the Irish holding an 8-3-2 advantage in the series. Sunday will mark the first time the two teams meet in an NCAA Championship match.
10	Goals apiece from the junior attacking duo of Matthew Roou and Eno Nto. The two are tied for second in the ACC in goals for the season.
10	Clean sheets during the 2023 campaign for a percentage of .556, which ranks fourth in the country for shutout percentage.
9	Clean sheets on the season recorded by Bryan Dowd, which ranks fifth in the country and leads the ACC. Dowd also has an elite save percentage, ranking eighth in the country (.821) despite facing some of the top attacks.
2	National seed earned by the Irish, marking the first time that Notre Dame has been the No. 2 overall seed. The 2023 NCAA Tournament marks the 15th time the Irish have earned one of the top-16 national seeds.
1	With just one loss through 16 matches, the Irish capped off their best regular season in the Chad Riley era and had the fewest losses in a regular season since the 2013 season.
1	Notre Dame men's soccer national championship, earned by way of a 2-1 win over Maryland in the final game of the 2013 NCAA College Cup in West Chester, Pennsylvania.
1	Loss over the last 12 matches for the Irish heading into the NCAA Tournament. Notre Dame is 8-1-3 over the last 12 outings.



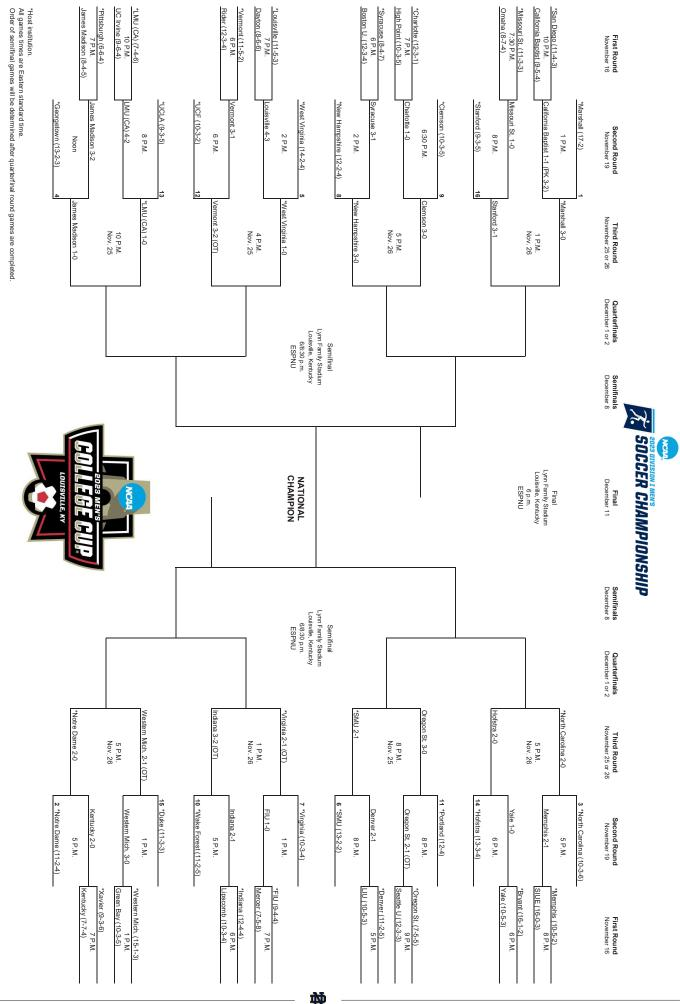
NCAA ROUND OF 16 - WESTERN MICHIGAN

2023 NOTRE DAME ROSTER

No.	Name	Pos.	Yr.	Ht.	Wt.	Hometown/Previous School
0	Simone Baravelli	GK	JR	6-1	180	Educandato Statale Agli Angeli
1	Owen Cornell	GK	SO	6-0	167	La Grange, IL / Lyons Township
2	Mitch Ferguson	D	SO	6-4	190	Glen Carbon, IL / Baker Web Academy
3	Sean McDowd	D	FR	6-0	165	Lake Oswego, OR / Lake Oswego
4	Jack Ross	D	FR	6-3	190	Naples, FL / Shattuck St. Mary's School
5	Kyle Genenbacher	D	JR	5-10	182	Farmington, MO / Farmington
6	Wyatt Lewis	M	SO	6-1	170	St. Charles, MO / St. Louis Priory School
7	Ethan O'Brien	М	GS	5-11	145	Bellevue, WA / Eastside Catholic / New Albany
8	Matthew Radivojsa	М	SR	5-10	150	Oakville, ON / Saint Thomas Aquinas
9	Eno Nto	F	JR	5-11	157	Derby, England / Repton School
10	Matthew McLaughlin	М	SR	6-0	160	Broadview Heights, OH / Saint Ignatius
11	Daniel Russo	F	SR	6-0	165	Jackson, NJ / Jackson Memorial
12	Daniel Boateng	М	SO	5-6	140	Carpinteria, California & Accra, Ghana / Cate School
13	Bryce Boneau	М	JR	5-10	160	Keller, TX / Keller
14	Mo Williams	D	GS	6-2	190	West Orange, NJ / West Orange
15	Paddy Burns	D	SR	6-0	175	Crumlin, Northern Ireland / St. Malachy's College
16	KK Baffour	M	SO	5-8	145	Southport, Connecticut & Kumasi, Ghana / The Taft School
17	Mateo Acosta	D	JR	6-0	165	Skokie, IL / Niles West
18	Josh Ramsey	D	JR	6-0	190	Plano, TX / Texas Connections Academy
19	Michael Rossi	F	JR	6-5	225	Glen Ellyn, IL / Glenbard West
20	Nate Zimmermann	F	FR	5-9	150	Mendham, NJ / Players Development Academy
21	Matthew Roou	F	JR	5-10	155	Germantown, WI / Laurel Springs
22	Nolan Spicer	М	FR	5-8	150	Bay Village, OH / Saint Ignatius
23	Alex Salvino	F	SR	6-3	190	Western Springs, IL / Lyons Township
24	Sebastian Green	М	SO	5-9	155	Monterey, California / Northwood School (NY)
25	Nico Bartlett	М	FR	5-5	151	Bloomingdale, IL / Lake Park
26	Jack Flanagan	F	FR	5-10	155	Rancho Palos Verdes, CA / Palos Verdes
27	Wyatt Borso	F	SO	6-1	180	Aurora, Illinois
28	Nicholas Legendre	F	SO	5-9	150	Rio Rancho, New Mexico / Cleveland
29	Cleveland Sellers IV	D	JR	6-2	170	Charlotte, NC / Northwest School of the Arts
30	Liam Egan	GK	JR	6-5	165	Louisville, KY / Bridgton Academy
31	Bryan Dowd	GK	SR	6-3	175	Willow Springs, IL / Fenwick
32	Lukas Kamrath	D	FR	6-4	200	Longboat Key, FL
33	Michael Pellegrino	М	SR	6-0	175	Wenonah, NJ / YSC Academy

HC	Chad Riley	6th	Notre Dame '04
AC	Mike Graczyk	4th	New Mexico '07
AC	Jeff Rowland	3rd	New Mexico '06

Egan	EE-gan
Genenbacher	gen-en-BOCK-er
Graczyk	GRAY-zack
Legendre	le-jen-DREE
Eno Nto	EN-oh IN-tow
Radivojsa	rad-ih-VOY-suh
Roou	rue



 \odot 2023 National Collegiate Athletic Association. No commercial use without the NCAA's written permission.



Notre Dame Record in

2023 Season

IRISH FACTS & FIGURES

• The No. 2 overall seed Notre Dame Fighting Irish welcome Western

Michigan to Alumni Stadium for a 5 p.m. match on Sunday, Nov. 26 with a trip to the NCAA Championship Quarterfinals on the line. The match

SETTING THE STAGE



ATLANTIC REGION

	ACC	Overall
Wake Forest	4-1-3	11-3-5
Clemson	4-2-2	11-3-5
Syracuse	2-1-5	9-5-7
Louisville	2-4-2	12-6-3
NC State	1-5-2	6-9-3
Boston College	0-5-3	3-9-5

COASTAL REGION

	ACC	Overall
Notre Dame	6-0-2	12-2-4
Virginia	5-2-1	11-3-4
Duke	4-3-1	10-4-3
North Carolina	2-3-3	11-3-6
Pitt	2-3-3	6-7-4
Virginia Tech	2-5-1	4-9-4

ACC Preseason Coaches Poll

Atlantic Division 1. Clemson (5), 58 2. Wake Forest (3), 56 3. Syracuse (4), 53 4. Louisville, 34 5. Boston College, 23 6. NC State, 22

Coastal Division

1. Pitt (5), 56 2. Duke (3), 51 3. Virginia (3), 50 4. North Carolina (1), 39 **5. Notre Dame, 28** 6. Virginia Tech, 22

ACC PRESEASON WATCH LIST

Augustine Boadi, So., M, Boston College Ousmane Sylla, Sr., M, Clemson Nick Pariano, Sr., M, Duke Sander Roed, Jr., M, Louisville Sam Williams, So., M, North Carolina Will Buete, Jr., M, NC State **Paddy Burns, Sr., D, Notre Dame** Filip Mirkovic, Sr., M, Pitt Giona Leibold, Jr., M, Syracuse Leo Afonso, Sr., F, Virginia Connor Jordan-Hyde, R-Sr., GK, Virginia Tech

Hosei Kijima, Sr., M, Wake Forest

will air on ESPN+. THE IRISH IN THE NCAA CHAMPIONSHIP • Notre Dame is playing in its 24th NCAA Championship in 2023 and have played in the tourney in 20 of the last 23 seasons. The Irish have an overall record of 22-20-5 in the NCAA Away3-0-3 Championships. • Notre Dame is 16-8-4 when playing at home in NCAA Tournament Neutral0-0-0 play in program history and has advanced to the next round 19 times. • With the win over Kentucky on Nov. 19, the Irish are 13-8-2 in their Vs. Ranked teams 2-0-3 opening NCAA Tournament matches in program history and have advanced to the next round 15 times. • The Irish have advanced to the round of 16 on 12 occasions and have Scoring first......11-0-1 made five quarterfinals. • Notre Dame's No. 2 national seed is the highest the program has earned since being the top-seed during the 2014 season. Opponent scores first 1-2-2 The last time the Irish were in the NCAA Tournament they advanced Leading at halftime8-0-0 to the College Cup for the second time in program history, coming in the 2021 season. Trailing at halftime1-2-1 • Notre Dame won the College Cup in 2013, defeating Maryland by a score of 2-1 to capture the title. It was the program's only trip to the College Cup. In overtime.....0-0-0 THE WESTERN MICHIGAN SERIES • The Irish and Wildcats will meet on the pitch for the eighth time on Sunday evening. • The Irish lead the Broncos in the all-time series at 8-3-2. Scoring 1 goal......4-0-3 Scoring 2 goals 1-0-0 · Notre Dame and Western Michigan haven't played in a regular season or postseason match since the 1999 season. •The Irish are 6-1-1 against the Broncos when playing in South Bend. Scoring 3 or more goals7-1-0 • Sunday will mark the first time the two teams meet in an NCAA Championship match. Allowing 1 goal......2-1-3 LAST TIME OUT Allowing 2 goals.....1-0-0 • Notre Dame defeated Kentucky by a score of 2-0 in the second round of the NCAA Tournament at Alumni Stadium to open NCAA postseason Allowing 3 or more goals......0-1-0 play for the Irish. • The dominated possession and the run of play for large spells of the One-goal games5-2-0 match and scored the opener in the 49th minute off a goal from Bryce Boneau. • The Irish tacked on another goal when Nolan Spicer rounded the keeper and finished into an empty net in the 79th minute to secure the Three-plus goal games 4-0-0 victory. ATTACKING CLINIC Wins more corners8-2-1 Notre Dame's attack has been one of the best in the country and also • The lish rank ninth in the country in goals (2.28), seventh in assists per game (2.56) and seventh in goal differential (+29). Opp. wins more corners 4-0-3 Corners are equal.....0-0-0 • The 2.28 goals per match are the most for a Notre Dame teams since averaging (2.36) during the 2012 season. More shots than opp......8-2-0 • Sixteen different Irish players have scored a goal this season and 22 have recorded at least one point. Opp. has more shots......4-0-4 • Notre Dame has been shutout just twice this season and has scored 11 goals over its last three matches. Shots are the same.....0-0-0 STRONG STARTS • Notre Dame has made it a habit of jumping out to an early lead this More saves than opp......4-0-4 season, as the Irish have scored the opening goal in 12 of 18 matches in 2023. Opp. has more saves......7-2-0 • Ten of the 12 opening goals have come in the first 45 minutes of play. •The guickest goal to start a match came from Matthew Roou in the 4th Saves are the same......1-0-0 minute in the win over Clemson. • The Fighting Irish are unbeaten when scoring the opening goal over the last 32 occurrences, posting a record of 31-0-1 spanning back to the In August1-0-1 early stages of the 2021 season. In September......4-1-2 FIGHT TO THE FINISH • As good as the Irish have been at the beginning of matches, they have been even better in the final 45 minutes of play. • Notre Dame has outscored its opponents by a combined score of 25-5 In November.....1-1-0 in second halves this season. •The Irish have allowed second half goals in just three matches this Day Games0-0-0 season while having scored in the final 45 minutes of play in 12 outings.

ys. Night Games......12-2-4

₩ 4

IRISH FACTS & FIGURES

ACC Honors	SET-PIECE SUCCESS	
OPOY - Forster Ajago, Gr., F, Duke	• ND has excelled on both ends of the field on set pieces during the	CAREER HAT TRICKS AT ND
DPOY - Garrison Tubbs, Sr., D, Wake Forest	2023 season. •The Irish defense has allowed four goals off set pieces all season	Player Opponent (Date) Goals
Mid of the Year – Jeorgio Kocevski, Sr.,	while in attack 15 of the team's 41 goals have come via a set piece.	Eno Nto (1) Pitt (10/27/23) 4
Syracuse; Mouhameth Thiam, Sr., Virginia	• Notre Dame has scored off five free kicks, five corners, three penalty	
GK of the Year – Bryan Dowd, Sr., Notre Dame	kicks and two from throw-ins.	Matthew Roou (1) IUPUI (8/27/23) 3
FR of the Year – Stephen Annor Gyamfi, F, UVA Coach of the Year - Chad Riley, Notre Dame	DOMINATING DEFENSE	Daniel Russo (1) Michigan (10/25/23) 3
Coach of the fear - Chad Riley, Notre Dame	• The Fighting Irish have allowed just 12 goals through 18 matches	
2023 All-ACC Team	during the 2023 campaign.The 0.667 goals against average ranks second in the ACC and fifth	Honova 9. Avvoyda
First Team	in the country.	<u>Honors & Awards</u>
Ousmane Sylla, Sr., F, Clemson	• With 10 shutouts over 18 matches, the Irish are fourth in the country in shutout percentage with a mark 55.6.	KK Baffour (So./M)
Forster Ajago, Gr., F, Duke	• Notre Dame has given up just one or no goals in 16 of 18 matches	2022 ACC All-Freshman Team
Nick Pariano, Sr., F, Duke	this season.	
Quenzi Huerman, Gr., F, North Carolina	•The nine shutouts are the most the Irish have recorded in a regular season since posting nine during the 2007 season.	Bryce Boneau (Jr./M) 2023 All-ACC Third Team
Bryan Dowd, Sr., GK, Notre Dame Matthew Roou, Jr., F, Notre Dame	• Notre Dame's eight goals allowed in the regular season are the	
Filip Mirkovic, Sr., M, Pitt	fewest the Irish have given up since the 2004 season in which they	Paddy Burns (Sr./D)
Jeorgio Kocevski, Sr., M, Syracuse	allowed seven goals.	ACC Defensive Player of the Week (10/19/21)
Stephen Annor Gyamfi, Fr., F, Virginia	DOWD DELIVERS	Bryan Dowd (Sr./GK)
Mouhameth Thiam, Sr., M, Virginia	• Bryan Dowd has been masterful in goal this season for the Irish,	2023 ACC GK of the Year
Garrison Tubbs, Sr., D, Wake Forest	making a claim as one of the top goalies in the country despite playing some of the best attacking units in the nation.	2023 All-ACC First Team
a 17	• The senior ranks fifth in the country in shutouts (9) and eighth in	• 2021 ACC All-Tournament Team
Second Team Prandon Parrich Sr. M. Clamson	save percentage (.821).	ACC Defensive Player of the Week (9/26/23)
Brandon Parrish, Sr., M, Clemson Ulfur Bjornsson, Fr., F, Duke	• The shot stopper has 58 career starts while appearing in 59 matches over his previous three seasons in South Bend.	Kyle Genenbacher (Jr./D)
Amir Daley, Sr., D, Duke	• Dowd has amassed 155 career saves and has recorded 22 clean	2023 All-ACC Third Team
Julian Eyestone, Fr., GK, Duke	sheets over his time in South Bend.	
Damien Barker-John, So., F, Louisville	•The senior produced his best performance of his career in the 0-0 draw at Akron, making a career-high 12 saves to keep the clean	Eno Nto (Jr./F) • 2023 All-ACC Second Team
Sander Roed, Jr., M, Louisville	sheet intact.	College Soccer News National Player of the Week
Riley Thomas, Sr., D, North Carolina	• The 12 saves are the most by an ACC goalkeeper in the regular	(10/31/23)
Eno Nto, Jr., F, Notre Dame	season and the third most of any goalie at the DI level.	• TopDrawerSoccer National Player of the Week (10/31/23)
Trace Alphin, Jr., GK, Wake Forest	TOP OF THE TABLE	ACC Offensive Player of the Week (10/31/23)
Jahlane Forbes, Sr., M, Wake Forest Hosei Kijima, Sr., M, Wake Forest	• The Irish captured their second ACC Coastal Division title in program	Nolan Spicer (Fr./F)
Roald Mitchell, Jr., F, Wake Forest	history after the draw against No. 3 Wake Forest. The program now has three ACC regular season titles, also winning in 2014 and 2013.	2023 All-Freshman Team
noura miterien ship i prane i orest	• Notre Dame is coming off its best regular season in ACC play,	Lash Davis and (In (D)
Third Team	finishing with its first undefeated year in league action with a record	Josh Ramsey (Jr./D) • 2021 TopDrawerSoccer Freshman Best XI First Team
Joran Gerbet, Jr., M, Clemson	of 6-0-2. • This marked Notre Dame's first undefeated regular-season	2021 All-ACC Freshman Team
Pape Mar Boye, Fr., D, Clemson	conference record since going 7-0-4 in the Big East in 2011.	 Four-time TopDrawerSoccer Team of the Week
Nathan Richmond, So., F, Clemson	• Notre Dame scored 19 goals in regular season ACC play, which were the most of any team in the ACC over the eight matches.	Matthew Roou (Jr./F)
Antino Lopez, Sr., D, Duke Josh Jones, Jr., D, Louisville	• The Irish posted a +13 goal differential over the eight ACC matches,	• 2023 All-ACC First Team
Sam Williams, So., M, North Carolina	which ranked first in the conference.	• 2021 TopDrawerSoccer Freshman Best XI Second Team
Bryce Boneau, Jr., M, Notre Dame	ROOU'S RUN OF FORM	2021 All-ACC Freshman Team
Kyle Genenbacher, Jr., D, Notre Dame	• Junior Matthew Roou is a prominent force in the Irish attack through	 Ranked #17 in TopDrawerSoccer Freshman Rankings Two-time ACC Offensive Player of the Week
Daniel Russo, Sr., M, Notre Dame	this season, producing 23 points off 10 goals and three assists.	• Two-time ACC Oriensive Player of the week
Jackson Gilman, So., D, Pitt	• The junior ranks second in the ACC in goals per game (.63) and third in total goals (10).	Daniel Russo (Jr./A)
Lorenzo Boselli, Sr., M, Syracuse	• Roou's hat trick in the win over IUPUI was the first of his career and	2023 All-ACC Third Team
All-Freshman Team	the first of the season for the Irish.	 2022 All-ACC Third Team College Soccer News National Player of the Week
Xavier O'Neil, M, Boston College	• The junior forward finished with seven points off three goals and an assist, becoming the first Notre Dame player to record seven or more	(11/1/22)
Pape Mar Boye, D, Clemson	points in a match since Dave Donohue also had seven points against	ACC Offensive Player of the Week (11/1/22)
Ulfur Bjornsson, F, Duke	Marquette on Sept. 11, 2008.	Mo Williams (CS/D)
Julian Éyestone, GK, Duke	• Roou currently has 21 career goals to go along with 10 career assists, totaling 52 career points for the forward.	Mo Williams (GS/D) • 2020-21 Big East Tournament's Most Outstanding
Hakim Karamoko, M, NC State		Defensive Player
Nolan Spicer, F, Notre Dame	NTO'S HISTORIC NIGHT	
Albert Thorsen, F, Pitt	• Eno Nto scored a career-high four goals in the 6-0 victory over No. 20 Pitt in the season finale.	
Stephen Annor Gyamfi, F, Virginia Brendan Lambe, M, Virginia	• The four-goal performance represented the most goals from	
Noe Uwimana, D, Virginia Tech	an Irish player in a match since Joseph Lapira scored four against	
Liam O'Gara, M, Wake Forest	Indiana on Sept. 3, 2006.Nto's four goals are the most any player in the ACC has scored in	
	a match this season and the forward is one of three players at the	
	men's DI level to score four goals in a game this season.	
	 Nto was named the ACC Offensive Player of the Week, College Soccer News National Player of the Week and Top Drawer Soccer 	
	National Player of the Week after the performance.	
	• The junior is now tied for the team lead for goals on the season with	
	10 and has 17 goals in his Notre Dame career.	

种 5

CHAD RILEY - MCFARLAND FAMILY MEN'S HEAD SOCCER COACH



CHAD RILEY PROFILE

- Hire Date: Jan. 4, 2018
- Career Record: 114-64-29 (.621)
- ND Record: 63-38-15 (.608)
- NCAA Tournament Appearances: 8 (4, Notre Dame head coach, 4 Dartmouth head coach)
- Hometown: Houston, Texas
- Education: Theology
- Maritial Status: Wife Caitlin
- **Children**: Georgina, Prescott, Bernadette

COACHING	
EVDEDIENIC	-

<u>EXPER</u>	<u>IENCE</u>
2004	Assistant Coach
	Oberlin College
2005	Assistant Coach
	St. John's University
2006-11	Assistant Coach
	University of Notre
	Dame
2012	Assistant Coach
	Dartmouth College
2013-2017	Head Coach
	Dartmouth College
2018-present	t Head Coach
	University of Notre Dame
PLAYIN	IG
EXPER	
	University of Notre Dame
	BIG FAST Conference

```
000-03 University of Notre Dame
BIG EAST Conference
3-Time All-BIG EAST
2003 Notre Dame Captain
```

Year	School	Record	Postseason/Honors/Final Ranking
2004	Oberlin (assistant)	9-8-3	
Totals Oberlin As	sistant	9-8-3 (.525)	1 season
2005	St. John's (assistant)	11-6-5	NCAA Round of 16
Totals St. John's Assista	nt	11-6-5 (.614)	1 season
2006	Notre Dame (assistant)	15-6-2	NCAA Quarterfinals #6 NSCAA
2007	Notre Dame (assistant)	14-5-5	NCAA Quarterfinals #6 NSCAA
2008	Notre Dame (assistant)	12-7-2	NCAA Second Round #16 NSCAA
2009	Notre Dame (assistant)	11-8-4	NCAA Second Round
2010	Notre Dame (assistant)	10-6-4	NCAA Second Round #21 NSCAA
2011	Notre Dame (assistant)	9-5-4	
Totals Notre Dame Assis	stant	71-37-21 (.632)	6 seasons
2012	Dartmouth (assistant)	9-7-0	
Totals Dartmouth Assis	tant	9-7-0 (.632)	1 season
2013	Dartmouth	6-7-4	
2014	Dartmouth	12-5-2	Ivy League Champion NCAA Second Round #25 NSCAA Ivy League Coach of the Year
2015	Dartmouth	12-6-1	Ivy League Champion NCAA Second Round
2016	Dartmouth	9-5-5	Ivy League Coach of the Year Ivy League Champion NCAA Second Round
2017	Dartmouth	12-3-2	Ivy League Champion NCAA Second Round #23 United Soccer Coaches Ivy League Coach of the Year
Totals	l Coo dh	51-26-14 (.637)	5 seasons
Dartmouth Head	Notre Dame	11-7-3 (.595)	NCAA Quarterfinal #8 United Soccer Coaches
2019	Notre Dame	10-8-1 (.553)	NCAA First Round
2020-21	Notre Dame	8-9-0 (.471)	
2021	Notre Dame	14-5-5 (.696)	NCAA College Cup ACC Tournament Champion
2022	Notre Dame	8-7-2 (.529)	
2023	Notre Dame	12-2-4 (.778)	ACC Coach of the Year
Totals McFarland Famil Head Soccer Coac	•	63-38-15 (.608)	6 seasons

2023 NOTRE DAME MEN'S SOCCER

NCAA ROUND OF 16 - WESTERN MICHIGAN

2023 NCAA TEAM RANKINGS

Statistic	National Rank	Conference Rank	Value National Leader	Value Conference Leader	Value
Assists Per Game (202 ranked)	7	1	2.56 Western Mich.	3.43 Notre Dame	2.56
Corner Kicks Per Game (202 ranked)	46	6	5.50 Akron	8.33 Clemson	7.89
Fouls Per Game (202 ranked)	34	3	10.22 Boston College	8.12 Boston College	8.12
Goal Differential (202 ranked)	7	2	29 Marshall	41 Clemson	36
Penalty Kicks (179 ranked)	135	11	0.600 82 teams tied	1.000 7 teams tied	1.000
Points Per Game (202 ranked)	8	3	7.11 Portland	8.47 Duke	8.06
Red Cards (93 ranked)	93	7	1 Omaha St. John's (NY)	6 Pittsburgh 6	5
Save Pct (202 ranked)	5	2	0.829 Bryant	0.875 North Carolina	0.844
Saves Per Game (202 ranked)	129	7	3.22 Saint Peter's	6.31 Louisville	4.76
Scoring Offense (202 ranked)	9	3	2.28 Clemson	2.84 Clemson	2.84
Shot Accuracy (202 ranked)	62	4	0.442 SIUE	0.528 Louisville	0.455
Shots Per Game (202 ranked)	35	4	13.83 Duke	19.33 Duke	19.33
Shots on Goal Per Game (202 ranked)	29	4	6.11 Duke	8.06 Duke	8.06
Shutout Percentage (200 ranked)	4	1	0.556 Bryant	0.700 Notre Dame	0.556
Team Goals Against Average (202 ranked)	5	2	0.667 Bryant	0.297 North Carolina	0.593
Total Assists (202 ranked)	7	1	46 Western Mich.	72 Notre Dame	46
Total Goals (202 ranked)	12	4	41 Marshall	55 Clemson	54
Total Points (202 ranked)	10	4	128 Western Mich.	174 Clemson	151
Won-Lost-Tied Percentage (202 ranked)	8	1	0.778 Marshall	0.900 Notre Dame	0.778
Yellow Cards (202 ranked)	185	12	21 Louisville USC Upstate	61 Louisville 61	61

2023 NCAA INDIVIDUAL STAT RANKINGS

Statistic	Player	National C Rank	Conference Rank	Value	National Leader	Value	Conference Leader	Value
Assists Per Game (150 ranked)	KK Baffour Kyle Genenbacher	63 137	8 13		Ploutarchos Alonefti, Lipscomb Eliot Goldthorp, Hofstra Malachi Jones, Lipscomb	0.67 0.67 0.67	Jeorgio Kocevski, Syracuse	0.60
Game-Winning Goals (46 ranked)	Eno Nto Matthew Roou	46 46	5 5	3 3	Lineker Rodrigues dos Santos, Memphis	8	Stephen Annor Gyamfi, Virginia	5
Goalie Minutes Played (150 ranked)	Bryan Dowd	47	6	1530:00	JT Harms, Indiana	1983:50	Alex Svetanoff, Louisville	1910:00
Goals Against Average (150 ranked)	Bryan Dowd	10	2	0.706	Antreas Hadjigavriel, Bryant	0.297	Andrew Cordes, North Carolina	0.467
Goals Per Game (150 ranked)	Matthew Roou Eno Nto	23 41	2 4	0.62 0.56	Charlie Sharp, Western Mich.	1.00	Forster Ajago, Duke	0.78
Penalty Kicks (288 ranked)	Matthew McLaughlin Matthew Roou Paddy Burns Daniel Russo	1 1 252 288	1 1 23 26	1.000 1.000 0.500 0.000		1.000	21 players tied	1.000
Points Per Game (147 ranked)	Matthew Roou Eno Nto	29 72	4 6	1.44 1.17	Charlie Sharp, Western Mich.	2.42	Forster Ajago, Duke	1.78
Red Cards (15 ranked)	Daniel Russo	15	2	1	Gunnar Studenhofft, Manhattan	3	Mason Tatafu, Louisville	2
Save Pct (150 ranked)	Bryan Dowd	8	3	0.821	Andrew Cordes, North Carolina	0.885	Andrew Cordes, North Carolina	0.885
Saves Per Game (150 ranked)	Bryan Dowd	102	5	3.24	Pedro Alves, Saint Peter's	6.31	Alex Svetanoff, Louisville	4.57
Shot Accuracy (150 ranked)	Matthew Roou Eno Nto	19 20	1 2	0.562 0.556	Jamar Ricketts, CSUN	0.622	Matthew Roou, Notre Dame	0.562
Shots Per Game (147 ranked)					Camil Azzam Ruiz, Iona	5.00	Forster Ajago, Duke	3.83
Shots on Goal Per Game (141 ranked	Matthew Roou Eno Nto	95 104	6 7	1.12 1.11	Camil Azzam Ruiz, Iona	2.93	Forster Ajago, Duke	1.56
Shutouts (33 ranked)	Bryan Dowd	5	1	9	Antreas Hadjigavriel, Bryant	14	Bryan Dowd, Notre Dame	9
Total Assists (135 ranked)	KK Baffour Bryce Boneau Kyle Genenbacher	48 84 135	7 11 15	7 6 5	Eliot Goldthorp, Hofstra	14	Jeorgio Kocevski, Syracuse	12
Total Goals (128 ranked)	Eno Nto Matthew Roou	32 32	3 3	10 10	Charlie Sharp, Western Mich.	19	Forster Ajago, Duke	14
Total Points (134 ranked)	Matthew Roou Eno Nto	44 60	5 6	23 21	Charlie Sharp, Western Mich.	46	Forster Ajago, Duke Ousmane Sylla, Clemson	32 32
Total Saves (148 ranked)	Bryan Dowd	67	3	55	Pedro Alves, Saint Peter's	101	Alex Svetanoff, Louisville	96
Yellow Cards (233 ranked)					Robbie Mora, Gonzaga Arber Shala, Western III.	9 9	5 players tied	6

2023 TEAM STATISTICS

	Date	Opponent		Score	Att.
	08/24/2023	Indiana	Т	1-1	2092
	08/27/2023	IUPUI	W	5-0	512
	09/01/2023	NIU	W	1-0	1301
	09/05/2023	Detroit Mercy	W	1-0	204
*	09/09/2023	Clemson	W	3-2	1703
	09/12/2023	Michigan St.	L	0-1	532
*	09/15/2023	at North Carolina	Т	1-1	4298
	09/19/2023	at Akron	Т	0-0	2535
*	09/22/2023	Virginia	W	3-1	1710
*	10/01/2023	at NC State	W	3-1	1615
*	10/07/2023	Duke	W	1-0	1451
	10/10/2023	Oberlin	W	6-0	229
*	10/13/2023	at Virginia Tech	W	1-0	2115
	10/17/2023	at Michigan	W	3-0	1893
*	10/20/2023	at Wake Forest	Т	1-1	2261
*	10/27/2023	Pittsburgh	W	6-0	2224
	11/05/2023	Louisville	L	3-4	794
	11/19/2023	Kentucky	W	2-0	1243

Team statistics

	ND	OPP
SHOT STATISTICS		
Goals-Shot attempts	41-249	12-200
Goals scored per game	2.28	0.67
Shot pct.	.165	.060
Shots on goal-Attempts	110-249	69-200
SOG pct.	.442	.345
Shots/Game	13.8	11.1
Assists	46	12
GOAL BREAKDOWN		
Total Goals	41	12
Penalty	3	0
Unassisted	-	-
Overtime	0	0
Goals scored average	2.28	0.67
CORNER KICKS	99	84
PENALTY KICKS	3-5	0-0
OFFSIDES	31	17
PENALTIES		
Fouls	184	235
Yellow cards	21	39
Red cards	1	1
ATTENDANCE		
Total	13995	14717
Dates/Avg Per Date	12/1166	6/2453
Neutral Site #/Avg	0/0	-

	Record			Overall				me		/ay	Neutral		
	Games		_		2-2-4			2-1		0-3		-0-0	
	ference n-Conference				-0-2			0-0		0-2	-	-0-0	
NOL	1-Conference			0	-2-2		D-7	2-1	1-0	0-1	0	-0-0	
#	Player		GP	G	Α	PTS	SH	SH%	SOG	SOG%	GWG	PK-AT1	
21	Roou, Matthew		16	10	3	23	32	.313	18	.563	3	1-1	
9	- / -		18	10	1	21	36	.278	20	.556	3	0-0	
13	, , ,		13	4	6	14	9	.444	4	.444	1	0-0	
16			18	2	7	11	32	.063	15	.469	0	0-0	
11			17	3	2	8	35	.086	12	.343	1	0-1	
5	Genenbacher, K	yle	16	1	5	7	10	.100	3	.300	0	0-0	
22 15	Spicer, Nolan Burns, Paddy		16 18	1	4	6 5	9 9	.111 .222	5	.556 .556	0	0-0 1-2	
7	-		10	2	2	4	9 14	.222	6	.429	1	0-0	
-	Lewis, Wyatt		16	1	2	4	10	.100	3	.300	1	0-0	
19			10	1	2	4	7	.100	3	.429	1	0-0	
27			6	1	2	4	4	.250	2	.500	0	0-0	
28	, , , .	las	8	1	1	3	1	1.000	1	1.000	0	0-0	
23	5	ius	3	1	1	3	1		1	1.000	0	0-0	
20		ate	5	1	0	2	2	.500	1	.500	0	0-0	
	McLaughlin, Mat			1	0	2	2	.500	1	.500	0		
2	5		14	0	2	2	6	.000	2	.333	0	0-0	
8		new	18	0	1	1	7	.000	3	.429	0	0-0	
18			18	0	1	1	3	.000	1	.333	0	0-0	
3			11	0	1	1	2		0	.000	0	0-0	
31			17	0	1	1	0	.000	0	.000	0	0-0	
-	Acosta, Mateo		2	0	1	1	0	.000	0	.000	0	0-0	
14	Williams, Mauric	e	13	0	0	0	9	.000	3	.333	0	0-0	
24			17	0	0	0	8	.000	1	.125	0	0-0	
33	Pellegrino, Micha	ael	3	0	0	0	1	.000	0	.000	0	0-0	
29			1	0	0	0	0	.000	0	.000	0	0-0	
1	Cornell, Owen		1	0	0	0	0	.000	0	.000	0	0-0	
Tot	al		18	41	46	128	249	.165	110	.442	-	3-5	
Ор	ponents		18	12	12	36	200	.060	69	.345	-	0-0	
##	Goalie	GP		MIN	C					-	TO		
					. 68	GA	AVG	SAVES	PC	I WV-L	1 \5	HO/CBC	
31	Dowd, Bryan	17		0:00	-		AVG 9	54VES 55	.82	_			
31 1		-	153		12	(1 11-2	2-4	9/0	
1		17	153 9	0:00	12 0	(0.71	55	.82	1 11-2 0 1-0	2-4 -0	9/0 1/0	
1 TM	Cornell, Owen TEAM	17 1	153 9 0	0:00 0:00	12 0 0	(0.71 0.00	55 1	.82 1.00	1 11-2 0 1-0 0 0-0	2-4 -0 -0	HO/CBC 9/0 1/0 0/0 10	
1 TM Tot	Cornell, Owen TEAM	17 1 -	153 9 0 162	0:00 0:00	12 0 0 12	(((0).71).00).00	55 1 2	.82 1.00 1.00	1 11-2 0 1-0 0 0-0 9 12-2	2-4 -0 -0 2-4	9/0 1/0 0/0 10	
1 TM Tot Op	Cornell, Owen TEAM al ponents	17 1 - 18	153 9 0 162	0:00 0:00 0:00 0:00	12 0 0 12	(((0	0.71 0.00 0.00 0.67	55 1 2 58	.82 1.00 1.00	1 11-2 0 1-0 0 0-0 9 12-2	2-4 -0 -0 2-4	9/0 1/0 0/0 10	
1 TM Tot Op	Cornell, Owen TEAM al ponents Is by Periods	17 1 - 18	153 9 0 162	0:00 0:00 0:00 0:00	12 0 0 12 41	(((0 2	0.71 0.00 0.00 0.67 2.28	55 1 2 58 69	.82 1.00 1.00 .829 .62	1 11-2 0 1-0 0 0-0 9 12-2 7 2-12	2-4 -0 -0 2-4 2-4	9/0 1/0 0/0 10 2	
1 TM Tot Op	Cornell, Owen TEAM al ponents Is by Periods	17 1 - 18	153 9 0 162	0:00 0:00 0:00 0:00	12 0 0 12	(((2 t	0.71 0.00 0.00 0.67	55 1 2 58 69	.82 1.00 1.00	1 11-2 0 1-0 0 0-0 9 12-2	2-4 -0 -0 2-4 2-4	9/0 1/0 0/0 10 2 TOTAI	
1 TM Tot Op Goa Tea ND	Cornell, Owen TEAM al ponents Is by Periods	17 1 - 18	153 9 0 162	0:00 0:00 0:00 0:00	12 0 0 12 41	(((0 2 t	0.71 0.00 0.67 2.28 2nd	55 1 2 58 69	.82 1.00 1.00 .829 .62	1 11-2 0 1-0 0 0-0 9 12-2 7 2-12	2-4 -0 -0 2-4 2-4	9/0 1/0 0/0 10 2 TOTAI 41	
1 TM Tot Op Goa Tea ND Opp	Cornell, Owen TEAM al ponents Is by Periods m ponents	17 1 - 18	153 9 0 162	0:00 0:00 0:00 0:00	12 0 12 41 15 16	(((0 2 t	0.71 0.00 0.00 0.67 2.28 2nd 25	55 1 2 58 69	.82 1.00 1.00 .82 .62	1 11-2 0 1-0 0 0-0 9 12-2 7 2-12 0T2 0	2-4 -0 -0 2-4 2-4	9/0 1/0 0/0 10 2 TOTAI 41	
1 TM Tot Opp Goa Tea ND Opp Sho	Cornell, Owen TEAM al ponents Is by Periods m conents ts by Periods	17 1 - 18	153 9 0 162	0:00 0:00 0:00 0:00	12 0 12 41 15 16 7	((() () () () () () () () () () () () (0.71 0.00 0.00 0.67 2.28 2nd 25 5	55 1 2 58 69	.82 1.00 1.00 .829 .62	1 11-2 0 1-0 0 0-0 9 12-2 7 2-12 0 0 0	2-4 -0 -0 2-4 2-4	9/0 1/0 0/0 10 2 TOTAI 41 12	
1 TM Tot Opp Tea ND Opp Sho Tea	Cornell, Owen TEAM al ponents Is by Periods m conents ts by Periods	17 1 - 18	153 9 0 162	0:00 0:00 0:00 0:00	12 0 12 41 16 7 15	((((((((((((((((()))))))))))))) (0.71 0.00 0.00 0.67 2.28 2nd 25 5 2nd	55 1 2 58 69 0 4 0	.82 1.00 1.00 .82 .62 0T1 0 0	1 11-2 0 1-0 0 0-0 9 12-2 7 2-12 0 0 0 0	2-4 -0 -0 2-4 2-4	9/0 1/0 0/0 10 2 TOTAI 41 12 TOTAI	
1 TM Tot Opp Goa Tea ND Opp Sho Tea ND	Cornell, Owen TEAM al ponents Is by Periods m oonents ts by Periods m	17 1 - 18	153 9 0 162	0:00 0:00 0:00 0:00	12 0 0 12 41 1st 16 7 7 1st	((((2 2 t	0.71 0.00 0.00 0.67 2.28 2nd 25 5 2nd 130	55 1 2 58 69 0	.82 1.00 1.00 .829 .62 .62	1 11-2 0 1-0 0 0-0 9 12-2 7 2-12 0 0 0 0 0 0	2-4 -0 -0 2-4 2-4	9/0 1/0 0/0 10 2 TOTAI 41 12 TOTAI 249	
1 TM Tot Opp Goa Tea ND Opp Sho Tea ND	Cornell, Owen TEAM al ponents Is by Periods m conents ts by Periods	17 1 - 18	153 9 0 162	0:00 0:00 0:00 0:00	12 0 12 41 16 7 15	((((2 2 t	0.71 0.00 0.00 0.67 2.28 2nd 25 5 2nd	55 1 2 58 69 0	.82 1.00 1.00 .82 .62 0T1 0 0	1 11-2 0 1-0 0 0-0 9 12-2 7 2-12 0 0 0 0	2-4 -0 -0 2-4 2-4	9/C 1/C 0/C 10 2 TOTAI 41 12 TOTAI 249	
1 TM Tot Opp Goa ND Opp Sho Tea ND Opp Sho	Cornell, Owen TEAM al ponents Is by Periods m conents ts by Periods m conents es by Periods	17 1 - 18	153 9 0 162	0:00 0:00 0:00 0:00	12 0 0 12 41 15 16 7 15 115 101	t t	0.71 0.00 0.00 0.67 2.28 2nd 25 5 2nd 130 99	55 1 2 58 69 0 4 0	.82 1.00 1.00 .829 .62 .62	1 11-2 0 1-0 0 0-0 9 12-2 7 2-12 0 0 0 0 0 0 0	2-4 -0 -0 2-4 2-4	9/0 1/0 0/0 10 2 TOTAI 41 12 TOTAI 249 200	
1 TM Tot Opp Goa ND Opp Tea ND Opp Sho Opp Tea	Cornell, Owen TEAM al ponents Is by Periods m conents ts by Periods m conents es by Periods	17 1 - 18	153 9 0 162	0:00 0:00 0:00 0:00	12 0 0 12 41 1s 16 7 15 119 101	t t t	0.71 0.00 0.00 0.67 2.28 2nd 25 5 2nd 130 99 2nc	55 1 2 58 69 6 9 6 9	.82 1.000 1.000 .822 .62 T1 0 0 0 0 0	1 11-2 0 1-0 0 0-0 9 12-2 7 2-12 0 0 0 0 0 0 0 0 0 0 0 0	2-4 -0 -0 -0 -0 -0 -0 -0 -0 -0 -0 -0 -0 -0	9/0 1/0 0/0 TOTAI 41 12 TOTAI 249 200 TOTAI	
1 TM Opp Goa Tea ND Opp Tea ND Opp Tea ND Opp Tea ND	Cornell, Owen TEAM al ponents Is by Periods m conents ts by Periods m conents es by Periods m	17 1 - 18	153 9 0 162	0:00 0:00 0:00 0:00	12 0 0 12 41 1s 16 7 7 15 119 101 15 32	t t	0.71 0.00 0.00 0.67 2.28 2nd 25 5 2nd 130 99 2nd 2nd 220 220 220 220 220 220 220 22	55 1 2 58 69 4 0 0	.82 1.000 1.000 .829 .62 TT1 0 0 0 0	1 11-2 0 1-0 0 0-0 9 12-2 7 2-12 0 0 0 0 0 0 0 0 0 0 0 0 0 0 0 0 0 0 0	2-4 -0 -0 2-4 2-4	9/0 1/0 0/0 10 2 TOTAI 41 12 249 200 TOTAI 249 200 58	
1 TM Opp Goa Tea ND Opp Tea ND Opp Tea ND Opp Tea ND	Cornell, Owen TEAM al ponents Is by Periods m conents ts by Periods m conents es by Periods	17 1 - 18	153 9 0 162	0:00 0:00 0:00 0:00	12 0 0 12 41 1s 16 7 15 119 101	t t	0.71 0.00 0.00 0.67 2.28 2nd 25 5 2nd 130 99 2nc	55 1 2 58 69 4 0 0	.82 1.000 1.000 .822 .62 T1 0 0 0 0 0	1 11-2 0 1-0 0 0-0 9 12-2 7 2-12 0 0 0 0 0 0 0 0 0 0 0 0	2-4 -0 -0 2-4 2-4	9/0 1/0 0/0 10 2 TOTAI 41 12 249 200 TOTAI 249 200 58	
1 TM Tot Opp Goa ND Opp Sho Opp Tea ND Opp Tea ND Opp Opp	Cornell, Owen TEAM al ponents Is by Periods m bonents ts by Periods m bonents es by Periods m bonents es by Periods m	17 1 18 18	153 9 0 162	0:00 0:00 0:00 0:00	12 0 0 12 41 1s 16 7 7 15 119 101 15 32	t t	0.71 0.00 0.00 0.67 2.28 2nd 25 5 2nd 130 99 2nd 2nd 220 220 220 220 220 220 220 22	55 1 2 58 69 4 0 0	.82 1.000 1.000 .829 .62 TT1 0 0 0 0	1 11-2 0 1-0 0 0-0 9 12-2 7 2-12 0 0 0 0 0 0 0 0 0 0 0 0 0 0 0 0 0 0 0	2-4 -0 -0 2-4 2-4	9/0 1/0 0/0 10 2 TOTAI 41 12 249 200 TOTAI 249 200 58	
1 TM Tot Opp Goa ND Opp Sho Opp Tea ND Opp Tea ND Opp Opp	Cornell, Owen TEAM TEAM TEAM TEAM TEAM TEAM TEAM TEAM	17 1 18 18	153 9 0 162	0:00 0:00 0:00 0:00	12 0 0 12 41 1s 16 7 7 15 119 101 15 32	t t	0.71 0.00 0.00 0.67 2.28 2nd 25 5 2nd 130 99 2nd 2nd 220 220 220 220 220 220 220 22	55 1 2 58 69 0 4 0	.82 1.000 1.000 .829 .62 TT1 0 0 0 0	1 11-2 0 1-0 0 0-0 9 12-2 7 2-12 0 0 0 0 0 0 0 0 0 0 0 0 0 0 0 0 0 0 0	2-4 -0 -0 2-4 2-4	9/0 1/0 0/0 10 2 TOTAI 41 12 TOTAI 249 200 TOTAI 58 69	
1 TM Tot Opp Goa ND Opp Tea ND Opp Tea ND Opp Tea ND Opp Corr	Cornell, Owen TEAM TEAM TEAM TEAM TEAM TEAM TEAM TEAM	17 1 18 18	153 9 0 162	0:00 0:00 0:00 0:00	12 0 0 12 41 1s ⁱ 16 7 115 101 15 32 36	t t	0.71 0.00 0.00 0.67 2.28 2nd 25 5 2nd 130 99 2nc 26 33	55 1 2 58 69 0 4 0	.82 1.000 1.000 .822 .62 .71 0 0 0	1 11-2 0 1-0 0 0-0 9 12-2 7 2-12 0 0 0 0 0 0 0 0 0 0 0 0 0 0 0 0 0 0 0	2-4 -0 -0 2-4 2-4	9/0 1/0 0/0 2 TOTAI 41 12 7 00 7 0 7 0 7 0 7 0 7 0 0 7 0 7 0 0 7 0 7 0 0 7 0 7 0 7 0 7 0 7 0 7	
1 Tot Opp Goa Tea ND Opp Sho Opp Tea ND Opp Tea ND Opp Corr Tea ND	Cornell, Owen TEAM TEAM TEAM TEAM TEAM TEAM TEAM TEAM	17 1 18 18	153 9 0 162	0:00 0:00 0:00 0:00	122 0 0 12 41 15 16 7 115 101 15 32 36 15	t t t t	0.71 0.00 0.00 0.67 2.28 2nd 25 5 2nd 130 99 2nc 26 333	55 1 2 58 69 0 4 0 1 1 0	.82 1.000 1.000 .822 .62 .71 0 0 0	1 11-2 0 1-0 0 0-0 9 12-2 7 2-12 0 0 0 0 0 0 0 0 0 0 0 0 0 0 0 0 0 0 0	2-4 -0 -0 2-4 2-4 2-4	9/0 1/0 0/0 2 TOTAI 41 12 249 200 TOTAI 58 69 TOTAI 99	
1 Tot Opp Goa Tea ND Opp Gho Tea ND Opp Tea ND Opp Corri Tea ND Opp Corri	Cornell, Owen TEAM TEAM Is by Periods m oonents ts by Periods m oonents es by Periods m oonents ners by Periods m oonents m	17 1 18 18	153 9 0 162	0:00 0:00 0:00 0:00	12 0 0 12 41 16 7 16 7 16 7 16 7 16 7 15 10 32 36 6 8 2 36 8 8 8 8 8 8 8 8 8 8 8 8 8 8 8 8 8 8	t t t t	0.71 0.00 0.00 0.67 2.28 2nd 25 5 2nd 200 200 200 200 200 200 200 20	55 1 2 58 69 0 4 0 1 1 0	.82 1.000 1.000 .822 .62 .71 0	1 11-2 0 1-0 0 0-0 9 12-2 7 2-12 0 0 0 0 0 0 0 0 0 0 0 0 0 0 0 0 0 0 0	2-4 -0 -0 2-4 2-4 2-4	9/0 1/0 0/0 2 TOTAI 41 12 249 200 TOTAI 58 69 TOTAI 99	
1 TM Tot Opp Goa ND Opp Tea ND Opp Tea ND Opp Tea ND Opp Tea ND Opp Tea	Cornell, Owen TEAM TEAM Is by Periods m oonents ts by Periods m oonents es by Periods m oonents ners by Periods m oonents shers by Periods m	17 1 18 18	153 9 0 162	0:00 0:00 0:00 0:00	12 0 0 12 41 15 16 7 15 10 10 10 32 36 32 36 32 36 40 44	t	0.71 0.00 0.00 0.67 2.28 2nd 25 5 2nd 25 2nd 33 2nd 40	55 1 2 58 69 0 4 0 1 1 0 1 1 0 1 1 0 1 1 0	.82 1.000 1.000 .824 .62 .71 0 0 0	1 11-2 0 1-0 0 0-0 9 12-2 7 2-12 0 0 0 0 0 0 0 0 0 0 0 0 0 0 0 0 0 0 0	2-4 -0 -0 2-4 2-4 2-4	9/0 1/0 0/0 10 2 TOTAI 41 12 TOTAI 249 200 TOTAI 58 69 TOTAI 58 69 TOTAI 99 84	
1 TM Tot Opp Goa ND Opp Sho Opp Tea ND	Cornell, Owen TEAM TEAM Is by Periods m oonents ts by Periods m oonents es by Periods m oonents ners by Periods m oonents shers by Periods m	17 1 18 18	153 9 0 162	0:00 0:00 0:00 0:00	12 0 0 12 41 15 16 7 15 10 10 10 10 10 10 10 10 10 10 10 10 10	t t t t t	0.71 0.00 0.00 0.67 2.28 2nd 25 5 2nd 25 2nd 33 2nd 59 40 2nd 59 40	55 1 2 58 69 0 4 0 1 1 0 1 1 0 1 1 0	.82 1.000 1.000 .824 .62 .71 0 0 0	1 11-2 0 1-0 0 0-0 9 12-2 7 2-12 0 0 0 0 0 0 0 0 0 0 0 0 0 0 0 0 0 0 0	2-4 -0 -0 2-4 2-4 2-4	9/0 1/0 0/0 2 TOTAI 41 12 7 0 7 0 7 0 7 0 7 0 7 0 7 0 7 0 7 0 7	
1 TM Tot Opp Goa ND Opp Sho Tea ND Opp Tea ND	Cornell, Owen TEAM TEAM Is by Periods m oonents ts by Periods m oonents es by Periods m oonents ners by Periods m oonents shers by Periods m	17 1 18 18	153 9 0 162	0:00 0:00 0:00 0:00	12 0 0 12 41 16 7 16 7 16 7 16 7 15 10 10 32 36 32 36 32 36 40 44	t	0.71 0.00 0.00 0.67 2.28 2nd 25 5 2nd 25 2nd 33 2nd 40	55 1 2 58 69 0 4 0 1 1 0 1 1 0 1 1 0 1 1 0 1 1 0 1 1 0 1 1 0 1 1 0 1 1 0 1 1 0 1 1 0 1 1 0 1 1 0 1 1 0 1 1 1 0 1 1 0 1 1 1 0 1	.82 1.000 1.000 .824 .62 .71 0 0 0	1 11-2 0 1-0 0 0-0 9 12-2 7 2-12 0 0 0 0 0 0 0 0 0 0 0 0 0 0 0 0 0 0 0	2-4 -0 -0 2-4 2-4 2-4	9/0 1/0 0/0 10 2 TOTAI 41 12	



2023 INDIVIDUAL SEASON STATISTICS



2023-24 Notre Dame Men's Soccer Individual Statistics All games

Page 1/2 as of Nov 24, 2023

Gan	ne Records																		
	Overall			feren					Home				Away				Neut	-	
	12 - 2 - 4		6	- 0 - 2				9	- 2 - 1				3 - 0 -	3			0 - 0	- 0	
Tea	m Box Score																		
No.	Player	GP-GS	MIN	G	Α	PTS	SH	SH%	SOG	SOG%	YC	RC	GWG	PK-ATT	FG	от	HAT	GTG	FOUL
21	Roou, Matthew	16-16	1135	10	3	23	32	.313	18	.563	0	0	3	1-1	4	0	1	0	9
9	Nto, Eno	18-14	920	10	1	21	36	.278	20	.556	0	0	3	0-0	4	0	1	0	21
13	Boneau, Bryce	13-13	1058	4	6	14	9	.444	4	.444	1	0	1	0-0	1	0	0	0	11
16	Baffour, KK	18-16	1224	2	7	11	32	.063	15	.469	2	0	0	0-0	0	0	0	0	21
11	Russo, Daniel	17-15	1089	3	2	8	35	.086	12	.343	1	1	1	0-1	0	0	0	2	12
5	Genenbacher, Kyle	16-16	1425	1	5	7	10	.100	3	.300	2	0	0	0-0	0	0	0	0	9
22	Spicer, Nolan	16-4	643	1	4	6	9	.111	5	.556	0	0	0	0-0	0	0	0	0	13
15	Burns, Paddy	18-16	1383	2	1	5	9	.222	5	.556	2	0	1	1-2	1	0	0	0	10
7	O'Brien, Ethan	11-10	714	1	2	4	14	.071	6	.429	1	0	1	0-0	1	0	0	0	7
6	Lewis, Wyatt	16-4	689	1	2	4	10	.100	3	.300	0	0	1	0-0	0	0	0	0	8
19	Rossi, Michael	10-1	160	1	2	4	7	.143	3	.429	0	0	1	0-0	1	0	0	0	3
27	Borso, Wyatt	6-1	148	1	2	4	4	.250	2	.500	1	0	0	0-0	0	0	0	0	6
28	Legendre, Nicholas	8-0	87	1	1	3	1	1.000	1	1.000	0	0	0	0-0	0	0	0	0	2
23	Salvino, Alex	3-0	41	1	1	3	1	1.000	1	1.000	0	0	0	0-0	0	0	0	0	0
20	Zimmermann, Nate	5-0	93	1	0	2	2	.500	1	.500	1	0	0	0-0	0	0	0	0	2
10	McLaughlin, Matthew	3-1	102	1	0	2	2	.500	1	.500	0	0	0	1-1	0	0	0	0	1
2	Ferguson, Mitch	14-13	1120	0	2	2	6	.000	2	.333	2	0	0	0-0	0	0	0	0	4
8	Radivojsa, Matthew	18-10	803	0	1	1	7	.000	3	.429	2	0	0	0-0	0	0	0	0	10
18	Ramsey, Josh	18-17	1544	0	1	1	3	.000	1	.333	0	0	0	0-0	0	0	0	0	18
3	McDowd, Sean	11-2	274	0	1	1	2	.000	0	.000	2	0	0	0-0	0	0	0	0	0
31	Dowd, Bryan	17-17	1530	0	1	1	0	.000	0	.000	0	0	0	0-0	0	0	0	0	0
17	Acosta, Mateo	2-0	26	0	1	1	0	.000	0	.000	0	0	0	0-0	0	0	0	0	1
14	Williams, Maurice	13-6	713	0	0	0	9	.000	3	.333	3	0	0	0-0	0	0	0	0	5
24	Green, Sebastian	17-5	712	0	0	0	8	.000	1	.125	1	0	0	0-0	0	0	0	0	7
33	Pellegrino, Michael	3-0	77	0	0	0	1	.000	0	.000	0	0	0	0-0	0	0	0	0	4
29	Sellers IV, Cleveland	1-0	26	0	0	0	0	.000	0	.000	0	0	0	0-0	0	0	0	0	0
1	Cornell, Owen	1-1	90	0	0	0	0	.000	0	.000	0	0	0	0-0	0	0	0	0	0
Tot	al	18	-	41	46	128	249	.165	110	.442	21	1	-	3-5	12	0	2	-	184
Ор	ponents	18	-	12	12	36	200	.060	69	.345	39	1	-	0-0	5	0	1	-	235

			Goal A	verag	e	Sav	es		ď		
No.	Goalie	GP-GS	MINS	GA	GAAVG	SAVES	РСТ	W	L	Т	SHO/CBO
31 [Dowd, Bryan	17-17	1530:00	12	0.71	55	.821	11	2	4	9/0
1 (Cornell, Owen	1-1	90:00	0	0.00	1	1.000	1	0	0	1/0
TM T	TEAM	-	00:00	0	0.00	2	1.000	0	0	0	0/0
Total		18	1620:00	12	0.67	58	.829	12	2	4	10
Oppon	ents	18	1620:00	41	2.28	69	.627	2	12	4	2

Goals by Periods						Corners by Periods					
Team	1st	2nd	0T1	OT2	TOTAL	Team	1st	2nd	0T1	OT2	TOTAL
ND	16	25	0	0	41	ND	40	59	0	0	99
Opponents	7	5	0	0	12	Opponents	44	40	0	0	84

2023 GAME-BY-GAME COMPARISON



2023-24 Notre Dame Men's Soccer Team Game-by-Game Comparison All games

Page 1/1 as of Nov 24, 2023

Date	Opponent	Score	Goals	Assists	Shots	On Goal	Corners	Fouls	YC	RC	Offsides
08/24/2023	Indiana	1-1	1/1	1/1	9/17	2/5	7/3	17/10	1/0	0/0	0/1
08/27/2023	IUPUI	5-0	5/0	5/0	14/5	6/2	11/6	12/18	1/2	0/0	5/1
09/01/2023	NIU	1-0	1/0	1/0	26/8	11/1	4/3	8/14	3/8	0/1	2/1
09/05/2023	Detroit Mercy	1-0	1/0	1/0	15/8	6/1	10/2	8/8	2/2	0/0	6/1
09/09/2023	Clemson	3-2	3/2	2/2	11/13	8/5	5/7	14/18	3/1	0/0	0/0
09/12/2023	Michigan St.	0-1	0/1	0/1	11/5	4/3	5/3	7/9	2/0	0/0	0/0
09/15/2023	North Carolina	1-1	1/1	0/1	10/19	1/5	5/7	5/11	1/1	0/0	0/0
09/19/2023	Akron	0-0	0/0	0/0	3/23	0/12	1/8	8/9	1/1	0/0	3/0
09/22/2023	Virginia	3-1	3/1	4/0	9/13	5/5	4/6	16/9	0/2	0/0	0/1
10/01/2023	NC State	3-1	3/1	2/1	20/10	7/5	11/7	8/13	1/1	0/0	1/0
10/07/2023	Duke	1-0	1/0	0/0	9/13	5/3	2/4	10/20	0/4	0/0	1/0
10/10/2023	Oberlin	6-0	6/0	8/0	32/2	17/1	8/1	12/8	0/0	0/0	2/0
10/13/2023	Virginia Tech	1-0	1/0	2/0	6/14	3/3	2/8	10/14	0/2	0/0	0/1
10/17/2023	Michigan	3-0	3/0	4/0	17/11	7/2	7/4	11/12	1/3	0/0	1/1
10/20/2023	Wake Forest	1-1	1/1	1/2	12/18	4/6	3/7	7/18	4/4	1/0	1/3
10/27/2023	Pittsburgh	6-0	6/0	9/0	19/5	12/1	4/2	13/10	0/2	0/0	5/5
11/05/2023	Louisville	3-4	3/4	4/4	17/8	8/6	6/3	15/19	0/6	0/0	1/0
11/19/2023	Kentucky	2-0	2/0	2/0	9/8	4/3	4/3	3/15	1/0	0/0	3/2
Totals		41-12	41/12	46/12	249/200	110/69	99/84	184/235	21/39	1/1	31/17

Note: Game totals are displayed in the format TEAM/OPPONENT for each category

2022 GAME-BY-GAME COMPARISON

Date	Opponent	Score	Goals	Assists	Shots	On Goal	Corners	Fouls	YC	RC	Offsides
08/25/2022	Seattle U	1-3	1/3	2/2	19/10	4/4	10/5	9/15	2/4	0/0	2/2
08/29/2022	Michigan St.	3-2	3/2	3/2	22/15	6/5	6/8	15/12	2/1	0/0	1/1
09/06/2022	DePaul	1-1	1/1	1/1	16/6	5/2	9/1	12/9	1/5	0/1	5/0
09/10/2022	Syracuse	0-1	0/1	0/1	3/22	1/9	1/6	14/19	0/0	0/0	2/0
09/16/2022	Virginia	2-1	2/1	1/0	8/20	3/8	3/9	13/13	4/4	0/0	0/0
09/21/2022	Chicago St.	4-0	4/0	4/0	17/2	4/0	8/0	9/12	0/4	0/0	5/0
09/24/2022	North Carolina	0-1	0/1	0/0	10/6	2/2	4/2	11/12	1/1	0/0	3/2
09/27/2022	Kalamazoo	8-0	8/0	6/0	20/1	13/1	5/1	10/13	0/4	0/0	0/1
09/30/2022	Boston College	2-1	2/1	3/0	12/12	4/5	7/2	8/12	1/4	0/0	2/2
10/05/2022	Indiana	0-1	0/1	0/0	9/12	1/5	1/3	12/15	2/0	0/0	9/4
10/08/2022	Louisville	0-2	0/2	0/3	15/5	3/4	8/2	8/12	0/2	0/0	4/3
10/14/2022	Duke	0-2	0/2	0/2	8/4	4/4	6/3	11/11	3/2	0/0	1/0
10/18/2022	UIC	4-2	4/2	3/1	14/14	12/4	6/4	7/13	3/4	0/0	5/0
10/21/2022	Virginia Tech	1-0	1/0	0/0	15/12	7/0	2/5	9/11	0/4	0/0	1/2
10/25/2022	Michigan	3-2	3/2	3/2	19/6	9/4	0/3	5/10	1/1	0/0	1/1
10/28/2022	Pittsburgh	1-1	1/1	1/1	18/21	10/10	4/4	9/4	3/2	0/1	1/4
11/02/2022	Clemson	1-3	1/3	0/1	10/13	7/3	6/4	14/21	6/4	1/0	1/0
Totals		31-23	31/23	27/16	235/181	95/70	86/62	176/214	29/46	1/2	43/22

Note: Game totals are displayed in the format TEAM/OPPONENT for each category

ACOSTA, Mateo

SEASON	TEAM	GP-GS	Min.	G	Α	Pts	Shot	Shot%	SOG	SOG%	GW	PK-Att
2022-23	ND	1 - 0	61:33	0	0	0	1	.000	1	1.000	0	0 - 0
2023-24	ND	2 - 0	25:46	0	1	1	0	.000	0	.000	0	0 - 0
ТОТА	L	3 - 0	87:19	0	1	1	1	.000	1	1.000	0	0 - 0

Single Game Highs

Statistic	Value	
Points	1	vs Oberlin 10/10/23
Assists	1	vs Oberlin 10/10/23
Shots	1	vs Kalamazoo 09/27/22

BAFFOUR, Kk

SEASON	TEAM	GP-GS	Min.	G	Α	Pts	Shot	Shot%	SOG	SOG%	GW	PK-Att
2022-23	ND	16 - 9	744:56	2	3	7	19	.105	7	.368	1	0 - 0
2023-24	ND	18 - 16	1223:36	2	7	11	32	.063	15	.469	0	0 - 0
TOTA	L	34 - 25	1968:32	4	10	18	51	.078	22	.431	1	0 - 0

Single Game Highs

Statistic	Value	
Points	4	vs Kalamazoo 09/27/22
Goals	1	4 times
Assists	2	vs Kalamazoo 09/27/22
Shots	6	vs NIU 09/01/23

BOATENG, Daniel

SEASON	TEAM	GP-GS	Min.	G	Α	Pts	Shot	Shot%	SOG	SOG%	GW	PK-Att
2022-23	ND	1 - 0	45:00	0	0	0	0	.000	0	.000	0	0 - 0
TOTA	L	1 - 0	45:00	0	0	0	0	.000	0	.000	0	0 - 0



BONEAU, Bryce

	,											
SEASON	TEAM	GP-GS	Min.	G	Α	Pts	Shot	Shot%	SOG	SOG%	GW	PK-Att
2022-23	ND	17 - 17	1216:32	0	3	3	16	.000	3	.188	0	0 - 0
2023-24	ND	13 - 13	1057:43	4	6	14	9	.444	4	.444	1	0 - 0
ΤΟΤΑ	L	30 - 30	2274:15	4	9	17	25	.160	7	.280	1	0 - 0

Single Game Highs

Statistic	Value	
Points	5	vs Louisville 11/05/23
Goals	2	vs Louisville 11/05/23
Assists	3	vs Pittsburgh 10/27/23
Shots	3	at Michigan St. 08/29/22

BORSO, Wyatt

SEASON	TEAM	GP-GS	Min.	G	Α	Pts	Shot	Shot%	SOG	SOG%	GW	PK-Att
2022-23	ND	17 - 12	908:53	2	1	5	25	.080	11	.440	1	0 - 0
2023-24	ND	6 - 1	147:27	1	2	4	4	.250	2	.500	0	0 - 0
ΤΟΤΑ	L	23 - 13	1056:20	3	3	9	29	.103	13	.448	1	0 - 0

Single Game Highs

Statistic	Value	
Points	2	vs Boston College 09/30/22, vs Kalamazoo 09/27/22, vs Pittsburgh 10/27/23
Goals	1	vs Boston College 09/30/22, vs Kalamazoo 09/27/22, vs Pittsburgh 10/27/23
Assists	1	vs Michigan 10/25/22, vs IUPUI 08/27/23, vs Oberlin 10/10/23
Shots	3	4 times

BURNS, Paddy

SEASON	TEAM	GP-GS	Min.	G	Α	Pts	Shot	Shot%	SOG	SOG%	GW	PK-Att
2020-21	ND	17 - 13	1221:41	0	1	1	6	.000	0	.000	0	0 - 0
2021-22	ND	24 - 24	2173:58	3	5	11	17	.176	8	.471	0	0 - 0
2022-23	ND	17 - 17	1416:27	5	0	10	27	.185	9	.333	2	1 - 2
2023-24	ND	18 - 16	1382:17	2	1	5	9	.222	5	.556	1	1 - 2
ΤΟΤΑ	L	76 - 70	6194:24	10	7	27	59	.169	22	.373	3	2 - 4

Single Game Highs

Statistic	Value	
Points	4	vs Chicago St. 09/21/22
Goals	2	vs Chicago St. 09/21/22
Assists	2	vs Trine 09/28/21
Shots	5	vs Chicago St. 09/21/22



CORNELL, Owen

SEASON	TEAM	GP-GS	Min.	G	Α	Pts	Shot	Shot	% SOG	SO	G%	G	N PK-At
2023-24	ND	1 - 1	90:00	0	0	0	0	.000	0	.0	00	0	0 - 0
ΤΟΤΑ	L	1 - 1	90:00	0	0	0	0	.000) 0	.0	00	0	0 - 0
	1												
SEASON	TEAM	GP-GS	Minutes	5	GA	GA	Avg	Saves	Save%	W	L	Τ	SHO/CBC
SEASON 2023-24	TEAM ND	GP-GS 1 - 1	Minute 90:00	5	GA 0	GA/	Avg	Saves	Save%	W	L	T 0	SHO/CBO 1/0

Single Game Highs

Statistic	Value	
Saves	1	vs Oberlin 10/10/23

DOWD, Bryan

SEASON	TEAM	GP-GS	Min.	G	Α	Pts	Shot	Shot%	SOG	SOG%	GW	PK-Att
2020-21	ND	4 - 3	314:31	0	0	0	0	.000	0	.000	0	0 - 0
2021-22	ND	21 - 21	2015:35	0	0	0	0	.000	0	.000	0	0 - 0
2022-23	ND	17 - 17	1485:00	0	1	1	0	.000	0	.000	0	0 - 0
2023-24	ND	17 - 17	1530:00	0	1	1	0	.000	0	.000	0	0 - 0
ΤΟΤΑ	L	59 - 58	5345:06	0	2	2	0	.000	0	.000	0	0 - 0

SEASON	TEAM	GP-GS	Minutes	GA	GAAvg	Saves	Save%	W	L	Т	SHO/CBO
2020-21	ND	4 - 3	314:31	4	1.15	11	.733	1	2	0	1/0
2021-22	ND	21 - 21	2015:35	19	0.85	46	.708	11	5	5	10/0
2022-23	ND	17 - 17	1485:00	23	1.4	43	.652	8	7	2	2/1
2023-24	ND	17 - 17	1530:00	12	0.71	55	.821	11	2	4	9/0
TOTAL		59 - 58	5345:06	58	0.98	155	.728	31	16	11	22/1

Single Game Highs

Statistic	Value	
Points	1	vs Boston College 09/30/22, vs Virginia 09/22/23
Assists	1	vs Boston College 09/30/22, vs Virginia 09/22/23
Saves	12	at Akron 09/19/23

EGAN, Liam

SEASON	TEAM	GP-GS	Min.	G	Α	Pts	Shot	Shot%	SOG	SOG%	GW	PK-Att
2022-23	ND	1 - 0	45:00	0	0	0	0	.000	0	.000	0	0 - 0
ТОТА	L	1 - 0	45:00	0	0	0	0	.000	0	.000	0	0 - 0



2023 NOTRE DAME MEN'S SOCCER

2023 CAREER STATISTICS

FERGUSON, Mitch

SEASON	TEAM	GP-GS	Min.	G	Α	Pts	Shot	Shot%	SOG	SOG%	GW	PK-Att
2022-23	ND	17 - 5	932:08	1	2	4	9	.111	3	.333	0	0 - 0
2023-24	ND	14 - 13	1119:24	0	2	2	6	.000	2	.333	0	0 - 0
ТОТА	L	31 - 18	2051:32	1	4	6	15	.067	5	.333	0	0 - 0

Single Game Highs

Statistic	Value	
Points	3	at UIC 10/18/22
Goals	1	at UIC 10/18/22
Assists	1	4 times
Shots	3	at Michigan St. 08/29/22, at UIC 10/18/22

GENENBACHER, Kyle

SEASON	TEAM	GP-GS	Min.	G	Α	Pts	Shot	Shot%	SOG	SOG%	GW	PK-Att
2021-22	ND	23 - 2	803:34	0	1	1	4	.000	2	.500	0	0 - 0
2022-23	ND	17 - 12	1062:52	2	3	7	9	.222	4	.444	0	0 - 0
2023-24	ND	16 - 16	1424:36	1	5	7	10	.100	3	.300	0	0 - 0
ТОТА	L	56 - 30	3291:02	3	9	15	23	.130	9	.391	0	0 - 0

Single Game Highs

Statistic	Value	
Points	3	vs Louisville 11/05/23
Goals	1	vs Seattle U 08/25/22, at UIC 10/18/22, vs Louisville 11/05/23
Assists	1	9 times
Shots	2	5 times

GREEN, Sebastian

SEASON	TEAM	GP-GS	Min.	G	Α	Pts	Shot	Shot%	SOG	SOG%	GW	PK-Att
2022-23	ND	17 - 5	686:05	1	0	2	4	.250	2	.500	0	0 - 0
2023-24	ND	17 - 5	711:54	0	0	0	8	.000	1	.125	0	0 - 0
TOTA	L	34 - 10	1397:59	1	0	2	12	.083	3	.250	0	0 - 0

Single Game Highs

Statistic	Value	
Points	2	at Michigan St. 08/29/22
Goals	1	at Michigan St. 08/29/22
Shots	2	vs Detroit Mercy 09/05/23



LEGENDRE, Nicholas

SEASON	TEAM	GP-GS	Min.	G	Α	Pts	Shot	Shot%	SOG	SOG%	GW	PK-Att
2022-23	ND	8 - 0	109:24	1	1	3	2	.500	2	1.000	0	0 - 0
2023-24	ND	8 - 0	86:54	1	1	3	1	1.000	1	1.000	0	0 - 0
ΤΟΤΑ	L	16 - 0	196:18	2	2	6	3	.667	3	1.000	0	0 - 0

Single Game Highs

Statistic	Value	
Points	3	vs Kalamazoo 09/27/22, vs Oberlin 10/10/23
Goals	1	vs Kalamazoo 09/27/22, vs Oberlin 10/10/23
Assists	1	vs Kalamazoo 09/27/22, vs Oberlin 10/10/23
Shots	2	vs Kalamazoo 09/27/22

LEWIS, Wyatt

SEASON	TEAM	GP-GS	Min.	G	Α	Pts	Shot	Shot%	SOG	SOG%	GW	PK-Att
2023-24	ND	16 - 4	688:23	1	2	4	10	.100	3	.300	1	0 - 0
ΤΟΤΑ	L	16 - 4	688:23	1	2	4	10	.100	3	.300	1	0 - 0

Single Game Highs

Statistic	Value	
Points	2	vs Virginia 09/22/23, vs Pittsburgh 10/27/23
Goals	1	vs Virginia 09/22/23
Assists	2	vs Pittsburgh 10/27/23
Shots	2	vs Michigan St. 09/12/23, vs Detroit Mercy 09/05/23, vs Kentucky 11/19/23

MCDOWD, Sean

SEASON	TEAM	GP-GS	Min.	G	Α	Pts	Shot	Shot%	SOG	SOG%	GW	PK-Att
2023-24	ND	11 - 2	273:47	0	1	1	2	.000	0	.000	0	0 - 0
ΤΟΤΑ	\L	11 - 2	273:47	0	1	1	2	.000	0	.000	0	0 - 0

Single Game Highs

Statistic	Value	
Points	1	vs Oberlin 10/10/23
Assists	1	vs Oberlin 10/10/23
Shots	2	vs Oberlin 10/10/23

2023 NOTRE DAME MEN'S SOCCER

NCAA ROUND OF 16 - WESTERN MICHIGAN

2023 CAREER STATISTICS

MCLAUGHLIN, Matthew

SEASON	TEAM	GP-GS	Min.	G	Α	Pts	Shot	Shot%	SOG	SOG%	GW	PK-Att
2020-21	ND	4 - 0	50:14	0	0	0	0	.000	0	.000	0	0 - 0
2021-22	ND	2 - 0	41:08	0	3	3	2	.000	1	.500	0	0 - 0
2022-23	ND	1 - 0	58:18	0	0	0	1	.000	0	.000	0	0 - 0
2023-24	ND	3 - 1	101:02	1	0	2	2	.500	1	.500	0	1 - 1
ΤΟΤΑ	L	10 - 1	250:42	1	3	5	5	.200	2	.400	0	1 - 1

Single Game Highs

Statistic	Value	
Points	3	vs Trine 09/28/21
Goals	1	vs Oberlin 10/10/23
Assists	3	vs Trine 09/28/21
Shots	2	vs Oberlin 10/10/23

NTO, Eno

SEASON	TEAM	GP-GS	Min.	G	Α	Pts	Shot	Shot%	SOG	SOG%	GW	PK-Att
2021-22	ND	19 - 12	660:44	5	0	10	13	.385	7	.538	1	0 - 0
2022-23	ND	17 - 5	635:54	2	3	7	13	.154	9	.692	1	0 - 0
2023-24	ND	18 - 14	919:31	10	1	21	36	.278	20	.556	3	0 - 0
TOTAL		54 - 31	2216:09	17	4	38	62	.274	36	.581	5	0 - 0

Single Game Highs

Statistic	Value	
Points	8	vs Pittsburgh 10/27/23
Goals	4	vs Pittsburgh 10/27/23
Assists	1	4 times
Shots	6	vs NIU 09/01/23

O'BRIEN, Ethan

SEASON	TEAM	GP-GS	Min.	G	Α	Pts	Shot	Shot%	SOG	SOG%	GW	PK-Att
2020-21	ND	11 - 8	645:39	0	0	0	1	.000	0	.000	0	0 - 0
2021-22	ND	20 - 12	1082:43	2	5	9	13	.154	2	.154	0	0 - 0
2023-24	ND	11 - 10	713:08	1	2	4	14	.071	6	.429	1	0 - 0
TOTAL		42 - 30	2441:30	3	7	13	28	.107	8	.286	1	0 - 0

Single Game Highs

Statistic	Value	
Points	2	vs Trine 09/28/21, at North Carolina 10/29/21, vs Duke 10/07/23
Goals	1	vs Trine 09/28/21, at North Carolina 10/29/21, vs Duke 10/07/23



PELLEGRINO, Michael

SEASON	TEAM	GP-GS	Min.	G	Α	Pts	Shot	Shot%	SOG	SOG%	GW	PK-Att
2019-20	ND	19 - 10	1082:48	1	0	2	12	.083	3	.250	1	0 - 0
2020-21	ND	16 - 14	1185:35	1	0	2	15	.067	3	.200	0	0 - 0
2021-22	ND	14 - 9	536:25	0	1	1	4	.000	1	.250	0	0 - 0
2023-24	ND	3 - 0	76:01	0	0	0	1	.000	0	.000	0	0 - 0
ТОТА	Ĺ	52 - 33	2880:50	2	1	5	32	.063	7	.219	1	0 - 0

Single Game Highs

Statistic	Value	
Points	2	at Michigan St. 09/24/19, vs Pittsburgh 09/26/20
Goals	1	at Michigan St. 09/24/19, vs Pittsburgh 09/26/20
Assists	1	vs Virginia 10/01/21
Shots	4	vs Virginia Tech 04/09/21

RADIVOJSA, Matthew

SEASON	TEAM	GP-GS	Min.	G	Α	Pts	Shot	Shot%	SOG	SOG%	GW	PK-Att	
2020-21	ND	17 - 8	900:19	1	0	2	17	.059	5	.294	1	0 - 0	
2022-23	ND	16 - 1	382:12	1	2	4	7	.143	3	.429	0	0 - 0	
2023-24	ND	18 - 10	802:16	0	1	1	7	.000	3	.429	0	0 - 0	
ТОТА	L	51 - 19	2084:47	2	3	7	31	.065	11	.355	1	0 - 0	

Single Game Highs

Statistic	Value	
Points	2	at Butler 02/27/21, at Clemson 11/02/22
Goals	1	at Butler 02/27/21, at Clemson 11/02/22
Assists	1	vs Chicago St. 09/21/22, vs Kalamazoo 09/27/22, vs Oberlin 10/10/23
Shots	4	vs Kentucky 09/17/20

RAMSEY, Josh

SEASON	TEAM	GP-GS	Min.	G	Α	Pts	Shot	Shot%	SOG	SOG%	GW	PK-Att
2021-22	ND	24 - 23	2058:43	0	1	1	0	.000	0	.000	0	0 - 0
2022-23	ND	17 - 17	1460:47	0	0	0	1	.000	0	.000	0	0 - 0
2023-24	ND	18 - 17	1543:33	0	1	1	3	.000	1	.333	0	0 - 0
ΤΟΤΑ	L	59 - 57	5063:03	0	2	2	4	.000	1	.250	0	0 - 0

Single Game Highs

Statistic	Value	
Points	1	at Boston College 09/10/21, vs IUPUI 08/27/23
Assists	1	at Boston College 09/10/21, vs IUPUI 08/27/23



ROOU, Matthew

SEASON	TEAM	GP-GS	Min.	G	Α	Pts	Shot	Shot%	SOG	SOG%	GW	PK-Att
2021-22	ND	24 - 13	1453:33	7	3	17	31	.226	18	.581	0	0 - 0
2022-23	ND	17 - 16	1162:29	4	4	12	35	.114	15	.429	1	0 - 0
2023-24	ND	16 - 16	1134:28	10	3	23	32	.313	18	.563	3	1 - 1
ТОТА	L	57 - 45	3750:31	21	10	52	98	.214	51	.520	4	1 - 1

Single Game Highs

Statistic	Value	
Points	7	vs IUPUI 08/27/23
Goals	3	vs IUPUI 08/27/23
Assists	2	vs Trine 09/28/21, vs Michigan 10/25/22
Shots	6	vs Michigan 10/25/22

ROSSI, Michael

SEASON	TEAM	GP-GS	Min.	G	Α	Pts	Shot	Shot%	SOG	SOG%	GW	PK-Att
2021-22	ND	7 - 0	83:54	2	2	6	4	.500	3	.750	0	0 - 0
2022-23	ND	4 - 0	42:19	0	0	0	0	.000	0	.000	0	0 - 0
2023-24	ND	10 - 1	159:11	1	2	4	7	.143	3	.429	1	0 - 0
ΤΟΤΑ	L	21 - 1	285:24	3	4	10	11	.273	6	.545	1	0 - 0

Single Game Highs

Statistic	Value	
Points	6	vs Trine 09/28/21
Goals	2	vs Trine 09/28/21
Assists	2	vs Trine 09/28/21
Shots	4	vs Trine 09/28/21, vs Oberlin 10/10/23

RUSSO, Daniel

SEASON	TEAM	GP-GS	Min.	G	Α	Pts	Shot	Shot%	SOG	SOG%	GW	PK-Att
2020-21	ND	13 - 5	525:00	1	1	3	4	.250	2	.500	1	0 - 0
2021-22	ND	24 - 11	1253:26	3	4	10	28	.107	10	.357	2	0 - 0
2022-23	ND	17 - 11	901:13	6	4	16	35	.171	16	.457	1	1 - 1
2023-24	ND	17 - 15	1088:45	3	2	8	35	.086	12	.343	1	0 - 1
ΤΟΤΑ	L	71 - 42	3768:25	13	11	37	102	.127	40	.392	5	1 - 2

Single Game Highs

Statistic	Value	
Points	6	vs Michigan 10/25/22
Goals	3	vs Michigan 10/25/22



SALVINO, Alex

SEASON	TEAM	GP-GS	Min.	G	Α	Pts	Shot	Shot%	SOG	SOG%	GW	PK-Att
2021-22	ND	1 - 0	32:45	1	1	3	3	.333	1	.333	0	0 - 0
2022-23	ND	1 - 0	45:00	0	0	0	0	.000	0	.000	0	0 - 0
2023-24	ND	3 - 0	40:54	1	1	3	1	1.000	1	1.000	0	0 - 0
TOTAL		5 - 0	118:39	2	2	6	4	.500	2	.500	0	0 - 0

Single Game Highs

Statistic	Value	
Points	3	vs Trine 09/28/21, vs Oberlin 10/10/23
Goals	1	vs Trine 09/28/21, vs Oberlin 10/10/23
Assists	1	vs Trine 09/28/21, vs Oberlin 10/10/23
Shots	3	vs Trine 09/28/21

SELLERS IV, Cleveland

SEASON	TEAM	GP-GS	Min.	G	Α	Pts	Shot	Shot%	SOG	SOG%	GW	PK-Att
2022-23	ND	1 - 0	45:00	0	0	0	0	.000	0	.000	0	0 - 0
2023-24	ND	1 - 0	25:07	0	0	0	0	.000	0	.000	0	0 - 0
ΤΟΤΑ	L	2 - 0	70:07	0	0	0	0	.000	0	.000	0	0 - 0

SPICER, Nolan

SEASON	TEAM	GP-GS	Min.	G	Α	Pts	Shot	Shot%	SOG	SOG%	GW	PK-Att
2023-24	ND	16 - 4	642:50	1	4	6	9	.111	5	.556	0	0 - 0
TOTAL		16 - 4	642:50	1	4	6	9	.111	5	.556	0	0 - 0

Single Game Highs

Statistic	Value	
Points	2	vs Pittsburgh 10/27/23, vs Kentucky 11/19/23
Goals	1	vs Kentucky 11/19/23
Assists	2	vs Pittsburgh 10/27/23
Shots	2	vs Clemson 09/09/23, vs Oberlin 10/10/23

2023 NOTRE DAME MEN'S SOCCER

NCAA ROUND OF 16 - WESTERN MICHIGAN

2023 CAREER STATISTICS

WILLIAMS, Maurice

SEASON	TEAM	GP-GS	Min.	G	Α	Pts	Shot	Shot%	SOG	SOG%	GW	PK-Att
2019-20	UC	16 - 15	1318:24	0	0	0	7	.000	4	.571	0	0 - 0
2020-21	SHU	15 - 14	1288:22	4	1	9	9	.444	6	.667	2	0 - 0
2021-22	SHU	17 - 13	1210:30	0	2	2	10	.000	1	.100	0	0 - 0
2022-23	ND	14 - 14	1139:13	0	0	0	6	.000	2	.333	0	0 - 0
2023-24	ND	13 - 6	712:59	0	0	0	9	.000	3	.333	0	0 - 0
TOTAL FO	OR ND	27 - 20	1852:12	0	0	0	15	.000	5	.333	0	0 - 0
ΤΟΤΑ	L	75 - 62	5669:28	4	3	11	41	.098	16	.390	2	0 - 0

Single Game Highs

Statistic	Value	
Points	4	vs Marquette 04/15/21
Goals	2	vs Marquette 04/15/21
Assists	2	vs Virginia Tech 09/06/21
Shots	4	at Wake Forest 10/20/23

ZIMMERMANN, Nate

SEASON	TEAM	GP-GS	Min.	G	Α	Pts	Shot	Shot%	SOG	SOG%	GW	PK-Att
2023-24	ND	5 - 0	92:37	1	0	2	2	.500	1	.500	0	0 - 0
ΤΟΤΑ	L	5 - 0	92:37	1	0	2	2	.500	1	.500	0	0 - 0

Single Game Highs

Statistic	Value	
Points	2	vs Oberlin 10/10/23
Goals	1	vs Oberlin 10/10/23
Shots	2	vs Oberlin 10/10/23

#2 FERGUSON, Mitch

Date	Opponent	SCORE	GP	GS	G	A	PTS	SH	SH%	SOG	SOG%	GW	PK-ATT	YC	RC	MIN
08/24/2023	Indiana	1-1	*	*	0	0	0	0	.000	0	.000	0	0-0	0	0	90
08/27/2023	IUPUI	5-0	*	*	0	0	0	0	.000	0	.000	0	0-0	0	0	90
09/01/2023	NIU	1-0	*	*	0	0	0	2	.000	1	.500	0	0-0	0	0	90
09/05/2023	Detroit Mercy	1-0	*	*	0	0	0	1	.000	0	.333	0	0-0	1	0	90
09/09/2023	Clemson	3-2	*	*	0	0	0	1	.000	0	.250	0	0-0	1	0	90
09/12/2023	Michigan St.	0-1	*	*	0	0	0	0	.000	0	.250	0	0-0	0	0	90
09/15/2023	at North Carolina	1-1	*	*	0	0	0	1	.000	0	.200	0	0-0	0	0	90
09/19/2023	at Akron	0-0	*	*	0	0	0	0	.000	0	.200	0	0-0	0	0	70
09/22/2023	Virginia	3-1	*		0	0	0	0	.000	0	.200	0	0-0	0	0	45
10/01/2023	at NC State	3-1	*	*	0	0	0	0	.000	0	.200	0	0-0	0	0	90
10/07/2023	Duke	1-0	*	*	0	0	0	0	.000	0	.200	0	0-0	0	0	90
10/10/2023	Oberlin	6-0	*	*	0	0	0	1	.000	1	.333	0	0-0	0	0	55
10/13/2023	at Virginia Tech	1-0	*	*	0	1	1	0	.000	0	.333	0	0-0	0	0	52
10/17/2023	at Michigan	3-0	*	*	0	1	1	0	.000	0	.333	0	0-0	0	0	90
Totals		29-7	14	13	0	2	2	6	.000	2	.333	0	0-0	2	0	1120

Games Played	Shots per game	Assists per game	Goals per game	Points per game
14	0.43	0.14	0.00	0.14

#3 MCDOWD, Sean

Date	Opponent	SCORE	GP	GS	G	Α	PTS	SH	SH%	SOG	SOG%	GW	PK-ATT	YC	RC	MIN
08/24/2023	Indiana	1-1	*	*	0	0	0	0	.000	0	.000	0	0-0	0	0	69
08/27/2023	IUPUI	5-0	*		0	0	0	0	.000	0	.000	0	0-0	0	0	6
09/05/2023	Detroit Mercy	1-0	*		0	0	0	0	.000	0	.000	0	0-0	0	0	8
09/09/2023	Clemson	3-2	*		0	0	0	0	.000	0	.000	0	0-0	0	0	1
09/12/2023	Michigan St.	0-1	*	*	0	0	0	0	.000	0	.000	0	0-0	1	0	63
09/15/2023	at North Carolina	1-1	*		0	0	0	0	.000	0	.000	0	0-0	1	0	37
09/19/2023	at Akron	0-0	*		0	0	0	0	.000	0	.000	0	0-0	0	0	22
09/22/2023	Virginia	3-1	*		0	0	0	0	.000	0	.000	0	0-0	0	0	3
10/10/2023	Oberlin	6-0	*		0	1	1	2	.000	0	.000	0	0-0	0	0	59
10/17/2023	at Michigan	3-0	*		0	0	0	0	.000	0	.000	0	0-0	0	0	5
10/20/2023	at Wake Forest	1-1	*		0	0	0	0	.000	0	.000	0	0-0	0	0	4
Totals		24-7	11	2	0	1	1	2	.000	0	.000	0	0-0	2	0	274

Game	s Played	Shots per game	Assists per game	Goals per game	Points per game
	11	0.18	0.09	0.00	0.09

#5 GENENBACHER, Kyle

Date	Opponent	SCORE	GP	GS	G	A	PTS	SH	SH%	SOG	SOG%	GW	PK-ATT	YC	RC	MIN
08/24/2023	Indiana	1-1	*	*	0	0	0	0	.000	0	.000	0	0-0	1	0	90
08/27/2023	IUPUI	5-0	*	*	0	0	0	2	.000	0	.000	0	0-0	0	0	90
09/01/2023	NIU	1-0	*	*	0	0	0	0	.000	0	.000	0	0-0	0	0	90
09/05/2023	Detroit Mercy	1-0	*	*	0	0	0	1	.000	0	.000	0	0-0	0	0	90
09/09/2023	Clemson	3-2	*	*	0	1	1	1	.000	1	.250	0	0-0	0	0	89
09/15/2023	at North Carolina	1-1	*	*	0	0	0	2	.000	0	.167	0	0-0	0	0	90
09/19/2023	at Akron	0-0	*	*	0	0	0	0	.000	0	.167	0	0-0	0	0	90
09/22/2023	Virginia	3-1	*	*	0	0	0	0	.000	0	.167	0	0-0	0	0	88
10/01/2023	at NC State	3-1	*	*	0	1	1	1	.000	0	.143	0	0-0	0	0	90
10/07/2023	Duke	1-0	*	*	0	0	0	0	.000	0	.143	0	0-0	0	0	90
10/13/2023	at Virginia Tech	1-0	*	*	0	1	1	0	.000	0	.143	0	0-0	0	0	90
10/17/2023	at Michigan	3-0	*	*	0	0	0	0	.000	0	.143	0	0-0	1	0	86
10/20/2023	at Wake Forest	1-1	*	*	0	0	0	1	.000	0	.125	0	0-0	0	0	90
10/27/2023	Pittsburgh	6-0	*	*	0	1	1	0	.000	0	.125	0	0-0	0	0	84
11/05/2023	Louisville	3-4	*	*	1	1	3	2	.100	2	.300	0	0-0	0	0	90
11/19/2023	Kentucky	2-0	*	*	0	0	0	0	.100	0	.300	0	0-0	0	0	90
Totals		35-11	16	16	1	5	7	10	.100	3	.300	0	0-0	2	0	1425

Games Played	Shots per game	Assists per game	Goals per game	Points per game
16	0.63	0.31	0.06	0.44

#6 LEWIS, Wyatt

Date	Opponent	SCORE	GP	GS	G	A	PTS	SH	SH%	SOG	SOG%	GW	PK-ATT	YC	RC	MIN
08/24/2023	Indiana	1-1	*		0	0	0	0	.000	0	.000	0	0-0	0	0	45
08/27/2023	IUPUI	5-0	*		0	0	0	0	.000	0	.000	0	0-0	0	0	34
09/01/2023	NIU	1-0	*		0	0	0	0	.000	0	.000	0	0-0	0	0	57
09/05/2023	Detroit Mercy	1-0	*		0	0	0	2	.000	1	.500	0	0-0	0	0	53
09/09/2023	Clemson	3-2	*		0	0	0	0	.000	0	.500	0	0-0	0	0	45
09/12/2023	Michigan St.	0-1	*	*	0	0	0	2	.000	0	.250	0	0-0	0	0	77
09/15/2023	at North Carolina	1-1	*	*	0	0	0	0	.000	0	.250	0	0-0	0	0	74
09/19/2023	at Akron	0-0	*	*	0	0	0	0	.000	0	.250	0	0-0	0	0	67
09/22/2023	Virginia	3-1	*		1	0	2	1	.200	1	.400	1	0-0	0	0	34
10/01/2023	at NC State	3-1	*		0	0	0	1	.167	0	.333	0	0-0	0	0	30
10/07/2023	Duke	1-0	*		0	0	0	0	.167	0	.333	0	0-0	0	0	3
10/10/2023	Oberlin	6-0	*	*	0	0	0	1	.143	0	.286	0	0-0	0	0	66
10/20/2023	at Wake Forest	1-1	*		0	0	0	0	.143	0	.286	0	0-0	0	0	19
10/27/2023	Pittsburgh	6-0	*		0	2	2	0	.143	0	.286	0	0-0	0	0	39
11/05/2023	Louisville	3-4	*		0	0	0	1	.125	1	.375	0	0-0	0	0	34
11/19/2023	Kentucky	2-0	*		0	0	0	2	.100	0	.300	0	0-0	0	0	21
Totals		37-12	16	4	1	2	4	10	.100	3	.300	1	0-0	0	0	689

Games Played	Shots per game	Assists per game	Goals per game	Points per game
16	0.63	0.13	0.06	0.25

#7 O'BRIEN, Ethan

Date	Opponent	SCORE	GP	GS	G	A	PTS	SH	SH%	SOG	SOG%	GW	PK-ATT	YC	RC	MIN
09/15/2023	at North Carolina	1-1	*		0	0	0	0	.000	0	.000	0	0-0	0	0	25
09/19/2023	at Akron	0-0	*	*	0	0	0	0	.000	0	.000	0	0-0	1	0	42
09/22/2023	Virginia	3-1	*	*	0	1	1	1	.000	1	1.000	0	0-0	0	0	71
10/01/2023	at NC State	3-1	*	*	0	0	0	4	.000	2	.600	0	0-0	0	0	69
10/07/2023	Duke	1-0	*	*	1	0	2	3	.125	3	.750	1	0-0	0	0	74
10/13/2023	at Virginia Tech	1-0	*	*	0	0	0	0	.125	0	.750	0	0-0	0	0	61
10/17/2023	at Michigan	3-0	*	*	0	0	0	3	.091	0	.545	0	0-0	0	0	73
10/20/2023	at Wake Forest	1-1	*	*	0	1	1	0	.091	0	.545	0	0-0	0	0	74
10/27/2023	Pittsburgh	6-0	*	*	0	0	0	1	.083	0	.500	0	0-0	0	0	67
11/05/2023	Louisville	3-4	*	*	0	0	0	2	.071	0	.429	0	0-0	0	0	82
11/19/2023	Kentucky	2-0	*	*	0	0	0	0	.071	0	.429	0	0-0	0	0	80
Totals		24-8	11	10	1	2	4	14	.071	6	.429	1	0-0	1	0	714

Games Played	Shots per game	Assists per game	Goals per game	Points per game
11	1.27	0.18	0.09	0.36

#8 RADIVOJSA, Matthew

Date	Opponent	SCORE	GP	GS	G	Α	PTS	SH	SH%	SOG	SOG%	GW	PK-ATT	YC	RC	MIN
08/24/2023	Indiana	1-1	*	*	0	0	0	1	.000	0	.000	0	0-0	0	0	67
08/27/2023	IUPUI	5-0	*	*	0	0	0	0	.000	0	.000	0	0-0	0	0	57
09/01/2023	NIU	1-0	*	*	0	0	0	1	.000	0	.000	0	0-0	1	0	57
09/05/2023	Detroit Mercy	1-0	*	*	0	0	0	0	.000	0	.000	0	0-0	0	0	70
09/09/2023	Clemson	3-2	*	*	0	0	0	0	.000	0	.000	0	0-0	0	0	65
09/12/2023	Michigan St.	0-1	*	*	0	0	0	0	.000	0	.000	0	0-0	0	0	90
09/15/2023	at North Carolina	1-1	*	*	0	0	0	0	.000	0	.000	0	0-0	0	0	61
09/19/2023	at Akron	0-0	*	*	0	0	0	0	.000	0	.000	0	0-0	0	0	52
09/22/2023	Virginia	3-1	*		0	0	0	1	.000	0	.000	0	0-0	0	0	37
10/01/2023	at NC State	3-1	*		0	0	0	0	.000	0	.000	0	0-0	0	0	13
10/07/2023	Duke	1-0	*		0	0	0	0	.000	0	.000	0	0-0	0	0	15
10/10/2023	Oberlin	6-0	*	*	0	1	1	1	.000	1	.250	0	0-0	0	0	56
10/13/2023	at Virginia Tech	1-0	*		0	0	0	0	.000	0	.250	0	0-0	0	0	32
10/17/2023	at Michigan	3-0	*		0	0	0	1	.000	1	.400	0	0-0	0	0	29
10/20/2023	at Wake Forest	1-1	*		0	0	0	0	.000	0	.400	0	0-0	1	0	24
10/27/2023	Pittsburgh	6-0	*	*	0	0	0	1	.000	0	.333	0	0-0	0	0	54
11/05/2023	Louisville	3-4	*		0	0	0	1	.000	1	.429	0	0-0	0	0	11
11/19/2023	Kentucky	2-0	*		0	0	0	0	.000	0	.429	0	0-0	0	0	21
Totals		41-12	18	10	0	1	1	7	.000	3	.429	0	0-0	2	0	803

Games Played	Shots per game	Assists per game	Goals per game	Points per game
18	0.39	0.06	0.00	0.06

#9 NTO, Eno

Date	Opponent	SCORE	GP	GS	G	A	PTS	SH	SH%	SOG	SOG%	GW	PK-ATT	YC	RC	MIN
08/24/2023	Indiana	1-1	*	*	0	0	0	2	.000	0	.000	0	0-0	0	0	60
08/27/2023	IUPUI	5-0	*	*	1	0	2	2	.250	2	.500	1	0-0	0	0	66
09/01/2023	NIU	1-0	*	*	0	0	0	6	.100	3	.500	0	0-0	0	0	67
09/05/2023	Detroit Mercy	1-0	*	*	0	0	0	3	.077	2	.538	0	0-0	0	0	71
09/09/2023	Clemson	3-2	*	*	1	1	3	2	.133	1	.533	0	0-0	0	0	60
09/12/2023	Michigan St.	0-1	*	*	0	0	0	4	.105	1	.474	0	0-0	0	0	75
09/15/2023	at North Carolina	1-1	*	*	0	0	0	0	.105	0	.474	0	0-0	0	0	53
09/19/2023	at Akron	0-0	*	*	0	0	0	0	.105	0	.474	0	0-0	0	0	56
09/22/2023	Virginia	3-1	*		1	0	2	1	.150	1	.500	0	0-0	0	0	36
10/01/2023	at NC State	3-1	*	*	1	0	2	3	.174	1	.478	0	0-0	0	0	56
10/07/2023	Duke	1-0	*	*	0	0	0	1	.167	1	.500	0	0-0	0	0	58
10/10/2023	Oberlin	6-0	*		1	0	2	2	.192	1	.500	0	0-0	0	0	18
10/13/2023	at Virginia Tech	1-0	*	*	0	0	0	1	.185	1	.519	0	0-0	0	0	29
10/17/2023	at Michigan	3-0	*		1	0	2	2	.207	2	.552	1	0-0	0	0	29
10/20/2023	at Wake Forest	1-1	*		0	0	0	0	.207	0	.552	0	0-0	0	0	35
10/27/2023	Pittsburgh	6-0	*	*	4	0	8	5	.294	4	.588	1	0-0	0	0	41
11/05/2023	Louisville	3-4	*	*	0	0	0	1	.286	0	.571	0	0-0	0	0	69
11/19/2023	Kentucky	2-0	*	*	0	0	0	1	.278	0	.556	0	0-0	0	0	48
Totals		41-12	18	14	10	1	21	36	.278	20	.556	3	0-0	0	0	920

Games Played	Shots per game	Assists per game	Goals per game	Points per game
18	2.00	0.06	0.56	1.17

#11 RUSSO, Daniel

Date	Opponent	SCORE	GP	GS	G	A	PTS	SH	SH%	SOG	SOG%	GW	PK-ATT	YC	RC	MIN
08/24/2023	Indiana	1-1	*	*	0	0	0	1	.000	0	.000	0	0-0	0	0	62
08/27/2023	IUPUI	5-0	*	*	0	0	0	3	.000	0	.000	0	0-0	0	0	52
09/01/2023	NIU	1-0	*	*	0	0	0	3	.000	1	.143	0	0-0	0	0	67
09/05/2023	Detroit Mercy	1-0	*	*	0	0	0	2	.000	1	.222	0	0-0	0	0	63
09/09/2023	Clemson	3-2	*	*	1	0	2	1	.100	1	.300	1	0-0	0	0	61
09/12/2023	Michigan St.	0-1	*	*	0	0	0	2	.083	1	.333	0	0-0	0	0	79
09/15/2023	at North Carolina	1-1	*	*	1	0	2	1	.154	1	.385	0	0-0	0	0	67
09/19/2023	at Akron	0-0	*	*	0	0	0	1	.143	0	.357	0	0-0	0	0	80
09/22/2023	Virginia	3-1	*	*	0	0	0	0	.143	0	.357	0	0-0	0	0	60
10/01/2023	at NC State	3-1	*	*	0	0	0	3	.118	0	.294	0	0-0	0	0	66
10/07/2023	Duke	1-0	*	*	0	0	0	1	.111	0	.278	0	0-0	0	0	58
10/10/2023	Oberlin	6-0	*	•	0	0	0	5	.087	2	.304	0	0-1	0	0	33
10/13/2023	at Virginia Tech	1-0	*	*	0	0	0	1	.083	0	.292	0	0-0	0	0	59
10/17/2023	at Michigan	3-0	*	*	0	0	0	4	.071	1	.286	0	0-0	0	0	66
10/20/2023	at Wake Forest	1-1	*		1	0	2	1	.103	1	.310	0	0-0	1	1	48
11/05/2023	Louisville	3-4	*	*	0	2	2	2	.097	1	.323	0	0-0	0	0	90
11/19/2023	Kentucky	2-0	*	*	0	0	0	4	.086	2	.343	0	0-0	0	0	85
Totals		35-12	17	15	3	2	8	35	.086	12	.343	1	0-1	1	1	1089

Games Played	Shots per game	Assists per game	Goals per game	Points per game
17	2.06	0.12	0.18	0.47

#13 BONEAU, Bryce

Date	Opponent	SCORE	GP	GS	G	A	PTS	SH	SH%	SOG	SOG%	GW	PK-ATT	YC	RC	MIN
08/27/2023	IUPUI	5-0	*	*	0	1	1	0	.000	0	.000	0	0-0	0	0	85
09/01/2023	NIU	1-0	*	*	0	0	0	0	.000	0	.000	0	0-0	0	0	87
09/05/2023	Detroit Mercy	1-0	*	*	0	1	1	1	.000	0	.000	0	0-0	0	0	76
09/09/2023	Clemson	3-2	*	*	1	0	2	1	.500	1	.500	0	0-0	0	0	83
09/22/2023	Virginia	3-1	*	*	0	0	0	0	.500	0	.500	0	0-0	0	0	66
10/01/2023	at NC State	3-1	*	*	0	0	0	1	.333	0	.333	0	0-0	1	0	83
10/07/2023	Duke	1-0	*	*	0	0	0	0	.333	0	.333	0	0-0	0	0	90
10/13/2023	at Virginia Tech	1-0	*	*	0	0	0	0	.333	0	.333	0	0-0	0	0	90
10/17/2023	at Michigan	3-0	*	*	0	0	0	1	.250	0	.250	0	0-0	0	0	80
10/20/2023	at Wake Forest	1-1	*	*	0	0	0	2	.167	0	.167	0	0-0	0	0	74
10/27/2023	Pittsburgh	6-0	*	*	0	3	3	0	.167	0	.167	0	0-0	0	0	75
11/05/2023	Louisville	3-4	*	*	2	1	5	2	.375	2	.375	0	0-0	0	0	83
11/19/2023	Kentucky	2-0	*	*	1	0	2	1	.444	1	.444	1	0-0	0	0	90
Totals		33-9	13	13	4	6	14	9	.444	4	.444	1	0-0	1	0	1058

Games Played	Shots per game	Assists per game	Goals per game	Points per game
13	0.69	0.46	0.31	1.08

#14 WILLIAMS, Maurice

Date	Opponent	SCORE	GP	GS	G	A	PTS	SH	SH%	SOG	SOG%	GW	PK-ATT	YC	RC	MIN
09/09/2023	Clemson	3-2	*		0	0	0	0	.000	0	.000	0	0-0	0	0	12
09/12/2023	Michigan St.	0-1	*		0	0	0	0	.000	0	.000	0	0-0	1	0	28
09/15/2023	at North Carolina	1-1	*		0	0	0	0	.000	0	.000	0	0-0	0	0	29
09/19/2023	at Akron	0-0	*		0	0	0	1	.000	0	.000	0	0-0	0	0	58
09/22/2023	Virginia	3-1	*	*	0	0	0	0	.000	0	.000	0	0-0	0	0	80
10/07/2023	Duke	1-0	*		0	0	0	0	.000	0	.000	0	0-0	0	0	10
10/10/2023	Oberlin	6-0	*	*	0	0	0	0	.000	0	.000	0	0-0	0	0	65
10/13/2023	at Virginia Tech	1-0	*		0	0	0	0	.000	0	.000	0	0-0	0	0	67
10/17/2023	at Michigan	3-0	*		0	0	0	0	.000	0	.000	0	0-0	0	0	7
10/20/2023	at Wake Forest	1-1	*	*	0	0	0	4	.000	1	.200	0	0-0	1	0	90
10/27/2023	Pittsburgh	6-0	*	*	0	0	0	2	.000	1	.286	0	0-0	0	0	90
11/05/2023	Louisville	3-4	*	*	0	0	0	2	.000	1	.333	0	0-0	0	0	90
11/19/2023	Kentucky	2-0	*	*	0	0	0	0	.000	0	.333	0	0-0	1	0	90
Totals		30-10	13	6	0	0	0	9	.000	3	.333	0	0-0	3	0	713

Games Played	Shots per game	Assists per game	Goals per game	Points per game
13	0.69	0.00	0.00	0.00

#15 BURNS, Paddy

Date	Opponent	SCORE	GP	GS	G	A	PTS	SH	SH%	SOG	SOG%	GW	PK-ATT	YC	RC	MIN
08/24/2023	Indiana	1-1	*	*	1	0	2	1	1.000	1	1.000	0	0-0	0	0	72
08/27/2023	IUPUI	5-0	*	*	0	0	0	0	1.000	0	1.000	0	0-0	0	0	67
09/01/2023	NIU	1-0	*	*	0	1	1	0	1.000	0	1.000	0	0-0	0	0	90
09/05/2023	Detroit Mercy	1-0	*		0	0	0	0	1.000	0	1.000	0	0-0	0	0	49
09/09/2023	Clemson	3-2	*	*	0	0	0	0	1.000	0	1.000	0	0-0	1	0	90
09/12/2023	Michigan St.	0-1	*	*	0	0	0	0	1.000	0	1.000	0	0-0	0	0	90
09/15/2023	at North Carolina	1-1	*	*	0	0	0	1	.500	0	.500	0	0-0	0	0	78
09/19/2023	at Akron	0-0	*	*	0	0	0	0	.500	0	.500	0	0-0	0	0	61
09/22/2023	Virginia	3-1	*	*	0	0	0	0	.500	0	.500	0	0-0	0	0	67
10/01/2023	at NC State	3-1	*	*	1	0	2	1	.667	1	.667	1	1-1	0	0	90
10/07/2023	Duke	1-0	*	*	0	0	0	1	.500	1	.750	0	0-0	0	0	90
10/10/2023	Oberlin	6-0	*		0	0	0	0	.500	0	.750	0	0-0	0	0	11
10/13/2023	at Virginia Tech	1-0	*	*	0	0	0	1	.400	0	.600	0	0-1	0	0	87
10/17/2023	at Michigan	3-0	*	*	0	0	0	0	.400	0	.600	0	0-0	0	0	84
10/20/2023	at Wake Forest	1-1	*	*	0	0	0	1	.333	0	.500	0	0-0	1	0	90
10/27/2023	Pittsburgh	6-0	*	*	0	0	0	3	.222	2	.556	0	0-0	0	0	90
11/05/2023	Louisville	3-4	*	*	0	0	0	0	.222	0	.556	0	0-0	0	0	90
11/19/2023	Kentucky	2-0	*	*	0	0	0	0	.222	0	.556	0	0-0	0	0	90
Totals		41-12	18	16	2	1	5	9	.222	5	.556	1	1-2	2	0	1383

Games Played	Shots per game	Assists per game	Goals per game	Points per game
18	0.50	0.06	0.11	0.28

#16 BAFFOUR, Kk

Date	Opponent	SCORE	GP	GS	G	A	PTS	SH	SH%	SOG	SOG%	GW	PK-ATT	YC	RC	MIN
08/24/2023	Indiana	1-1	*	*	0	1	1	1	.000	0	.000	0	0-0	0	0	76
08/27/2023	IUPUI	5-0	*	*	1	1	3	2	.333	1	.333	0	0-0	0	0	73
09/01/2023	NIU	1-0	*	*	0	0	0	6	.111	4	.556	0	0-0	1	0	68
09/05/2023	Detroit Mercy	1-0	*	*	0	0	0	1	.100	1	.600	0	0-0	0	0	75
09/09/2023	Clemson	3-2	*	*	0	0	0	1	.091	0	.545	0	0-0	1	0	75
09/12/2023	Michigan St.	0-1	*	*	0	0	0	3	.071	2	.571	0	0-0	0	0	76
09/15/2023	at North Carolina	1-1	*	*	0	0	0	4	.056	0	.444	0	0-0	0	0	57
09/19/2023	at Akron	0-0	*	*	0	0	0	0	.056	0	.444	0	0-0	0	0	69
09/22/2023	Virginia	3-1	*		0	1	1	1	.053	0	.421	0	0-0	0	0	52
10/01/2023	at NC State	3-1	*	*	0	1	1	2	.048	0	.381	0	0-0	0	0	67
10/07/2023	Duke	1-0	*	*	0	0	0	1	.045	0	.364	0	0-0	0	0	74
10/10/2023	Oberlin	6-0	*		0	0	0	3	.040	3	.440	0	0-0	0	0	33
10/13/2023	at Virginia Tech	1-0	*	*	0	0	0	2	.037	1	.444	0	0-0	0	0	80
10/17/2023	at Michigan	3-0	*	*	1	1	3	2	.069	1	.448	0	0-0	0	0	69
10/20/2023	at Wake Forest	1-1	*	*	0	0	0	1	.067	1	.467	0	0-0	0	0	72
10/27/2023	Pittsburgh	6-0	*	*	0	1	1	1	.065	1	.484	0	0-0	0	0	63
11/05/2023	Louisville	3-4	*	*	0	0	0	1	.063	0	.469	0	0-0	0	0	72
11/19/2023	Kentucky	2-0	*	*	0	1	1	0	.063	0	.469	0	0-0	0	0	80
Totals		41-12	18	16	2	7	11	32	.063	15	.469	0	0-0	2	0	1224

Games Played	Shots per game	Assists per game	Goals per game	Points per game
18	1.78	0.39	0.11	0.61

#18 RAMSEY, Josh

Date	Opponent	SCORE	GP	GS	G	Α	PTS	SH	SH%	SOG	SOG%	GW	PK-ATT	YC	RC	MIN
08/24/2023	Indiana	1-1	*	*	0	0	0	0	.000	0	.000	0	0-0	0	0	90
08/27/2023	IUPUI	5-0	*	*	0	1	1	0	.000	0	.000	0	0-0	0	0	90
09/01/2023	NIU	1-0	*	*	0	0	0	1	.000	0	.000	0	0-0	0	0	90
09/05/2023	Detroit Mercy	1-0	*	*	0	0	0	0	.000	0	.000	0	0-0	0	0	90
09/09/2023	Clemson	3-2	*	*	0	0	0	0	.000	0	.000	0	0-0	0	0	90
09/12/2023	Michigan St.	0-1	*	*	0	0	0	0	.000	0	.000	0	0-0	0	0	90
09/15/2023	at North Carolina	1-1	*	*	0	0	0	0	.000	0	.000	0	0-0	0	0	75
09/19/2023	at Akron	0-0	*	*	0	0	0	1	.000	0	.000	0	0-0	0	0	90
09/22/2023	Virginia	3-1	*	*	0	0	0	0	.000	0	.000	0	0-0	0	0	90
10/01/2023	at NC State	3-1	*	*	0	0	0	1	.000	1	.333	0	0-0	0	0	90
10/07/2023	Duke	1-0	*	*	0	0	0	0	.000	0	.333	0	0-0	0	0	90
10/10/2023	Oberlin	6-0	*		0	0	0	0	.000	0	.333	0	0-0	0	0	35
10/13/2023	at Virginia Tech	1-0	*	*	0	0	0	0	.000	0	.333	0	0-0	0	0	90
10/17/2023	at Michigan	3-0	*	*	0	0	0	0	.000	0	.333	0	0-0	0	0	90
10/20/2023	at Wake Forest	1-1	*	*	0	0	0	0	.000	0	.333	0	0-0	0	0	90
10/27/2023	Pittsburgh	6-0	*	*	0	0	0	0	.000	0	.333	0	0-0	0	0	90
11/05/2023	Louisville	3-4	*	*	0	0	0	0	.000	0	.333	0	0-0	0	0	90
11/19/2023	Kentucky	2-0	*	*	0	0	0	0	.000	0	.333	0	0-0	0	0	86
Totals		41-12	18	17	0	1	1	3	.000	1	.333	0	0-0	0	0	1544

Games Played	Shots per game	Assists per game	Goals per game	Points per game
18	0.17	0.06	0.00	0.06

#19 ROSSI, Michael

Date	Opponent	SCORE	GP	GS	G	Α	PTS	SH	SH%	SOG	SOG%	GW	PK-ATT	YC	RC	MIN
09/19/2023	at Akron	0-0	*		0	0	0	0	.000	0	.000	0	0-0	0	0	5
09/22/2023	Virginia	3-1	*		0	1	1	1	.000	0	.000	0	0-0	0	0	9
10/01/2023	at NC State	3-1	*		0	0	0	1	.000	0	.000	0	0-0	0	0	22
10/07/2023	Duke	1-0	*		0	0	0	0	.000	0	.000	0	0-0	0	0	23
10/10/2023	Oberlin	6-0	*	*	1	0	2	4	.167	3	.500	1	0-0	0	0	43
10/13/2023	at Virginia Tech	1-0	*		0	0	0	0	.167	0	.500	0	0-0	0	0	18
10/20/2023	at Wake Forest	1-1	*		0	0	0	0	.167	0	.500	0	0-0	0	0	5
10/27/2023	Pittsburgh	6-0	*		0	0	0	0	.167	0	.500	0	0-0	0	0	11
11/05/2023	Louisville	3-4	*		0	0	0	1	.143	0	.429	0	0-0	0	0	8
11/19/2023	Kentucky	2-0	*		0	1	1	0	.143	0	.429	0	0-0	0	0	20
Totals		26-7	10	1	1	2	4	7	.143	3	.429	1	0-0	0	0	160

Games P	layed	Shots per game	Assists per game	Goals per game	Points per game
	10	0.70	0.20	0.10	0.40

#21 ROOU, Matthew

Date	Opponent	SCORE	GP	GS	G	Α	PTS	SH	SH%	SOG	SOG%	GW	PK-ATT	YC	RC	MIN
08/24/2023	Indiana	1-1	*	*	0	0	0	3	.000	1	.333	0	0-0	0	0	77
08/27/2023	IUPUI	5-0	*	*	3	1	7	4	.429	3	.571	0	1-1	0	0	63
09/01/2023	NIU	1-0	*	*	1	0	2	5	.333	2	.500	1	0-0	0	0	77
09/05/2023	Detroit Mercy	1-0	*	*	1	0	2	1	.385	1	.538	1	0-0	0	0	81
09/09/2023	Clemson	3-2	*	*	0	0	0	2	.333	2	.600	0	0-0	0	0	84
09/12/2023	Michigan St.	0-1	*	*	0	0	0	0	.333	0	.600	0	0-0	0	0	85
09/15/2023	at North Carolina	1-1	*	*	0	0	0	1	.313	0	.563	0	0-0	0	0	82
09/22/2023	Virginia	3-1	*	*	1	0	2	1	.353	1	.588	0	0-0	0	0	54
10/01/2023	at NC State	3-1	*	*	1	0	2	2	.368	2	.632	0	0-0	0	0	73
10/07/2023	Duke	1-0	*	*	0	0	0	1	.350	0	.600	0	0-0	0	0	84
10/10/2023	Oberlin	6-0	*	*	0	1	1	3	.304	0	.522	0	0-0	0	0	28
10/13/2023	at Virginia Tech	1-0	*	*	1	0	2	1	.333	1	.542	1	0-0	0	0	77
10/17/2023	at Michigan	3-0	*	*	1	1	3	3	.333	2	.556	0	0-0	0	0	75
10/20/2023	at Wake Forest	1-1	*	*	0	0	0	2	.310	1	.552	0	0-0	0	0	84
10/27/2023	Pittsburgh	6-0	*	*	1	0	2	3	.313	2	.563	0	0-0	0	0	75
11/19/2023	Kentucky	2-0	*	*	0	0	0	0	.313	0	.563	0	0-0	0	0	42
Totals		38-8	16	16	10	3	23	32	.313	18	.563	3	1-1	0	0	1135

Games Played	Shots per game	Assists per game	Goals per game	Points per game
16	2.00	0.19	0.63	1.44

#22 SPICER, Nolan

Date	Opponent	SCORE	GP	GS	G	A	PTS	SH	SH%	SOG	SOG%	GW	PK-ATT	YC	RC	MIN
08/24/2023	Indiana	1-1	*		0	0	0	0	.000	0	.000	0	0-0	0	0	9
08/27/2023	IUPUI	5-0	*		0	0	0	0	.000	0	.000	0	0-0	0	0	22
09/05/2023	Detroit Mercy	1-0	*		0	0	0	1	.000	0	.000	0	0-0	0	0	30
09/09/2023	Clemson	3-2	*		0	0	0	2	.000	2	.667	0	0-0	0	0	26
09/12/2023	Michigan St.	0-1	*		0	0	0	0	.000	0	.667	0	0-0	0	0	22
09/15/2023	at North Carolina	1-1	*		0	0	0	0	.000	0	.667	0	0-0	0	0	38
09/19/2023	at Akron	0-0	*		0	0	0	0	.000	0	.667	0	0-0	0	0	59
09/22/2023	Virginia	3-1	*	*	0	0	0	1	.000	1	.750	0	0-0	0	0	54
10/01/2023	at NC State	3-1	*		0	0	0	0	.000	0	.750	0	0-0	0	0	24
10/10/2023	Oberlin	6-0	*	*	0	1	1	2	.000	1	.667	0	0-0	0	0	50
10/13/2023	at Virginia Tech	1-0	*		0	0	0	0	.000	0	.667	0	0-0	0	0	34
10/17/2023	at Michigan	3-0	*	*	0	1	1	0	.000	0	.667	0	0-0	0	0	73
10/20/2023	at Wake Forest	1-1	*	*	0	0	0	0	.000	0	.667	0	0-0	0	0	53
10/27/2023	Pittsburgh	6-0	*		0	2	2	1	.000	0	.571	0	0-0	0	0	48
11/05/2023	Louisville	3-4	*		0	0	0	1	.000	0	.500	0	0-0	0	0	49
11/19/2023	Kentucky	2-0	*		1	0	2	1	.111	1	.556	0	0-0	0	0	61
Totals		39-12	16	4	1	4	6	9	.111	5	.556	0	0-0	0	0	643

Games Played	Shots per game	Assists per game	Goals per game	Points per game
16	0.56	0.25	0.06	0.38



#24 GREEN, Sebastian

Date	Opponent	SCORE	GP	GS	G	A	PTS	SH	SH%	SOG	SOG%	GW	PK-ATT	YC	RC	MIN
08/24/2023	Indiana	1-1	*		0	0	0	0	.000	0	.000	0	0-0	0	0	38
08/27/2023	IUPUI	5-0	*		0	0	0	1	.000	0	.000	0	0-0	0	0	38
09/01/2023	NIU	1-0	*		0	0	0	0	.000	0	.000	0	0-0	1	0	26
09/05/2023	Detroit Mercy	1-0	*	*	0	0	0	2	.000	0	.000	0	0-0	0	0	42
09/09/2023	Clemson	3-2	*		0	0	0	0	.000	0	.000	0	0-0	0	0	33
09/12/2023	Michigan St.	0-1	*		0	0	0	0	.000	0	.000	0	0-0	0	0	18
09/15/2023	at North Carolina	1-1	*		0	0	0	0	.000	0	.000	0	0-0	0	0	21
09/19/2023	at Akron	0-0	*		0	0	0	0	.000	0	.000	0	0-0	0	0	58
09/22/2023	Virginia	3-1	*	*	0	0	0	1	.000	0	.000	0	0-0	0	0	64
10/01/2023	at NC State	3-1	*		0	0	0	0	.000	0	.000	0	0-0	0	0	42
10/07/2023	Duke	1-0	*		0	0	0	1	.000	0	.000	0	0-0	0	0	56
10/10/2023	Oberlin	6-0	*	*	0	0	0	0	.000	0	.000	0	0-0	0	0	56
10/13/2023	at Virginia Tech	1-0	*		0	0	0	0	.000	0	.000	0	0-0	0	0	40
10/17/2023	at Michigan	3-0	*		0	0	0	1	.000	0	.000	0	0-0	0	0	41
10/20/2023	at Wake Forest	1-1	*	*	0	0	0	0	.000	0	.000	0	0-0	0	0	49
10/27/2023	Pittsburgh	6-0	*		0	0	0	1	.000	1	.143	0	0-0	0	0	51
11/05/2023	Louisville	3-4	*	*	0	0	0	1	.000	0	.125	0	0-0	0	0	47
Totals		39-12	17	5	0	0	0	8	.000	1	.125	0	0-0	1	0	712

Games Played	Shots per game	Assists per game	Goals per game	Points per game
17	0.47	0.00	0.00	0.00



#28 LEGENDRE, Nicholas

Date	Opponent	SCORE	GP	GS	G	A	PTS	SH	SH%	SOG	SOG%	GW	PK-ATT	YC	RC	MIN
08/24/2023	Indiana	1-1	*		0	0	0	0	.000	0	.000	0	0-0	0	0	1
08/27/2023	IUPUI	5-0	*		0	0	0	0	.000	0	.000	0	0-0	0	0	11
09/01/2023	NIU	1-0	*		0	0	0	0	.000	0	.000	0	0-0	0	0	1
09/05/2023	Detroit Mercy	1-0	*		0	0	0	0	.000	0	.000	0	0-0	0	0	7
09/12/2023	Michigan St.	0-1	*		0	0	0	0	.000	0	.000	0	0-0	0	0	10
09/19/2023	at Akron	0-0	*		0	0	0	0	.000	0	.000	0	0-0	0	0	13
10/10/2023	Oberlin	6-0	*		1	1	3	1	1.000	1	1.000	0	0-0	0	0	41
10/27/2023	Pittsburgh	6-0	*		0	0	0	0	1.000	0	1.000	0	0-0	0	0	7
Totals		20-2	8	0	1	1	3	1	1.000	1	1.000	0	0-0	0	0	87

Games Played	Shots per game	Assists per game	Goals per game	Points per game
8	0.13	0.13	0.13	0.38



#31 DOWD, Bryan

Date	Opponent	SCORE	GP	GS	G	A	PTS	SH	SH%	SOG	SOG%	GW	PK-ATT	YC	RC	MIN
08/24/2023	Indiana	1-1	*	*	0	0	0	0	.000	0	.000	0	0-0	0	0	90
08/27/2023	IUPUI	5-0	*	*	0	0	0	0	.000	0	.000	0	0-0	0	0	90
09/01/2023	NIU	1-0	*	*	0	0	0	0	.000	0	.000	0	0-0	0	0	90
09/05/2023	Detroit Mercy	1-0	*	*	0	0	0	0	.000	0	.000	0	0-0	0	0	90
09/09/2023	Clemson	3-2	*	*	0	0	0	0	.000	0	.000	0	0-0	0	0	90
09/12/2023	Michigan St.	0-1	*	*	0	0	0	0	.000	0	.000	0	0-0	0	0	90
09/15/2023	at North Carolina	1-1	*	*	0	0	0	0	.000	0	.000	0	0-0	0	0	90
09/19/2023	at Akron	0-0	*	*	0	0	0	0	.000	0	.000	0	0-0	0	0	90
09/22/2023	Virginia	3-1	*	*	0	1	1	0	.000	0	.000	0	0-0	0	0	90
10/01/2023	at NC State	3-1	*	*	0	0	0	0	.000	0	.000	0	0-0	0	0	90
10/07/2023	Duke	1-0	*	*	0	0	0	0	.000	0	.000	0	0-0	0	0	90
10/13/2023	at Virginia Tech	1-0	*	*	0	0	0	0	.000	0	.000	0	0-0	0	0	90
10/17/2023	at Michigan	3-0	*	*	0	0	0	0	.000	0	.000	0	0-0	0	0	90
10/20/2023	at Wake Forest	1-1	*	*	0	0	0	0	.000	0	.000	0	0-0	0	0	90
10/27/2023	Pittsburgh	6-0	*	*	0	0	0	0	.000	0	.000	0	0-0	0	0	90
11/05/2023	Louisville	3-4	*	*	0	0	0	0	.000	0	.000	0	0-0	0	0	90
11/19/2023	Kentucky	2-0	*	*	0	0	0	0	.000	0	.000	0	0-0	0	0	90
Totals		35-12	17	17	0	1	1	0	.000	0	.000	0	0-0	0	0	1530

Games Played	Shots per game	Assists per game	Goals per game	Points per game
17	0.00	0.06	0.00	0.06

Date	Opponent	SCORE	GP	GS	Minutes	GA	GAAVG	Saves	Save%	WLT	SHO/CBO
08/24/2023	Indiana	1-1	*	*	90:00	1	1.00	4	.800	0 0 1	0/0
08/27/2023	IUPUI	5-0	*	*	90:00	0	0.00	2	1.000	1 0 1	1/0
09/01/2023	NIU	1-0	*	*	90:00	0	0.00	1	1.000	2 0 1	1/0
09/05/2023	Detroit Mercy	1-0	*	*	90:00	0	0.00	1	1.000	3 0 1	1/0
09/09/2023	Clemson	3-2	*	*	90:00	2	2.00	3	.600	4 0 1	0/0
09/12/2023	Michigan St.	0-1	*	*	90:00	1	1.00	2	.667	4 1 1	0/0
09/15/2023	at North Carolina	1-1	*	*	90:00	1	1.00	4	.800	4 1 2	0/0
09/19/2023	at Akron	0-0	*	*	90:00	0	0.00	12	1.000	4 1 3	1/0
09/22/2023	Virginia	3-1	*	*	90:00	1	1.00	5	.833	513	0/0
10/01/2023	at NC State	3-1	*	*	90:00	1	1.00	4	.800	6 1 3	0/0
10/07/2023	Duke	1-0	*	*	90:00	0	0.00	3	1.000	713	1/0
10/13/2023	at Virginia Tech	1-0	*	*	90:00	0	0.00	1	1.000	8 1 3	1/0
10/17/2023	at Michigan	3-0	*	*	90:00	0	0.00	2	1.000	913	1/0
10/20/2023	at Wake Forest	1-1	*	*	90:00	1	1.00	5	.833	914	0/0
10/27/2023	Pittsburgh	6-0	*	*	90:00	0	0.00	1	1.000	10 1 4	1/0
11/05/2023	Louisville	3-4	*	*	90:00	4	4.00	2	.333	10 2 4	0/0
11/19/2023	Kentucky	2-0	*	*	90:00	0	0.00	3	1.000	11 2 4	1/0
Totals			17	17	1530:00	12	0.71	55	.821	11 2 4	9/0



2023 NOTRE DAME MEN'S SOCCER BROADCAST ROSTER



#0 Simone Baravelli Jr. • GK • Verona, Italy

#1 Owen Cornell

So. • GK • La Grange, IL

#7 Ethan O'Brien

GS • M • Bellevue, Washington

#13 Bryce Boneau

Jr. • M • Keller, Texas

#19 Michael Rossi

Jr. • F • Glen Ellyn, Illinois

#25 Nico Bartlett

Fr. • M • Bloomingdale, Illinois







#12 Daniel Boateng So. • M • Carpinteria, CA/Accra, Ghana



#18 Josh Ramsey Jr. • D • Plano, Texas



#24 Sebastian Green So. • M/D • Monterey, California



#**30 Liam Egan** Jr. • GK • Louisville, Kentucky



Chad Riley Head Coach



Mike Graczyk



Assistant Coach

#31 Bryan Dowd Sr. • GK • Willow Springs, Illinois



#2 Mitch Ferguson So. • D • Glen Carbon, IL



#8 Matthew Radivojsa Sr. • M • Oakville, Ontario



#14 Mo Williams GS • D • West Orange, New Jersey





#26 Jack Flanagan Fr. • F • Rancho Palos Verdes, California




Fr. • D • Longboat Key, Florida



Jeff Rowland Assistant Coach



#3 Sean McDowd Fr. • D • Lake Oswego, Oregon



#15 Paddy Burns

#21 Matthew Roou





#20 Nate Zimmermann Fr. • F • Mendham, New Jersey



#27 Wyatt Borso So. • F • Aurora, Illinois



#33 Michael Pellegrino Sr. • M • Wenonah, New Jersey

种


NDMenSoccer



#4 Jack Ross Fr. • D • Naples, Florida



#10 Matthew McLaughlin Sr. • M • Broadview Heights, Ohio



#16 KK Baffour So. • D • Southport, CT/Kumas, Ghana Jr. • D • Crumlin, Northern Ireland



#22 Nolan Spicer Fr. • M • Bay Village, Ohio



#28 Nicholas Legendre So. • F • Rio Rancho, New Mexico



#29 Cleveland Sellers IV Jr. • D • Charlotte, NC



#5 Kyle Genenbacher

Jr. • D • Farmington, Missouri



#17 Mateo Acosta Jr. • D • Skokie, Illinois



#23 Alex Salvino Sr. • F • Western Springs, Illinois









