

2023-24 SCHEDULE

Overall: 17-3 | BIG EAST: 9-0 Home: 8-0 | Away: 7-2 | Neutral: 2-1

DATE	UC	OPP	OPPONENT	TV TIN	IE/RESULT
11/08	2/2	-/-	DAYTON XL	SNY	W, 102-58
11/12	2/2	RV/RV	at NC State	ABC	L, 92-81
11/16	8/8	20/19	MARYLAND GP	FS1	W, 80-48
11/19	8/8	-/-	at Minnesota	FS1	W, 62-44
11/24	6/7	2/2	vs. UCLA 1	FloHoops	L, 78-67
11/25	6/7	-/-	vs. Kansas 1	FloHoops	W, 71-63
12/03	11/12	10/11	at Texas 2	ABC	L, 80-62
12/06	17/17	' -/-	BALL STATE GP	SNY	W, 90-63
12/10	17/17	24/24	vs. North Carolina 3	ESPN	W, 76-64
12/16	17/18	3 18/17	LOUISVILLE XL	FOX	W, 86-62
12/18	17/18	3 -/-	BUTLER* XL	SNY	W, 88-62
12/20	17/17	· -/-	at TMU	FS2	W, 111-34
12/31	15/17	18/18	MARQUETTE* XL	SNY	W, 95-64
01/03	12/15	21/21	at Creighton*	SNY	W, 94-50
01/07	12/15	5 -/-	at Georgetown*	SNY	W, 83-55
01/10	13/14	-/-	PROVIDENCE* XL	SNY	W, 85-41
01/13	13/14	-/-	at St. John's*	SNY	W, 92-49
01/17	9/10	-/-	at Seton Hall*	SNY	W, 83-59
01/20	9/10	-/-	DEPAUL* GP	SNY	W, 88-51
01/23	8/10	RV/22	at Marquette*	SNY	W, 85-59
01/27	8/8	15/18	NOTRE DAME GP	FOX	8:00 PM
01/31	-/-	-/-	at Villanova*	SNY	6:30 PM
02/04	-/-	-/-	ST. JOHN'S* GP	CBSSN	3:00 PM
02/07	-/-	-/-	SETON HALL* XL	SNY	7:00 PM
02/11	-/-	-/-	at South Carolina	ESPN	2:00 PM
02/14	-/-	-/-	at Xavier*	SNY	7:00 PM
02/16	-/-	-/-	GEORGETOWN* GP	SNY	7:00 PM
02/19	-/-	-/-	CREIGHTON* XL	FOX	Noon
02/25	-/-	-/-	at DePaul*	CBSSN	6:00 PM
02/28	-/-	-/-	VILLANOVA* GP	SNY	7:00 PM
03/02	-/-	-/-	at Providence*	SNY	7:00 PM

Home games in CAPS

GP - Gampel Pavilion

XL - XL Center

- Cayman Islands Classic (John Gray Gymnasium; George Town, Cayman Islands)
- 2 Jimmy V Women's Classic (Moody Center; Austin, Texas)
- 3 Baskétball Hall of Fame Women's Śhowcase (Mohegan Sún Arena, Uncasville, Conn.)

Rankings AP/WBCA Coaches All times Eastern

ATHLETIC COMMUNICATIONS

WBB Contact - Anna LaBonte Email - anna.labonte@uconn.edu Cell - 860-617-6092

#8/8 UCONN vs. #15/18 NOTRE DAME

17-3, 9-0 BIG EAST

14-4, 5-3 ACC

JAN. 27 | 8:07 PM | STORRS, CONN. | GAMPEL PAVILION (10,299)

TV: FOX | Gus Johnson (pxp), Stephanie White (analyst)
Radio: UConn Sports Network from Learfield | Bob Joyce (pxp), Debbie Fiske (analyst)
Live Stats: uconn.statbroadcast.com

FAST BREAK

- The eighth-ranked UConn women's basketball team hosts longtime rival No. 15 Notre Dame in a sold-out Gampel Pavilion Saturday night on FOX Primetime Hoops.
- Redshirt junior Paige Bueckers had her fourth-straight 20-point game with 26 points to lead UConn past Marquette, 85-59, on Tuesday.
- Ashlynn Shade was named the BIG EAST Freshman of the Week for the third straight week and fifth time this season after averaging 13.0 points, 4.5 rebounds and 2.0 steals per game in two wins.
- The Huskies have played one of the hardest schedules in the nation. UConn has already faced seven ranked opponents and all three of the team's losses this year have come against teams that are now ranked top-10. The Huskies have five top-25 wins, tied for the most by a team this season.
- UConn will be without five players for the rest of the season: junior Azzi Fudd (ACL/meniscus), Jana El Alfy (Achilles), Ayanna Patterson (knee), Aubrey Griffin (ACL) and Caroline Ducharme (head/neck).
- The Huskies are ranked No. 8 in the latest Associated Press Poll. UConn has been ranked in the AP Poll for 576 straight weeks, which is the longest active streak in the nation. The streak is also the all-time record for most straight weeks in the AP Poll, passing Tennessee.
- This season is the long-awaited return of 2021 National Player of the Year Paige Bueckers, who missed 2022-23 with an ACL injury. Bueckers has not missed a beat, scoring 20+ points in 12 games this season and leading the team with 20.1 points per game.
- The 2023-24 season is Hall of Famer Geno Auriemma's 39th at the helm for the Huskies. He leads the nation with an 88.3 win percentage and has 1,197 career wins.
- UConn welcomes four newcomers to the court this season. The Huskies' freshman class includes No. 6 recruit KK Arnold, No. 15 Ashlynn Shade and No. 41 Qadence Samuels. Redshirt freshman Ice Brady, the No. 5 recruit in the 2022 class, makes her debut after missing last season to injury.

LAST GAME'S STARTERS



2023-24 HUSKIES

NO.	NAME	HT	CL	POS	NOTES
2	KK Arnold	5-9	Fr.	G	Leads team with 48 steals
3	Aaliyah Edwards	6-3	Sr.	F	Averaging 16.4 PPG, 9.0 RPG in last 10 games
4	Qadence Samuels	6-0	Fr.	G	Scored 7 points at St. John's off bench
5	Paige Bueckers	6-0	R-Jr.	G	Averaging 23.3 PPG vs. ranked teams
10	Nika Mühl	5-11	Sr.	G	Made 500th career assist at Creighton
12	Ashlynn Shade	5-10	Fr.	G	Had 21 points, 7 rebounds vs. DePaul
21	Inês Bettencourt	5-9	So.	G	Scored season-high 6 points vs. Providence
24	Jana El Alfy	6-5	R-Fr.	С	Will miss 2023-24 season with injury
25	Ice Brady	6-3	R-Fr.	F	Scored season-high 17 points at St. John's
33	Caroline Ducharme	6-2	Jr.	G	Will miss remainder of season; last played Nov. 19
34	Ayanna Patterson	6-2	So.	F	Will miss remainder of season with injury
35	Azzi Fudd	5-11	Jr.	G	Will miss remainder of season with injury
42	Amari DeBerry	6-6	Jr.	F	Had season-high 8 pts, 5 rebs vs. DePaul
44	Aubrey Griffin	6-1	Gr.	F	Out for season after tearing ACL on Jan. 3

OUTOK EA OTO	WOMEN 3 BA
QUICK FACTS UNIVERSITY INFO	
Location	
Founded	1881
Enrollment	
Colors Natio	nal Flag Blue & White
Nickname	Huskies
Conference	BIG EAST Conference
President	Radenka Maric
Director of Athletics	
SWA	Annie Fiorvanti
Home CourtGai	mpel Pavilion (10,299)
	XL Center (15,684)
TEAM INFORMATI	ON
2022-23 Record	
Home	
Away	
Neutral	
BIG EAST Conference Re	cord 18-2
Home	
Away	
Finish	
Tournament	
NCAA Tournament	
AP Final Ranking	6th
WBCA Final Ranking	9th
Starters Returning/Lost	
Letterwinners Returning/Long/Long/Long/Long/Long/Long/Long/Lo	
Newcomers	
PROGRAM HISTO	RY
All-Time Record	
Gampel Pavilion Record	375-21 (.944)
XL Center Record	194-17 (.924)
All-Time Conference Reco	ord579-92 (.860)
Conference Regular Seas	on Titles29
1989, '90	, '91, '94, '95, '96, '97,
'98, '99, '00, '01, '02, '03, '	04, '07, '08, '09, '10,
'11, '14, '15, '16, '17, '18, '	19, '20, '21, '22, '23
Conference Tournament R	ecord97-13 (.879)
Conference Tournament T 1989, '91, '94, '95, '96, '97 '05, '06, '08, '09, '10, '11, '	100 00 00 01 01 02
1909, 91, 94, 90, 90, 97	, 90, 99, 00, 01, 02, 12 '14 '15 '16 '17
'18, '19, '20, '21, '22, '23	12, 14, 13, 10, 17,
NCAA Tournament Appear	rances 33
NCAA Tournament Record	1131-23 (.851)
Final Four Appearances	22
NCAA Championships 1995, '00, '02, '03, '04, '09	11
1995, '00, '02, '03, '04, '09	9, '10, '13, '14, '15, '16
COACHING STAFF	
Head Coach	
Alma Mater	
Career Record (39th Yr.) Associate Head Coach	
Alma Mater	
Assistant Coach	Iamalla Filiott
Alma Mater	IIConn '96
Assistant Coach	Morgan Valley
Alma Mater	
Assistant Coach	Tonya Cardoza
Alma Mater	Virginia '91
Assistant Coach	Ben Kantor
Alma Mater	Illinois '06
WRR Office Phone	(860) 486-4756

WBB Office Phone.....(860) 486-4756



23-24 HUS	KIES		
NAME	HT	POS	YR
KK Arnold	5-9	G	Fr.
Aaliyah Edwards	6-3		Sr.
Qadence Samuels	6-0		Fr.
Paige Bueckers	6-0		R-Jr.
Nika Mühl	5-11		Sr.
Ashlynn Shade	5-10		Fr.
Inês Bettencourt	5-9		So.
Jana El Alfy	6-5		R-Fr.
Ice Brady	6-3	F	R-Fr.
Caroline Ducharme	6-2	G	Jr.
Ayanna Patterson	6-2	F	So.
Azzi Fudd	5-11	G	Jr.
Amari DeBerry	6-6	F	Jr.
Aubrey Griffin	6-1	F	Gr.
	NAME KK Arnold Aaliyah Edwards Qadence Samuels Paige Bueckers Nika Mühl Ashlynn Shade Inês Bettencourt Jana El Alfy Ice Brady Caroline Ducharme Ayanna Patterson Azzi Fudd Amari DeBerry	KK Arnold 5-9 Aaliyah Edwards 6-3 Qadence Samuels 6-0 Paige Bueckers 6-0 Nika Mühl 5-11 Ashlynn Shade 5-10 Inês Bettencourt 5-9 Jana El Alfy 6-5 Ice Brady 6-3 Caroline Ducharme 6-2 Ayanna Patterson 6-2 Azzi Fudd 5-11 Amari DeBerry 6-6	NAME HT POS KK Arnold 5-9 G Aaliyah Edwards 6-3 F Qadence Samuels 6-0 G Paige Bueckers 6-0 G Nika Mühl 5-11 G Ashlynn Shade 5-10 G Inês Bettencourt 5-9 G Jana El Alfy 6-5 C Ice Brady 6-3 F Caroline Ducharme 6-2 G Ayanna Patterson 6-2 F Azzi Fudd 5-11 G Amari DeBerry 6-6 F

HOMETOWN/PREV. SCHOOL Germantown, Wis. / Germantown HS Kingston, Ontario / Crestwood Preparatory College Forestville, Md. / Bishop McNamara HS Hopkins, Minn. / Hopkins HS
Zagreb, Croatia / III. Gimnazija Zagreb
Noblesville, Ind. / La Lumiere
São Miguel, Portugal / Clube União Sportiva
Cairo, Egypt / Al Ahly Sporting Club
San Diego, Calif. / Cathedral Catholic HS
Milton, Mass. / Noble & Greenough School
Fort Wayne, Ind. / Homestead HS
Arlington, Va. / St. John's College HS
Williamsville, N.Y. / Williamsville South HS
Ossining, N.Y. / Ossining HS

QUICK STATSSTARTERS

UIA	IVILIVO									
NO.	NAME	HT	CL	POS	GP-GS	PPG	RPG	APG	BPG	SPG
2	KK Arnold	5-9	Fr.	G	20-14	9.8	2.3	3.1	0.0	2.4
3	Aaliyah Edwards	6-3	Sr.	F	20-20	16.4	8.3	2.4	8.0	1.4
5	Paige Bueckers	6-0	R-Jr.	G	20-20	20.1	4.6	3.9	1.1	2.3
10	Nika Mühl	5-11	Sr.	G	20-20	7.3	3.9	6.2	0.1	1.1
12	Ashlynn Shade	5-10	Fr.	G	19-14	11.5	2.6	1.5	0.2	0.7
RESERVES										
NO.	NAME	HT	CL	POS	GP-GS	PPG	RPG	APG	BPG	SPG
4	Qadence Samuels	6-0	Fr.	G	20-0	5.8	2.9	0.4	0.2	0.5
21	Inês Bettencourt	5-9	Fr.	G	15-0	0.9	0.9	0.7	0.0	0.5
25	Ice Brady	6-3	R-Fr.	F	20-1	4.0	3.0	1.0	0.1	0.3
33	Caroline Ducharme	6-2	So.	G	4-4	4.0	2.0	0.5	0.3	8.0
34	Ayanna Patterson	6-2	Fr.	F	0-0	0.0	0.0	0.0	0.0	0.0
35	Azzi Fudd	5-11	Jr.	G	2-2	11.0	2.5	2.5	0.0	1.0
42	Amari DeBerry	6-6	So.	F	17-0	1.2	8.0	0.2	0.4	0.1
44	Aubrey Griffin	6-1	R-Jr.	F	14-5	9.5	6.0	1.4	0.9	1.5

PRONUNCIATION

Geno Auriemma or-ee-EHM-uh Inês Bettencourt ee-NEZSH bet-ten-QUART Paige Bueckers BECK-ers Amari DeBerry uh-MAR-ee Caroline Ducharme due-SHARM Azzi Fudd AYE-zee Nika Mühl NEE-kuh mule Ayanna Patterson ayy-AH-nuh Qadence Samuels Cadence

LAST TIME OUT

- UConn moved to 9-0 in the BIG EAST with an 85-59 win at Marquette on Tuesday.
- Redshirt junior Paige Bueckers led the Huskies with 26 points on 11-of-18 shooting and added two rebounds, five assists, two blocks and two steals.
- Senior Aaliyah Edwards had her eighth double-double of the season with a game-high 12 rebounds and 10 points.
- · All five UConn starters scored in double digits.

SCOUTING THE FIGHTING IRISH

- Notre Dame fell to Syracuse, 79-65, on Thursday.
- This season, freshman Hannah Hidalgo leads the Irish with 23.9 points 5.6 assists and 5.4 steals per game. Maddy Westbeld leads the team with 9.4 rebounds per game.
- Head coach Niele Ivey is in her fourth season at her alma mater.

UCONN-NOTRE DAME HISTORY

- UConn is 39-14 all-time vs. Notre Dame.
- Notre Dame beat UConn, 74-60, in last year's meeting between the teams.
- UConn has two Indiana natives on its roster: sophomore Ayanna Patterson (Fort Wayne) and freshman Ashlynn Shade (Noblesville).
- This is the third game in a four-game contract between the teams. UConn will travel to Notre Dame in 2024-25.

HUSKIES TO CELEBRATE '03, '04, '13, '14 TEAMS

- UConn will honor the 20-year anniversary of the 2003 and 2004 National Championship teams and the 10-year anniversary of the 2013 and 2014 National Championship teams on Jan. 27.
- The 2013 and 2014 teams will be inducted in the Huskies of Honor at halftime.
- The teams will be honored in Gampel Pavilion before UConn hosts Notre Dame.

UCONN IN THE AP POLL

- UConn is eighth ninth in the most recent Associated Press poll.
- The Huskies have been ranked in the AP poll for 576 consecutive weeks, which is the longest active streak in the nation.
- The next closest team with an active AP poll streak is South Carolina at 217.
- UConn passed Tennessee (565) earlier this season for the most consecutive weeks ranked in the AP poll by a women's basketball program.
- The last time UConn was not ranked in the AP Top 25 was March 16, 1993, the final poll for the 1992-93 season.

BUECKERS IS BACK

- Redshirt junior Paige Bueckers, the 2021 National Player of the Year, returned to action this season after missing 2022-23.
- In her first game in 584 days, Bueckers had eight points, seven rebounds and four assists vs. Dayton.
- Bueckers suffered a torn ACL on Aug. 1, 2022.
- The Hopkins, Minn., native has quickly shaken off any rust. She leads UConn with 20.1 points per game and has scored 20+ points in 12 games this season.
- When scoring 20+ points this season, Bueckers is averaging 24.9 points while shooting 62.6% (112-179) and 62.5% from three (35-56).
- Against top-25 opponents this season, Bueckers is averaging 23.3 points, 3.6 rebounds 3.6 assists, 1.7 blocks and 2.9 steals per game while shooting 57.3% and 59.5% from three.
- Bueckers hit 1,000 career points vs. North Carolina on Dec. 10. She tied Maya Moore as the fastest Huskies to 1,000 points (55 games).

FIVE HUSKIES TO MISS 2023-24 SEASON

- Four members of the team will miss the 2023-24 season.
 Junior Azzi Fudd will miss the remainder of the season after suffering a medial meniscal tear and an anterior cruciate ligament tear in her right knee. Fudd appeared in two games this season.
- Freshman Jana El Alfy ruptured her Achilles in July at the FIBA U19 World Cup.
- Sophomore Ayanna Patterson had surgery on Dec. 14 after dealing with patellar tendonitis. Patterson hasn't played in a game this season.
- Graduate student Aubrey Griffin tore her left ACL vs. Creighton on Jan. 3. Griffin played 14 games this season.
- Junior Caroline Ducharme is stepping away from the team for the remainder of the season to focus on recovering for head/neck injuries.

UCONN PLAYING TOUGH SCHEDULE

- The Huskies once again have one of the toughest schedules in the nation.
- UConn has played seven ranked teams through 20 games. The Huskies have five ranked wins, the most by a team so far this season.
- In the Huskies' five ranked wins this season, UConn is outscoring its opponents by an average of 86.2-57.6 (+28.6).
- All of UConn's losses this season have been to teams that are now in the top-10 of the AP Poll: No. 2 UCLA, No. 7 NC State and No. 10 Texas.
- UConn has two non-conference games in 2024: vs. No. 15 Notre Dame and at No. 1 South Carolina.

EDWARDS SET FOR SENIOR SEASON

- Senior Aaliyah Edwards returns for her senior year after a breakout junior season where she was one of UConn's most consistent players.
- In Edwards' last 10 games, she's averaging 16.4 points and 9.0 rebounds per game.
- In December, Edwards averaged 19.3 points, 10.0 rebounds and 3.0 assists per game. She shot 63.6 percent and had five double-doubles in the month.
- Edwards led the Huskies in 2022-23 with 16.6 points per game and was second on the team with 9.0 rebounds, both career highs.
- With UConn plagued by injuries last season, Edwards was one of only two players to appear in all 37 games last season. She has only missed one game in her collegiate career (at Villanova, Dec. 22, 2020).
- The Kingston, Ontario, native was the 2023 BIG EAST Most Improved Player and BIG EAST Tournament Most Outstanding Player. She was named an AP and USBWA Third Team All-American.

FRESHMEN STEPPING UP FOR HUSKIES

- UConn's three true freshmen KK Arnold, Qadence Samuels and Ashlynn Shade have stepped into bigqer-than-expected roles for the Huskies.
- Arnold and Shade have started UConn's last 13 games. In that time, Arnold is averaging 11.0 points, 3.2 assists and 2.7 steals per game. Shade is averaging 14.5 points in that time.
- UConn has earned BIG EAST Freshman of the Week honors in 10 of 12 weeks this season. Shade is a fivetime honoree, Arnold four-time and Samuels once.

THE MATCHUPS

QUICK FACTS	
Overall	UConn, 39-14
Auriemma vs. Notre Dame	39-14
First Meeting	Jan. 18, 1996
Last Meeting	Dec. 4, 2022
Last UConn Win	
Last Notre Dame Win	
Series Record at UConn	
Gampel Pavilion	12-3
XL Center	4-0
Series Record at Notre Dam	
Series Record at Neutral Sit	es4-3
Series Streak	Notre Dame, W1
Most UConn Points	106, Dec. 8, 1998
Most Notre Dame Points	
Fewest UConn Points	51, Jan. 13, 2004
Fewest Notre Dame Points	
	•

LAST 10 MEETINGS

LASI	IO MEETINGS	
04/07/15	#1 UConn 63, #2 ND 53	Tampa, Fla.
12/05/15	#1 UConn 91, #3 ND 81	Storrs, Conn.
12/07/16	#1 UConn 72, #2 ND 61	South Bend, Ind.
12/03/17	#1 UConn 80, #3 ND 71	Hartford, Conn.
03/30/18	#3 ND 91, #1 UConn 89 (OT)	Columbus, Ohio
12/02/18	#2 UConn 89, #1 ND 71	South Bend, Ind.
04/05/19	#3 ND 81, #2 UConn 76	Tampa, Fla.
12/08/19	#2 UConn 81, ND 57	Storrs, Conn.
12/05/21	#2 UConn 73, #24 ND 54	Storrs, Conn
12/04/22	#7 ND 74, #3 UConn 60	South Bend, Ind.

STAT COMPARISON

UCONN	NOTRE	DAME
84.4	Scoring Offense	83.3
58.8	Scoring Defense	61.1
+25.6	Scoring Margin	+22.3
.518	Field Goal Pct	470
.362	Field Goal Pct. Defense	384
.388	3-PT Field Goal Pct	362
.304	. 3-PT Field Goal Pct. Defense	272
.742	Free Throw Pct	766
37.9	Rebounding Avg	42.3
32.4	Rebounds Against Avg	33.5
+5.5	Rebounding Margin	+8.8
20.4	Assists/Ğame	17.3
13.3	Turnovers/Game	15.6
18.0	Turnovers Forced/Game	20.4
+4.7	Turnover Margin	+4.9
10.3	Steals/Game	12.2
3.4	Blocks/Game	4.6

MÜHL SETS PROGRAM RECORDS

- Senior Nika Mühl stepped up as UConn's primary point guard last season with Paige Bueckers out.
- Mühl dished out her 500th career assist vs. Creighton (Jan. 3, 2024). She became the 13th Husky all-time to reach the milestone.
- Mühl is currently at 556 career assists, which is ranked eighth in the UConn record book. Bria Hartley (2010-14) is seventh with 559 and Sue Bird (1999-02) is sixth with 585.
- Mühl set the UConn single-season assist record with 284. She passed fellow No. 10 Sue Bird (231, 2001-02) for most assists in a season.
- Śhe also set the UConn record for most assists in a game with 15 vs. No. 10 NC State in November. Mühl passed classmate Paige Bueckers, who had 14 assists on Feb. 27, 2021.
- Mühl recorded 10+ assists in 12 games last season, becoming the first Husky to do so. No previous Husky had more than three double-digit assist performances in one season.

MOORE TO JOIN WOMEN'S BASKETBALL HOF

- UConn legend Maya Moore (2007-11) was named to the Class of 2024 for the Women's Basketball Hall of Fame
- Moore is one of the most decorated basketball players of all time. She won two NCAA championships, four WNBA championships, two Olympic gold medals and was a four-time All-American, three-time national player of the year, WNBA MVP and five-time All-WNBA First Team selection.
- Moore will join Geno Auriemma (2006), Rebecca Lobo (2010), Jennifer Rizzotti (2013), Kara Wolters (2017), Chris Dailey (2018) and Swin Cash (2021) in the Women's Basketball Hall of Fame.

HUSKIES SIGN ZIEBELL, CHELI FOR 2024

- Two members of the recruiting class of 2024 signed with the Huskies in November.
- A native of Neenah, Wis., Allie Ziebell is a 5-foot-10 guard. She is espnW's No. 4 player in the class. Ziebell won gold with USA Basketball at the 2023 FIBA U19 World Cup.
- A native of Los Altos, Calif., Morgan Cheli is a 6-foot-2 guard. She is espnW's No. 18-ranked player. Cheli won gold with USA Basketball at the 2022 FIBA U17 World Cup.
- Both Ziebell and Cheli were named to the USA Basketball 2024 Nike Hoop Summit roster.

AURIEMMA IN 39TH SEASON

- Head coach Geno Auriemma is in his 39th season as leader of the Huskies in 2023-24 and holds a career record of 1,197-159.
- Auriemma leads the nation with an 88.3 win percentage and with his win over Butler on Jan. 19, 2021, he passed Pat Summitt for second in wins for Division I women's basketball coaches. Only Tara VanDerveer (Idaho/Ohio State/Stanford, 1,203) is ahead of Auriemma.
- Auriemma became just the fourth coach in men's or women's basketball to reach 1,100 career wins against Tennessee on Jan. 21, 2021 (Mike Krzyzewski, Herb Magee, Tara VanDerveer).
- Auriemma was the fastest women's coach to 800, 900, 1,000 and 1,100 career wins and fastest coach in men's or women's to 800, 900, 1,000 and 1,100.
- Auriemma is currently 1,038 games over .500 only six coaches in Division I women's basketball have at least 1,000 total wins.

HUSKIES HONOR SENIORS WITH HOMECOMING GAMES

- UConn's class of 2020 recruits, now academically seniors, will have homecoming games this season.
- The Huskies traveled to Zagreb, Croatia, home of Nika Mühl, on the team's Foreign Tour in August. Mühl played her first game for UConn in front of her parents on the trip. UConn will host Ball State, where Mühl's sister Hana plays, on Dec. 6.
- UConn traveled to Minneapolis to face Minnesota on Nov. 19. Paige Bueckers is a native of Hopkins, Minn., which is about 10 miles outside Minneapolis.
- The Huskies went to Toronto on Dec. 20, to face Toronto Metropolitan. Aaliyah Edwards is a native of Kingston, Ontario, approximately 165 miles from Toronto. Edwards attended Crestwood Preparatory College in Toronto.

THE GOLD STANDARD

- UConn is the premier women's basketball program in the nation. The Huskies have won 11 NCAA Championships and made an appearance in a record 22 NCAA Final Fours.
- The Huskies have won 57 total conference championships.
- Among UConn's lengthy accomplishments in player development include 26 WBCA All-Americans, nine National Players of the Year, 11 Olympic gold medalists and 45 WNBA Draft picks.
- In 49 seasons, UConn has posted a 1,279-318 overall record, which ranks second in NCAA Division I in wins (Tennessee, 1,449).
- The Huskies are one of just 18 programs with more than 1,000 all-time wins.
- For programs who have competed in Division I for at least 25 years, UConn holds the all-time win percentage (.800) narrowly over Tennessee (.798).
- Connecticut leads the nation with 11 NCAA Championships and 22 Final Four appearances.

UCONN IN THE WNBA

- The Huskies once again had the most alumnae of any program competing in the WNBA this season as 16 former UConn players were on a WNBA roster at some point this season.
- Breanna Stewart was named the 2023 WNBA MVP, becoming UConn's first multiyear MVP. Stewart and Napheesa Collier were selected to the All-WNBA First Team
- Kiah Stokes helped the Las Vegas Aces repeat as WNBA Champions.
- Nineteen former Huskies have won a total of 34 WNBA Championships.
- The Huskies had two players selected in the 2023 WNBA Draft: Lou Lopez Sénéchal (fifth overall, Dallas Wings) and Dorka Juhász (16th overall, Minnesota Lynx). Juhász was named to the All-Rookie Team while Lopez Sénéchal did not compete while recovering from surgery.
- UConn has had 45 WNBA draft selections since the league's inception in 1997, which is the most for a collegiate program.

THE HUSKIES WHEN	
Overall	17-3
In BIG EAST Games	9-0
Playing Ranked Opponents	
At Home	
Away	
Neutral	2-1
Leading After 1Q	
Trailing After 1Q	
Leading at Half	
Trailing at Half	0-3
Tied at Half	
Leading After 3Q	
Trailing After 3Q	
In Overtime	
Game Decided by 10+ Points	
Game Decided by 6-9 Points	
Game Decided by 1-5 Points	
Scoring 80+ Points	14-1
Scoring 70-79 Points	
Scoring 60-69 Points	
Scoring 50-59 Points	
Scoring <50 Points	1-0
Allowing 80+ Points	
Allowing 70-79 Points	
Allowing 60-69 Points	
Allowing 50-59 Points	
Allowing <50 Points	
Shooting 50% or Better	
Shooting Between 40-49.9%	
Shooting Between 30-39.9%	
Shooting Less Than 20%	
Opponent Shoots 50% or Better	0-∪ 1 ∩
Opponent Shoots 40-49.9%	
Opponent Shoots 30-39.9%	
Opponent Shoots 20-29.9%	
Opponent Shoots Less Than 20%	4-∪ 1 ∩
Outrebounding Opponent	10-0 14_3
Tied in Rebounds	
UConn has 10+ Steals	
UConn Shoots 70% FTs	
Bench Outscores Opponent Bench	
One Player in Double Figures	
Two Players in Double Figures	
Three Players in Double Figures	4-2
Four Players in Double Figures	
Five+ Players in Double Figures	
No Players in Double Figures	
In November	4-2
In December	
In January	
In February	0-0
In March	
On Monday	
On Tuesday	
On Wednesday	6-0
On Thursday	1-0
On Friday	0-1
On Saturday	3-0
On Sunday	

2023-24 UCONN WOMEN'S BASKETBALL THE LAST TIME...

100 POINTS BY A TEAM

UConn 111 at TMU (12/20/23) Opponent 102, UCLA (11/17/98)

50+ POINT WIN

111-34 (+77) at TMU (12/20/23) UConn 93-37 (+56) at St. John's (1/24/84) Opponent

40-49 POINT WIN

UConn 92-49 (+43) at St. John's (1/13/24) 98-58 (+40) at Penn State (1/8/83) Opponent

OVERTIME GAME

91-87 vs. NC State (2OT) (3/28/22) 91-89 vs. Notre Dame (3/30/18) UConn Win UConn Loss

5+ PLAYERS IN DOUBLE-DIGIT SCORING

UConn at Marquette (1/23/24) North Carolina (12/10/23) Opponent

40+ REBOUNDS

42 vs. DePaul (1/20/24) UConn Opponent 45, Providence (1/10/24)

20+ ASSISTS

23 vs. DePaul (1/20/24) UConn 20, NC State (3/28/22) Opponent

25+ TURNOVERS

27 vs. Princeton (12/8/22) UConn Opponent 27, DePaul (1/20/24)

10+ BLOCKS

UConn 11 vs. St. John's (2/25/22) 11, Baylor (12/18/11) Opponent

30+ POINTS

32, Bueckers, at Seton Hall (1/17/24) UConn 33, Rivers, NC State (11/12/23) Opponent

15+ REBOUNDS

15, Edwards, vs. Villanova (3/6/23) UConn 16, Boston, South Carolina (4/3/22) Opponent

ASSOCIATED PRESS PRE 2 3 4

UCONN LOST A REGULAR SEASON GAME

Dec. 3, 2023 (80-68, at #10 Texas)

UCONN LOST TO AN UNRANKED TEAM

Nov. 12, 2023 (92-81, at NC State)

UCONN LOST AT HOME

Gampel: Feb. 3, 2020 (74-56, #3 Oregon) XL Center: Feb. 21, 2023 (69-64, St. John's)

UCONN LOST ON THE ROAD

Dec. 3, 2023 (80-68, at #10 Texas)

UCONN WAS RANKED (AP POLL)

March 15, 2021 No. 1 Oct. 17, 2023 Jan. 22, 2024 Jan. 8, 2024 No. 2-5 No. 6-10 No. 11-25

UCONN PLAYED A RANKED TEAM (AP POLL)
No. 1 No. 1 South Carolina, Feb. 5, 2023 No. 2-5 No. 2 UCLA, Nov. 24, 2023 No. 6-10 No. 10 Texas, Dec. 3, 2023 No. 11-25 No. 21 Creighton, Jan. 3, 2024

UCONN BEAT A RANKED OPPONENT

No. 1 South Carolina, Feb. 8, 2021 No. 3 Texas, Nov. 14, 2022 No. 9 Iowa, Nov. 27, 2022 No. 2-5 No. 6-10 No. 11-25 No. 21 Creighton, Jan. 3, 2024

UCONN LOST TO A RANKED OPPONENT

No. 1 South Carolina, Feb. 5, 2023 No. 1 No. 2-5 No. 2 UCLA, Nov. 24, 2023 No. 6-10 No. 10 Texas, Dec. 3, 2023 No. 11-25 No. 12 Ohio State, March 25, 2023

	THE POLLS DICIATED PRESS TOP	25 / Jan	221
			22)
Rk.	Team	Record	Prev.
1	South Carolina (35)	17-0	1
2	UCLA	15-1	5
3	Colorado	16-2	3
4	Kansas State	18-1	7
5	Iowa	18-2	2
6	Stanford	17-2	8
1 2 3 4 5 6 7	NC State	16-2	5 3 7 2 8 4 9
à	UConn	16-3	à
8 9	LSU	18-2	10
10	Texas	18-2	11
11		13-3	6
11	USC Ohio Chada	15-3	0
12 13	Ohio State	15-3	17
13	Baylor	15-2	12
14	Indiana	16-2	16
15	Notre Dame	14-3	19
16	Utah	13-5	20
17	Gonzaga	18-2	17
18	Louisville	16-3	13
19	Virginia Tech	14-4	14
20	North Carolina	14-5	23
21	Creighton	14-5 14-3	23 21
20 21 22 23 24	Syracuse	16-2	NR
23	Florida State	14-6	15
24		16-2	NR
24	West Virginia		
25	Oregon State	15-3	NR

USA TODAY/WBCA COACHES (Jan. 23)

OOA I	ODAI/NIDOA OOAOI	ino (ouii.	201
Rk.	Team	Record	Prev.
1	South Carolina (32)	17-0	1
2	Kansas State	19-1	7
3	Colorado	16-2	3
4	UCLA	15-2	5
5	Stanford	17-2	8
5	lowa	18-2	2
7	North Carolina State	16-2	3 5 8 2 5
2 3 4 5 7 8 9	Connecticut	16-3	10
9	LSU	18-2	9
10	Southern California	13-3	9 4
11	Texas	18-2	11
12	Ohio State	15-3	15
13	Indiana	16-2	16
14	Utah	14-5	20
15	Baylor	15-3	13
16	Louisville	16-3	12
17	Gonzaga	18-2	17
18	Notre Dame	14-3	19
19	Virginia Tech	14-4	14
20	Creighton	14-3	21
21	North Carolina	14-5	24
21 22	Syracuse	16-2	25
23	West Virginia	16-2	NR
24	Florida State	14-6	18
25	Oregon State	15-3	NR
20	Oregon State	10-0	INIX

BIG EAST STANDINGS

	Cont	erence	Ove	erali
UConn	9-0	1.000	17-3	.850
Creighton	6-2	.750	15-3	.833
St. John's	6-3	.667	12-9	.571
Villanova	5-3	.625	12-7	.632
Marquette	4-4	.500	15-4	.789
Georgetown	4-4	.500	14-5	.737
Seton Hall	4-4	.500	12-7	.632
Providence	4-4	.500	10-11	.476
DePaul	2-6	.250	10-11	.476
Butler	1-7	.125	9-10	.474
Xavier	0-8	.000	1-16	.059

WEEK-BY-WEEK IN THE POLLS

ASSOCIATED PRESS	FILE	_	3	4	J	U	- 1	0	9	10	- 11	12
UConn	2	8	6	11	17	17	17	15	12	13	9	8
Creighton	22	22	RV	RV	22	20	21	21	21	22	21	21
Louisville	17	19	20	22	18	18	19	19	17	15	13	18
Marquette		RV	RV	23	19	19	18	18	19	23	22	RV
Maryland	14	20	RV	RV						RV		
Minnesota						RV	RV	RV				
North Carolina	16	17	18	24	24	25	24	24	RV	20	23	20
Notre Dame	10	16	17	18	14	14	14	13	16	18	19	15
South Carolina	6	1	1	1	1	1	1	1	1	1	1	1
Texas	13	11	12	10	5	5	5	5	10	10	11	10
UCLA	4	3	2	2	2	2	2	2	2	2	5	2
NC State	RV	14	10	5	3	3	3	3	3	6	4	7
Villanova	RV											
							_	_	_			40
USA TODAY/WBCA	PRE	2	3	4	5	6	7	8	9	10	11	12
USA TODAY/WBCA UConn	PRE 2	2 8	3 7	4 12	5 17	6 18	7 17	8 17	9 15	10 14	11 10	12 8
		_		-		-	-	-	-			
UConn	2	8	7	12	17	18	17	17	15	14	10	8
UConn Creighton	2 23	8 24	7 RV	12 25	17 21	18 20	17 21	17 21	15 21	14 21	10 21	8
UConn Creighton Louisville	2 23 15	8 24 15	7 RV 15	12 25 19	17 21 18	18 20 17	17 21 19	17 21 19	15 21 16	14 21 15	10 21 12	8
UConn Creighton Louisville Maryland	2 23 15 12	8 24 15 19	7 RV 15 24	12 25 19 RV	17 21 18 RV	18 20 17 RV	17 21 19 RV	17 21 19 RV	15 21 16	14 21 15 RV	10 21 12 RV	8 20 16
UConn Creighton Louisville Maryland North Carolina	2 23 15 12 17	8 24 15 19 16	7 RV 15 24 17	12 25 19 RV 24	17 21 18 RV 24	18 20 17 RV 25	17 21 19 RV 25	17 21 19 RV RV	15 21 16 RV	14 21 15 RV 22	10 21 12 RV 24	8 20 16 21
UConn Creighton Louisville Maryland North Carolina Notre Dame	2 23 15 12 17 10	8 24 15 19 16	7 RV 15 24 17	12 25 19 RV 24	17 21 18 RV 24 12	18 20 17 RV 25 12	17 21 19 RV 25 12	17 21 19 RV RV 12	15 21 16 RV 17	14 21 15 RV 22 19	10 21 12 RV 24 19	8 20 16 21
UConn Creighton Louisville Maryland North Carolina Notre Dame Seton Hall	2 23 15 12 17 10	8 24 15 19 16 14	7 RV 15 24 17 14	12 25 19 RV 24 14	17 21 18 RV 24 12	18 20 17 RV 25 12	17 21 19 RV 25 12	17 21 19 RV RV 12 RV	15 21 16 RV 17 RV	14 21 15 RV 22 19	10 21 12 RV 24 19	8 20 16 21 18
UConn Creighton Louisville Maryland North Carolina Notre Dame Seton Hall South Carolina	2 23 15 12 17 10 4	8 24 15 19 16 14 1	7 RV 15 24 17 14 1	12 25 19 RV 24 14 	17 21 18 RV 24 12 1	18 20 17 RV 25 12 1	17 21 19 RV 25 12 1	17 21 19 RV RV 12 RV	15 21 16 RV 17 RV 1	14 21 15 RV 22 19 1	10 21 12 RV 24 19 1	8 20 16 21 18 1
UConn Creighton Louisville Maryland North Carolina Notre Dame Seton Hall South Carolina Texas	2 23 15 12 17 10 4 14	8 24 15 19 16 14 1 12 3 RV	7 RV 15 24 17 14 1 11 2 RV	12 25 19 RV 24 14 1 11 2	17 21 18 RV 24 12 1 9	18 20 17 RV 25 12 1 7	17 21 19 RV 25 12 1	17 21 19 RV RV 12 RV 1 7	15 21 16 RV 17 RV 1 10	14 21 15 RV 22 19 1	10 21 12 RV 24 19 1	8 20 16 21 18 1
UConn Creighton Louisville Maryland North Carolina Notre Dame Seton Hall South Carolina Texas UCLA	2 23 15 12 17 10 4 14 8	8 24 15 19 16 14 1 12 3	7 RV 15 24 17 14 1 11 2	12 25 19 RV 24 14 1 11 2	17 21 18 RV 24 12 1 9	18 20 17 RV 25 12 1 7	17 21 19 RV 25 12 1 7	17 21 19 RV RV 12 RV 1 7	15 21 16 RV 17 RV 1 10 2	14 21 15 RV 22 19 1 10 2	10 21 12 RV 24 19 1 11 5	8 20 16 21 18 1 11 4
UConn Creighton Louisville Maryland North Carolina Notre Dame Seton Hall South Carolina Texas UCLA Marquette	2 23 15 12 17 10 4 14 8 RV	8 24 15 19 16 14 1 12 3 RV	7 RV 15 24 17 14 1 11 2 RV	12 25 19 RV 24 14 1 11 2	17 21 18 RV 24 12 1 9 2 19	18 20 17 RV 25 12 1 7 2	17 21 19 RV 25 12 1 7 2	17 21 19 RV RV 12 RV 1 7 2	15 21 16 RV 17 RV 1 10 2	14 21 15 RV 22 19 1 10 2	10 21 12 RV 24 19 1 11 5	8 20 16 21 18 1 11 4 RV



Entering his 39th season in 2023-24, Geno Auriemma has redefined the meaning of success in as head coach of the University of Connecticut women's basketball program. During his illustrious tenure, Auriemma has transformed the Huskies into an unmatched program of excellence.

Arriving to Storrs prior to the 1985-86 season, Auriemma has taken a program with just one winning season to its current state, which includes 11 NCAA Championships, 22 Final Fours, six perfect seasons and 57 conference championships.

A 2006 inductee to both the Naismith Memorial Basketball Hall of Fame and the Women's Basketball Hall of Fame, Auriemma became just the fourth women's basketball coach to reach 1,000 career wins on Dec. 19, 2017. He was the fastest coach to reach the mark, doing so in his 1,135th career game, and owns the best win percentage in the sport (.883).

Auriemma has been named Naismith National Coach of the Year eight times, AP National Coach of the Year nine times, WBCA National Coach of the Year seven times and conference coach of the year 16 times.

Under Auriemma, 26 Huskies have been selected as WBCA All-Americans for 46 total recognitions while a Husky has been named National Player of the Year 14 times.

He is the first coach in women's basketball history to guide a team to five consecutive Final Four appearances on two separate occasions and set a record with 14 consecutive Final Fours from 2008-22.

Off the court, the Huskies boast a perfect 100 percent graduation rate among four-year student-athletes while regularly participating in community service and outreach.

As members of the American Athletic Conference from 2013-20, UConn won the league's regular season and tournament titles in each season while not dropping a game in conference play. UConn has swept both conference titles in the same year 22 times under Auriemma and a total of 25 Huskies have been named conference player of the year.

Auriemma served as head coach of the U.S. Women's National team for eight years, leading Team USA to the 2012 and 2016 Olympic gold medals. He also led the United States to gold in the 2010 and 2014 FIBA World Championships.

Auriemma is a 1981 graduate of West Chester with a bachelor of arts in political science. He and his wife, Kathy, have three children and three grandchildren.

THE AURIEMMA FILE COACHING HIGHLIGHTS

- Naismith Memorial Basketball Hall of Fame
- · Women's Basketball Hall of Fame
- Eight-time Naismith National Coach of the Year
- Nine-time AP National Coach of the Year
- Seven-time WBCA National Coach of the Year
- 17-time Conference Coach of the Year
- 11 NCAA Championships
- 46 WBCA All-America honors
- Nine National Players of the Year
- Three Olympic Gold Medals
- 16 Olympians

COACHING EXPERIENCE

- Head Coach, UConn, 1985-pres.
- Asst. Coach, Virginia, 1981-85
- Asst. Coach, Bishop Kenrick HS, 1979-81
- · Asst. Coach, St. Joseph's, 1978-79
- Head Coach, U.S. Women's National Team, 2009-16
- Asst. Coach, U.S. Women's National Team,
- Head Coach, U.S U18 National Team, 2000

EDUCATION

Degree: B.A. Political Science Alma Mater: West Chester '81

PERSONAL

Birth Place: Montella, Italy Hometown: Norristown, Pa.

Family: Married to Kathy Auriemma; has three children: Jenna, Alysa and Michael; has three grandsons

2023-24 UCONN WOMEN'S BASKETBALL CAREER HONORS

NAISMITH NATIONAL COACH OF THE YEAR

1995, '97, '00, '02, '08, '09, '16, '17

AP NATIONAL COACH OF THE YEAR

1995, '97, '00, '03, '08, '09, '11, '16, '17

WBCA NATIONAL COACH OF THE YEAR

1997, '00, '02, '08, '09, '11, '16, '17

CONFERENCE COACH OF THE YEAR

'89, '95, '97, '00, '02, '03, '08, '09, '10, '11, '14, '15, '16, '17, '19, '20, '21

NAISMITH MEMORIAL BASKETBALL HALL OF FAME - Class of 2006

WOMEN'S BASKETBALL HALL OF FAME - Class of 2006

MILESTONE WINS

1	at Iona, 11/23/85 (73-67)
100	vs. Iowa State, 12/31/90 (69-56)
200	vs. Pitt, 1/2/95 (100-67)
300	vs. Rhode Island, 11/29/97 (101-38)
400	at Illinois, 12/10/00 (97-55)
500	vs. Texas, 4/6/03 (71-69)
600	vs. Sacred Heart, 12/31/06 (82-40)
700	vs. Hofstra, 11/27/09 (91-46)
800	vs. Notre Dame, 3/6/12 (63-54)
900	vs. Cincinnati, 2/3/15 (96-36)
1,000	vs. Oklahoma, 12/19/17 (88-64)
1,100	at Tennessee, 1/21/21 (67-61)

AURIEMMA YEAR-BY-YEAR

Year	Overall	Pct.	Conf.	Pct.	NCAA Tournament
1985-86	12-15	.444	4-12	.250	
1986-87	14-13	.519	9-7	.563	
1987-88	17-11	.607	9-7	.563	
1988-89	24-6#*	.800	13-2	.867	First Round
1989-90	25-6#	.806	14-2	.875	Second Round
1990-91	29-5#*	.853	14-2	.875	Final Four
1991-92	23-11	.676	13-5	.722	Second Round
1992-93	18-11	.621	12-6	.667	First Round
1993-94	30-3#*	.936	17-1	.994	Final Eight
1994-95	35-0#*	1.000	18-0	1.000	NATIONAL CHAMPIONS
1995-96	34-4#*	.895	17-1	.944	Final Four
1996-97	33-1#*	.971	18-0	1.000	Final Eight
1997-98	34-3#*	.919	17-1	.944	Final Eight
1998-99	29-5#*	.853	17-1	.944	Sweet 16
1999-00	36-1#*	.973	16-0	1.000	NATIONAL CHAMPIONS
2000-01	32-3#*	.914	15-1	.938	Final Four
2001-02	39-0#*	1.000	16-0	1.000	NATIONAL CHAMPIONS
2002-03	37-1#	.973	16-0	1.000	NATIONAL CHAMPIONS
2003-04	31-4#	.886	14-2	.875	NATIONAL CHAMPIONS
2004-05	25-8*	.758	13-3	.867	Sweet 16
2005-06	32-5*	.865	14-2	.875	Final Eight
2006-07	32-4#	.889	16-0	1.000	Final Eight
2007-08	36-2#*	.947	15-1	.944	Final Four
2008-09	39-0#*	1.000	16-0	1.000	NATIONAL CHAMPIONS
2009-10	39-0#*	1.000	16-0	1.000	NATIONAL CHAMPIONS
2010-11	36-2#*	.947	16-0	1.000	Final Four
2011-12	33-5*	.868	13-3	.813	Final Four
2012-13	35-4	.897	14-2	.875	NATIONAL CHAMPIONS
2013-14	40-0#*	1.000	18-0	1.000	NATIONAL CHAMPIONS
2014-15	38-1#*	.974	18-0	1.000	NATIONAL CHAMPIONS
2015-16	38-0#*	1.000	18-0	1.000	NATIONAL CHAMPIONS
2016-17	36-1#*	.973	16-0	1.000	Final Four
2017-18	36-1#*	.973	16-0	1.000	Final Four
2018-19	35-3#*	.921	16-0	1.000	Final Four
2019-20	29-3#*	.906	16-0	1.000	Tournament Canceled
2020-21	28-2#*	.933	18-0	1.000	Final Four
2021-22	30-6#*	.833	16-1	.941	National Finalist
2022-23	31-6#*	.839	18-2	.900	Sweet 16
2023-24	17-3	.850	9-0	1.000	
37 Seasons	1,197-159	.883	581-64	.901	11 NATIONAL TITLES
# - Conference	ce Regular	Season	Champic	ns	

^{# -} Conference Regular Season Champions
* - Conference Tournament Champions

AURIEMMA ALL-TIME VS. OPPONENTS

	Alabama	2	0	1.000	George Mason	2 4	0	1.000	Minnesota	4	0	1.000	Sacred Heart	2 2 2 55	0	1.000
	Albany	2	0	1.000	Geo. Washington	4	0	1.000	Mississippi State	3	1	.750 1.000	San Diego State San Francisco	2	1	.667 1.000
	Arizońa	1	1	.500	Georgetown	5′	3	.944 .750	ivionmouth	1	0	1.000	San Francisco	2	0	1.000
	Arizona State	2	1	.667	Georgia	3	1	.750	Morgan State	1	0	1.000	Seton Hall	55	2	.965
	Arkansas	2	1	.667	Georgia State Georgia Tech	1	0	1.000	NC State	8	3	.727 1.000	Siena	1	0	1.000 1.000
	Army	2	Ó	1.000	Georgia Tech	2	Ĭ	.667	Nebraska	3	Ŏ	1.000	SMU	11	Ŏ	1.000
	Auburn	4	Ŏ	1.000	Green Bay	2 2 1	Ò	1.000	Nevada	Ĭ	Ŏ	1.000	Southern	1	Ŏ	1.000
ĺ	Ball State	ż	ĭ	.667	Hampton	1	ŏ	1.000	New Hampshire	i	ĭ	.500	Southern California	ż	ŏ	1,000
	Baylor	2	ά	.600	Hartford	12		1.000	Niagara	i	Ó	1.000	South Carolina	2 9		1.000
	Roston College	34	9	.791	Harvard	1	Ŏ	1.000	North Carolina	ģ	4	.667	So. Mississippi	ĭ	4	1.000
	Boston College Boston University	5	ŏ	1.000	Hawaii	2	1	.666	UNC Charlotte	1	ŏ	1.007	Stanford	12	7	632
	Brown	1	ŏ	1.000	High Point	1	Ó	1.000	Northeastern	1	ĭ	1.000 .800	Stony Brook	12 1	Ó	.632 1.000
	Buffalo	3	ŏ	1.000	Hofstra	່ວ	ŏ	1.000	Northern Arizona	7	Ó	1.000	Syracuse	30	6	867
	Butler	6	Ŏ	1.000	Holy Cross	19	1	.950	Northern Colorado	4	Ŏ	1.000 1.000 1.000	Temple	39 16 17	Ŏ	.867 1.000 .654
	BYU	3	Õ	1.000	Houston	10	Ó	1.000	Northwestern	4	ŏ	1.000	Tennessee	17	9	1.000
	California	5	1	.857	Howard	2	, 0	1.000	Notre Dame	38	13	.745	Tenn. Christian	1/	0	1.000
	Cal Davia	0	Ó	1.000		4	0	1.000	Ookland (Mich.)	30	0	1.000		10	1	1.000
	Cal Davis	4	Ö	1.000	Idaho Idaho State	- 1	0	1.000 1.000	Oakland (Mich.) Ohio State	2	Ų	1.000 .857	Texas Texas A&M	10	Ó	.909 1.000
	Cal Davis Cal Northridge Cal Santa Barbara	ı	0	1.000	idano State	1	0	1.000	Onio State	12	Ó	1000		Ş	0	1.000
	Car Santa Barbara	4		1.000	Illinois	3			Oklahoma	13	Ų	1.000	Toledo	1		1.000
	Central Connecticut	4	0	1.000	Indiana	ļ	0	1.000	Old Dominion	1	Ó	.875	Toronto Metropolitan	,	0	1.000 1.000
	Chattanooga	2 23		1.000	Indiana State	į	0	1.000	Ole Miss	ı	Ŭ	1.000	Towson	2	0	1.000
	Cincinnati	23	0	1.000	lona	5	0	1.000	Oregon	3	2	.600	Tulane	12		1.000
	Clemson	ş	1	.750	lowa	6	2	.800	Oregon State Pacific	2	Ŏ	1.000 1.000	Tulsa	10	0	1.000
	Cleveland State	1	0	1.000	Iowa State	Ž 3	1	.667	Pacific	2 2 9	Ŏ	1.000	ÜCF	10 14 6	Q	1.000
	Colgate	5	0	1.000	Kansas	3		1.000	Penn State	9	0	1.000	UCLA	þ	1	.857 1.000
	College of Charleston Colorado State	3	0	1.00	Kansas State	3	Q	1.000	Pennsylvania	1	Õ	1.000	UMass Lowell UMBC	1	0	1.000
	Colorado State	3	0	1.000	Kentucky	4	1	.800	Pepperdine	4	Ó	1.000	UMBC	1	0	1.000
	Coppin State	1	0	1.000	Lafayetté	2		1.000	Pittsburgh	41	4	.911	UNLV	1	0	1.000
	Cornell	1	0	1.000	La Salle	0		.000	Pittsburgh Prairie View A&M	2	Õ	1.000	USF U.S. International	33 0	Q	1.000
	Creighton	8	0	1.000	Lehigh	4	0	1.000	Princeton		0	1.000	U.S. International	Ü	1	.000
	Dartmouth	2	Ó	1.000	Long Island	2	Ó	1.000	Providence	45	10	.818	Vanderbilt	6	2	.750
	Dayton	5	0	1.000	LSU _	2 8 5	1	.889 .714	Purdue	6	1	.857	Vermont	5	0	1.000 .778
	Denver	_1_	Ŏ	1.000	Louisiana Tech	5	2	.714	Queens	1	0	1.000	Villanova	5 42 6	12	.778
	DePaul	24 2 12	0	1.000	Louisville	19		.864	Quinnipiac	2 8 2	0	1.000	Virginia Va. Common.	6	2	.776 1.000
	Drexel	2	0	1.000	Loyola (Md.) Maine	1	0	1.000	Rhode Island	8	0	1.000	Va. Common.	1	0	1.000
	Duke	12	3	.800	Maine ` ´	3	0	1.000	Richmond	2	Ŏ	1.000	Virginia Tech	10 3 3	1	.909
	Duquesne	3	0	1.000	Manhattan	- 1	0	1.000	Robert Morris	1	0	1.000	Wake Forest	3	0	1.000
	E. Washington	1	0	1.000	Marist	4	0	1.000	Rutgers	34	6	.850	Washington West Virginia	3	0	1.000 1.000
	FCU -	12	0	1.000	Marquette	19) 1	.950	St. Bonaventure	1	0	1 000	West Virginia	24	0	1.000
	Fairfield	8	0	1.000	Maryland	8	1	.889	St Francis (BK)	1	Ó	1.000	Western Kentucky	1	0	1.000
	Fairleigh Dickinson	1	0	1.000	Massachusetts	3	1	.750	St. Francis (Pa.)	3	Ó	1.000	Western Michigan	1	Ó	1.000
	FIU	1	Ŏ	1.000	Memphis	3 12	2 0	.750 1.000	St. John's	47	9	.839	Western Michigan Wichita State	1	Ŏ	1.000 1.000
	Florida	2	Ŏ	1.000	Mercer	1	0	1.000	St. Joseph's (Pa.)	3 47 5	1	1.000 .839 .833	Wright State	3	Ŏ	1.000
	Florida State	10	Ó	1.000	Miami	18	3 Ś	.783	St. Louis ` ´	1	Ó	1.000	Xavier	7	Ŏ	1.000 1.000
	Fordham	1	Ŏ	1.000	Michigan State	2	1	.783 .667	St. Peter's (N.J.)	1	Ŏ	1.000 1.000	Yale	1	Ŏ	1.000
			-			_	•				-				-	



KK ARNOLD

FR | G | 5-9 | GERMANTOWN, WIS. | GERMANTOWN HS

SEASON/CAREER HIGHS

JEAJOIN	, CARLER IIIOIIO	
	SEASON	CAREER
POINTS	21 at TMU (12/20/23)	21 at TMU (12/20/23)
FG MADE	10 at TMU (12/20/23)	10 at TMU (12/20/23)
3 FG MADE	4 at Seton Hall (1/17/24)	4 at Seton Hall (1/17/24))
FT MADE	5 (3x) last at Creighton (1/3/24)	5 (3x) last at Creighton (1/3/24)
REBOUNDS	4 (3x) last at Marquette (1/23/24)	4 (3x) last at Marquette (1/23/24)
ASSISTS	7 (2x) last at St. John's (1/13/24)	7 (2x) last at St. John's (1/13/24)
BLOCKS		
STEALS	8 vs. Providence (1/10/24)	8 vs. Providence (1/10/24)
MINUTES	35 (2x) last at Seton Hall (1/17/24)	35 (2x) last at Seton Hall (1/17/24)

PLAYER NOTES

PRESEASON HONORS

- BIG EAST Preseason Freshman of the Year

SEASON HONORS

- BIG EAST Freshman of the Week (11/20, 11/27, 12/18, 1/1)

SEASON NOTES

- Made collegiate debut vs. Dayton (11/8)
- Made first career start vs. UCLA (11/24)

USA BASKETBALL

- Won gold at the 2022 FIBA 3x3 U18 World Cup and the 2021 FIBA Americas U16 Championship
- Averaged 5.0 points and 2.0 rebounds per game at FIBA Americas
- Named to the 2023 USA Women's Nike Hoop Summit Team

BEFORE UCONN

- ESPN's No. 6-ranked recruit in Class of 2023
- 2023 McDonald's and Jordan Brand Classic All-America
- Three-time AP Wisconsin State Player of the Year
- Two-time Wisconsin Girls Basketball Gatorade Player of the Year
- Totaled 2,458 career points, 765 rebounds, 695 assists, 415 steals and eight career triple-doubles

PERSONAL

Hometown: Germantown, Wis. High School: Germantown HS

Family: Daughter of Kim and Mike Arnold ... youngest

of four children.

2023-24 GAME-BY-GAME

FG	PCT.	3FG	PCT.	FT PCT.	O-D-T	PF	PTS	Α	TO	BLK	STL	MIN
3-4	.750	0-0	.000	2-4 .500	1-2-3	2	8	7	0	0	4	19
1-3	.333	0-0	.000	0-0 .000	0-0-0	0	2	1	0	0	0	12
5-6	.833	1-2	.500	1-1 1.000	0-2-2	2	12	5	1	0	5	28
2-5	.400	1-2	.500	1-2 .500	0-3-3	4	6	1	3	0	1	22
4-8	.500	1-1	1.000	2-2 1.000	0-2-2	2	11	1	0	0	0	27
2-5	.400	0-0	.000	0-1 .000	1-3-4	3	4	2	3	0	2	32
2-4	.500	0-0	.000	5-6 .833	0-3-3	4	9	3	2	0	1	24
2-2	1.000	0-0	.000	3-5 .600	1-0-1	1	7	4	4	0	1	35
na 2-9	.222	1-3	.333	2-4 .500	0-4-4	4	7	5	4	0	2	32
3-7	.429	0-3	.000	5-6 .833	0-1-1	2	11	5	3	0	3	28
2-5	.400	1-2	.500	0-0 .000	0-3-3	4	5	2	2	0	1	25
10-12	.833	1-2	.500	0-1 .000	1-1-2	1	21	3	2	0	7	30
5-12	.417	2-5	.400	1-2 .500	1-0-1	3	13	2	1	0	3	25
5-7	.714	2-3	.667	5-6 .833	1-2-3	4	17	0	3	0	2	31
5-8	.625	0-2	.000	2-2 1.000	0-2-2	1	12	5	1	0	4	30
7-12	.583	0-2	.000	2-2 1.000	1-1-2	3	16	3	1	0	8	30
2-7	.286	0-2	.000	0-0 .000	0-0-0	2	4	7	0	0	1	27
4-7	.571	4-6	.667	3-4 .750	1-1-2	3	15	4	2	0	1	35
0-2	.000	0-0	.000	2-2 1.000	0-3-3	1	2	2	3	0	0	31
5-8	.625	0-1	.000	3-4 .750	0-4-4	3	13	0	1	0	2	29_
	3-4 1-3 5-6 2-5 4-8 2-5 2-4 2-2 na 2-9 3-7 2-5 10-12 5-7 5-8 7-12 2-7 4-7 0-2	3-4 .750 1-3 .333 5-6 .833 2-5 .400 4-8 .500 2-5 .400 2-4 .500 2-2 1.000 na 2-9 .222 3-7 .429 2-5 .400 10-12 .833 5-12 .417 5-7 .714 5-8 .625 7-12 .583 2-7 .286 4-7 .571 0-2 .000	3-4	3-4 .750 0-0 .000 1-3 .333 0-0 .000 5-6 .833 1-2 .500 2-5 .400 1-2 .500 2-5 .400 0-0 .000 2-4 .500 0-0 .000 2-2 1.000 0-0 .000 2-2 1.000 0-0 .000 2-2 1.000 0-1 .333 3-7 .429 0-3 .000 2-5 .400 1-2 .500 10-12 .833 1-2 .500 5-12 .417 2-5 .400 5-7 .714 2-3 .667 5-8 .625 0-2 .000 7-12 .583 0-2 .000 2-7 .286 0-2 .000 4-7 .571 4-6 .667 0-2 .000 0-0 .000	3-4 .750 0-0 .000 2-4 .500 1-3 .333 0-0 .000 0-0 .000 5-6 .833 1-2 .500 1-1 1.000 2-5 .400 1-2 .500 1-2 .500 4-8 .500 1-1 1.000 2-2 1.000 2-5 .400 0-0 .000 0-1 .000 2-4 .500 0-0 .000 5-6 .833 2-2 1.000 0-0 .000 3-5 .600 na 2-9 .222 1-3 .333 2-4 .500 3-7 .429 0-3 .000 5-6 .833 2-5 .400 1-2 .500 0-0 .000 10-12 .833 1-2 .500 0-1 .000 10-12 .833 1-2 .500 0-1 .000 5-7 .714 2-3 .667 5-6 .833 5-8 .625 0-2 .000 2-2 1.000 7-12 .583 0-2 .000 2-2 1.000 2-7 .286 0-2 .000 0-0 .000 4-7 .571 4-6 .667 3-4 .750 0-2 .000 0-0 .000 2-2 1.000	3-4 .750 0-0 .000 2-4 .500 1-2-3 1-3 .333 0-0 .000 0-0 .000 0-0-0 5-6 .833 1-2 .500 1-1 1.000 0-2-2 2-5 .400 1-2 .500 1-2 .500 0-3-3 4-8 .500 1-1 1.000 2-2 1.000 0-2-2 2-5 .400 0-0 .000 0-1 .000 1-3-4 2-4 .500 0-0 .000 5-6 .833 0-3-3 2-2 1.000 0-0 .000 3-5 .600 1-0-1 aa 2-9 .222 1-3 .333 2-4 .500 0-4-4 3-7 .429 0-3 .000 5-6 .833 0-1-1 2-5 .400 1-2 .500 0-0 .000 0-3-3 10-12 .833 1-2 .500 0-1 .000 1-1-2 5-12 .417 2-5 .400 1-2 .500 1-0-1 5-7 .714 2-3 .667 5-6 .833 1-2-3 5-8 .625 0-2 .000 2-2 1.000 0-2-2 7-12 .583 0-2 .000 2-2 1.000 1-1-2 2-7 .286 0-2 .000 2-2 1.000 1-1-2 2-7 .286 0-2 .000 0-0 .000 0-0-0 4-7 .571 4-6 .667 3-4 .750 1-1-2 0-2 .000 0-0 .000 2-2 1.000 0-3-3	3-4 .750 0-0 .000 2-4 .500 1-2-3 2 1-3 .333 0-0 .000 0-0 .000 0-0-0 0 5-6 .833 1-2 .500 1-1 1.000 0-2-2 2 2-5 .400 1-2 .500 1-2 .500 0-3-3 4 4-8 .500 1-1 1.000 2-2 1.000 0-2-2 2 2-5 .400 0-0 .000 0-1 .000 1-3-4 3 2-4 .500 0-0 .000 5-6 .833 0-3-3 4 2-2 1.000 0-0 .000 3-5 .600 1-0-1 1 na 2-9 .222 1-3 .333 2-4 .500 0-4-4 4 3-7 .429 0-3 .000 5-6 .833 0-1-1 2 2-5 .400 1-2 .500 0-0 .000 0-3-3 4 10-12 .833 1-2 .500 0-1 .000 1-1-2 1 5-12 .417 2-5 .400 1-2 .500 1-0-1 3 5-7 .714 2-3 .667 5-6 .833 1-2-3 4 5-8 .625 0-2 .000 2-2 1.000 0-2-2 1 7-12 .583 0-2 .000 2-2 1.000 0-0 0 2 4-7 .571 4-6 .667 3-4 .750 1-1-2 3 0-2 .000 0-0 .000 0-3-3 1	3-4	3-4 .750 0-0 .000 2-4 .500 1-2-3 2 8 7 1-3 .333 0-0 .000 0-0 .000 0-0-0 0 2 1 5-6 .833 1-2 .500 1-1 1.000 0-2-2 2 12 5 2-5 .400 1-2 .500 1-2 .500 0-3-3 4 6 1 4-8 .500 1-1 1.000 2-2 1.000 0-2-2 2 11 1 2-5 .400 0-0 .000 0-1 .000 1-3-4 3 4 2 2-4 .500 0-0 .000 5-6 .833 0-3-3 4 9 3 2-2 1.000 0-0 .000 5-6 .833 0-3-3 4 9 3 2-2 1.000 0-0 .000 3-5 .600 1-0-1 1 7 4 10a 2-9 .222 1-3 .333 2-4 .500 0-4-4 4 7 5 3-7 .429 0-3 .000 5-6 .833 0-1-1 2 11 5 2-5 .400 1-2 .500 0-0 .000 0-3-3 4 5 2 10-12 .833 1-2 .500 0-1 .000 1-1-2 1 21 3 5-12 .417 2-5 .400 1-2 .500 0-1 .001 1-1-2 1 21 3 5-7 .714 2-3 .667 5-6 .833 1-2-3 4 17 0 5-8 .625 0-2 .000 2-2 1.000 0-2-2 1 12 5 7-12 .583 0-2 .000 2-2 1.000 1-1-2 3 16 3 2-7 .286 0-2 .000 2-2 1.000 1-1-2 3 16 3 2-7 .286 0-2 .000 0-0 .000 0-3-3 1 2 2	3-4 .750 0-0 .000 2-4 .500 1-2-3 2 8 7 0 1-3 .333 0-0 .000 0-0 .000 0-0-0 0 2 1 0 5-6 .833 1-2 .500 1-1 1.000 0-2-2 2 12 5 1 2-5 .400 1-2 .500 1-2 .500 0-3-3 4 6 1 3 4-8 .500 1-1 1.000 2-2 1.000 0-2-2 2 11 1 0 2-5 .400 0-0 .000 0-1 .000 1-3-4 3 4 2 3 2-4 .500 0-0 .000 5-6 .833 0-3-3 4 9 3 2 2-2 1.000 0-0 .000 5-6 .833 0-3-3 4 9 3 2 2-2 1.000 0-0 .000 3-5 .600 1-0-1 1 7 4 4 na 2-9 .222 1-3 .333 2-4 .500 0-4-4 4 7 5 4 3-7 .429 0-3 .000 5-6 .833 0-1-1 2 11 5 3 2-5 .400 1-2 .500 0-0 .000 0-3-3 4 5 2 2 10-12 .833 1-2 .500 0-1 .000 1-1-2 1 21 3 2 5-12 .417 2-5 .400 1-2 .500 0-1 .000 1-1-2 1 21 3 2 5-8 .625 0-2 .000 2-2 1.000 0-2-2 1 12 5 1 7-12 .583 0-2 .000 2-2 1.000 0-0-0 2 4 7 0 4-7 .571 4-6 .667 3-4 .750 1-1-2 3 16 3 1 2-7 .286 0-2 .000 0-0 .000 0-3-3 1 2 2 3	3-4 .750 0-0 .000 2-4 .500 1-2-3 2 8 7 0 0 1-3 .333 0-0 .000 0-0 .000 0-0-0 0 2 1 0 0 5-6 .833 1-2 .500 1-1 1.000 0-2-2 2 12 5 1 0 2-5 .400 1-2 .500 1-2 .500 0-3-3 4 6 1 3 0 4-8 .500 1-1 1.000 2-2 1.000 0-2-2 2 11 1 0 0 2-5 .400 0-0 .000 0-1 .000 1-3-4 3 4 2 3 0 2-4 .500 0-0 .000 5-6 .833 0-3-3 4 9 3 2 0 2-4 .500 0-0 .000 5-6 .833 0-3-3 4 9 3 2 0 2-2 1.000 0-0 .000 3-5 .600 1-0-1 1 7 4 4 0 0-10 0-10 0-10 0-10 0-10 0-10 1 1 7 4 4 0 0-10 0-10 0-10 0-10 0-10 0-10 1 1 7 4 4 0 0-10 0-10 0-10 0-10 0-10 0-10 1 1 7 4 4 0 0-10 0-10 0-10 0-10 0-10 0-10 0-10 1 1 7 1 7 1 1 7 1 1 7 1 1 7 1 1 1 7 1 1 1 7 1	3-4 .750 0-0 .000 2-4 .500 1-2-3 2 8 7 0 0 4 1-3 .333 0-0 .000 0-0 .000 0-0-0 0 2 1 0 0 0 5-6 .833 1-2 .500 1-1 1.000 0-2-2 2 12 5 1 0 5 2-5 .400 1-2 .500 1-2 .500 0-3-3 4 6 1 3 0 1 4-8 .500 1-1 1.000 2-2 1.000 0-2-2 2 11 1 0 0 0 2-5 .400 0-0 .000 0-1 .000 1-3-4 3 4 2 3 0 2 2-4 .500 0-0 .000 5-6 .833 0-3-3 4 9 3 2 0 1 2-2 1.000 0-0 .000 5-6 .833 0-3-3 4 9 3 2 0 1 2-2 1.000 0-0 .000 3-5 .600 1-0-1 1 7 4 4 0 1 10-12 .833 1-2 .500 0-0 .000 0-3-3 4 5 2 2 0 1 10-12 .833 1-2 .500 0-1 .000 1-1-2 1 2 11 5 3 0 3 2-5 .400 1-2 .500 0-0 .000 0-3-3 4 5 2 2 0 1 10-12 .833 1-2 .500 0-1 .000 1-1-2 1 2 11 5 3 0 3 5-7 .714 2-3 .667 5-6 .833 1-2-3 4 17 0 3 0 2 5-8 .625 0-2 .000 2-2 1.000 0-2-2 1 12 5 1 0 4 7-12 .583 0-2 .000 2-2 1.000 1-1-2 3 16 3 1 0 8 2-7 .286 0-2 .000 2-2 1.000 1-1-2 3 16 3 1 0 8 2-7 .286 0-2 .000 0-0 .000 0-3-3 1 2 2 3 0 0

- ^ starter
- * BIG EAST game

03/02 at Providence*

- AP ranking

PRODUCTION

	Season	Career
Double-Digit Points	10	10
Double-Digit Rebounds		
5+ Assists	5	5
5+ Steals	3	3
Double-Doubles		

AR	ARNOLD CAREER STATS																								
SEA	ASON	GP-GS	Mins	M/G	FG	FGA	PCT	3FG	3FGA	PCT	FT	FTA	PCT	OR	DR	Rebs	R/G	PF	Ast	A/G	TO	Blk	Stl	Pts	P/G
202	3-24	20-14	551	27.6	71	133	.534	14	36	.389	39	54	.722	8	37	45	2.3	49	62	3.1	36	0	48	195	9.8
TOT	ΓAL	20-14	551	27.6	71	133	.534	14	36	.389	39	54	.722	8	37	45	2.3	49	62	3.1	36	0	48	195	9.8



IYAH **edwards**

SR | F | 6-3 | KINGSTON, ONTARIO | CRESTWOOD PREPARATORY

SEASON	/CAREER HIGHS	
	SEASON	CAREER
POINTS	26 at TMU (12/20/23)	28 vs. Vermont (3/18/23)
FG MADE	10 (2x) last vs. Louisville (12/16/23)	13 vs. Vermont (3/18/23)
3 FG MADE		1 (3x) last at Notre Dame (12/4/22)
FT MADE	8 at TMU (12/20/23)	9 vs. Syracuse (3/23/21)
REBOUNDS	12 (4x) last at Marquette (1/23/24)	20 at Creighton (12/28/22)
ASSISTS	4 at St. John's (1/13/24)	7 at Maryland (12/11/22)
BLOCKS	2 (4x) last vs. Providence (1/10/24)	4 vs. Georgetown (3/4/23)
STEALS	3 (2x) last vs. Ball State (12/6/23)	4 (2x) last vs. Vermont (3/18/23)
MINUTES	38 at Texas (12/3/23)	40 (3x) last vs. Creighton (2/15/23)

PLAYER NOTES PRESEASON HONORS

- Preseason All-BIG EAST
- Katrina McClain Award Watch List
- Naismith Trophy Watch ListWade Trophy Watch List

- SEASON HONORS
 Wooden Award Midseason Top 25
 BIG EAST Player of the Week (1/1)

SEASON NOTES

- Had first double-double of season vs. Ball State (12/6)

- CAREER HONORS
 2023 AP Third Team All-American
 2023 USBWA Third Team All-American

- 2023 BIG EAST Tournament MOP
 2023 BIG EAST Most Improved Player
 2023 All-BIG EAST First Team
 2022 Basketball HOF Women's Showcase MVP

- 2022 Phil Knight Legacy MVP
 2022 BIG EAST All-Tournament Team
 2021 BIG EAST Sixth-Woman of the Year
- 2021 BIG EAST All-Freshman Team

CANADA BASKETBALL

- Member of Canada Basketball since 2017
- Won gold and was named tournament MVP at the
- 2022 GLOBL JAM with the U23 team

 Youngest member of the Canadian National Team that competed at the 2020 Tokyo Olympics
- Played on the Senior team at the 2019 FIBA Olympic Prequalifying Tournament and 2019 FIBA AmeriCup
 - Competed on the U17 FIBA World Cup and U16 FIBA
- Americas teams

BEFORE UCONN

- No. 23 ranked recruit

- NO. 23 failised rectain
 2019 NBA Basketball Without Borders Global MVP
 2019-20 OSBA MVP and Defensive Player of the Year
 One of five Canadians to participate in the 2019 NCAA Next Generation Camp

PERSONAL

Hometown: Kingston, Ontario

High School: Crestwood Preparatory College
Family: Daughter of Jacqueline and Stanford Edwards
Major: Communication

PRODUCTION

	Season	Career
Double-Digit Points	18	76
20+ Points	5	21
Double-Digit Rebounds	8	28
Double-Doubles	8	25

2023-24 GAME-BY-GAME

OPPONENT	FG	PCT.	3FG	PCT.	FT PCT.	O-D-T	PF	PTS	Α	TO	BLK	STL	MIN
^11/08 DAYTON	10-12	.833	0-0	.000	3-5 .600	1-8-9	3	23	0	2	2	1	25
^11/12 at NC State	8-17	.471	0-0	.000	5-6 .833	3-3-6	4	21	3	4	0	2	33
^11/16 #20 MARYLAND	5-8	.625	0-0	.000	2-2 1.000	0-4-4	1	12	2	6	1	3	35
^11/19 at Minnesota	8-15	.533	0-0	.000	0-0 .000	3-6-9	3	16	2	3	1	2	31
^11/24 vs. #2 UCLA	2-12	.167	0-1	.000	1-2 .500	1-4-5	5	5	0	2	0	2	34
^11/25 vs. Kansas	4-7	.571	0-0	.000	1-2 .500	2-5-7	2	9	2	3	0	1	18
^12/03 at #10 Texas	9-11	.818	0-0	.000	4-8 .500	1-5-6	2	22	3	3	0	1	38
^12/06 BALL STATE	7-11	.727	0-0	.000	2-4 .500	3-9-12	2	18	3	3	2	3	29
^12/10 vs. #24 North Carolin	na 7-17	.412	0-0	.000	2-4 .500	4-7-11	3	16	2	0	1	1	35
^12/16 #18 LOUISVILLE	10-12	.833	0-0	.000	2-2 1.000	1-6-7	4	22	3	3	1	1	32
^12/18 BUTLER*	5-11	.455	0-0	.000	2-3 .667	2-10-12	2	12	3	1	1	1	30
^12/20 at TMU	9-13	.692	0-1	.000	8-9 .889	3-7-10	4	26	3	5	0	2	24
^12/31 #18 MARQUETTE*	8-13	.615	0-0	.000	3-3 1.000	3-9-12	2	19	4	0	0	1	30
^01/03 at #21 Creighton*	7-13	.538	0-0	.000	2-3 .667	4-7-11	0	16	2	1	2	1	21
^01/07 at Georgetown*	7-11	.636	0-0	.000	4-4 1.000	2-4-6	2	18	3	1	1	1	26
^01/10 PROVIDENCE*	6-8	.750	0-0	.000	0-1 .000	2-2-4	3	12	0	0	2	2	20
^01/13 at St. John's*	8-12	.667	0-0	.000	0-0 .000	3-7-10	3	16	4	3	0	1	26
^01/17 at Seton Hall*	5-9	.556	0-1	.000	7-8 .875	2-7-9	3	17	3	4	0	0	37
^01/20 DEPAUL*	4-7	.571	0-0	.000	10-101.000	1-3-4	1	18	3	3	1	0	21
^01/23 at Marquette*	5-13	.385	0-0	.000	0-2 .000	5-7-12	3	10	2	2	0	1	30
01/27 #15 NOTRE DAME													
01/31 at Villanova*													
02/04 ST. JOHN'S*													
02/07 SETON HALL*													
02/11 at South Carolina													
02/14 at Xavier*													
02/16 GEORGETOWN*													
02/19 CREIGHTON*													

- ^ starter
- * BIG EAST game

02/25 at DePaul*

02/28 VILLANOVA* 03/02 at Providence*

- AP ranking

EDWA	KDS C/	AREE	K SI	AI 5																				
SEASON	GP-GS	Mins	M/G	FG	FGA	PCT	3FG	3FGA	PCT	FT	FTA	PCT	OR	DR	Rebs	R/G	PF	Ast	A/G	TO	Blk	Stl	Pts	P/G
2020-21	29-6	633	21.8	131	190	.689	0	0	.000	49	77	.636	73	91	164	5.7	62	26	0.9	57	29	28	311	10.7
2021-22	36-26	898	24.9	122	234	.521	2	5	.400	37	50	.740	74	109	183	5.1	86	51	1.4	74	18	40	283	7.9
2022-23	37-27	1202	32.5	249	423	.589	1	1	1.000	116	150	.773	98	234	332	9.0	96	90	2.4	112	41	44	615	16.6
2023-24	20-20	572	28.6	135	232	.582	0	3	.000	58	78	.744	46	120	166	8.3	52	47	2.4	49	15	27	328	16.4
Total	122-89	3305	27.1	637	1079	.590	3	9	.333	260	355	.732	291	554	845	6.9	296	214	1.8	292	103	139	1537	12.6



QADENCE **SAMUELS**

FR | G | 6-0 | FORESTVILLE, MD. | BISHOP MCNAMARA HS

SEASON	I/CAREER HIGHS	
	SEASON	CAREER
POINTS	18 at TMU (12/20/23)	18 at TMU (12/20/23)
FG MADE	7 at TMU (12/20/23)	7 at TMU (12/20/23)
3 FG MADE	4 at NC State (11/12/23)	4 at NC State (11/12/23)
FT MADE	2 vs. Maryland (11/16/23)	2 vs. Maryland (11/16/23)
REBOUNDS	9 at TMU (12/20/23)	9 at TMU (12/20/23)
ASSISTS	3 at TMU (12/20/23)	3 at TMU (12/20/23)
BLOCKS	1 (4x) last at Seton Hall (1/17/24)	1 (4x) last at Seton Hall (1/17/24)
STEALS	2 (2x) last at Marquette (1/23/24)	2 (2x) last at Marquette (1/23/24)
MINUTES	23 at NC State (11/12/23)	23 at NC State (11/12/23)

PLAYER NOTES

SEASON HONORS

- BIG EAST Freshman of the Week (11/13)

SEASON NOTES

- Made collegiate debut vs. Dayton (11/8)

BEFORE UCONN

- No. 41-ranked recruit by ESPN in Class of 2023
- Led Bishop McNamara to a first place finish in the WCAC as a senior in 2022-23
- Helped Bishop McNamara to the WCAC title in 2020

PERSONAL

Hometown: Forestville, Md.

High School: Bishop McNamara HS

Family: Daughter of Qwanzi and Shanda Samuels ... second oldest of seven children ... older brother Qwanzi previously played at Florida Gulf Coast and George Washington and is currently playing collegiately at IU-PUI.

2023-24 GAME-BY-GAME

OPPONENT	FG	PCT.	3FG	PCT.	FT	PCT.	O-D-T	PF	PTS	Α	то	BLK	STL	MIN
11/08 DAYTON	4-7	.571	3-5	.600	0-0	.000	0-2-2	1	11	0	0	1	0	16
11/12 at NC State	5-9	.556	4-8	.500	0-0	.000	1-2-3	2	14	0	0	0	0	23
11/16 #20 MARYLAND	0-4	.000	0-3	.000	2-2	1.000	0-1-1	0	2	1	1	1	0	10
11/19 at Minnesota	2-5	.400	0-1	.000	0-0	.000	2-1-3	1	4	0	0	0	1	5
11/24 vs. #2 UCLA	0-2	.000	0-2	.000	0-0	.000	0-0-0	0	0	1	0	0	0	4
11/25 vs. Kansas	1-3	.333	1-2	.500	0-0	.000	1-0-1	3	3	0	1	0	0	8
12/03 at #10 Texas	2-2	1.000	0-0	.000	0-0	.000	0-1-1	3	4	0	0	0	0	8
12/06 BALL STATE	4-8	.500	3-6	.500	0-0	.000	0-4-4	4	11	0	5	0	11	19_
12/10 vs. #24 North Carolina	1-2	.500	0-1	.000	0-0	.000	0-1-1	0	2	0	1	0	0	8
12/16 #18 LOUISVILLE	0-5	.000	0-3	.000	0-0	.000	0-1-1	1	0	0	0	0	0	88
12/18 BUTLER*	2-3	.667	2-3	.667	0-0	.000	0-0-0	0	6	1	0	0	0	9
12/20 at TMU	7-9	.778	3-4	.750	1-2	.500	3-6-9	4	18	3	1	1	2	20_
12/31 #18 MARQUETTE*	2-5	.400	1-4	.250	0-0	.000	1-2-3	0	5	0	0	0	0	14
01/03 at #21 Creighton*	3-5	.600	2-3	.667	0-2	.000	1-5-6	2	8	0	0	0	0	16
01/07 at Georgetown*	3-10	.300	0-4	.000	0-0	.000	0-5-5	1	6	0	0	0	1	16_
01/10 PROVIDENCE*	0-9	.000	0-6	.000	0-2	.000	3-2-5	2	0	0	0	0	0	19
01/13 at St. John's*	3-3	1.000	1-1	1.000	0-0	.000	0-3-3	3	7	1	0	0	1	15
01/17 at Seton Hall*	2-2	1.000	1-1	1.000	0-1	.000	0-2-2	0	5	1	0	1	0	10_
01/20 DEPAUL*	2-5	.400	0-3	.000	1-2	.500	1-4-5	1	5	0	1	0	1	21
01/23 at Marquette*	1-3	.333	1-3	.333	1-2	.500	1-2-3	2	4	0	0	0	2	16
01/27 #15 NOTRE DAME														
01/31 at Villanova*														
02/04 ST. JOHN'S*														
02/07 SETON HALL*														
02/11 at South Carolina														
02/14 at Xavier*														
02/16 GEORGETOWN*														
02/19 CREIGHTON*														
02/25 at DePaul*														
02/28 VILLANOVA*														
03/02 at Providence*														

- ^ starter
- * BIG EAST game
- # AP ranking

PRODUCTION

Season	Career
4	4
	Season 4

SAMUE	ELS CA	REEF	ST/	ATS																				
SEASON	GP-GS	Mins	M/G	FG	FGA	PCT	3FG	3FGA	PCT	FT	FTA	PCT	OR	DR	Rebs	R/G	PF	Ast	A/G	TO	Blk	Stl	Pts	P/G
2023-24	20-0	264	13.2	44	101	.436	22	64	.349	5	13	.385	14	44	58	2.9	30	8	0.4	10	4	9	115	5.8
TOTAL	20-0	264	13.2	44	101	.436	22	64	.349	5	13	.385	14	44	58	2.9	30	8	0.4	10	4	9	115	5.8



PAIGE **BUECKERS**

R-JR | G | 6-0 | HOPKINS, MINN. | HOPKINS HS

SEASON/CAREER HIGHS

	SEASON	CAREER
POINTS	32 at Seton Hall (1/17/24)	34 vs. Arkansas (11/14/21)
FG MADE	12 at Seton Hall (1/17/24)	15 vs. Arkansas (11/14/21)
3 FG MADE	5 vs. UCLA (11/24/23)	6 at Marquette (2/5/21)
FT MADE	8 vs. UCLA (11/24/23)	9 vs. Syracuse (3/23/21)
REBOUNDS	9 vs. Providence (1/10/24)	9 (5x) last vs. Providence (1/10/24)
ASSISTS	7 (2x) last at Creighton (1/3/24)	14 at Butler (2/27/21)
BLOCKS	5 vs. Louisville (12/16/23)	5 vs. Louisville (12/16/23)
STEALS	6 vs. Maryland (11/16/23)	6 (2x) last vs. Maryland (11/16/23)
MINUTES	35 (2x) last vs. Louisville (12/16/23)	45 (2x) last vs. NC State (3/28/22)

- PLAYER NOTES
 PRESEASON HONORS
 Preseason BIG EAST Player of the Year
 Ann Meyers Drysdale Award Watch List
 AP Preseason All-American

- Naismith Trophy Watch List
 Wade Trophy Watch List

- SEASON HONORS
 Wooden Award Midseason Top 25
 Ann Meyers Drysdale Award Top 10 candidate
 BIG EAST Player of the Week (12/10)

- SEASON NOTES
 Played first game in 584 days vs. Dayton (11/8)
 Scored 1,000th career point vs. North Carolina (12/10), tying Maya Moore as the fastest Husky to the milestone (55 games)

- CAREER HONORS
 Holds UConn freshman record for assists in a season (168)
 2022 NCAA Tournament Final Four All-Tournament Team
- 2022 NCAA Tournament Bridgeport Region MOP 2021 NCAA Tournament Bridgeport Region MOP 2021 AP National Player of the Year 2021 Wooden Award 2021 Naismith Trophy

- 2021 Naismith Irophy
 2021 Nancy Lieberman Award
 2021 WBCA Co-Freshman of the Year
 2021 WBCA, AP and USBWA All-American
 2021 NCAA River Walk Region MOP
 2021 BIG EAST Tournament Most Outstanding Player
 2021 BIG EAST Player and Freshman of the Year
 2021 All-BIG EAST First Team and All-Freshman Team

- USA BASKETBALL
 2019 USA Basketball Female Athlete of the Year
 2019 FIBA U19 World Cup MVP
 Won gold at 2019 FIBA U19 World Cup, 2018 Youth Olympic Games, 2018 FIBA U17 World Cup and 2017 FIBA Americas U16 Championship

- BEFORE UCONN
 No. 1 ranked recruit
 2019-20 Gatorade Female Athlete of the Year
 2020 McDonald's, SLAM and Jordan Brand Classic All-America

- All-America
 2020 Naismith Prep Player of the Year
 2020 Morgan Wootten Player of the Year
 Three-time Gatorade Minnesota Player of the Year
 2020 Gatorade National Girls Basketball Player of the Year

PERSONAL
Hometown: Hopkins, Minn.
High School: Hopkins
Family: Daughter of Bob Bueckers and Amy Fuller ... has two brothers, Ryan and Drew, and one sister, Lauren.
Major: Human Development and Family Sciences

PRODUCTION

	Season	Career
Double-Digit Points	19	57
20+ Points	12	31
30+ Points	2	6
Double-Digit Assists		2
5+ Assists	7	33
5+ Steals	1	5
Double-Doubles		2

2023-24 GAME-BY-GAME

OPPONENT	FG	PCT.	3FG	PCT.	FT PCT.	O-D-T	PF	PTS	Α	то	BLK	STL	MIN
^11/08 DAYTON	3-9	.333	0-1	.000	2-2 1.000	0-7-7	1	8	4	1	0	1	21
^11/12 at NC State	11-18	.611	2-3	.667	3-4 .750	0-3-3	4	27	3	3	0	1	30
^11/16 #20 MARYLAND	10-15	.667	2-3	.667	2-3 .667	1-4-5	3	24	1	2	2	6	30
^11/19 at Minnesota	4-12	.333	0-5	.000	4-5 .600	0-8-8	1	12	4	3	2	0	32
^11/24 vs. #2 UCLA	9-23	.391	5-11	.455	8-9 .889	0-3-3	2	31	3	1	0	0	33
^11/25 vs. Kansas	8-15	.533	2-2	1.000	4-5 .800	0-4-4	3	22	1	1	0	2	25
^12/03 at #10 Texas	4-11	.364	2-5	.400	3-4 .750	0-4-4	1	13	4	1	0	2	35
^12/06 BALL STATE	5-7	.714	2-3	.667	3-4 .750	0-4-4	2	15	3	1	1	3	21
^12/10 vs. #24 North Carolin	na 11-14	.786	1-1	1.000	3-4 .750	1-1-2	1	26	1	2	4	3	33
^12/16 #18 LOUISVILLE	7-12	.583	4-6	.667	2-4 .500	0-5-5	2	20	4	2	5	2	35
^12/18 BUTLER*	5-9	.556	1-4	.250	5-6 .833	0-3-3	1	16	7	1	1	0	28
^12/20 at TMU	3-6	.500	2-4	.500	3-3 1.000	0-4-4	0	11	4	0	1	3	21
^12/31 #18 MARQUETTE*	10-16	.625	4-6	.667	1-1 1.000	1-0-1	1	25	5	1	11	3	31
^01/03 at #21 Creighton*	8-12	.667	4-5	.800	4-4 1.000	0-5-5	1	24	7	1	0	4	30
^01/07 at Georgetown*	5-12	.417	1-4	.250	4-5 .800	0-4-4	2	15	5	1	0	3	28
^01/10 PROVIDENCE*	5-12	.417	1-7	.143	2-2 1.000	0-9-9	2	13	5	2	1	4	28
^01/13 at St. John's*	8-9	.889	2-2	1.000	4-4 1.000	2-5-7	1	22	3	1	0	2	25
^01/17 at Seton Hall*	12-17	.706	4-8	.500	4-7 .571	1-6-7	3	32	3	2	2	1	33
^01/20 DEPAUL*	7-10	.700	1-4	.250	5-5 1.000	3-2-5	3	20	5	0	0	4	23
^01/23 at Marquette*	11-18	.611	4-5	.800	0-0 .000	0-2-2	1	26	5	0	2	2	33
01/27 #15 NOTRE DAME													
01/31 at Villanova*													
02/04 ST. JOHN'S*													
02/07 SETON HALL*													
02/11 at South Carolina													
02/14 at Xavier*													
02/16 GEORGETOWN*													
02/19 CREIGHTON*													
02/25 at DePaul*													

- * BIG EAST game

02/28 VILLANOVA* 03/02 at Providence*

- AP ranking

ERS C	<u> AREE</u>	R S	TATS	5																			
GP-GS	Mins	M/G	FG	FGA	PCT	3FG	3FGA	PCT	FT	FTA	PCT	OR	DR	Rebs	R/G	PF	Ast	A/G	TO	Blk	Stl	Pts	P/G
29-29	1049	36.2	222	424	.524	64	138	.464	73	84	.869	13	128	141	4.9	34	168	5.8	73	11	66	581	20.0
17-13	497	29.2	105	193	.544	18	51	.353	20	28	.714	1	67	68	4.0	19	67	3.9	29	11	25	248	14.6
reds	shirt sea	son																					
20-20	574	28.7	146	257	.568	44	89	.494	66	81	.815	9	83	92	4.6	35	77	3.9	26	22	46	402	20.1
66-62	2118	32.1	473	874	.541	126	278	.453	159	193	.824	23	278	301	4.6	88	312	4.7	128	44	137	1231	18.7
	GP-GS 29-29 17-13 reds 20-20	GP-GS Mins 29-29 1049 17-13 497 redshirt sea 20-20 574	GP-GS Mins M/G 29-29 1049 36.2 17-13 497 29.2 redshirt season 20-20 574 28.7	GP-GS Mins M/G FG 29-29 1049 36.2 222 17-13 497 29.2 105 redshirt season 20-20 574 28.7 146	29-29 1049 36.2 222 424 17-13 497 29.2 105 193 redshirt season 20-20 574 28.7 146 257	GP-GS Mins M/G FG FGA PCT 29-29 1049 36.2 222 424 .524 17-13 497 29.2 105 193 .544 redshirt season 20-20 574 28.7 146 257 .568	GP-GS Mins M/G FG FGA PCT 3FG 29-29 1049 36.2 222 424 .524 64 17-13 497 29.2 105 193 .544 18 redshirt season 20-20 574 28.7 146 257 .568 44	GP-GS Mins M/G FG FGA PCT 3FG 3FGA 29-29 1049 36.2 222 424 .524 64 138 17-13 497 29.2 105 193 .544 18 51 redshirt season 20-20 574 28.7 146 257 .568 44 89	GP-GS Mins M/G FG FGA PCT 3FG 3FGA PCT 29-29 1049 36.2 222 424 .524 64 138 .464 17-13 497 29.2 105 193 .544 18 51 .353 redshirt season 20-20 574 28.7 146 257 .568 44 89 .494	GP-GS Mins M/G FG FGA PCT 3FG 3FGA PCT FT 29-29 1049 36.2 222 424 .524 64 138 .464 73 17-13 497 29.2 105 193 .544 18 51 .353 20 redshirt season 20-20 574 28.7 146 257 .568 44 89 .494 66	GP-GS Mins M/G FG FGA PCT 3FG 3FGA PCT FT FTA 29-29 1049 36.2 222 424 .524 64 138 .464 73 84 17-13 497 29.2 105 193 .544 18 51 .353 20 28 redshirt season 20-20 574 28.7 146 257 .568 44 89 .494 66 81	GP-GS Mins M/G FG FGA PCT 3FG 3FGA PCT FT FTA PCT 29-29 1049 36.2 222 424 .524 64 138 .464 73 84 .869 17-13 497 29.2 105 193 .544 18 51 .353 20 28 .714 redshirt season 20-20 574 28.7 146 257 .568 44 89 .494 66 81 .815	GP-GS Mins M/G FG FGA PCT 3FG 3FGA PCT FT FTA PCT OR 29-29 1049 36.2 222 424 .524 64 138 .464 73 84 .869 13 17-13 497 29.2 105 193 .544 18 51 .353 20 28 .714 1 redshirt season 20-20 574 28.7 146 257 .568 44 89 .494 66 81 .815 9	GP-GS Mins M/G FG FGA PCT 3FG 3FGA PCT FT FTA PCT OR DR 29-29 1049 36.2 222 424 .524 64 138 .464 73 84 .869 13 128 17-13 497 29.2 105 193 .544 18 51 .353 20 28 .714 1 67 redshirt season 20-20 574 28.7 146 257 .568 44 89 .494 66 81 .815 9 83	GP-GS Mins M/G FG FGA PCT 3FG 3FGA PCT FT FTA PCT OR DR Rebs 29-29 1049 36.2 222 424 .524 64 138 .464 73 84 .869 13 128 141 17-13 497 29.2 105 193 .544 18 51 .353 20 28 .714 1 67 68 redshirt season 20-20 574 28.7 146 257 .568 44 89 .494 66 81 .815 9 83 92	GP-GS Mins M/G FG FGA PCT 3FG 3FGA PCT FT FTA PCT OR DR Rebs R/G 29-29 1049 36.2 222 424 .524 64 138 .464 73 84 .869 13 128 141 4.9 17-13 497 29.2 105 193 .544 18 51 .353 20 28 .714 1 67 68 4.0 redshirt season 20-20 574 28.7 146 257 .568 44 89 .494 66 81 .815 9 83 92 4.6	GP-GS Mins M/G FG FGA PCT 3FG 3FGA PCT FT FTA PCT OR DR Rebs R/G PF 29-29 1049 36.2 222 424 .524 64 138 .464 73 84 .869 13 128 141 4.9 34 17-13 497 29.2 105 193 .544 18 51 .353 20 28 .714 1 67 68 4.0 19 redshirt season 20-20 574 28.7 146 257 .568 44 89 .494 66 81 .815 9 83 92 4.6 35	GP-GS Mins M/G FG FGA PCT 3FG 3FGA PCT FT FTA PCT OR DR Rebs R/G PF Ast 29-29 1049 36.2 222 424 .524 64 138 .464 73 84 .869 13 128 141 4.9 34 168 17-13 497 29.2 105 193 .544 18 51 .353 20 28 .714 1 67 68 4.0 19 67 redshirt season 20-20 574 28.7 146 257 .568 44 89 .494 66 81 .815 9 83 92 4.6 35 77	GP-GS Mins M/G FG FGA PCT 3FG 3FGA PCT FT FTA PCT OR DR Rebs R/G PF Ast A/G 29-29 1049 36.2 222 424 .524 64 138 .464 73 84 .869 13 128 141 4.9 34 168 5.8 17-13 497 29.2 105 193 .544 18 51 .353 20 28 .714 1 67 68 4.0 19 67 3.9 redshirt season 20-20 574 28.7 146 257 .568 44 89 .494 66 81 .815 9 83 92 4.6 35 77 3.9	GP-GS Mins M/G FG FGA PCT 3FG 3FGA PCT FT FTA PCT OR DR Rebs R/G PF Ast A/G TO 29-29 1049 36.2 222 424 .524 64 138 .464 73 84 .869 13 128 141 4.9 34 168 5.8 73 17-13 497 29.2 105 193 .544 18 51 .353 20 28 .714 1 67 68 4.0 19 67 3.9 29 redshirt season 20-20 574 28.7 146 257 .568 44 89 .494 66 81 .815 9 83 92 4.6 35 77 3.9 26	GP-GS Mins M/G FG FGA PCT 3FG 3FGA PCT FT FTA PCT OR DR Rebs R/G PF Ast A/G TO Blk 29-29 1049 36.2 222 424 .524 64 138 .464 73 84 .869 13 128 141 4.9 34 168 5.8 73 11 17-13 497 29.2 105 193 .544 18 51 .353 20 28 .714 1 67 68 4.0 19 67 3.9 29 11 redshirt season 20-20 574 28.7 146 257 .568 44 89 .494 66 81 .815 9 83 92 4.6 35 77 3.9 26 22	GP-GS Mins M/G FG FGA PCT 3FG 3FGA PCT FT FTA PCT OR DR Rebs R/G PF Ast A/G TO Blk StI 29-29 1049 36.2 222 424 .524 64 138 .464 73 84 .869 13 128 141 4.9 34 168 5.8 73 11 66 17-13 497 29.2 105 193 .544 18 51 .353 20 28 .714 1 67 68 4.0 19 67 3.9 29 11 25 redshirt season 20-20 574 28.7 146 257 .568 44 89 .494 66 81 .815 9 83 92 4.6 35 77 3.9 26 22 46	GP-GS Mins M/G FG FGA PCT 3FG 3FGA PCT FT FTA PCT OR DR Rebs R/G PF Ast A/G TO Blk Stl Pts 29-29 1049 36.2 222 424 .524 64 138 .464 73 84 .869 13 128 141 4.9 34 168 5.8 73 11 66 581 17-13 497 29.2 105 193 .544 18 51 .353 20 28 .714 1 67 68 4.0 19 67 3.9 29 11 25 248 20-20 574 28.7 146 257 .568 44 89 .494 66 81 .815 9 83 92 4.6 35 77 3.9 26 22 46 402



NIKA **MÜHL**

SR | G | 5-10 | ZAGREB, CROATIA | III. GIMNAZIJA ZAGREB

SEASON	I/CAREER HIGHS		
	SEASON	CAREER	
POINTS	14 at Georgetown (1/7/24)	19 at Creighton (2/25/21)	
FG MADE	5 (3x) last at Marquette (1/23/24)	8 at Creighton (2/25/21)	
3 FG MADE	4 (2x) last at Georgetown (1/7/24)	4 (3x) last at Georgetown (1/7/24)	
FT MADE	2 (2x) last vs. Ball State (12/6/23)	6 vs. Georgetown (1/15/23)	
REBOUNDS	10 vs. Marquette (12/31/23)	10 vs. Marquette (12/31/23)	
ASSISTS	13 vs. Providence (1/10/24)	15 vs. NC State (11/20/22)	
BLOCKS	1 (2x) last at Marquette (1/23/24)	2 vs. DePaul (2/11/22)	
STEALS	4 at Georgetown (1/7/24)	6 (2x) last vs. Northeastern (11/10/22)	
MINUTES	38 at Texas (12/3/23)	40 (14x) last vs. Villanova (3/6/23)	

PLAYER NOTES PRESEASON HONORS

- Preseason All-BIG EAST
- Nancy Lieberman Award Watch List

SEASON NOTES

- Set career high with 10 rebounds vs. Marquette (12/31)
- Became the 13th Husky with 500 career assists at Creighton (1/3)

CAREER NOTES

- Set UConn single-game record with 15 assists vs. NC State (11/20/22)
- Set UConn single-season assist record with 284 in 2022-23, passing Sue Bird (2001-02, 231)
- First UConn player to have more than three 10+ assist games in one season

CAREER HONORS

- 2023 BIG EAST Defensive Player of the Year
- 2023 All-BIG EAST Second Team
- 2022 BIG EAST Defensive Player of the Year

CROATIA BASKETBALL

- Represented Croatia at the 2018 FIBA U18 European Championship
- Averaged 10.9 points, 5.7 assists and 5.0 rebounds per game

BEFORE UCONN

- Played four seasons for ŽKK Trešnjevka 2009 in Prva Ženska Liga, the First League of Croatia

PERSONAL

Hometown: Zagreb, Croatia High School: III. Gimnazija Zagreb

Family: Daughter of Roberta and Darko Mühl ... has one younger sister, Hana ... Hana currently plays at Ball State.

Major: Psychology

PRODUCTION

Devikle Digit Deigte	Season	Career
Double-Digit Points	1	23
20+ Points		
Double-Digit Rebounds	1	1
5+ Assists	15	59
10+ Assists	3	15
Double-Doubles	1	3

2023-24 GAME-BY-GAME

OPPONENT	FG	PCT.	3FG	PCT.	FT PCT.	O-D-T	PF	PTS	Α	TO	BLK	STL	MIN
^11/08 DAYTON	4-9	.444	2-3	.667	0-0 .000	4-1-5	1	10	5	0	0	3	21
^11/12 at NC State	2-3	.667	0-0	.000	0-1 .000	1-3-4	5	4	6	0	0	1	33
^11/16 #20 MARYLAND	2-4	.500	1-3	.333	0-0 .000	0-2-2	4	5	5	1	0	0	26
^11/19 at Minnesota	5-9	.556	1-4	.250	0-0 .000	0-2-2	1	11	3	2	0	0	37
^11/24 vs. #2 UCLA	2-5	.400	1-3	.333	1-2 .500	2-4-6	2	6	3	2	0	0	32
^11/25 vs. Kansas	2-3	.667	0-1	.000	2-3 .667	3-4-7	3	6	6	3	0	0	37
^12/03 at #10 Texas	4-4	1.000	1-1	1.000	0-0 .000	0-0-0	3	9	2	5	0	0	38
^12/06 BALL STATE	1-3	.333	0-2	.000	2-2 1.000	0-3-3	2	4	2	3	0	3	30
^12/10 vs. #24 North Carolina	4-8	.500	4-7	.571	0-0 .000	0-0-0	2	12	6	6	0	2	33
^12/16 #18 LOUISVILLE	1-2	.500	1-2	.500	0-0 .000	1-6-7	0	3	10	8	0	1	30
^12/18 BUTLER*	3-7	.429	3-7	.429	0-0 .000	1-0-1	1	9	3	1	0	0	28
^12/20 at TMU	0-3	.000	0-2	.000	0-2 .000	1-3-4	1	0	8	1	0	2	19
^12/31 #18 MARQUETTE*	2-4	.500	1-2	.500	0-0 .000	1-9-10	2	5	7	1	0	0	34
^01/03 at #21 Creighton*	1-5	.200	0-2	.000	0-0 .000	0-5-5	4	2	7	4	0	1	29
^01/07 at Georgetown*	5-6	.833	4-5	.800	0-0 .000	0-3-3	4	14	8	1	0	4	29
^01/10 PROVIDENCE*	4-9	.444	2-5	.400	0-0 .000	1-2-3	2	10	13	2	0	1	33
^01/13 at St. John's*	4-7	.571	3-4	.750	0-0 .000	2-2-4	0	11	6	1	0	0	29
^01/17 at Seton Hall*	2-6	.333	0-3	.000	1-1 1.000	1-5-6	2	5	10	4	0	3	37
^01/20 DEPAUL*	3-5	.600	0-1	.000	0-0 .000	0-4-4	2	6	7	1	1	0	21
^01/23 at Marquette*	5-9	.556	3-5	.600	0-0 .000	0-2-2	1	13	6	2	1	1	28
01/27 #15 NOTRE DAME													
01/31 at Villanova*													
02/04 ST. JOHN'S*													
02/07 SETON HALL*													
02/11 at South Carolina													
02/14 at Xavier*													
02/16 GEORGETOWN*													
02/19 CREIGHTON*													
02/25 at DePaul*													

- ^ starter
- * BIG EAST game

02/28 VILLANOVA*

03/02 at Providence*

- AP ranking

MÜHL	CAREE	ER ST	ATS																					
SEASON	GP-GS	Mins	M/G	FG	FGA	PCT	3FG	3FGA	PCT	FT	FTA	PCT	OR	DR	Rebs	R/G	PF	Ast	A/G	TO	Blk	Stl	Pts	P/G
2020-21	23-15	563	24.5	40	105	.381	24	70	.343	8	11	.727	8	48	56	2.4	40	62	2.7	44	4	40	112	4.9
2021-22	33-19	717	21.7	50	116	.431	25	73	.342	2	9	.222	24	76	100	3.0	65	87	2.6	51	6	47	127	3.8
2022-23	36-36	1316	36.5	84	204	.412	37	108	.343	51	70	.729	19	122	141	3.9	84	284	7.9	127	5	50	256	7.1
2023-24	20-20	609	30.5	56	111	.505	27	62	.435	6	11	.545	18	60	78	3.9	42	123	6.2	48	2	22	145	7.3
Total	112-90	3205	28.6	230	536	.429	113	313	.361	67	101	.663	69	306	375	3.3	231	556	5.0	270	17	159	640	5.7



ASHLYNN **SHADE**

FR | G | 5-10 | NOBLESVILLE, IND. | LA LUMIERE

SEASON	/CAREER	HIGHS
--------	---------	-------

JEAJOI	I/ CARLER HIGHS		
	SEASON	CAREER	
POINTS	22 vs. Butler (12/18/23)	22 vs. Butler (12/18/23)	
FG MADE	9 vs. Butler (12/18/23)	9 vs. Butler (12/18/23)	
3 FG MADE	4 (2x) last at TMU (12/20/23)	4 (2x) last at TMU (12/20/23)	
FT MADE	5 at Creighton (1/3/24)	5 at Creighton (1/3/24)	
REBOUNDS	7 vs. DePaul (1/20/24)	7 vs. DePaul (1/20/24)	
ASSISTS	4 vs. Butler (12/18/23)	4 vs. Butler (12/18/23)	
BLOCKS	2 at Georgetown (1/7/24)	2 at Georgetown (1/7/24)	
STEALS	4 vs. Providence (1/10/24)	4 vs. Providence (1/10/24)	
MINUTES	39 at Georgetown (1/7/24)	39 at Georgetown (1/7/24)	

PLAYER NOTES

SEASON HONORS

- BIG EAST Freshman of the Week (12/11, 12/22, 1/8, 1/15, 1/22)

SEASON NOTES

- Made collegiate debut vs. Dayton (11/8)
- Made first career start vs. Kansas (11/25)

USA BASKETBALL

- Named to the 2023 USA Women's Nike Hoop Summit Team.

BEFORE UCONN

- No. 15-ranked recruit by ESPN in Class of 2023
- 2023 McDonald's All-American
- 2022 Indiana Girls Basketball Gatorade Player of the
- Led Noblesville High School to the Class 4A state championship in 2022

PERSONAL

Hometown: Noblesville, Ind. High School: La Lumiere

Family: Daughter of Matt and Kasey Shade ... has a

twin brother, Jack.

2023-24 GAME-BY-GAME

OPPONENT	FG	PCT.	3FG	PCT.	FT PCT.	O-D-T	PF	PTS	Α	TO	BLK	STL	MIN
11/08 DAYTON	2-4	.500	0-1	.000	0-0 .000	1-2-3	1	4	2	0	0	0	16
11/12 at NC State		dnp											
11/16 #20 MARYLAND	4-7	.571	1-4	.250	1-1 1.000	1-1-2	1	10	0	0	0	1	15
11/19 at Minnesota	1-3	.333	0-1	.000	0-0 .000	0-0-0	0	2	1	0	0	1	13
11/24 vs. #2 UCLA	1-2	.500	1-2	.500	0-0 .000	0-1-1	0	3	0	0	0	0	12
^11/25 vs. Kansas	2-7	.286	0-4	.000	0-0 .000	0-4-4	0	4	1	3	0	0	21
12/03 at #10 Texas	3-3	1.000	1-1	1.000	0-0 .000	0-0-0	3	7	0	1	0	0	11
^12/06 BALL STATE	7-14	.500	3-9	.333	0-0 .000	0-0-0	2	17	1	1	0	1	32
^12/10 vs. #24 North Carolina	a 3-8	.375	2-5	.400	0-0 .000	1-3-4	1	8	2	0	0	0	29
^12/16 #18 LOUISVILLE	2-5	.400	1-3	.333	0-0 .000	0-2-2	3	5	0	1	0	1	28
^12/18 BUTLER*	9-15	.600	4-10	.400	0-0 .000	0-2-2	1	22	4	0	0	1	38
^12/20 at TMU	8-10	.800	4-6	.667	0-0 .000	0-1-1	0	20	3	1	0	0	26
^12/31 #18 MARQUETTE*	4-10	.400	0-4	.000	4-4 1.000	0-3-3	1	12	2	3	0	0	33
^01/03 at #21 Creighton*	6-10	.600	1-3	.333	5-5 1.000	0-5-5	2	18	0	1	1	0	34
^01/07 at Georgetown*	6-10	.600	2-5	.400	2-2 1.000	1-0-1	2	16	2	1	2	1	39
^01/10 PROVIDENCE*	7-13	.538	3-8	.375	0-0 .000	1-3-4	0	17	3	0	0	4	33
^01/13 at St. John's*	5-8	.625	3-4	.750	0-0 .000	0-3-3	1	13	3	0	0	0	35
^01/17 at Seton Hall*	2-5	.400	1-2	.500	0-0 .000	0-2-2	3	5	2	3	0	0	28
^01/20 DEPAUL*	8-19	.421	2-6	.333	3-3 1.000	1-6-7	0	21	2	0	0	1	35
^01/23 at Marquette*	6-7	.857	3-3	1.000	0-0 .000	0-6-6	1	15	1	0	0	3	38
01/27 #15 NOTRE DAME													
01/31 at Villanova*													
02/04 ST. JOHN'S*													
02/07 SETON HALL*													
02/11 at South Carolina													
02/14 at Xavier*													
02/16 GEORGETOWN*													
02/19 CREIGHTON*													
02/25 at DePaul*													

- ^ starter
- * BIG EAST game

02/28 VILLANOVA* 03/02 at Providence*

- AP ranking

PRODUCTION

	Season	Career
Double-Digit Points	11	11
20+ Points	3	3
Double-Digit Rebounds		
Double-Doubles		

SHADE	CARE	ER S	TATS	5																				
SEASON	GP-GS	Mins	M/G	FG	FGA	PCT	3FG	3FGA	PCT	FT	FTA	PCT	OR	DR	Rebs	R/G	PF	Ast	A/G	TO	Blk	Stl	Pts	P/G
2023-24	19-14	518	27.2	86	160	.538	32	81	.395	15	15	1.000	6	44	50	2.6	22	29	1.5	15	3	14	219	11.5
TOTAL	19-14	518	27.2	86	160	.538	32	81	.395	15	15	1.000	6	44	50	2.6	22	29	1.5	15	3	14	219	11.5



INÊS **BETTENCOURT**

SO | G | 5-9 | SÃO MIGUEL, PORTUGAL | CLUBE UNIÃO SPORTIVA

SEASON/CAREER HIGHS

JEAJOIN	I/ CARLER IIIOIIO	
	SEASON	CAREER
POINTS	6 vs. Providence (1/10/24)	7 at Xavier (1/5/23)
FG MADE	3 vs. Providence (1/10/24)	3 vs. Providence (1/10/24)
3 FG MADE		2 vs. Providence (12/2/22)
FT MADE		3 vs. Princeton (12/8/22)
REBOUNDS	3 (2x) last at St. John's (1/13/23)	4 vs. DePaul (1/23/23)
ASSISTS	4 at TMU (12/20/23)	4 (2x) last at TMU (12/20/23)
BLOCKS		1 (3x) last vs. Vermont (3/18/23)
STEALS	3 vs. DePaul (1/20/24)	3 vs. DePaul (1/20/24)
MINUTES	18 at TMU (12/20/23)	29 at Maryland (12/11/22)

PLAYER NOTES

SEASON NOTES

- Scored season-high six points vs. Providence (1/10)

PORTUGAL BASKETBALL

- Was the second-youngest player on the roster at the 2023 U20 European Championship
- Ranked second on the team with 9.7 points and 3.3 assists per game
- Represented Portugal at the 2022 FIBA U18 Women's European Championship, Division B
- Led Portugal and ranked fourth in the tournament with 14.4 points per game and added 4.6 steals, 3.7 rebounds and 3.6 assists per game ... named to the All-Star Five

BEFORE UCONN

- Competed for Clube União Sportiva

PERSONAL

Hometown: São Miguel, Portugal

Family: Daughter of Catarina and Ricardo Bettencourt

... has one brother, Rodrigo

2023-24 GAME-BY-GAME

OPPONENT	FG	PCT.	3FG	PCT.	FT	PCT.	O-D-T	PF	PTS	Α	то	BLK	STL	MIN
11/08 DAYTON	0-0	.000	0-0	.000	0-0	.000	0-1-1	2	0	0	0	0	0	6
11/12 at NC State		dnp												
11/16 #20 MARYLAND	0-0	.000	0-0	.000	0-0	.000	0-0-0	0	0	0	0	0	0	2
11/19 at Minnesota	0-1	.000	0-1	.000	0-0	.000	0-1-1	0	0	0	0	0	0	2
11/24 vs. #2 UCLA		dnp												
11/25 vs. Kansas		dnp												
12/03 at #10 Texas		dnp												
12/06 BALL STATE	0-1	.000	0-0	.000	0-0	.000	0-0-0	1	0	0	0	0	0	3
12/10 vs. #24 North Carolina		dnp												
12/16 #18 LOUISVILLE	0-0	.000	0-0	.000	0-0	.000	0-0-0	0	0	0	0	0	0	1
12/18 BUTLER*	0-0	.000	0-0	.000	0-0	.00	0-1-1	0	0	0	1	0	0	2
12/20 at TMU	1-2	.500	0-1	.000	1-2	.500	0-3-3	0	3	4	1	0	2	18
12/31 #18 MARQUETTE*	0-0	.000	0-0	.000	0-0	.000	0-1-1	1	0	1	0	0	0	2
01/03 at #21 Creighton*	0-1	.000	0-0	.000	0-0	.000	0-0-0	1	0	1	1	0	0	8
01/07 at Georgetown*	0-1	.000	0-0	.000	0-0	.000	0-0-0	1	0	0	1	0	0	7
01/10 PROVIDENCE*	3-5	.600	0-1	.000	0-0	.000	1-0-1	0	6	0	0	0	1	9
01/13 at St. John's*	0-0	.000	0-0	.000	0-0	.000	2-1-3	0	0	3	0	0	1	12_
01/17 at Seton Hall*	1-1	1.000	0-0	.000	0-0	.000	0-0-0	0	2	0	1	0	0	2
01/20 DEPAUL*	1-4	.250	0-0	.000	0-0	.000	0-1-1	0	2	2	3	0	3	17
01/23 at Marquette*	0-0	.000	0-0	.000	0-0	.000	0-1-1	1	0	0	0	0	0	3
01/27 #15 NOTRE DAME														
01/31 at Villanova*														
02/04 ST. JOHN'S*														
02/07 SETON HALL*														
02/11 at South Carolina														
02/14 at Xavier*														
02/16 GEORGETOWN*														
02/19 CREIGHTON*														
02/25 at DePaul*														
02/28 VILLANOVA*														
03/02 at Providence*														

- **PRODUCTION**
- Double-Digit Points -- -20+ Points -- -Double-Digit Rebounds -- -Double-Doubles -- --
- ^ starter * - BIG EAST game
- # AP ranking

BETTE	NCOU	RT CA	AREE	R S	TATS																			
SEASON	GP-GS	Mins	M/G	FG	FGA	PCT	3FG	3FGA	PCT	FT	FTA	PCT	OR	DR	Rebs	R/G	PF	Ast	A/G	TO	Blk	Stl	Pts	P/G
2022-23	25-1	224	8.9	12	31	.387	5	14	.357	5	6	.833	1	19	20	8.0	17	29	1.2	25	3	9	34	1.4
2023-24	15-0	93	6.2	6	16	.375	0	3	.000	1	2	.500	3	10	13	0.9	7	11	0.7	8	0	7	13	0.9
TOTAL	40-1	317	7.9	18	47	.383	5	17	.294	6	8	.750	4	29	33	8.0	24	40	1.0	33	3	16	47	1.2



ICE BRADY

R-FR | F | 6-3 | SAN DIEGO, CALIF. | CATHEDRAL CATHOLIC HS

SEASON	I/CAREER HIGHS	
	SEASON	CAREER
POINTS	17 at St. John's (1/13/24)	17 at St. John's (1/13/24)
FG MADE	7 at St. John's (1/13/24)	7 at St. John's (1/13/24)
3 FG MADE	1 (3x) last vs. Providence (1/10/24)	1 (3x) last vs. Providence (1/10/24)
FT MADE	3 at St. John's (1/13/24)	3 at St. John's (1/13/24)
REBOUNDS	5 (2x) last vs. Providence (1/10/24)	5 (2x) last vs. Providence (1/10/24)
ASSISTS	4 vs. Ball State (12/6/23)	4 vs. Ball State (12/6/23)
BLOCKS	1 (2x) last at Texas (12/3/23)	1 (2x) last at Texas (12/3/23)
STEALS	2 vs. DePaul (1/20/24)	2 vs. DePaul (1/20/24)
MINUTES	26 at Texas (12/3/23)	26 at Texas (12/3/23)

PLAYER NOTES

SEASON NOTES

- Made collegiate debut vs. Dayton (11/8)
- Made first career start at Texas (12/3)
- Broke out for season-high 17 points at St. John's (1/13)

CAREER NOTES

- Missed the 2022-23 season after suffering dislocated patella on Oct. 21, 2022

USA BASKETBALL

- Won gold at the 2022 FIBA U18 Americas Championship
- Averaged 13.0 points, 7.5 rebounds, 1.7 assists and 1.3 steals per game in the tournament

BEFORE UCONN

- No. 5-ranked recruit by ESPN
- 2022 McDonald's, Jordan Brand and SLAM All-American
- 2022 MaxPreps California All-State Third Team selection
- Averaged 20.7 points, 12.8 rebounds and 1.8 blocks as a senior

PERSONAL

Hometown: San Diego, Calif. High School: Cathedral Catholic HS

Family: Daughter of John Brady and Sophia Knight ...

has five brothers and one sister

Major: Communication

2023-24 GAME-BY-GAME

2023-24 GAM	E-6	1 - G	יואי											
OPPONENT	FG	PCT.	3FG	PCT.	FT	PCT.	O-D-T	PF	PTS	Α	TO	BLK	STL	MIN
11/08 DAYTON	1-6	.167	0-1	.000	1-2	.500	1-2-3	0	3	0	1	0	0	11
11/12 at NC State	0-3	.000	0-1	.000	0-0	.000	1-0-1	1	0	0	0	0	0	7
11/16 #20 MARYLAND	2-4	.500	1-2	.500	0-0	.000	1-2-3	1	5	1	1	0	0	13
11/19 at Minnesota	3-5	.600	1-1	1.000	0-0	.000	0-2-2	1	7	0	0	0	0	17
11/24 vs. #2 UCLA	0-5	.000	0-1	.000	0-0	.000	3-1-4	3	0	1	1	1	0	22
11/25 vs. Kansas	1-6	.167	0-1	.000	1-2	.500	0-1-1	3	3	1	0	0	0	17
^12/03 at #10 Texas	2-7	.286	0-2	.000	0-0	.000	1-2-3	3	4	3	5	1	0	26
12/06 BALL STATE	2-4	.500	0-1	.000	0-0	.000	1-3-4	3	4	4	0	0	1	14
12/10 vs. #24 North Carolina	0-1	.000	0-0	.000	0-0	.000	0-0-0	1	0	0	0	0	0	3
12/16 #18 LOUISVILLE	0-0	.000	0-0	.000	0-0	.000	0-3-3	1	0	0	2	0	0	8
12/18 BUTLER*	2-3	.667	0-0	.000	0-0	.000	0-2-2	2	4	1	1	0	1	11
12/20 at TMU	1-5	.200	0-0	.000	1-4	.250	1-3-4	0	3	0	1	0	0	14
12/31 #18 MARQUETTE*	2-3	.667	0-0	.000	1-2	.500	0-0-0	4	5	0	0	0	0	9
01/03 at #21 Creighton*	1-4	.250	0-2	.000	1-2	.500	2-3-5	1	3	2	1	0	1	15
01/07 at Georgetown*	1-3	.333	0-0	.000	0-0	.000	1-1-2	3	2	0	1	0	0	22
01/10 PROVIDENCE*	3-7	.429	1-1	1.000	0-0	.000	1-4-5	4	7	1	1	0	0	19
01/13 at St. John's*	7-11	.636	0-2	.000	3-4	.750	0-4-4	3	17	1	6	0	1	24
01/17 at Seton Hall*	1-2	.500	0-1	.000	0-0	.000	2-2-4	0	2	1	2	0	0	16
01/20 DEPAUL*	3-5	.600	0-0	.000	0-0	.000	0-4-4	5	6	1	5	0	2	20
01/23 at Marquette*	2-7	.286	0-0	.000	0-0	.000	1-4-5	1	4	3	3	0	0	21
01/27 #15 NOTRE DAME														
01/31 at Villanova*														
02/04 ST. JOHN'S*														
02/07 SETON HALL*														
02/11 at South Carolina														
02/14 at Xavier*														
02/16 GEORGETOWN*														
02/19 CREIGHTON*														
02/25 at DePaul*														
02/28 VILLANOVA*														
03/02 at Providence*														

PRODUCTION

	Season	Career
Double-Digit Points	1	1
20+ Points		
Double-Digit Rebounds		
Double-Doubles		

* - BIG EAST game

- AP ranking

BRADY	CARE	ER S	TATS	;																				
SEASON	GP-GS	Mins	M/G	FG	FGA	PCT	3FG	3FGA	PCT	FT	FTA	PCT	OR	DR	Rebs	R/G	PF	Ast	A/G	TO	Blk	Stl	Pts	P/G
2022-23	red	shirt sea	son																					
2023-24	20-1	310	15.5	34	91	.374	3	16	.188	8	16	.500	16	43	59	3.0	40	20	1.0	31	2	6	79	4.0
TOTAL	20-1	310	15.5	34	91	.374	3	16	.188	8	16	.500	16	43	59	3.0	40	20	1.0	31	2	6	79	4.0

^{^ -} starter



CAROLINE **DUCHARME**

JR | G | 6-2 | MILTON, MASS. | NOBLE & GREENOUGH SCHOOL

SEASON	I/CAREER HIGHS	
	SEASON	CAREER
POINTS	10 vs. Dayton (11/8/23)	28 at St. John's (1/23/22)
FG MADE	3 vs. Dayton (11/8/23)	13 at St. John's (1/23/22)
3 FG MADE	2 vs. Dayton (11/8/23)	4 (2x) last vs. Seton Hall (12/21/22)
FT MADE	2 vs. Dayton (11/8/23)	4 (2x) last vs. Xavier (1/15/22)
REBOUNDS	4 vs. Dayton (11/8/23)	8 at Creighton (12/28/22)
ASSISTS	1 (2x) last at Minnesota (11/19/23)	5 vs. Xavier (1/15/22)
BLOCKS	1 vs. Maryland (11/16/23)	3 vs. Creighton (1/9/22)
STEALS	2 at Minnesota (11/19/23)	6 vs. Georgetown (2/20/22)
MINUTES	20 vs. Dayton (11/8/23)	40 (3x) last at St. John's (1/23/22)

PLAYER NOTES

PRESEASON HONORS

- Cheryl Miller Award Watch List

SEASON NOTES

- Will not play the remainder of 2023-24 season

CAREER HONORS

- All-BIG EAST Second Team
- BIG EAST All-Freshman Team

BEFORE UCONN

- No. 5-ranked player in her class
- 2021 McDonald's, WBCA and SLAM High School All-American
- 2020 and '21 Massachusetts Gatorade Player of the Year.

PERSONAL

Hometown: Milton, Mass.

High School: Noble & Greenough School

Family: Daughter of Todd and Chrissy Ducharme ... has two siblings, Ashley and Reid ... father played football and competed in track at Williams College ... mother played basketball at Williams College ... sister Ashley played basketball at Brown ... Reid is a freshman on the Xavier men's basketball team.

Major: Sociology

2023-24 GAME-BY-GAME

OPPONENT	FG	PCT.	3FG	PCT.	FT PCT.	O-D-T	PF	PTS	Α	то	BLK	STL	MIN
^11/08 DAYTON	3-8	.375	2-5	.400	2-2 1.000	2-2-4	1	10	0	0	0	1	20
^11/12 at NC State	1-3	.333	0-2	.000	0-0 .000	0-0-0	2	2	0	1	0	0	14
^11/16 #20 MARYLAND	0-3	.000	0-1	.000	1-2 .500	0-1-1	1	11	1	2	11	0	11
^11/19 at Minnesota	1-2	.500	0-0	.000	1-2 .500	0-3-3	2	3	1	1	0	2	13
11/24 vs. #2 UCLA		dnp											
11/25 vs. Kansas		dnp											
12/03 at #10 Texas		dnp											
12/06 BALL STATE		dnp											
12/10 vs. #24 North Carolina		dnp											
12/16 #18 LOUISVILLE		dnp											
12/18 BUTLER*		dnp											
12/20 at TMU		dnp											
12/31 #18 MARQUETTE*		dnp											
01/03 at #21 Creighton*		dnp											
01/07 at Georgetown*		dnp											
01/10 PROVIDENCE*		dnp											
01/13 at St. John's*		dnp											
01/17 at Seton Hall*		dnp											
01/20 DEPAUL*		dnp											
01/23 at Marquette*		dnp											
01/27 #15 NOTRE DAME													
01/31 at Villanova*													
02/04 ST. JOHN'S*													
02/07 SETON HALL*													
02/11 at South Carolina													
02/14 at Xavier*													
02/16 GEORGETOWN*													
02/19 CREIGHTON*													
02/25 at DePaul*													
02/28 VILLANOVA*													
03/02 at Providence*													
I													

- ^ starter
- * BIG EAST game
- # AP ranking

PRODUCTION

	Season	Career
Double-Digit Points	1	25
20+ Points		4
Double-Digit Rebounds		
Double-Doubles		

DUCH	ARME	CARE	ER S	TAT	'S																			
SEASON	GP-GS	Mins	M/G	FG	FGA	PCT	3FG	3FGA	PCT	FT	FTA	PCT	OR	DR	Rebs	R/G	PF	Ast	A/G	TO	Blk	Stl	Pts	P/G
2021-22	31-11	650	21.0	121	266	.455	34	118	.288	27	36	.750	24	75	99	3.2	51	40	1.3	50	15	27	303	9.8
2022-23	23-5	513	22.3	64	159	.403	25	74	.338	17	26	.654	16	78	94	4.1	29	28	1.2	45	6	10	170	7.4
2023-24	4-4	59	14.7	5	16	.313	2	8	.250	4	6	.667	2	6	8	2.0	6	2	0.5	4	1	3	16	4.0
TOTAL	58-20	1220	21.0	190	441	.431	61	200	.305	48	68	.706	42	159	201	3.5	86	70	1.2	99	22	40	489	8.4



AYANNA PATTERSON

SO | F | 6-2 | FORT WAYNE, IND. | HOMESTEAD HS

SEASON/CAREER HIGHS

	·, ·, · · · · · · · · · · · · · · · · ·	
	SEASON	CAREER
POINTS		10 at Maryland (12/11/22)
FG MADE		5 at Maryland (12/11/22)
3 FG MADE		·
FT MADE		5 at Butler (1/3/23)
REBOUNDS		7 vs. Northeastern (11/10/22)
ASSISTS		4 vs. Providence (12/2/22)
BLOCKS		2 vs. Providence (12/2/22)
STEALS		1 (6x) last vs. South Carolina (2/5/23)
MINITES	_	21 vs. Providence (12/2/22)

PLAYER NOTES

SEASON NOTES

- Will miss 2023-24 season; had knee surgery on Dec. 14

USA BASKETBALL

- Won gold at the 2021 3x3 U18 World Cup

BEFORE UCONN

- No. 4-ranked recruit by ESPN
- No. 1 wing in the 2022 senior class
- 2022 McDonald's, WBCA and SLAM High School All-American
- 2022 Indiana Miss Basketball
- Averaged 25.8 points, 11.8 rebounds and 2.1 blocks a senior at Homestead High

PERSONAL

Hometown: Fort Wayne, Ind. **High School:** Homestead HS

Family: Daughter of Andre Patterson and Robin Johnson ... has two siblings, Andre Jr. and Alissa ... father played basketball at New Mexico State and professionally in Spain and the CBA ...brother played collegiately at UCLA and Tennessee and professionally.

Major: Individualized (Sports Performance)

2023-24 GAME-BY-GAME

11/08 DAYTON dnp 11/12 at NC State dnp 11/12 at NC State dnp 11/16 #20 MARYLAND dnp dnp 11/19 at Minnesota dnp 11/24 vs. #2 UCLA dnp 11/25 vs. Kansas dnp 11/26 vs. Kansas dnp 12/03 at #10 Texas dnp dn	OPPONENT	FG			FT	PCT.	O-D-T	PF	PTS	Α	то	BLK	STL	MIN
11/12 at NC State dnp 11/16 #20 MARYLAND dnp 11/17 at Minnesota dnp 11/124 vs. #2 UCLA dnp 11/125 vs. Kansas dnp 12/03 at #10 Texas dnp 12/06 BALL STATE dnp 12/10 vs. #24 North Carolina dnp 12/16 #18 LOUISVILLE dnp 12/18 BUTLER* dnp 12/20 at TMU dnp 12/21 at TMU dnp 12/231 #18 MARQUETTE* dnp 01/03 at #21 Creighton* dnp 01/07 at Georgetown* dnp 01/10 PROVIDENCE* dnp 01/13 at St. John's* dnp 01/120 DEPAUL* dnp 01/23 at Marquette* dnp 01/27 #15 NOTRE DAME 01/13 at St. JOHN'S* 02/04 ST. JOHN'S* 02/04 ST. JOHN'S* 02/14 at Xavier* 02/14 at Xavier* 02/14 GRORGETOWN* 02/15 DEPAUI* 02/19 GREIGHTON* 02/19 CREIGHTON* 02/19 CREIGHTON* 02/19 CREIGHTON* 02/19 CREIGHTON* 02/19 CREIGHTON* 02/28 VILLANOVA*				 										
11/16 #20 MARYLAND dnp 11/19 at Minnesota dnp 11/124 vs. #2 UCLA dnp 11/125 vs. Kansas dnp 12/103 vs. Kansas dnp 12/106 BALL STATE dnp 12/10 vs. #24 North Carolina dnp 12/114 but	11/12 at NC State													
11/24 vs. #2 UCLA dnp 11/25 vs. Kansas dnp 12/03 at #10 Texas dnp 12/06 BALL STATE dnp 12/16 #18 LOUISVILLE dnp 12/16 #18 LOUISVILLE dnp 12/18 BUTLER* dnp 12/20 at TMU dnp 12/31 #18 MARQUETTE* dnp 01/07 at georgetown* dnp 01/10 PROVIDENCE* dnp 01/17 at Seton Hall* dnp 01/17 at Seton Hall* dnp 01/27 #15 NOTRE DAME 01/13 at Villanova* 02/04 ST. JOHN'S* 02/14 at Xavier* 02/14 at Xavier* 02/19 CREIGHTON* 02/25 at DePaul* 02/28 VILLANOVA*	11/16 #20 MARYLAND		dnp											
11/25 vs. Kansas dnp 12/03 at #10 Texas dnp 12/06 BALL STATE dnp 12/16 #18 LOUISVILLE dnp 12/16 #18 LOUISVILLE dnp 12/18 BUTLER* dnp 12/20 at TMU dnp 12/31 #18 MARQUETTE* dnp 01/07 at Georgetown* dnp 01/10 PROVIDENCE* dnp 01/17 at Seton Hall* dnp 01/17 at Seton Hall* dnp 01/27 #15 NOTRE DAME 01/17 at Villanova* 02/04 ST. JOHN'S* 02/07 SETON HALL* 02/11 at South Carolina 02/14 at Xavier* 02/16 GEORGETOWN* 02/19 CREIGHTON* 02/25 at DePaul* 02/28 VILLANOVA*	11/19 at Minnesota		dnp											
12/03 at #10 Texas dnp 12/06 BALL STATE dnp 12/10 vs. #24 North Carolina dnp 12/16 #18 LOUISVILLE dnp 12/18 BUTLER* dnp 12/20 at TMU dnp 12/31 #18 MARQUETTE* dnp 01/03 at #21 Creighton* dnp 01/07 at Georgetown* dnp 01/17 at Georgetown* dnp 01/17 at Seton Hall* dnp 01/17a t Seton Hall* dnp 01/28 t Marquette* dnp 01/27 BPAUL* dnp 01/27 at Seton HALL* 02/04 ST JOHN'S* 02/04 ST. JOHN'S* 02/04 ST. JOHN'S* 02/14 at Xavier* 02/14 at Xavier* 02/19 CREIGHTON* 02/25 at DePaul* 02/28 VILLANOVA*	11/24 vs. #2 UCLA		dnp											
12/03 at #10 Texas dnp 12/06 BALL STATE dnp 12/10 vs. #24 North Carolina dnp 12/16 #18 LOUISVILLE dnp 12/18 BUTLER* dnp 12/20 at TMU dnp 12/21 #18 MARQUETTE* dnp 01/03 at #21 Creighton* dnp 01/107 at Georgetown* dnp 01/10 PROVIDENCE* dnp 01/17 at Seton Hall* dnp 01/17 at Seton Hall* dnp 01/27 #15 NOTRE DAME 01/27 #15 NOTRE DAME 01/21 at South Carolina 02/14 at Xavier* 02/14 at Xavier* 02/19 CREIGHTON* 02/25 at DePaul* 02/28 VILLANOVA*	11/25 vs. Kansas		dnp											
12/10 vs. #24 North Carolina dnp 12/16 #18 LOUISVILLE dnp 12/18 BUTLER* dnp 12/20 at TMU dnp 12/31 #18 MARQUETTE* dnp 01/03 at #21 Creighton* dnp 01/07 at Georgetown* dnp 01/10 PROVIDENCE* dnp 01/13 at St. John's* dnp 01/17 at Seton Hall* dnp 01/20 DEPAUL* dnp 01/23 at Marquette* dnp 01/27 #15 NOTRE DAME 01/31 at Villanova* 02/04 ST. JOHN'S* 02/07 SETON HALL* 02/11 at South Carolina 02/14 at Xavier* 02/19 CREIGHTON* 02/28 VILLANOVA*	12/03 at #10 Texas													
12/16 #18 LOUISVILLE dnp 12/18 BUTLER* dnp 12/20 at TMU dnp 12/31 #18 MARQUETTE* dnp 01/03 at #21 Creighton* dnp 01/07 at Georgetown* dnp 01/10 PROVIDENCE* dnp 01/13 at St. John's* dnp 01/17 at Seton Hall* dnp 01/20 DEPAUL* dnp 01/23 at Marquette* dnp 01/27 #15 NOTRE DAME 01/31 at Villanova* 02/04 ST. JOHN'S* 02/07 SETON HALL* 02/11 at South Carolina 02/14 at Xavier* 02/19 CREIGHTON* 02/28 VILLANOVA*	12/06 BALL STATE		dnp											
12/18 BUTLER* dnp 12/20 at TMU dnp 12/31 #18 MARQUETTE* dnp 01/03 at #21 Creighton* dnp 01/07 at Georgetown* dnp 01/10 PROVIDENCE* dnp 01/13 at St. John's* dnp 01/17 at Seton Hall* dnp 01/20 DEPAUL* dnp 01/23 at Marquette* dnp 01/27 #15 NOTRE DAME 01/31 at Villanova* 02/04 ST. JOHN'S* 02/07 SETON HALL* 02/11 at South Carolina 02/14 at Xavier* 02/16 GEORGETOWN* 02/25 at DePaul* 02/28 VILLANOVA*	12/10 vs. #24 North Carolina		dnp											
12/20 at TMU dnp 12/31 #18 MARQUETTE* dnp 01/03 at #21 Creighton* dnp 01/07 at Georgetown* dnp 01/10 PROVIDENCE* dnp 01/13 at St. John's* dnp 01/17 at Seton Hall* dnp 01/20 DEPAUL* dnp 01/23 at Marquette* dnp 01/27 #15 NOTRE DAME 01/31 at Villanova* 02/04 ST. JOHN'S* 02/07 SETON HALL* 02/11 at South Carolina 02/14 at Xavier* 02/16 GEORGETOWN* 02/19 CREIGHTON* 02/28 VILLANOVA*	12/16 #18 LOUISVILLE		dnp											
12/31 #18 MARQUETTE* dnp 01/03 at #21 Creighton* dnp 01/07 at Georgetown* dnp 01/10 PROVIDENCE* dnp 01/17 at St. John's* dnp 01/17 at Seton Hall* dnp 01/20 DEPAUL* dnp 01/23 at Marquette* dnp 01/27 #15 NOTRE DAME 01/31 at Villanova* 02/04 ST. JOHN'S* 02/07 SETON HALL* 02/11 at South Carolina 02/14 at Xavier* 02/16 GEORGETOWN* 02/15 at DePaul* 02/28 VILLANOVA*	12/18 BUTLER*		dnp											
01/03 at #21 Creighton* dnp 01/07 at Georgetown* dnp 01/10 PROVIDENCE* dnp 01/13 at St. John's* dnp 01/17 at Seton Hall* dnp 01/20 DEPAUL* dnp 01/23 at Marquette* dnp 01/27 #15 NOTRE DAME 01/31 at Villanova* 02/04 ST. JOHN'S* 02/11 at South Carolina 02/14 at Xavier* 02/16 GEORGETOWN* 02/19 CREIGHTON* 02/28 VILLANOVA*	12/20 at TMU		dnp											
01/07 at Georgetown* dnp 01/10 PROVIDENCE* dnp 01/13 at St. John's* dnp 01/17 at Seton Hall* dnp 01/20 DEPAUL* dnp 01/23 at Marquette* dnp 01/27 #15 NOTRE DAME 01/31 at Villanova* 02/04 ST. JOHN'S* 02/07 SETON HALL* 02/11 at South Carolina 02/14 at Xavier* 02/16 GEORGETOWN* 02/19 CREIGHTON* 02/25 at DePaul* 02/28 VILLANOVA*	12/31 #18 MARQUETTE*		dnp											
01/10 PROVIDENCE* dnp 01/13 at St. John's* dnp 01/17 at Seton Hall* dnp 01/20 DEPAUL* dnp 01/23 at Marquette* dnp 01/27 #15 NOTRE DAME 01/31 at Villanova* 02/04 ST. JOHN'S* 02/07 SETON HALL* 02/11 at South Carolina 02/14 at Xavier* 02/16 GEORGETOWN* 02/19 CREIGHTON* 02/25 at DePaul* 02/28 VILLANOVA*	01/03 at #21 Creighton*		dnp											
01/13 at St. John's* dnp 01/17 at Seton Hall* dnp 01/20 DEPAUL* dnp 01/23 at Marquette* dnp 01/27 #15 NOTRE DAME 01/31 at Villanova* 02/04 ST. JOHN'S* 02/07 SETON HALL* 02/11 at South Carolina 02/14 at Xavier* 02/16 GEORGETOWN* 02/19 CREIGHTON* 02/25 at DePaul* 02/28 VILLANOVA*	01/07 at Georgetown*		dnp											
01/17 at Seton Hall* dnp 01/20 DEPAUL* dnp 01/23 at Marquette* dnp 01/27 #15 NOTRE DAME 01/31 at Villanova* 02/04 ST. JOHN'S* 02/07 SETON HALL* 02/11 at South Carolina 02/14 at Xavier* 02/16 GEORGETOWN* 02/19 CREIGHTON* 02/25 at DePaul* 02/28 VILLANOVA*	01/10 PROVIDENCE*		dnp											
01/20 DEPAUL* dnp 01/23 at Marquette* dnp 01/27 #15 NOTRE DAME 01/31 at Villanova* 02/04 ST. JOHN'S* 02/07 SETON HALL* 02/11 at South Carolina 02/14 at Xavier* 02/16 GEORGETOWN* 02/19 CREIGHTON* 02/25 at DePaul* 02/28 VILLANOVA*	01/13 at St. John's*		dnp											
01/23 at Marquette* dnp 01/27 #15 NOTRE DAME 01/31 at Villanova* 02/04 ST. JOHN'S* 02/07 SETON HALL* 02/11 at South Carolina 02/14 at Xavier* 02/16 GEORGETOWN* 02/19 CREIGHTON* 02/25 at DePaul* 02/28 VILLANOVA*	01/17 at Seton Hall*		dnp											
01/27 #15 NOTRE DAME 01/31 at Villanova* 02/04 ST. JOHN'S* 02/07 SETON HALL* 02/11 at South Carolina 02/14 at Xavier* 02/16 GEORGETOWN* 02/19 CREIGHTON* 02/25 at DePaul* 02/28 VILLANOVA*	01/20 DEPAUL*		dnp											
01/31 at Villanova* 02/04 ST. JOHN'S* 02/07 SETON HALL* 02/11 at South Carolina 02/14 at Xavier* 02/16 GEORGETOWN* 02/19 CREIGHTON* 02/25 at DePaul* 02/28 VILLANOVA*	01/23 at Marquette*		dnp											
02/04 ST. JOHN'S* 02/07 SETON HALL* 02/11 at South Carolina 02/14 at Xavier* 02/16 GEORGETOWN* 02/19 CREIGHTON* 02/25 at DePaul* 02/28 VILLANOVA*	01/27 #15 NOTRE DAME													
02/07 SETON HALL* 02/11 at South Carolina 02/14 at Xavier* 02/16 GEORGETOWN* 02/19 CREIGHTON* 02/25 at DePaul* 02/28 VILLANOVA*	01/31 at Villanova*													
02/11 at South Carolina 02/14 at Xavier* 02/16 GEORGETOWN* 02/19 CREIGHTON* 02/25 at DePaul* 02/28 VILLANOVA*	02/04 ST. JOHN'S*													
02/14 at Xavier* 02/16 GEORGETOWN* 02/19 CREIGHTON* 02/25 at DePaul* 02/28 VILLANOVA*														
02/16 GEORGETOWN* 02/19 CREIGHTON* 02/25 at DePaul* 02/28 VILLANOVA*														
02/19 CREIGHTON* 02/25 at DePaul* 02/28 VILLANOVA*														
02/25 at DePaul* 02/28 VILLANOVA*														
02/28 VILLANOVA*														
03/02 at Providence*														
	03/02 at Providence*													

PRODUCTION

	Season	Career
Double-Digit Points		1
20+ Points		
Double-Digit Rebounds		
Double-Doubles		

- ` starter
- * BIG EAST game
- # AP ranking

PATTE	RSON	CARE	EER S	STAT	ΓS																			
SEASON	GP-GS	Mins	M/G	FG	FGA	PCT	3FG	3FGA	PCT	FT	FTA	PCT	OR	DR	Rebs	R/G	PF	Ast	A/G	TO	Blk	Stl	Pts	P/G
2022-23	30-0	304	10.1	22	48	.458	0	0	.000	21	29	.724	23	44	67	2.2	49	18	0.6	21	8	6	65	2.2
2023-24	0-0	0	0.0	0	0	.000	0	0	.000	0	0	.000	0	0	0	0.0	0	0	0.0	0	0	0	0	0.0
TOTAL	30-0	304	10.1	22	48	.458	0	0	.000	21	29	.724	23	44	67	2.2	49	18	0.6	21	8	6	65	2.2



AZZI **FUDD**

JR | G | 5-11 | ARLINGTON, VA. | ST. JOHN'S COLLEGE HS

SEASON/CAREER HIGHS

	., .,	
	SEASON	CAREER
POINTS	13 vs. Dayton (11/8/23)	32 (2x) last vs. NC State (11/20/22)
FG MADE	4 (2x) last at NC State (11/12/23)	13 vs. Texas (11/14/22)
3 FG MADE	3 vs. Dayton (11/8/23)	7 vs. Tennessee (2/6/22)
FT MADE	2 vs. Dayton (11/8/23)	7 vs. Northeastern (11/10/22)
REBOUNDS	3 vs. Dayton (11/8/23)	6 vs. DePaul (2/11/22)
ASSISTS	3 vs. Dayton (11/8/23)	4 (5x) last vs. Georgetown (3/4/23)
BLOCKS		2 (3x) last vs. Ohio State (3/25/23)
STEALS	1 (2x) last at NC State (11/12/23)	6 vs. Northeastern (11/10/22)
MINUTES	35 at NC State (11/12/23)	49 vs. NC State (3/28/22)

PLAYER NOTES

PRESEASON HONORS

- Preseason All-BIG EAST
- Cheryl Miller Award Watch List
- Naismith Trophy Watch List

SEASON NOTES

- Will miss remainder of the season after tearing ACL/ meniscus on Nov. 14

CAREER NOTES

- Set career high with 32 points vs. Texas, tying Diana Taurasi for the most points by a Husky vs. a top-five team - Set UConn record for most points through the first two games of the season (58, 2022)

CAREER HONORS

- 2023 Phil Knight Legacy All-Tournament Team
- 2022 NCAA Tournament Bridgeport All-Region Team
- 2022 BIG EAST All-Freshman Team

USA BASKETBALL

- Won gold at the 2021 FIBA U19 World Cup, 2018 FIBA U17 World Cup and 2017 FIBA Americas U16 Championship
- Won tournament title at the 2018 Latvia U17 International Invitational

BEFORE UCONN

- No. 1 ranked recruit
- 2021 Morgan Wooten HS Basketball Player of the Year
- Three-time Gatorade Washington, D.C. Player of the Year
- 2021 McDonald's All-American
- 2019 Gatorade National Player of the Year

PERSONAL

Hometown: Arlington, Va.

High School: St. John's College HS

Family: Daughter of Katie and Tim Fudd ... has three brothers: Jose, Jon and Thomas ... mother played basketball at NC State and Georgetown ... father played basketball at American ... named in honor of Jennifer Azzi.

Major: Communication

PRODUCTION

	Season	Career
Double-Digit Points	1	27
20+ Points		8
30+ Points		2

2023-24 GAME-BY-GAME

OPPONENT	FG	PCT.	3FG	PCT.	FT PC	CT.	O-D-T	PF	PTS	Α	то	BLK	STL	MIN
^11/08 DAYTON	4-12	.333	3-7	.429	2-2 1.0	000	1-2-3	1	13	3	1	0	1	26
^11/12 at NC State	4-13	.308	1-7	.143	0-0 .0	00	1-1-2	4	9	2	2	0	1	35
11/16 #20 MARYLAND		dnp												
11/19 at Minnesota		dnp												
11/24 vs. #2 UCLA		dnp												
11/25 vs. Kansas		dnp												
12/03 at #10 Texas		dnp												
12/06 BALL STATE		dnp												
12/10 vs. #24 North Carolina		dnp												
12/16 #18 LOUISVILLE		dnp												
12/18 BUTLER*		dnp												
12/20 at TMU		dnp												
12/31 #18 MARQUETTE*		dnp												
01/03 at #21 Creighton*		dnp												
01/07 at Georgetown*		dnp												
01/10 PROVIDENCE*		dnp												
01/13 at St. John's*		dnp												
01/17 at Seton Hall*		dnp												
01/20 DEPAUL*		dnp												
01/23 at Marquette*		dnp												
01/27 #15 NOTRE DAME														
01/31 at Villanova*														
02/04 ST. JOHN'S*														
02/07 SETON HALL*														
02/11 at South Carolina														
02/14 at Xavier*														
02/16 GEORGETOWN*														
02/19 CREIGHTON*														
02/25 at DePaul*														
02/28 VILLANOVA*														
03/02 at Providence*														

- ^ starter
- * BIG EAST game
- # AP ranking

FUDD	CAREE	:R 51/	AIS																					
SEASON	GP-GS	Mins	M/G	FG	FGA	PCT	3FG	3FGA	PCT	FT	FTA	PCT	OR	DR	Rebs	R/G	PF	Ast	A/G	TO	Blk	Stl	Pts	P/G
2021-22	25-17	698	27.9	107	234	.457	58	135	.430	31	34	.912	8	59	67	2.7	26	24	1.0	26	17	25	303	12.1
2022-23	15-10	423	28.2	89	195	.456	34	100	.340	15	17	.882	6	23	29	1.9	15	29	1.9	26	5	20	227	15.1
2023-24	2-2	61	30.4	8	25	.320	4	14	.286	2	2	1.000	2	3	5	2.5	5	5	2.5	3	0	2	22	11.0
Total	42-29	1184	28.2	204	454	.449	96	249	.386	48	53	.906	16	85	101	2.4	46	58	1.4	55	22	47	552	13.1



AMARI DEBERRY

JR | F | 6-6 | WILLIAMSVILLE, N.Y. | WILLIAMSVILLE SOUTH HS

SEASON/CAREER HIGHS

U	, 0,	
	SEASON	CAREER
POINTS	8 vs. DePaul (1/20/24)	13 at Seton Hall (1/17/23)
FG MADE	3 vs. DePaul (1/20/24)	5 at Seton Hall (1/17/23)
3 FG MADE		2 at Seton Hall (1/17/23)
FT MADE	2 (2x) last vs. DePaul (1/20/24)	4 vs. Northeastern (11/10/22)
REBOUNDS	5 vs. DePaul (1/20/24)	8 at Seton Hall (1/17/23)
ASSISTS	2 at TMU (12/20/23)	5 at Butler (1/12/22)
BLOCKS	2 vs. Dayton (11/8/23)	4 vs. Xavier (1/15/22)
STEALS	1 at TMU (12/20/23)	2 (2x) last vs. Princeton (12/8/22)
MINUTES	15 at TMU (12/20/23)	26 vs. Princeton (12/8/22)

PLAYER NOTES SEASON NOTES

CAREER NOTES

- Set career highs with 13 points, eight rebounds at Seton Hall (1/17/23)

USA BASKETBALL

- Won gold at the 2021 FIBA U19 World Cup and 2019 FIBA Americas U16 Championship
- Participated in the 2019 USA Basketball 3x3 U18 National Championship

BEFORE UCONN

- No. 15 ranked recruit in her class
- 2021 McDonald's All-American
- 2020 Sister Maria Mares Buffalo News Player of the Year
- 2018 and '19 Class A All-State team

PERSONAL

Hometown: Williamsville, N.Y. **High School:** Williamsville South HS

Family: Daughter of Veronica Nowacki ... has one sister, Naomi ... mother played basketball at Hilbert

College.

Major: Commiunication with a minor in American Sign

Language

2023-24 GAME-BY-GAME

2025-24 GAM				·-										
OPPONENT	FG	PCT.	3FG	PCT.	FT		O-D-T	PF	PTS	Α	TO	BLK	STL	MIN
11/08 DAYTON	0-0	.000	0-0	.000	0-0	.000	0-1-1	1	0	1	3	2	0	5
11/12 at NC State		dnp												
11/16 #20 MARYLAND	0-0	.000	0-0	.000	0-0	.000	0-0-0	1	0	0	0	0	0	2
11/19 at Minnesota	0-0	.000	0-0	.000	0-0	.000	0-0-0	0	0	0	0	0	0	2
11/24 vs. #2 UCLA	0-0	.000	0-0	.000	0-0	.000	0-0-0	1	0	0	2	0	0	9
11/25 vs. Kansas	0-0	.000	0-0	.000	0-0	.000	0-0-0	2	0	0	0	1	0	5
12/03 at #10 Texas		dnp												
12/06 BALL STATE	0-0	.000	0-0	.000	0-0	.000	0-1-1	0	0	0	0	0	0	1
12/10 vs. #24 North Carolina		dnp												
12/16 #18 LOUISVILLE	0-0	.000	0-0	.000	0-0	.000	0-0-0	0	0	0	0	0	0	1
12/18 BUTLER*	0-0	.000	0-0	.000	0-0	.000	0-0-0	0	0	0	1	0	0	3
12/20 at TMU	1-3	.333	0-0	.000	2-2 ′	1.000	0-2-2	0	4	2	1	1	1	15
12/31 #18 MARQUETTE*	1-2	.500	0-0	.000	0-0	.000	0-0-0	0	2	0	0	1	0	3
01/03 at #21 Creighton*	0-1	.000	0-1	.000	0-0	.000	0-2-2	0	0	0	0	0	0	4
01/07 at Georgetown*	0-1	.000	0-1	.000	0-0	.000	0-1-1	0	0	0	1	0	0	3
01/10 PROVIDENCE*	2-4	.500	0-1	.000	0-0	.000	0-2-2	1	4	0	1	0	0	9
01/13 at St. John's*	1-2	.500	0-0	.000	0-0	.000	0-0-0	1	2	0	4	0	0	7
01/17 at Seton Hall*	0-0	.000	0-0	.000	0-0	.000	0-0-0	1	0	0	0	0	0	2
01/20 DEPAUL*	3-5	.600	0-0	.000	2-2 ′	1.000	1-4-5	1	8	1	0	1	0	11
01/23 at Marquette*	0-1	.000	0-0	.000	0-0	.000	0-0-0	0	0	0	0	0	0	2
01/27 #15 NOTRE DAME														
01/31 at Villanova*														
02/04 ST. JOHN'S*														
02/07 SETON HALL*														
02/11 at South Carolina														
02/14 at Xavier*														
02/16 GEORGETOWN*														
02/19 CREIGHTON*														
02/25 at DePaul*														
02/28 VILLANOVA*														
03/02 at Providence*														

- ^ starter
- * BIG EAST game
- # AP ranking

PRODUCTION

	Season	Career
Double-Digit Points		1
20+ Points		
Double-Digit Rebounds		
Double-Doubles		

DEBER	RRY CA	REE	R ST/	ATS																				
SEASON	GP-GS	Mins	M/G	FG	FGA	PCT	3FG	3FGA	PCT	FT	FTA	PCT	OR	DR	Rebs	R/G	PF	Ast	A/G	TO	Blk	Stl	Pts	P/G
2021-22	16-0	83	5.2	9	35	.257	3	14	.214	4	6	.667	3	7	10	0.6	8	12	8.0	7	7	3	25	1.6
2022-23	26-0	210	8.1	24	52	.462	5	17	.294	5	12	.417	13	30	43	1.7	36	20	8.0	30	18	6	58	2.2
2023-24	17-0	83	4.9	8	18	.444	0	3	.000	4	4	1.000	1	13	14	8.0	9	4	0.2	13	6	1	20	1.2
TOTAL	59-0	376	6.4	41	105	.390	8	34	.235	13	22	.591	17	50	67	1.1	53	36	0.6	50	31	10	103	1.7



AUBREY GRIFFIN

GR | F | 6-1 | OSSINING, N.Y. | OSSINING HS

SEASON	I/CAREER HIGHS	
	SEASON	CAREER
POINTS	25 vs. Louisville (12/16/23)	29 vs. Princeton (12/8/22)
FG MADE	9 vs. Louisville (12/16/23)	11 vs. Princeton (12/8/22)
3 FG MADE	1 (3x) last vs. Butler (12/18/23)	2 (2x) last at Seton Hall (1/17/23)
FT MADE	8 vs. Kansas (11/25/23)	11 vs. Temple (3/7/20)
REBOUNDS	13 vs. Maryland (11/16/23)	16 vs. Temple (3/7/20)
ASSISTS	4 vs. North Carolina (12/10/23)	5 at ECU (1/25/20)
BLOCKS	4 vs. Maryland (11/16/23)	4 vs. Maryland (11/16/23)
STEALS	4 (3x) last vs. Butler (12/18/23)	6 vs. NC State (11/20/22)
MINUTES	37 vs. Kansas (11/25/23)	40 (3x) last at DePaul (2/25/23)

PLAYER NOTES

SEASON NOTES

- Out for remainder of season after suffering ACL tear at Creighton (1/3)
- Rejoined the starting lineup vs. Maryland (11/16)

CAREER NOTES

- Tied Rebecca Lobo for most straight made field goals in a game (11-for-11, vs. Princeton, 12/8/22)

CAREER HONORS

- 2023 All BIG EAST Honorable Mention
- 2020 AAC All-Tournament Team

BEFORE UCONN

- No. 33 in Class of 2019 by ESPN
- No. 6 recruit at her position
- 2019 McDonald's All-American
- 2019 WBCA All-American
- 2019 Miss New York Basketball

PERSONAL

Hometown: Ossining, N.Y. **High School:** Ossining

Family: Daughter of Adrian and Audrey Griffin ... has three siblings: Vanessa, Alan and Adrian Jr. ... father played basketball at Seton Hall and in the NBA for nine seasons, and is currently head coach of the Milwaukee Bucks ... mother ran track and was an All-American at Seton Hall ... brother Alan played at Illinois and Syracuse and currently plays professionally in Canada ... AJ attended Duke and currently plays for the Atlanta Hawks.

Major: Graduated with a degree in women's studies in May 2023 ... currently pursuing minors in HDFS and urban community.

PRODUCTION

	Season	Career
Double-Digit Points	6	42
20+ Points	2	5
Double-Digit Rebounds	1	11
Double-Doubles		7

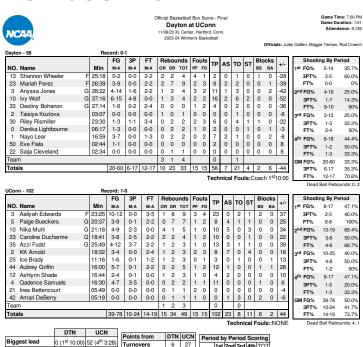
2023-24 GAME-BY-GAME

11/108 DAYTON 5-7	OPPONENT	FG	PCT.	3FG	PCT.	FT PCT.	O-D-T	PF	PTS	Α	то	BLK	STL	MIN
^11/16 #20 MARYLAND	11/08 DAYTON	5-7	.714	0-1	.000	2-2 1.000	3-2-5	1	12	1	0	1	0	15
^11/19 at Minnesota	11/12 at NC State	1-2	.500	0-1	.000	0-0 .000	1-3-4	0	2	0	2	0	2	13
^11/24 vs. #2 UCLA	^11/16 #20 MARYLAND	4-10	.400	0-1	.000	1-1 1.000	5-8-13	0	9	2	1	4	1	28
^11/25 vs. Kansas 6-11	^11/19 at Minnesota	0-2	.000	0-0	.000	1-2 .500	2-2-4	0	1	2	1	1	1	26
^12/03 at #10 Texas	^11/24 vs. #2 UCLA	4-9	.444	1-2	.500	2-4 .500	4-3-7	0	11	0	0	1	4	27
12/06 BALL STATE	^11/25 vs. Kansas	6-11	.545	0-1	.000	8-8 1.000	4-4-8	2	20	1	2	0	1	37
12/10 vs. #24 North Carolina 2-6 .333 0-0 .000 1-1 1.000 2-6-8 2 5 4 1 1 2 27 12/16 #18 LOUISVILLE 9-11 .818 1-1 1.000 6-8 .750 1-4-5 2 25 2 1 1 4 4 29 12/18 BUTLER* 5-6 .833 1-1 1.000 3-3 1.000 2-2-4 2 14 3 0 1 4 26 12/20 at TMU 2-4 .500 0-0 .000 1-2 .500 1-3-4 0 5 3 0 1 0 13 12/31 #18 MARQUETTE* 4-8 .500 0-2 .000 1-5 .200 5-4-9 1 9 1 1 1 1 1 19 01/03 at #21 Creighton* 1-2 .500 0-0 .000 4-4 1.000 2-1-3 2 6 0 0 0 0 12 01/10 PROVIDENCE* dnp 01/17 at Seton Hall* dnp 01/17 at Seton Hall* dnp 01/23 at Marquette* dnp 01/27 #15 NOTRE DAME 01/31 at Villanova* 02/04 ST. JOHN'S* 02/07 SETON HALL* 02/11 at South Carolina 02/14 at Xavier* 02/19 CREIGHTON* 02/25 at DePaul* 02/28 VILLANOVA*	^12/03 at #10 Texas	0-2	.000	0-1	.000	0-0 .000	1-5-6	1	0	1	4	1	0	20
12/16 #18 LOUISVILLE 9-11 .818 1-1 1.000 6-8 .750 1-4-5 2 25 2 1 1 4 4 29 12/18 BUTLER* 5-6 .833 1-1 1.000 3-3 1.000 2-2-4 2 14 3 0 1 4 26 12/20 at TMU 2-4 .500 0-0 .000 1-2 .500 1-3-4 0 5 3 0 1 0 13 12/31 #18 MARQUETTE* 4-8 .500 0-2 .000 1-5 .200 5-4-9 1 9 1 1 1 1 1 19 01/03 at #21 Creighton* 1-2 .500 0-0 .000 4-4 1.000 2-1-3 2 6 0 0 0 0 0 12 01/07 at Georgetown* dnp 01/10 PROVIDENCE* dnp 01/17 at Seton Hall* dnp 01/20 DEPAUL* dnp 01/23 at Marquette* dnp 01/27 #15 NOTRE DAME 01/31 at Villanova* 02/04 ST. JOHN'S* 02/07 SETON HALL* 02/11 at South Carolina 02/14 at Xavier* 02/16 GEORGETOWN* 02/25 at DePaul* 02/28 VILLANOVA*	12/06 BALL STATE	4-6	.667	0-0	.000	6-7 .857	0-4-4	0	14	0	0	0	1	16
12/18 BUTLER* 5-6 .833 1-1 1.000 3-3 1.000 2-2-4 2 14 3 0 1 4 26 12/20 at TMU 2-4 .500 0-0 .000 1-2 .500 1-3-4 0 5 3 0 1 0 13 12/31 #18 MARQUETTE* 4-8 .500 0-2 .000 1-5 .200 5-4-9 1 9 1 1 1 1 1 19 01/03 at #21 Creighton* 1-2 .500 0-0 .000 4-4 1.000 2-1-3 2 6 0 0 0 0 0 12 01/07 at Georgetown* dnp 01/10 PROVIDENCE* dnp 01/17 at Seton Hall* dnp 01/20 DEPAUL* dnp 01/23 at Marquette* dnp 01/23 at Marquette* dnp 01/23 at Marquette* dnp 01/31 at Villanova* 02/04 ST. JOHN'S* 02/07 SETON HALL* 02/11 at South Carolina 02/14 at Xavier* 02/16 GEORGETOWN* 02/19 CREIGHTON* 02/25 at DePaul* 02/28 VILLANOVA*	12/10 vs. #24 North Carolina	2-6	.333	0-0	.000	1-1 1.000	2-6-8	2	5	4	1	1	2	27
12/20 at TMU	12/16 #18 LOUISVILLE	9-11	.818	1-1	1.000	6-8 .750	1-4-5	2	25	2	1	1	4	29
12/31 #18 MARQUETTE*	12/18 BUTLER*	5-6	.833	1-1	1.000	3-3 1.000	2-2-4	2	14	3	0	1	4	26
01/03 at #21 Creighton* 1-2 .500 0-0 .000 4-4 1.000 2-1-3 2 6 0 0 0 0 12 01/07 at Georgetown* dnp 01/10 PROVIDENCE* dnp 01/13 at St. John's* dnp 01/17 at Seton Hall* dnp 01/20 DEPAUL* dnp 01/23 at Marquette* dnp 01/27 #15 NOTRE DAME 01/31 at Villanova* 02/04 ST. JOHN'S* 02/11 at South Carolina 02/14 at Xavier* 02/19 CREIGHTON* 02/28 VILLANOVA*	12/20 at TMU	2-4	.500	0-0	.000	1-2 .500	1-3-4	0	5	3	0	1	0	13
01/107 at Georgetown* dnp 01/10 PROVIDENCE* dnp 01/13 at St. John's* dnp 01/17 at Seton Hall* dnp 01/20 DEPAUL* dnp 01/23 at Marquette* dnp 01/27 #15 NOTRE DAME 01/31 at Villanova* 02/04 ST. JOHN'S* 02/07 SETON HALL* 02/11 at South Carolina 02/14 at Xavier* 02/19 CREIGHTON* 02/28 VILLANOVA*	12/31 #18 MARQUETTE*	4-8	.500	0-2	.000	1-5 .200	5-4-9	1	9	1	1	1	1	19
01/10 PROVIDENCE* dnp 01/13 at St. John's* dnp 01/17 at Seton Hall* dnp 01/20 DEPAUL* dnp 01/23 at Marquette* dnp 01/27 #15 NOTRE DAME 01/31 at Villanova* 02/04 ST. JOHN'S* 02/07 SETON HALL* 02/11 at South Carolina 02/14 at Xavier* 02/16 GEORGETOWN* 02/19 CREIGHTON* 02/28 VILLANOVA*	01/03 at #21 Creighton*	1-2	.500	0-0	.000	4-4 1.000	2-1-3	2	6	0	0	0	0	12
01/13 at St. John's* dnp 01/17 at Seton Hall* dnp 01/20 DEPAUL* dnp 01/23 at Marquette* dnp 01/27 #15 NOTRE DAME 01/31 at Villanova* 02/04 ST. JOHN'S* 02/07 SETON HALL* 02/11 at South Carolina 02/14 at Xavier* 02/16 GEORGETOWN* 02/19 CREIGHTON* 02/28 VILLANOVA*	01/07 at Georgetown*		dnp											
01/17 at Seton Hall* dnp 01/20 DEPAUL* dnp 01/23 at Marquette* dnp 01/27 #15 NOTRE DAME 01/31 at Villanova* 02/04 ST. JOHN'S* 02/07 SETON HALL* 02/11 at South Carolina 02/14 at Xavier* 02/16 GEORGETOWN* 02/19 CREIGHTON* 02/25 at DePaul* 02/28 VILLANOVA*	01/10 PROVIDENCE*		dnp											
01/20 DEPAUL* dnp 01/23 at Marquette* dnp 01/27 #15 NOTRE DAME 01/31 at Villanova* 02/04 ST. JOHN'S* 02/07 SETON HALL* 02/11 at South Carolina 02/14 at Xavier* 02/16 GEORGETOWN* 02/19 CREIGHTON* 02/25 at DePaul* 02/28 VILLANOVA*	01/13 at St. John's*		dnp											
01/23 at Marquette* dnp 01/27 #15 NOTRE DAME 01/31 at Villanova* 02/04 ST. JOHN'S* 02/07 SETON HALL* 02/11 at South Carolina 02/14 at Xavier* 02/16 GEORGETOWN* 02/19 CREIGHTON* 02/25 at DePaul* 02/28 VILLANOVA*	01/17 at Seton Hall*		dnp											
01/27 #15 NOTRE DAME 01/31 at Villanova* 02/04 ST. JOHN'S* 02/07 SETON HALL* 02/11 at South Carolina 02/14 at Xavier* 02/16 GEORGETOWN* 02/19 CREIGHTON* 02/25 at DePaul* 02/28 VILLANOVA*	01/20 DEPAUL*		dnp											
01/31 at Villanova* 02/04 ST. JOHN'S* 02/07 SETON HALL* 02/11 at South Carolina 02/14 at Xavier* 02/16 GEORGETOWN* 02/19 CREIGHTON* 02/25 at DePaul* 02/28 VILLANOVA*	01/23 at Marquette*		dnp											
02/04 ST. JOHN'S* 02/07 SETON HALL* 02/11 at South Carolina 02/14 at Xavier* 02/16 GEORGETOWN* 02/19 CREIGHTON* 02/25 at DePaul* 02/28 VILLANOVA*	01/27 #15 NOTRE DAME													
02/07 SETON HALL* 02/11 at South Carolina 02/14 at Xavier* 02/16 GEORGETOWN* 02/19 CREIGHTON* 02/25 at DePaul* 02/28 VILLANOVA*	01/31 at Villanova*													
02/11 at South Carolina 02/14 at Xavier* 02/16 GEORGETOWN* 02/19 CREIGHTON* 02/25 at DePaul* 02/28 VILLANOVA*	02/04 ST. JOHN'S*													
02/14 at Xavier* 02/16 GEORGETOWN* 02/19 CREIGHTON* 02/25 at DePaul* 02/28 VILLANOVA*	02/07 SETON HALL*													
02/16 GEORGETOWN* 02/19 CREIGHTON* 02/25 at DePaul* 02/28 VILLANOVA*	02/11 at South Carolina													
02/19 CREIGHTON* 02/25 at DePaul* 02/28 VILLANOVA*	02/14 at Xavier*													
02/25 at DePaul* 02/28 VILLANOVA*	02/16 GEORGETOWN*													
02/28 VILLANOVA*	02/19 CREIGHTON*													
	02/25 at DePaul*													
03/02 at Providence*	02/28 VILLANOVA*													
	03/02 at Providence*													

- ^ starter
- * BIG EAST game
- # AP ranking

N CAR	EER:	STAT	S																				
GP-GS	Mins	M/G	FG	FGA	PCT	3FG	3FGA	PCT	FT	FTA	PCT	OR	DR	Rebs	R/G	PF	Ast	A/G	TO	Blk	Stl	Pts	P/G
32-0	536	16.7	74	144	.514	1	10	.100	56	93	.602	72	100	172	5.4	33	33	1.0	36	18	48	205	6.4
29-5	486	16.7	69	132	.523	3	20	.150	40	55	.727	55	83	138	4.8	32	24	0.8	23	23	34	181	6.2
reds	shirt sea	son																					
35-30	1066	30.4	146	273	.535	16	55	.291	89	113	.788	85	147	232	6.6	69	44	1.3	64	13	50	397	11.3
14-5	307	21.9	47	86	.547	3	11	.273	3	47	.766	33	51	84	6.0	13	20	1.2	13	13	21	133	9.5
110-40	2394	21.8	336	635	.529	23	96	.240	221	308	.718	245	381	626	5.7	147	121	1.1	136	67	153	916	8.3
	GP-GS 32-0 29-5 reds 35-30 14-5	GP-GS Mins 32-0 536 29-5 486 redshirt sea 35-30 1066 14-5 307	GP-GS Mins M/G 32-0 536 16.7 29-5 486 16.7 redshirt season 35-30 1066 30.4 14-5 307 21.9	32-0 536 16.7 74 29-5 486 16.7 69 redshirt season 35-30 1066 30.4 146 14-5 307 21.9 47	GP-GS Mins M/G FG FGA 32-0 536 16.7 74 144 29-5 486 16.7 69 132 read-interaction 35-30 1066 30.4 146 273 14-5 307 21.9 47 86	GP-GS Mins M/G FG FGA PCT 32-0 536 16.7 74 144 .514 29-5 486 16.7 69 132 .523	GP-GS Mins M/G FG FGA PCT 3FG 32-0 536 16.7 74 144 .514 1 29-5 486 16.7 69 132 .523 3 redshirt season 35-30 1066 30.4 146 273 .535 16 14-5 307 21.9 47 86 .547 3	GP-GS Mins M/G FG FGA PCT 3FG 3FGA 32-0 536 16.7 74 144 .514 1 10 29-5 486 16.7 69 132 .523 3 20 result 35-30 1066 30.4 146 273 .535 16 55 14-5 307 21.9 47 86 .547 3 11	GP-GS Mins M/G FG FGA PCT 3FG 3FGA PCT 32-0 536 16.7 74 144 .514 1 10 .100 29-5 486 16.7 69 132 .523 3 20 .150 result in section of the section o	GP-GS Mins M/G FG FGA PCT 3FG 3FGA PCT FT 32-0 536 16.7 74 144 .514 1 10 .100 56 29-5 486 16.7 69 132 .523 3 20 .150 40 redshirts season 35-30 1066 30.4 146 273 .535 16 55 .291 89 14-5 307 21.9 47 86 .547 3 11 .273 3	GP-GS Mins M/G FG FGA PCT 3FG 3FGA PCT FT FTA 32-0 536 16.7 74 144 .514 1 10 .100 56 93 29-5 486 16.7 69 132 .523 3 20 .150 40 55 35-30 1066 30.4 146 273 .535 16 55 .291 89 113 14-5 307 21.9 47 86 .547 3 11 .273 3 47	GP-GS Mins M/G FG FGA PCT 3FG 3FGA PCT FT FTA PCT 32-0 536 16.7 74 144 .514 1 10 .100 56 93 .602 29-5 486 16.7 69 132 .523 3 20 .150 40 55 .727 result 35-30 1066 30.4 146 273 .535 16 55 .291 89 113 .786 14-5 307 21.9 47 86 .547 3 11 .273 3 47 .766	GP-GS Mins M/G FG FGA PCT 3FG PCT FT FT PCT OR 32-0 536 16.7 74 144 .514 1 10 .100 56 93 .602 72 29-5 486 16.7 69 132 .523 3 20 .150 40 55 .727 55 35-30 1066 30.4 146 273 .535 16 55 .291 89 113 .788 85 14-5 307 21.9 47 86 .547 3 11 .273 3 47 .766 33	GP-GS Mins M/G FG FGA PCT 3FG PCT FT FT PCT OR DR 32-0 536 16.7 74 144 .514 1 10 .100 56 93 .602 72 100 29-5 486 16.7 69 132 .523 3 20 .150 40 55 .727 55 83 35-30 1066 30.4 146 273 .535 16 55 .291 89 113 .788 85 147 14-5 307 21.9 47 86 .547 3 11 .273 3 47 .766 33 51	GP-GS Mins M/G FG FGA PCT 3FG 3FGA PCT FT FTA PCT OR DR Rebs 32-0 536 16.7 74 144 .514 1 10 .100 56 93 .602 72 100 172 29-5 486 16.7 69 132 .523 3 20 .150 40 55 .727 55 83 138 35-30 1066 30.4 146 273 .535 16 55 .291 89 113 .788 85 147 232 14-5 307 21.9 47 86 .547 3 11 .273 3 47 .766 33 51 84	GP-GS Mins M/G FG FGA PCT 3FG 3FGA PCT FT FTA PCT OR DR Rebs R/G 32-0 536 16.7 74 144 .514 1 10 .100 56 93 .602 72 100 172 5.4 29-5 486 16.7 69 132 .523 3 20 .150 40 55 .727 55 83 138 4.8 35-30 1066 30.4 146 273 .535 16 55 .291 89 113 .788 85 147 232 6.6 14-5 307 21.9 47 86 .547 3 11 .273 3 47 .766 33 51 84 6.0	GP-GS Mins M/G FG FGA PCT 3FGA PCT FT FTA PCT OR DR Rebs R/G PF 32-0 536 16.7 74 144 .514 1 10 .100 56 93 .602 72 100 172 5.4 33 29-5 486 16.7 69 132 .523 3 20 .150 40 55 .727 55 83 138 4.8 32 35-30 1066 30.4 146 273 .535 16 55 .291 89 113 .788 85 147 232 6.6 69 14-5 307 21.9 47 86 .547 3 11 .273 3 47 .766 33 51 84 6.0 13	GP-GS Mins M/G FG FGA PCT 3FGA PCT FT FTA PCT OR DR Rebs R/G PF Ast 32-0 536 16.7 74 144 .514 1 10 .100 56 93 .602 72 100 172 5.4 33 33 29-5 486 16.7 69 132 .523 3 20 .150 40 55 .727 55 83 138 4.8 32 24 18-5 1066 30.4 146 273 .535 16 55 .291 89 113 .788 85 147 232 6.6 69 44 14-5 307 21.9 47 86 .547 3 11 .273 3 47 .766 33 51 84 6.0 13 20	GP-GS Mins M/G FG FGA PCT 3FGA PCT FT FTA PCT OR DR Rebs R/G PF Ast A/G 32-0 536 16.7 74 144 .514 1 10 .100 56 93 .602 72 100 172 5.4 33 33 1.0 29-5 486 16.7 69 132 .523 3 20 .150 40 55 .727 55 83 138 4.8 32 24 0.8 result 1066 30.4 146 273 .535 16 55 .291 89 113 .788 85 147 232 6.6 69 44 1.3 14-5 307 21.9 47 86 .547 3 11 .273 3 47 .766 33 51 84 6.0 13 20 <	GP-GS Mins M/G FG FGA PCT 3FG 3FGA PCT FT FTA PCT OR DR Rebs R/G PF Ast A/G TO 32-0 536 16.7 74 144 .514 1 10 .100 .56 93 .602 72 100 .172 .54 33 33 1.0 .36 29-5 486 16.7 69 132 .523 3 20 .150 40 .55 .727 .55 83 138 4.8 32 .24 .0.8 .23 35-30 1066 30.4 146 273 .535 16 .55 .291 89 113 .788 85 147 .232 6.6 69 44 1.3 .64 14-5 307 21.9 47 86 .547 3 11 .273 3 47 .766	GP-GS Mins M/G FG FGA PCT 3FG 9CT FT FTA PCT OR DR Rebs R/G PF Ast A/G TO Blk 32-0 536 16.7 74 144 .514 1 10 .100 .56 93 .602 72 100 172 5.4 33 33 1.0 36 18 29-5 486 16.7 69 132 .523 3 20 .150 40 55 .727 55 83 138 4.8 32 24 0.8 23 23 23 35-30 1066 30.4 146 273 .535 16 55 .291 89 113 .788 85 147 232 6.6 69 44 1.3 64 13 14-5 307 21.9 47 86 .547 3 11 .273 <td< td=""><td>GP-GS Mins M/G FG FGA PCT 3FGA PCT FT FTA PCT OR DR Rebs R/G PF Ast A/G TO Blk St 32-0 536 16.7 74 144 .514 1 10 .100 56 93 .602 72 100 172 5.4 33 33 1.0 36 18 48 29-5 486 16.7 69 132 .523 3 20 .150 40 55 .727 55 83 138 4.8 22 24 0.8 23 23 34 </td><td>GP-GS Mins M/G FG FGA PCT 3FGA PCT FT FTA PCT OR DR Rebs R/G PF Ast A/G TO Blk Stl Pts 32-0 536 16.7 74 144 .514 1 10 .100 56 93 .602 72 100 172 5.4 33 33 1.0 36 18 48 205 29-5 486 16.7 69 132 .523 3 20 .150 40 55 .727 55 83 138 4.8 23 24 0.8 23 23 34 181 18-3-30 1066 30.4 146 273 .535 16 55 .291 89 113 .788 85 147 232 6.6 69 44 1.3 64 13 50 39 14-5 307 <t< td=""></t<></td></td<>	GP-GS Mins M/G FG FGA PCT 3FGA PCT FT FTA PCT OR DR Rebs R/G PF Ast A/G TO Blk St 32-0 536 16.7 74 144 .514 1 10 .100 56 93 .602 72 100 172 5.4 33 33 1.0 36 18 48 29-5 486 16.7 69 132 .523 3 20 .150 40 55 .727 55 83 138 4.8 22 24 0.8 23 23 34	GP-GS Mins M/G FG FGA PCT 3FGA PCT FT FTA PCT OR DR Rebs R/G PF Ast A/G TO Blk Stl Pts 32-0 536 16.7 74 144 .514 1 10 .100 56 93 .602 72 100 172 5.4 33 33 1.0 36 18 48 205 29-5 486 16.7 69 132 .523 3 20 .150 40 55 .727 55 83 138 4.8 23 24 0.8 23 23 34 181 18-3-30 1066 30.4 146 273 .535 16 55 .291 89 113 .788 85 147 232 6.6 69 44 1.3 64 13 50 39 14-5 307 <t< td=""></t<>

2023-24 UCONN WOMEN'S BASKETBALL BOX SCORES



Game 1: #2 UConn 102, Dayton 58

Maryland at UConn

OR DR TOT

6 7 2

0 1 0

15-58 6-23 12-17 16 20 36 21 14 48 9 27 4 1

20 44 16 22 2 14

17 38

Paint

FG M-A

2-6

1-6 4-13 1-7 4-17 1-3 1-2 1-3 0-0

0-0 7-10 0-0 3-4 1-2 1-1 0-0 0-0

1-3 2-6 0-1 0-0 0-2 0-0

3

0

26:36 34:10 19:06 33:50

20:49

15:03

11:55

Fast Breaks

Best Scoring Run 8(4th 0:50) 9(3rd 5:36)

Lead Changes Times Tied

Time with Lead

NO. Name

5 Brinae Alexand

13 Faith Masonius

Bri McDanie

34 Emily Fisher

Riley Nelson Emma Chardor

Shyanne Sellers
 Lavender Briggs
 Jakia Brown-Turner
 Allie Kubek

1st 2nd 3rd 4th TOT

13 18 9 18 58

3PT% 3-10 30.09

3PT% FT% 1-5 5-5 20.09

FG%

3PT% FT%

FG% 4-9

2-14 1-3 4-8 14.3% 33.3% 50%

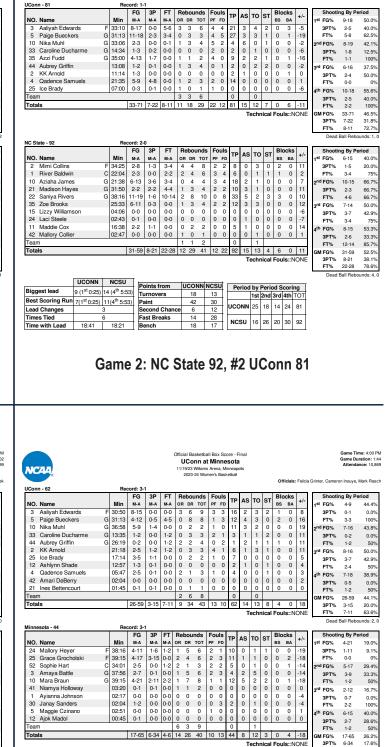
1-5 3-4 20.09 759

1009

44.49

-16 -24 -14 -22 -22 -19 -15 -12

UCN 26 33 25 18 102



UConn at NC State

NC44

																			F1%	12-17	70.6%
																			Dea	d Ball Reb	ounds: 5, 0
UCon	n - 80		Re	cord: 2-	1																
				FG	3P	FT	Re	bou	nds	Fo	uls	тр	40	то	ст	Blo	cks	+/-	Shoo	ting By P	eriod
NO.	Name		Min	M-A	M-A	M-A	OR	DR	TOT	PF	FD	11-	AS	10	31	BS	BA	+/-	1st FG%	6-16	37.5%
3	Aaliyah Edwards	F	34:40	5-8	0-0	2-2	0	4	4	1	3	12	2	6	3	1	0	23	3PT9	6 1-4	25.0%
5	Paige Bueckers	G	29:25	10-15	2-3	2-3	1	4	5	3	8	24	1	2	6	2	0	28	FT%	1-2	50%
10	Nika Muhl	G	25:43	2-4	1-3	0-0	0	2	2	4	3	5	5	1	0	0	0	18	2nd FG%	10-15	66.7%
33	Caroline Ducharme	G	12:05	0-3	0-1	1-2	0	1	1	1	1	1	1	2	0	1	0	-2	3PT9	6 1-4	25.0%
44	Aubrey Griffin	G	27:40	4-10	0-1	1-1	5	8	13	0	1	9	2	1	1	4	1	22	FT%	7-8	87.5%
2	KK Arnold		27:07	5-6	1-2	1-1	0	2	2	2	1	12	5	1	5	0	0	27	3rd FG%	7-16	43.8%
4	Qadence Samuels		09:43	0-4	0-3	2-2	0	1	1	0	1	2	1	1	0	1	0	-5	3PT9	6 1-5	20.0%
25	Ice Brady		13:48	2-4	1-2	0-0	1	2	3	1	1	5	1	1	0	0	0	18	FT%	0-0	0%
12	Ashlynn Shade		15:40	4-7	1-4	1-1	1	1	2	1	2	10	0	0	1	0	0	27	4th FG%	9-14	64.3%
42	Amari DeBerry		02:22	0-0	0-0	0-0	0	0	0	1	0	0	0	0	0	0	0	2	3PT		50.0%
21	Ines Bettencourt		01:48	0-0	0-0	0-0	0	0	0	0	0	0	0	0	0	0	0	2	FT%	2-2	100%
Tear	n				•		1	1	2			0		2					GM FG%		52.5%
Tota	ls			32-61	6-19	10-12	9	26	35	14	21	80	18	17	16	9	1	32	3PT ⁹		31.6%
													Te	chn	ical	Foul	s::N	ONE	FT%	10-12	83.3%
																			Dea	d Ball Reb	_

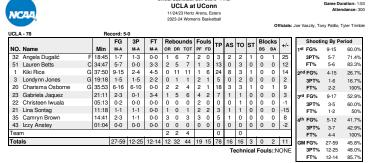
	UMD	UCN	Points from	LIMP	UCN					_	
Biggest lead	c (ond c.c.)	35 (4 th 0:48)		-		Perio	od b	y Pe	riod	Scc	oring
Diggest lead	5 (2 5.51)	35 (4" 0.46)	Turnovers	9	29		1st	2nd	3rd	4th	TOT
Best Scoring Run	6(2 nd 9:50)	12(2 nd 2:43)	Paint	18	46				-		
Lead Changes		2	Second Chance	13	11	UMD	11	16	9	12	48
Times Tied		3	Fast Breaks	7	10	UCN	14	28	15	00	80
Time with Lead	03:51	35:08	Bench	8	29	OCN	14	20	15	23	00

Game 3: #8 UConn 80, #20 Maryland 48

													T%	4-6	66.7% ounds: 2. 0
	UCon	Minn	Points from	UCon	Minn	Perio	d h	, Do	hoi	Sco	rina		Deau i	Jan Heuc	ulius. 2, 0
Biggest lead	22 (4 th 8:19)	2 (1st 7:43)	Turnovers	12	5	1 6110					TOT				
Best Scoring Run	14(3 rd 2:02)	6(2 nd 7:25)	Paint	32	14					-					
Lead Changes	5	,	Second Chance	10	8	UCon	11	15	21	15	62				
Times Tied	4		Fast Breaks	13	3	Minn	9	14	6	15	44				
Time with Lead	31:08	05:27	Bench	19	2	wiinn	9	14	ь	15	44				
							_								

Game 4: #8 UConn 62, Minnesota 44

2023-24 UCONN WOMEN'S BASKETBALL BOX SCORES



JCon	n - 67		Re	cord: 3-	2																
				FG	3P	FT	Re	bou	nds	Fo	uls	f	AS	Τ0	СТ	Blo	cks	+/-	Shooti	ng By P	eriod
NO.	Name		Min	M-A	M-A	M-A	OR	DR	TOT	PF	FD	IP	AS	10	31	BS	BA	+/-	1 st FG%	4-17	23.5%
3	Aaliyah Edwards	F	34:20	2-12	0-1	1-2	1	4	5	5	5	5	0	2	2	0	0	-5	3PT%	2-6	33.3%
2	KK Arnold	G	27:13	4-8	1-1	2-2	0	2	2	2	3	11	1	0	0	0	0	-13	FT%	2-4	50%
5	Paige Bueckers	G	31:39	9-23	5-11	8-9	0	3	3	2	4	31	3	1	0	0	0	-16	2 nd FG%	8-17	47.1%
10	Nika Muhl	G	32:29	2-5	1-3	1-2	2	4	6	2	3	6	3	2	0	0	0	-11	3PT%	2-6	33.3%
44	Aubrey Griffin	G	26:40	4-9	1-2	2-4	4	3	7	0	3	11	0	0	4	1	0	1	FT%	4-4	100%
25	Ice Brady		21:55	0-5	0-1	0-0	3	1	4	3	1	0	1	1	0	1	0	-14	3rd FG%	1-15	6.7%
12	Ashlynn Shade		12:54	1-2	1-2	0-0	0	1	1	0	0	3	0	0	0	0	0	-4	3PT%	0-2	0.0%
4	Qadence Samuels		03:36	0-2	0-2	0-0	0	0	0	0	0	0	1	0	0	0	0	-4	FT%	6-8	75%
42	Amari DeBerry		09:15	0-0	0-0	0-0	0	0	0	1	0	0	0	2	0	0	0	11	4th FG%	9-17	52.9%
Tear	n						5	3	8			0		1					3PT%	5-9	55.6%
Tota	ls			22-66	9-23	14-19	15	21	36	15	19	67	9	9	6	2	0	-11	FT%	2-3	66.7%
													Te	echn	ical	Fou	ls::N	ONE	GM FG%	22-66	33.3%
																			3PT%	9-23	39.1%
																			FT%	14-19	73.7%

	UCLA	UConn	Points from	IICI A	UConn						•
Biggest lead	23 (3 rd 1:50)	0 (1 st 10:00)	Turnovers	10	17	Period					TOT
Best Scoring Run	13(3 rd 2:34)	13(2 nd 0:51)		24	20			ĺ		Ė	
Lead Changes	()	Second Chance	14	12	UCLA	28	11	22	17	78
Times Tied	()	Fast Breaks	10	10	UConn	10	00		or.	67
Time with Lead	37:39	00:00	Bench	15	3	UCONN	12	22	ď	25	0/

Game 5: #2 UCLA 78, #6 UConn 67



Kansas at UConn

NO.	Name	Min	M-A	M-A	M-A	OR	DR	TOT	PF	FD		-	-	_	BS	BA		1 st F	G%	8-17	47.1%
3	Aaliyah Edwards F	18:48	4-7	0-0	1-2	2	5	7	2	4	9	2	3	1	0	0	2	31	PT%	0-1	0.0%
5	Paige Bueckers G	25:09	8-15	2-2	4-5	0	4	4	3	3	22	1	1	2	0	0	3	F	T%	1-3	33.3%
10	Nika Muhl G	36:45	2-3	0-1	2-3	3	4	7	3	3	6	6	3	0	0	0	10	2 nd F	G%	4-13	30.8%
12	Ashlynn Shade G	21:43	2-7	0-4	0-0	0	4	4	0	0	4	1	3	0	0	0	0	31	PT%	0-2	0.0%
44	Aubrey Griffin G	36:40	6-11	0-1	8-8	4	4	8	2	6	20	1	2	1	0	1	9	F	T%	0-0	0%
2	KK Arnold	31:25	2-5	0-0	0-1	1	3	4	3	1	4	2	3	2	0	1	10	3rd F	G%	10-17	58.8%
25	Ice Brady	16:34	1-6	0-1	1-2	0	1	1	3	1	3	1	0	0	0	0	3	31	PT%	2-4	50.0%
4	Qadence Samuels	08:40	1-3	1-2	0-0	1	0	1	3	0	3	0	1	0	0	0	-2	F	T%	4-5	80%
	Amari DeBerry	04:17	0-0	0-0	0-0	0	0	0	2	0	0	0	0	0	1	0	5	4th F	G%	4-10	40.0%
Tear	n					2	2	4			0		1					3	PT%	1-4	25.0%
Tota	ls		26-57	3-11	16-21	13	27	40	21	18	71	14	17	6	1	2	8	F	T%	11-13	84.6%
												Te	echn	ical	Foul	s::N	ONE	GM F	G%	26-57	45.6%
																		3	PT%	3-11	27.3%
																		F	T%	16-21	76.2%
																			Dead B	Ball Rebo	unds:3,0

	KAN	UCONN	D								
Biggest lead	0 (48] 0 00)	13 (4 th 7:02)			UCONN	Perio	d by	Peri	od S	cor	ing
	- (/	- (- ,	Turnovers	14	12		1st	2nd	3rd	4th	TOT
Best Scoring Run	6(3 rd 6:41)	6(1st 1:22)	Paint	32	26	1/ 4 4 1				-	-00
Lead Changes		1	Second Chance	7	7	KAN	9	11	23	20	63
Times Tied		2	Fast Breaks	5	9	UCONN		8	26	00	71
Time with Lead	01:47	36:51	Bench	0	10	UCUNI	17	٥	20	20	71

Game 6: #6 UConn 71, Kansas 63



exas	s - 80		He	cord: 9-	0																	
				FG	3P	FT	Re	bou	ınds	Fo	ouls		AS		~=	Blo	cks	+/-		Shootin	ng By Pe	riod
NO.	Name		Min	M-A	M-A	M-A	OR	DR	TOT	PF	FD	IP	AS	10	31	BS	BA	+/-	1 st	FG%	10-19	52.6%
14	Amina Muhammad	F	33:34	6-8	0-0	3-4	6	2	8	3	5	15	0	1	2	0	0	6	.	зрт%	3-6	50.0%
35	Madison Booker	F	40:00	9-21	1-4	1-3	0	3	3	2	3	20	4	3	2	1	0	12	. I	FT%	0-0	0%
44	Taylor Jones	F	19:04	1-3	0-0	0-0	1	4	5	4	1	2	0	0	0	1	0	10	2 nd	FG%	7-18	38.9%
2	Shaylee Gonzales	G	31:15	3-9	2-5	2-2	0	1	1	0	2	10	0	0	1	0	0	11		3PT%	1-4	25.0%
3	Rori Harmon	G	39:27	9-17	2-5	7-8	1	4	5	1	7	27	13	2	1	0	0	12	.	FT%	3-5	60%
10	Shay Holle		09:18	0-1	0-1	0-0	1	1	2	1	0	0	1	0	0	0	0	1	3 rd	FG%	8-18	44.4%
20	Khadija Faye		10:29	2-4	0-0	0-0	1	0	1	4	1	4	0	1	0	0	0	-4	, ľ	3PT%	1-4	25.0%
23	Aaliyah Moore		12:09	1-4	0-0	0-0	1	0	1	2	0	2	0	2	0	0	1	4	. I	FT%	2-2	100%
32	Ndjakalenga Mwenenta	nda	04:44	0-1	0-0	0-0	1	0	1	1	1	0	0	0	0	0	1	8	4th	FG%	6-13	46.2%
Tear	n						4	1	5			0		0						зрт%	0-1	0.0%
Tota	ls			31-68	5-15	13-17	16	16	32	18	20	80	18	9	6	2	2	12		FT%	8-10	80%
													Te	chn	ical	Foul	s::N	ONE	GM	FG%	31-68	45.6%
																				3PT%	5-15	33.3%
																				FT%	13-17	76.5%
																				Dead I	Ball Rebo	unds: 1.

	UCONN	TEXAS	D		TEVAG						
Biggest lead	et	(-rd)		UCONN	_	Period	l by	Peri	od S	cori	ing
	- (/	18 (3 rd 8:50)	Turnovers	8	36		1st	2nd	3rd	4th	TOT
Best Scoring Run	7(3 rd 2:44)	8(1st 8:35)	Paint	28	26		4-	40	40	05	
Lead Changes		0	Second Chance	2	15	UCONN	15	12	16	25	68
Times Tied		0	Fast Breaks	9	11	TEXAS	22	10	10	20	90
Time with Lead	00:00	39:39	Bench	20	6	IEAAS	23	10	19	20	00

Game 7: #10 Texas 80, #11 UConn 68

all S	St 63		Re	cord: 6-	2																
				FG	3P	FT	Re	bou	nds	Fo	uls	TP	۸.	то	ст	Blo	cks	+/-	Shooti	ing By Pe	eriod
NO.	Name		Min	M-A	M-A	M-A	OR	DR	TOT	PF	FD	11	AS	10	31	BS	BA	+/-	1 st FG%	8-18	44.49
20	Alex Richard	F	17:29	3-7	0-0	0-0	1	2	3	4	3	6	3	2	2	0	0	-17	3PT%	4-6	66.79
12	Nyla Hampton	G	35:04	2-5	1-2	4-4	0	1	1	2	4	9	2	2	5	0	1	-21	FT%	1-2	509
0	Ally Becki		33:46	2-10	1-5	0-0	0	2	2	3	0	5	2	8	1	0	1	-17	2 nd FG%	4-15	26.79
14	Marie Kiefer		20:51	3-8	1-4	1-2	0	3	3	4	2	8	1	0	2	0	1	-15	3PT%	1-6	16.7
24	Madelyn Bischoff		09:21	4-8	4-5	0-0	0	0	0	1	0	12	0	0	0	0	0	-16	FT%	0-0	0'
42	Annie Rauch		15:02	0-2	0-0	4-6	0	0	0	2	3	4	1	1	1	0	0	-12	3rd FG%	5-13	38.5
1	Hana Muhl		27:19	4-6	0-1	1-2	0	1	1	1	2	9	2	1	0	0	0	-21	3PT%	3-8	37.5
22	Estel Puiggros		15:21	2-5	1-4	0-0	0	1	1	2	1	5	2	1	1	0	0	-13	FT%	2-2	100
10	Ana Barreto		17:15	1-4	1-3	0-0	0	2	2	1	1	3	0	2	0	0	0	-5	₄th FG%	4-10	40.0
4	Sydney Shafer		05:14	0-0	0-0	0-0	0	0	0	0	0	0	0	0	0	0	0	-4	3PT%	1-5	20.0
3	Sydney Bolden		01:06	0-0	0-0	0-0	0	1	1	0	0	0	0	0	1	0	0	2	FT%	9-12	75
15	Ashlynn Brooke		01:06	0-1	0-1	0-0	0	0	0	0	0	0	0	0	0	0	0	2	GM FG%	21-56	37.5
30	Hailey Smith		01:06	0-0	0-0	2-2	0	0	0	0	1	2	0	0	0	0	0	2	3PT%	9-25	36.0
Геаг	n						2	5	7			0		2					FT%	12-16	75.0
Γota	ls			21-56	9-25	12-16	3	18	21	20	17	63	13	19	13	0	3	-27	Dead	Ball Rebo	unde: 3

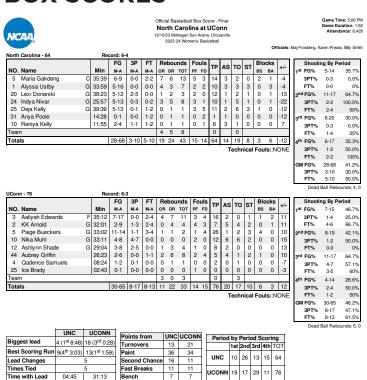
Official Basketball Box Score - Ball St. at UConn

UConn - 90		Re	cord: 5-	3																
			FG	3P	FT	Re	ebou	ınds	Fo	uls	TD	40	то	СТ	Blo	cks	+/-	Shooti	ng By Pe	eriod
NO. Name		Min	M-A	M-A	M-A	OR	DR	TOT	PF	FD	IP	AS	10	31	BS	BA	+/-	1 st FG%	13-17	76.5%
3 Aaliyah Edwards	F	27:53	8-11	0-0	2-4	3	9	12	2	6	18	3	3	3	2	0	11	3PT%	4-6	66.7%
2 KK Arnold	G	34:45	2-2	0-0	3-5	1	0	-1	1	5	7	4	4	1	0	0	22	FT%	7-8	87.5%
5 Paige Bueckers	G	20:43	5-7	2-3	3-4	0	4	4	2	2	15	3	1	3	1	0	15	2 nd FG%	5-12	41.7%
10 Nika Muhl	G	30:31	1-3	0-2	2-2	0	3	3	2	3	4	2	3	3	0	0	12	3PT%	0-5	0.0%
12 Ashlynn Shade	G	32:46	7-14	3-9	0-0	0	0	0	2	0	17	1	1	1	0	0	18	FT%	5-6	83.3%
4 Qadence Samuels		19:02	4-8	3-6	0-0	0	4	4	4	0	11	0	5	1	0	0	15	3rd FG%	6-12	50.0%
44 Aubrey Griffin		15:55	4-6	0-0	6-7	0	4	4	0	4	14	0	0	1	0	0	22	3PT%	2-5	40.0%
25 Ice Brady		14:42	2-4	0-1	0-0	1	3	4	3	0	4	4	0	1	0	0	17	FT%	2-4	50%
21 Ines Bettencourt		02:38	0-1	0-0	0-0	0	0	0	1	0	0	0	0	0	0	0	5	4th FG%	9-15	60.0%
42 Amari DeBerry		01:06	0-0	0-0	0-0	0	1	1	0	0	0	0	0	0	0	0	-2	3PT%	2-5	40.0%
Team						1	4	5			0		0		•			FT%	2-4	50%
Totals			33-56	8-21	16-22	6	32	38	17	20	90	17	17	14	3	0	27	GM FG%	33-56	58.9%
				•								Te	echn	ical	Foul	s::N	ONE	3PT%	8-21	38.1%
																		FT%	16-22	72.7%
																		Dead	Ball Rebo	ounds: 5, 1

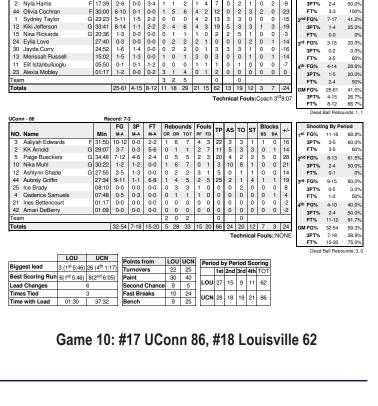
	D30	UCN	Points from	DCII	UCN	_		_	-	_	_
Biggest lead	et	th	Points from	5	UCN	Perio	od b	y Pe	riod	Sco	oring
biggest lead	2 (158:36)	29 (4" 1:14)	Turnovers	11	27		1st	2nd	3rd	4th	TOT
Best Scoring Run	6(3 rd 5:26)	13(3 rd 8:55)	Paint	14	38						
Lead Changes		2	Second Chance	5	7	BSU	21	9	15	18	63
Times Tied			Fast Breaks	6	18	UCN	07	15	16	00	90
Time with Lead	00:14	38:49	Bench	23	29	UCN	3/	15	10	22	90

Game 8: #17 UConn 90, Ball State 63

2023-24 UCONN WOMEN'S BASKETBALL BOX SCORES



Game 9: #17 UConn 76, #24 North Carolina 64



Official Basketball Box Score - - - Louisville at UConn

Content Hartford, Content H

73.3%

100%

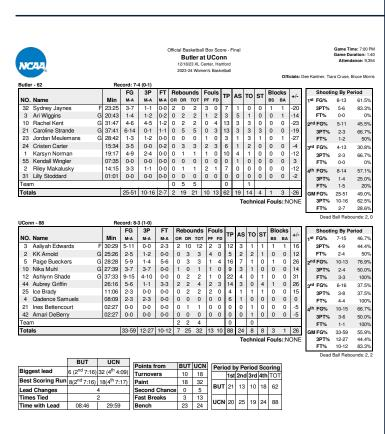
3PT% FT% 2-4 3-3 50.0%

NC44

NO. Name

2 Nyla Harris 44 Olivia Cochran

30:00



					Ga	n vs 1	tals Fi	Score Metropolical Statist	ics		e						6	
uc	onn 111						Rec	ord: 9-3,	1-0									
No.	Player			s	Pts	FG	3FG	FT	OR	DR	TR	PF	Α	TO	Blk	Sti	Min	+/
02	ARNOLD	, KK		*	21	10-12	1-2	0-1	1	1	2	1	3	2	0	7	30	59
03	EDWARD	S, AALIYA	.H	*	26	9-13	0-1	8-9	3	7	10	4	3	5	0	2	24	55
05	BUECKE	RS, PAIGE		*	11	3-6	2-4	3-3	0	4	4	0	4	0	1	3	21	53
10	MUHL, N	IKA		*	0	0-3	0-2	0-2	1	3	4	1	8	1	0	2	19	41
12	SHADE, A	ASHLYNN		*	20	8-10	4-6	0-0	0	1	1	0	3	1	0	0	26	52
04	SAMUEL	S, QADEN	CE		18	7-9	3-4	1-2	3	6	9	4	3	1	1	2	20	29
21	BETTEN	COURT, IN	ES		3	1-2	0-1	1-2	0	3	3	0	4	1	0	2	18	26
25	BRADY, I	CE			3	1-5	0-0	1-4	1	3	4	0	0	1	0	0	14	13
42	DEBERR	Y, AMARI			4	1-3	0-0	2-2	0	2	2	0	2	1	1	1	15	26
44	GRIFFIN,	AUBREY			5	2-4	0-0	1-2	1	3	4	0	3	0	1	0	13	31
	TEAM				0				2	4	6	0		0				
	TOTALS				111	42-67	10-20	17-27	12	37	49	10	33	13	4	19	200	
Perio Ga i		FG	FG% 62.7%	3FG 10-20		.0%	17-27	63.0%	Las	adball Re it FG: 4th gest lead hnical Fo	i-01:49 f: By 78	at 4th	-04:14	1				
Tor	onto Me	tropolita	an 34					ord: 10-1										
No.	Player		an 34	S	Pts	FG	3FG	FT	OR	DR	TR	PF	A	то	Blk	Stl	Min	
No. 06	Player FEDICK,	HALEY	an 34	*	7	2-7	3FG 1-5	FT 2-2	OR 2	DR 4	6	5	0	3	0	2	22	-57
No. 06 10	FEDICK, FOREMA	HALEY N, JAYME	an 34	*	7	2-7 3-12	3FG 1-5 2-7	FT 2-2 1-2	OR 2 0	DR 4 1	6	5	0	3 6	0	2	22 32	-57 -59
06 10 14	Player FEDICK, FOREMA HALL, KA	HALEY N, JAYME	an 34	*	7 9 3	2-7 3-12 1-11	3FG 1-5 2-7 1-6	2-2 1-2 0-0	OR 2 0 2	DR 4 1 2	6 1 4	5 3 3	0 1 5	3 6 10	0 0	2 1 1	22 32 33	-57 -59 -69
06 10 14 17	Player FEDICK, FOREMA HALL, KA GARVEY,	HALEY N, JAYME VILLIE , CATRINA		* * *	7 9 3 10	2-7 3-12 1-11 4-16	3FG 1-5 2-7 1-6 2-9	2-2 1-2 0-0 0-0	OR 2 0 2 0	DR 4 1 2 1	6 1 4 1	5 3 3 2	0 1 5 2	3 6 10 3	0 0 0	2 1 1 0	22 32 33 32	-57 -59 -69
No. 06 10 14 17 21	Player FEDICK, FOREMA HALL, KA GARVEY, PARKER	HALEY IN, JAYME AILLIE , CATRINA , CORRYN	N	*	7 9 3 10 5	2-7 3-12 1-11 4-16 2-9	3FG 1-5 2-7 1-6 2-9 1-8	FT 2-2 1-2 0-0 0-0 0-1	OR 2 0 2 0 0	DR 4 1 2 1 0	6 1 4 1 0	5 3 3 2 1	0 1 5 2	3 6 10 3 1	0 0 0 0	1 1 0 1	22 32 33 32 23	-57 -59 -69 -58 -37
No. 06 10 14 17 21 03	Player FEDICK, FOREMA HALL, KA GARVEY, PARKER FRANCO	HALEY N, JAYME AILLIE , CATRINA , CORRYN	N	* * *	7 9 3 10 5	2-7 3-12 1-11 4-16 2-9 0-3	3FG 1-5 2-7 1-6 2-9 1-8 0-0	FT 2-2 1-2 0-0 0-0 0-1 0-0	OR 2 0 2 0 0 2 2	DR 4 1 2 1 0 2	6 1 4 1 0 4	5 3 3 2 1	0 1 5 2 1	3 6 10 3 1	0 0 0 0 0	2 1 1 0 1 2	22 32 33 32 23 17	-57 -59 -69 -58 -37 -28
No. 06 10 14 17 21 03 08	Player FEDICK, FOREMA HALL, KA GARVEY, PARKER, FRANCO IDAHOSA	HALEY N, JAYME AILLIE , CATRINA , CORRYN I-DERYCK A, ZOE	N	* * *	7 9 3 10 5 0	2-7 3-12 1-11 4-16 2-9 0-3 0-2	3FG 1-5 2-7 1-6 2-9 1-8 0-0 0-0	FT 2-2 1-2 0-0 0-0 0-1 0-0 0-0	OR 2 0 2 0 0 2 0 0	DR 4 1 2 1 0 2 0	6 1 4 1 0 4 0	5 3 3 2 1 1 2	0 1 5 2 1 0	3 6 10 3 1 0 2	0 0 0 0 0 2	2 1 1 0 1 2	22 32 33 32 23 17 5	-57 -59 -69 -58 -37 -28
No. 06 10 14 17 21 03 08 13	Player FEDICK, FOREMA HALL, KA GARVEY, PARKER, FRANCO IDAHOSA PINO, AL	HALEY IN, JAYME AILLIE , CATRINA , CORRYN I-DERYCK, A, ZOE EX	N	* * *	7 9 3 10 5 0 0	2-7 3-12 1-11 4-16 2-9 0-3 0-2 0-1	3FG 1-5 2-7 1-6 2-9 1-8 0-0 0-0	FT 2-2 1-2 0-0 0-0 0-1 0-0 0-0 0-0 0-0	OR 2 0 0 0 2 0 1	DR 4 1 2 1 0 2 0 1	6 1 4 1 0 4 0 2	5 3 2 1 1 2 0	0 1 5 2 1 0 0	3 6 10 3 1 0 2 2	0 0 0 0 0 2 0	2 1 1 0 1 2 1	22 32 33 32 23 17 5	-57 -59 -69 -58 -37 -28 -12
No. 06 10 14 17 21 03 08 13 22	Player FEDICK, FOREMA HALL, KA GARVEY, PARKER, FRANCO IDAHOSA PINO, AL MEEK, LA	HALEY IN, JAYME AILLIE , CATRINA , CORRYN I-DERYCK, A, ZOE EX AURYN	N HAILEY	* * *	7 9 3 10 5 0 0	2-7 3-12 1-11 4-16 2-9 0-3 0-2 0-1 0-0	3FG 1-5 2-7 1-6 2-9 1-8 0-0 0-0 0-1 0-0	FT 2-2 1-2 0-0 0-0 0-1 0-0 0-0 0-0 0-0 0-0	OR 2 0 0 0 2 0 1 2	DR 4 1 2 1 0 2 0 1 0 0	6 1 4 1 0 4 0 2 2	5 3 2 1 1 2 0	0 1 5 2 1 0 0 0	3 6 10 3 1 0 2 2	0 0 0 0 0 2 0 0	2 1 0 1 2 1 1 0	22 32 33 32 23 17 5 8 11	-57 -59 -69 -58 -37 -28 -12 -18
No. 06 10 14 17 21 03 08 13 22 24	Player FEDICK, FOREMA HALL, KA GARVEY, PARKER, FRANCO IDAHOSA PINO, AL MEEK, LA CHRISTIA	HALEY IN, JAYME AILLIE , CATRINA , CORRYN I-DERYCK, A, ZOE EX AURYN AN, JAMIL	N HAILEY	* * *	7 9 3 10 5 0 0 0	2-7 3-12 1-11 4-16 2-9 0-3 0-2 0-1 0-0	3FG 1-5 2-7 1-6 2-9 1-8 0-0 0-0 0-1 0-0	FT 2-2 1-2 0-0 0-0 0-1 0-0 0-0 0-0 0-0 0-0 0-0 0-0	OR 2 0 0 0 2 0 1 2 2 2	DR 4 1 2 1 0 2 0 1 0 0 0	6 1 4 1 0 4 0 2 2	5 3 3 2 1 1 2 0 1	0 1 5 2 1 0 0 0 0	3 6 10 3 1 0 2 2 1	0 0 0 0 0 2 0 0	2 1 0 1 2 1 0 0	22 32 33 32 23 17 5 8 11 4	-57 -59 -69 -58 -37 -28 -12 -18 -23
No. 06 10 14 17 21 03 08 13 22 24	Player FEDICK, FOREMA HALL, KA GARVEY, PARKER, FRANCO IDAHOSA PINO, AL MEEK, LA CHRISTI, KERIPE,	HALEY IN, JAYME AILLIE , CATRINA , CORRYN I-DERYCK, A, ZOE EX AURYN AN, JAMIL	N HAILEY	* * *	7 9 3 10 5 0 0 0 0 0	2-7 3-12 1-11 4-16 2-9 0-3 0-2 0-1 0-0	3FG 1-5 2-7 1-6 2-9 1-8 0-0 0-0 0-1 0-0	FT 2-2 1-2 0-0 0-0 0-1 0-0 0-0 0-0 0-0 0-0	OR 2 0 0 2 0 1 2 2 2 2	DR 4 1 2 1 0 0 2 0 1 0 0 3	6 1 4 1 0 4 0 2 2 2 5	5 3 2 1 1 2 0 1 0 3	0 1 5 2 1 0 0 0	3 6 10 3 1 0 2 2 1 1	0 0 0 0 0 2 0 0	2 1 0 1 2 1 1 0	22 32 33 32 23 17 5 8 11	-57 -59 -69 -58 -37 -28 -12 -18 -23
No. 06 10 14 17 21 03 08 13 22	Player FEDICK, FOREMA HALL, KA GARVEY, PARKER, FRANCO IDAHOSA PINO, AL MEEK, LA CHRISTI KERIPE, TEAM	HALEY IN, JAYME AILLIE , CATRINA , CORRYN I-DERYCK, A, ZOE EX AURYN AN, JAMIL	N HAILEY	* * *	7 9 3 10 5 0 0 0 0 0	2-7 3-12 1-11 4-16 2-9 0-3 0-2 0-1 0-0 0-1	3FG 1-5 2-7 1-6 2-9 1-8 0-0 0-1 0-0 0-1 0-0 0-0	FT 2-2 1-2 0-0 0-0 0-1 0-0 0-0 0-0 0-0 0-0 0-0 0-0	OR 2 0 0 2 0 1 2 2 2 4	DR 4 1 2 1 0 2 0 1 0 3 2	6 1 4 1 0 4 0 2 2 2 5 6	5 3 2 1 1 2 0 1 0 3 0	0 1 5 2 1 0 0 0 0 1 1	3 6 10 3 1 0 2 2 1 1 0	0 0 0 0 0 2 0 0 0	2 1 0 1 2 1 1 0 0	22 32 33 32 23 17 5 8 11 4	-57 -59 -69 -58 -37 -28 -12 -18 -23
No. 06 10 14 17 21 03 08 13 22 24	Player FEDICK, FOREMA HALL, KA GARVEY, PARKER, FRANCO IDAHOSA PINO, AL MEEK, LA CHRISTI, KERIPE,	HALEY IN, JAYME AILLIE , CATRINA , CORRYN I-DERYCK, A, ZOE EX AURYN AN, JAMIL	N HAILEY	* * *	7 9 3 10 5 0 0 0 0	2-7 3-12 1-11 4-16 2-9 0-3 0-2 0-1 0-0	3FG 1-5 2-7 1-6 2-9 1-8 0-0 0-0 0-1 0-0	FT 2-2 1-2 0-0 0-0 0-1 0-0 0-0 0-0 0-0 0-0 0-0 0-0	OR 2 0 0 2 0 1 2 2 2 2	DR 4 1 2 1 0 0 2 0 1 0 0 3	6 1 4 1 0 4 0 2 2 2 5	5 3 2 1 1 2 0 1 0 3	0 1 5 2 1 0 0 0 0	3 6 10 3 1 0 2 2 1 1	0 0 0 0 0 2 0 0	2 1 0 1 2 1 1 0 0	22 32 33 32 23 17 5 8 11 4	-57 -59 -69 -58 -37 -28 -12 -18 -23
No. 06 10 14 17 21 03 08 13 22 24 25 Shoo Perio	Player FEDICK, FOREMA HALL, KA GARVEY, PARKER FRANCO IDAHOSA, PINO, AL MEEK, L CHRISTI, KERIPE, TEAM TOTALS	HALEY IN, JAYME ILLIE ICATRINA ICORRYN I-DERYCK IA, ZOE EX AURYN AN, JAMIL JESSICA	N HAILEY AH	* * * * * * * * * * * * * * * * * * *	7 9 3 10 5 0 0 0 0 0 0 34	2-7 3-12 1-11 4-16 2-9 0-3 0-2 0-1 0-0 0-1 0-2	3FG 1-5 2-7 1-6 2-9 1-8 0-0 0-1 0-0 0-0 7-36	FT 2-2 1-2 0-0 0-0 0-1 0-0 0-0 0-0 0-0 0-0 0-0 0-5 FT%	OR 2 0 0 2 0 0 1 2 2 2 4 17	DR 4 1 2 1 0 2 0 1 0 3 2 16 addball Res	6 1 4 1 0 4 0 2 2 2 2 5 6 33	5 3 2 1 1 2 0 1 0 3 0 21	0 1 5 2 1 0 0 0 0 1 1	3 6 10 3 1 0 2 2 1 1 0	0 0 0 0 0 2 0 0 0	2 1 0 1 2 1 1 0 0	22 32 33 32 23 17 5 8 11 4	-57 -59 -69 -58 -37 -28 -12 -18 -23
No. 06 10 14 17 21 03 08 13 22 24 25	Player FEDICK, FOREMA HALL, KA GARVEY, PARKER FRANCO IDAHOSA, PINO, AL MEEK, L CHRISTI, KERIPE, TEAM TOTALS	HALEY IN, JAYME IN, JAYME ILLIE I, CATRINA I, CORRYN I-DERYCK, IA, ZOE EX AURYN AN, JAMIL JESSICA	N N HAILEY	* * * * * * * * * * * * * * * * * * *	7 9 3 10 5 0 0 0 0 0 0 34	2-7 3-12 1-11 4-16 2-9 0-3 0-2 0-1 0-0 0-1 0-2	3FG 1-5 2-7 1-6 2-9 1-8 0-0 0-1 0-0 0-1 7-36	FT 2-2 1-2 0-0 0-0 0-1 0-0 0-0 0-0 0-0 0-0 0-0 0-0	OR 2 0 2 0 0 2 0 1 2 2 2 4 17 Dee, Lass Lar	DR 4 1 2 1 0 2 0 1 0 3 2 16	6 1 4 1 0 4 0 2 2 2 2 5 6 33	5 3 2 1 1 2 0 1 0 3 0 2 1	0 1 5 2 1 0 0 0 0 1 1	3 6 10 3 1 0 2 2 1 1 0	0 0 0 0 0 2 0 0 0	2 1 0 1 2 1 1 0 0	22 32 33 32 23 17 5 8 11 4	+/- -57 -59 -69 -58 -37 -28 -12 -18 -23 1 -19
No. 06 10 14 17 21 03 08 13 22 24 25 Shoo. Perio	Player FEDICK, FOREMA HALL, KA GARVEY, PARKER FRANCO IDAHOSA PINO, AL MEEK, L. CHRISTI KERIPE, TEAM TOTALS	HALEY IN, JAYME ILLIE ICATRINA ICORRYN I-DERYCK IA, ZOE EX AURYN AN, JAMIL JESSICA	N HAILEY AH	* * * * * * * * * * * * * * * * * * *	7 9 3 10 5 0 0 0 0 0 0 0 0 3 4	2-7 3-12 1-11 4-16 2-9 0-3 0-2 0-1 0-0 0-1 0-2 12-64 3FG%	3FG 1-5 2-7 1-6 2-9 1-8 0-0 0-0 0-1 0-0 7-36 FT 3-5	FT 2-2 1-2 1-2 1-2 1-2 1-2 1-2 1-2 1-2 1-2	OR 2 0 0 2 0 0 1 1 2 2 2 4 17 Dec. Lass Larr Tec.	DR 4 1 2 1 0 2 1 0 3 2 16 adball Rest IFG: 4th gest lead hnical Fo	6 1 4 4 1 0 4 4 0 2 2 2 5 6 6 33 sebounds it By 0 auls: No	5 3 2 1 1 2 0 1 0 3 0 2 1	0 1 5 2 1 0 0 0 0 1 1	3 6 10 3 1 0 2 2 2 1 1 0 1 3 3 3 1 3 3 3 3 3 3 3 3 3 3 3 3	0 0 0 0 0 0 2 0 0 0 0 0 1	2 1 1 0 1 2 1 1 0 0 0 0	22 32 33 32 23 17 5 8 11 4 13	-57 -59 -69 -58 -37 -28 -12 -18 -23
No. 06 10 14 17 21 03 08 13 22 24 25 Shooo Perio	Player FEDICK, FOREMA HALL, KA GARVEY, PARKER, FRANCO IDAHOSA PINO, AL MEEK, L CHRISTI, KERIPE, TEAM TOTALS ting By Period dd ne	HALEY IN, JAYME NILLIE ILLIE I, CATRINA I, CORRYN I-DERYCK A, ZOE EX AURYN AN, JAMIL JESSICA FG 12-64	N HAILEY AH FG% 18.8%	* * * * * * * * * * * * * * * * * * *	7 9 3 10 5 0 0 0 0 0 0 0 0 34 Sec	2-7 3-12 1-11 4-16 2-9 0-3 0-2 0-1 0-0 0-1 0-2 12-64 3FG% 19.4%	3FG 1-5 2-7 1-6 2-9 1-8 0-0 0-0 0-1 0-0 0-0 7-36 FT 3-5	FT 2-2 1-2 1-2 1-2 1-0 0-0 0-0 0-0 0-0 0-0 0-0 0-0 0-0 0-0	OR 2 0 0 2 0 0 0 1 2 2 2 4 17 Dee Lass Larr Tec	DR 4 1 2 1 0 2 0 1 0 3 2 16 addball Rest FG: 4th gest lead thinical Fo	6 1 4 1 0 4 0 2 2 2 2 5 6 6 33 3 sebounds to By 0 10 10 10 10 10 10 10 10 10 10 10 10 1	5 3 3 2 1 1 2 0 1 0 3 0 2 1 0 2 1 0 2 1 0 2 1 0 1 0 1 0 1 0 1	0 1 5 2 1 0 0 0 0 1 1	3 6 10 3 1 0 2 2 1 1 0 1 3 3 1 0 0 2 2 1 1 0 1 0 1 0 1 0	0 0 0 0 0 0 0 0 0 0 0 0 0 1	2 1 1 0 1 2 1 1 0 0 0 0	22 32 33 32 23 17 5 8 11 4 13	-57 -59 -69 -58 -37 -28 -12 -18 -23
No. 06 10 14 17 21 03 08 13 22 24 25 Shoo Perio	Player FEDICK, FOREMA HALL, KA GARVEY, PARKER FRANCO IDAHOSA PINO, AL MEEK, L. CHRISTI KERIPE, TEAM TOTALS	HALEY IN, JAYME NILLIE ILLIE I, CATRINA I, CORRYN I-DERYCK A, ZOE EX AURYN AN, JAMIL JESSICA FG 12-64	N HAILEY AH FG% 18.8%	* * * * * * * * * * * * * * * * * * *	7 9 3 10 5 0 0 0 0 0 0 0 34 Section 10 10 10 10 10 10 10 10 10 10 10 10 10	2-7 3-12 1-11 4-16 2-9 0-3 0-2 0-1 0-0 0-1 0-2 12-64 3FG% ore	3FG 1-5 2-7 1-6 2-9 1-8 0-0 0-0 0-1 0-0 0-0 7-36 FT 3-5 1st 2nd 39 29	FT 2-2 1-2 1-2 1-2 1-2 1-2 1-2 1-2 1-2 1-2	OR 2 0 2 0 0 2 0 1 1 2 2 4 17 Dec. Last Lair Tect TOT	DR 4 1 2 1 0 2 0 1 0 0 3 2 16 adball Rest FG: 4th gest lead thinkal Fc	6 1 4 1 0 4 1 0 0 2 2 2 5 6 6 33 3 sebounds No. 1 2 2 1 2 2 5 5 6 6 1 3 3 5 5 6 6 1 5 6 6 1 5 6 6 6 6 6 6 6 6 6 6	5 3 3 2 1 1 2 0 1 0 3 0 2 1 0 2 1 0 3 0 2 1 1 0 1 1 1 1 1 1 1 1 1 1 1 1 1 1 1	0 1 5 2 1 0 0 0 0 1 1	3 6 10 3 1 0 2 2 2 1 1 0 1 3 3 3 1 3 3 3 3 3 3 3 3 3 3 3 3	0 0 0 0 0 0 0 0 0 0 0 0 0 1	2 1 1 0 1 2 1 1 0 0 0 0	22 32 33 32 23 17 5 8 11 4 13	-57 -59 -69 -58 -37 -28 -12 -18 -23
No. 06 10 14 17 21 03 08 13 22 24 25 Shoo. Perio	Player FEDICK, FOREMA HALL, KA GARVEY, PARKER FRANCO IDAHOSA PINO, AL MEEK, LI CHRISTI, KERIPE, TEAM TOTALS ting By Period od me Process: also Theresa St Theresa St TED FED FED TOTALS TOTALS TOTALS TOTALS TOTALS TOTALS	HALEY IN, JAYME NILLIE ILLIE I, CATRINA I, CORRYN I-DERYCK A, ZOE EX AURYN AN, JAMIL JESSICA FG 12-64	N HAILEY AH FG% 18.8%	* * * * * * * * * * * * * * * * * * *	7 9 3 10 5 0 0 0 0 0 0 0 0 34 Sec	2-7 3-12 1-11 4-16 2-9 0-3 0-2 0-1 0-0 0-1 0-2 12-64 3FG% ore	3FG 1-5 2-7 1-6 2-9 1-8 0-0 0-0 0-1 0-0 0-0 7-36 FT 3-5	FT 2-2 1-2 1-2 1-2 1-0 0-0 0-0 0-0 0-0 0-0 0-0 0-0 0-0 0-0	OR 2 0 0 2 0 0 0 1 2 2 2 4 17 Dee Lass Larr Tec	DR 4 1 2 1 0 2 0 1 0 3 2 16 addball Rest FG: 4th gest leach hold af FG	6 1 4 1 0 4 1 0 0 2 2 2 5 6 6 33 3 sebounds No. 1 2 2 1 2 2 5 5 6 6 1 3 3 5 8 5 8 5 8 5 8 5 8 5 8 5 8 5 8 5 8	5 3 3 2 1 1 2 0 0 1 0 3 0 21 sc 0.0 at - sine.	0 1 5 2 1 0 0 0 0 1 1	3 6 10 3 1 0 2 2 1 1 0 1 30 UCCO	0 0 0 0 0 0 0 2 0 0 0 0 0 1	2 1 1 0 1 2 1 1 0 0 0 0	22 32 33 32 23 17 5 8 11 4 13	-57 -59 -69 -58 -37 -28 -12 -18 -23
No. 06 10 14 17 21 03 08 13 22 24 25 Shoo. Perio	Player FEDICK, FOREMA HALL, KA GARVEY, PARKER FRANCO IDAHOSA PINO, AL MEEK, L. CHRISTI, KERIPE, TEAM TOTALS ting By Period dd Ne Notes: Notes: Not	HALEY IN, JAYME NILLIE ILLIE I, CATRINA I, CORRYN I-DERYCK A, ZOE EX AURYN AN, JAMIL JESSICA FG 12-64	N HAILEY AH FG% 18.8%	* * * * * * * * * * * * * * * * * * *	7 9 3 10 5 0 0 0 0 0 0 0 0 0 0 0 0 0 0 0 0 0	2-7 3-12 1-11 4-16 2-9 0-3 0-2 0-1 0-0 0-1 0-2 12-64 3FG% T9.4%	3FG 1-5 2-7 1-6 2-9 1-8 0-0 0-1 0-0 0-1 0-0 7-36 FT 3-5 1st 2nd 39 29 5 4 0:0. TMU led	FT 2-2 1-2 1-2 1-2 1-2 1-2 1-2 1-2 1-2 1-2	OR 2 0 2 0 0 2 0 1 1 2 2 4 17 Dec. Last Lair Tect TOT	DR 4 1 2 1 0 0 2 0 1 1 0 0 0 3 2 16 addball Rear FG: 4th Off T 2nd 1 2nd	6 1 4 1 0 4 1 0 0 2 2 2 5 6 6 33 3 sebounds to Break e Paint International Break Bre	5 3 3 2 1 1 2 0 0 1 0 3 0 21 sc 0.0 at - sine.	0 1 5 2 1 0 0 0 0 1 1	3 6 10 3 1 0 2 2 1 1 1 0 1 30 UCO 50 41	0 0 0 0 0 0 0 0 0 0 0 0 0 1 3	2 1 1 0 1 2 1 1 0 0 0 0	22 32 33 32 23 17 5 8 11 4 13 200	-57 -59 -69 -58 -37 -28 -12 -18 -23

Game 12: #17 UConn 111, TMU 34

2023-24 UCONN WOMEN'S BASKETBALL BOX SCORES



																				Dead	Ball Rebo	ounds: 3, 1
UCor	n - 95		Re	cord: 10	-3 (2-0)																
				FG	3P	FT	Re	bou	ınds	Fo	uls	TP	AS	Τ0	СТ	Blo	cks	+/-		Shootii	ng By Pe	eriod
NO.	Name		Min	M-A	M-A	M-A	OR	DR	TOT	PF	FD	IP	AS	10	31	BS	BA	+/-	1 st	FG%	10-23	43.5%
3	Aaliyah Edwards	F	29:42	8-13	0-0	3-3	3	9	12	2	8	19	4	0	1	0	2	32		3PT%	4-10	40.0%
2	KK Arnold	G	24:59	5-12	2-5	1-2	1	0	1	3	2	13	2	1	3	0	2	18		FT%	2-4	50%
5	Paige Bueckers	G	30:59	10-16	4-6	1-1	1	0	1	1	2	25	5	1	3	1	0	35	2 ^{ne}	FG%	10-18	55.6%
10	Nika Muhl	G	34:52	2-4	1-2	0-0	1	9	10	2	0	5	7	1	0	0	0	27		3PT%	1-5	20.0%
12	Ashlynn Shade	G	31:57	4-10	0-4	4-4	0	3	3	1	2	12	2	3	0	0	0	13		FT%	6-7	85.7%
44	Aubrey Griffin		19:16	4-8	0-2	1-5	5	4	9	1	3	9	1	1	1	1	0	17	3rd	FG%	12-17	70.6%
4	Qadence Samuels		14:32	2-5	1-4	0-0	1	2	3	0	1	5	0	0	0	0	0	17	Γ	зрт%	3-5	60.0%
25	Ice Brady		08:59	2-3	0-0	1-2	0	0	0	4	1	5	0	0	0	0	0	-5		FT%	0-2	0%
42	Amari DeBerry		02:42	1-2	0-0	0-0	0	0	0	0	0	2	0	0	0	1	0	0	4th	FG%	6-15	40.0%
21	Ines Bettencourt		02:02	0-0	0-0	0-0	0	1	1	1	0	0	1	0	0	0	0	1	-	зрт%	0-3	0.0%
Tear	n						4	3	7			0		0						FT%	3-4	75%
Tota	ls			38-73	8-23	11-17	16	31	47	15	19	95	22	7	8	3	4	31	GN	IFG%	38-73	52.1%
_								Te	echn	ical	Foul	s::N	ONE	1	3PT%	8-23	34.8%					

21-61 6-21 16-21 11 21 32 19 15 64 13 9 3 4

21-61 6-21

	MAR	UCN	Points from	MAR	HCN	D				^	
Biggest lead	10 (1 St 7·54)	35 (4 th 9:48)				Perio	_	,	_		_
	- (- ,	(/	Lulliovers	10	14		1st	2nd	3rd	4th	TOT
Best Scoring Run	10(1st 7:54)	15(2 nd 9:51)	Paint	28	52	MAR	~	15			64
Lead Changes		1	Second Chance	6	27	MAH	21	15	11	17	64
Times Tied	(0	Fast Breaks	5	14	UCN	00	07	07	45	95
Time with Lead	08:19	31:06	Bench	11	21	UCN	26	2/	2/	15	95

Game 13: #15 UConn 95, #18 Marquette 64

						(Officia	l Bas	skethal	l Box	Son	re - F	inal							Game T	ime: 1:30 P
							UC	on	n at C	Geo	rae	tow	n								uration: 1:
NC	AA					01/07/2	4 Ente	ertain	ment &	Spor	ts Are	ena, V	/ashin	gton						Atten	dance: 2,9
	*						20	023-2	24 Wom	en's l	Bask	etball									
JConi	. 02		Da.	cord: 12	2/40												Off	icials:	Ed Sidlasky, J	ohn Capolin	o, Toni Pat
JConi	1 - 83		He	FG	-3 (4-0 3P) FT	Do	hor	unds	Ea	uls					Die	cks	$\overline{}$	Shoot	ing By P	oriod
NO	Name		Min	M-A	M-A	M-A			TOT	1	FD	TP	AS	то	ST	BS	BA	+/-	1st FG%	7-15	46.7%
_	Aaliyah Edwards	F	26:06	7-11	0-0	M-A 4-4	2	4	6	2	6	18	3	1	1	1	0	29	3PT%	2-7	28.6%
	KK Arnold	G	30:15	5-8	0-0	2-2	0	2	2	1	2	12	5	1	4	0	0	28	FT%	3-3	100%
_	Paige Bueckers	G	27:56	5-12	1-4	4-5	0	4	4	2	4	15	5	1	3	0	0	23	2nd FG%	9-17	52.9%
	Nika Muhl	G	29:42	5-6	4-5	0-0	0	3	3	4	0	14	8	1	4	0	0	22	2.00 PG% 3PT%		
	Ashlynn Shade	G	38:03	6-10	2-5	2-2	1	0	1	2	1	16	2	1	1	2	0	22	3P1% FT%	6-7	57.1% 85.7%
	Qadence Samuels	G	16:07	3-10	0-4	0-0	0	5	5	1	2	6	0	0	1	0	0	11			
25	Ice Brady		21:42	1-3	0-4	0-0	1	1	2	3	0	2	0	1	0	0	1	15	3rd FG%	9-15	60.0%
21	Ines Bettencourt		07:01	0-1	0-0	0-0	0	0	0	1	1	0	0	1	0	0	0	-4	3PT%		33.3%
	Amari DeBerry		03:08	0-1	0-0	0-0	0	1	1	0	0	0	0	1	0	0	0	-6	FT%	2-2	100%
Tean			00.00	0-1	0-1	0.0	0	3	3	٠	-	0	Ů	0	·	U		-0	4th FG%	7-15	46.7%
Total				32-62	7-21	12-13		23	27	10	16	83	23	8	14	3		28	3PT%		0.0%
ıota	S			32-62	7-21	12-13	4	23	2/	16	16	83			_	-	1	_	FT%	1-1	100%
													Te	echr	iical	Foul	s::N	ONE	GM FG%	32-62	51.6%
																			3PT%		33.3%
																			FT%	12-13	92.3%
Saara	etown - 55		Po.	cord: 12	2 (2.2	,													Dead	Ball Reb	ounds: 0,
aeorg	etown - 55		ne	FG	3P	· .	Reb	oun	nds	Fou	ls					Blo	cks		Shoot	ing By P	eriod
NO.	Name		Min	M-A	M-A		OR D			PF I		TP	AS	то	ST	BS	BA	+/-	1st FG%	5-14	35.7%
33	Graceann Rennett	F	29:52	4-10	1-2	4-4	4	R	12	3	3	13	3	4	1	0	Ω	-23	3PT%	2.5	40.0%

		Т		FG	3P	FT	Re	bou	nds	Fo	uls	ΤP	40	то	СТ	Blo	cks	+/-	Shooti	ing By P	eriod
NO.	Name		Min	M-A	M-A	M-A	OR	DR	TOT	PF	FD	IP	AS	10	31	BS	BA	+/-	1st FG%	5-14	35.7%
33	Graceann Bennett	F 2	29:52	4-10	1-2	4-4	4	8	12	3	3	13	3	4	1	0	0	-23	3PT%	2-5	40.0%
21	Ariel Jenkins	0 1	16:05	3-7	1-1	0-0	3	1	4	2	0	7	3	1	0	0	1	-2	FT%	2-2	100%
1	Kelsey Ransom	3	33:59	5-10	2-3	0-2	1	4	5	4	3	12	3	5	1	0	0	-27	2 nd FG%	8-17	47.1%
3	Victoria Rivera	3 2	21:01	1-8	0-3	0-0	2	1	3	2	0	2	1	1	0	0	1	-9	3PT%	2-6	33.3%
4	Alex Cowan	3 2	28:10	4-10	2-5	0-0	0	1	1	2	3	10	0	3	0	0	1	-19	FT%	3-3	100%
15	Brianna Scott	2	25:23	3-8	0-5	3-3	1	6	7	2	4	9	1	3	0	1	0	-17	3rd FG%	3-13	23.1%
0	Yasmin Ott	(07:59	0-2	0-2	0-0	0	0	0	1	0	0	1	0	0	0	0	-3	3PT%	2-6	33.3%
10	Mya Bembry	(09:03	0-2	0-0	0-0	1	1	2	0	1	0	1	2	0	0	0	-16	FT%	0-0	0%
35	Jada Claude	1	15:53	0-2	0-1	0-0	0	2	2	0	1	0	0	1	0	0	0	-11	4th FG%	5-17	29.4%
25	Kaliyah Myricks	(06:41	0-0	0-0	0-0	0	0	0	0	1	0	0	0	0	0	0	-12	3PT%	0-6	0.0%
24	Mayla Ham	(02:46	0-0	0-0	0-0	0	0	0	0	0	0	0	0	0	0	0	-7	FT%	2-4	50%
5	Modesti McConnell	(03:08	1-2	0-1	0-0	0	1	1	0	0	2	0	0	0	0	0	6	GM FG%	21-61	34.4%
Tear	n						5	2	7			0		2					3PT%	6-23	26.1%
Tota	ls			21-61	6-23	7-9	17	27	44	16	16	55	13	22	2	1	3	-28	FT%	7-9	77.8%
													Т	echi	nical	Fou	ıls::N	ONE	Dead	Ball Reb	ounds: 2, 0

	UCONN	GU	Points from	UConn	CII	T		_		_	
Biggest lead	th				GU	Period	d by	Per	lod S	1006	ıng
	36 (4 th 2:51)		Turnovers	33	7		1st	2nd	3rd	4th	TOT
Best Scoring Run	14(2 nd 8:17)	8(1st 5:35)	Paint	40	14	UConn	40		~	45	83
Lead Changes	6		Second Chance	2	16	UConn	19	28	21	15	83
Times Tied	1		Fast Breaks	20	0	GU		21	8	12	55
Time with Lead	34:42	05:02	Bench	8	11	GU	14	21	٥	12	55

Game 15: #12 UConn 83, Georgetown 55



Official Basketball Box Score - Final #12 Connecticut at #21 Creighton

Dead Ball Rebounds: 2, 0

				FG	3P	FT	Re	bou	nds	Fo	uls	ΤP	40	то	СТ	Blo	cks	+/-	Shooti	ng By Pe	eriod
NO.	Name		Min	M-A	M-A	M-A	OR	DR	тот	PF	FD	IP	AS	10	31	BS	ВА	+/-	1st FG%	11-14	78.6%
3	Aaliyah Edwards	F	21:26	7-13	0-0	2-3	4	7	11	0	3	16	2	1	1	2	0	26	3PT%	2-3	66.7%
2	KK Arnold	G	30:45	5-7	2-3	5-6	1	2	3	4	3	17	0	3	2	0	0	33	FT%	3-3	100%
5	Paige Bueckers	G	29:49	8-12	4-5	4-4	0	5	5	1	3	24	7	1	4	0	0	33	2 nd FG%	8-15	53.3%
10	Nika Muhl	G	29:31	1-5	0-2	0-0	0	5	5	4	1	2	7	4	1	0	1	34	3PT%	4-5	80.0%
12	Ashlynn Shade	G	34:34	6-10	1-3	5-5	0	5	5	2	3	18	0	1	0	1	0	39	FT%	6-8	75%
44	Aubrey Griffin		12:19	1-2	0-0	4-4	2	1	3	2	2	6	0	0	0	0	0	12	3rd FG%	7-18	38.9%
25	Ice Brady		14:16	1-4	0-2	1-2	2	3	5	1	2	3	2	1	1	0	0	16	3PT%	1-6	16.7%
4	Qadence Samuels		15:02	3-5	2-3	0-2	1	5	6	2	2	8	0	0	0	0	0	16	FT%	6-9	66.7%
21	Ines Bettencourt		08:00	0-1	0-0	0-0	0	0	0	1	0	0	1	1	0	0	0	9	4th FG%	6-13	46.2%
42	Amari DeBerry		04:18	0-1	0-1	0-0	0	2	2	0	1	0	0	0	0	0	0	2	3PT%	2-5	40.0%
Tear	n						0	0	0			0		1		•			FT%	6-6	100%
Tota	ls			32-60	9-19	21-26	10	35	45	17	20	94	19	13	9	3	1	44	GM FG%	32-60	53.3%
													Te	echni	ical	Foul	s::N	ONE	3PT%	9-19	47.4%
																			FT%	21-26	80.8%

#21 C	reighton - 50		Re	cord: 10	-3 (1-2	2)																
				FG	3P	FT	Re	bou	ınds	Fo	uls	ΤP	AS	Τ0	СТ	Blo	cks	+/-		Shootii	ng By Pe	riod
NO.	Name		Min	M-A	M-A	M-A	OR	DR	TOT	PF	FD	IP	AS	10	31	BS	BA	+/-	1 st	FG%	4-15	26.7%
14	Mallory Brake	F	13:28	0-2	0-1	0-0	1	0	1	2	0	0	0	1	2	0	0	-15		зрт%	2-5	40.0%
31	Emma Ronsiek	F	26:51	3-11	0-3	7-8	0	1	1	3	4	13	2	4	0	0	1	-36		FT%	4-4	100%
15	Lauren Jensen	G	28:22	5-13	2-6	0-0	0	0	0	3	0	12	0	0	1	1	0	-33	2 ^{nc}	FG%	6-16	37.5%
21	Molly Mogensen	G	31:50	1-4	1-3	2-2	2	4	6	3	3	5	4	3	1	0	0	-40		3PT%	1-8	12.5%
30	Morgan Maly	G	25:19	3-8	1-4	0-0	0	4	4	3	1	7	1	1	1	0	0	-21		FT%	2-2	100%
2	Kennedy Townsend		16:18	0-3	0-1	0-0	1	1	2	0	1	0	0	1	1	0	1	-29	3 rd	FG%	2-10	20.0%
11	Kiani Lockett		18:47	0-2	0-0	6-6	0	2	2	1	3	6	1	2	0	0	0	-16	1	3PT%	1-6	16.7%
12	Jayme Horan		14:25	0-3	0-3	0-0	2	1	3	4	2	0	0	1	0	0	0	-15		FT%	10-13	76.9%
23	Brittany Harshaw		13:41	0-5	0-2	3-4	0	4	4	1	2	3	0	0	0	0	0	-10	4th	FG%	2-15	13.3%
32	McKayla Miller		10:59	2-5	0-1	0-1	0	0	0	0	1	4	0	1	0	0	1	-5	-	зрт%	0-5	0.0%
Tear	n						3	3	6			0		2						FT%	2-2	100%
Tota	ls			14-56	4-24	18-21	9	20	29	20	17	50	8	16	6	1	3	-44	GM	IFG%	14-56	25.0%
					•								To	echn	ical	Fou	ls::N	ONE		3PT%	4-24	16.7%
																				FT%	18-21	85.7%

	UCONN	CU										
D			Points from	UCONN	CU	Pe	rioc	l by	Peri	od S	cori	ing
	44 (4 th 0:26)	- ()	Turnovers	25	11			1st	2nd	3rd	4th	TOT
Best Scoring Run	14(2 nd 2:49)	6(3 rd 2:43)	Paint	40	16							
Lead Changes	()	Second Chance	11	5	ucc	NN	2/	26	21	20	94
Times Tied		0	Fast Breaks	12	3	C		14	15	15	6	50
Time with Lead	39:05	00:00	Bench	17	13	-	,	14	15	15	ю	50

Game 14: #12 UConn 94, #21 Creighton 50

Providence at UConn



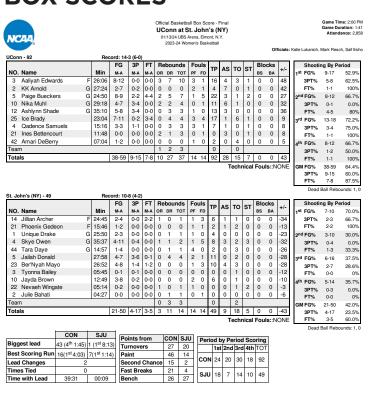
				FG	3P	FT	De	hou	nds	Ea	uls					DIA	cks			Shooti	ng By Pe	riod
				-								TP	AS	то	ST			+/-				
NO.	Name		Min	M-A	M-A	M-A	OR	DR	TOT	PF	FD					BS	BA		1 st	FG%	10-21	47.6%
3	Aaliyah Edwards	F	19:50	6-8	0-0	0-1	2	2	4	3	3	12	0	0	2	2	1	36		3PT%	3-9	33.3%
2	KK Arnold	G	30:40	7-12	0-2	2-2	1	1	2	3	3	16	3	1	8	0	0	44		FT%	4-5	80%
5	Paige Bueckers	G	27:05	5-12	1-7	2-2	0	9	9	2	1	13	5	2	4	1	0	40	2 nd	FG%	6-20	30.0%
10	Nika Muhl	G	33:02	4-9	2-5	0-0	1	2	3	2	0	10	13	2	1	0	1	45		3PT%	3-10	30.0%
12	Ashlynn Shade	G	32:55	7-13	3-8	0-0	1	3	4	0	0	17	3	0	4	0	0	37		FT%	0-0	0%
4	Qadence Samuels		18:40	0-9	0-6	0-2	3	2	5	2	2	0	0	0	0	0	0	7	3 rd	FG%	15-20	75.0%
25	Ice Brady		19:46	3-7	1-1	0-0	1	4	5	4	1	7	1	1	0	0	0	7	Г	3PT%	1-5	20.0%
21	Ines Bettencourt		09:27	3-5	0-1	0-0	1	0	1	0	0	6	0	0	1	0	0	3		FT%	0-0	0%
42	Amari DeBerry		08:35	2-4	0-1	0-0	0	2	2	1	1	4	0	1	0	0	0	1	₄th	FG%	6-18	33.3%
Tear	n						1	3	4			0		1					-	3PT%	0-7	0.0%
Tota	ls			37-79	7-31	4-7	11	28	39	17	11	85	25	8	20	3	2	44		FT%	0-2	0%
													Т	echr	ical	Fou	ls::N	ONE	GM	FG%	37-79	46.8%
																				3PT%	7-31	22.6%
																				ET9/	4.7	E7 10/

14-52 4-15 9-18 14 31 45 11 17 41 4 28 2 2

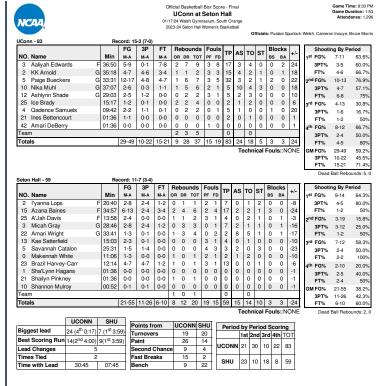
	PRO	UCN									
.	FNO	UCN	Points from	PRO	UCN	Perio		D-		C	
Biggest lead	0 (481 40-00)	49 (4th 5:56)				Perio					
	,	- ()	Turnovers	5	33		1st	2nd	3rd	4th	TOT
Best Scoring Run	5(2 nd 4:18)	12(3rd 0:38)	Paint	16	48		_			-	
Lead Changes		Ö	Second Chance	8	10	PRO	8	11	13	9	41
Times Tied	,	0	Fast Breaks	3	25	UCN	07	15	04	40	85
Time with Lead	00:00	39:52	Bench	21	17	UCN	21	15	31	12	65

Game 16: #13 UConn 85, Providence 41

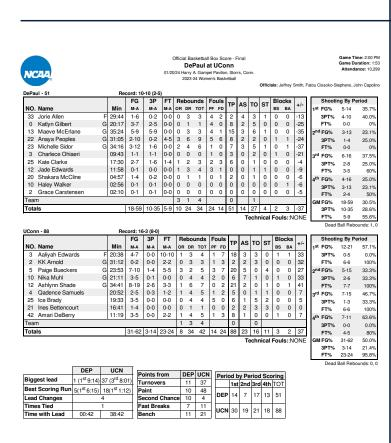
2023-24 UCONN WOMEN'S BASKETBALL BOX SCORES



Game 17: #13 UConn 92, St. John's 49



Game 18: #9 UConn 83. Seton Hall 59



Game 19: #9 UConn 88, DePaul 51

NC	744						1	UC0 3/24 A	nn a I McGu 24 Wor	t Ma	arqu enter,	iette Milwai	•				Officia	als: Ma	j Forst	erg, Tiara	Game Di Attend	me: 6:00 Pl uration: 1:4 dance: 3,58 atie Lukanic
JCon	ın - 85		Re	ord: 17	-3 (9-0)																	
				FG	3P	FT	R	ebo	unds	Fo	ouls	ТР	••		ST	Blo	cks	,		Shootii	ng By P	eriod
NO.	Name		Min	M-A	M-A	M-A	OF	DR	TOT	PF	FD	IP	AS	то	51	BS	ВА	+/-	1 st	FG%	9-17	52.9%
3	Aaliyah Edwar	rds F	28:42	5-13	0-0	0-2	5	7	12	3	7	10	2	2	1	0	0	11		3PT%	1-3	33.3%
2	KK Arnold	G	28:24	5-8	0-1	3-4	0	4	4	3	3	13	0	1	2	0	0	15		FT%	0-0	0%
5	Paige Buecker	rs G	33:02	11-18	4-5	0-0	0	2	2	1	2	26	5	0	2	2	0	31	2 nd	FG%	12-17	70.6%
10	Nika Muhl	G	28:53	5-9	3-5	0-0	0	2	2	1	-1	13	6	2	1	1	0	28		3PT%	5-7	71.4%
12	Ashlynn Shade	e G	37:22	6-7	3-3	0-0	0	6	6	1	0	15	1	0	3	0	1	31		FT%	1-2	50%
25	Ice Brady		22:24	2-7	0-0	0-0	1	4	5	1	0	4	3	3	0	0	1	18	3 rd	FG%	9-17	52.9%
4	Qadence Sam	nuels	16:34	1-3	1-3	1-2	1	2	3	2	1	4	0	0	2	0	0	-2		3PT%	2-2	100.0%
21	Ines Bettencou	urt	02:50	0-0	0-0	0-0	0	- 1	1	1	0	0	0	0	0	0	0	0		FT%	3-6	50%
42	Amari DeBerry	y	01:49	0-1	0-0	0-0	0	0	0	0	0	0	0	0	0	0	0	-2	4th	FG%	5-15	33.3%
Tear	m						0	3	3			0		0						3PT%	3-5	60.0%
Tota	als			35-66	11-17	4-8	7	31	38	13	14	85	17	8	11	3	2	26		FT%	0-0	0%
							1			-		•	Т	echr	nical	Foul	le::N	ONE	GM	FG%	35-66	53.0%
																		0			11-17	64.7%
																				3PT%		
																				3PT% FT%	4-8	50.0%
																				FT%	4-8	50.0%
Marq	uette - 59		Re	ord: 15	-4 (4-4)															FT%	4-8	
Marq	uette - 59		Rei	ord: 15	-4 (4-4) 3P	FT	Re	bou	nds	Fou	uls	тр	AC	TO	ет	Blo	cks	.,		FT% Dead	4-8	50.0% ounds: 4, 0
	uette - 59		Min	FG M-A		M-A		DR	nds TOT	PF	uls FD	TP	AS		ST	Blo	cks BA	+/-	1 st	FT% Dead	4-8 Ball Reb	50.0% ounds: 4, 0
				FG	3P			DR 3				TP 2	1	2	ST 0			+/-	1 st	FT% Dead	4-8 Ball Reb	50.0% ounds: 4, 0
NO.	Name	F	Min	FG M-A	3P M-A	M-A	OR	DR	тот	PF	FD	•••	-			BS	ВА		1 st	FT% Dead Shootii FG%	4-8 Ball Reb ng By P 8-16	50.0% ounds: 4, 0 eriod 50.0%
NO.	Name Skylar Forbes		Min 17:24	FG M-A	3P M-A 0-1	M-A	OR O	DR 3	тот 3	PF 2	FD 0	2	1	2	0	BS 1	BA O	0	ľ	Dead Shootin FG% 3PT%	4-8 Ball Rebons ng By Po 8-16 2-6	50.0% bunds: 4, 0 eriod 50.0% 33.3%
NO.	Name Skylar Forbes Liza Karlen	F G	Min 17:24 30:36	FG M-A 1-4 10-17	3P M-A 0-1 1-3	M-A 0-0 0-0	OR 0	DR 3 5	тот 3 6	PF 2 4	FD 0 3	2 21	1 2	2 5	0	BS 1 0	BA 0 0	0 -27	ľ	PT% Dead Shootin FG% 3PT% FT%	4-8 Ball Rebong By Po 8-16 2-6 0-0	50.0% punds: 4, 0 eriod 50.0% 33.3% 0%
NO. 11 32 3	Name Skylar Forbes Liza Karlen Rose Nkumu	F	Min 17:24 30:36 29:01	FG M-A 1-4 10-17 2-3	3P M-A 0-1 1-3 1-1	M-A 0-0 0-0 0-0	OR 0 1 0	DR 3 5 3	тот 3 6 3	2 4 4	0 3 1	2 21 5	1 2 6	2 5 1	0 1 1	1 0 0	0 0 0	0 -27 -9	ľ	PT% Dead Shootin FG% 3PT% FT% FG%	4-8 Ball Rebong By Po 8-16 2-6 0-0 9-15	50.0% punds: 4, 0 eriod 50.0% 33.3% 0% 60.0%
NO. 11 32 3 12	Name Skylar Forbes Liza Karlen Rose Nkumu Mackenzie Ha	F G are G	Min 17:24 30:36 29:01 39:10	FG M-A 1-4 10-17 2-3 6-12	3P M-A 0-1 1-3 1-1 4-6	M-A 0-0 0-0 0-0 3-3	0 1 0 0	DR 3 5 3 4	3 6 3 4	PF 2 4 4 1	0 3 1 3	2 21 5 19	1 2 6 3	2 5 1 2	0 1 1	1 0 0 0	0 0 0 0	0 -27 -9 -27	2 nd	Dead Shootin FG% 3PT% FT% FG% 3PT%	4-8 Ball Rebo 9-16 2-6 0-0 9-15 2-4	50.0% ounds: 4, 0 eriod 50.0% 33.3% 0% 60.0% 50.0%
NO. 11 32 3 12 23	Name Skylar Forbes Liza Karlen Rose Nkumu Mackenzie Ha Jordan King	F G are G	Min 17:24 30:36 29:01 39:10 38:11	FG M-A 1-4 10-17 2-3 6-12 4-15	3P M-A 0-1 1-3 1-1 4-6 2-8	M-A 0-0 0-0 0-0 3-3 0-0	OR 0 1 0 0 1	3 5 3 4 4	3 6 3 4 5	PF 2 4 4 1 1 1	FD 0 3 1 3 1	2 21 5 19	1 2 6 3 6	2 5 1 2 5	0 1 1 1 0	8S 1 0 0 0	0 0 0 0 2	0 -27 -9 -27 -28	2 nd	Dead Shootin FG% 3PT% FT% FG% 3PT% FG% 3PT% FT%	4-8 Ball Rebo ng By P 8-16 2-6 0-0 9-15 2-4 0-0	50.0% bunds: 4, 0 eriod 50.0% 33.3% 0% 60.0% 50.0%
NO. 11 32 3 12 23 20	Name Skylar Forbes Liza Karlen Rose Nkumu Mackenzie Ha Jordan King Frannie Hotting	F G are G G ger	Min 17:24 30:36 29:01 39:10 38:11 19:03	FG M-A 1-4 10-17 2-3 6-12 4-15 0-4	3P M-A 0-1 1-3 1-1 4-6 2-8 0-2	M-A 0-0 0-0 0-0 3-3 0-0 0-0	OR 0 1 0 0 1 0 0	DR 3 5 3 4 4 4 3	3 6 3 4 5 3	PF 2 4 4 1 1 1 2	FD 0 3 1 3 1 2	2 21 5 19 10 0	1 2 6 3 6 2	2 5 1 2 5	0 1 1 1 0 0	BS 1 0 0 0 0 1 0 0 0	BA 0 0 0 0 0 2 0	0 -27 -9 -27 -28 -16	2 nd	Dead Shootin FG% 3PT% FG% 3PT% FG% 3PT% FT% FG%	4-8 Ball Rebooms By Property 8-16 2-6 0-0 9-15 2-4 0-0 4-16	50.0% punds: 4, C eriod 50.0% 33.3% 0% 60.0% 50.0% 0% 25.0%
NO. 11 32 3 12 23 20 10	Skylar Forbes Liza Karlen Rose Nkumu Mackenzie Ha Jordan King Frannie Hotting Claire Kaifes	F G are G G ger	Min 17:24 30:36 29:01 39:10 38:11 19:03 15:38	FG M-A 1-4 10-17 2-3 6-12 4-15 0-4 0-1	3P M-A 0-1 1-3 1-1 4-6 2-8 0-2 0-1	M-A 0-0 0-0 0-0 3-3 0-0 0-0 0-0	OR 0 1 0 0 1 0 0 0	DR 3 5 3 4 4 4 3 0	3 6 3 4 5 3 0	PF 2 4 4 1 1 2 0	FD 0 3 1 3 1 2 2	2 21 5 19 10 0	1 2 6 3 6 2 1	2 5 1 2 5 1 0	0 1 1 1 0 0	BS 1 0 0 0 1 1 0 0 0	BA 0 0 0 0 0 2 0 0 0	0 -27 -9 -27 -28 -16 -17	2 nd	FT% Dead Shootin FG% 3PT% FT% FG% 3PT% FT% FG% 3PT% FG% 3PT%	4-8 Ball Rebong By Po 8-16 2-6 0-0 9-15 2-4 0-0 4-16 3-6	50.0% punds: 4, 0 eriod 50.0% 33.3% 0% 60.0% 50.0% 0% 25.0% 50.0%
NO. 11 32 3 12 23 20 10 4	Skylar Forbes Liza Karlen Rose Nkumu Mackenzie Ha Jordan King Frannie Hotting Claire Kaifes Abbey Crackn	F G are G G ger	Min 17:24 30:36 29:01 39:10 38:11 19:03 15:38 03:33	FG M-A 1-4 10-17 2-3 6-12 4-15 0-4 0-1 0-2	3P M-A 0-1 1-3 1-1 4-6 2-8 0-2 0-1 0-0	M-A 0-0 0-0 3-3 0-0 0-0 0-0 0-0	OR 0 1 0 0 1 0 0 0 0 0	DR 3 5 3 4 4 4 3 0 0	3 6 3 4 5 3 0	PF 2 4 4 1 1 2 0 0 0	FD 0 3 1 3 1 2 2 0	2 21 5 19 10 0 0	1 2 6 3 6 2 1	2 5 1 2 5 1 0 0	0 1 1 1 0 0 0	BS 1 0 0 0 1 0 0 0 0 0 0 0 0 0 0 0 0 0 0	BA 0 0 0 0 0 2 0 0 0 0	0 -27 -9 -27 -28 -16 -17	2 nd	FT% Dead Shootin FG% 3PT% FT% FG% 3PT% FT% FG% 3PT% FG% 3PT% FG% 3PT%	4-8 Ball Rebo ng By P 8-16 2-6 0-0 9-15 2-4 0-0 4-16 3-6 3-3	50.0% punds: 4, 0
NO. 11 32 3 12 23 20 10 4	Name Skylar Forbes Liza Karlen Rose Nkumu Mackenzie Ha Jordan King Frannie Hottin Claire Kaifes Abbey Crackn Lee Volker Halle Vice	F G are G G ger	Min 17:24 30:36 29:01 39:10 38:11 19:03 15:38 03:33 06:27	FG M-A 1-4 10-17 2-3 6-12 4-15 0-4 0-1 0-2 1-2	3P M-A 0-1 1-3 1-1 4-6 2-8 0-2 0-1 0-0	M-A 0-0 0-0 0-0 3-3 0-0 0-0 0-0 0-0	OR 0 1 0 0 1 0 0 0 0 0 0	DR 3 5 3 4 4 3 0 0 2	3 6 3 4 5 3 0 0	PF 2 4 4 1 1 2 0 0 0 0	FD 0 3 1 3 1 2 2 0 1	2 21 5 19 10 0 0 0	1 2 6 3 6 2 1 0	2 5 1 2 5 1 0 0	0 1 1 1 0 0 0 0	BS 1 0 0 0 1 0 0 0 0 0 0 0 0 0	BA 0 0 0 0 0 2 0 0 0 1	0 -27 -9 -27 -28 -16 -17 -1	2 nd	FT% Dead Shootii FG% 3PT% FT% 3PT% FT% FG% 3PT% FF% FG% FF% FG% FF% FG%	4-8 Ball Rebong By Posts 16 2-6 0-0 9-15 2-4 0-0 4-16 3-6 3-3 3-13	50.0% punds: 4, 0 eriod 50.0% 33.3% 60.0% 50.0% 0% 25.0% 100%
NO. 11 32 3 12 23 20 10 4 1 22 Tear	Skylar Forbes Liza Karlen Rose Nkumu Mackenzie Ha Jordan King Frannie Hotting Claire Kaifes Abbey Crackn Lee Volker Halle Vice	F G are G G ger	Min 17:24 30:36 29:01 39:10 38:11 19:03 15:38 03:33 06:27	FG M-A 1-4 10-17 2-3 6-12 4-15 0-4 0-1 0-2 1-2	3P M-A 0-1 1-3 1-1 4-6 2-8 0-2 0-1 0-0	M-A 0-0 0-0 0-0 3-3 0-0 0-0 0-0 0-0	OR 0 1 0 0 0 0 0 0 0	DR 3 5 3 4 4 3 0 0 2	3 6 3 4 5 3 0 0 2	PF 2 4 4 1 1 2 0 0 0 0	FD 0 3 1 3 1 2 2 0 1 0	2 21 5 19 10 0 0 0 2	1 2 6 3 6 2 1 0	2 5 1 2 5 1 0 0 0	0 1 1 1 0 0 0 0	BS 1 0 0 0 1 0 0 0 0 0 0 0 0 0	BA 0 0 0 0 0 2 0 0 0 1	0 -27 -9 -27 -28 -16 -17 -1	2 nd 3 rd	FT% Dead Shootii FG% 3PT% FT% 3PT% FT% FG% 3PT% FF% 3PT% FG% 3PT% FG% 3PT%	4-8 Ball Rebong By Post 8-16 2-6 0-0 9-15 2-4 0-0 4-16 3-6 3-3 3-13 1-6	50.0% punds: 4, 0
NO. 11 32 3 12 23 20 10 4 1 22 Tear	Skylar Forbes Liza Karlen Rose Nkumu Mackenzie Ha Jordan King Frannie Hotting Claire Kaifes Abbey Crackn Lee Volker Halle Vice	F G are G G ger	Min 17:24 30:36 29:01 39:10 38:11 19:03 15:38 03:33 06:27	FG M-A 1-4 10-17 2-3 6-12 4-15 0-4 0-1 0-2 1-2 0-0	3P M-A 0-1 1-3 1-1 4-6 2-8 0-2 0-1 0-0 0-0	M-A 0-0 0-0 3-3 0-0 0-0 0-0 0-0 0-0	OR 0 1 0 0 1 0 0 0 0 0 0 2	DR 3 5 3 4 4 4 3 0 0 2 0	TOT 3 6 3 4 5 3 0 0 2 0 2	PF 2 4 4 1 1 2 0 0 0 0 0 0	FD 0 3 1 3 1 2 2 0 1 0	2 21 5 19 10 0 0 0 2 0	1 2 6 3 6 2 1 0 0	2 5 1 2 5 1 0 0 0 0 0	0 1 1 1 1 0 0 0 0 0	BS 1 0 0 0 1 0 0 0 0 0 0 0 0 0 0	BA 0 0 0 0 0 2 0 0 0 1 0 0 3	0 -27 -9 -27 -28 -16 -17 -1 -5 0	2 nd 3 rd	FT% Dead Shootin FG% 3PT% FT% FT%	4-8 Ball Rebo ng By P 8-16 2-6 0-0 9-15 2-4 0-0 4-16 3-6 3-3 3-13 1-6 0-0	50.0% bunds: 4, 0
NO. 11 32 3 12 23 20 10 4 1 22	Skylar Forbes Liza Karlen Rose Nkumu Mackenzie Ha Jordan King Frannie Hotting Claire Kaifes Abbey Crackn Lee Volker Halle Vice	F G are G G ger	Min 17:24 30:36 29:01 39:10 38:11 19:03 15:38 03:33 06:27	FG M-A 1-4 10-17 2-3 6-12 4-15 0-4 0-1 0-2 1-2 0-0	3P M-A 0-1 1-3 1-1 4-6 2-8 0-2 0-1 0-0 0-0	M-A 0-0 0-0 3-3 0-0 0-0 0-0 0-0 0-0	OR 0 1 0 0 1 0 0 0 0 0 0 2	DR 3 5 3 4 4 4 3 0 0 2 0	TOT 3 6 3 4 5 3 0 0 2 0 2	PF 2 4 4 1 1 2 0 0 0 0 0 0	FD 0 3 1 3 1 2 2 0 1 0	2 21 5 19 10 0 0 0 2 0	1 2 6 3 6 2 1 0 0	2 5 1 2 5 1 0 0 0 0 0	0 1 1 1 1 0 0 0 0 0	BS 1 0 0 0 1 0 0 0 0 0 0 0 0 0 0	BA 0 0 0 0 0 2 0 0 0 1 0 0 3	0 -27 -9 -27 -28 -16 -17 -1 -5 0	2 nd 3 rd	FT% Dead Shootin FG% 3PT% FT% FG% 3PT% FT% FG% 3PT% FT% FG% 3PT% FT% FG% 3PT% FT% FG% FG% FG% FG%	4-8 Ball Reb 8-16 2-6 0-0 9-15 2-4 0-0 4-16 3-6 3-3 3-13 1-6 0-0 24-60	50.0% punds: 4, 0
NO. 11 32 3 12 23 20 10 4 1 22 Tear	Skylar Forbes Liza Karlen Rose Nkumu Mackenzie Ha Jordan King Frannie Hotting Claire Kaifes Abbey Crackn Lee Volker Halle Vice	F G are G G ger	Min 17:24 30:36 29:01 39:10 38:11 19:03 15:38 03:33 06:27	FG M-A 1-4 10-17 2-3 6-12 4-15 0-4 0-1 0-2 1-2 0-0	3P M-A 0-1 1-3 1-1 4-6 2-8 0-2 0-1 0-0 0-0	M-A 0-0 0-0 3-3 0-0 0-0 0-0 0-0 0-0	OR 0 1 0 0 1 0 0 0 0 0 0 2	DR 3 5 3 4 4 4 3 0 0 2 0	TOT 3 6 3 4 5 3 0 0 2 0 2	PF 2 4 4 1 1 2 0 0 0 0 0 0	FD 0 3 1 3 1 2 2 0 1 0	2 21 5 19 10 0 0 0 2 0	1 2 6 3 6 2 1 0 0	2 5 1 2 5 1 0 0 0 0 0	0 1 1 1 1 0 0 0 0 0	BS 1 0 0 0 1 0 0 0 0 0 0 0 0 0 0	BA 0 0 0 0 0 2 0 0 0 1 0 0 3	0 -27 -9 -27 -28 -16 -17 -1 -5 0	2 nd 3 rd	FT% Dead Shootii FG% 3PT% FT% FG% 3PT% FT% FG% 3PT% FT% FG% 3PT% FF% FG% 3PT% FT% FF% FF% FF%	4-8 Ball Reb 8-16 2-6 0-0 9-15 2-4 0-0 4-16 3-6 3-3 3-13 1-6 0-0 24-60 8-22 3-3	50.0% punds: 4, 0
NO. 11 32 3 12 23 20 10 4 1 22 Tear	Skylar Forbes Liza Karlen Rose Nkumu Mackenzie Ha Jordan King Frannie Hotting Claire Kaifes Abbey Crackn Lee Volker Halle Vice	F G are G G ger	Min 17:24 30:36 29:01 39:10 38:11 19:03 15:38 03:33 06:27	FG M-A 1-4 10-17 2-3 6-12 4-15 0-4 0-1 0-2 1-2 0-0	3P M-A 0-1 1-3 1-1 4-6 2-8 0-2 0-1 0-0 0-0 8-22	M-A 0-0 0-0 0-0 3-3 0-0 0-0 0-0 0-0 0-0 0-0	OR 0 1 0 0 1 0 0 0 0 0 0 2	DR 3 5 3 4 4 3 0 0 2 0 0 24	3 6 3 4 5 3 0 0 2 0 2 28	PF 2 4 4 1 1 2 0 0 0 0 0 14	FD 0 3 1 3 1 2 2 0 1 0 0 13	2 21 5 19 10 0 0 0 2 0 0 5 9	1 2 6 3 6 2 1 0 0 0 0 T	2 5 1 2 5 1 0 0 0 0 0	0 1 1 1 0 0 0 0 0 0	8S 1 0 0 0 1 1 0 0 0 0 0 0 0 Foul	BA 0 0 0 0 0 2 0 0 0 1 0 0 3	0 -27 -9 -27 -28 -16 -17 -1 -5 0	2 nd 3 rd	FT% Dead Shootii FG% 3PT% FT% FG% 3PT% FT% FG% 3PT% FT% FG% 3PT% FF% FG% 3PT% FT% FF% FF% FF%	4-8 Ball Reb 8-16 2-6 0-0 9-15 2-4 0-0 4-16 3-6 3-3 3-13 1-6 0-0 24-60 8-22 3-3	50.0% punds: 4, 0 punds: 50.0% 50.0% 50.0% 50.0% 100% 23.1% 16.7% 0% 40.0% 36.4% 100.0%
NO. 11 32 3 12 23 20 10 4 1 22 Tear	Name Skylar Forbes Liza Karlen Rose Nkumu Mackenzie Ha Jordan King Frannie Hottin Claire Karles Abbey Crackn Lee Volker Halle Vice	F G G G G G G G G G G G G G G G G G G G	Min 17:24 30:36 29:01 39:10 38:11 19:03 15:38 03:33 06:27 00:57	FG M-A 1-4 10-17 2-3 6-12 4-15 0-4 0-1 0-2 1-2 0-0	3P M-A 0-1 1-3 1-1 4-6 2-8 0-2 0-1 0-0 0-0 0-0 8-22	M-A 0-0 0-0 0-0 0-0 3-3 0-0 0-0 0-0 0-0 0-0	OR 0 1 0 0 1 0 0 0 0 0 0 2	DR 3 5 3 4 4 3 0 0 2 0 0 24 Cor	3 6 3 4 5 3 0 0 2 2 0 2 28	PF 2 4 4 1 1 2 0 0 0 0 0 14	FD 0 3 1 3 1 2 2 0 1 0 0 13	2 21 5 19 10 0 0 0 2 0 0 59	1 2 6 3 6 2 1 0 0 0 21 To	2 5 1 2 5 1 0 0 0 0 0 0	0 1 1 1 0 0 0 0 0 0 0 0	8S 1 0 0 0 0 1 1 0 0 0 0 0 0 0 Foul	BA 0 0 0 0 0 2 0 0 0 1 0 0 3	0 -27 -9 -27 -28 -16 -17 -1 -5 0	2 nd 3 rd	FT% Dead Shootii FG% 3PT% FT% FG% 3PT% FT% FG% 3PT% FT% FG% 3PT% FF% FG% 3PT% FT% FF% FF% FF%	4-8 Ball Reb 8-16 2-6 0-0 9-15 2-4 0-0 4-16 3-6 3-3 3-13 1-6 0-0 24-60 8-22 3-3	50.0% punds: 4, 0 punds: 50.0% 50.0% 50.0% 50.0% 100% 23.1% 16.7% 0% 40.0% 36.4% 100.0%
NO. 11 32 3 12 23 10 4 1 22 Tear	Name Skylar Forbes Liza Karlen Rose Nkumu Mackenzie Ha Jordan King Frannie Hottin Claire Kaifes Abbey Crackn Lee Volker Halle Vice That Rose Name Best Head	Gare G G G G G G G G G G G G G G G G G G G	Min 17:24 30:36 29:01 39:10 38:11 19:03 15:38 06:27 00:57	FG M-A 1-4 10-17 2-3 6-12 4-15 0-4 0-1 0-2 1-2 0-0 24-60	3P M-A 0-1 1-3 1-1 4-6 2-8 0-2 0-1 0-0 0-0 0-0 0-0	M-A 0-0 0-0 0-0 0-0 3-3 0-0 0-0 0-0 0-0 0-0	OR 0 1 0 0 1 0 0 0 0 0 0 2	DR 3 5 3 4 4 3 0 0 2 0 0 24 Cor 24	3 6 3 4 5 3 0 0 2 2 0 2 28 Max 9 9	PF 2 4 4 1 1 2 0 0 0 0 0 14	FD 0 3 1 3 1 2 2 0 1 0 0 13	2 21 5 19 10 0 0 0 2 0 0 5 9	1 2 6 3 6 2 1 0 0 0 21 To	2 5 1 2 5 1 0 0 0 0 0	0 1 1 1 0 0 0 0 0 0 0 0	8S 1 0 0 0 0 1 1 0 0 0 0 0 0 0 Foul	BA 0 0 0 0 0 2 0 0 0 1 0 0 3	0 -27 -9 -27 -28 -16 -17 -1 -5 0	2 nd 3 rd	FT% Dead Shootii FG% 3PT% FT% FG% 3PT% FT% FG% 3PT% FT% FG% 3PT% FF% FG% 3PT% FT% FF% FF% FF%	4-8 Ball Reb 8-16 2-6 0-0 9-15 2-4 0-0 4-16 3-6 3-3 3-13 1-6 0-0 24-60 8-22 3-3	50.0% punds: 4, 0 punds: 50.0% 50.0% 50.0% 50.0% 100% 23.1% 16.7% 0% 40.0% 36.4% 100.0%
NO. 11 32 3 12 23 20 10 4 1 22 Tear Tota	Name Skylar Forbes Skylar Forbes Liza Karlen Rose Nkumu Mackenzie He Jordan King Frannie Hotlin Claire Kalfes Abbey Crackn Lee Volker Halle Vice n Jes	F G G G G G G G G G G G G G G G G G G G	Min 17:24 30:36 29:01 39:10 38:11 19:03 15:38 03:33 06:27 00:57	FG M-A 1-4 10-17 2-3 6-12 4-15 0-4 0-1 0-2 1-2 0-0 24-60	3P M-A 0-1 1-3 1-1 4-6 2-8 0-2 0-1 0-0 0-0 0-0 0-0	M-A 0-0 0-0 0-0 0-0 0-0 0-0 0-0 0-0 0-0 0	OR 0 1 0 0 0 0 0 0 2 4	DR 3 5 3 4 4 3 0 0 2 0 0 24 Cor 24 38	3 6 3 4 5 5 3 0 0 2 2 0 2 28 Market M	PF 2 4 4 1 1 2 0 0 0 0 0 14	FD 0 3 1 3 1 2 2 0 1 0 0 13	2 21 5 19 10 0 0 0 2 0 0 59	1 2 6 3 6 2 1 0 0 0 21 To	2 5 1 2 5 1 0 0 0 0 0 0	0 1 1 1 0 0 0 0 0 0 0 0	8S 1 0 0 0 0 1 1 0 0 0 0 0 0 0 Foul	BA 0 0 0 0 0 2 0 0 0 1 0 0 3	0 -27 -9 -27 -28 -16 -17 -1 -5 0	2 nd 3 rd	FT% Dead Shootii FG% 3PT% FT% FG% 3PT% FT% FG% 3PT% FT% FG% 3PT% FF% FG% 3PT% FT% FF% FF% FF%	4-8 Ball Reb 8-16 2-6 0-0 9-15 2-4 0-0 4-16 3-6 3-3 3-13 1-6 0-0 24-60 8-22 3-3	50.0% punds: 4, 0 punds: 50.0% 50.0% 50.0% 50.0% 100% 23.1% 16.7% 0% 40.0% 36.4% 100.0%
NO. 11 32 3 12 23 20 10 4 1 22 Tear Tota	Name Skylar Forbes Skylar Forbes Liza Karlen Rose Nkumu Mackerzie Ha Jordanz king Frannie Hottin Claire Kafles Abbey Cracket Lee Volker Halle Vice Halle Vice Rose Halle Vice Ha	F G G G G G G G G G G G G G G G G G G G	Min 17:24 30:36 29:01 39:10 38:11 19:03 15:38 06:27 00:57	FG M-A 10-17 2-3 6-12 4-15 0-4 0-1 0-2 1-2 0-0 24-60 Pa Tu Pa Se	3P M-A 0-1 1-3 1-1 4-6 2-8 0-2 0-1 0-0 0-0 0-0 8-22 sints fr	M-A 0-0 0-0 0-0 0-0 3-3 0-0 0-0 0-0 0-0 0-0	OR 0 1 0 0 0 0 0 0 2 4	DR 3 5 3 4 4 3 0 0 2 0 0 24 Cor 24 38 6	3 6 3 4 5 3 0 0 2 2 0 2 28 16 0 0 0 0 0 0 0 0 0 0 0 0 0 0 0 0 0 0	PF 2 4 4 1 1 2 0 0 0 0 0 14	Peri	2 21 5 19 10 0 0 0 2 0 0 59	1 2 6 3 6 2 1 0 0 0 21 Toy Pe	2 5 1 2 5 1 0 0 0 0 0 0 0 16	0 1 1 1 0 0 0 0 0 0 0 0 0	8S 1 0 0 0 0 1 0 0 0 0 0 0 0 0 0 0 0 0 0	BA 0 0 0 0 0 2 0 0 0 1 0 0 3	0 -27 -9 -27 -28 -16 -17 -1 -5 0	2 nd 3 rd	FT% Dead Shootii FG% 3PT% FT% FG% 3PT% FT% FG% 3PT% FT% FG% 3PT% FF% FG% 3PT% FT% FF% FF% FF%	4-8 Ball Reb 8-16 2-6 0-0 9-15 2-4 0-0 4-16 3-6 3-3 3-13 1-6 0-0 24-60 8-22 3-3	50.0% punds: 4, 0 punds: 50.0% 50.0% 50.0% 50.0% 100% 23.1% 16.7% 0% 40.0% 36.4% 100.0%
NO. 11 32 3 12 23 20 10 4 1 22 Tear Tota	Name Skylar Forbes Skylar Forbes Liza Karlen Rose Nkumu Mackenzie He Jordan King Frannie Hotlin Claire Kalfes Abbey Crackn Lee Volker Halle Vice n Jes	F G G G G G G G G G G G G G G G G G G G	Min 17:24 30:36 29:01 39:10 38:11 19:03 15:38 06:27 00:57	FG M-A 1-4 10-17 2-3 6-12 4-15 0-4 0-1 1-2 0-0 24-60 Pc Tu Tu Se Fa	3P M-A 0-1 1-3 1-1 4-6 2-8 0-2 0-1 0-0 0-0 0-0 0-0	M-A 0-0 0-0 0-0 0-0 3-3 0-0 0-0 0-0 0-0 0-0	OR 0 1 0 0 0 0 0 0 2 4	DR 3 5 3 4 4 3 0 0 2 0 0 24 Cor 24 38	3 6 3 4 5 5 3 0 0 2 2 0 2 28 Market M	PF 2 4 4 1 1 2 0 0 0 0 0 14	Peri	2 21 5 19 10 0 0 0 2 0 0 59	1 2 6 3 6 2 1 0 0 0 21 Toy Pe	2 5 1 2 5 1 0 0 0 0 0 0 0 16	0 1 1 1 0 0 0 0 0 0 0 0 0	8S 1 0 0 0 0 1 0 0 0 0 0 0 0 0 0 0 0 0 0	BA 0 0 0 0 0 2 0 0 0 1 0 0 3	0 -27 -9 -27 -28 -16 -17 -1 -5 0	2 nd 3 rd	FT% Dead Shootii FG% 3PT% FT% FG% 3PT% FT% FG% 3PT% FT% FG% 3PT% FF% FG% 3PT% FT% FF% FF% FF%	4-8 Ball Reb 8-16 2-6 0-0 9-15 2-4 0-0 4-16 3-6 3-3 3-13 1-6 0-0 24-60 8-22 3-3	50.0% punds: 4, 0 punds: 50.0% 50.0% 50.0% 50.0% 100% 23.1% 16.7% 0% 40.0% 36.4% 100.0%

Game 20: #8 UConn 85, Marquette 59

2023-24 UCONN WOMEN'S BASKETBALL UCONN HIGHS

POINTS	111		at Toronto Metro (CAN) (12/20/2023
	102		Dayton (11/08/2023)
	95		Marquette (12/31/2023)
	94		at Creighton (01/03/2024)
	92		at St. John's (NY) (01/13/2024)
FIELD GOALS MADE	42		at Toronto Metro (CAN) (12/20/2023
	39		Dayton (11/08/2023)
FIELD GOAL ATTEMPTS	79		Providence (01/10/2024)
	78		Dayton (11/08/2023)
FIELD GOAL PERCENTAGE	.644	(38-59)	
	.627	(42-67)	at Toronto Metro (CAN) (12/20/2023
3 PT FG MADE	12		Butler (12/18/2023)
	11		at Marquette (01/23/2024)
3 PT FG ATTEMPTS	31		Providence (01/10/2024)
	27		Butler (12/18/2023)
3 PT FG PERCENTAGE	.647	(11-17)	at Marquette (01/23/2024)
	.600	(9-15)	at St. John's (NY) (01/13/2024)
FREE THROWS MADE	23		DePaul (01/20/2024)
	21		at Creighton (01/03/2024)
FREE THROW ATTEMPTS	27		at Toronto Metro (CAN) (12/20/2023
	26		at Creighton (01/03/2024)
FREE THROW PERCENTAGE	.958	(23-24)	DePaul (01/20/2024)
	.923	(12-13)	at Georgetown (01/07/2024)
REBOUNDS	49		at Toronto Metro (CAN) (12/20/2023
	49		Dayton (11/08/2023)
ASSISTS	33		at Toronto Metro (CAN) (12/20/2023
	28		at St. John's (NY) (01/13/2024)
STEALS	20		Providence (01/10/2024)
	19		at Toronto Metro (CAN) (12/20/2023
BLOCKED SHOTS	9		Maryland (11/16/2023)
	7		Louisville (12/16/2023)
TURNOVERS	21		at Texas (12/03/2023)
	20		Louisville (12/16/2023)
FOULS	22		at NC State (11/12/2023)
	21		vs Kansas (N) (11/25/2023)

OPPONENT HIGHS

			:
POINTS	92		at NC State (11/12/2023)
	80		at Texas (12/03/2023)
	78		vs UCLA (N) (11/24/2023)
	64		Marquette (12/31/2023)
	64		vs North Carolina (N) (12/10/2023)
FIELD GOALS MADE	31		at Texas (12/03/2023)
	31		at NC State (11/12/2023)
FIELD GOAL ATTEMPTS	68		vs North Carolina (N) (12/10/2023)
	68		at Texas (12/03/2023)
FIELD GOAL PERCENTAGE	.525	(31-59)	at NC State (11/12/2023)
	.490	(25-51)	Butler (12/18/2023)
3 PT FG MADE	12		vs UCLA (N) (11/24/2023)
	11		at Seton Hall (01/17/2024)
3 PT FG ATTEMPTS	36		at Toronto Metro (CAN) (12/20/2023)
	35		DePaul (01/20/2024)
3 PT FG PERCENTAGE	.625	(10-16)	Butler (12/18/2023)
	.480	(12-25)	vs UCLA (N) (11/24/2023)
FREE THROWS MADE	22		at NC State (11/12/2023)
	18		at Creighton (01/03/2024)
FREE THROW ATTEMPTS	28		at NC State (11/12/2023)
	24		vs Kansas (N) (11/25/2023)
FREE THROW PERCENTAGE	1.000	(3-3)	at Marquette (01/23/2024)
	.857	(18-21)	at Creighton (01/03/2024)
	.857	(12-14)	vs UCLA (N) (11/24/2023)
REBOUNDS	45		Providence (01/10/2024)
	44		at Georgetown (01/07/2024)
	44		vs UCLA (N) (11/24/2023)
ASSISTS	21		at Marquette (01/23/2024)
	19		Butler (12/18/2023)
STEALS	13		Ball St. (12/06/2023)
	12		Louisville (12/16/2023)
BLOCKED SHOTS	6		at NC State (11/12/2023)
	4		Marquette (12/31/2023)
TURNOVERS	30		at Toronto Metro (CAN) (12/20/2023)
	28		Providence (01/10/2024)
FOULS	24		DePaul (01/20/2024)
	21		at Toronto Metro (CAN) (12/20/2023)
	21		Louisville (12/16/2023)
	21		Maryland (11/16/2023)

UCONN LOWS

POINTS	62		at Minnesota (11/19/2023)
	67		vs UCLA (N) (11/24/2023)
	68		at Texas (12/03/2023)
	71		vs Kansas (N) (11/25/2023)
	76		vs North Carolina (N) (12/10/2023)
FIELD GOALS MADE	22		vs UCLA (N) (11/24/2023)
	26		at Texas (12/03/2023)
	26		vs Kansas (N) (11/25/2023)
	26		at Minnesota (11/19/2023)
FIELD GOAL ATTEMPTS	44		at Texas (12/03/2023)
	49		at Seton Hall (01/17/2024)
FIELD GOAL PERCENTAGE	.333	(22-66)	vs UCLA (N) (11/24/2023)
	.441	(26-59)	at Minnesota (11/19/2023)
3 PT FG MADE	3		DePaul (01/20/2024)
	3		vs Kansas (N) (11/25/2023)
	3		at Minnesota (11/19/2023)
3 PT FG ATTEMPTS	10		at Texas (12/03/2023)
	11		vs Kansas (N) (11/25/2023)
3 PT FG PERCENTAGE	.200	(3-15)	at Minnesota (11/19/2023)
	.214	(3-14)	DePaul (01/20/2024)
FREE THROWS MADE	4		at Marquette (01/23/2024)
	4		Providence (01/10/2024)
FREE THROW ATTEMPTS	7		Providence (01/10/2024)
	8		at Marquette (01/23/2024)
	8		at St. John's (NY) (01/13/2024)
FREE THROW PERCENTAGE	.500	(4-8)	at Marquette (01/23/2024)
	.571	(4-7)	Providence (01/10/2024)
REBOUNDS	27		at Georgetown (01/07/2024)
	29		at Texas (12/03/2023)
	29		at NC State (11/12/2023)
ASSISTS	9		vs UCLA (N) (11/24/2023)
	14		vs Kansas (N) (11/25/2023)
	14		at Minnesota (11/19/2023)
STEALS	4		at Texas (12/03/2023)
	5		at Seton Hall (01/17/2024)
BLOCKED SHOTS	0		at St. John's (NY) (01/13/2024)
	0		at NC State (11/12/2023)
TURNOVERS	7		Marquette (12/31/2023)
	8		at Marquette (01/23/2024)
	8		Providence (01/10/2024)
	8		at Georgetown (01/07/2024)
	8		Butler (12/18/2023)
	8		Dayton (11/08/2023)
FOULS	10		at Toronto Metro (CAN) (12/20/202
	13		at Marquette (01/23/2024)
	13		Rutler (12/18/2023)

OPPONENT LOWS

POINTS	34		at Toronto Metro (CAN) (12/20/2023)
	41		Providence (01/10/2024)
	44		at Minnesota (11/19/2023)
	48		Maryland (11/16/2023)
	49		at St. John's (NY) (01/13/2024)
FIELD GOALS MADE	12		at Toronto Metro (CAN) (12/20/2023)
	14		Providence (01/10/2024)
	14		at Creighton (01/03/2024)
FIELD GOAL ATTEMPTS	50		at St. John's (NY) (01/13/2024)
	51		Butler (12/18/2023)
FIELD GOAL PERCENTAGE	.188	(12-64)	at Toronto Metro (CAN) (12/20/2023)
	.250	(14-56)	at Creighton (01/03/2024)
3 PT FG MADE	3		vs North Carolina (N) (12/10/2023)
	4		at St. John's (NY) (01/13/2024)
	4		Providence (01/10/2024)
	4		at Creighton (01/03/2024)
	4		Louisville (12/16/2023)
	4		vs Kansas (N) (11/25/2023)
3 PT FG ATTEMPTS	10		vs North Carolina (N) (12/10/2023)
	15		Providence (01/10/2024)
	15		Louisville (12/16/2023)
	15		at Texas (12/03/2023)
3 PT FG PERCENTAGE	.167	(4-24)	at Creighton (01/03/2024)
	.176	(6-34)	at Minnesota (11/19/2023)
FREE THROWS MADE	2	(==:,	Butler (12/18/2023)
	3		at Marquette (01/23/2024)
	3		at St. John's (NY) (01/13/2024)
	3		at Toronto Metro (CAN) (12/20/2023)
FREE THROW ATTEMPTS	3		at Marquette (01/23/2024)
	5		at St. John's (NY) (01/13/2024)
	5		at Toronto Metro (CAN) (12/20/2023)
FREE THROW PERCENTAGE	.286	(2-7)	Butler (12/18/2023)
	.500	(9-18)	Providence (01/10/2024)
	.500	(5-10)	vs North Carolina (N) (12/10/2023)
REBOUNDS	14	(5 20)	at St. John's (NY) (01/13/2024)
	20		at Seton Hall (01/17/2024)
ASSISTS	4		Providence (01/10/2024)
7.55.5.5	7		Dayton (11/08/2023)
STEALS	2		Providence (01/10/2024)
	2		at Georgetown (01/07/2024)
BLOCKED SHOTS	0		at St. John's (NY) (01/13/2024)
DECCRED SHOTS	0		Ball St. (12/06/2023)
	0		vs UCLA (N) (11/24/2023)
	0		at Minnesota (11/19/2023)
			Marquette (12/31/2023)
TURNOVERS	0		
TURNOVERS	9		
TURNOVERS	9 9 10		at Texas (12/03/2023) Butler (12/18/2023)

2023-24 UCONN WOMEN'S BASKETBALL UCONN INDIVIDUAL HIGHS | OPPONENT INDIVIDUAL HIGHS

POINTS	32		Paige Bueckers at Seton Hall (01/17/2024)
	31		Paige Bueckers vs UCLA (N) (11/24/2023)
	27		Paige Bueckers at NC State (11/12/2023)
	26		Paige Bueckers at Marquette (01/23/2024)
	26		Aaliyah Edwards at Toronto Metro (CAN) (12/20/202:
FIELD GOALS MADE	26 12		Paige Bueckers vs North Carolina (N) (12/10/2023) Paige Bueckers at Seton Hall (01/17/2024)
FIELD GOALS MADE	11		Paige Bueckers at Seton Hall (01/17/2024) Paige Bueckers at Marquette (01/23/2024)
	11		Paige Buckers vs North Carolina (N) (12/10/2023)
	11		Paige Bueckers at NC State (11/12/2023)
FIELD GOAL ATTEMPTS	23		Paige Bueckers vs UCLA (N) (11/24/2023)
	19		Ashlynn Shade vs DePaul (01/20/2024)
FIELD GOAL PERCENTAGE (min 5 made)	.889	(8-9)	Paige Bueckers at St. John's (NY) (01/13/2024)
	.857	(6-7)	Ashlynn Shade at Marquette (01/23/2024)
3 PT FG MADE	5		Paige Bueckers vs UCLA (N) (11/24/2023)
	4		Paige Bueckers at Marquette (01/23/2024)
	4		Paige Bueckers at Seton Hall (01/17/2024)
	4		KK Arnold at Seton Hall (01/17/2024)
	4		Nika Muhl at Georgetown (01/07/2024) Paige Bueckers at Creighton (01/03/2024)
	4		Paige Bueckers at Creighton (01/03/2024)
	4		Ashlynn Shade at Toronto Metro (CAN) (12/20/2023)
	4		Ashlynn Shade vs Butler (12/18/2023)
	4		Paige Bueckers vs Louisville (12/16/2023)
	4		Nika Muhl vs North Carolina (N) (12/10/2023)
	4		Qadence Samuels at NC State (11/12/2023)
3 PT FG ATTEMPTS	11		Paige Bueckers vs UCLA (N) (11/24/2023)
	10		Ashlynn Shade vs Butler (12/18/2023)
3 PT FG PERCENTAGE (min 2 made)	1.000	(3-3)	Ashlynn Shade at Marquette (01/23/2024)
	1.000	(2-2)	Paige Bueckers at St. John's (NY) (01/13/2024)
FREE THROWS MADE	1.000	(2-2)	Paige Bueckers vs Kansas (N) (11/25/2023) Aaliyah Edwards vs DePaul (01/20/2024)
FREE THROWS MADE	8		Aaliyah Edwards at Toronto Metro (CAN) (12/20/202
	8		Aubrey Griffin vs Kansas (N) (11/25/2023)
	8		Paige Bueckers vs UCLA (N) (11/24/2023)
FREE THROW ATTEMPTS	10		Aaliyah Edwards vs DePaul (01/20/2024)
	9		Aaliyah Edwards at Toronto Metro (CAN) (12/20/202:
FREE THROW PERCENTAGE (min 3 made)	9	(10-10)	Aaliyah Edwards at Toronto Metro (CAN) (12/20/202
	9 9 1.000 1.000	(8-8)	Aaliyah Edwards at Toronto Metro (CAN) (12/20/202: Paige Bueckers vs UCLA (N) (11/24/2023) Aaliyah Edwards vs DePaul (01/20/2024) Aubrey Griffin vs Kansas (N) (11/25/2023)
	9 9 1.000 1.000 1.000	(8-8) (5-5)	Aaliyah Edwards at Toronto Metro (CAN) (12/20/202: Paige Bueckers vs UCLA (N) (11/24/2023) Aaliyah Edwards vs DePaul (01/20/2024) Aubrey Griffin vs Kansas (N) (11/25/2023) Paige Bueckers vs DePaul (01/20/2024)
	9 9 1.000 1.000 1.000 1.000	(8-8) (5-5) (5-5)	Aaliyah Edwards at Toronto Metro (CAN) (12/20/202: Paige Bueckers vs UCLA (N) (11/24/2023) Aaliyah Edwards vs DePaul (01/20/2024) Aubrey Griffin vs Kansas (N) (11/25/2023) Paige Bueckers vs DePaul (01/20/2024) Ashlynn Shade at Creighton (01/03/2024)
	9 9 1.000 1.000 1.000 1.000 1.000	(8-8) (5-5) (5-5) (4-4)	Aaliyah Edwards at Toronto Metro (CAN) (12/20/202: Paige Bueckers vs UCLA (N) (11/24/2023) Aaliyah Edwards vs DePaul (01/20/2024) Aubrey Griffin vs Kansas (N) (11/25/2023) Paige Bueckers vs DePaul (01/20/2024) Ashlynn Shade at Creighton (01/03/2024) Paige Bueckers at St. John's (NY) (01/13/2024)
	9 9 1.000 1.000 1.000 1.000 1.000	(8-8) (5-5) (5-5) (4-4) (4-4)	Aaliyah Edwards at Toronto Metro (CAN) (12/20/202: Paige Bueckers vs UCLA (N) (11/24/2023) Aaliyah Edwards vs DePaul (01/20/2024) Aubrey Griffin vs Kansas (N) (11/25/2023) Paige Bueckers vs DePaul (01/20/2024) Ashlynn Shade at Creighton (01/03/2024) Paige Bueckers at St. John's (NY) (01/13/2024) Aaliyah Edwards at Georgetown (01/07/2024)
	9 9 1.000 1.000 1.000 1.000 1.000 1.000	(8-8) (5-5) (5-5) (4-4) (4-4) (4-4)	Aaliyah Edwards at Toronto Metro (CAN) (12/20/202: Paige Bueckers vs UCLA (N) (11/24/2023) Aaliyah Edwards vs DePaul (01/20/2024) Aubrey Griffin vs Kansas (N) (11/25/2023) Paige Bueckers vs DePaul (01/20/2024) Ashlynn Shade at Creighton (01/03/2024) Paige Bueckers at St. John's (NY) (01/13/2024) Paige Bueckers at St. John's (NY) (01/13/2024) Aubrey Griffin at Creighton (01/03/2024)
	9 9 1.000 1.000 1.000 1.000 1.000	(8-8) (5-5) (5-5) (4-4) (4-4)	Aaliyah Edwards at Toronto Metro (CAN) (12/20/202: Paige Buckkers vs ULA (N) (11/24/2023) Aaliyah Edwards vs DePaul (01/20/2024) Aubrey Griffin vs Kansas (N) (11/25/2023) Paige Bueckers vs DePaul (01/20/2024) Ashlynn Shade at Creightno (10/103/2024) Paige Bueckers at St. John's (NY) (01/13/2024) Aaliyah Edwards at Georgetown (01/07/2024) Aubrey Griffin at Creighton (01/03/2024) Paige Bueckers at Creighton (01/03/2024)
	9 9 1.000 1.000 1.000 1.000 1.000 1.000 1.000	(8-8) (5-5) (5-5) (4-4) (4-4) (4-4) (4-4)	Aaliyah Edwards at Toronto Metro (CAN) (12/20/202: Paige Bueckers vs UCLA (N) (11/24/2023) Aaliyah Edwards vs DePaul (01/20/2024) Aubrey Griffin vs Kansas (N) (11/25/2023) Paige Bueckers vs DePaul (01/20/2024) Ashlynn Shade at Creighton (01/03/2024) Paige Bueckers at St. John's (NY) (01/13/2024) Paige Bueckers at St. John's (NY) (01/13/2024) Aubrey Griffin at Creighton (01/03/2024)
	9 9 1.000 1.000 1.000 1.000 1.000 1.000 1.000 1.000 1.000	(8-8) (5-5) (5-5) (4-4) (4-4) (4-4) (4-4) (4-4) (3-3) (3-3)	Aaliyah Edwards at Toronto Metro (CAN) (12/20/202: Paige Buckkers vs ULA (N) (11/24/2023) Aaliyah Edwards vs DePaul (01/20/2024) Aubrey Griffin vs Kansas (N) (11/25/2023) Paige Bueckers vs DePaul (01/20/2024) Ashlynn Shade at Creightno (10/103/2024) Paige Bueckers at St. John's (NY) (01/13/2024) Aaliyah Edwards at Georgetown (01/07/2024) Aubrey Griffin at Creighton (01/03/2024) Paige Bueckers at Creighton (01/03/2024) Ashlynn Shade vs Marquette (12/31/2023) Ashlynn Shade vs DePaul (01/20/2024) Aaliyah Edwards vs Marquette (12/31/2023)
	9 9 1.000 1.000 1.000 1.000 1.000 1.000 1.000 1.000 1.000 1.000	(8-8) (5-5) (5-5) (4-4) (4-4) (4-4) (4-4) (3-3) (3-3) (3-3)	Aaliyah Edwards at Toronto Metro (CAN) (12/20/202: Paige Bueckers vs UCLA (N) (11/24/2023) Aaliyah Edwards vs DePaul (01/20/2024) Aubrey Griffin vs Kansas (N) (11/25/2023) Paige Bueckers vs DePaul (01/20/2024) Ashlyan Shade at Creighton (01/03/2024) Paige Bueckers at St. John's (NY) (01/13/2024) Aaliyah Edwards at Georgetown (01/07/2024) Aubrey Griffin at Creighton (01/03/2024) Paige Bueckers at Creighton (01/03/2024) Ashlyan Shade vs Marquette (12/31/2023) Ashlynn Shade vs Marquette (12/31/2023) Ashlyan Shade vs DePaul (01/20/2024) Aaliyah Edwards vs Marquette (12/31/2023) Paige Bueckers at Toronto Metro (CAN) (12/20/2023)
FREE THROW PERCENTAGE (min 3 made)	9 9 1.000 1.000 1.000 1.000 1.000 1.000 1.000 1.000 1.000 1.000 1.000 1.000	(8-8) (5-5) (5-5) (4-4) (4-4) (4-4) (4-4) (4-4) (3-3) (3-3)	Aaliyah Edwards at Toronto Metro (CAN) (12/20/202: Paige Bueckers vs UCLA (N) (11/24/2023) Aaliyah Edwards vs DePaul (01/20/2024) Aubrey Griffin vs Kansas (N) (11/25/2023) Paige Bueckers vs DePaul (01/20/2024) Ashlynn Shade at Creightno (10/103/2024) Paige Bueckers at St. John's (NY) (01/13/2024) Aaliyah Edwards at Georgetown (01/07/2024) Aaliyah Edwards at Georgetown (01/07/2024) Paige Bueckers at St. John's (NY) (01/13/2024) Ashlynn Shade vs Marquette (12/31/2023) Ashlynn Shade vs DePaul (01/20/2024) Aaliyah Edwards vs Marquette (12/31/2023) Aaliyah Edwards vs Marquette (12/31/2023) Paige Bueckers at Toronto Metro (CAN) (12/20/2023) Aubrey Griffin vs Butter (12/18/2023)
	9 9 9 1.000 1.000 1.000 1.000 1.000 1.000 1.000 1.000 1.000 1.000 1.000 1.000	(8-8) (5-5) (5-5) (4-4) (4-4) (4-4) (4-4) (3-3) (3-3) (3-3)	Aaliyah Edwards at Toronto Metro (CAN) (12/20/202: Paige Bueckers vs UCLA (N) (11/24/2023) Aaliyah Edwards vs DePaul (01/20/2024) Aubrey Griffin vs Kansas (N) (11/25/2023) Paige Bueckers vs DePaul (01/20/2024) Ashlynn Shade at Creighton (01/03/2024) Paige Bueckers at St. John's (NY) (01/13/2024) Aaliyah Edwards at Georgetown (01/07/2024) Aubrey Griffin at Creighton (01/03/2024) Paige Bueckers at Creighton (01/03/2024) Ashlynn Shade vs Marquette (12/31/2023) Ashlynn Shade vs Marquette (12/31/2023) Paige Bueckers at Toronto Metro (CAN) (12/20/2023) Aubrey Griffin vs Butler (12/18/2023) Aubrey Griffin vs Butler (12/18/2023)
FREE THROW PERCENTAGE (min 3 made)	9 9 9 1.000 1.000 1.000 1.000 1.000 1.000 1.000 1.000 1.000 1.000 1.000 1.000	(8-8) (5-5) (5-5) (4-4) (4-4) (4-4) (4-4) (3-3) (3-3) (3-3)	Aaliyah Edwards at Toronto Metro (CAN) (12/20/202: Paige Bueckers vs UCLA (N) (11/24/2023) Aaliyah Edwards vs DePaul (01/20/2024) Aubrey Griffin vs Kansas (N) (11/25/2023) Paige Bueckers vs DePaul (01/20/2024) Ashlyan Shade at Creighton (01/03/2024) Paige Bueckers at St. John's (NY) (01/13/2024) Paige Bueckers at St. John's (NY) (01/13/2024) Aaliyah Edwards at Georgetown (01/07/2024) Aubrey Griffin at Creighton (01/03/2024) Paige Bueckers at Creighton (01/03/2024) Ashlynn Shade vs Marquette (12/31/2023) Ashlynn Shade vs Marquette (12/31/2023) Ashlynn Shade vs Marquette (12/31/2023) Aubrey Griffin vs Butter (12/18/2023) Aubrey Griffin vs Butter (12/18/2023) Aaliyah Edwards vs Marquette (01/23/2024)
FREE THROW PERCENTAGE (min 3 made)	9 9 9 1.000	(8-8) (5-5) (5-5) (4-4) (4-4) (4-4) (4-4) (3-3) (3-3) (3-3)	Aaliyah Edwards at Toronto Metro (CAN) (12/20/202: Paige Bueckers vs UCLA (N) (11/24/2023) Aaliyah Edwards vs DePaul (01/20/2024) Aubrey Griffin vs Kansas (N) (11/25/2023) Paige Bueckers vs DePaul (01/20/2024) Ashlynn Shade at Creightno (10/103/2024) Paige Bueckers at St. John's (NY) (01/13/2024) Aaliyah Edwards at Georgetown (01/07/2024) Aaliyah Edwards at Georgetown (01/07/2024) Paige Bueckers at St. John's (NY) (01/13/2024) Aaliyah Edwards vs Harquette (12/31/2023) Ashlynn Shade vs DePaul (01/07/2024) Aaliyah Edwards vs Marquette (12/31/2023) Aubrey Griffin vs Maryland (11/16/2023) Aubrey Griffin vs Maryland (11/16/2023) Auliyah Edwards vs Marquette (12/31/2024) Aaliyah Edwards vs Marquette (12/31/2024)
FREE THROW PERCENTAGE (min 3 made)	9 9 9 1.000 1.000 1.000 1.000 1.000 1.000 1.000 1.000 1.000 1.000 1.000 1.000	(8-8) (5-5) (5-5) (4-4) (4-4) (4-4) (4-4) (3-3) (3-3) (3-3)	Aaliyah Edwards at Toronto Metro (CAN) (12/20/202) Paige Bueckers vs UCLA (N) (11/24/2023) Aaliyah Edwards vs DePaul (01/20/2024) Aubrey Griffin vs Kansas (N) (11/25/2023) Paige Bueckers vs DePaul (01/20/2024) Ashlynn Shade at Creightton (01/03/2024) Paige Bueckers at St. John's (NY) (01/13/2024) Paige Bueckers at St. John's (NY) (01/13/2024) Paige Bueckers at St. John's (NY) (01/13/2024) Paige Bueckers at Creightton (01/03/2024) Paige Bueckers at Creightton (01/03/2024) Paige Bueckers at Creightton (01/03/2024) Ashlynn Shade vs Marquette (12/31/2023) Ashlynn Shade vs DePaul (01/20/2024) Aaliyah Edwards vs Marquette (12/31/2023) Paige Bueckers at Toronto Metro (CAN) (12/20/2023) Aubrey Griffin vs Burler (12/18/2023) Aaliyah Edwards at Marquette (01/23/2024) Aaliyah Edwards vs Marquette (12/31/2023) Aaliyah Edwards vs Burter (12/18/2023)
FREE THROW PERCENTAGE (min 3 made)	9 9 9 1.000	(8-8) (5-5) (5-5) (4-4) (4-4) (4-4) (4-4) (3-3) (3-3) (3-3)	Aaliyah Edwards at Toronto Metro (CAN) (12/20/202: Paige Bueckers vs UCLA (N) (11/24/2023) Aaliyah Edwards vs DePaul (01/20/2024) Aubrey Griffin vs Kansas (N) (11/25/2023) Paige Bueckers vs DePaul (01/20/2024) Ashlynn Shade at Creightno (10/103/2024) Paige Bueckers at St. John's (NY) (01/13/2024) Aaliyah Edwards at Georgetown (01/07/2024) Aaliyah Edwards at Georgetown (01/07/2024) Paige Bueckers at St. John's (NY) (01/13/2024) Aaliyah Edwards vs Harquette (12/31/2023) Ashlynn Shade vs DePaul (01/07/2024) Aaliyah Edwards vs Marquette (12/31/2023) Aubrey Griffin vs Maryland (11/16/2023) Aubrey Griffin vs Maryland (11/16/2023) Auliyah Edwards vs Marquette (12/31/2024) Aaliyah Edwards vs Marquette (12/31/2024)
FREE THROW PERCENTAGE (min 3 made) REBOUNDS	9 9 9 1.000	(8-8) (5-5) (5-5) (4-4) (4-4) (4-4) (4-4) (3-3) (3-3) (3-3)	Aaliyah Edwards at Toronto Metro (CAN) (12/20/202: Paige Bueckers vs UCLA (N) (11/24/2023) Aaliyah Edwards vs DePaul (01/20/2024) Aubrey Griffin vs Kansas (N) (11/25/2023) Paige Bueckers vs DePaul (01/20/2024) Ashlyan Shade at Creighton (01/03/2024) Paige Bueckers at St. John's (NY) (01/13/2024) Paige Bueckers at St. John's (NY) (01/13/2024) Paige Bueckers at Creighton (01/03/2024) Aubrey Griffin at Creighton (01/03/2024) Paige Bueckers at Creighton (01/03/2024) Ashlyan Shade vs Marquette (12/31/2023) Ashlyan Shade vs Marquette (12/31/2023) Ashlyan Edwards vs Marquette (12/31/2023) Aubrey Griffin vs Butter (12/18/2023) Aubrey Griffin vs Butter (12/18/2023) Aubrey Griffin vs Maryland (11/16/2023) Aaliyah Edwards vs Marquette (12/31/2024) Aaliyah Edwards vs Buter (12/18/2023) Aaliyah Edwards vs Butter (12/18/2023) Aaliyah Edwards vs Butter (12/18/2023) Aaliyah Edwards vs Butter (12/18/2023)
FREE THROW PERCENTAGE (min 3 made) REBOUNDS ASSISTS	9 9 9 1.0000 1.0	(8-8) (5-5) (5-5) (4-4) (4-4) (4-4) (4-4) (3-3) (3-3) (3-3)	Aaliyah Edwards at Toronto Metro (CAN) (12/20/202: Paige Bueckers vs UCLA (N) (11/24/2023) Aaliyah Edwards vs DePaul (01/20/2024) Aubrey Griffin vs Kansas (N) (11/25/2023) Paige Bueckers vs DePaul (01/20/2024) Ashlyan Shade at Creighton (01/03/2024) Paige Bueckers at St. John's (NY) (01/13/2024) Paige Bueckers at St. John's (NY) (01/13/2024) Paige Bueckers at Georgetown (01/07/2024) Aubrey Griffin at Creighton (01/03/2024) Ashlyan Shade vs Marquette (12/31/2023) Ashlyan Shade vs Marquette (12/31/2023) Ashlyan Shade vs Marquette (12/31/2023) Ashlyan Edwards vs Marquette (12/31/2023) Aubrey Griffin vs Burler (12/18/2023) Aubrey Griffin vs Maryland (11/16/2023) Aubrey Griffin vs Maryland (11/16/2023) Auliyah Edwards vs Marquette (01/23/2024) Aaliyah Edwards vs Marquette (12/31/2023) Aaliyah Edwards vs Ball St. (12/06/2023) Nika Muhl vs Providence (01/10/2024) Nika Muhl vs Louisville (12/16/2023)
FREE THROW PERCENTAGE (min 3 made) REBOUNDS	9 9 1.000 1.	(8-8) (5-5) (5-5) (4-4) (4-4) (4-4) (4-4) (3-3) (3-3) (3-3)	Aaliyah Edwards at Toronto Metro (CAN) (12/20/202. Paige Bueckers vs UCLA (N) (11/24/2023) Aaliyah Edwards vs DePaul (01/20/2024) Aubrey Griffin vs Kansas (N) (11/25/2023) Paige Bueckers vs DePaul (01/20/2024) Ashlynn Shade at Creighton (01/03/2024) Paige Bueckers at St. John's (NY) (01/13/2024) Aaliyah Edwards at Georgetown (01/07/2024) Aubrey Griffin at Creighton (01/03/2024) Paige Bueckers at St. John's (NY) (01/13/2024) Ashlynn Shade vs Marquette (12/31/2023) Ashlynn Shade vs Marquette (12/31/2023) Ashlynn Shade vs DePaul (01/20/2024) Ashlynn Shade vs DePaul (01/20/2024) Ashlynn Shade vs Marquette (12/31/2023) Aaliyah Edwards vs Marquette (12/31/2023) Aaliyah Edwards at Marquette (01/23/2024) Aaliyah Edwards vs Marquette (12/31/2023) Aaliyah Edwards vs Marquette (12/31/2023) Aaliyah Edwards vs Marquette (12/31/2023) Aaliyah Edwards vs Batler (12/18/2023) Aaliyah Edwards vs Batler (12/18/2023) Aliyah Edwards vs Batl St. (12/06/2023) Nika Muhl vs Providence (01/10/2024) Kika Muhl vs Louisville (12/16/2023) KK Arnold vs Providence (01/10/2024)
FREE THROW PERCENTAGE (min 3 made) REBOUNDS ASSISTS STEALS	9 9 1.000 1.	(8-8) (5-5) (5-5) (4-4) (4-4) (4-4) (4-4) (3-3) (3-3) (3-3)	Aaliyah Edwards at Toronto Metro (CAN) (12/20/202. Paige Bueckers vs UCLA (N) (11/24/2023) Aaliyah Edwards vs DePaul (01/20/2024) Aubrey Griffin vs Kansas (N) (11/25/2023) Paige Bueckers vs DePaul (01/20/2024) Ashlynn Shade at Creighton (01/03/2024) Paige Bueckers at St. John's (NY) (01/13/2024) Aaliyah Edwards at Georgetown (01/07/2024) Aubrey Griffin at Creighton (01/03/2024) Paige Bueckers at Creighton (01/03/2024) Paige Bueckers at Creighton (01/03/2024) Ashlynn Shade vs Marquette (12/31/2023) Ashlynn Shade vs Marquette (12/31/2023) Aaliyah Edwards vs Marquette (12/31/2023) Paige Bueckers at Toronto Metro (CAN) (12/20/2023) Aubrey Griffin vs Maryland (11/16/2023) Aaliyah Edwards vs Marquette (12/31/2023) Aaliyah Edwards vs Marquette (12/31/2023) Aaliyah Edwards vs Butler (12/18/2023) Aaliyah Edwards vs Butler (12/18/2023) Aaliyah Edwards vs Butler (12/18/2023) Aaliyah Edwards vs Butler (10/10/2024) Nika Muhl vs Providence (01/10/2024) Nika Muhl vs Louisville (12/16/2023) KK Arnold at Toronto Metro (CAN) (12/20/2023)
FREE THROW PERCENTAGE (min 3 made) REBOUNDS ASSISTS	9 9 1.000 1.	(8-8) (5-5) (5-5) (4-4) (4-4) (4-4) (4-4) (3-3) (3-3) (3-3)	Aaliyah Edwards at Toronto Metro (CAN) (12/20/202: Paige Bueckers vs UCLA (N) (11/24/2023) Aaliyah Edwards vs DePaul (01/20/2024) Aubrey Griffin vs Kansas (N) (11/25/2023) Paige Bueckers vs DePaul (01/20/2024) Ashlyan Shade at Creighton (01/03/2024) Paige Bueckers at St. John's (NY) (01/13/2024) Paige Bueckers at St. John's (NY) (01/13/2024) Paige Bueckers at Georgetown (01/07/2024) Aubrey Griffin at Creighton (01/03/2024) Paige Bueckers at Creighton (01/03/2024) Ashlyan Shade vs Marquette (12/31/2023) Ashlyan Shade vs Marquette (12/31/2023) Ashlyan Edwards vs Marquette (12/31/2023) Ashlyan Edwards vs Marquette (12/31/2023) Aubrey Griffin vs Butler (12/18/2023) Aubrey Griffin vs Maryland (11/16/2023) Aubrey Griffin vs Maryland (11/16/2023) Auliyah Edwards vs Marquette (01/23/2024) Aaliyah Edwards vs Marquette (12/31/2023) Aaliyah Edwards vs Ball St. (12/06/2023) Nika Muhl vs Providence (01/10/2024) Nika Muhl vs Louisville (12/16/2023) KK Arnold vs Providence (01/10/2024) KK Arnold at Toronto Metro (CAN) (12/20/2023) Paige Bueckers vs Louisville (12/16/2023)
FREE THROW PERCENTAGE (min 3 made) REBOUNDS ASSISTS STEALS	9 9 1.00000 1.00000 1.00000 1.00000 1.00000 1.0000000 1.00000000	(8-8) (5-5) (5-5) (4-4) (4-4) (4-4) (4-4) (3-3) (3-3) (3-3)	Aailyah Edwards at Toronto Metro (CAN) (12/20/202. Paige Bueckers vs UCLA (N) (11/24/2023) Aailyah Edwards vs DePaul (01/20/2024) Aubrey Griffin vs Kansas (N) (11/25/2023) Paige Bueckers vs DePaul (01/20/2024) Ashlynn Shade at Creighton (01/03/2024) Paige Bueckers at St. John's (NY) (01/13/2024) Aailyah Edwards at Georgetown (01/07/2024) Aubrey Griffin at Creighton (01/03/2024) Paige Bueckers at St. John's (NY) (01/13/2024) Ashlynn Shade vs Marquette (12/31/2023) Ashlynn Shade vs DePaul (01/20/2024) Aailyah Edwards vs Marquette (12/31/2023) Paige Bueckers at Toronto Metro (CAN) (12/20/2023) Aubrey Griffin vs Burtler (12/18/2023) Aailyah Edwards vs Marquette (01/23/2024) Aailyah Edwards vs Marquette (12/31/2023) Aailyah Edwards vs Butler (12/18/2023) Kika Muhl vs Louisville (12/16/2024) Nika Muhl at Seton Hall (01/17/2024) KK Arnold at Toronto Metro (CAN) (12/20/2023) Paige Bueckers vs Louisville (12/16/2023) Paige Bueckers vs North Carolina (N) (12/10/2023)
FREE THROW PERCENTAGE (min 3 made) REBOUNDS ASSISTS STEALS BLOCKED SHOTS	9 9 1.000 1.	(8-8) (5-5) (5-5) (4-4) (4-4) (4-4) (4-4) (3-3) (3-3) (3-3)	Aaliyah Edwards at Toronto Metro (CAN) (12/20/202: Paige Bueckers vs UCLA (N) (11/24/2023) Aaliyah Edwards vs DePaul (01/20/2024) Aubrey Griffin vs Kansas (N) (11/25/2023) Paige Bueckers vs DePaul (01/20/2024) Ashlyan Shade at Creighton (01/03/2024) Paige Bueckers at St. John's (NY) (01/13/2024) Aaliyah Edwards at Georgetown (01/07/2024) Aubrey Griffin at Creighton (01/03/2024) Paige Bueckers at Creighton (01/03/2024) Aaliyah Edwards at Georgetown (01/07/2024) Aubrey Griffin at Creighton (01/03/2024) Ashlyan Shade vs Marquette (12/31/2023) Ashlyan Shade vs Marquette (12/31/2023) Ashlyan Edwards vs Marquette (12/31/2023) Aaliyah Edwards vs Marquette (12/31/2023) Aubrey Griffin vs Burler (12/18/2023) Aubrey Griffin vs Maryland (11/16/2023) Aaliyah Edwards vs Marquette (12/31/2023) Aaliyah Edwards vs Marquette (12/31/2023) Aaliyah Edwards vs Bulls (12/18/2023) Aaliyah Edwards vs Bulls (11/21/8/2023) Ailiyah Edwards vs Bulls (11/18/8/2023)
FREE THROW PERCENTAGE (min 3 made) REBOUNDS ASSISTS STEALS	9 9 1.000 1.	(8-8) (5-5) (5-5) (4-4) (4-4) (4-4) (4-4) (3-3) (3-3) (3-3)	Aailyah Edwards at Toronto Metro (CAN) (12/20/202. Paige Bueckers vs UCLA (N) (11/24/2023) Aailyah Edwards vs DePaul (01/20/2024) Aubrey Griffin vs Kansas (N) (11/25/2023) Paige Bueckers vs DePaul (01/20/2024) Ashlynn Shade at Creighton (01/03/2024) Ashlynn Shade at Creighton (01/03/2024) Aailyah Edwards at Georgetown (01/07/2024) Aubrey Griffin at Creighton (01/03/2024) Aubrey Griffin at Creighton (01/03/2024) Ashlynn Shade vs Marquette (12/31/2023) Ashlynn Shade vs Marquette (12/31/2023) Ashlynn Shade vs DePaul (01/20/2024) Ashlynn Shade vs DePaul (01/20/2024) Ashlynn Shade vs Marquette (12/31/2023) Aailyah Edwards vs Marquette (12/31/2023) Aubrey Griffin vs Butler (12/18/2023) Aailyah Edwards at Marquette (01/23/2024) Aailyah Edwards vs Marquette (12/31/2023) Aailyah Edwards vs Marquette (12/31/2023) Aailyah Edwards vs Marquette (12/31/2023) Aailyah Edwards vs Ballst. (12/06/2023) Nika Muhl vs Providence (01/10/2024) Nika Muhl at Seton Hall (01/17/2024) Nika Muhl at Seton Hall (01/17/2024) Nika Muhl at Seton Hall (01/17/2024) Nika Muhl vs Providence (01/10/2024) KK Arnold at Toronto Metro (CAN) (12/20/2023) Paige Bueckers vs Louisville (12/16/2023) Paige Bueckers vs Louisville (12/16/2023) Nika Muhl vs Louisville (12/16/2023) Nika Muhl vs Louisville (12/16/2023)
FREE THROW PERCENTAGE (min 3 made) REBOUNDS ASSISTS STEALS BLOCKED SHOTS	9 9 1.000 1.	(8-8) (5-5) (5-5) (4-4) (4-4) (4-4) (4-4) (3-3) (3-3) (3-3)	Aaliyah Edwards at Toronto Metro (CAN) (12/20/202.) Paige Bueckers vs UCLA (N) (11/24/2023) Aaliyah Edwards vs DePaul (01/20/2024) Aubrey Griffin vs Kansas (N) (11/25/2023) Paige Bueckers vs DePaul (01/20/2024) Ashlynn Shade at Creighton (01/03/2024) Paige Bueckers at St. John's (NY) (01/13/2024) Paige Bueckers at St. John's (NY) (01/13/2024) Aaliyah Edwards at Georgetown (01/07/2024) Aubrey Griffin at Creighton (01/03/2024) Paige Bueckers at Creighton (01/03/2024) Paige Bueckers at Creighton (01/03/2024) Ashlynn Shade vs Marquette (12/31/2023) Ashlynn Shade vs Marquette (12/31/2023) Ashlynn Shade vs DePaul (01/20/2024) Aaliyah Edwards vs Marquette (12/31/2023) Paige Bueckers at Toronto Metro (CAN) (12/20/2023) Aubrey Griffin vs Maryland (11/16/2023) Aaliyah Edwards vs Marquette (01/23/2024) Aaliyah Edwards vs Batler (12/18/2023) Aaliyah Edwards vs Butler (12/18/2023) Aaliyah Edwards vs Batll St. (12/06/2023) Nika Muhl vs Louisville (12/16/2023) Nika Muhl vs Louisville (12/16/2023) Paige Bueckers vs Lontonto Metro (CAN) (12/20/2023) Aubrey Griffin vs Maryland (11/16/2023) Paige Bueckers vs Louisville (12/16/2023) Paige Bueckers vs Louisville (12/16/2023) Rika Muhl vs Louisville (12/16/2023)
FREE THROW PERCENTAGE (min 3 made) REBOUNDS ASSISTS STEALS BLOCKED SHOTS	9 9 1.000 1.	(8-8) (5-5) (5-5) (4-4) (4-4) (4-4) (4-4) (3-3) (3-3) (3-3)	Aaliyah Edwards at Toronto Metro (CAN) (12/20/202) Paige Bueckers vs UCLA (N) (11/24/2023) Aaliyah Edwards vs DePaul (01/20/2024) Aubrey Griffin vs Kansas (N) (11/25/2023) Paige Bueckers vs DePaul (01/20/2024) Paige Bueckers vs DePaul (01/20/2024) Paige Bueckers vs DePaul (01/20/2024) Paige Bueckers at St. John's (NY) (01/13/2024) Paige Bueckers at St. John's (NY) (01/13/2024) Aaliyah Edwards at Georgetown (01/07/2024) Aubrey Griffin at Creighton (01/03/2024) Paige Bueckers at Creighton (01/03/2024) Ashlynn Shade vs Marquette (12/31/2023) Ashlynn Shade vs Marquette (12/31/2023) Ashlynn Shade vs Marquette (12/31/2023) Allyah Edwards vs Marquette (12/31/2023) Aubrey Griffin vs Butler (12/18/2023) Aubrey Griffin vs Maryland (11/16/2023) Aaliyah Edwards vs Marquette (12/31/2023) Aaliyah Edwards vs Bulls (12/18/2023) Aaliyah Edwards vs Bulls (12/18/2023) Aliyah Edwards vs Bulls (11/18/2023) Aliyah Edwards vs Bull St. (12/06/2023) Nika Muhl vs Providence (01/10/2024) Nika Muhl vs Eton Hall (01/17/2024) Nika Muhl vs Louisville (12/16/2023) Paige Bueckers vs Louisville (12/16/2023) Paige Bueckers vs Louisville (12/16/2023) Nika Muhl vs Louisville (12/16/2023)
FREE THROW PERCENTAGE (min 3 made) REBOUNDS ASSISTS STEALS BLOCKED SHOTS	9 9 1.000 1.	(8-8) (5-5) (5-5) (4-4) (4-4) (4-4) (4-4) (3-3) (3-3) (3-3)	Aailyah Edwards at Toronto Metro (CAN) (12/20/202) Paige Bueckers vs UCLA (N) (11/24/2023) Aailyah Edwards vs DePaul (01/20/2024) Aubrey Griffin vs Kansas (N) (11/25/2023) Paige Bueckers vs DePaul (01/20/2024) Ashlynn Shade at Creighton (01/03/2024) Paige Bueckers vs DePaul (01/20/2024) Ashlynn Shade at Creighton (01/03/2024) Paige Bueckers at St. John's (NY) (01/13/2024) Aubrey Griffin at Creighton (01/03/2024) Paige Bueckers at Creighton (01/03/2024) Ashlynn Shade vs Marquette (12/31/2023) Ashlynn Shade vs Marquette (12/31/2023) Ashlynn Shade vs DePaul (01/20/2024) Ashlynn Shade vs DePaul (01/20/2024) Ashlynn Shade vs DePaul (01/20/2023) Ashlynn Shade vs Marquette (12/31/2023) Paige Bueckers at Toronto Metro (CAN) (12/20/2023) Aliyah Edwards vs Marquette (12/13/2024) Aailyah Edwards at Marquette (12/13/2023) Aailyah Edwards vs Marquette (12/13/2023) Aailyah Edwards vs Marquette (12/13/2023) Aailyah Edwards vs Batler (12/18/2023) Aliyah Edwards vs Batler (12/18/2023) Ailyah Edwards vs Batler (12/16/2023) Nika Muhl vs Providence (01/10/2024) Nika Muhl vs Providence (01/10/2024) KK Arnold vs Providence (01/10/2024) KK Arnold vs Providence (01/10/2024) KK Arnold vs Providence (01/10/2024) Nika Muhl vs Louisville (12/16/2023) Paige Bueckers vs North Carolina (N) (12/10/2023) Aubrey Griffin vs Maryland (11/16/2023) Ice Brady at St. John's (NY) (01/13/2024) Nika Muhl vs Louisville (12/16/2023)
FREE THROW PERCENTAGE (min 3 made) REBOUNDS ASSISTS STEALS BLOCKED SHOTS TURNOVERS	9 9 1.000 1.	(8-8) (5-5) (5-5) (4-4) (4-4) (4-4) (4-4) (3-3) (3-3) (3-3)	Aaliyah Edwards at Toronto Metro (CAN) (12/20/202) Paige Bueckers vs UCLA (N) (11/24/2023) Aaliyah Edwards vs DePaul (01/20/2024) Aubrey Griffin vs Kansas (N) (11/25/2023) Paige Bueckers vs DePaul (01/20/2024) Paige Bueckers vs DePaul (01/20/2024) Paige Bueckers vs DePaul (01/20/2024) Paige Bueckers at St. John's (NY) (01/13/2024) Paige Bueckers at St. John's (NY) (01/13/2024) Aaliyah Edwards at Georgetown (01/07/2024) Aubrey Griffin at Creighton (01/03/2024) Paige Bueckers at Creighton (01/03/2024) Ashlynn Shade vs Marquette (12/31/2023) Ashlynn Shade vs Marquette (12/31/2023) Ashlynn Shade vs Marquette (12/31/2023) Allyah Edwards vs Marquette (12/31/2023) Aubrey Griffin vs Butler (12/18/2023) Aubrey Griffin vs Maryland (11/16/2023) Aaliyah Edwards vs Marquette (12/31/2023) Aaliyah Edwards vs Bulls (12/18/2023) Aaliyah Edwards vs Bulls (12/18/2023) Aliyah Edwards vs Bulls (11/18/2023) Aliyah Edwards vs Bull St. (12/06/2023) Nika Muhl vs Providence (01/10/2024) Nika Muhl vs Eton Hall (01/17/2024) Nika Muhl vs Louisville (12/16/2023) Paige Bueckers vs Louisville (12/16/2023) Paige Bueckers vs Louisville (12/16/2023) Nika Muhl vs Louisville (12/16/2023)

POINTS	33		Combine Discorn at NIC State (11/12/2022)
POINTS	27		Saniya Rivers at NC State (11/12/2023)
	! ;		Rori Harmon at Texas (12/03/2023)
	24		Kiki Rice vs UCLA (N) (11/24/2023)
	21		Liza Karlen at Marquette (01/23/2024)
	20		Madison Booker at Texas (12/03/2023)
FIELD GOALS MADE	11		Saniya Rivers at NC State (11/12/2023)
	10		Liza Karlen at Marquette (01/23/2024)
FIELD GOAL ATTEMPTS	21		Madison Booker at Texas (12/03/2023)
	21		Mara Braun at Minnesota (11/19/2023)
FIELD GOAL PERCENTAGE (min 5 made)	.750	(6-8)	Amina Muhammad at Texas (12/03/2023)
	.714	(5-7)	Lauren Betts vs UCLA (N) (11/24/2023)
3 PT FG MADE	6		Charisma Osborne vs UCLA (N) (11/24/2023)
	5		Maeve McErlane vs DePaul (01/20/2024)
3 PT FG ATTEMPTS	15		Grace Grocholski at Minnesota (11/19/2023)
	11		Mara Braun at Minnesota (11/19/2023)
3 PT FG PERCENTAGE (min 2 made)	1.000	(2-2)	Madison Hayes at NC State (11/12/2023)
	.800	(4-5)	Rachel Kent vs Butler (12/18/2023)
	.800	(4-5)	Madelyn Bischoff vs Ball St. (12/06/2023)
FREE THROWS MADE	10	, ,,	Saniya Rivers at NC State (11/12/2023)
	7		Emma Ronsiek at Creighton (01/03/2024)
	7		Rori Harmon at Texas (12/03/2023)
	7		Shyanne Sellers vs Maryland (11/16/2023)
FREE THROW ATTEMPTS	14		Saniya Rivers at NC State (11/12/2023)
THEE THROW ATTEMNTS	10		Shyanne Sellers vs Maryland (11/16/2023)
FREE THROW PERCENTAGE (min 3 made)	1.000	(6-6)	Kiani Lockett at Creighton (01/03/2024)
THE THIRD TENESTINGS (IIIII 5 IIIIaus)	1.000	(4-4)	Brynn Farrell vs Providence (01/10/2024)
	1.000	(4-4)	Graceann Bennett at Georgetown (01/07/2024)
	1.000	(4-4)	Nyla Hampton vs Ball St. (12/06/2023)
	1.000	(4-4)	Madison Hayes at NC State (11/12/2023)
	1.000	(3-3)	Mackenzie Hare at Marquette (01/23/2024)
	1.000	(3-3)	Brianna Scott at Georgetown (01/07/2024)
	1.000	(3-3)	Lauren Betts vs UCLA (N) (11/24/2023)
REBOUNDS	13	(3-3)	Olivia Olsen vs Providence (01/10/2024)
REBOUNDS	13		Maria Gakdeng vs North Carolina (N) (12/10/2023)
ASSISTS	13		Rori Harmon at Texas (12/03/2023)
A331313	8		Amari Wright at Seton Hall (01/17/2024)
	8		Kiki Rice vs UCLA (N) (11/24/2023)
STEALS	5		Nyla Hampton vs Ball St. (12/06/2023)
STEALS	3		Savannah Catalon at Seton Hall (01/17/2024)
	3		
			Skye Owen at St. John's (NY) (01/13/2024)
	3		Caroline Strande vs Butler (12/18/2023)
	3		Kiki Jefferson vs Louisville (12/16/2023) Olivia Cochran vs Louisville (12/16/2023)
	3		Deja Kelly vs North Carolina (N) (12/10/2023)
	3		
	3		Alyssa Ustby vs North Carolina (N) (12/10/2023) Saniya Rivers at NC State (11/12/2023)
DI OCKED CHOTC			
BLOCKED SHOTS	3		Azana Baines at Seton Hall (01/17/2024)
TURNOVERS	3		Saniya Rivers at NC State (11/12/2023)
TURNOVERS	10		Kaillie Hall at Toronto Metro (CAN) (12/20/2023)
	8		Ally Becki vs Ball St. (12/06/2023)
	8		Shyanne Sellers vs Maryland (11/16/2023)
FOULS	5		Anaya Peoples vs DePaul (01/20/2024)
	5		Haley Fedick at Toronto Metro (CAN) (12/20/2023)
	5		Maria Gakdeng vs North Carolina (N) (12/10/2023)
	5		Taiyanna Jackson vs Kansas (N) (11/25/2023)

2023-24 UCONN WOMEN'S BASKETBALL STAT RANKING SUMMARY

Chadiatia	National	Conference	Value	Matianal Landon	Value Conference Leader			
Statistic	Rank	Rank	value	National Leader	value	Leader	value	
Assist/Turnover Ratio (348 ranked)	5	2	1.54	Michigan St.	1.79	Creighton	1.67	
Assists Per Game (348 ranked)	3	1	20.4	Utah	21.6	UConn	20.4	
Bench Points Per Game (348 ranked)	166	3	19.1	Murray St.	40.7	DePaul	21.1	
Blocks Per Game (348 ranked)	130	6	3.4	South Carolina	8.7	Villanova	5.0	
Field Goal Percentage (348 ranked)	2	1	51.8	South Carolina	52.3	UConn	51.8	
Field Goal Percentage Defense (348 ranked)	30	1	36.2	South Carolina	30.2	UConn	36.2	
Fouls Per Game (348 ranked)	86	6	15.5	Dartmouth	10.0	St. John's (NY)	13.0	
Free Throw Attempts Per Game (348 ranked)	185	2	16.45	LSU	29.05	Providence	17.33	
Free Throw Percentage (348 ranked)	81	4	74.2	Creighton	82.5	Creighton	82.5	
Free Throws Made Per Game (348 ranked)	146	1	12.20	LSU	21.29	UConn	12.20	
Rebound Margin (348 ranked)	60	3	5.5	UCLA	16.9	Marquette	7.4	
Rebounds (Defensive) Per Game (348 ranked)	44	1	28.3	South Carolina	34.6	UConn	28.3	
Rebounds (Offensive) Per Game (348 ranked)	290	8	9.7	Ga. Southern	18.7	DePaul	13.7	
Rebounds Per Game (348 ranked)	137	3	37.90	Ga. Southern	48.25	DePaul	40.10	
Scoring Defense (348 ranked)	64	4	58.8	VCU	50.8	Georgetown	54.1	
Scoring Margin (348 ranked)	5	1	25.6	South Carolina	36.8	UConn	25.6	
Scoring Offense (348 ranked)	10	1	84.4	Murray St.	91.6	UConn	84.4	
Steals Per Game (348 ranked)	45	2	10.3	West Virginia	14.8	DePaul	11.0	
Three Point Attempts Per Game (348 ranked)	168	6	19.5	Marshall	30.9	Creighton	25.6	
Three Point Percentage (348 ranked)	10	2	38.8	South Carolina	43.5	Marquette	39.4	
Three Point Percentage Defense (348 ranked)	166	4	30.4	Kansas St.	21.6	Providence	28.0	
Three Pointers Per Game (348 ranked)	61	4	7.6	Utah	11.7	Creighton	9.0	
Turnover Margin (348 ranked)	34	3	4.70	West Virginia	9.44	Villanova	5.05	
Turnovers Forced Per Game (348 ranked)	98	3	17.95	Grambling	25.19	Seton Hall	19.11	
Turnovers Per Game (348 ranked)	33	3	13.3	Colorado St.	9.0	Villanova	10.3	
Winning Percentage (348 ranked)	23	1	85.0	South Carolina	100.0	UConn	85.0	

Statistic	Player	National C Rank	onference Rank	Value	National Leader	Value	Conference Leader	Value
Assist/Turnover Ratio (250 ranked)	Paige Bueckers Nika Muhl KK Arnold	9 27 115	2 3 9	2.96 2.56 1.72			Rose Nkumu, Marquette	3.27
Assists (143 ranked)	Nika Muhl Paige Bueckers	7 101	2 5	123 77	Caitlin Clark, Iowa	154	Amari Wright, Seton Hall	124
Assists Per Game (246 ranked)	Nika Muhl Paige Bueckers	13 140	2 6	6.2 3.9	McKenna Hofschild, Colorado St.	7.9	Amari Wright, Seton Hall	6.5
Blocks (136 ranked)	Paige Bueckers	136	6	22	Josie Hill, Chicago St.	70	Christina Dalce, Villanova	43
Blocks Per Game (250 ranked)	Paige Bueckers	175	8	1.10	Lucy Cochrane, Portland	3.42	Christina Dalce, Villanova	2.26
Double Doubles (43 ranked)	Aaliyah Edwards	33	2	8	Lauren Gustin, BYU	18	Olivia Olsen, Providence	9
Field Goal Attempts (150 ranked)	Paige Bueckers	85	5	257	Caitlin Clark, Iowa	439	Lucy Olsen, Villanova	386
Field Goal Percentage (250 ranked)	Aaliyah Edwards Paige Bueckers	25 28	1 2	58.2 56.8	Lauren Betts, UCLA	68.3	Aaliyah Edwards, UConn	58.2
Field Goals (146 ranked)	Paige Bueckers Aaliyah Edwards	14 31	2 6	146 135	Caitlin Clark, Iowa	211	Lucy Olsen, Villanova	169
Free Throw Attempts (150 ranked)	Paige Bueckers	150	5	81	Angel Reese, LSU	158	Olivia Olsen, Providence	107
Free Throw Percentage (250 ranked)	Paige Bueckers Aaliyah Edwards	112 231	5 8	81.5 74.4	Maya McDermott, UNI	95.5	Jorie Allen, DePaul	91.7
Free Throws (144 ranked)	Paige Bueckers	112	5	66	Tess Heal, Santa Clara	119	Lucy Olsen, Villanova	82
Minutes Per Game (150 ranked)					Megan McConnell, Duquesne	38.57	Lucy Olsen, Villanova	36.62
Points (200 ranked)	Paige Bueckers Aaliyah Edwards	11 66	2 7	402 328	Caitlin Clark, Iowa	634	Lucy Olsen, Villanova	449
Points Per Game (249 ranked)	Paige Bueckers Aaliyah Edwards	22 93	2 8	20.1 16.4	Caitlin Clark, Iowa	31.7	Lucy Olsen, Villanova	23.6
Rebounds (149 ranked)	Aaliyah Edwards	53	3	166	Lauren Gustin, BYU	303	Christina Dalce, Villanova	207
Rebounds (Defensive) Per Game (30 ranked)					Lauren Gustin, BYU	10.1		
Rebounds (Offensive) Per Game (30 ranked)					Christina Dalce, Villanova	5.6	Christina Dalce, Villanova	5.6
Rebounds Per Game (250 ranked)	Aaliyah Edwards	88	4	8.3	Lauren Gustin, BYU	15.2	Christina Dalce, Villanova	10.9
Steals (150 ranked)	KK Arnold Paige Bueckers	29 38	3 5	48 46	Hannah Hidalgo, Notre Dame	97	Katlyn Gilbert, DePaul	62
Steals Per Game (248 ranked)	KK Arnold Paige Bueckers	51 65	5 6	2.40 2.30	Hannah Hidalgo, Notre Dame	5.39	Katlyn Gilbert, DePaul	2.95
Three Point Attempts (149 ranked)					Caitlin Clark, Iowa	260	Micah Gray, Seton Hall	135
Three Point Percentage (167 ranked)	Paige Bueckers	3	1	49.4	Te-Hina Paopao, South Carolina	53.6	Paige Bueckers, UConn	49.4
Three Pointers (138 ranked)	Paige Bueckers	71	6		Caitlin Clark, Iowa	104	Mackenzie Hare, Marquette	59
Three Pointers Per Game (248 ranked)	Paige Bueckers	111	8	2.20	Caitlin Clark, Iowa	5.20	Mackenzie Hare, Marquette	3.11
Triple Doubles (6 ranked)					Caitlin Clark, Iowa	4	Katlyn Gilbert, DePaul	1

2023-24 UCONN WOMEN'S BASKETBALL GAME-BY-GAME STARTERS

Date	Opponent		Score	1		Starters			FG %	3FG %	FT %	reb	a	stl to	a/to	pts pt%
11-08-23	Dayton	W	102-58	03 EDWARDS,A	05 BUECKERS,P	10 MUHL,N	33 DUCHARME,C	35 FUDD,A	24-50 48	7-16 44	9-11 82	28	12	7 4	3.0	64 62.7
11-12-23	at NC State	L	81-92	03 EDWARDS,A	05 BUECKERS,P	10 MUHL,N	33 DUCHARME,C	35 FUDD,A	26-54 48	3-12 25	8-11 73	15	14	5 10	1.4	63 77.8
11-16-23	Maryland	W	80-48	03 EDWARDS,A	05 BUECKERS,P	10 MUHL,N	33 DUCHARME,C	44 GRIFFIN,A	21-40 53	3-8 38	6-8 75	25	11	10 12	0.9	51 63.7
11-19-23	at Minnesota	W	62-44	03 EDWARDS,A	05 BUECKERS,P	10 MUHL,N	33 DUCHARME,C	44 GRIFFIN,A	18-40 45	1-9 11	6-9 67	26	12	5 10	1.2	43 69.4
11-24-23	vs. UCLA	L	67-78	02 ARNOLD,K	03 EDWARDS,A	05 BUECKERS,P	10 MUHL,N	44 GRIFFIN,A	21-57 37	8-18 44	14-19 74	23	7	6 5	1.4	64 95.5
11-25-23	vs. Kansas	W	71-63	03 EDWARDS,A	05 BUECKERS,P	10 MUHL,N	12 SHADE,A	44 GRIFFIN,A	22-43 51	2-8 25	15-18 83	30	11	4 12	0.9	61 85.9
12-03-23	at Texas	L	68-80	03 EDWARDS,A	05 BUECKERS,P	10 MUHL,N	25 BRADY,I	44 GRIFFIN,A	19-35 54	3-9 33	7-12 58	19	13	3 18	0.7	48 70.6
12-06-23	Ball St.	W	90-63	02 ARNOLD,K	03 EDWARDS,A	05 BUECKERS,P	10 MUHL,N	12 SHADE,A	23-37 62	5-14 36	10-15 67	20	13	11 12	1.1	61 67.8
12-10-23	vs. North Carolina	W	76-64	02 ARNOLD,K	03 EDWARDS,A	05 BUECKERS,P	10 MUHL,N	12 SHADE,A	27-56 48	8-16 50	7-12 58	21	16	8 12	1.3	69 90.8
12-16-23	Louisville	W	86-62	02 ARNOLD,K	03 EDWARDS,A	05 BUECKERS,P	10 MUHL,N	12 SHADE,A	23-38 61	6-14 43	9-12 75	22	22	8 17	1.3	61 70.9
12-18-23	Butler	W	88-62	02 ARNOLD,K	03 EDWARDS,A	05 BUECKERS,P	10 MUHL,N	12 SHADE,A	24-47 51	9-23 39	7-9 78	21	19	3 5	3.8	64 72.7
12-20-23	at Toronto Metropolitan	W	111-34	02 ARNOLD,K	03 EDWARDS,A	05 BUECKERS,P	10 MUHL,N	12 SHADE,A	30-44 68	7-15 47	11-15 73	21	21	14 9	2.3	78 70.3
12-31-23	Marquette	W	95-64	02 ARNOLD,K	03 EDWARDS,A	05 BUECKERS,P	10 MUHL,N	12 SHADE,A	29-55 53	7-17 41	9-10 90	27	20	7 6	3.3	74 77.9
01-03-24	at 21 Creighton	W	94-50	02 ARNOLD,K	03 EDWARDS,A	05 BUECKERS,P	10 MUHL,N	12 SHADE,A	27-47 57	7-13 54	16-18 89	29	16	8 10	1.6	77 81.9
01-07-24	at Georgetown	W	83-55	02 ARNOLD,K	03 EDWARDS,A	05 BUECKERS,P	10 MUHL,N	12 SHADE,A	28-47 60	7-16 44	12-13 92	16	23	13 5	4.6	75 90.4
01-10-24	Providence	W	85-41	02 ARNOLD,K	03 EDWARDS,A	05 BUECKERS,P	10 MUHL,N	12 SHADE,A	29-54 54	6-22 27	4-5 80	22	24	19 5	4.8	68 80.0
01-13-24	at St. John's (NY)	W	92-49	02 ARNOLD,K	03 EDWARDS,A	05 BUECKERS,P	10 MUHL,N	12 SHADE,A	27-43 63	8-12 67	4-4 100	24	23	4 5	4.6	66 71.7
01-18-24	at Seton Hall	W	83-59	02 ARNOLD,K	03 EDWARDS,A	05 BUECKERS,P	10 MUHL,N	12 SHADE,A	25-44 57	9-20 45	15-20 75	26	22	5 15	1.5	74 89.2
01-20-24	DePaul	W	88-51	02 ARNOLD,K	03 EDWARDS,A	05 BUECKERS,P	10 MUHL,N	12 SHADE,A	22-43 51	3-11 27	20-20 100	23	19	5 7	2.7	67 76.1
01-23-24	at Marquette	W	85-59	02 ARNOLD,K	03 EDWARDS,A	05 BUECKERS,P	10 MUHL,N	12 SHADE,A	32-55 58	10-14 71	3-6 50	26	14	9 5	2.8	77 90.6
Starter Averages									25-46 53	6-14 41	10-12 78	23.2	16.6 7	7.7 9.2	1.8	65.3 77.4
Bench Averages									7-16 47	2-5 31	3-4 63	14.7	3.8 2	2.6 4.1	0.9	19.1 22.6

Starting Lineup Us	ed				Games	Record
03 EDWARDS,A	05 BUECKERS,P	10 MUHL,N	33 DUCHARME,C	35 FUDD,A	2	1-1
03 EDWARDS,A	05 BUECKERS,P	10 MUHL,N	33 DUCHARME,C	44 GRIFFIN,A	2	2-0
02 ARNOLD,K	03 EDWARDS,A	05 BUECKERS,P	10 MUHL,N	44 GRIFFIN,A	1	0-1
03 EDWARDS,A	05 BUECKERS,P	10 MUHL,N	12 SHADE,A	44 GRIFFIN,A	1	1-0
03 EDWARDS,A	05 BUECKERS,P	10 MUHL,N	25 BRADY,I	44 GRIFFIN,A	1	0-1
02 ARNOLD,K	03 EDWARDS,A	05 BUECKERS,P	10 MUHL,N	12 SHADE,A	13	13-0

GAME-BY-GAME HIGHS

Opponent	Date	Score	Points	Rebounds	Assists	Steals	Blocked shots
Dayton	11-08-23	102-58	23-EDWARDS,AALIYAH	9-EDWARDS,AALIYAH	7-ARNOLD,KK	4-ARNOLD,KK	2-EDWARDS,AALIYAH DEBERRY,AMARI
NC State	11-12-23	81-92	27-BUECKERS,PAIGE	6-EDWARDS,AALIYAH TEAM	6-MUHL,NIKA	2-EDWARDS,AALIYAH GRIFFIN,AUBREY	
Maryland	11-16-23	80-48	24-BUECKERS,PAIGE	13-GRIFFIN,AUBREY	5-ARNOLD,KK MUHL,NIKA	6-BUECKERS,PAIGE	4-GRIFFIN,AUBREY
Minnesota	11-19-23	62-44	16-EDWARDS,AALIYAH	9-EDWARDS,AALIYAH	4-BUECKERS,PAIGE	2-EDWARDS,AALIYAH DUCHARME,CAROLINE	2-BUECKERS,PAIGE
UCLA	11-24-23	67-78	31-BUECKERS,PAIGE	8-TEAM	3-BUECKERS,PAIGE MUHL,NIKA	4-GRIFFIN,AUBREY	1-BRADY,ICE GRIFFIN,AUBREY
Kansas	11-25-23	71-63	22-BUECKERS,PAIGE	8-GRIFFIN,AUBREY	6-MUHL,NIKA	2-ARNOLD,KK BUECKERS,PAIGE	1-DEBERRY,AMARI
Texas	12-03-23	68-80	22-EDWARDS,AALIYAH	6-EDWARDS,AALIYAH GRIFFIN,AUBREY TEAM	4-BUECKERS,PAIGE	2-BUECKERS,PAIGE	1-BRADY,ICE GRIFFIN,AUBREY
Ball St.	12-06-23	90-63	18-EDWARDS,AALIYAH	12-EDWARDS,AALIYAH	4-ARNOLD,KK BRADY,ICE	3-EDWARDS,AALIYAH BUECKERS,PAIGE MUHL,NIKA	2-EDWARDS,AALIYAH
North Carolina	12-10-23	76-64	26-BUECKERS,PAIGE	11-EDWARDS,AALIYAH	6-MUHL,NIKA	3-BUECKERS,PAIGE	4-BUECKERS,PAIGE
Louisville	12-16-23	86-62	25-GRIFFIN,AUBREY	7-EDWARDS,AALIYAH MUHL,NIKA	10-MUHL,NIKA	4-GRIFFIN,AUBREY	5-BUECKERS,PAIGE
Butler	12-18-23	88-62	22-SHADE,ASHLYNN	12-EDWARDS,AALIYAH	7-BUECKERS,PAIGE	4-GRIFFIN,AUBREY	1-EDWARDS,AALIYAH BUECKERS,PAIGE GRIFFIN,AUBREY
Toronto Metropolitan	12-20-23	111-34	26-EDWARDS,AALIYAH	10-EDWARDS,AALIYAH	8-MUHL,NIKA	7-ARNOLD,KK	1-SAMUELS,QADENCE BUECKERS,PAIGE DEBERRY,AMARI GRIFFIN,AUBREY
Marquette	12-31-23	95-64	25-BUECKERS,PAIGE	12-EDWARDS,AALIYAH	7-MUHL,NIKA	3-ARNOLD,KK BUECKERS,PAIGE	1-BUECKERS,PAIGE DEBERRY,AMARI GRIFFIN,AUBREY
21 Creighton	01-03-24	94-50	24-BUECKERS,PAIGE	11-EDWARDS,AALIYAH	7-BUECKERS,PAIGE MUHL,NIKA	4-BUECKERS,PAIGE	2-EDWARDS,AALIYAH
Georgetown	01-07-24	83-55	18-EDWARDS,AALIYAH	6-EDWARDS,AALIYAH	8-MUHL,NIKA	4-ARNOLD,KK MUHL,NIKA	2-SHADE,ASHLYNN
Providence	01-10-24	85-41	17-SHADE,ASHLYNN	9-BUECKERS,PAIGE	13-MUHL,NIKA	8-ARNOLD,KK	2-EDWARDS,AALIYAH
St. John's (NY)	01-13-24	92-49	22-BUECKERS,PAIGE	10-EDWARDS,AALIYAH	7-ARNOLD,KK	2-BUECKERS,PAIGE	
Seton Hall	01-18-24	83-59	32-BUECKERS,PAIGE	9-EDWARDS,AALIYAH	10-MUHL,NIKA	3-MUHL,NIKA	2-BUECKERS,PAIGE
DePaul	01-20-24	88-51	21-SHADE,ASHLYNN	7-SHADE,ASHLYNN	7-MUHL,NIKA	4-BUECKERS,PAIGE	1-EDWARDS,AALIYAH MUHL,NIKA DEBERRY,AMARI
Marquette	01-23-24	85-59	26-BUECKERS,PAIGE	12-EDWARDS,AALIYAH	6-MUHL,NIKA	3-SHADE,ASHLYNN	2-BUECKERS,PAIGE

2023-24 UCONN WOMEN'S BASKETBALL VS. RANKED TEAMS

Game Records

Gaine Necords				
Record	Overall	Home	Away	Neutral
ALL GAMES	5-2	3-0	1-1	1-1
CONFERENCE	2-0	1-0	1-0	0-0
NON-CONFERENCE	3-2	2-0	0-1	1-1

Score by Periods

Team	1st	2nd	3rd	4th	ОТ	тот
UConn	141	150	135	140	0	566
Opponents	134	116	98	98	0	446

Team Box Score

Na	Player				Tota	ıl	3-Poir	nt	F-Thr	row		Rebo	ounds	;								
NO.	Piayer	GP-GS	MIN	AVG	FG-FGA	FG%	3FG-3FGA	3FG%	FT-FTA	FT%	OFF	DEF	TOT	AVG	PF	DQ	Α	то	BLK	STL	PTS	AVG
5	BUECKERS, Paige	7-7	224:54	32.1	59-103	.573	22-37	.595	23-29	.793	3	22	25	3.6	11	0	25	10	12	20	163	23.3
3	EDWARDS, Aaliyah	7-7	224:44	32.1	48-86	.558	0-1	.000	16-24	.667	14	42	56	8.0	17	1	16	15	5	10	112	16.0
2	ARNOLD, KK	7-5	195:14	27.9	26-53	.491	7-17	.412	21-27	.778	2	14	16	2.3	21	0	21	14	0	16	80	11.4
44	GRIFFIN, Aubrey	7-3	159:28	22.8	24-48	.500	2-7	.286	15-23	.652	20	31	51	7.3	8	0	10	8	9	12	65	9.3
12	SHADE, Ashlynn	7-4	162:46	23.3	23-45	.511	7-22	.318	10-10	1.000	2	15	17	2.4	11	0	4	6	1	2	63	9.0
10	MUHL, Nika	7-7	224:38	32.1	16-32	.500	9-20	.450	1-2	.500	4	26	30	4.3	17	0	40	27	0	4	42	6.0
4	SAMUELS, Qadence	7-0	67:19	9.6	8-25	.320	3-16	.188	2-4	.500	2	11	13	1.9	6	0	2	2	1	0	21	3.0
25	BRADY, Ice	7-1	95:58	13.7	7-24	.292	1-7	.143	2-4	.500	7	11	18	2.6	14	0	7	10	2	1	17	2.4
33	DUCHARME, Caroline	1-1	12:05	12.1	0-3	.000	0-1	.000	1-2	.500	0	1	1	1.0	1	0	1	2	1	0	1	1.0
42	DEBERRY, Amari	5-0	19:46	4.0	1-3	.333	0-1	.000	0-0	.000	0	2	2	0.4	2	0	0	2	1	0	2	0.4
21	BETTENCOURT, Ines	4-0	13:07	3.3	0-1	.000	0-0	.000	0-0	.000	0	1	1	0.3	2	0	2	1	0	0	0	0.0
Tea	m										17	11	28					7				
Tot	al	7	1400		212-423	.501	51-129	.395	91-125	.728	71	187	258	36.9	110	1	128	104	32	65	566	80.9
Ор	ponents	7	1400		161-431	.374	40-133	.301	84-112	.750	94	151	245	35.0	132	1	91	115	14	42	446	63.7

Team Statistics

	UCONN	OPI
Scoring	566	446
Points per game	80.9	63.7
Scoring margin	+17.1	-
Field goals-att	212-423	161-431
Field goal pct	.501	.374
3 point fg-att	51-129	40-133
3-point FG pct	.395	.301
3-pt FG made per game	7.3	5.7
Free throws-att	91-125	84-112
Free throw pct	.728	.750
F-Throws made per game	13.0	12.0
Rebounds	258	245
Rebounds per game	36.9	35.0
Rebounding margin	+1.9	
Assists	128	91
Assists per game	18.3	13.0
Turnovers	104	115
Turnovers per game	14.9	16.4
Turnover margin	+1.6	
Assist/turnover ratio	1.2	0.8
Steals	65	42
Steals per game	9.3	6.0
Blocks	32	14
Blocks per game	4.6	2.0
Winning streak	4	
Home win streak	3	
Attendance	39011	13137
Home games-Avg/Game	3-13004	2-6569
Neutral site-Avg/Game	-	2-4364

Date	Opponent	Score	Att.	
11/16/2023	Maryland	W	80-48	10299
11/24/2023	vs UCLA	L	67-78	300
12/03/2023	at Texas	L	68-80	10763
12/10/2023	vs North Carolina	W	76-64	8428
12/16/2023	Louisville	W	86-62	13028
12/31/2023	Marquette	W	95-64	15684
01/03/2024	at Creighton	W	94-50	2374

2023-24 UCONN WOMEN'S BASKETBALL LAST WEEK'S GAMES

Game Records

Cume necorus				
Record	Overall	Home	Away	Neutral
ALL GAMES	2-0	1-0	1-0	0-0
CONFERENCE	2-0	1-0	1-0	0-0
NON-CONFERENCE	0-0	0-0	0-0	0-0

Score by Periods

Team	1st	2nd	3rd	4th	ОТ	тот
UConn	51	49	31	40	0	171
Opponents	37	17	35	21	0	110

Team Box Score

Na	Player				Tota	al	3-Poi	nt	F-Th	row		Rebo	ound	S								
NO.	Player	GP-GS	MIN	AVG	FG-FGA	FG%	3FG-3FGA	3FG%	FT-FTA	FT%	OFF	DEF	тот	AVG	PF	DQ	Α	то	BLK	STL	PTS	AVG
5	BUECKERS, Paige	2-2	57:24	28.7	19-27	.704	5-12	.417	9-12	.750	4	8	12	6.0	6	0	8	2	2	5	52	26.0
3	EDWARDS, Aaliyah	2-2	57:28	28.7	9-16	.563	0-1	.000	17-18	.944	3	10	13	6.5	4	0	6	7	1	0	35	17.5
12	SHADE, Ashlynn	2-2	63:44	31.9	10-24	.417	3-8	.375	3-3	1.000	1	8	9	4.5	3	0	4	3	0	1	26	13.0
2	ARNOLD, KK	2-2	66:30	33.3	4-9	.444	4-6	.667	5-6	.833	1	4	5	2.5	4	0	6	5	0	1	17	8.5
10	MUHL, Nika	2-2	58:18	29.2	5-11	.455	0-4	.000	1-1	1.000	1	9	10	5.0	4	0	17	5	1	3	11	5.5
4	SAMUELS, Qadence	2-0	30:34	15.3	4-7	.571	1-4	.250	1-3	.333	1	6	7	3.5	1	0	1	1	1	1	10	5.0
42	DEBERRY, Amari	2-0	12:55	6.5	3-5	.600	0-0	.000	2-2	1.000	1	4	5	2.5	2	0	1	0	1	0	8	4.0
25	BRADY, Ice	2-0	34:50	17.4	4-7	.571	0-1	.000	0-0	.000	2	6	8	4.0	5	1	2	7	0	2	8	4.0
21	BETTENCOURT, Ines	2-0	18:17	9.1	2-5	.400	0-0	.000	0-0	.000	0	1	1	0.5	0	0	2	4	0	3	4	2.0
Tea	ım										3	6	9									
Tot	:al	2	400		60-111	.541	13-36	.361	38-45	.844	17	62	79	39.5	29	1	47	34	6	16	171	85.5
Ор	ponents	2	400		39-114	.342	21-61	.344	11-19	.579	18	36	54	27.0	43	1	29	41	5	14	110	55.0

	UCONN	OPF
Scoring	171	110
Points per game	85.5	55.0
Scoring margin	+30.5	-
Field goals-att	60-111	39-114
Field goal pct	.541	.342
3 point fg-att	13-36	21-61
3-point FG pct	.361	.344
3-pt FG made per game	6.5	10.5
Free throws-att	38-45	11-19
Free throw pct	.844	.579
F-Throws made per game	19.0	5.5
Rebounds	79	54
Rebounds per game	39.5	27.0
Rebounding margin	+12.5	-
Assists	47	29
Assists per game	23.5	14.5
Turnovers	34	41
Turnovers per game	17.0	20.5
Turnover margin	+3.5	-
Assist/turnover ratio	1.4	0.7
Steals	16	14
Steals per game	8.0	7.0
Blocks	6	5
Blocks per game	3.0	2.5
Winning streak	2	-
Home win streak	1	-
Attendance	10299	1296
Home games-Avg/Game	1-10299	1-1296
Neutral site-Avg/Game	-	0-0

Date	Opponent		Score	Att.
01/17/2024	at Seton Hall	W	83-59	1296
01/20/2024	DePaul	W	88-51	10299

2023-24 UCONN WOMEN'S BASKETBALL LAST FIVE GAMES

Game Records

Guille Records				
Record	Overall	Home	Away	Neutral
ALL GAMES	5-0	2-0	3-0	0-0
CONFERENCE	5-0	2-0	3-0	0-0
NON-CONFERENCE	0-0	0-0	0-0	0-0

Score by Periods

Team	1st	2nd	3rd	4th	ОТ	тот
UConn	121	114	115	83	0	433
Opponents	81	55	76	47	0	259

Team Box Score

Na	Player				Tota	ı	3-Poi	nt	F-Th	row		Reb	ounds	5								
NO.	Player	GP-GS	MIN	AVG	FG-FGA	FG%	3FG-3FGA	3FG%	FT-FTA	FT%	OFF	DEF	TOT	AVG	PF	DQ	Α	то	BLK	STL	PTS	AVG
5	BUECKERS, Paige	5-5	142:21	28.5	43-66	.652	12-26	.462	15-18	.833	6	24	30	6.0	10	0	21	5	5	13	113	22.6
3	EDWARDS, Aaliyah	5-5	132:06	26.4	28-49	.571	0-1	.000	17-21	.810	13	26	39	7.8	13	0	12	12	3	4	73	14.6
12	SHADE, Ashlynn	5-5	169:11	33.8	28-52	.538	12-23	.522	3-3	1.000	2	20	22	4.4	5	0	11	3	0	8	71	14.2
2	ARNOLD, KK	5-5	152:58	30.6	18-36	.500	4-11	.364	10-12	.833	2	9	11	2.2	12	0	16	7	0	12	50	10.0
10	MUHL, Nika	5-5	149:31	29.9	18-36	.500	8-18	.444	1-1	1.000	4	15	19	3.8	7	0	42	10	2	5	45	9.0
25	BRADY, Ice	5-0	100:04	20.0	16-32	.500	1-4	.250	3-4	.750	4	18	22	4.4	13	1	7	17	0	3	36	7.2
4	SAMUELS, Qadence	5-0	81:04	16.2	8-22	.364	3-14	.214	2-7	.286	5	13	18	3.6	8	0	2	1	1	4	21	4.2
42	DEBERRY, Amari	5-0	30:23	6.1	6-12	.500	0-1	.000	2-2	1.000	1	6	7	1.4	4	0	1	5	1	0	14	2.8
21	BETTENCOURT, Ines	5-0	42:22	8.5	5-10	.500	0-1	.000	0-0	.000	3	3	6	1.2	1	0	5	4	0	5	10	2.0
Tea	m										5	14	19					1				
Tot	:al	5	1000		170-315	.540	40-99	.404	53-68	.779	45	148	193	38.6	73	1	117	65	12	54	433	86.6
Ор	ponents	5	1000		98-276	.355	37-115	.322	26-45	.578	39	102	141	28.2	82	1	63	103	9	24	259	51.8

Team Statistics

	UCONN	OPI
Scoring	433	259
Points per game	86.6	51.8
Scoring margin	+34.8	
Field goals-att	170-315	98-276
Field goal pct	.540	.355
3 point fg-att	40-99	37-115
3-point FG pct	.404	.322
3-pt FG made per game	8.0	7.4
Free throws-att	53-68	26-45
Free throw pct	.779	.578
F-Throws made per game	10.6	5.2
Rebounds	193	141
Rebounds per game	38.6	28.2
Rebounding margin	+10.4	-
Assists	117	63
Assists per game	23.4	12.6
Turnovers	65	103
Turnovers per game	13.0	20.6
Turnover margin	+7.6	
Assist/turnover ratio	1.8	0.6
Steals	54	24
Steals per game	10.8	4.8
Blocks	12	9
Blocks per game	2.4	1.8
Winning streak	5	
Home win streak	2	
Attendance	20509	7739
Home games-Avg/Game	2-10255	3-2580
Neutral site-Avg/Game	-	0-0

Date	Opponent	Score	Att.	
01/10/2024	Providence	W	85-41	10210
01/13/2024	at St. John's (NY)	W	92-49	2858
01/17/2024	at Seton Hall	w	83-59	1296
01/20/2024	DePaul	W	88-51	10299
01/23/2024	at Marquette	W	85-59	3585

2023-24 UCONN WOMEN'S BASKETBALL LAST 10 GAMES

Game Records

ounic necesius				
Record	Overall	Home	Away	Neutral
ALL GAMES	10-0	4-0	6-0	0-0
CONFERENCE	9-0	4-0	5-0	0-0
NON-CONFERENCE	1-0	0-0	1-0	0-0

Score by Periods

Team	1st	2nd	3rd	4th	ОТ	тот
UConn	252	249	230	173	0	904
Opponents	156	123	137	108	0	524

Team Box Score

Na	Player				Tota	ı	3-Poir	nt	F-Thr	ow		Rebo	ounds	;								
NO.	Player	GP-GS	MIN	AVG	FG-FGA	FG%	3FG-3FGA	3FG%	FT-FTA	FT%	OFF	DEF	TOT	AVG	PF	DQ	Α	то	BLK	STL	PTS	AVG
5	BUECKERS, Paige	10-10	280:33	28.1	74-121	.612	24-49	.490	32-37	.865	7	40	47	4.7	15	0	49	9	8	26	204	20.4
3	EDWARDS, Aaliyah	10-10	263:49	26.4	64-110	.582	0-2	.000	36-43	.837	27	63	90	9.0	23	0	27	20	7	10	164	16.4
12	SHADE, Ashlynn	10-10	337:18	33.7	61-107	.570	23-51	.451	14-14	1.000	3	31	34	3.4	11	0	22	9	3	10	159	15.9
2	ARNOLD, KK	10-10	294:22	29.4	45-80	.563	10-25	.400	18-23	.783	5	17	22	2.2	25	0	28	16	0	29	118	11.8
44	GRIFFIN, Aubrey	4-0	70:51	17.7	12-20	.600	1-3	.333	9-14	.643	10	10	20	5.0	5	0	7	1	3	5	34	8.5
10	MUHL, Nika	10-10	290:15	29.0	29-61	.475	16-36	.444	1-3	.333	7	35	42	4.2	19	0	75	18	2	12	75	7.5
4	SAMUELS, Qadence	10-0	154:54	15.5	25-54	.463	11-32	.344	3-11	.273	10	31	41	4.1	15	0	6	2	2	7	64	6.4
25	BRADY, Ice	10-0	170:07	17.0	23-50	.460	1-6	.167	6-12	.500	8	27	35	3.5	23	1	10	21	0	5	53	5.3
42	DEBERRY, Amari	10-0	57:58	5.8	8-19	.421	0-3	.000	4-4	1.000	1	11	12	1.2	4	0	3	8	3	1	20	2.0
21	BETTENCOURT, Ines	10-0	79:52	8.0	6-14	.429	0-2	.000	1-2	.500	3	8	11	1.1	4	0	11	8	0	7	13	1.3
Tea	am										13	26	39					2				
Tot	tal	10	2000		347-636	.546	86-209	.411	124-163	.761	94	299	393	39.3	144	1	238	114	28	112	904	90.4
Op	ponents	10	2000		191-569	.336	70-235	.298	72-108	.667	95	205	300	30.0	168	2	127	194	19	48	524	52.4

Team Statistics

	UCONN	OPF
Scoring	904	524
Points per game	90.4	52.4
Scoring margin	+38.0	-
Field goals-att	347-636	191-569
Field goal pct	.546	.336
3 point fg-att	86-209	70-235
3-point FG pct	.411	.298
3-pt FG made per game	8.6	7.0
Free throws-att	124-163	72-108
Free throw pct	.761	.667
F-Throws made per game	12.4	7.2
Rebounds	393	300
Rebounds per game	39.3	30.0
Rebounding margin	+9.3	-
Assists	238	127
Assists per game	23.8	12.7
Turnovers	114	194
Turnovers per game	11.4	19.4
Turnover margin	+8.0	-
Assist/turnover ratio	2.1	0.7
Steals	112	48
Steals per game	11.2	4.8
Blocks	28	19
Blocks per game	2.8	1.9
Winning streak	10	-
Home win streak	4	-
Attendance	45547	15784
Home games-Avg/Game	4-11387	6-2631
Neutral site-Avg/Game	-	0-0

. cam nosano				
Date	Opponent		Score	Att.
12/18/2023	Butler	W	88-62	9354
12/20/2023	at Toronto Metro (CAN)	W	111-34	2734
12/31/2023	Marquette	W	95-64	15684
01/03/2024	at Creighton	W	94-50	2374
01/07/2024	at Georgetown	W	83-55	2937
01/10/2024	Providence	W	85-41	10210
01/13/2024	at St. John's (NY)	W	92-49	2858
01/17/2024	at Seton Hall	W	83-59	1296
01/20/2024	DePaul	W	88-51	10299
01/23/2024	at Marquette	W	85-59	3585

2023-24 UCONN WOMEN'S BASKETBALL 2023-24 BIG EAST STATISTICS

Game Records Record Neutral Overall Home Away ALL GAMES 4-0 5-0 0-0 CONFERENCE 9-0 5-0 4-0 0-0 NON-CONFERENCE 0-0 0-0 0-0 0-0

Score by Periods

Team	1st	2nd	3rd	4th	ОТ	тот
UConn	213	220	203	157	0	793
Opponents	151	119	120	100	0	490

Team Box Score

No	Player				Tota	I	3-Poi	nt	F-Thr	ow		Reb	ounds	5								
NO.	Player	GP-GS	MIN	AVG	FG-FGA	FG%	3FG-3FGA	3FG%	FT-FTA	FT%	OFF	DEF	TOT	AVG	PF	DQ	Α	то	BLK	STL	PTS	AVG
5	BUECKERS, Paige	9-9	259:33	28.8	71-115	.617	22-45	.489	29-34	.853	7	36	43	4.8	15	0	45	9	7	23	193	21.4
12	SHADE, Ashlynn	9-9	311:18	34.6	53-97	.546	19-45	.422	14-14	1.000	3	30	33	3.7	11	0	19	8	3	10	139	15.4
3	EDWARDS, Aaliyah	9-9	239:49	26.6	55-97	.567	0-1	.000	28-34	.824	24	56	80	8.9	19	0	24	15	7	8	138	15.3
2	ARNOLD, KK	9-9	264:22	29.4	35-68	.515	9-23	.391	18-22	.818	4	16	20	2.2	24	0	25	14	0	22	97	10.8
44	GRIFFIN, Aubrey	3-0	57:51	19.3	10-16	.625	1-3	.333	8-12	.667	9	7	16	5.3	5	0	4	1	2	5	29	9.7
10	MUHL, Nika	9-9	271:15	30.1	29-58	.500	16-34	.471	1-1	1.000	6	32	38	4.2	18	0	67	17	2	10	75	8.3
25	BRADY, Ice	9-0	156:07	17.3	22-45	.489	1-6	.167	5-8	.625	7	24	31	3.4	23	1	10	20	0	5	50	5.6
4	SAMUELS, Qadence	9-0	134:54	15.0	18-45	.400	8-28	.286	2-9	.222	7	25	32	3.6	11	0	3	1	1	5	46	5.1
42	DEBERRY, Amari	9-0	42:58	4.8	7-16	.438	0-3	.000	2-2	1.000	1	9	10	1.1	4	0	1	7	2	0	16	1.8
21	BETTENCOURT, Ines	9-0	61:52	6.9	5-12	.417	0-1	.000	0-0	.000	3	5	8	0.9	4	0	7	7	0	5	10	1.1
Tea	am										11	22	33					2				
Tot	tal	9	1800		305-569	.536	76-189	.402	107-136	.787	82	262	344	38.2	134	1	205	101	24	93	793	88.1
Op	ponents	9	1800		179-505	.354	63-199	.317	69-103	.670	78	189	267	29.7	147	1	116	164	16	39	490	54.4

Team Statistics

	UCONN	OP
Scoring	793	490
Points per game	88.1	54.4
Scoring margin	+33.7	
Field goals-att	305-569	179-50
Field goal pct	.536	.35
3 point fg-att	76-189	63-19
3-point FG pct	.402	.31
3-pt FG made per game	8.4	7.
Free throws-att	107-136	69-10
Free throw pct	.787	.67
F-Throws made per game	11.9	7.
Rebounds	344	26
Rebounds per game	38.2	29.
Rebounding margin	+8.6	
Assists	205	110
Assists per game	22.8	12.
Turnovers	101	16
Turnovers per game	11.2	18.
Turnover margin	+7.0	
Assist/turnover ratio	2.0	0.
Steals	93	3
Steals per game	10.3	4.
Blocks	24	1
Blocks per game	2.7	1.
Winning streak	9	
Home win streak	4	
Attendance	45547	1305
Home games-Avg/Game	4-11387	5-261
Neutral site-Avg/Game	-	0-

Date	Opponent		Score	Att.
12/18/2023	Butler	W	88-62	9354
12/31/2023	Marquette	W	95-64	15684
01/03/2024	at Creighton	W	94-50	2374
01/07/2024	at Georgetown	W	83-55	2937
01/10/2024	Providence	W	85-41	10210
01/13/2024	at St. John's (NY)	W	92-49	2858
01/17/2024	at Seton Hall	W	83-59	1296
01/20/2024	DePaul	W	88-51	10299
01/23/2024	at Marquette	W	85-59	3585

2023-24 UCONN WOMEN'S BASKETBALL 2023-24 OVERALL STATISTICS

Game Records Overall Neutral Record Home Away 7-2 5-0 ALL GAMES 17-3 2-1 CONFERENCE 9-0 4-0 0-0 NON-CONFERENCE 8-3 4-0 2-2 2-1

Score by Periods						
Team	1st	2nd	3rd	4th	ОТ	тот
UConn	456	435	419	377	0	1687
Opponents	323	287	282	284	0	1176

Team Box Score

Na	Player				Tota	l	3-Poir	nt	F-Thr	ow		Rebo	unds	;								
NO.	Piayei	GP-GS	MIN	AVG	FG-FGA	FG%	3FG-3FGA	3FG%	FT-FTA	FT%	OFF	DEF	TOT	AVG	PF	DQ	Α	то	BLK	STL	PTS	AVG
5	BUECKERS, Paige	20-20	573:34	28.7	146-257	.568	44-89	.494	66-81	.815	9	83	92	4.6	35	0	77	26	22	46	402	20.1
3	EDWARDS, Aaliyah	20-20	571:31	28.6	135-232	.582	0-3	.000	58-78	.744	46	120	166	8.3	52	1	47	49	15	27	328	16.4
12	SHADE, Ashlynn	19-14	517:43	27.2	86-160	.538	32-81	.395	15-15	1.000	6	44	50	2.6	22	0	29	15	3	14	219	11.5
35	FUDD, Azzi	2-2	60:49	30.4	8-25	.320	4-14	.286	2-2	1.000	2	3	5	2.5	5	0	5	3	0	2	22	11.0
2	ARNOLD, KK	20-14	551:06	27.6	71-133	.534	14-36	.389	39-54	.722	8	37	45	2.3	49	0	62	36	0	48	195	9.8
44	GRIFFIN, Aubrey	14-5	306:46	21.9	47-86	.547	3-11	.273	36-47	.766	33	51	84	6.0	13	0	20	13	13	21	133	9.5
10	MUHL, Nika	20-20	609:08	30.5	56-111	.505	27-62	.435	6-11	.545	18	60	78	3.9	42	1	123	48	2	22	145	7.3
4	SAMUELS, Qadence	20-0	264:13	13.2	44-101	.436	22-63	.349	5-13	.385	14	44	58	2.9	30	0	8	10	4	9	115	5.8
33	DUCHARME, Caroline	4-4	58:55	14.7	5-16	.313	2-8	.250	4-6	.667	2	6	8	2.0	6	0	2	4	1	3	16	4.0
25	BRADY, Ice	20-1	309:35	15.5	34-91	.374	3-16	.188	8-16	.500	16	43	59	3.0	40	1	20	31	2	6	79	4.0
42	DEBERRY, Amari	17-0	83:30	4.9	8-19	.421	0-3	.000	4-4	1.000	1	13	14	0.8	9	0	4	13	6	1	20	1.2
21	BETTENCOURT, Ines	15-0	93:09	6.2	6-16	.375	0-3	.000	1-2	.500	3	10	13	0.9	7	0	11	8	0	7	13	0.9
Tea	im										35	51	86					9				
Tot	:al	20	4000		646-1247	.518	151-389	.388	244-329	.742	193	565	758	37.9	310	3	408	265	68	206	1687	84.4
Op	ponents	20	4000		427-1178	.362	133-437	.304	189-269	.703	217	431	648	32.4	336	4	248	359	38	109	1176	58.8

Team Statistics

	UCONN	OPF
Scoring	1687	1176
Points per game	84.4	58.8
Scoring margin	+25.6	=
Field goals-att	646-1247	427-1178
Field goal pct	.518	.362
3 point fg-att	151-389	133-437
3-point FG pct	.388	.304
3-pt FG made per game	7.6	6.7
Free throws-att	244-329	189-269
Free throw pct	.742	.703
F-Throws made per game	12.2	9.5
Rebounds	758	648
Rebounds per game	37.9	32.4
Rebounding margin	+5.5	-
Assists	408	248
Assists per game	20.4	12.4
Turnovers	265	359
Turnovers per game	13.3	18.0
Turnover margin	+4.7	-
Assist/turnover ratio	1.5	0.7
Steals	206	109
Steals per game	10.3	5.5
Blocks	68	38
Blocks per game	3.4	1.9
Winning streak	13	-
Home win streak	8	-
Attendance	87273	42916
Home games-Avg/Game	8-10909	9-4768
Neutral site-Avg/Game	-	3-3459

Date	ate Opponent		Score	Att.
11/08/2023	Dayton	W	102-58	9126
11/12/2023	at NC State	L	81-92	5500
11/16/2023	Maryland	W	80-48	10299
11/19/2023	at Minnesota	W	62-44	10869
11/24/2023	vs UCLA	L	67-78	300
11/25/2023	vs Kansas	W	71-63	1650
12/03/2023	at Texas	L	68-80	10763
12/06/2023	Ball St.	W	90-63	9273
12/10/2023	vs North Carolina	W	76-64	8428
12/16/2023	Louisville	W	86-62	13028
12/18/2023	Butler	W	88-62	9354
12/20/2023	at Toronto Metro (CAN)	W	111-34	2734
12/31/2023	Marquette	W	95-64	15684
01/03/2024	at Creighton	W	94-50	2374
01/07/2024	at Georgetown	W	83-55	2937
01/10/2024	Providence	W	85-41	10210
01/13/2024	at St. John's (NY)	W	92-49	2858
01/17/2024	at Seton Hall	W	83-59	1296
01/20/2024	DePaul	W	88-51	10299
01/23/2024	at Marquette	W	85-59	3585

2023-24 UCONN HUSKIES



2 | KK ARNOLD G | 5-9 | Fr. Germantown, Wis.



3 | AALIYAH EDWARDSF | 6-3 | Sr.
Kingston, Ontario



4 | QADENCE SAMUELS G | 6-0 | Fr. Forestville, Md. "Cadence"



5 | PAIGE BUECKERSG | 6-0 | R-Jr.
Hopkins, Minn.
"BECK-ers"



10 | NIKA MÜHL G | 5-11 | Sr. Zagreb, Croatia "KNEE-kuh mule"



12 | ASHLYNN SHADE G | 5-10 | Fr. Noblesville, Ind.



21 | INÊS BETTENCOURT G | 5-9 | So. São Miguel, Portugal "ee-NEZSH bet-ten-QUART"



24 | JANA EL ALFY C | 6-5 | R-Fr. Cairo, Egypt "JAN-uh el ALL-fee"



25 | ICE BRADY F | 6-3 | R-Fr. San Diego, Calif.



33 | CAROLINE DUCHARMEG | 6-2 | Jr.
Milton, Mass.
"due-SHARM"



34 | AYANNA PATTERSONF | 6-2 | So.
Fort Wayne, Ind.
"ayy-AH-nuh"



35 | AZZI FUDD G | 5-11 | Jr. Arlington, Va. "AYE-zee"



42 | AMARI DEBERRYF | 6-6 | Jr.
Williamsville, N.Y.
"uh-MAR-ee"



44 | AUBREY GRIFFINF | 6-1 | Gr.
Ossining, N.Y.



GENO AURIEMMA Head Coach 39th Season "or-ee-EHM-uh"



CHRIS DAILEY Associate Head Coach 39th Season



JAMELLE ELLIOTT Assistant Coach 16th Season



MORGAN VALLEY Assistant Coach Third Season



TONYA CARDOZA Assistant Coach 15th Season



BEN KANTOR Assistant Coach First Season