# /IRGINIA TECH

2023-24 MEN'S BASKETBALI

13 NCAA APPEARANCES / 14 NIT APPEARANCES (2 CHAMPIONSHIPS) / 19 ALL-ACC SELECTIONS / 10 ALL-AMERICANS / 20 NBA DRAFT PICKS

**NOTRE DAME FIGHTING IRISH** 

7-16. 2-10 ACC

GAME

# THE MATCHUP

# **VIRGINIA TECH HOKIES**

Head Coach: Mike Young (Emory & Henry, 1986)

Record at Virginia Tech: 86-60 (5th Season)

Career Record: 385-304 (22nd Season)

vs. Notre Dame: 6-2 (6-1 at VT)

AT 13-9. 5-6 ACC

> Head Coach: Micah Shrewsberry (Hanover, 1999) Record at Notre Dame: 7-16 (1st Season) Career Record: 44-47 (3rd Season) vs. Virginia Tech: 0-1 (0-1 at Penn State)

GAME 23 | VIRGINIA TECH at NOTRE DAME - FEB. 10, 2024 | 6PM | CW | NOTRE DAME, IND. | PURCELL PAVILION (9,149)



# **BROADCAST INFORMATION**

TV I CW Ryan Burr, PxP Jordan Cornette, Analyst

**RADIO** | VT Sports Network Zach Mackey, PxP Mike Burnop, Analyst



**VIDEO STREAM** 

CW app

stats.hokiesports.com

**LIVE STATS** 

@NDmbb

# @HokiesMBB

# **PROJECTED STARTERS**

Virginia Tech			Ht.	Wt.	Yr.	Hometown	PPG	RPG	Other
G	3	Sean Pedulla	6-1	195	Jr.	Edmond, Okla.	15.8	4.1	4th in ACC with 4.6 apg
G	0	Hunter Cattoor	6-3	200	Gr.	Orlando, Fla.	14.0	2.8	306 career 3FG (VT record)
G	2	MJ Collins	6-4	195	So.	Clover, S.C.	6.0	2.5	46 assists (2nd-most on team)
F	31	Robbie Beran	6-9	215	Gr.	Richmond, Va.	6.2	3.5	43.6 3FG% in last 13 games (17-39)
F	15	Lynn Kidd	6-10	235	Sr.	Gainesville, Fla.	13.5	6.6	4 dbl-dbls on the season











# **KEY STORYLINES**

# THE SERIES

- Tech enters Saturday's tilt with Notre Dame on a six-game winning streak in the series. It's the longest active winning streak for the Hokies against an ACC foe.
- The all-time series is 10-9 in favor of VT.
- Tech has a 4-4 record in South Bend, including last season's 93-87 victory spearheaded by Grant Basile's 33 points.
- The Hokies' last loss to ND came on March 7, 2020 in Mike Young's first season. The Irish won that game, 64-56, in South Bend.
- In Tech's last four wins against the Irish, the Hokies are averaging 81.5 ppg.

# **EFFECTIVE HUNT**

- Hunter Cattoor is one of the more underrated players in the ACC, perhaps because he does all the little things very well (screening, cutting, etc.).
- In ACC games alone, Cattoor leads the league in offensive rating (141.9) and effective field-goal percentage (74.7%) per KenPom. He led the ACC in eFG% last season at 63.4% in league play.
- In ACC games alone, Cattoor is shooting a conference-best 51% from three (25-49).
- "He's done a remarkable job at picking his spots," Mike Young said. "I couldn't tell you the last time I

thought he took a bad shot. He is completely unselfish in that regard. I've had conversations with him throughout the year, and still feel this way today - we've got to find a way to get him five to six more shots a game."

# **FAMILY AFFAIR**

- Hunter Cattoor and Sean Pedulla will have quite the supporting cast in South Bend on Saturday.
- The duo is expecting 13 family and friends each.
- Notre Dame is the closest ACC game to Pedulla's hometown of Edmond, Okla., while Cattoor's Dad, Rodney, has family in the Midwest.

# **2023-24 SCHEDULE**

RECORD	13-9
ACC	5-6
NON-CONFERENCE	8-3
HOME	10-2
AWAY	1-5
NEUTRAL	5-5

HOME	10-2		
AWAY			1-5
NEUTR	AL		5-5
Date	Opponent	TV	Time/Result
11/6	Coppin State	ACCNX	W, 100-55
11/10	South Carolina <sup>1</sup>	ACCN	L, 77-79
11/15	Campbell	ACCNX	W, 60-44
11/19	Wofford	ACCNX	W, 98-76
11/23	Boise State <sup>2</sup>	ESPNU	W, 82-75
11/24	Iowa State <sup>2</sup>	ESPN2	W, 71-62
11/26	#19 Florida Atlantic <sup>2</sup>	ESPN	L, 50-84
11/29	at Auburn <sup>3</sup>	ESPN2	L, 57-74
12/3	Louisville *	ACCN	W, 75-68
12/9	Valparaiso	CW	W, 71-50
12/16	Vermont	ACCN	W, 73-51
12/21	American	ACCNX	W, 77-55
12/30	at Wake Forest *	ESPN2	L, 63-86
4.10	at Florida Otata *	AOON	1 74 77
1/6	at Florida State *	ACCN	L, 74-77
1/10	#21 Clemson *	ESPN2	W, 87-72
1/13	Miami *	ACCN	L, 71-75
1/17	at Virginia *	ESPNU	L, 57-65
1/20	at NC State *	CW	W, 84-78
1/23	Boston College *	ACCN	W, 76-71
1/27	Georgia Tech *	ACCN	W, 91-67
1/29	#7 Duke *	ESPN	L, 67-77
2/3	at Miami *	ESPN	L, 74-82
2/10	at Notre Dame *	CW	6 PM
2/13	Florida State *	ESPNU	9 PM
2/17	at North Carolina *	ACCN	2 PM
2/19	Virginia *	ESPN	7 PM
2/24	at Pitt *	CW	5:30 PM
2/27	at Syracuse *	-	7 PM
3/2	Wake Forest *	CW	5:30 PM
3/5	at Louisville *		7 PM
3/9	Notre Dame *	ESPNEWS	2 PM

# 3/12-16 All Times Eastern

- ACC Game
- 1 Hall of Fame Series Charlotte (Charlotte, N.C.)
- 2 ESPN Events Invitational (Orlando, Fla.)

ACC Tournament 4

**ESPN** 

- 3 ACC/SEC Challenge (Auburn, Ala.)
- 4 New York Life ACC Tournament (Washington, D.C.)



# **CONTACT INFO**

Brian Cox | Phone: (540) 250-0624 Fmail: bcox90@vt edu Associate AD, Creative Communications

Will Copeland | Phone: (757) 814-0930 Fmail: cwill99@vt edu Associate Director, Creative Communications

# **QUICK FACTS**

# THE BASICS

University Name: Virginia Tech Location: Blacksburg, Va. Founded: 1872 Enrollment: 37,000 President: Dr. Tim Sands Director of Athletics: Whit Babcock Nickname: Hokies Mascot: HokieBird

Colors: Chicago Maroon and Burnt Orange Affiliation: NCAA Division I Conference: Atlantic Coast (18th Season)

### **FACILITY FACTS**

CASSELL COLISEUM Capacity: 8,925 Record in Arena: 658-214 (.755) First Game: VT vs. Alabama (Jan. 3, 1962) Largest Crowd: 11,500 (vs. Purdue; Dec. 3, 1966)

# **TEAM INFORMATION**

2022-23 Record: 19-15
Home/Away/Neutral: 13-4/2-10/4-1
Conference Record: 8-12
Home/Away: 6-4/2-8
Conference Finish: 11th
Conference Tournament: Second Round
Starters Returning/Lost: 2/3
Letterwinners Returning/Lost: 5/3
Newcomers: 7

Total seasons: 116 First season: 1908-09 All-Time Record: 1,550-1,280 All-Time ACC Record: 151-186 All-Time ACC Tournament Record: 15-18 ACCA Tournament Appearances (Titles): 1 (1 - 2022) NCAA Tournament Appearances (Last): 13 (2022) All-Time NCAA Record: 8-13



# **MEDIA INFORMATION**

### CREDENTIALS

Outlets interested in obtaining credentials to cover Virginia Tech basketball home games must apply for credentials via: media.hokiesports.com/credentials.

You may also email: bcox90@vt.edu.

All credentials for Virginia Tech home games this season will be issued on a single-game basis, and media seating is extremely limited.

# **INTERVIEW POLICY**

During ACC play, Mike Young conducts weekly media press conferences, via Zoom. To request the Zoom link for a particular week, please email Brian Cox (bcox90@vt.edu).

Gamedays: Coach Mike Young and select players will be available to the media following a 10-minute cooling off period after the game. For home games, interviews of Coach Young and players will be conducted in-person in the Cassell Coliseum media center.

Non-Gamedays: All coach and player interview requests need to be arranged through the Virginia Tech Creative Communications Office - contact Brian Cox (c: 540-250-0624; e: bcox90@vt.edu). Players and coaches should not be contacted directly under any circumstances.



# **2023-24 VIRGINIA TECH NUMERICAL ROSTER**

No.	Name	CI.	Pos.	Ht.	Wt.	Hometown	Previous School
0	Hunter Cattoor	Gr.	G	6-3	200	Orlando, Fla.	Bishop Moore
2	MJ Collins	So.	G	6-4	195	Clover, S.C.	Combine Academy
3	Sean Pedulla	Jr.	G	6-1	195	Edmond, Okla.	Edmond Memorial
4	Mekhi Long	Gr.	F	6-7	200	Bryans Road, Md.	Old Dominion
5	Patrick Wessler	r-Fr.	С	7-0	255	Matthews, N.C.	Combine Academy
10	Brandon Rechsteiner	Fr.	G	6-1	185	Acworth, Ga.	Etowah
11	John Camden	r-So.	F	6-8	220	Downingtown, Pa.	Memphis
13	Jaydon Young	Fr.	G	6-4	205	Goldsboro, N.C.	Greensboro Day School
15	Lynn Kidd	Sr.	С	6-10	235	Gainesville, Fla.	Clemson
23	Tyler Nickel	So.	G/F	6-7	220	Harrisonburg, Va.	North Carolina
31	Robbie Beran	Gr.	F	6-9	215	Richmond, Va.	Northwestern
33	Michael Ward	So.	G	6-2	175	Bethesda, Md.	Walt Whitman
34	Mylyjael Poteat	Sr.	F	6-9	265	Reidsville, N.C.	Rice
55	Conner Venable	Fr.	G	6-3	190	Washington, D.C.	The Heights School

# COACHING & SUPPORT STAFF

**Head Coach:** Mike Young (Emory & Henry, 1986) **Record at VT:** 86-59 (5th Year)

Overall Record: 385-303 (22nd Year)
Assistant Coach: J.D. Byers (1st Year)
Assistant Coach: Kevin Giltner (5th Year)
Assistant Coach: Christian Webster (8th Year)
Chief of Staff: Stephanie Ballein (5th Year)

Special Assistant for Recruiting: Matt Olinger (5th Year)
Director of Player Personnel: Ryan Nadeau (6th Year)
Special Assistant to the Head Coach: Ace Custis (5th Year)
Strength & Conditioning: David Jackson (16th Year)

Athletic Trainer: Hisham Ziyout (5th Year)

# PRONUNCIATION GUIDE

<b>Hunter Cattoor</b>	cuh-TOUR
Sean Pedulla	puh-DOOL-uh
Patrick Wessler	WES-lerr
<b>Brandon Rechsteiner</b>	WRECK-stein-er
Robbie Beran	BARE-in
Mylyjael Poteat	Muh-LIE-juhl POH-teet

ROSTER BY CLASS			
Freshmen (4)	Sophomores (4)	Juniors (1)	Seniors (5)
Brandon Rechsteiner	John Camden*	Sean Pedulla	Robbie Beran^
Jaydon Young	MJ Collins		Hunter Cattoor <sup>^</sup>
Conner Venable	Tyler Nickel		Lynn Kidd
Patrick Wessler*	Michael Ward		Mekhi Long^
			Mylyjael Poteat

\* = Redshirt

^ = Graduate Student

# SOCIAL



# **BY THE NUMBERS**

**52** 

Sean Pedulla became the 52nd Hokie to join the 1,000-point club at Virginia Tech. The junior point guard scored 21 points at Miami last Saturday to achieve the milestone in 90 career games.



Through 11 ACC games, Virginia Tech has the best FG% in the league at 48.3% (291-603).

306

Hunter Cattoor now has 306 career threes made. Against Duke, he became the 13th ACC player to eclipse the mark, and only the second active player, joining Clemson's Joe Girard III.

# **NOTEWORTHY**

# **RESUME BUILDING**

 Tech, ranked No. 53 in the NET, has penty of work to do to improve its NCAA tournament chances (resume below).

Quad	Record
1	3-7
2	1-2
3	3-0
4	6-0

# **GRANDPA HUNT**

- Hunter Cattoor played in his 137th career game last Tuesday vs. Boston College, setting a new program record. He passed Malcolm Delaney at 136 games played.
- "It's pretty cool, especially the whole kind of journey that I've had," Cattoor said. "And I wasn't supposed to be here. Early in my senior year, I thought I was going to be playing in the SoCon (originally committed to Wofford), so to have the most games at an ACC school is pretty cool and I feel super blessed."

# **ALL GAS. NO BRAKES FOR PEDULLA**

- Sean Pedulla ranks fifth among ACC players in conference-only scoring.
- He averages 17.6 points per game in ACC play.

Player	School	PPG
RJ Davis	North Carolina	21.5
PJ Hall	Clemson	19.8
Hunter Sallis	Wake Forest	17.7
DJ Horne	NC State	17.7
Sean Pedulla	Virginia Tech	17.6

- Mike Young joked that Pedulla is "all gas, there's not a brake on that boy."
- Sean Pedulla dialed up back-to-back 30-balls three weeks ago vs. then-No. 21 Clemson and Miami, earning him ACC player of the week honors.
- He joined former teammate Grant Basile as the only two Tech men's basketball players since 2004 to have back-to-back games of at least 30 points.
- Pedulla's 13 made field goals against the Hurricanes tied Basile for the Virginia Tech single-game record for a player in an ACC game.
- The Edmond, Okla., native is averaging 36.4% from three in ACC games (28-77).

# PERFECT FROM THE LINE

• The Hokies went 16 for 16 from the free-

throw line against Boston College. It was the first time since Nov. 13, 2022 Tech did not miss a free throw with double-digit attempts.

- The last time Tech hit at least 16 free throws without a miss was March 4, 2009 against No. 1 North Carolina in the ACC tournament in Atlanta, Ga. (17-17).
- VT ranks second in the ACC and fifth nationally in free-throw percentage at 79.1.

Rank	School	FT%
1	Villanova	.816
2	Princeton	.807
3	Wake Forest	.802
4	Alabama	.792
5	Virginia Tech	.791

# DIALING IT UP FROM DEEP

- Tech hit 11 3-pointers at Miami on Feb. 3, marking the 11th time this season it has reached double-digit threes.
- The Hokies are 7-4 this season when knocking down at least 10 triples in a game.

3FG/A	Score
13/31	W, 100-55
10/20	W, 98-76
11/28	W, 71-62
10/27	W, 71-50
10/29	W, 73-51
11/23	L, 74-77
13/24	W, 87-72
10/33	L, 71-75
11/30	L, 57-65
12/27	W, 91-67
11/30	L, 74-82
	13/31 10/20 11/28 10/27 10/29 11/23 13/24 10/33 11/30

 Under Mike Young, Tech is 42-12 when hitting double-digit threes in a game. Five of those losses came in Young's first season at VT.

# **WE DON'T TURN THE BALL OVER HERE**

- If one attends a VT men's basketball practice, you are almost guaranteed to hear head coach Mike Young say at some point: "We don't turn the ball over here."
- Over the last six seasons, only one Mike Young team has ranked outside the top 65 in the nation for turnovers per game – this one

Season	<b>Turnovers Per Game</b>	Rank
2023-24	11.9	162
2022-23	9.9	12
2021-22	10.9	37
2020-21	11.6	63

2019-20	9.9	4
2018-19	10.9	30

 Tech is averaging 13.3 turnovers in its nine losses this season.

# **NOT KIDDING AROUND**

 Lynn Kidd is one of the breakout stories in the ACC early on. From a player who only saw action in seven games his freshman season at Clemson\*, to averaging 13.5 points and 6.6 rebounds per game as a senior at Virginia Tech, Mike Young and his staff have developed a force to be reckoned with down low.

Season	PPG	RPG	MPG	FG%
2020-21*	1.1	1.0	4.7	.333
2021-22	0.7	1.1	2.5	.375
2022-23	5.0	3.4	12.7	.664
2023-24	13.5	6.6	23.9	.656

 Entering this weekend, here's where Kidd ranks among ACC players in a few statistical categories.

Stat	#	Rank
Rebounding	6.6	13th
FG%	.656	1st
FT%	.886	3rd
Double-Doubles	4	11th

# **HISTORY MADE IN HIS HOMETOWN**

 Hunter Cattoor surpassed A.D. Vassallo for the most 3-pointers made in a career in program history against Boise State on Nov. 23. The record came in Cattoor's hometown of Orlando and was achieved in nine fewer games than Vassallo.

Seasons	Name	GP	3FG
2019-pr.	<b>Hunter Cattoor</b>	140	306
2005-09	A.D. Vassallo	133	267
2007-11	Malcolm Delaney	136	264
1986-89	Wally Lancaster	82	257
2014-18	Justin Bibbs	128	254

# **HUNT IN HIS BAG OFF THE COURT, TOO**

- This past June, Hunter Cattoor and longtime girlfriend Chloe Brooks got engaged.
- His IG caption read: "Added another ring to our collection." Cattoor won the 2022 ACC title, while Brooks, a guard for VT women's basketball, won the 2023 ACC championship en route to the program's first-ever Final Four.
- Chloe Brooks is the second of Tech women's basketball head coach Kenny Brooks' three daughters.

# **YOUNG MOVING UP THE RANKS**

• Mike Young is in his fifth season in Blacksburg and ranks eighth in all-time wins at VT.

Name	Seasons	Record
Charles Moir	11 (1976-87)	213-119 (.642)
Seth Greenberg	9 (2003-12)	170-123 (.580)
Chuck Noe	7 (1955-62)	109-51 (.681)
Howie Shannon	7 (1964-71)	104-68 (.605)
Bill Foster	6 (1991-97)	101-78 (.564)
Buzz Williams	5 (2014-19)	100-69 (.592)
Don DeVoe	5 (1971-76)	88-45 (.662)
Mike Young	5 (2019-pr.)	86-60 (.589)

# **NON-CON NO JOKE**

 According to the KenPom rankings, Tech played the second-toughest nonconference schedule since the service began keeping the metric.

Season	Nonconference Schedule Ranking
2006-07	135
2023-24	141
2007-08	150
2011-12	152
2010-11	158
2021-22	174

# **FUN TO PLAY WITH**

- Tech freshman point guard Brandon Rechsteiner dished out 11 assists against American, becoming the first Hokie with an 11-assist game since Justyn Mutts on Feb. 12, 2022 vs. Syracuse.
- He's Tech's first true freshman to rack up that many assists in a single game since Devin Wilson on Nov. 26, 2013.
- Rechsteiner is one of seven freshmen in the country to post at least 11 assists in a single game
  this season.

Player	School	Assists
Brock Harding	lowa	12
<b>Brandon Rechsteiner</b>	Virginia Tech	11
Nait George	Georgia Tech	11
Bailey Nunn	Sacramento State	11
Alex Odam	Jacksonville State	11
K'Jei Parker	Florida A&M	11
Reed Sheppard	Kentucky	11

# **SEVEN STRAIGHT TRIPS TO THE POSTSEASON**

• With the Hokies' selection into the 2023 NIT, they have now been selected for a postseason tournament in seven consecutive seasons.

Year	Postseason Tournament	Head Coach
2023	NIT	Mike Young
2022	NCAA	Mike Young
2021	NCAA	Mike Young
2019	NCAA	Buzz Williams
2018	NCAA	Buzz Williams
2017	NCAA	Buzz Williams
2016	NIT	Buzz Williams

A pretty remarkable turnaround for a program that prior to 2017 had only gone to the NCAA
Tournament once (2007) in 20 years. Tech has been to the Big Dance a total of 13 times in
program history and 14 times to the NIT.

# **SHENANDOAH VALLEY STAND UP!**

- Tyler Nickel hails from Harrisonburg, Va., in the Shenandoah Valley, the home region of two other Commonwealth basketball greats in Dell Curry and Ralph Sampson. Curry went on to play at Virginia Tech, finishing as the program's No. 2 all-time leading scorer with 2,385 career points and was drafted by the Utah Jazz in 1986. Sampson was a three-time national player of the year at Virginia, before being drafted as the No. 1 overall pick in the 1983 NBA Draft.
- However, it is Nickel who is the Virginia High School League's all-time leading scorer with 2,909 career points, passing the likes of Mac McClung, J.J. Redick, Moses Malone, Alonzo Mourning, Grant Hill and Allen Iverson on the way to the top.



# **ACC ACTIVE CAREER 3FG LEADERS**

	NAME (SCHOOL)	3FG	GP
1.	Joe Girard III (Clemson)	362	147
2.	Darin Green, Jr. (Florida State)	353	136
3.	DJ Horne (NC State)	319	143
4.	Hunter Cattoor (Virginia Tech)	306	140
5.	Nijel Pack (Miami)	284	109
6.	Blake Hinson (Pitt)	265	119
7.	Cormac Ryan (North Carolina)	247	138
8.	RJ Davis (North Carolina)	231	124
9.	Damari Monsanto (Wake Forest)	185	74
10.	Casey Morsell (NC State)	165	140

# **ACC ACTIVE CAREER 3FG% LEADERS**

	NAME (SCHOOL)	3FG-3FGA	3FG%
1.	Alex Hemenway (Clemson)	124-289	42.9
2.	Isaac McKneely (Virginia)	105-246	42.7
3.	<b>Hunter Cattoor (Virginia Tech)</b>	306-727	42.1
4.	Nijel Pack (Miami)	284-696	40.8
5.	Jake Heidbreder (Clemson)	119-304	39.1
6.	Damari Monsanto (Wake Forest)	185-474	39.0
	Jaeden Zackery (Boston College)	98-251	39.0
8.	DJ Horne (NC State)	319-822	38.8
9.	Wooga Poplar (Miami)	94-244	38.5
10.	Darin Green (Florida State)	353-924	38.2

# **VT CAREER GAMES PLAYED**

	NAME (YEARS)	GP
1.	Hunter Cattoor (2019-pr.)	140
2.	Malcolm Delaney (2007-11)	136
3.	Dorenzo Hudson (2007-12)	135
4.	Ahmed Hill (2014-19)	134
	Jeff Allen (2007-11)	134
6.	Terrell Bell (2007-11)	133
	A.D. Vassallo (2005-09)	133
8.	Devin Wilson (2013-18)	129
	Erick Green (2009-13)	129
10.	Justin Bibbs (2014-18)	128
	Bobby Beecher (1982-86)	128

# **VT CAREER 3FG%**

	NAME (YEARS)	3FG-3FGA	3FG%
1.	Ty Outlaw (2015-19)	136-291	46.7
2.	Justin Bibbs (2014-18)	254-599	42.4
3.	Hunter Cattoor (2019-pr.)	306-727	42.1
4.	Eddie Lucas (1997-99)	121-294	41.2
5.	Jalen Cone (2019-21)	101-246	41.1

# **TEAM COMPARISON**

Stat	ND
Points Per Game	61.5
Opponents Points Per Game	65.7
Scoring Margin	-4.2
Rebounds Per Game	36.4
Rebounding Margin	+2.1
FG Percentage	.398
FG Percentage Defense	.413
3FG Percentage	.301
3FG Percentage Defense	.337
3FG Made Per Game	7.3
FT Percentage	.722
Assists Per Game	9.6
Turnovers Per Game	13.7
	Points Per Game Opponents Points Per Game Scoring Margin Rebounds Per Game Rebounding Margin FG Percentage FG Percentage Defense 3FG Percentage Defense 3FG Percentage Defense 4FG Percentage Defense ASSISTS PER GAME ASSISTS PER GAME

# **DANCIN' IN BACK-TO-BACK SEASONS**

- In previous seasons in Virginia Tech history, the fastest head coach to make the NCAA Tournament was in Year Three. Those Hokies were Howie Shannon, Charlie Moir and Buzz Williams.
- Therefore, with Mike Young doing so in Year Two, he became the fastest Tech coach to make The Dance.
- The Hokies have also never had a head coach lead them to the NCAA Tournament in two of their first three seasons.
- Mike Young becomes just the third head coach in program history to register multiple trips to the NCAA Tournament, joining Charlie Moir and Buzz Williams.
- Here's a rundown of the head coaches who have guided Tech to the NCAA Tournament.

NCAAT Years

# of App.

Charlie Moir	1979, 1980, 1985,	4
	1986	
Buzz Williams	2017, 2018, 2019	3
Mike Young	2021, 2022	2
Don DeVoe	1976	1
Bill Foster	1996	1
Seth Greenberg	2007	1
Howie Shannon	1967	1

# **ONE BIG FAMILY**

**Head Coach** 

- The camaraderie between the VT men's and women's basketball teams as described by Hunter Cattoor:
- "I'd say it's like a whole big family there. We play and practice in the same facility, so we see them every day, whether that's working out on our own time or during lift and practice. We see them all around. We're saying hey to them. I know Coach Brooks is doing a great job over there with that team. But I look at them as family. ... I think it's great for both programs to be together and support each other and want each other to do well."

# **50 SPOT**

- Tech shot over 50% in a game five times during the 2020-21 season going 5-0.
- Since Young got to Blacksburg, the Hokies are 40-5 in contests shooting 50% or greater - only losses: vs. BYU (11/27/19), vs.

- Miami (1/26/22), at College of Charleston (11/20/22), at Miami (1/31/23), vs. South Carolina (11/10/23).
- Since the 2010-11 season, Tech is 111-16 when shooting 50% or better.

# **COACH HUNT**

- Mike Young had never let a player install a play before in his 38 years of coaching.
   He'd never had a player like Hunter Cattoor before, though.
- "He wants to be a coach," Young said on Oct. 3. "I had him install [a play] yesterday.
   I don't think I've ever done that in 38 years as a coach.
- "He commands a great deal of admiration and respect for what he's done here. [It] permeates throughout the program. I think he has embraced that and has done quite a good job thus far, and it'll be very important for this bunch."
- With defense being a point of emphasis for the entire Tech team heading into the season, Cattoor's tutelage will be crucial

   and the teaching role is one he hopes to continue into the future. H/T Jack

   Brizendine


# **FOCUSED ON TEAM SUCCESS**

- As Cattoor wraps up his career in Blacksburg this season, his focus will be on getting the team back to the top of the ACC

   and he knows everyone's personal goals will come to fruition in the process.
- "At the end of the day, you want to go out on a high note. You want to compete for another ACC championship. You want to make it to the big dance and make a run," he said.
- "I think that's just the main thing to worry about — team success — and the individual success will come along." H/T Jack Brizendine

# **BYERS BOUGHT IN ON DEFENSIVE END**

- J.D. Byers was hired as an assistant coach in April, bringing 13 years of experience at the Division I level with him to Blacksburg. He worked three stints with current Penn State head coach Mike Rhoades, most recently at VCU from 2017 to 2023.
- According to KenPom, VCU ranked 15th in adjusted defensive efficiency last season. Its three rankings the previous four seasons: seventh, 14th, 45th and seventh. Tech has only posted a top-40 defense five times since joining the ACC in 2004, the last time being 2019-20 under Buzz Williams (No. 20). H/T David Cunningham
- Though he wasn't necessarily the main reason why the Rams were so stingy on defense, Byers brought those lessons to Blacksburg. He watched Tech's games from last season through a unique lens since he wasn't involved, and the players said his feedback in specific areas has really helped.



SPECIALTY ST	TAT TRA	CKER			
Opponent	Off TOs	Paint	2nd Chance	FB	Bench
Coppin State	30	36	8	10	50
South Carolina	11	36	7	6	17
Campbell	12	30	11	6	9
Wofford	23	44	18	19	33
Boise State	27	32	5	19	55
Iowa State	7	16	10	5	15
Florida Atlantic	11	32	6	5	17
at Auburn	5	14	14	3	29
Louisville	17	36	10	5	31
Valparaiso	17	55	11	4	15
Vermont	17	24	8	7	24
American	15	48	6	4	28
at Wake Forest	7	30	0	5	25
at Florida State	8	55	11	5	14
Clemson	19	34	8	6	39
Miami	12	32	11	8	5
at Virginia	6	50	6	17	12
at NC State	55	32	5	14	50
Boston College	19	28	4	6	13
Georgia Tech	4	36	9	0	32
Duke	11	36	8	5	4
at Miami	13	32	10	3	18
at Notre Dame					
Florida State					
at North Carolina					
Virginia					
at Pitt					
at Syracuse					
Wake Forest					
at Louisville					
Notre Dame					
Total +/-	+34	-28	-67	+17	+45
Season Highs	30	48	18	19	50

# **FAST BREAK**

Tech has registered **two** wins over **top five** programs under head coach Mike Young - most recently an 81-73 win over No. 3 Villanova on Nov. 28, 2020.

# **SCHOOL RECORDS**

# **INDIVIDUAL**

INDIVIDUAL	
Games Played (Season)	36, by 5 players
Games Started (Season)	36, by 5 players
Games Played (Career)	140, Hunter Cattoor (2019-pr.)
Games Started (Career)	126, Dell Curry (1982-86);
	Bobby Beecher (1982-86)
Consecutive Starts	123, Ace Custis (1993-97)
Minutes Played (Game)	55, by 3 players
Minutes Played (Season)	1,300, Malcolm Delaney (2010-11), 34 games
Minutes Played (Highest Season Average)	38.6, Jay Purcell (1991-92), 28 games
Minutes Played (Career)	4,688, Malcolm Delaney (2007-11)
Minutes Played (Highest Career Average)	35.1, Dale Solomon, 1978-82
Points (Overall Game)	52, Allan Bristow vs. George Washington (2-21-73)
Points (ACC Game)	37, Malcolm Delaney vs. Clemson (1-29-09)
Points (ACC Tournament Game)	32, Jalen Hudson vs. Wake Forest (3-10-15)
Points (NCAA Tournament)	29, Glen Combs vs. Indiana (3-17-67)
Points (NIT)	33, A.D. Vasallo vs. Duquesne (3-18-09)
Points (Season)	801, Erick Green (2012-13), 32 games
Points (ACC Season)	469, Erick Green (2012-13), 18 games
Points (Season Average)	26.6, Bimbo Coles (1988-89), 27 games
Points (Double-Figure Games, Season)	34, Dell Curry (1983-84), 35 games
Points (Career)	2,484, Bimbo Coles (1986-90)
Points (Career Average)	23.1, Allan Bristow (1970-73)
Points (Double-Figure Games, Career)	115, Dell Curry (1982-86)
Field Goals Made (Game)	22, Allan Bristow vs. George Washington (2-21-73)
3-Pointers Made (Game)	9, Hunter Cattoor at Florida State (1-29-22); Justin Robinson vs. Syracuse (1-26-19)
Field Goals Made (Season)	305, Dell Curry (1985-86), 30 games
3-Pointers Made (Season)	106, Wally Lancaster (1987-88), 29 games
Field Goals Made (Career)	1,021, Dell Curry (1982-86)
3-Pointers Made (Career) Free Throws Made (Game)	<b>306, Hunter Cattoor (2019-pr.)</b> 20, by 3 players
Free Throws Made (Game) Free Throws Made (Season)	230, Malcolm Delaney (2009-10), 33 games
Free Throws Made (Season) Free Throws Made (Career)	721, Malcolm Delaney (2009-10), 33 games
Rebounds (Game)	36, Chris Smith vs. Washington & Lee (1-9-59)
Rebounds (Season)	495, Chris Smith (1959-60), 26 games
Rebounds (Gareer)	1,508, Chris Smith (1957-61)
Assists (Game)	
Assists (Game) Assists (Season)	12, by 3 players 192, Dave Sensibaugh (1975-76), 28 games
Assists (Gedson) Assists (Career)	547, Bimbo Coles (1986-90)
Steals (Game)	, , ,
Steals (Game) Steals (Season)	8, by 3 players 94, Jamon Gordon (2006-07), 34 games
Steals (Career) Blocks (Game)	295, Dell Curry (1982-86) 9, Roy Brow vs. James Madison (12-6-86); vs.
DIOCKS (Udille)	9, Roy Brow vs. James Madison (12-6-86); vs. Baptist College (12-12-87)
Blocks (Season)	100, Roy Brow (1987-88), 28 games
Blocks (Career)	251, Roy Brow (1984-88)
	231, KUY DIUW (1384-88)
TEAM	4.4 6
Points (Game)	141, vs. Southern Miss (2-6-88)
Points (Season)	2,646, 1987-88, 29 games
Field Goals Made (Game)	52, vs. VMI (2-20-59)
Field Goals Made (Season)	1,058, 1983-84, 35 games
FG Percentage (Game)	.722 (39-54), vs. Syracuse (1-28-76)
FG Percentage (Season)	.517 (1,030-1,993), 1981-82
3-Pointers Made (Game)	21, vs. Delaware State (11-20-19)
3-Pointers Made (Season)	327, 2018-19, 35 games
3FG Percentage (Game)	.720 (18-25), at Florida State (1-29-22)
3FG Percentage (Season)	.403 (290-720), 2016-17
Rebounds (Game)	83, vs. VMI (2-19-61)
Assists (Game)	36, vs. The Citadel (11-12-17)
Ctools (Como)	
Steals (Game)	21, at Clemson (2-8-06)
Blocks (Game)	

# 2023-24 HONORS WATCH



# Sean Pedulla

The Almanac Top 100

• Ranked No. 96

ACC Player of the Week

• Jan. 15, 2024

# **Hunter Cattoor**


ESPN Events Invitational

• All-Tournament team

# Lynn Kidd

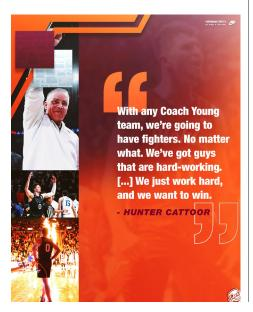
ACC Co-Player of the Week

• Dec. 26, 2023



# **BLUE COLLAR MENTALITY**

 Fifth-year guard Hunter Cattoor talks about the work ethic and mentality a Coach Young team possesses.



# **EMBRACING ALL ASPECTS OF LIFE**

- Robbie Beran has a deep connection with animals. He's pursuing a master's degree in applied animal behavior and welfare at Virginia Tech. Under his roof, Beran has his two dogs – Smokey (chihuahua) and Stella (a Labrador retriever/mutt mix) – then his girlfriend's dog, Ivy (golden retriever).
- The COVID-19 pandemic allowed Beran to embrace his connection with them and the emotional support they have to offer.
- Beran is also thrilled to be playing his final season of college basketball in the Commonwealth. The Richmond, Va., native is reunited with his sister, Annemarie, who attends the Edward Via College of Osteopathic Medicine (VCOM) in Blacksburg.

# **LEADING AT THE BREAK**

Undated: Ech E

- Over the last four seasons, Tech is 63-13 when leading at halftime.
- The Hokies are 75-18 in the Mike Young era when up at half.





# **NATIONAL POLLS**

# **ASSOCIATED PRESS POLL**

Updat	ed: Feb. 5		
Rank	School	Record	Points
1	UConn (45)	20-2	1509
2	Purdue (16)	21-2	1479
3	North Carolina	18-4	1352
4	Kansas	18-4	1322
5	Houston	19-3	1273
6	Tennessee	16-5	1211
7	Marquette	17-5	1173
8	Arizona	17-5	1077
9	Duke	16-5	924
10	Illinois	17-5	893
11	Wisconsin	16-6	838
12	Auburn	18-4	818
13	Baylor	16-5	730
14	Iowa State	16-5	700
<u>15</u>	South Carolina	19-3	564
16	Alabama	16-6	520
17	Kentucky	15-6	513
<u>18</u>	Dayton	18-3	493
19	Creighton	16-6	484
20	Florida Atlantic	18-4	431
21	BYU	16-5	425
22	Utah State	19-3	286
23	Texas Tech	16-5	156
24	San Diego State	17-5	141
<u>25</u>	New Mexico	18-4	123

Receiving Votes: Saint Mary's 73, TCU 72, Indiana State 53, Boise State 49, Colorado State 43, Virginia 32, Texas 22, Oklahoma 17, Ole Miss 10, Washington State 6, Memphis 5, Appalachian State 4, Gonzaga 2, Grand Canyon 1, Michigan State 1

**Dropped from Rankings:** Oklahoma 23, TCU

# **USA TODAY COACHES' POLL**

Upuai	eu. rep. 5		
Rank	School	Record	Points
1	UConn (25)	20-2	793
2	Purdue (7)	21-2	775
3	North Carolina	18-4	710
4	Kansas	18-4	683
5	Houston	19-3	662
6	Tennessee	16-5	647
7	Marquette	17-5	573
8	Arizona	17-5	<u>525</u>
9	Wisconsin	16-6	505
10	Duke	16-5	469
<u>11                                   </u>	Auburn	18-4	450
12	Illinois	17-5	430
<u>13</u>	Baylor	16-5	394
14	Iowa State	16-5	387
<u>15</u>	Kentucky	15-6	297
<u>16</u>	Alabama	16-6	285
<u>17</u>	Dayton	18-3	265
<u>18</u>	Creighton	16-6	261
<u>19</u>	BYU	16-5	234
20	South Carolina	19-3	221
21	Utah State	19-3	167
22	Florida Atlantic	18-4	161
23	Texas Tech	16-5	133
24	San Diego State	17-5	68
25	New Mexico	18-4	60

**Receiving Votes:** Saint Mary's 57, Indiana State 45, TCU 36, Colorado State 32, Virginia 17, Grand Canyon 12, Oklahoma 12, Northwestern 8, Boise State 7, Gonzaga 6, Texas 5, Michigan State 4, Appalachian State 2, Ole Miss 2

**Dropped from Rankings:** Oklahoma 24, TCU 25

# TRACKING TECH

	AP	Coaches
Preseason	-	-
11/13	-	-
11/20	-	-
11/27	-	-
12/4	-	-
12/11	-	-
12/18	-	-
12/25	-	-
1/1	-	-
1/8	-	-
1/15	-	-
1/22	-	-
1/29	-	-
2/5	-	-
2/12	-	-
2/19	-	-
2/26	-	-
3/4	-	-
3/11	-	-
3/18	-	-
Final	-	-

Ratings Tracker (through Feb.	7)
ESPN.com BPI	41
KenPom.com	57
Massey	64
NCAA NET Rankings	53
Bart Torvik	54

# Virginia Tech's "Best" NET Wins: Iowa State 9 Clemson 29 Boise State 40 NC State 80 Vermont 102

# **2023-24 RANKING SUMMARY**

Chaliatia	National Conference		Value			Value Conference Value Leader		
Statistic	Rank	Rank	value	National Leader	value	Leader	value	
Assist/Turnover Ratio (351 ranked)	94	8	1.30	Virginia	1.89	Virginia	1.89	
Assists Per Game (351 ranked)	63	3	15.5	Kansas	20.7	Virginia	15.8	
Bench Points per game (351 ranked)	140	4	21.32	Cornell	37.90	Florida St.	29.36	
Blocks Per Game (351 ranked)	275	14	2.7	App State	7.1	Virginia	5.0	
Effective FG pct (351 ranked)	50	4	0.544	Indiana St.	0.611	Wake Forest	0.550	
Fastbreak Points (351 ranked)	299	11	7.14	TCU	20.82	NC State	14.35	
Field Goal Percentage (351 ranked)	74	4	46.6	Wright St.	53.6	Duke	48.1	
Field Goal Percentage Defense (351 ranked)	199	11	43.9	Houston	37.1	Virginia	38.9	
Fouls Per Game (351 ranked)	99	9	15.9	Creighton	11.3	Miami (FL)	12.7	
Free Throw Attempts Per Game (351 ranked)	207	10	18.7	High Point	27.3	North Carolina	24.5	
Free Throw Percentage (351 ranked)	6	2	79.1	Villanova	81.6	Wake Forest	80.2	
Free Throws Made Per Game (351 ranked)	119	6	14.8	High Point	21.2	North Carolina	18.4	
Rebound Margin (351 ranked)	169	9	1.2	Arizona	12.1	North Carolina	6.9	
Rebounds (Defensive) Per Game (351 ranked)	203	12	25.00	UT Martin	30.96	North Carolina	29.17	
Rebounds (Offensive) Per Game (351 ranked)	332	15	7.73	Texas A&M	18.27	North Carolina	12.17	
Rebounds Per Game (351 ranked)	319	15	32.73	Florida	44.50	North Carolina	41.35	
Scoring Defense (351 ranked)	106	5	69.2	Houston	54.4	Virginia	56.8	
Scoring Margin (351 ranked)	126	9	5.1	Houston	19.5	Duke	13.0	
Scoring Offense (351 ranked)	181	11	74.3	Kentucky	89.7	North Carolina	82.8	
Steals Per Game (351 ranked)	303	13	5.4	UTEP	11.7	Florida St.	9.5	
Three Point Attempts Per Game (351 ranked)	126	6	23.4	North Florida	33.4	Pittsburgh	26.9	
Three Point Percentage (351 ranked)	66	5	36.2	Kentucky	41.1	Wake Forest	38.0	
Three Point Percentage Defense (351 ranked)	194	10	33.5	N.C. Central	25.8	North Carolina	30.1	
Three Pointers Per Game (351 ranked)	83	4	8.5	North Florida	12.1	Pittsburgh	9.1	
Turnover Margin (351 ranked)	178	10	0.3	Houston	7.6	Virginia	5.0	
Turnovers Forced Per Game (351 ranked)	171	5	12.14	UTEP	19.13	Florida St.	15.55	
Turnovers Per Game (350 ranked)	162	9	11.9	Virginia	8.4	Virginia	8.4	
Winning Percentage (350 ranked)	135	10		Grand Canyon Purdue UConn		North Carolina Virginia	78.3 78.3	

# **GAMES STARTED**


	Streak	23-24	Career	ACC
<u>Hunter Cattoor</u>	6	21	92	49
MJ Collins	8	16	32	22
Sean Pedulla	10	20	54	31
Mekhi Long	-	5	69	2
Patrick Wessler	-	-	-	
Brandon Rechsteir	ner -	2	2	
John Camden	-	-	-	
Jaydon Young	-	-	-	
Lynn Kidd	22	22	27	14
Tyler Nickel	-	7	7	3
Robbie Beran	8	17	117	9
Michael Ward	-	-	-	
Mylyjael Poteat	-	-	3	
Conner Venable	-	-	-	



# NON-CONFERENCE BREAKDOWN

Team	NET	Result
Coppin State	360	W, 100-55
South Carolina	43	L, 77-79
Campbell	294	W, 60-44
Wofford	162	W, 98-76
Boise State	75	W, 82-75
<u>Iowa State</u>	5	W, 71-62
#19 Florida Atlantic	6	L, 50-84
Auburn	21	L, 57-74
Valparaiso	317	W, 71-50
Vermont	116	W, 73-51
American	301	W, 77-55





# **SEASON BREAKDOWN**

# **TECH'S RECORD WHEN...**

	2023-24
Overall	13-9
ACC	5-6
At home	10-2
On the road At neutral sites	1-5 2-2
After a win	<u>2-2</u> 8-5
After a loss	4-4
In overtime	0-0
vs. ranked opponents	1-2
Winning the opening tip	7-3
Losing the opening tip	6-6
Decided by 1-4 points or OT	0-3
Decided by 5-10 points	5-3
Decided by 11-20 points	3-
Decided by 21+ points Leading at half	5-2 13-3
Tied at half	0-0
Trailing at half	0-6
VT shoots 50% or better	6-
VT shoots 40-49.9%	6-5
VT shoots less than 40%	1-3
VT out-shoots opponent	10-4
Opp. out-shoots VT	3-!
Opp. shoots 40% or better	8-8
Opp. shoots less than 40%	5-
VT out-rebounds opponent	8-3
Opp. out-rebounds VT	5-6
Rebounds are tied VT has more FT attempts	0-0 11-3
Opp. has more FT attempts	2-6
VT makes more 3-pointers	8-!
Opp. makes more 3-pointers	5-4
VT wins turnover battle	8-3
Opp. wins turnover battle	4-!
Turnovers are tied	1-
VT scores 100+	1-(
VT scores 90-99 points	2-0
VT scores 80-89 points VT scores 70-79 points	3-0 6-4
VT scores 60-69 points	1-2
VT scores 50-59 points	0-3
VT scores < 50 points	0-(
Opp. scores > 99 points	0-0
Opp. scores 90-99 points	0-0
Opp. scores 80-89 points	0-3
Opp. scores 70-79 points	5-5
Opp. scores 60-69 points	3-
Opp. scores 50-59 points	4-(
Opp. scores < 50 points	1-( 1-
Playing on Monday Playing on Tuesday	1-(
Playing on Wednesday	
Playing on Thursday	2-(
Playing on Friday	
Playing on Saturday	4-4
Playing on Sunday	2-
In November	5-3
In December	4-
In January	4-4
In February	0-
In March	0-0
Playing during the day	
Playing at night Wearing White	10-! 9-:
Wearing White Wearing Maroon	9-3 0-2
Wearing Orange	2-3
Wearing Black	2-

# **STARTING LINEUPS**

W/L	
9-5	Sean Pedulla, Hunter Cattoor, MJ Collins, Robbie Beran, Lynn Kidd
0-1	Sean Pedulla, Hunter Cattoor, MJ Collins, Mekhi Long, Lynn Kidd
1-1	Sean Pedulla, Hunter Cattoor, Tyler Nickel, Robbie Beran, Lynn Kidd
1-1	Sean Pedulla, Hunter Cattoor, Tyler Nickel, Mekhi Long, Lynn Kidd
0-1	Sean Pedulla, MJ Collins, Tyler Nickel, Robbie Beran, Lynn Kidd
2-0	Brandon Rechsteiner, Hunter Cattoor, Tyler Nickel, Mekhi Long, Lynn Kidd

# Margin of Victory/Defeat

	1	2	3	4	5	6	7	8	9	10	11-19	20+
Wins	-	-	-	-	1	1	2	-	1	-	3	5
Losses	-	1	1	1	-	-	-	2	-	1	1	2

### **Most First Half Points Most Second Half Points**

Virginia Tech 53 vs. Clemson (1/10/24) Virginia Tech 55 (2x), last vs. Wofford (11/19/23) Opponents 44 (2x), last by Clemson (1/10/24) Opponents 56 by Miami (2/3/24)

# **Fewest First Half Points**

18 at Virginia (1/17/24) Virginia Tech Virginia Tech 26 vs. FAU (11/26/23) 16 by Campbell (11/15/23) Opponents Opponents 26 by American (12/21/23)

# **Largest Halftime Lead**

Virginia Tech 26 vs. Coppin State (11/6/23) Opponents 20 by Wake Forest (12/30/23) Opponents

Virginia Tech 45 vs. Coppin State (11/6/23) 34 by FAU (11/26/23)

**Fewest Second Half Points** 

**Largest Margin of Victory** 

# **MISCELLANEOUS**

How 1st Points Were Sco	red	Rebounds Leader		Blocks Leader		15+ Rebounds	
Layup	5	Robbie Beran	3	Robbie Beran	14	Lynn Kidd	1
3FG	7	Hunter Cattoor	1	<b>Hunter Cattoor</b>	3		
Jumper	4	Lynn Kidd	11	MJ Collins	1	20+ Rebounds	
Dunk	2	Mekhi Long	5	Lynn Kidd	7	-	-
Free Throw	4	Sean Pedulla	5	Mekhi Long	2		
Tip-in	-	Mylyjael Poteat	2	Tyler Nickel	2	5+ Assists	
				Sean Pedulla	1	Hunter Cattoor	1
Scored VT's 1st Poin	ts	Assists Leader		Mylyjael Poteat	4	MJ Collins	1
Robbie Beran	2	Robbie Beran	2	Patrick Wessler	1	Sean Pedulla	11
Hunter Cattoor	6	Hunter Cattoor	3			Brandon Rechsteiner	1
MJ Collins	2	MJ Collins	3	10+ Points		Jaydon Young	1
Lynn Kidd	5	Lynn Kidd	3	Robbie Beran	4		
Tyler Nickel	1	Mekhi Long	1	<b>Hunter Cattoor</b>	19	10+ Assists	
Sean Pedulla	6	Tyler Nickel	3	MJ Collins	5	Sean Pedulla	1
		Sean Pedulla	15	Lynn Kidd	16	Brandon Rechsteiner	1
First Off VT Bench		Mylyjael Poteat	1	Tyler Nickel	11		
Robbie Beran	2	Brandon Rechsteine	er 5	Brandon Rechsteir	ner 1	5+ Steals	
MJ Collins	1	Patrick Wessler	1	Sean Pedulla	14	-	-
Mekhi Long	11	Jaydon Young	1	Mylyjael Poteat	1		
Tyler Nickel	5					5+ Blocks	
Mylyjael Poteat	15	Steals Leader		20+ Points		-	-
Brandon Rechsteiner	2	Robbie Beran	6	MJ Collins	1		
		Hunter Cattoor	9	Lynn Kidd	3	<b>Double-Doubles</b>	
Points Leader		MJ Collins	5	Tyler Nickel	1	Lynn Kidd	4
Hunter Cattoor	8	Lynn Kidd	4	Sean Pedulla	5	Sean Pedulla	2
MJ Collins	2	Mekhi Long	3				
Lynn Kidd	7	Tyler Nickel	6	30+ Points		Triple-Doubles	
Sean Pedulla	8	Sean Pedulla	6	Lynn Kidd	1	-	-
Mylyjael Poteat	1	Mylyjael Poteat	1	Sean Pedulla	2		
		Brandon Rechsteine	er 2				
		Jaydon Young	2	10+ Rebounds			
				Lynn Kidd	5		

Sean Pedulla

# **THE LAST TIME**

# **LAST TIME VIRGINIA TECH...**

TA21 ITIME ATKRINTA LECH"	
Scored 100+ points and won	100-55, vs. Coppin State, 11/6/23
Scored 100+ points and lost	100-104 (20T), vs. Maryland, 2/27/10
Played in OT	65-70 (OT), at Boston College, 12/21/22
Played in consecutive OTs	82-77 (OT), vs. UAB, 11/28/15;
Discord in 20T	79-81 (OT), vs. Northwestern, 12/1/15
Played in 20T	79-77 (20T), vs. North Carolina, 1/22/20
Played in 30T	95-102 (30T), vs. Miami (Fla.), 2/19/20
Scored 100+ points Scored 90-99 points	100-55, vs. Coppin State, 11/6/23 91-67, vs. Georgia Tech, 1/27/24
Scored 80-89 points	84-78, at NC State, 1/20/24
Scored 70-79 points	74-82, at Miami, 2/3/24
Scored 60-69 points	67-77, vs. #7 Duke, 1/29/24
Scored 50-59 points	57-65, at Virginia, 1/17/24
Scored 40-49 points	47-24, at #23 NC State, 2/2/19
Scored 30-39 points	39-65, at #19 Virginia, 1/4/20
Scored 20-29 points	27-40, at McGuire Hospital, 2/2/46
Scored 10-19 points	16-45, at Virginia, 1/30/39
Scored less than 10 points	9-29, vs. North Carolina, 1/12/35
Allowed 100+ points	95-102 (3OT), vs. Miami (Fla.), 1/19/20
Allowed 90-99 points	77-97, vs. NC State, 3/8/23
Allowed 80-89 points	74-82, at Miami, 2/3/24
Allowed 70-79 points	67-77, vs. #7 Duke, 1/29/24
Allowed 60-69 points	91-67, vs. Georgia Tech, 1/27/24
Allowed 50-59 points	77-55, vs. American, 12/21/23
Allowed 40-49 points	60-44, vs. Campbell, 11/15/23
Allowed 30-39 points Allowed 20-29 points	65-39, vs. Radford, 11/15/21 47-24, at #23 NC State, 2/2/19
Allowed 10-19 points	60-19, vs. Lynchburg, 1/9/46
Allowed less than 10 points	28-9, vs. Hampden-Sydney, 1/17/1923
Scored at least 60 points in a half	66, 2nd Half, vs. The Citadel, 11/12/17
Largest margin of victory	83, vs. Randolph-Macon (87-4), 1/10/1911
Largest margin of victory in ACC	38, vs. Wake Forest (84-46), 2/27/21
Defeated a ranked opponent on the road	47-24, at #23 NC State, 2/2/19
Defeated a ranked opponent at home	87-72, vs. #21 Clemson, 1/10/24
Defeated a ranked opponent on a neutral court	82-67, vs. #7 Duke, 3/12/22
Defeated a defending national champion	65-51, vs. #8 Virginia, 1/30/21
Held opponent without a double-figure scorer	65-39, vs. Radford, 11/15/21
Failed to have a double-figure scorer	41-57, vs. Temple, 2/25/96
Had 5 or more players score in double figures	5, vs. Georgia Tech, 1/27/24
Had 6 or more players score in double figures	vs. Cornell, 12/8/21
Had 7 or more players score in double figures	vs. Cornell, 12/8/21
Did not make a 3FG	at Providence, 2/1/03
Opponent did not make a 3FG	vs. Virginia, 2/14/22
Did not shoot a FT in the first half	vs. Miami, 1/13/24
Did not shoot a FT in the second half	at #10 Virginia, 1/18/23
Opponent did not shoot a FT	vs. Merrimack, 11/21/21
Opponent did not make a FT Held an opponent under 10 points in a half	vs. Florida State, 3/4/23 9, vs. Eastern Michigan (1H), 12/22/11
Held an opponent under 20 points in a half	17, vs. Pitt (1H), 2/7/22
Had double-figure blocked shots	10, vs. Wake Forest, 2/27/21
Came back from a double-figure deficit to win	12, vs. Boise State, 11/23/23
Lost a double-digit lead	10, at Miami, 2/3/24
Led by 20 or more points at halftime	26, vs. Coppin State, 11/6/23
Had 20-29 assists in a game	23, vs. Georgia Tech, 1/27/24
Had 30 or more assists	36, vs. The Citadel, 11/12/17
Held a team under 20 percent from the floor	16.7%, at No. 23/22 NC State, 2/2/19
Held a team under three made FGs in a half	2, vs. Notre Dame, 1/10/21
Won an ACC Tournament Championship	82-67, vs. #7 Duke, 3/12/22

# WHAT'S A HOKIE?

The answer leads all the way back to 1896 when Virginia Agricultural and Mechanical College changed its name to Virginia Polytechnic Institute. With the change came the necessity for writing a new cheer and a contest for such a purpose was held by the student body.

Senior O.M. Stull won first prize for his "Hokie" yell which is still used today. Later, when asked if "Hokie" had any special meaning, Stull explained the word was solely the product of

his imagination and was used only as an attention-getter for his yell. It soon became a nickname for all Tech teams and for those people loyal to Tech athletics.

The official university school colors - Chicago Maroon and Burnt Orange - also were introduced in 1896. The colors were chosen by a committee because they made a 'unique combination' not worn elsewhere at the time. The official definition of "Hokie" is "a loyal Virginia Tech Fan."



# **OUR NAME**

When referring to our name, we ask that you use Virginia Tech, Hokies or Tech - and not 'Vah Tech.' Thank you!

# THE LAST TIME

# LAST TIME A VIRGINIA TECH PLAYER...

Recorded a double-double	Sean Pedulla (33 pts./10 rebs.), vs. Miami, 1/13/24
Recorded a triple-double	Justyn Mutts (12 pts./14 rebs./11 ast.), vs. Syracuse, 2/12/22
Two Tech players recorded double-doubles in same game	Sean Pedulla (15 pts./10 asts.) & Lynn Kidd (14 pts./11 rebs.), vs. Coppin State,
	11/6/23
Two Tech players recorded double-doubles in consecutive games	vs. North Carolina (ACC Tournament), 3/13/09;
	vs. Duquesne (NIT), 3/18/09
Had five or more steals	Sean Pedulla (5), at Georgia Tech, 2/15/23
Had 10 or more assists in a game	Brandon Rechsteiner (11), vs. American, 12/21/23
Had 20 or more rebounds in a game	Jeff Allen (21), vs. Longwood, 12/14/08
Two Tech players with double-figure rebounds	Grant Basile (10) and Lynn Kidd (10), vs. Delaware State, 11/7/22
Two Tech players had five or more assists	Sean Pedulla (5) & Hunter Cattoor (5), vs. Georgia Tech, 1/27/24
Three Tech players had five or more assists	Justyn Mutts (8), Hunter Cattoor (8) & Grant Basile (5),
	vs. Syracuse, 1/28/23
Four Tech players had five or more assists	Kerry Blackshear Jr. (8), Devin Wilson (7), Justin Robinson (7) &
	Chris Clarke (5), vs. The Citadel, 11/12/17
Three Tech players made five or more 3FG	Nahiem Alleyne (5), Jalen Cone (5) & Isaiah Wilkins (5),
	vs. Delaware State, 11/20/19
Eight or more Tech players made a 3FG	8 players, at Pitt, 2/5/22
Two Tech players scored 20 or more points	Sean Pedulla (32) & Tyler Nickel (24), vs. #21 Clemson, 1/10/24
Three Tech players scored 20 or more points	Nickeil Alexander-Walker (25), Ahmed Hill (23) & Justin Robinson (23),
T. T. I. I. 100	vs. #23 Purdue, 11/18/18
Two Tech players scored 20 or more points in consecutive games	Nickeil Alexander-Walker & Kerry Blackshear Jr., 11/10/17 & 11/12/17
Tech player scored 30 or more points in consecutive games	Sean Pedulla, 1/10/24 & 1/13/24
Tech freshman scored 20 or more points in a game	Sean Pedulla (20), at Florida State, 1/29/22
Three Tech freshmen scored in double figures in a game	Hunter Cattoor (14), Jalen Cone (11) & Lander Nolley II (10),
Table for all and a second in the second in	vs. North Carolina, 3/10/20
Four Tech freshmen scored in double figures in a game	Landers Nolley II (21), Tyrece Radford (21), Jalen Cone (15) &
Task player seemed 70, 70 paints in a game	Nahiem Alleyne (10), at Wake Forest, 1/14/20
Tech player scored 30-39 points in a game	Sean Pedulla (33), vs. Miami, 1/13/24
Tech player scored 40-49 points in a game	Dorenzo Hudson (41), vs. Seton Hall, 1/2/10
Tech player scored 50+ points in a game	Bimbo Coles (51), vs. Southern Miss, 2/6/88
Tech player had consecutive double-doubles	Justyn Mutts, 11/17/22, 11/18/22
Tech player had three consecutive double-doubles	Keve Aluma, 1/27/21, 1/30/21, 2/3/21
Tech freshman had consecutive double-doubles	Kerry Blackshear Jr., 12/13/15, 12/19/15
Tech allowed a triple-double	Dennis Smith Jr. (27 pts./11 rebs./11 ast.), at NC State, 1/4/17
Tech had a walk-on score double figures	Christian Beyer (13), vs. Alabama A&M, 12/14/14





# **CAREER RECORDS**

Overall Record	385-304
Conference Games	215-168
Non-Conference Games	165-133
Conference Tournament	25-15
NCAA Tournament	1-7
Overtime Games	20-17
One-Point Games	12-15
vs. AP Top 25	10-31

# **VS. CURRENT ACC HEAD COACHES**

Coach	All	VT	Wofford
Earl Grant	1-3	1-3	-
Brad Brownell	5-5	5-3	0-2
Jon Scheyer	1-2	1-2	
Leonard Hamilton	2-2	2-2	
<b>Damon Stoudamire</b>	1-0	1-0	-
Kenny Payne	2-0	2-0	
Jim Larrañaga	4-8	3-7	1-1
Kevin Keatts	3-3	3-3	
Hubert Davis	2-2	2-2	-
Micah Shrewsberry	1-0	1-0	-
Jeff Capel III	4-1	4-1	
Adrian Autry	0-0	-	-
Tony Bennett	3-6	3-5	0-1
Steve Forbes	8-6	2-3	6-3
Total	37-38	30-31	7-7

# vs. Coach Young

vs. coucii roung	
Earl Grant	3-1 at BC
Brad Brownell	5-5 at Clemson
Jon Scheyer	2-1 at Duke
Leonard Hamilton	2-2 at Florida State
<u>Damon Stoudamire</u>	0-1 at Georgia Tech
Kenny Payne	0-2 at Louisville
Jim Larrañaga	0-1 at GMU; 8-3 at Miami
Kevin Keatts	3-3 at NC State
<u>Hubert Davis</u>	2-2 at UNC
Micah Shrewsberry	0-1 at Penn State
Jeff Capel III	1-4 at Pitt
Adrian Autry	0-0 at Syracuse
Tony Bennett	6-3 at UVA
Steve Forbes	3-6 at ETSU; 3-2 at Wake

# ► COACH YOUNG: CAREER BREAKDOWN

Season	School	Ove	erall	Confe	rence	Finish	Postseason	Ranking	RPI/NET
2002-03	Wofford	14-15	.483	8-8	.500	T6th	-	-/-	219
2003-04	Wofford	9-20	.310	4-12	.250	T10th	-	-/-	273
2004-05	Wofford	14-14	.500	7-9	.438	8th	-	-/-	225
2005-06	Wofford	11-18	.379	6-9	.400	9th	-	-/-	287
2006-07	Wofford	10-20	.333	5-13	.278	T9th	-	-/-	295
2007-08	Wofford	16-16	.500	8-12	.400	8th	-	-/-	191
2008-09	Wofford	16-14	.533	12-8	.600	4th	-	-/-	177
2009-10	Wofford	26-9	.743	15-3	.833	1st	NCAA First Round	-/-	73
2010-11	Wofford	21-13	.618	14-4	.778	T1st	NCAA First Round	-/-	105
2011-12	Wofford	19-14	.576	12-6	.667	T2nd	CBI	-/-	178
2012-13	Wofford	13-19	.406	7-11	.389	T8th	-	-/-	253
2013-14	Wofford	20-13	.606	11-5	.688	T3rd	NCAA First Round	-/-	152
2014-15	Wofford	28-7	.800	16-2	.889	1st	NCAA First Round	RV/-	49
2015-16	Wofford	15-17	.469	11-7	.611	T3rd	-	-/-	202
2016-17	Wofford	16-17	.485	10-8	.556	T4th	-	-/-	189
2017-18	Wofford	21-13	.618	11-7	.611	T4th	CIT	-/-	141
2018-19	Wofford	30-5	.857	18-0	1.000	1st	NCAA Second Round	19/18	14
Totals	17 Seasons 2	99-244	.551	175-124	.585				
2019-20	Virginia Tech	16-16	.500	7-13	.350	T10th	-	-/-	92
2020-21	Virginia Tech	15-7	.682	9-4	.692	3rd	NCAA First Round	25/RV	51
2021-22	Virginia Tech	23-13	.639	11-9	.550	7th	NCAA First Round	RV/RV	27
2022-23	Virginia Tech	19-15	.559	8-12	.400	11th	NIT First Round	-/-	75
2023-24	Virginia Tech	13-9	.591	5-6	.455	-	-	-/-	53
Totals	5 Seasons	86-60	.589	40-44	.476				
Overall	22 Seasons 3	85-304	.559	215-168	.561				

# ► THE YOUNG FILE

Born	5/1/1963
Hometown	Radford, Virginia
Wife	Margaret
Children	Cooper, Davis
Education	Emory & Henry, 1986
Joined Tech Staff	4/7/2019
Years as College Head Co	oach 22
Years as College Coach	38

# **Coaching Career**

Assistant Coach, Emory & Henry
Graduate Assistant, Radford
Assistant Coach, Wofford
Associate Head Coach, Wofford
Head Coach, Wofford
Head Coach, Virginia Tech

# **►** ACCOMPLISHMENTS

Seven NCAA Tournaments

2022, 2021, 2019, 2015, 2014, 2011, 2010

One ACC Tournament Championship 2022

**Five SoCon Tournament Championships** 2019, 2015, 2014, 2011, 2010

Four SoCon Regular-Season Titles 2019, 2015, 2011, 2010

**Two-time National Coach of the Year** 2019 (Sporting News), 2010 (Hugh Durham)

**Three AP All-America Selections** 

Fletcher Magee (2018-19), Karl Cochran (2014-15), Noah Dahlman (2009-10)

# **O HUNTER CATTOOR**

**GRADUATE STUDENT** Guard | 6-3 | 200 | M.A. in Education, Liberal Arts and Human Sciences Orlando, Florida | Bishop Moore



- Got engaged to Chloe Brooks in June 2023.
- Last name pronounced: cuh-TOUR
- 2022 ACC Tournament MVP; 31 points vs. Duke in title game.
- MVP of Basketball Hall of Fame Shootout vs. St. Bonaventure.
- · One of Tech's top threats from three.
- Had 12 games of hitting three or more 3FGs in back-to-back seasons (2020-22).
- Reached double-figure scoring 17 times as a junior.
- Erupted for nine 3-pointers (tied single-game program record) at Florida State, which was the turning point in the Hokies' 2021-22 season.
- Originally committed to Wofford, but signed with the Hokies after Virginia Tech's hiring of Mike Young.
- Four-year letterwinner at Bishop Moore High School.
- Scored 1,420 points in high school. Was a 3-star recruit (247 Sports).
- Also played quarterback on Bishop Moore's football team.
- Wants to coach basketball when playing career is over.

# SEASON/CAREER BESTS

# **POINTS**

Season 19 (5x), last at Miami (2/3/24) Career 31 vs. Duke (3/12/22)

# REBOUNDS

Season 6 (2x), last at Wake Forest (12/30/23) Career 9 vs. Radford (11/15/21)

### **ASSISTS**

Season 5 vs. Georgia Tech (1/27/24) Career 8 vs. Syracuse (1/28/23)

### **BLOCKS**

Season 1(4x), last vs. Boston College (1/23/24) Career 3 vs. Wake Forest (2/27/21)

### STEALS

Season 3 (2x), last vs. Boston College (1/23/24) Career 4 (2x), last vs. Miami (2/21/23)

### MINUTES

Season 40 vs. South Carolina (11/10/23) Career 40 (4x), last vs. South Car. (11/10/23)

# **FIELD GOALS MADE**

Season 6 (2x), last at Miami (2/3/24) Career 11 vs. Duke (3/12/22)

# **FIELD GOALS ATTEMPTED**

Season 13 (2x), last at Miami (2/3/24) Career 16 vs. Duke (3/12/22)

# **3-PT. FIELD GOALS MADE**

Season 5 (3x), last at Miami (2/3/24) Career 9 at Florida State (1/29/22)

# **3-PT. FIELD GOALS ATTEMPTED**

Season 11 at Miami (2/3/24) Career 11 (2x), last at Miami (2/3/24)

# **FREE THROWS MADE**

Season 8 at NC State (1/20/24) Career 8 at NC State (1/20/24)

# **FREE THROWS ATTEMPTED**

Season 10 at NC State (1/20/24) Career 10 at NC State (1/20/24)

# 2023-24 GAME-BY-GAME STATS

			Total 3-Poin		3-Pointe															
Opponent	Date	GS	MIN	FG-FGA	PCT	3FG-3FGA	PCT	FT-FTA	PCT	OFF	DEF	тот	AVG	PF	Α	то	BLK	STL	PTS	AVG
Coppin St.	11/06/2023	*	26:17	3-5	.600	3-5	.600	4-4	1.000	0	2	2	2.0	2	4	1	1	1	13	13.0
vs South Carolina	11/10/2023	*	40:00	4-12	.333	3-10	.300	2-2	1.000	0	4	4	3.0	3	0	0	0	0	13	13.0
Campbell	11/15/2023	*	35:01	4-11	.364	4-9	.444	0-0	.000	0	4	4	3.3	0	0	0	0	0	12	12.7
Wofford	11/19/2023	*	28:48	5-8	.625	4-7	.571	3-3	1.000	0	2	2	3.0	2	3	2	0	1	17	13.8
vs Boise St.	11/23/2023	*	36:51	5-11	.455	5-10	.500	4-5	.800	0	1	1	2.6	3	1	1	0	1	19	14.8
vs Iowa St.	11/24/2023	*	25:42	4-9	.444	3-7	.429	7-8	.875	0	3	3	2.7	5	1	1	0	1	18	15.3
vs Fla. Atlantic	11/26/2023	*	30:55	4-13	.308	0-8	.000	3-3	1.000	0	0	0	2.3	2	0	2	0	0	11	14.7
at Auburn	11/29/2023	*	31:57	4-11	.364	1-6	.167	7-9	.778	1	5	6	2.8	3	1	3	0	0	16	14.9
Louisville	12/03/2023	*	38:27	3-6	.500	1-3	.333	5-5	1.000	1	2	3	2.8	2	2	2	0	3	12	14.6
Valparaiso	12/09/2023	*	33:26	5-9	.556	3-6	.500	6-6	1.000	0	3	3	2.8	1	3	2	0	1	19	15.0
Vermont	12/16/2023	*	21:44	3-8	.375	2-5	.400	2-2	1.000	0	2	2	2.7	2	1	1	1	2	10	14.5
American	12/21/2023	*	27:26	3-6	.500	2-5	.400	1-2	.500	0	2	2	2.7	3	2	1	1	2	9	14.1
at Wake Forest	12/30/2023	*	32:36	5-7	.714	1-3	.333	3-3	1.000	0	6	6	2.9	3	2	1	0	0	14	14.1
at Florida St.	01/06/2024	*	37:42	6-8	.750	5-6	.833	2-2	1.000	1	4	5	3.1	1	1	2	0	1	19	14.4
Clemson	01/10/2024	*	13:52	0-0	.000	0-0	.000	0-0	.000	0	0	0	2.9	1	1	1	0	1	0	13.5
at Virginia	01/17/2024	*	38:23	5-10	.500	2-5	.400	0-0	.000	0	4	4	2.9	4	3	1	0	2	12	13.4
at NC State	01/20/2024	*	33:22	4-8	.500	3-6	.500	8-10	.800	0	4	4	3.0	1	2	1	0	1	19	13.7
Boston College	01/23/2024	*	35:32	4-6	.667	3-5	.600	6-6	1.000	0	3	3	3.0	1	3	2	1	3	17	13.9
Georgia Tech	01/27/2024	*	38:07	4-7	.571	3-6	.500	0-1	.000	0	4	4	3.1	3	5	1	0	1	11	13.7
Duke	01/29/2024	*	39:28	5-8	.625	2-4	.500	3-3	1.000	0	0	0	2.9	1	0	0	0	1	15	13.8
at Miami (FL)	02/03/2024	*	37:21	6-13	.462	5-11	.455	2-3	.667	1	0	1	2.8	4	3	0	0	0	19	14.0
Totals		21	682:58	86-176	.489	55-127	.433	68-77	.883	4	55	59	2.8	47	38	25	4	22	295	14.0

# **Player Averages**

Games Played	Minutes/ game	Points/ game	FG Pct	3FG Pct	FT Pct	Rebounds/ game	Assists/ game	Turnovers/ game	Assist/Turnover ratio	Steals/ game	Blocks/ game
21	32.5	14.0	48.9	43.3	88.3	2.8	1.8	1.2	1.5	1.0	0.2

# PRODUCTION TRACKER

	This Season	Career
Scored 10+ Points	19	74
Scored 20+ Points	-	6
Led Tech in Scoring	8	19
Made 3+ 3FGs	12	52
Led Tech in 3FGM	12	58
Shot over 40% from 3	15	80
Had a Double-Double	-	-
Had Multiple Assists	11	68
Had Multiple Steals	5	38



SEASON	TEAM	GP-GS	MIN/AVG	FG-FGA	FG%	3FG-3FGA	3FG%	FT-FTA	FT%	OFF	DEF	тот	AVG	PF-FO	A	то	BLK	STL	PTS	AVG
2019-20	VT	31-3	628/20.3	69-165	.418	51-127	.402	14-22	.636	4	73	77	2.5	44-0	35	16	4	31	203	6.5
2020-21	VT	22-2	492/22.3	57-125	.456	39-90	.433	34-43	.791	2	39	41	1.9	34-1	30	26	11	20	187	8.5
2021-22	VT	36-36	1183/32.9	121-278	.435	83-199	.417	36-50	.720	12	131	143	4.0	80-0	73	36	6	39	361	10.0
2022-23	VT	30-30	1024/34.1	104-242	.430	78-184	.424	39-51	.765	8	104	112	3.7	56-0	71	28	4	30	325	10.8
2023-24	VT	21-21	683/32.5	86-176	.489	55-127	.433	68-77	.883	4	55	59	2.8	47-1	38	25	4	22	295	14.0
тот	AL	140-92	4010/28.6	437-986	.443	306-727	.421	191-243	.786	30	402	432	3.1	261-2	247	131	29	142	1371	9.8

# 2 MJ COLLINS

# **SOPHOMORE** Guard | 6-4 | 195 | Communication

Clover, South Carolina | Combine Academy



- **SEASON/CAREER BESTS**
- **POINTS**

Season 20 vs. Louisville (12/3/23) 20 vs. Louisville (12/3/23) Career

REBOUNDS

Season 7 vs. Miami (1/13/24) 8 vs. UNC (12/4/22) Career

ASSTSTS

Season 7 vs. Clemson (1/10/24) Career 7 vs. Clemson (1/10/24)

**BLOCKS** 

Season 1 (2x), last vs. Duke (1/29/24) Career 1 (2x), last vs. Duke (1/29/24)

4 vs. Iowa State (11/24/23) Season 4 vs. Iowa State (11/24/23) Career

MINUTES

35 vs. Miami (1/13/24) Season 36 vs. Pitt (2/18/23) Career

FIELD GOALS MADE

7 vs. Duke (1/29/24) Season Career 7 vs. Duke (1/29/24)

FIELD GOALS ATTEMPTED

13 vs. Duke (1/29/24) Season Career 13 vs. Duke (1/29/24)

**3-PT. FIELD GOALS MADE** 

Season 3 (2x), last vs. Duke (1/29/24) 3 (3x), last vs. Duke (1/29/24) Career

**3-PT. FIELD GOALS ATTEMPTED** 

6 (2x), last vs. Duke (1/29/24) Season 6 (2x), last vs. Duke (1/29/24)

**FREE THROWS MADE** 

7 vs. Louisville (12/3/23) Season 7 vs. Louisville (12/3/23) Career

FREE THROWS ATTEMPTED

7 vs. Louisville (12/3/23) Season 7 vs. Louisville (12/3/23)

- Should see a jump in production as a sophomore; has focused a great deal of time on his 3-point shot in the offseason.
- Coach Young would like to see MJ defend the opponent's best guard, taking that load off Cattoor.
- Hit the game-winning shot against Duke on Jan. 23, 2023.
- A two-year letterwinner at Westminster Catawba before transferring to Combine Academy for his
- Combine ended the season ranked No. 20 in the country with a 25-5 record and a state championship in 2021-22.
- All-state, all-conference and the Male Athlete of the Year after averaging 23 points per game as a
- Tabbed the second-best player in the state of South Carolina and the 27th-best combo guard nationally, according to 247Sports.
- Four-star recruit and ranked 22nd at his position by ESPN.
- · Chose the Hokies over Clemson, Oklahoma, Providence, South Florida and East Tennessee State.
- · His sister, Reneazia, won three state championships in track.

# 2023-24 GAME-BY-GAME STATS

				Tota	al	3-Point	ers	Free th	irows	F	Rebo	unds	5							
Opponent	Date	GS	MIN	FG-FGA	PCT	3FG-3FGA	PCT	FT-FTA	PCT	OFF	DEF	тот	AVG	PF	Α	то	BLK	STL	PTS	AVG
Coppin St.	11/06/2023	*	21:31	1-8	.125	0-3	.000	4-4	1.000	1	1	2	2.0	2	2	0	0	1	6	6.0
vs South Carolina	11/10/2023	*	17:51	1-3	.333	0-0	.000	0-0	.000	0	0	0	1.0	1	2	0	0	2	2	4.0
Campbell	11/15/2023	*	32:44	2-10	.200	0-3	.000	0-0	.000	0	3	3	1.7	0	4	1	1	2	4	4.0
Wofford	11/19/2023	*	26:23	2-5	.400	0-0	.000	2-2	1.000	0	3	3	2.0	1	3	0	0	0	6	4.5
vs Boise St.	11/23/2023	*	08:19	0-3	.000	0-1	.000	0-0	.000	0	0	0	1.6	3	0	0	0	0	0	3.6
vs Iowa St.	11/24/2023	*	27:46	1-8	.125	0-3	.000	2-2	1.000	1	4	5	2.2	1	3	2	0	4	4	3.7
vs Fla. Atlantic	11/26/2023	*	18:24	1-6	.167	0-1	.000	0-0	.000	0	0	0	1.9	0	0	2	0	3	2	3.4
Louisville	12/03/2023		23:49	5-10	.500	3-3	1.000	7-7	1.000	2	2	4	2.1	3	4	1	0	0	20	5.5
Valparaiso	12/09/2023		18:13	0-4	.000	0-2	.000	0-0	.000	0	1	1	2.0	1	1	2	0	0	0	4.9
American	12/21/2023		22:02	5-8	.625	1-3	.333	1-1	1.000	1	2	3	2.1	0	2	1	0	0	12	5.6
at Wake Forest	12/30/2023	*	19:33	0-3	.000	0-0	.000	0-0	.000	0	2	2	2.1	0	0	1	0	0	0	5.1
at Florida St.	01/06/2024		22:04	4-8	.500	2-5	.400	0-1	.000	1	3	4	2.3	1	1	1	0	0	10	5.5
Clemson	01/10/2024	*	32:39	1-5	.200	0-2	.000	0-0	.000	1	1	2	2.2	1	7	2	0	0	2	5.2
Miami (FL)	01/13/2024	*	34:17	1-6	.167	1-5	.200	3-4	.750	1	6	7	2.6	1	1	1	0	0	6	5.3
at Virginia	01/17/2024	*	33:59	1-3	.333	1-3	.333	0-0	.000	0	1	1	2.5	2	2	0	0	1	3	5.1
at NC State	01/20/2024	*	29:24	3-9	.333	1-3	.333	0-0	.000	1	2	3	2.5	1	1	3	0	1	7	5.3
Boston College	01/23/2024	*	33:10	5-12	.417	1-6	.167	0-0	.000	0	1	1	2.4	0	3	1	0	1	11	5.6
Georgia Tech	01/27/2024	*	33:39	3-9	.333	1-4	.250	0-0	.000	0	3	3	2.4	1	4	2	0	1	7	5.7
Duke	01/29/2024	*	33:57	7-13	.538	3-6	.500	0-0	.000	0	2	2	2.4	0	3	1	1	0	17	6.3
at Miami (FL)	02/03/2024	*	33:24	0-5	.000	0-3	.000	0-0	.000	0	3	3	2.5	1	3	0	0	1	0	6.0
Totals		16	523:08	43-138	.312	14-56	.250	19-21	.905	9	40	49	2.5	20	46	21	2	17	119	6.0

**Player Averages** 

Games Played	Minutes/ game	Points/ game	FG Pct	3FG Pct	FT Pct	Rebounds/ game	Assists/ game	Turnovers/ game	Assist/Turnover ratio	Steals/ game	Blocks/ game
20	26.2	6.0	31.2	25.0	90.5	2.5	2.3	1.1	2.2	0.9	0.1

# PRODUCTION TRACKER

	This Season	Career
Scored 10+ Points	5	8
Scored 20+ Points	1	1
Led Tech in Scoring	2	2
Made multiple 3FGs	3	7
Led Tech in 3FGM	2	4
Shot over 40% from 3	3	12
Had a Double-Double	-	-
Had Multiple Assists	12	28
Had Multiple Steals	4	6



	SEASON	TEAM	GP-GS	MIN/AVG	FG-FGA	FG%	3FG-3FGA	3FG%	FT-FTA	FT%	OFF	DEF	тот	AVG	PF-FO	Α	то	BLK ST	L PTS	AVG
	2022-23	VT	34-16	840/24.7	49-141	.348	18-68	.265	24-30	.800	16	64	80	2.4	46-0	49	18	0 12	140	4.1
	2023-24	VT	20-16	523/26.2	43-138	.312	14-56	.250	19-21	.905	9	40	49	2.5	20-0	46	21	2 1	119	6.0
ĺ	TOT	<b>AL</b>	54-32	1363/25.2	92-279	.330	32-124	.258	43-51	.843	25	104	129	2.4	66-0	95	39	2 29	259	4.8

# **3 SEAN PEDULLA**

JUNIOR Guard | 6-1 | 195 | Sports Media and Analytics Edmond, Oklahoma | Edmond Memorial



Enters Year 2 of starting at point guard for the Hokies.

Last name pronounced: puh-DOOL-uh

- Should emerge as a key leader on and off the court for Tech.
- Averaged 35.6 minutes per game as a sophomore a lot of responsibility and experience gained.
- Solid sharpshooter from downtown shot over 40% from three 18 times as a freshman.
- Posted a career-high 25 points vs. Florida State on March 4, 2023.
- Guided Edmond Memorial to three state tournaments.
- Two-time all-state selection and COAC Offensive Player of the Year that averaged 17.6 points a game
- Rated the 165th-best prospect in the 2021 class on 247Sports.
- Tabbed the second-best player in the state of Oklahoma and the 25th-best point guard nationally, according to 247Sports.
- Chose the Hokies over Minnesota and Oklahoma State.
- One of Dominic and Bernadette Pedulla's nine children. His siblings JJ, Edmund and Claire won state championships in high school basketball, while Brendan won a state championship in rugby.

# **SEASON/CAREER BESTS**

# **POINTS**

Season 33 vs. Miami (1/13/24) Career 33 vs. Miami (1/13/24)

### REBOUNDS

Season 10 vs. Miami (1/13/24) 10 vs. Miami (1/13/24) Career

### ASSTSTS

Season 10 vs. Coppin State (11/6/23) Career 8 vs. Delaware State (11/7/22)

### **BLOCKS**

Season 1 vs. Boston College (1/23/24) 1(8x), last vs. Boston College (1/23/24) Career

4 vs. Clemson (1/10/24) Season 5 at Georgia Tech (2/15/23) Career

### MINUTES

39 vs. Duke (1/29/24) Season 44 at Boston College (12/21/22) Career

# FIELD GOALS MADE

13 vs. Miami (1/13/24) Season 13 vs. Miami (1/13/24) Career

# FIELD GOALS ATTEMPTED

Season 23 vs. Miami (1/13/24) Career 23 vs. Miami (1/13/24)

# **3-PT. FIELD GOALS MADE**

6 vs. Clemson (1/10/24) Season 6 (3x), last vs. Clemson (1/10/24) Career

# **3-PT. FIELD GOALS ATTEMPTED**

13 vs. Miami (1/13/24) Season 13 vs. Miami (1/13/24) Career

# **FREE THROWS MADE**

9 vs. South Carolina (11/10/23) Season 10 vs. Texas (3/18/22) Career

# FREE THROWS ATTEMPTED

Season 11 vs. South Carolina (11/10/23) 11 vs. South Carolina (11/10/23)

# 2023-24 GAME-BY-GAME STATS

				Tota	I	3-Pointe	ers	Free ti	hrows	1	Rebo	unds	5							
Opponent	Date	GS	MIN	FG-FGA	PCT	3FG-3FGA	PCT	FT-FTA	PCT	OFF	DEF	тот	AVG	PF	Α	то	BLK	STL	PTS	AVG
Coppin St.	11/06/2023	*	26:16	5-11	.455	3-7	.429	2-2	1.000	1	3	4	4.0	2	10	2	0	2	15	15.0
vs South Carolina	11/10/2023	*	38:29	7-13	.538	3-6	.500	9-11	.818	1	8	9	6.5	1	5	2	0	1	26	20.5
Campbell	11/15/2023	*	25:50	2-9	.222	0-3	.000	1-2	.500	0	2	2	5.0	4	5	1	0	2	5	15.3
Wofford	11/19/2023	*	23:01	9-16	.563	0-0	.000	1-2	.500	1	4	5	5.0	2	2	1	0	0	19	16.3
vs Boise St.	11/23/2023	*	36:08	5-16	.313	1-3	.333	7-8	.875	0	6	6	5.2	1	7	3	0	2	18	16.6
vs Iowa St.	11/24/2023	*	32:56	5-9	.556	5-7	.714	2-2	1.000	0	4	4	5.0	2	6	5	0	1	17	16.7
vs Fla. Atlantic	11/26/2023	*	27:02	5-16	.313	0-4	.000	1-1	1.000	0	1	1	4.4	2	1	2	0	0	11	15.9
at Auburn	11/29/2023	*	27:42	0-9	.000	0-2	.000	4-6	.667	1	1	2	4.1	1	1	7	0	1	4	14.4
Louisville	12/03/2023	*	26:19	2-6	.333	0-3	.000	4-6	.667	1	4	5	4.2	4	4	4	0	0	8	13.7
Vermont	12/16/2023	*	16:21	2-5	.400	1-4	.250	2-2	1.000	0	2	2	4.0	1	1	0	0	0	7	13.0
at Wake Forest	12/30/2023	*	19:26	2-8	.250	1-4	.250	0-0	.000	0	2	2	3.8	2	2	6	0	0	5	12.3
at Florida St.	01/06/2024	*	33:42	9-17	.529	3-6	.500	5-8	.625	0	2	2	3.7	4	2	4	0	0	26	13.4
Clemson	01/10/2024	*	34:33	9-16	.563	6-10	.600	8-8	1.000	0	4	4	3.7	0	7	2	0	4	32	14.8
Miami (FL)	01/13/2024	*	38:30	13-23	.565	5-13	.385	2-2	1.000	3	7	10	4.1	3	4	6	0	1	33	16.1
at Virginia	01/17/2024	*	32:47	6-16	.375	4-9	.444	2-2	1.000	1	5	6	4.3	2	5	7	0	0	18	16.3
at NC State	01/20/2024	*	36:11	5-10	.500	1-3	.333	2-3	.667	0	2	2	4.1	3	9	7	0	0	13	16.1
Boston College	01/23/2024	*	36:48	5-13	.385	2-7	.286	4-4	1.000	0	6	6	4.2	5	4	6	1	1	16	16.1
Georgia Tech	01/27/2024	*	35:25	3-8	.375	3-6	.500	0-0	.000	0	2	2	4.1	1	5	1	0	0	9	15.7
Duke	01/29/2024	*	38:28	4-15	.267	0-6	.000	4-5	.800	0	3	3	4.1	2	6	1	0	1	12	15.5
at Miami (FL)	02/03/2024	*	35:41	8-18	.444	3-10	.300	2-6	.333	2	3	5	4.1	4	5	7	0	1	21	15.8
Totals		20	621:35	106-254	.417	41-113	.363	62-80	.775	11	71	82	4.1	46	91	74	1	17	315	15.8

# **Player Averages**

Games Played	Minutes/ game	Points/ game	FG Pct	3FG Pct	FT Pct	Rebounds/ game	Assists/ game	Turnovers/ game	Assist/Turnover ratio	Steals/ game	Blocks/ game
20	31.1	15.8	41.7	36.3	77.5	4.1	4.6	3.7	1.2	0.9	0.1

# PRODUCTION TRACKER

	This Season	Career
Scored 10+ Points	14	50
Scored 20+ Points	5	12
Led Tech in Scoring	8	23
Made 3+ 3FGs	9	21
Led Tech in 3FGM	7	17
Shot over 40% from 3	7	40
Had a Double-Double	2	2
Had Multiple Assists	17	62
Had Multiple Steals	4	20



SEASON	TEAM	GP-GS	MIN/AVG	FG-FGA	FG%	3FG-3FGA	3FG%	FT-FTA	FT%	OFF	DEF	TOT	AVG	PF-FO	Α	то	BLK	STL	PTS	AVG
2021-22	VT	36-0	464/12.9	62-145	.428	34-76	.447	36-40	.900	6	36	42	1.2	54-2	47	31	1	21	194	5.4
2022-23	VT	34-34	1212/35.6	179-430	.416	67-195	.344	85-99	.859	14	109	123	3.6	95-4	130	71	6	41	510	15.0
2023-24	VT	20-20	622/31.1	106-254	.417	41-113	.363	62-80	.775	11	71	82	4.1	46-1	91	74	1	17	315	15.8
TOT	AL	90-54	2297/25.5	347-829	.419	142-384	.370	183-219	.836	31	216	247	2.7	195-7	268	176	8	79	1019	11.3

# 4 MEKHI LONG

# **GRADUATE STUDENT** Forward | 6-7 | 200 | Leadership

Bryans Road, Md. | Old Dominion



- Versatile wing who has a knack for rebounding.
- Led the Sun Belt in double-doubles last season with 11.
- Averaged 10.7 points and 8.7 rebounds per game at ODU in 2022-23.
- Totaled 10 points and 11 rebounds against the Hokies in the Charleston Classic.

# **SEASON/CAREER BESTS**

# **POINTS**

Season 8 vs. Clemson (1/10/24) Career 25 vs. UMES (11/7/22)

# REBOUNDS

Season 9 vs. FAU (11/26/23)

Career 19 at Coastal Carolina (1/28/23)

### **ASSISTS**

Season 3 vs. Coppin State (11/6/23) Career 4 (3x), last vs. Va. Wesleyan (11/14/22)

### **BLOCKS**

Season 2 (2x), last vs. Clemson (1/10/24) Career 4 vs. Longwood (11/26/21)

### STEALS

Season 2 (3x), last vs. Louisville (12/3/23)

Career 5 vs. UAB (2/13/22)

# MINUTES

Season 27 vs. Louisville (12/3/23) Career 42 at Georgia Southern (1/7/23)

# **FIELD GOALS MADE**

Season 4 vs. Clemson (1/10/24) Career 7 (3x), last at Coastal Carolina (1/28/23)

# FIELD GOALS ATTEMPTED

Season 9 vs. Clemson (1/10/24) Career 14 at App State (2/18/23)

# **3-PT. FIELD GOALS MADE**

Season -

Career 3 (3x), last vs. Gardner-Webb (12/10/22)

# **3-PT. FIELD GOALS ATTEMPTED**

Season 2 (2x), last vs. lowa State (11/24/23) Career 6 vs. James Madison (2/2/23)

# FREE THROWS MADE

Season 3 at Auburn (11/29/23) Career 10 vs. UMES (11/7/22)

# FREE THROWS ATTEMPTED

Season 5 at Auburn (11/29/23) Career 11 at Georgia Southern (1/7/23)

# 2023-24 GAME-BY-GAME STATS

				Tot	al	3-Point	ers	Free th	irows	ı	Rebo	unds	5							
Opponent	Date	GS	MIN	FG-FGA	PCT	3FG-3FGA	PCT	FT-FTA	PCT	OFF	DEF	тот	AVG	PF	Α	то	BLK :	STL	PTS	AVG
Coppin St.	11/06/2023		22:06	2-4	.500	0-1	.000	2-4	.500	1	3	4	4.0	3	3	0	0	2	6	6.0
vs South Carolina	11/10/2023		22:51	3-5	.600	0-0	.000	0-1	.000	1	0	1	2.5	3	2	0	0	2	6	6.0
Campbell	11/15/2023		13:05	0-2	.000	0-0	.000	1-2	.500	1	1	2	2.3	2	0	1	0	0	1	4.3
Wofford	11/19/2023		18:08	2-5	.400	0-2	.000	2-2	1.000	0	3	3	2.5	5	1	2	0	1	6	4.8
vs Boise St.	11/23/2023		11:55	2-2	1.000	0-0	.000	0-0	.000	1	4	5	3.0	3	1	1	0	0	4	4.6
vs Iowa St.	11/24/2023		23:59	1-4	.250	0-2	.000	2-2	1.000	1	7	8	3.8	2	1	2	0	0	4	4.5
vs Fla. Atlantic	11/26/2023		22:59	1-5	.200	0-0	.000	0-0	.000	2	7	9	4.6	2	1	2	0	0	2	4.1
at Auburn	11/29/2023		18:23	1-2	.500	0-0	.000	3-5	.600	3	4	7	4.9	5	0	2	0	0	5	4.3
Louisville	12/03/2023		27:20	1-3	.333	0-1	.000	2-4	.500	2	6	8	5.2	0	1	1	0	2	4	4.2
Valparaiso	12/09/2023	*	20:50	3-4	.750	0-0	.000	0-2	.000	4	2	6	5.3	1	2	2	0	1	6	4.4
Vermont	12/16/2023	*	15:45	1-5	.200	0-1	.000	0-0	.000	1	6	7	5.5	4	1	0	0	0	2	4.2
American	12/21/2023	*	19:23	1-1	1.000	0-0	.000	0-0	.000	0	4	4	5.3	1	2	1	0	0	2	4.0
at Wake Forest	12/30/2023	*	18:58	2-3	.667	0-1	.000	1-4	.250	2	3	5	5.3	2	0	2	1	0	5	4.1
at Florida St.	01/06/2024	*	18:58	1-3	.333	0-1	.000	2-4	.500	0	4	4	5.2	3	1	1	2	0	4	4.1
Clemson	01/10/2024		20:29	4-9	.444	0-1	.000	0-0	.000	3	4	7	5.3	1	0	2	2	0	8	4.3
Miami (FL)	01/13/2024		15:03	0-0	.000	0-0	.000	0-0	.000	0	3	3	5.2	1	1	1	1	0	0	4.1
at Virginia	01/17/2024		08:39	1-3	.333	0-1	.000	0-0	.000	0	2	2	5.0	0	0	0	0	0	2	3.9
at NC State	01/20/2024		13:42	0-2	.000	0-1	.000	0-0	.000	0	3	3	4.9	3	1	0	0	0	0	3.7
Totals		5	332:34	26-62	.419	0-12	.000	15-30	.500	22	66	88	4.9	41	18	20	6	8	67	3.7

# **Player Averages**

Games Played	Minutes/ game	Points/ game	FG Pct	3FG Pct	FT Pct	Rebounds/ game	Assists/ game	Turnovers/ game	Assist/Turnover ratio	Steals/ game	Blocks/ game
18	18.5	3.7	41.9	0.0	50.0	4.9	1.0	1.1	0.9	0.4	0.3

# PRODUCTION TRACKER

	This Season	Career
Scored 10+ Points	-	29
Led Tech in Scoring	-	-
Had 10+ Rebounds	-	19
Led Tech in Rebounding	5	5
Had a Double-Double	-	13
Had Multiple Blocks	2	14
Led Tech in Blocks	2	2
Shot over 50% from the floor	7	31
Shot 5+ Free Throws	1	13



SEASON	TEAM	GP-GS	MIN/AVG	FG-FGA	FG%	3FG-3FGA	3FG%	FT-FTA	FT%	OFF	DEF	TOT	AVG	PF-FO	Α	TO	BLK	STL	PTS	AVG
2019-20	URI	30-1	395/13.2	31-93	.333	7-24	.292	23-42	.548	28	41	69	2.3	55-2	5	20	7	21	92	3.1
2020-21	ODU	19-3	329/17.3	31-79	.392	7-25	.280	20-31	.645	20	44	64	3.4	28-0	12	9	5	13	89	4.7
2021-22	ODU	32-31	1046/32.7	89-207	.430	9-36	.250	77-118	.653	78	141	219	6.8	83-3	46	46	25	52	264	8.3
2022-23	ODU	30-29	981/32.7	106-242	.438	28-78	.359	82-124	.661	73	188	261	8.7	78-1	38	50	16	46	322	10.7
2023-24	VT	18-5	333/18.5	26-62	.419	0-12	.000	15-30	.500	22	66	88	4.9	41-2	18	20	6	8	67	3.7
TOTAL F	OR VT	18-5	333/18.5	26-62	.419	0-12	.000	15-30	.500	22	66	88	4.9	41-2	18	20	6	8	67	3.7
тот	AL	129-69	3083/23.9	283-683	.414	51-175	.291	217-345	.629	221	480	701	5.4	285-8	119	145	59	140	834	6.5

# **5 PATRICK WESSLER**

R-FRESHMAN Center | 7-0 | 245 | Marketing Management Matthews, North Carolina | Combine Academy



· Has made great strides in his conditioning.

Last name pronounced: WES-lerr

- Redshirted the 2022-23 season.
- Invited to the Allen Iverson 24K Showcase game in Memphis.
- Played his final two seasons at Combine Academy where he guided the program to a state championship in 2021-22.
- Averaged 18 points, 14 rebounds and 2.3 blocks as a senior, while Combine ended the season ranked No. 20 in the country with a 25-5 record.
- Named 2020-21 HoopState Network Sixth Man of the Year.
- · Played his freshman and sophomore seasons at David W. Butler High School in Matthews, N.C.
- Southwestern 4A Conference Player of the Year.
- · Competed for CC Elite on the AAU circuit.
- Rated the 148th-best prospect in the 2022 class by 247Sports; Tabbed the third-best player in the state of North Carolina and the 24th-best center nationally, according to 247Sports.
- Chose the Hokies over Providence, Southern Cal, NC State and Ole Miss.

# SEASON/CAREER BESTS

# **POINTS**

Season 4 vs. American (12/21/23) Career 4 vs. American (12/21/23)

# REBOUNDS

Season 2 (3x), last vs. American (12/21/23) Career 2 (3x), last vs. American (12/21/23)

### **ASSISTS**

Season 1 vs. FAU (11/26/23) Career 1 vs. FAU (11/26/23)

### **BLOCKS**

Season 1(3x), last at Wake Forest (12/30/23) Career 1(3x), last at Wake Forest (12/30/23)

### STEALS

Season -Career -

### **MINUTES**

Season 7 vs. American (12/21/23) Career 7 vs. American (12/21/23)

# **FIELD GOALS MADE**

Season 2 vs. American (12/21/23) Career 2 vs. American (12/21/23)

### FIELD GOALS ATTEMPTED

Season 3 vs. American (12/21/23) Career 3 vs. American (12/21/23)

# **3-PT. FIELD GOALS MADE**

Season -Career -

# **3-PT. FIELD GOALS ATTEMPTED**

Season 1 at Wake Forest (12/30/23) Career 1 at Wake Forest (12/30/23)

# **FREE THROWS MADE**

Season 1 (2x), last vs. Vermont (12/16/23) Career 1 (2x), last vs. Vermont (12/16/23)

# FREE THROWS ATTEMPTED

Season 2 (2x), last vs. Vermont (12/16/23) Career 2 (2x), last vs. Vermont (12/16/23)

# 2023-24 GAME-BY-GAME STATS

				Tota	al	3-Pointe	ers	Free th	rows	I	Rebo	und	5							
Opponent	Date	GS	MIN	FG-FGA	PCT	3FG-3FGA	PCT	FT-FTA	PCT	OFF	DEF	тот	AVG	PF	Α	то	BLK	STL	rTS	AVG
vs Fla. Atlantic	11/26/2023		01:46	0-0	.000	0-0	.000	1-2	.500	0	1	1	1.0	0	1	0	0	0	1	1.0
at Auburn	11/29/2023		01:32	0-1	.000	0-0	.000	0-0	.000	0	1	1	1.0	0	0	0	0	0	0	0.5
Valparaiso	12/09/2023		01:51	0-1	.000	0-0	.000	0-0	.000	1	1	2	1.3	0	0	0	0	0	0	0.3
Vermont	12/16/2023		05:49	1-2	.500	0-0	.000	1-2	.500	0	2	2	1.5	0	0	0	1	0	3	1.0
American	12/21/2023		06:53	2-3	.667	0-0	.000	0-0	.000	1	1	2	1.6	1	0	0	1	0	4	1.6
at Wake Forest	12/30/2023		03:57	0-1	.000	0-1	.000	0-0	.000	0	0	0	1.3	1	0	0	1	0	0	1.3
Georgia Tech	01/27/2024		01:11	0-0	.000	0-0	.000	0-0	.000	0	0	0	1.1	0	0	0	0	0	0	1.1
Totals		0	22:59	3-8	.375	0-1	.000	2-4	.500	2	6	8	1.1	2	1	0	3	0	8	1.1

# **Player Averages**

Games Played	Minutes/ game	Points/ game	FG Pct	3FG Pct	FT Pct	Rebounds/ game	Assists/ game	Turnovers/ game	Assist/Turnover ratio	Steals/ game	Blocks/ game
7	3.3	1.1	37.5	0.0	50.0	1.1	0.1	0.0	1.0	0.0	0.4

# PRODUCTION TRACKER

	This Season
Scored 10+ Points	-
Had 5+ Rebounds	-
Had Multiple Blocks	-
Led Tech in Blocks	1
Had Multiple Steals	-
Shot over 50% from the floor	2
Played 10+ Minutes	-
Shot 5+ Free Throws	-
Had Multiple Dunks	-
Shot 5+ Free Throws	



# **CAREER STATS**

SEASON TEAM	GP-GS I	MIN/AVG	FG-FGA	FG%	3FG-3FGA	3FG%	FT-FTA	FT%	OFF I	DEF	TOT AVG	PF-FO A TO I	BLK STI	PTS AVG
2023-24 VT	7-0	23/3.3	3-8	.375	0-1	.000	2-4	.500	2	6	8 1.1	2-0 1 0	3 0	8 1.1
TOTAL	7-0	23/3.3	3-8	.375	0-1	.000	2-4	.500	2	6	8 1.1	2-0 1 0	3 0	8 1.1

17

# 10 BRANDON RECHSTEINER

FRESHMAN Guard | 6-1 | 185 | Business Acworth, Georgia | Etowah



SEASON/CAREER BESTS

**POINTS** 

Season 12 vs. Coppin State (11/6/23) Career 12 vs. Coppin State (11/6/23)

REBOUNDS

Season 4 at Wake Forest (12/30/23) Career 4 at Wake Forest (12/30/23)

**ASSISTS** 

Season 11 vs. American (12/21/23) Career 11 vs. American (12/21/23)

**BLOCKS** 

Season -Career -

STEALS

Season 1 (4x), last at Florida State (1/6/24) Career 1 (4x), last at Florida State (1/6/24)

**MINUTES** 

Season 30 vs. American (12/21/23) Career 30 vs. American (12/21/23)

**FIELD GOALS MADE** 

Season 3 vs. Coppin State (11/6/23) Career 3 vs. Coppin State (11/6/23)

FIELD GOALS ATTEMPTED

Season 6 vs. Valparaiso (12/9/23) Career 6 vs. Valparaiso (12/9/23)

3-PT. FIELD GOALS MADE

Season 2 (2x), last vs. Wofford (11/19/23) Career 2 (2x), last vs. Wofford (11/19/23)

**3-PT. FIELD GOALS ATTEMPTED** 

Season 6 vs. Valparaiso (12/9/23) Career 6 vs. Valparaiso (12/9/23)

**FREE THROWS MADE** 

Season 4 vs. Coppin State (11/6/23) Career 4 vs. Coppin State (11/6/23)

**FREE THROWS ATTEMPTED** 

Season 4 vs. Coppin State (11/6/23) Career 4 vs. Coppin State (11/6/23) Wakes up at 4:50 a.m. almost every day

Last name pronounced: WRECK-stine-er

- Sharpshooter who should flourish on the offensive side in Coach Young's system.
- · A four-year letterwinner at Etowah where he was coached by Jason Dasinger
- · All-state and team captain as a junior and senior.
- Averaged 18 points, 5.3 rebounds, 5.1 assists and 2.8 steals per game as a senior, guiding Etowah to the GHSA Class 6A Final Four.
- GACA/GBCA 6A North Player of the Year.
- Reached 1.000 career points on Jan. 14, 2023.
- · Consensus four-star recruit.
- Rated the 87th-best prospect in the 2023 class on 247Sports.
- Tabbed the second-best point guard in the state of Georgia and the 15th-best point guard nationally, according to 247Sports.
- · Chose the Hokies over Gonzaga, Tennessee, Miami (Fla.), LSU, Xavier, Clemson and Notre Dame.
- Father, Scott, is a professional wrestler; goes by Scott Steiner and Big Poppa Pump.
- Brother, Brock, is a wide receiver for Jacksonville State.

# 2023-24 GAME-BY-GAME STATS

				Tota	al	3-Point	ers	Free th	irows		Rebo	und	5							
Opponent	Date	GS	MIN	FG-FGA	PCT	3FG-3FGA	PCT	FT-FTA	PCT	OFF	DEF	тот	AVG	PF	Α	то	BLK	STL	PTS	AVG
Coppin St.	11/06/2023		11:24	3-4	.750	2-3	.667	4-4	1.000	1	1	2	2.0	0	3	0	0	1	12	12.0
vs South Carolina	11/10/2023		01:31	0-1	.000	0-1	.000	0-0	.000	0	0	0	1.0	0	0	0	0	0	0	6.0
Campbell	11/15/2023		14:10	0-1	.000	0-0	.000	0-0	.000	0	0	0	0.7	1	2	0	0	0	0	4.0
Wofford	11/19/2023		15:32	2-4	.500	2-4	.500	0-0	.000	0	1	1	0.8	0	2	0	0	0	6	4.5
vs Boise St.	11/23/2023		03:52	0-0	.000	0-0	.000	0-0	.000	0	1	1	0.8	0	0	0	0	0	0	3.6
vs Iowa St.	11/24/2023		07:04	0-1	.000	0-1	.000	0-0	.000	0	0	0	0.7	1	1	0	0	0	0	3.0
vs Fla. Atlantic	11/26/2023		09:14	1-2	.500	1-1	1.000	0-1	.000	0	0	0	0.6	1	1	1	0	0	3	3.0
at Auburn	11/29/2023		12:18	1-2	.500	0-1	.000	0-0	.000	1	0	1	0.6	2	2	1	0	0	2	2.9
Louisville	12/03/2023		03:31	0-0	.000	0-0	.000	0-0	.000	0	0	0	0.6	0	1	0	0	0	0	2.6
Valparaiso	12/09/2023	*	27:57	1-6	.167	1-6	.167	2-2	1.000	0	1	1	0.6	1	3	3	0	1	5	2.8
Vermont	12/16/2023		23:39	2-4	.500	1-3	.333	0-0	.000	0	2	2	0.7	2	3	0	0	1	5	3.0
American	12/21/2023	*	30:22	1-4	.250	0-2	.000	0-1	.000	0	0	0	0.7	2	11	2	0	0	2	2.9
at Wake Forest	12/30/2023		20:34	2-3	.667	0-1	.000	0-0	.000	0	4	4	0.9	1	1	3	0	0	4	3.0
at Florida St.	01/06/2024		06:18	0-1	.000	0-1	.000	0-0	.000	0	0	0	0.9	1	0	1	0	1	0	2.8
Clemson	01/10/2024		05:27	1-2	.500	0-1	.000	0-0	.000	0	1	1	0.9	0	0	0	0	0	2	2.7
Miami (FL)	01/13/2024		03:56	0-0	.000	0-0	.000	0-0	.000	0	0	0	0.8	1	0	2	0	0	0	2.6
at Virginia	01/17/2024		07:13	0-1	.000	0-1	.000	0-0	.000	0	2	2	0.9	0	0	0	0	0	0	2.4
at NC State	01/20/2024		02:24	0-0	.000	0-0	.000	0-0	.000	0	1	1	0.9	0	0	4	0	0	0	2.3
Georgia Tech	01/27/2024		01:32	0-1	.000	0-1	.000	0-0	.000	0	0	0	0.8	0	0	0	0	0	0	2.2
Totals		2	207:59	14-37	.378	7-27	.259	6-8	.750	2	14	16	0.8	13	30	17	0	4	41	2.2

**Player Averages** 

Games Played	Minutes/ game	Points/ game	FG Pct	3FG Pct	FT Pct	Rebounds/ game	Assists/ game	Turnovers/ game	Assist/Turnover ratio	Steals/ game	Blocks/ game
19	10.9	2.2	37.8	25.9	75.0	0.8	1.6	0.9	1.8	0.2	0.0

# PRODUCTION TRACKER

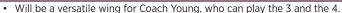
	This Season
Scored 10+ Points	1
Made Multiple 3FGs	2
Made 3+ 3FGs	-
Led Tech in 3FGM	1
Shot over 40% from 3	3
Played 10+ Minutes	8
Had Multiple Assists	7
Led Tech in Assists	5
Had Multiple Steals	-



SEASON TEAM	GP-GS MIN/AVG	FG-FGA FG%	3FG-3FGA	3FG%	FT-FTA	FT%	OFF D	DEF TOT	AVG	PF-FO	A TO	) BLK	STL	PTS	AVG
2023-24 VT	19-2 208/10.9	14-37 .378	7-27	.259	6-8	.750	2	14 16	0.8	13-0	30 1	7 0	4	41	2.2
TOTAL	19-2 208/10.9	14-37 .378	7-27	.259	6-8	.750	2	14 16	0.8	13-0	30 1	7 0	4	41	2.2

# 11 JOHN CAMDEN

# R-SOPHOMORE Forward | 6-8 | 220 | Business Management Downingtown, Pennsylvania | Memphis



- Transferred from Memphis; battled a right foot injury most of freshman season.
- Chose the Hokies over LSU during the transfer process.
- Played senior season at Brewster Academy in Wolfeboro, N.H.
- Was rated a four-star recruit and the 90th-ranked player in the nation by Rivals.
- Averaged 15.8 points per game as a junior at Archbishop Carroll (Pa.) in 2019-20.
- Father, Tex, graduated from Virginia Tech in 1993.
- Sisters, Meg and Heather, played lacrosse at Ohio State and Drexel, respectively.
- · Other older sister, Anna, plays basketball at Richmond.

# **SEASON/CAREER BESTS**

# **POINTS**

Season 9 at Auburn (11/29/23) 9 at Auburn (11/29/23) Career

# REBOUNDS

Season 6 at Auburn (11/29/23) 6 (2x), last at Auburn (11/29/23) Career

### ASSTSTS

Season 1(2x), last vs. Georgia Tech (1/27/24) Career 3 vs. Syracuse (1/28/23)

# **BLOCKS**

Season

1 (2x), last at Virginia (1/18/23) Career

1 at Auburn (11/29/23) Season 1 at Auburn (11/29/23) Career

### MINUTES

15 at Auburn (11/29/23) Season 27 vs. Syracuse (1/28/23) Career

# FIELD GOALS MADE

2 at Auburn (11/29/23) Season 3 vs. Syracuse (1/28/23) Career

### FIELD GOALS ATTEMPTED

Season 4 at Auburn (11/29/23) Career 8 vs. Syracuse (1/28/23)

# **3-PT. FIELD GOALS MADE**

2 at Auburn (11/29/23) Season 2 (2x), last at Auburn (11/29/23) Career

# **3-PT. FIELD GOALS ATTEMPTED**

3 (2x), last vs. Vermont (12/16/23) Season 5 vs. Syracuse (1/28/23)

# **FREE THROWS MADE**

3 at Auburn (11/29/23) Season 3 (2x), last at Auburn (11/29/23) Career

# FREE THROWS ATTEMPTED

5 at Auburn (11/29/23) Season 5 (2x), last at Auburn (11/29/23)

# 2023-24 GAME-BY-GAME STATS

				Tot	al	3-Point	ers	Free th	rows		Rebo	unds	5							
Opponent	Date	GS	MIN	FG-FGA	PCT	3FG-3FGA	PCT	FT-FTA	PCT	OFF	DEF	тот	AVG	PF	Α	то	BLK	STL	PTS	AVG
Coppin St.	11/06/2023		05:36	1-2	.500	1-1	1.000	0-0	.000	0	2	2	2.0	0	0	1	0	0	3	3.0
Wofford	11/19/2023		03:13	1-2	.500	1-2	.500	0-0	.000	0	1	1	1.5	0	0	0	0	0	3	3.0
vs Fla. Atlantic	11/26/2023		04:29	1-2	.500	1-1	1.000	0-0	.000	0	0	0	1.0	0	0	1	0	0	3	3.0
at Auburn	11/29/2023		15:01	2-4	.500	2-3	.667	3-5	.600	2	4	6	2.3	2	1	1	0	1	9	4.5
Valparaiso	12/09/2023		02:32	0-2	.000	0-1	.000	0-0	.000	2	0	2	2.2	1	0	0	0	0	0	3.6
Vermont	12/16/2023		13:51	1-3	.333	1-3	.333	0-0	.000	0	2	2	2.2	0	0	1	0	0	3	3.5
American	12/21/2023		05:34	0-1	.000	0-1	.000	0-0	.000	0	0	0	1.9	0	0	1	0	0	0	3.0
Georgia Tech	01/27/2024		01:11	1-1	1.000	1-1	1.000	0-0	.000	0	1	1	1.8	0	1	0	0	0	3	3.0
Totals		0	51:27	7-17	.412	7-13	.538	3-5	.600	4	10	14	1.8	3	2	5	0	1	24	3.0

### **Player Averages**

Games Played	Minutes/ game	Points/ game	FG Pct	3FG Pct	FT Pct	Rebounds/ game	Assists/ game	Turnovers/ game	Assist/Turnover ratio	Steals/ game	Blocks/ game
8	6.4	3.0	41.2	53.8	60.0	1.8	0.3	0.6	0.4	0.1	0.0

# PRODUCTION TRACKER

	This Season	Career
Scored 5+ Points	1	4
Scored 10+ Points	-	-
Made Multiple 3FGs	1	2
Made 3+ 3FGs	-	-
Led Tech in 3FGM	1	1
Shot over 40% from 3	5	8
Played 5+ Minutes	4	16
Had Multiple Assists	-	1
Had Multiple Steals	-	-



SEASON	TEAM	GP-GS	MIN/AVG	FG-FGA	FG%	3FG-3FGA	3FG%	FT-FTA	FT%	OFF	DEF	тот	AVG	PF-FO	Α	то	BLK	STL	PTS	AVG
2021-22	Mem	1-0	2/1.7	0-0	.000	0-0	.000	0-0	.000	0	1	1	1.0	0-0	0	0	0	0	0	0.0
2022-23	VT	23-0	183/8.0	9-36	.250	6-26	.231	5-9	.556	6	16	22	1.0	17-0	4	2	2	0	29	1.3
2023-24	VT	8-0	51/6.4	7-17	.412	7-13	.538	3-5	.600	4	10	14	1.8	3-0	2	5	0	1	24	3.0
TOTAL F	OR VT	31-0	235/7.6	16-53	.302	13-39	.333	8-14	.571	10	26	36	1.2	20-0	6	7	2	1	53	1.7
TOTA	<b>AL</b>	32-0	236/7.4	16-53	.302	13-39	.333	8-14	.571	10	27	37	1.2	20-0	6	7	2	1	53	1.7

# **13 JAYDON YOUNG**

FRESHMAN Guard | 6-4 | 205 | Sports Media and Analytics Goldsboro, North Carolina | Greensboro Day



Three-time all-state, four-time all-conference and three-time conference player of the year.

• Eclipsed 2,000 career points in November 2022.

- Guided Greensboro Day to its 12th NCISAA state title as a senior.
- Four-star recruit according to ESPN.

history, Freddy Johnson.

- Rated the eighth-best player in the state of North Carolina, according to 247Sports.
- Chose the Hokies over Clemson, Virginia, Pitt, NC State and North Carolina A&T.
- · Father, Victor, played college basketball at Mount Olive, advancing to the Elite 8 in 2005; played professionally overseas as well.

A four-year letterwinner at Greensboro Day under the winningest coach in North Carolina basketball

# **SEASON/CAREER BESTS**

# **POINTS**

Season 9 at Auburn (11/29/23) 9 at Auburn (11/29/23) Career

### REBOUNDS

Season 3 vs. Valparaiso (12/9/23) 3 vs. Valparaiso (12/9/23) Career

### ASSTSTS

Season 5 vs. Coppin State (11/6/23) Career 5 vs. Coppin State (11/6/23)

### **BLOCKS**

Season Career

2 vs. Coppin State (11/6/23) Season 2 vs. Coppin State (11/6/23) Career

### MINUTES

24 at Auburn (11/29/23) Season 24 at Auburn (11/29/23) Career

# FIELD GOALS MADE

Season 3 at Auburn (11/29/23) 3 at Auburn (11/29/23) Career

### FIELD GOALS ATTEMPTED

Season 6 at Auburn (11/29/23) Career 6 at Auburn (11/29/23)

# **3-PT. FIELD GOALS MADE**

3 at Auburn (11/29/23) Season 3 at Auburn (11/29/23) Career

# **3-PT. FIELD GOALS ATTEMPTED**

Season 4 at Auburn (11/29/23) 4 at Auburn (11/29/23)

# **FREE THROWS MADE**

2 vs. Coppin State (11/6/23) Season 2 vs. Coppin State (11/6/23) Career

# FREE THROWS ATTEMPTED

Season 2 vs. Coppin State (11/6/23) 2 vs. Coppin State (11/6/23)

# 2023-24 GAME-BY-GAME STATS

				Tota	al	3-Point	ers	Free t	hrows	1	Rebo	unds	5						
Opponent	Date	GS	MIN	FG-FGA	PCT	3FG-3FGA	PCT	FT-FTA	PCT	OFF	DEF	тот	AVG	PF	Α	то ві	K ST	L PTS	AVG
Coppin St.	11/06/2023		13:39	2-4	.500	2-3	.667	2-2	1.000	0	2	2	2.0	0	5	1	0 2	8	8.0
Campbell	11/15/2023		12:15	0-4	.000	0-2	.000	0-0	.000	0	0	0	1.0	0	1	0	0 0	0	4.0
Wofford	11/19/2023		03:57	0-1	.000	0-1	.000	0-0	.000	0	1	1	1.0	1	1	0	0 0	0	2.7
vs Boise St.	11/23/2023		03:09	0-0	.000	0-0	.000	0-0	.000	0	0	0	0.8	0	0	0	0 0	0	2.0
vs Fla. Atlantic	11/26/2023		05:32	0-1	.000	0-1	.000	0-0	.000	0	0	0	0.6	1	1	1	0 0	0	1.6
at Auburn	11/29/2023		24:22	3-6	.500	3-4	.750	0-0	.000	0	1	1	0.7	1	1	1	0 1	9	2.8
Louisville	12/03/2023		03:06	0-0	.000	0-0	.000	0-0	.000	0	0	0	0.6	0	0	0	0 0	0	2.4
Valparaiso	12/09/2023		11:17	0-2	.000	0-1	.000	0-0	.000	0	3	3	0.9	1	0	1	0 1	. 0	2.1
Vermont	12/16/2023		18:44	2-4	.500	2-3	.667	0-0	.000	0	1	1	0.9	0	1	0	0 0	6	2.6
American	12/21/2023		05:08	0-1	.000	0-1	.000	0-0	.000	0	0	0	0.8	0	1	0	0 0	0	2.3
at Wake Forest	12/30/2023		03:40	0-0	.000	0-0	.000	0-0	.000	0	1	1	0.8	0	1	0	0 0	0	2.1
Clemson	01/10/2024		05:30	0-0	.000	0-0	.000	0-0	.000	0	1	1	0.8	0	0	0	0 0	0	1.9
Miami (FL)	01/13/2024		06:27	0-2	.000	0-2	.000	0-0	.000	0	0	0	0.8	0	0	1	0 0	0	1.8
Georgia Tech	01/27/2024		01:32	0-0	.000	0-0	.000	0-0	.000	0	1	1	0.8	1	1	0	0 0	0	1.6
at Miami (FL)	02/03/2024		01:58	0-0	.000	0-0	.000	0-0	.000	0	0	0	0.7	0	0	0	0 0	0	1.5
Totals		0	120:15	7-25	.280	7-18	.389	2-2	1.000	0	11	11	0.7	5	13	5	0 4	23	1.5

**Player Averages** 

Games Played	Minutes/ game	Points/ game	FG Pct	3FG Pct	FT Pct	Rebounds/ game	Assists/ game	Turnovers/ game	Assist/Turnover ratio	Steals/ game	Blocks/ game
15	8.0	1.5	28.0	38.9	100.0	0.7	0.9	0.3	2.6	0.3	0.0

# PRODUCTION TRACKER

	This Season
Scored 10+ Points	-
Made Multiple 3FGs	3
Made 3+ 3FGs	1
Led Tech in 3FGM	2
Shot over 40% from 3	3
Played 10+ Minutes	5
Had Multiple Assists	1
Led Tech in Assists	1
Had Multiple Steals	1



S	EASON	TEAM	GP-GS	MIN/AVG	FG-FGA	FG%	3FG-3FGA	3FG%	FT-FTA	FT%	OFF DEF	TOT A	/G PF-FO	Α	TO	BLK S	'L PT	S AVG
2	2023-24	VT	15-0	120/8.0	7-25	.280	7-18	.389	2-2	1.000	0 11	11 0	.7 5-0	13	5	0	4 2	3 1.5
	TOT	AL	15-0	120/8.0	7-25	.280	7-18	.389	2-2	1.000	0 11	11 0	.7 5-0	13	5	0	4 23	3 1.5

# 15 LYNN KIDD

**SENIOR** Center | 6-10 | 235 | Sociology Gainesville, Florida | Clemson



- Has had two terrific summers of offseason development.
- Rebounding continues to be a point of emphasis for him.
- Played in seven games, totaling eight points in 33 minutes of action as a freshman at Clemson.
- Reclassified from the 2021 recruiting class to 2020.
- No. 77 overall prospect on ESPN's Top-100 list of high school juniors; four-star recruit.
- Chose Clemson over Virginia Tech, Miami, Wake Forest, Auburn and Florida during his initial recruitment.

# SEASON/CAREER BESTS

# **POINTS**

Season 31 vs. American (12/21/23) Career 31 vs. American (12/21/23)

### REBOUNDS

Season 15 vs. Campbell (11/15/23) Career 15 vs. Campbell (11/15/23)

# **ASSISTS**

Season 3 (4x), last at NC State (1/20/24) Career 3 (5x), last at NC State (1/20/24)

### **BLOCKS**

Season 2 (2x), last vs. Clemson (1/10/24) Career 2 (6x), last vs. Clemson (1/10/24)

### STEALS

Season 2 (4x), last vs. Boston College (1/23/24) Career 2 (5x), last vs. Boston College (1/23/24)

### **MINUTES**

Season 29 (2x), last at Wake Forest (12/30/23) Career 29 (2x), last at Wake Forest (12/30/23)

# **FIELD GOALS MADE**

Season 14 vs. American (12/21/23) Career 14 vs. American (12/21/23)

# FIELD GOALS ATTEMPTED

Season 15 (2x), last at Wake Forest (12/30/23) Career 15 (2x), last at Wake Forest (12/30/23)

# 3-PT. FIELD GOALS MADE

Season -Career -

# **3-PT. FIELD GOALS ATTEMPTED**

Season -Career -

# **FREE THROWS MADE**

Season 9 vs. Vermont (12/16/23) Career 9 vs. Vermont (12/16/23)

# **FREE THROWS ATTEMPTED**

Season 11 vs. Vermont (12/16/23) Career 11 vs. Vermont (12/16/23)

# 2023-24 GAME-BY-GAME STATS

				Tota	ıl	3-Pointe	ers	Free ti	nrows		Rebo	unds	•							
Opponent	Date	GS	MIN	FG-FGA	PCT	3FG-3FGA	PCT	FT-FTA	PCT	OFF	DEF	тот	AVG	PF	Α	то	BLK	STL	PTS	AVG
Coppin St.	11/06/2023	*	22:53	6-6	1.000	0-0	.000	2-5	.400	3	8	11	11.0	1	0	3	1	0	14	14.0
vs South Carolina	11/10/2023	*	26:28	5-7	.714	0-0	.000	2-2	1.000	1	5	6	8.5	2	2	2	0	2	12	13.0
Campbell	11/15/2023	*	24:48	9-12	.750	0-0	.000	6-7	.857	5	10	15	10.7	2	1	2	0	0	24	16.7
Wofford	11/19/2023	*	20:55	6-8	.750	0-0	.000	8-8	1.000	2	5	7	9.8	1	3	0	1	0	20	17.5
vs Boise St.	11/23/2023	*	28:52	6-8	.750	0-0	.000	7-7	1.000	1	5	6	9.0	2	1	1	0	1	19	17.8
vs Iowa St.	11/24/2023	*	28:32	5-6	.833	0-0	.000	3-3	1.000	1	3	4	8.2	2	2	3	0	1	13	17.0
vs Fla. Atlantic	11/26/2023	*	23:02	4-8	.500	0-0	.000	1-2	.500	1	6	7	8.0	1	0	2	0	0	9	15.9
at Auburn	11/29/2023	*	29:17	2-6	.333	0-0	.000	2-2	1.000	2	5	7	7.9	1	1	2	1	2	6	14.6
Louisville	12/03/2023	*	24:39	8-13	.615	0-0	.000	3-4	.750	0	4	4	7.4	4	1	1	0	0	19	15.1
Valparaiso	12/09/2023	*	22:05	4-7	.571	0-0	.000	6-6	1.000	1	5	6	7.3	0	1	1	0	0	14	15.0
Vermont	12/16/2023	*	23:35	4-7	.571	0-0	.000	9-11	.818	4	7	11	7.6	1	1	3	0	1	17	15.2
American	12/21/2023	*	23:58	14-15	.933	0-0	.000	3-3	1.000	2	9	11	7.9	1	1	0	2	0	31	16.5
at Wake Forest	12/30/2023	*	29:20	7-15	.467	0-0	.000	0-0	.000	1	4	5	7.7	3	3	3	0	0	14	16.3
at Florida St.	01/06/2024	*	25:17	1-5	.200	0-0	.000	0-0	.000	3	5	8	7.7	4	3	3	1	0	2	15.3
Clemson	01/10/2024	*	23:23	3-6	.500	0-0	.000	0-0	.000	0	2	2	7.3	2	1	0	2	1	6	14.7
Miami (FL)	01/13/2024	*	24:30	8-8	1.000	0-0	.000	0-0	.000	1	3	4	7.1	4	2	0	0	1	16	14.8
at Virginia	01/17/2024	*	16:13	1-3	.333	0-0	.000	0-0	.000	0	2	2	6.8	0	2	1	0	0	2	14.0
at NC State	01/20/2024	*	23:57	6-8	.750	0-0	.000	2-2	1.000	0	6	6	6.8	1	3	1	0	2	14	14.0
Boston College	01/23/2024	*	24:59	4-9	.444	0-0	.000	2-2	1.000	0	5	5	6.7	2	0	1	1	2	10	13.8
Georgia Tech	01/27/2024	*	15:32	7-9	.778	0-0	.000	4-4	1.000	3	1	4	6.6	4	1	1	0	0	18	14.0
Duke	01/29/2024	*	22:50	5-9	.556	0-0	.000	2-2	1.000	0	4	4	6.4	2	1	0	1	0	12	13.9
at Miami (FL)	02/03/2024	*	23:36	3-5	.600	0-0	.000	0-0	.000	1	10	11	6.6	3	1	2	1	1	6	13.5
Totals		22	528:40	118-180	.656	0-0	.000	62-70	.886	32	114	146	6.6	43	31	32	11	14	298	13.5

### **Player Averages**

Games Played	Minutes/ game	Points/ game	FG Pct	3FG Pct	FT Pct	Rebounds/ game	Assists/ game	Turnovers/ game	Assist/Turnover ratio	Steals/ game	Blocks/ game
22	24.0	13.5	65.6	0.0	88.6	6.6	1.4	1.5	1.0	0.6	0.5

# **PRODUCTION TRACKER**

	This Season	Career
Scored 10+ Points	16	20
Scored 20+ Points	3	3
Had 10+ Rebounds	5	6
Had Multiple Blocks	2	6
Led Tech in Blocks	7	13
Had Multiple Steals	4	5
Shot over 50% from the floor	17	46
Shot 5+ Free Throws	6	8
Had Multiple Dunks	12	16



SEASON	TEAM	GP-GS	MIN/AVG	FG-FGA	FG%	3FG-3FGA	3FG%	FT-FTA	FT%	OFF	DEF	тот	AVG	PF-FO	Α	то	BLK	STL	PTS	AVG
2020-21	CU	7-0	32/4.6	2-6	.333	0-0	.000	4-4	1.000	4	3	7	1.0	6-0	1	2	2	0	8	1.1
2021-22	VT	10-0	25/2.5	3-8	.375	0-0	.000	1-1	1.000	6	5	11	1.1	0-0	0	3	2	0	7	0.7
2022-23	VT	34-5	429/12.6	77-116	.664	0-0	.000	17-29	.586	34	82	116	3.4	53-0	21	21	15	9	171	5.0
2023-24	VT	22-22	529/24.0	118-180	.656	0-0	.000	62-70	.886	32	114	146	6.6	43-0	31	32	11	14	298	13.5
TOTAL F	OR VT	66-27	982/14.9	198-304	.651	0-0	.000	80-100	.800	72	201	273	4.1	96-0	52	56	28	23	476	7.2
тот	AL	73-27	1015/13.9	200-310	.645	0-0	.000	84-104	.808	76	204	280	3.8	102-0	53	58	30	23	484	6.6

# 23 TYLER NICKEL

# **SOPHOMORE** Guard | 6-7 | 220 | Sociology Harrisonburg, Virginia | North Carolina



- Every time he shoots the ball, Coach Young believes it's going in.
- · Has a sneaky good pull-up jumper.
- Averaged 2.1 points in 25 games for North Carolina in 2022-23.
- Scored a season-high 16 points (all in the second half), the most off the bench by a Tar Heel on the season, vs. The Citadel; was 5 for 10 from the floor, including 3 for 8 3FGs vs. the Bulldogs.
- Virginia High School League's all-time leading scorer with 2,909 points in 102 games.
- Virginia Player of the Year in 2022.
- Is the first player from East Rockingham High School to play at a Division I school.
- Four-star prospect in the class of 2022 and ranked third in Virginia; picked UNC over Tech in his
  initial recruitment.
- Son of Eric and Jacki Nickel; both played basketball in college.

# **SEASON/CAREER BESTS**

# **POINTS**

Season 24 vs. Clemson (1/10/24) Career 24 vs. Clemson (1/10/24)

# REBOUNDS

Season 7 vs. Coppin State (11/6/23) Career 3 vs. The Citadel (12/13/22)

### **ASSISTS**

Season 4 vs. Miami (1/13/24) Career 4 vs. Miami (1/13/24)

### **BLOCKS**

Season 1(5x), last vs. Georgia Tech (1/27/24) Career 1(8x), last vs. Georgia Tech (1/27/24)

### STEALS

Season 2 (2x), last at Miami (2/3/24) Career 2 (3x), last at Miami (2/3/24)

### **MINUTES**

Season 37 vs. Miami (1/13/24) Career 37 vs. Miami (1/13/24)

# **FIELD GOALS MADE**

Season 8 vs. Clemson (1/10/24) Career 8 vs. Clemson (1/10/24)

# FIELD GOALS ATTEMPTED

Season 11 vs. Clemson (1/10/24) Career 11 vs. Clemson (1/10/24)

# **3-PT. FIELD GOALS MADE**

Season 5 vs. Clemson (1/10/24) Career 5 vs. Clemson (1/10/24)

# **3-PT. FIELD GOALS ATTEMPTED**

Season 8 vs. Miami (1/13/24) Career 8 (2x), last vs. Miami (1/13/24)

# **FREE THROWS MADE**

Season 6 at Wake Forest (12/30/23) Career 6 at Wake Forest (12/30/23)

# **FREE THROWS ATTEMPTED**

Season 7 (2x), last at Wake Forest (12/30/23) Career 7 (2x), last at Wake Forest (12/30/23)

# 2023-24 GAME-BY-GAME STATS

				Tot	al	3-Point	ers	Free ti	hrows	F	Rebo	unds	;							
Opponent	Date	GS	MIN	FG-FGA	PCT	3FG-3FGA	PCT	FT-FTA	PCT	OFF	DEF	тот	AVG	PF	Α	то	BLK	STL	PTS	AVG
Coppin St.	11/06/2023		20:06	4-9	.444	2-6	.333	2-2	1.000	3	4	7	7.0	1	1	0	1	0	12	12.0
vs South Carolina	11/10/2023		22:09	0-3	.000	0-2	.000	2-2	1.000	0	0	0	3.5	0	1	0	0	0	2	7.0
Wofford	11/19/2023		22:19	3-3	1.000	3-3	1.000	5-7	.714	1	0	1	2.7	2	2	0	0	2	14	9.3
vs Boise St.	11/23/2023		31:41	5-10	.500	1-4	.250	3-5	.600	1	3	4	3.0	0	2	1	1	1	14	10.5
vs Iowa St.	11/24/2023		27:10	3-7	.429	3-6	.500	1-2	.500	2	1	3	3.0	1	1	2	0	0	10	10.4
vs Fla. Atlantic	11/26/2023		24:24	1-2	.500	0-1	.000	0-0	.000	0	1	1	2.7	1	1	0	0	0	2	9.0
at Auburn	11/29/2023	*	19:29	0-5	.000	0-3	.000	0-0	.000	1	0	1	2.4	3	0	3	0	0	0	7.7
Louisville	12/03/2023	*	24:48	1-6	.167	1-6	.167	0-0	.000	0	2	2	2.4	2	2	0	1	1	3	7.1
Valparaiso	12/09/2023	*	25:43	4-7	.571	4-7	.571	0-0	.000	0	2	2	2.3	1	3	0	0	1	12	7.7
Vermont	12/16/2023	*	29:41	4-9	.444	2-7	.286	3-3	1.000	0	2	2	2.3	2	2	1	0	0	13	8.2
American	12/21/2023	*	29:03	2-7	.286	1-4	.250	0-0	.000	0	0	0	2.1	2	0	1	0	0	5	7.9
at Wake Forest	12/30/2023		28:31	2-4	.500	1-2	.500	6-7	.857	0	2	2	2.1	1	1	0	0	1	11	8.2
at Florida St.	01/06/2024	*	20:14	2-4	.500	1-2	.500	4-5	.800	1	0	1	2.0	1	1	2	0	0	9	8.2
Clemson	01/10/2024		27:59	8-11	.727	5-7	.714	3-4	.750	0	4	4	2.1	1	1	1	1	1	24	9.4
Miami (FL)	01/13/2024	*	37:17	2-10	.200	2-8	.250	0-0	.000	0	1	1	2.1	2	4	2	0	1	6	9.1
at Virginia	01/17/2024		23:57	2-8	.250	2-7	.286	2-2	1.000	0	4	4	2.2	0	1	3	0	0	8	9.1
at NC State	01/20/2024		21:12	4-6	.667	3-5	.600	1-1	1.000	0	0	0	2.1	2	0	0	0	0	12	9.2
Boston College	01/23/2024		20:08	2-4	.500	1-2	.500	0-0	.000	0	0	0	1.9	1	3	0	0	0	5	9.0
Georgia Tech	01/27/2024		22:07	4-7	.571	3-6	.500	0-0	.000	1	2	3	2.0	2	3	0	1	0	11	9.1
Duke	01/29/2024		16:33	0-1	.000	0-1	.000	0-0	.000	0	2	2	2.0	0	1	0	0	1	0	8.7
at Miami (FL)	02/03/2024		23:16	4-8	.500	2-4	.500	0-0	.000	1	1	2	2.0	4	0	1	0	2	10	8.7
Totals		7	517:46	57-131	.435	37-93	.398	32-40	.800	11	31	42	2.0	29	30	17	5	11	183	8.7

**Player Averages** 

21 24.7 8.7 43.5 39.8 80.0 2.0 1.4 0.8 1.8 0.5 0		Games Played	Minutes/ game	Points/ game	FG Pct	3FG Pct	FT Pct	Rebounds/ game	Assists/ game	Turnovers/ game	Assist/Turnover ratio	Steals/ game	Blocks/ game
	[		24.7	8.7	43.5	39.8	80.0	2.0	1.4	0.8	1.8	0.5	0.2

# PRODUCTION TRACKER

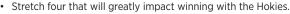
	This Season	Career
Scored 10+ Points	10	11
Led Tech in Scoring	-	-
Made Multiple 3FGs	11	12
Made 3+ 3FGs	6	7
Led Tech in 3FGM	4	4
Shot over 40% from 3	10	13
Had Multiple Assists	8	9
Had Multiple Blocks	-	-
Had Multiple Steals	2	3



SEASON	TEAM	GP-GS	MIN/AVG	FG-FGA	FG%	3FG-3FGA	3FG%	FT-FTA	FT%	OFF	DEF	тот	AVG	PF-FO	Α	то	BLK	STL	PTS	AVG
2022-23	UNC	25-0	150/6.0	15-40	.375	6-27	.222	16-19	.842	9	7	16	0.6	10-0	7	3	3	3	52	2.1
2023-24	VT	21-7	518/24.7	57-131	.435	37-93	.398	32-40	.800	11	31	42	2.0	29-0	30	17	5	11	183	8.7
TOTAL FO	OR VT	21-7	518/24.7	57-131	.435	37-93	.398	32-40	.800	11	31	42	2.0	29-0	30	17	5	11	183	8.7
TOTA	'L	46-7	668/14.5	72-171	.421	43-120	.358	48-59	.814	20	38	58	1.3	39-0	37	20	8	14	235	5.1

# **31 ROBBIE BERAN**

# **GRADUATE STUDENT** Forward | 6-9 | 215 | Agricultural and Life Sciences Richmond, Virginia | Northwestern



Last name pronounced: bear-IN

- Strong defender and vocal leader.
- Has learned over the course of his career how to win and close out games.
- Veteran player who has competed in over 100 career games.
- Led Northwestern to its second-ever NCAA tournament appearance in 2023.
- Owner of two dogs: Smokey (chihuahua) and Stella (Labrador retriever/mutt mix); girlfriend owns
  lvy (golden retriever), so three dogs total in their household.
- Sister, Annemarie, attends VCOM in Blacksburg.
- Earned undergraduate degree in learning and organization change in 2022 from Northwestern.
- Close to finishing first master's degree in sports administration from Northwestern.
- Pursuing a master's degree in applied animal behavior and welfare.

# SEASON/CAREER BESTS

### SEASON/GANEEN DES

# **POINTS**

Season 14 vs. Georgia Tech (1/27/24) Career 20 (2x), last vs. Prairie View (12/11/22)

# REBOUNDS

Season 9 vs. Georgia Tech (1/27/24) Career 12 vs. Prairie View (12/11/22)

# **ASSISTS**

Season 3 (3x), last at Miami (2/3/24) Career 4 (3x), last vs. Illinois (1/7/21)

### **BLOCKS**

Season 3 vs. Wofford (11/19/23) Career 3 (4x), last vs. Wofford (11/19/23)

### STEALS

Season 2 (5x), last at NC State (1/20/24) Career 5 vs. Eastern Illinois (11/9/21)

### **MINUTES**

Season 34 vs. Boston College (1/23/24) Career 38 vs. Maryland (1/12/22)

# **FIELD GOALS MADE**

Season 4 (3x), last at Miami (2/3/24) Career 6 (5x), last vs. Prairie View (12/11/22)

### FIELD GOALS ATTEMPTED

Season 7 (5x), last vs. Duke (1/29/24) Career 14 at Illinois (1/18/20)

# **3-PT. FIELD GOALS MADE**

Season 2 (5x), last at Virginia (1/17/24) Career 4 vs. Prairie View (12/11/22)

# **3-PT. FIELD GOALS ATTEMPTED**

Season 5 (2x), last vs. Duke (1/29/24) Career 11 vs. Indiana (2/15/23)

# **FREE THROWS MADE**

Season 5 vs. Georgia Tech (1/27/24) Career 10 vs. Chicago State (11/7/22)

# FREE THROWS ATTEMPTED

Season 6 vs. Georgia Tech (1/27/24) Career 11 vs. Chicago State (11/7/22)

# 2023-24 GAME-BY-GAME STATS

				Tota	al	3-Point	ers	Free t	irows	F	Rebo	unds	;							
Opponent	Date	GS	MIN	FG-FGA	PCT	3FG-3FGA	PCT	FT-FTA	PCT	OFF	DEF	тот	AVG	PF	Α	то	BLK	STL	PTS	AVG
Coppin St.	11/06/2023	*	14:47	1-4	.250	0-2	.000	0-0	.000	1	1	2	2.0	4	0	3	1	0	2	2.0
vs South Carolina	11/10/2023	*	17:11	3-5	.600	1-3	.333	0-0	.000	1	0	1	1.5	0	1	0	1	0	7	4.5
Campbell	11/15/2023	*	27:49	2-5	.400	0-2	.000	2-2	1.000	0	3	3	2.0	1	1	0	2	2	6	5.0
Wofford	11/19/2023	*	23:25	1-3	.333	0-1	.000	1-2	.500	0	4	4	2.5	4	1	3	3	1	3	4.5
vs Boise St.	11/23/2023	*	28:22	1-3	.333	0-0	.000	2-2	1.000	0	3	3	2.6	4	1	1	2	1	4	4.4
vs Iowa St.	11/24/2023	*	15:54	1-4	.250	0-2	.000	2-2	1.000	1	1	2	2.5	4	0	0	0	0	4	4.3
vs Fla. Atlantic	11/26/2023	*	17:01	0-2	.000	0-0	.000	0-0	.000	1	1	2	2.4	0	1	0	0	2	0	3.7
at Auburn	11/29/2023	*	10:48	0-1	.000	0-1	.000	2-2	1.000	0	2	2	2.4	5	0	1	1	0	2	3.5
Louisville	12/03/2023	*	12:47	1-7	.143	0-4	.000	0-0	.000	0	1	1	2.2	0	0	0	1	0	2	3.3
Valparaiso	12/09/2023		21:13	3-6	.500	2-4	.500	1-2	.500	1	3	4	2.4	1	3	3	1	0	9	3.9
Vermont	12/16/2023		18:43	1-4	.250	1-3	.333	0-0	.000	1	6	7	2.8	2	2	1	1	2	3	3.8
American	12/21/2023		20:37	3-3	1.000	1-1	1.000	0-0	.000	1	3	4	2.9	2	2	0	1	2	7	4.1
at Wake Forest	12/30/2023		16:42	3-6	.500	2-4	.500	0-0	.000	0	2	2	2.8	4	2	2	2	0	8	4.4
at Florida St.	01/06/2024		25:14	1-3	.333	0-2	.000	0-0	.000	0	3	3	2.9	4	0	2	1	0	2	4.2
Clemson	01/10/2024	*	18:06	3-4	.750	2-3	.667	0-0	.000	2	6	8	3.2	2	0	2	0	0	8	4.5
Miami (FL)	01/13/2024	*	24:58	3-7	.429	2-5	.400	0-0	.000	2	3	5	3.3	5	0	1	0	1	8	4.7
at Virginia	01/17/2024	*	18:39	4-7	.571	2-4	.500	0-0	.000	0	6	6	3.5	4	0	2	1	0	10	5.0
at NC State	01/20/2024	*	24:44	3-4	.750	1-1	1.000	4-4	1.000	0	3	3	3.4	3	0	1	1	2	11	5.3
Boston College	01/23/2024	*	34:28	3-5	.600	1-2	.500	2-2	1.000	1	1	2	3.4	3	2	1	0	1	9	5.5
Georgia Tech	01/27/2024	*	26:27	4-7	.571	1-3	.333	5-6	.833	1	8	9	3.7	3	2	1	0	0	14	6.0
Duke	01/29/2024	*	31:34	3-7	.429	1-5	.200	0-0	.000	0	2	2	3.6	3	3	0	1	1	7	6.0
at Miami (FL)	02/03/2024	*	29:33	4-5	.800	1-2	.500	1-2	.500	2	1	3	3.5	2	3	0	1	0	10	6.2
Totals		17	479:03	48-102	.471	18-54	.333	22-26	.846	15	63	78	3.5	60	24	24	21	15	136	6.2

# Player Averages

Games Played	Minutes/ game	Points/ game	FG Pct	3FG Pct	FT Pct	Rebounds/ game	Assists/ game	Turnovers/ game	Assist/Turnover ratio	Steals/ game	Blocks/ game
22	21.8	6.2	47.1	33.3	84.6	3.5	1.1	1.1	1.0	0.7	1.0

# PRODUCTION TRACKER

	This Season	Career
Scored 10+ Points	4	28
Scored 20+ Points	-	2
Led Tech in Scoring	-	-
Had 10+ Rebounds	-	3
Led Tech in Rebounding	3	3
Had a Double-Double	-	2
Shot over 50% from the floor	10	39
Made 3+ 3FGs	-	7
Shot 5+ Free Throws	1	3



SEASON	TEAM	GP-GS	MIN/AVG	FG-FGA	FG%	3FG-3FGA	3FG%	FT-FTA	FT%	OFF	DEF	тот	AVG	PF-FO	Α	то	BLK	STL	PTS	AVG
2019-20	NU	31-18	590/19.0	55-141	.390	20-50	.400	26-40	.650	26	78	104	3.4	73-3	19	26	17	5	156	5.0
2020-21	NU	24-18	485/20.2	48-108	.444	20-57	.351	20-30	.667	10	55	65	2.7	62-3	26	15	10	7	136	5.7
2021-22	NU	31-30	677/21.8	73-156	.468	30-82	.366	21-28	.750	29	103	132	4.3	75-5	20	21	23	21	197	6.4
2022-23	NU	34-34	875/25.7	80-217	.369	39-113	.345	56-66	.848	39	114	153	4.5	69-0	21	21	24	18	255	7.5
2023-24	VT	22-17	479/21.8	48-102	.471	18-54	.333	22-26	.846	15	63	78	3.5	60-2	24	24	21	15	136	6.2
TOTAL F	OR VT	22-17	479/21.8	48-102	.471	18-54	.333	22-26	.846	15	63	78	3.5	60-2	24	24	21	15	136	6.2
тот	AL	142-117	3106/21.9	304-724	.420	127-356	.357	145-190	.763	119	413	532	3.7	339-13	110	107	95	66	880	6.2

# **33 MICHAEL WARD**

**SOPHOMORE** Guard | 6-2 | 175 | Business Bethesda, Maryland | Walt Whitman



- Appeared in six games, logging a total of six minutes in 2022-23.
- Averaged 15.1 points, 5.7 rebounds, 1.9 assists, and 1.4 steals per game for Whitman in 2021-22.
- Shot 38% from 3-point range (57-149) and helped lead the Vikings to a 13-9 overall record and a berth in the 4A West Regional semifinals.
- · Named First-Team 4A South Division and to the Montgomery County 4A South All-Division Team.



### \_\_\_\_\_\_

# **POINTS**

- Season
- Career

### REBOUNDS

Season ·

Career -

# **ASSISTS**

Season

# Career -

BLOCKS Season

Career -

### STEALS

Season - Career -

----

# MINUTES Season

Season 1 vs. Valparaiso (12/9/23) Career 2 vs. Dayton (12/7/22)

# **FIELD GOALS MADE**

Season Career

# **FIELD GOALS ATTEMPTED**

Season

Career 2 at Louisville (2/28/23)

# **3-PT. FIELD GOALS MADE**

Season -Career -

Career -

# **3-PT. FIELD GOALS ATTEMPTED**

Season Career

1 at Louisville (2/28/23)

# **FREE THROWS MADE**

Season

Career -

# **FREE THROWS ATTEMPTED**

Season -

Career -

# 2023-24 GAME-BY-GAME STATS

				Tota	al	3-Pointe	ers	Free th	rows		Rebou	nds								
Opponent	Date	GS	MIN	FG-FGA	PCT	3FG-3FGA	PCT	FT-FTA	PCT	OFF	DEF T	OT /	٩VG	PF	Α.	то	BLK	STL	PTS	AVG
Valparaiso	12/09/2023		00:52	0-0	.000	0-0	.000	0-0	.000	0	0	0	0.0	0	0	0	0	0	0	0.0
American	12/21/2023		00:13	0-0	.000	0-0	.000	0-0	.000	0	0	0	0.0	0	0	0	0	0	0	0.0
Totals		0	01:05	0-0	.000	0-0	.000	0-0	.000	0	0	0	0.0	0	0	0	0	0	0	0.0

### **Player Averages**

Games Played	Minutes/ game	Points/ game	FG Pct	3FG Pct	FT Pct	Rebounds/ game	Assists/ game	Turnovers/ game	Assist/Turnover ratio	Steals/ game	Blocks/ game
2	0.5	0.0	0.0	0.0	0.0	0.0	0.0	0.0	0.0	0.0	0.0

# **PRODUCTION TRACKER**

	This Season
Scored 5+ Points	-
Scored 10+ Points	-
Made Multiple 3FGs	-
Made 3+ 3FGs	-
Led Tech in 3FGM	-
Shot over 40% from 3	-
Played 5+ Minutes	-
Had Multiple Assists	-
Had Multiple Steals	-



SEASON	TEAM	GP-GS	MIN/AVG	FG-FGA	FG%	3FG-3FGA	3FG%	FT-FTA	FT%	OFF DEF	тот	AVG	PF-FO	A TO	BLK	STL	PTS AVG
2022-23	VT	6-0	6/1.0	0-2	.000	0-1	.000	0-0	.000	0 0	0	0.0	0-0	0 1	0	0	0.0
2023-24	VT	2-0	1/0.5	0-0	.000	0-0	.000	0-0	.000	0 0	0	0.0	0-0	0 0	0	0	0.0
TOTA	\L	8-0	7/0.9	0-2	.000	0-1	.000	0-0	.000	0 0	0	0.0	0-0	0 1	0	0	0.0

# 34 MYLYJAEL POTEAT

**SENIOR** Forward | 6-9 | 265 | Sociology Reidsville, North Carolina | Rice



**POINTS** 

Season 18 vs. Georgia Tech (1/27/24) Career 18 (2x), last vs. Georgia Tech (1/27/24)

REBOUNDS

Season 6 (4x), last vs. Duke (1/29/24) Career 11 vs. Ohio (3/19/22)

**ASSISTS** 

Season 2 (3x), last vs. American (12/21/23) Career 3 vs. Jarvis Christian (2/8/22)

**BLOCKS** 

Season 2 (2x), last vs. Georgia Tech (1/27/24) Career 2 (2x), last vs. Georgia Tech (1/27/24)

STEALS

Season 2 at Miami (2/3/24) Career 2 (2x), last at Miami (2/3/24)

**MINUTES** 

Season 23 vs. Georgia Tech (1/27/24) Career 25 vs. Clemson (1/4/23)

**FIELD GOALS MADE** 

Season 6 vs. Georgia Tech (1/27/24) Career 7 at Western Kentucky (1/13/22)

FIELD GOALS ATTEMPTED

Season 9 vs. Georgia Tech (1/27/24) Career 10 at Western Kentucky (1/13/22)

3-PT. FIELD GOALS MADE

Season -Career -

**3-PT. FIELD GOALS ATTEMPTED** 

Season Career

1 at UAB (1/23/21)

FREE THROWS MADE

Season 6 (2x), last vs. Georgia Tech (1/27/24) Career 9 at Louisiana Tech (1/27/22)

**FREE THROWS ATTEMPTED** 

Season 8 at NC State (1/20/24) Career 10 at Louisiana Tech (1/27/22)

- Has drawn high praise from Coach Young since arriving in Blacksburg – credits his footwork and hands.

  Name pronounced: muh-LIE-juhl POH-teet
- Going into his senior season in the best shape he's ever been.
- Dialed up a season-high 15 points in Tech's 79-72 win over Pitt in 2022-23.
- All-ACC Academic Team honoree in 2022-23.
- Finished with a 64.2% field-goal percentage in his first season in Blacksburg.
- Tallied 311 career points and 172 career rebounds at Rice.
- Averaged 6.8 points and 3.7 rebounds per game for his career as an Owl.
- Recorded a pair of double-doubles in 2021-22.
- Connected on 70.2% (87-124) of his attempts from the floor in two seasons at Rice.
- One of five players to play all 33 games for the Owls in 2021-22.
- His 62.0 field-goal percentage was the seventh-highest in a season in program history in 2021-22.
- Reached double-figure scoring 14 times in 2021-22, leading the Owls in scoring and rebounding five times

# 2023-24 GAME-BY-GAME STATS

				Tot	al	3-Pointe	ers	Free th	irows		Rebo	unds	5							
Opponent	Date	GS	MIN	FG-FGA	PCT	3FG-3FGA	PCT	FT-FTA	PCT	OFF	DEF	тот	AVG	PF	Α	то	BLK S	STL	PTS	AVG
Coppin St.	11/06/2023		15:25	4-5	.800	0-0	.000	1-2	.500	1	2	3	3.0	1	1	0	0	0	9	9.0
vs South Carolina	11/10/2023		13:30	3-3	1.000	0-0	.000	3-4	.750	1	0	1	2.0	2	0	1	0	1	9	9.0
Campbell	11/15/2023		14:18	3-4	.750	0-0	.000	2-2	1.000	2	1	3	2.3	1	0	1	0	0	8	8.7
Wofford	11/19/2023		14:19	2-3	.667	0-0	.000	0-0	.000	3	2	5	3.0	2	2	2	0	1	4	7.5
vs Boise St.	11/23/2023		10:51	2-2	1.000	0-0	.000	0-0	.000	1	0	1	2.6	3	1	0	1	0	4	6.8
vs Iowa St.	11/24/2023		10:57	0-1	.000	0-0	.000	1-2	.500	2	0	2	2.5	0	1	0	1	0	1	5.8
vs Fla. Atlantic	11/26/2023		15:12	2-3	.667	0-0	.000	2-4	.500	0	2	2	2.4	0	1	1	0	1	6	5.9
at Auburn	11/29/2023		09:11	1-4	.250	0-0	.000	2-2	1.000	1	1	2	2.4	2	0	0	0	0	4	5.6
Louisville	12/03/2023		15:13	3-4	.750	0-0	.000	1-1	1.000	0	2	2	2.3	2	1	0	0	0	7	5.8
Valparaiso	12/09/2023		13:09	3-4	.750	0-0	.000	0-0	.000	2	4	6	2.7	2	2	0	0	0	6	5.8
Vermont	12/16/2023		10:36	2-3	.667	0-0	.000	0-0	.000	0	1	1	2.5	1	1	0	0	0	4	5.6
American	12/21/2023		09:09	1-1	1.000	0-0	.000	3-5	.600	0	2	2	2.5	2	2	0	0	0	5	5.6
at Wake Forest	12/30/2023		06:43	1-2	.500	0-0	.000	0-0	.000	0	1	1	2.4	1	0	0	0	0	2	5.3
at Florida St.	01/06/2024		10:31	1-2	.500	0-0	.000	0-0	.000	1	5	6	2.6	5	0	0	0	0	2	5.1
Clemson	01/10/2024		18:02	2-4	.500	0-0	.000	1-2	.500	1	2	3	2.7	2	0	1	0	0	5	5.1
Miami (FL)	01/13/2024		15:03	1-2	.500	0-0	.000	0-0	.000	1	2	3	2.7	1	0	0	2	0	2	4.9
at Virginia	01/17/2024		20:10	1-3	.333	0-0	.000	0-0	.000	3	2	5	2.8	2	1	1	0	0	2	4.7
at NC State	01/20/2024		15:04	1-2	.500	0-0	.000	6-8	.750	1	1	2	2.8	2	0	0	0	1	8	4.9
Boston College	01/23/2024		14:55	3-4	.750	0-0	.000	2-2	1.000	3	1	4	2.8	2	1	0	1	0	8	5.1
Georgia Tech	01/27/2024		23:17	6-9	.667	0-0	.000	6-6	1.000	1	5	6	3.0	2	1	1	2	0	18	5.7
Duke	01/29/2024		17:10	2-5	.400	0-0	.000	0-2	.000	3	3	6	3.1	2	1	2	0	0	4	5.6
at Miami (FL)	02/03/2024		15:09	3-4	.750	0-0	.000	2-3	.667	0	1	1	3.0	4	0	1	0	2	8	5.7
Totals		0	307:54	47-74	.635	0-0	.000	32-45	.711	27	40	67	3.0	41	16	11	7	6	126	5.7

Player Averages

Games Played	Minutes/ game	Points/ game	FG Pct	3FG Pct	FT Pct	Rebounds/ game	Assists/ game	Turnovers/ game	Assist/Turnover ratio	Steals/ game	Blocks/ game
22	14.0	5.7	63.5	0.0	71.1	3.0	0.7	0.5	1.5	0.3	0.3

# PRODUCTION TRACKER


	This Season	Career
Scored 10+ Points	1	18
Had 10+ Rebounds	-	2
Had Multiple Blocks	2	2
Led Tech in Blocks	4	5
Had Multiple Steals	1	2
Shot over 50% from the floor	18	61
Played 10+ Minutes	19	64
Shot 5+ Free Throws	3	14
Had Multiple Dunks	1	4



SEASON	TEAM	GP-GS	MIN/AVG	FG-FGA	FG%	3FG-3FGA	3FG%	FT-FTA	FT%	OFF	DEF	TOT	AVG	PF-FO	Α	то	BLK	STL	PTS	AVG
2020-21	Rice	13-0	131/10.1	19-29	.655	0-1	.000	20-25	.800	11	24	35	2.7	25-0	6	15	4	3	58	4.5
2021-22	Rice	33-3	454/13.8	93-150	.620	0-0	.000	67-99	.677	58	79	137	4.2	67-1	12	40	8	4	253	7.7
2022-23	VT	34-0	297/8.7	34-53	.642	0-0	.000	49-66	.742	28	39	67	2.0	49-0	10	16	5	5	117	3.4
2023-24	VT	22-0	308/14.0	47-74	.635	0-0	.000	32-45	.711	27	40	67	3.0	41-1	16	11	7	6	126	5.7
TOTAL F	OR VT	56-0	605/10.8	81-127	.638	0-0	.000	81-111	.730	55	79	134	2.4	90-1	26	27	12	11	243	4.3
ТОТА	٩L	102-3	1189/11.7	193-306	.631	0-1	.000	168-235	.715	124	182	306	3.0	182-2	44	82	24	18	554	5.4

# **55 CONNER VENABLE**

FRESHMAN Guard | 6-3 | 190 | Multimedia Journalism and Architecture Washington, D.C. | The Heights School



- Two-time WCAC All-Conference Honorable Mention in 2021-22 and 2022-2023 at The Heights School
- As the Cavaliers' leading scorer, averaged 25.5 points, 7.2 rebounds, 6.5 assists, 4.1 steals per game across a three-year career at The Heights School.
- Led the Cavaliers to their first WCAC win in two years.
- Brother Ra'Mond Hines played at Georgetown (2014-18) and competed in the 2015 NCAA tournament.

# **SEASON/CAREER BESTS**

# **POINTS**

- Season
- Career

# REBOUNDS

Season 1 vs. Valparaiso (12/9/23) 1 vs. Valparaiso (12/9/23) Career

### **ASSISTS**

- Season
- Career

### **BLOCKS**

Season

Career

Season Career

### MINUTES

2 vs. Vermont (12/16/23) Season 2 vs. Vermont (12/16/23) Career

# FIELD GOALS MADE

Season Career

# FIELD GOALS ATTEMPTED

Season 1 vs. Valparaiso (12/9/23) 1 vs. Valparaiso (12/9/23) Career

# **3-PT. FIELD GOALS MADE**

Season Career

# **3-PT. FIELD GOALS ATTEMPTED**

Season

Career

# FREE THROWS MADE

Season Career

# FREE THROWS ATTEMPTED

Season 3 vs. Vermont (12/16/23) 3 vs. Vermont (12/16/23)

# 2023-24 GAME-BY-GAME STATS

				Tota	al	3-Point	ers	Free th	rows		Rebo	unds	5							
Opponent	Date	GS	MIN	FG-FGA	PCT	3FG-3FGA	PCT	FT-FTA	PCT	OFF	DEF	тот	AVG	PF	Α.	то	BLK	STL	PTS	AVG
Valparaiso	12/09/2023		00:52	0-1	.000	0-0	.000	0-0	.000	1	0	1	1.0	0	0	0	0	0	0	0.0
Vermont	12/16/2023		01:32	0-0	.000	0-0	.000	0-3	.000	0	0	0	0.5	0	0	0	0	0	0	0.0
American	12/21/2023		00:13	0-0	.000	0-0	.000	0-0	.000	0	0	0	0.3	0	0	0	0	0	0	0.0
Totals		0	02:36	0-1	.000	0-0	.000	0-3	.000	1	0	1	0.3	0	0	0	0	0	0	0.0

### **Player Averages**

Games Played	Minutes/ game	Points/ game	FG Pct	3FG Pct	FT Pct	Rebounds/ game	Assists/ game	Turnovers/ game	Assist/Turnover ratio	Steals/ game	Blocks/ game
3	0.9	0.0	0.0	0.0	0.0	0.3	0.0	0.0	0.0	0.0	0.0

# PRODUCTION TRACKER

	This Season
Scored 5+ Points	
Scored 10+ Points	-
Made Multiple 3FGs	-
Made 3+ 3FGs	-
Led Tech in 3FGM	-
Shot over 40% from 3	-
Played 5+ Minutes	-
Had Multiple Assists	-
Had Multiple Steals	-



SEASON	TEAM	GP-GS	MIN/AVG	FG-FGA	FG%	3FG-3FGA	3FG%	FT-FTA	FT%	OFF D	EF 1	TOT AVG	PF-FO A TO	BLK S	STL	PTS AVG
2023-24	VT	3-0	3/0.9	0-1	.000	0-0	.000	0-3	.000	1	0	1 0.3	0-0 0 0	0	0	0.0
TOT	AL	3-0	3/0.9	0-1	.000	0-0	.000	0-3	.000	1	0	1 0.3	0-0 0 0	0	0	0.0

# **COMBINED TEAM STATS**

# **Game Records**

Record	Overall	Home	Away	Neutral
ALL GAMES	13-9	10-2	1-5	2-2
CONFERENCE	5-6	4-2	1-4	0-0
NON-CONFERENCE	8-3	6-0	0-1	2-2

# Score by Periods

Team	1st	2nd	ОТ	тот
Virginia Tech	757	878	0	1635
Opponents	665	858	0	1523

# **Team Box Score**

	DI.				Tota	l	3-Poir	nt	F-Thr	ow		Rebo	unds									
No.	Player	GP-GS	MIN	AVG	FG-FGA	FG%	3FG-3FGA	3FG%	FT-FTA	FT%	OFF	DEF	тот	AVG	PF	DQ	Α	то	BLK	STL	PTS	AVG
3	PEDULLA, Sean	20-20	621:35	31.1	106-254	.417	41-113	.363	62-80	.775	11	71	82	4.1	46	1	91	74	1	17	315	15.8
0	CATTOOR, Hunter	21-21	682:58	32.5	86-176	.489	55-127	.433	68-77	.883	4	55	59	2.8	47	1	38	25	4	22	295	14.0
15	KIDD, Lynn	22-22	528:40	24.0	118-180	.656	0-0	.000	62-70	.886	32	114	146	6.6	43	0	31	32	11	14	298	13.5
23	NICKEL, Tyler	21-7	517:46	24.7	57-131	.435	37-93	.398	32-40	.800	11	31	42	2.0	29	0	30	17	5	11	183	8.7
31	BERAN, Robbie	22-17	479:03	21.8	48-102	.471	18-54	.333	22-26	.846	15	63	78	3.5	60	2	24	24	21	15	136	6.2
2	COLLINS, MJ	20-16	523:08	26.2	43-138	.312	14-56	.250	19-21	.905	9	40	49	2.5	20	0	46	21	2	17	119	6.0
34	POTEAT, Mylyjael	22-0	307:54	14.0	47-74	.635	0-0	.000	32-45	.711	27	40	67	3.0	41	1	16	11	7	6	126	5.7
4	LONG, Mekhi	18-5	332:34	18.5	26-62	.419	0-12	.000	15-30	.500	22	66	88	4.9	41	2	18	20	6	8	67	3.7
11	CAMDEN, John	8-0	51:27	6.4	7-17	.412	7-13	.538	3-5	.600	4	10	14	1.8	3	0	2	5	0	1	24	3.0
10	RECHSTEINER, Brandon	19-2	207:59	10.9	14-37	.378	7-27	.259	6-8	.750	2	14	16	0.8	13	0	30	17	0	4	41	2.2
13	YOUNG, Jaydon	15-0	120:15	8.0	7-25	.280	7-18	.389	2-2	1.000	0	11	11	0.7	5	0	13	5	0	4	23	1.5
5	WESSLER, Patrick	7-0	22:59	3.3	3-8	.375	0-1	.000	2-4	.500	2	6	8	1.1	2	0	1	0	3	0	8	1.1
33	WARD, Michael	2-0	01:05	0.5	0-0	.000	0-0	.000	0-0	.000	0	0	0	0.0	0	0	0	0	0	0	0	0.0
55	VENABLE, Conner	3-0	02:36	0.9	0-1	.000	0-0	.000	0-3	.000	1	0	1	0.3	0	0	0	0	0	0	0	0.0
Tea	ım										30	29	59					10				
Tot	tal	22	4400		562-1205	.466	186-514	.362	325-411	.791	170	550	720	32.7	350	7	340	261	60	119	1635	74.3
Оp	ponents	22	4400		555-1263	.439	146-436	.335	267-369	.724	202	491	693	31.5	368	6	273	267	65	142	1523	69.2

# **Team Statistics**

	VT	OPP
Scoring	1635	1523
Points per game	74.3	69.2
Scoring margin	+5.1	-
Field goals-att	562-1205	555-1263
Field goal pct	.466	.439
3 point fg-att	186-514	146-436
3-point FG pct	.362	.335
3-pt FG made per game	8.5	6.6
Free throws-att	325-411	267-369
Free throw pct	.791	.724
F-Throws made per game	14.8	12.1
Rebounds	720	693
Rebounds per game	32.7	31.5
Rebounding margin	+1.2	-
Assists	340	273
Assists per game	15.5	12.4
Turnovers	261	267
Turnovers per game	11.9	12.1
Turnover margin	+0.3	-
Assist/turnover ratio	1.3	1.0
Steals	119	142
Steals per game	5.4	6.5
Blocks	60	65
Blocks per game	2.7	3.0
Winning streak	0	-
Home win streak	0	-
Attendance	88867	61832
Home games-Avg/Game	12-7406	6-10305
Neutral site-Avg/Game	-	4-3587

# **Team Results**

ream Results				
Date	Opponent		Score	Att.
11/06/2023	Coppin St.	W	100-55	8925
11/10/2023	vs South Carolina	L	77-79	6783
11/15/2023	Campbell	l w	60-44	5899
11/19/2023	Wofford	w	98-76	4582
11/23/2023	vs Boise St.	w	82-75	2458
11/24/2023	vs Iowa St.	w	71-62	2579
11/26/2023	vs Fla. Atlantic	L	50-84	2528
11/29/2023	at Auburn	L	57-74	9121
12/03/2023	Louisville	W	75-68	8925
12/09/2023	Valparaiso	W	71-50	6107
12/16/2023	Vermont	W	73-51	4918
12/21/2023	American	W	77-55	4886
12/30/2023	at Wake Forest	L	63-86	10055
01/06/2024	at Florida St.	L	74-77	5025
01/10/2024	Clemson	w	87-72	8925
01/13/2024	Miami (FL)	L	71-75	8925
01/17/2024	at Virginia	L	57-65	14547
01/20/2024	at NC State	W	84-78	15850
01/23/2024	Boston College	w	76-71	8925
01/27/2024	Georgia Tech	w	91-67	8925
01/29/2024	Duke	L	67-77	8925
02/03/2024	at Miami (FL)	L	74-82	7234

# **COMBINED TEAM STATS (ACC ONLY)**

### **Game Records**

buille Records												
Record	Overall	Home	Away	Neutral								
ALL GAMES	5-6	4-2	1-4	0-0								
CONFERENCE	5-6	4-2	1-4	0-0								
NON-CONFERENCE	0-0	0-0	0-0	0-0								

	Score by Periods				
ral	Team	1st	2nd	ОТ	тот
0-0	Virginia Tech	370	449	0	819
0-0	Opponents	354	464	0	818

# **Team Box Score**

N <sub>0</sub>	No. Player				Tota	ıl	3-Poi	nt	F-Thre	ow		Rebo	unds									
NO.	Player	GP-GS	MIN	AVG	FG-FGA	FG%	3FG-3FGA	3FG%	FT-FTA	FT%	OFF	DEF	TOT	AVG	PF	DQ	Α	то	BLK	STL	PTS	AVG
3	PEDULLA, Sean	11-11	367:50	33.4	66-150	.440	28-77	.364	33-44	.750	7	40	47	4.3	30	1	53	51	1	8	193	17.5
0	CATTOOR, Hunter	10-10	344:50	34.5	42-73	.575	25-49	.510	29-33	.879	3	27	30	3.0	21	0	22	11	1	13	138	13.8
15	KIDD, Lynn	11-11	254:16	23.1	53-90	.589	0-0	.000	13-14	.929	9	46	55	5.0	29	0	18	13	6	7	119	10.8
23	NICKEL, Tyler	11-3	266:02	24.2	31-69	.449	21-50	.420	16-19	.842	3	18	21	1.9	16	0	17	9	3	7	99	9.0
31	BERAN, Robbie	11-9	263:13	23.9	32-62	.516	13-35	.371	12-14	.857	8	36	44	4.0	33	1	12	12	8	5	89	8.1
2	COLLINS, MJ	11-9	329:54	30.0	30-83	.361	13-40	.325	10-12	.833	6	26	32	2.9	11	0	29	13	1	5	83	7.5
34	POTEAT, Mylyjael	11-0	171:17	15.6	24-41	.585	0-0	.000	18-24	.750	14	25	39	3.5	25	1	5	6	5	3	66	6.0
4	LONG, Mekhi	7-2	123:09	17.6	9-23	.391	0-6	.000	5-12	.417	7	25	32	4.6	10	0	4	7	6	2	23	3.3
11	CAMDEN, John	1-0	01:11	1.2	1-1	1.000	1-1	1.000	0-0	.000	0	1	1	1.0	0	0	1	0	0	0	3	3.0
10	RECHSTEINER, Brandon	8-0	50:55	6.4	3-8	.375	0-5	.000	0-0	.000	0	8	8	1.0	3	0	2	10	0	1	6	0.8
13	YOUNG, Jaydon	6-0	22:12	3.7	0-2	.000	0-2	.000	0-0	.000	0	3	3	0.5	1	0	2	1	0	0	0	0.0
5	WESSLER, Patrick	2-0	05:08	2.6	0-1	.000	0-1	.000	0-0	.000	0	0	0	0.0	1	0	0	0	1	0	0	0.0
Tea	am										12	11	23					6				
Tot	tal	11	2200		291-603	.483	101-266	.380	136-172	.791	69	266	335	30.5	180	3	165	139	32	51	819	74.5
Op	ponents	11	2200		297-655	.453	74-209	.354	150-194	.773	109	250	359	32.6	175	4	149	123	32	77	818	74.4

# **Team Statistics**

	VT	OP
Scoring	819	818
Points per game	74.5	74.4
Scoring margin	+0.1	
Field goals-att	291-603	297-655
Field goal pct	.483	.453
3 point fg-att	101-266	74-209
3-point FG pct	.380	.354
3-pt FG made per game	9.2	6.7
Free throws-att	136-172	150-194
Free throw pct	.791	.773
F-Throws made per game	12.4	13.6
Rebounds	335	359
Rebounds per game	30.5	32.6
Rebounding margin	-2.2	
Assists	165	149
Assists per game	15.0	13.5
Turnovers	139	123
Turnovers per game	12.6	11.2
Turnover margin	-1.5	
Assist/turnover ratio	1.2	1.2
Steals	51	77
Steals per game	4.6	7.0
Blocks	32	32
Blocks per game	2.9	2.9
Winning streak	0	
Home win streak	0	
Attendance	53550	52711
Home games-Avg/Game	6-8925	5-10542
Neutral site-Avg/Game	-	0-0

# **Team Results**

realli Nesults				
Date	Opponent		Score	Att.
12/03/2023	Louisville	W	75-68	8925
12/30/2023	at Wake Forest	L	63-86	10055
01/06/2024	at Florida St.	L	74-77	5025
01/10/2024	Clemson	W	87-72	8925
01/13/2024	Miami (FL)	L	71-75	8925
01/17/2024	at Virginia	L	57-65	14547
01/20/2024	at NC State	W	84-78	15850
01/23/2024	Boston College	W	76-71	8925
01/27/2024	Georgia Tech	W	91-67	8925
01/29/2024	Duke	L	67-77	8925
02/03/2024	at Miami (FL)	L	74-82	7234

# TEAM GAME-BY-GAME

				Total		3-Point	ers	Free th	rows	Rebounds										
Opponent	Date	Score		FG-FGA	PCT	3FG-3FGA	PCT	FT-FTA	PCT	OFF	DEF	TOT	AVG	PF	Α	то	BLK	STL	PTS	AVG
Coppin St.	11/06/2023	100-55	W	32-62	.516	13-31	.419	23-29	.793	14	29	43	43.0	16	29	11	4	9	100	100.0
vs South Carolina	11/10/2023	77-79	L	26-52	.500	7-22	.318	18-22	.818	6	17	23	33.0	12	13	5	1	8	77	88.5
Campbell	11/15/2023	60-44	W	22-58	.379	4-19	.211	12-15	.800	9	25	34	33.3	11	14	7	3	6	60	79.0
Wofford	11/19/2023	98-76	W	33-58	.569	10-20	.500	22-26	.846	9	27	36	34.0	20	20	11	4	6	98	83.8
vs Boise St.	11/23/2023	82-75	W	26-55	.473	7-18	.389	23-27	.852	4	24	28	32.8	19	14	9	4	6	82	83.4
vs Iowa St.	11/24/2023	71-62	W	20-49	.408	11-28	.393	20-23	.870	8	27	35	33.2	18	16	15	1	7	71	81.3
vs Fla. Atlantic	11/26/2023	50-84	L	20-60	.333	2-17	.118	8-13	.615	9	20	29	32.6	10	8	14	0	6	50	76.9
at Auburn	11/29/2023	57-74	L	14-51	.275	6-20	.300	23-31	.742	17	27	44	34.0	25	7	21	2	5	57	74.4
Louisville	12/03/2023	75-68	W	24-55	.436	5-20	.250	22-27	.815	8	24	32	33.8	17	16	10	2	6	75	74.4
Valparaiso	12/09/2023	71-50	W	23-53	.434	10-27	.370	15-18	.833	13	28	41	34.5	10	18	15	1	5	71	74.1
Vermont	12/16/2023	73-51	W	23-54	.426	10-29	.345	17-23	.739	7	35	42	35.2	15	13	7	3	6	73	74.0
American	12/21/2023	77-55	W	32-50	.640	5-17	.294	8-12	.667	5	25	30	34.8	14	23	7	5	4	77	74.3
at Wake Forest	12/30/2023	63-86	L	24-52	.462	5-16	.313	10-14	.714	4	28	32	34.5	18	12	19	4	1	63	73.4
at Florida St.	01/06/2024	74-77	L	25-51	.490	11-23	.478	13-20	.650	7	28	35	34.6	24	9	16	4	2	74	73.4
Clemson	01/10/2024	87-72	W	31-57	.544	13-24	.542	12-14	.857	9	26	35	34.6	10	17	11	5	7	87	74.3
Miami (FL)	01/13/2024	71-75	L	28-58	.483	10-33	.303	5-6	.833	8	26	34	34.6	18	12	15	3	4	71	74.1
at Virginia	01/17/2024	57-65	L	21-54	.389	11-30	.367	4-4	1.000	4	28	32	34.4	14	14	15	1	3	57	73.1
at NC State	01/20/2024	84-78	W	26-49	.531	9-19	.474	23-28	.821	5	23	28	34.1	16	16	20	1	7	84	73.7
Boston College	01/23/2024	76-71	W	26-53	.491	8-22	.364	16-16	1.000	5	17	22	33.4	14	16	11	4	8	76	73.8
Georgia Tech	01/27/2024	91-67	W	32-58	.552	12-27	.444	15-17	.882	8	29	37	33.6	17	23	7	3	2	91	74.7
Duke	01/29/2024	67-77	L	26-58	.448	6-22	.273	9-12	.750	4	16	20	33.0	10	15	4	3	4	67	74.3
at Miami (FL)	02/03/2024	74-82	L	28-58	.483	11-30	.367	7-14	.500	7	21	28	32.7	22	15	11	2	7	74	74.3
Total		1635		562-1205	.466	186-514	.362	325-411	.791	170	550	720	32.7	350	340	261	60	119	1635	74.3
Opponents		1523		555-1263	.439	146-436	.335	267-369	.724	202	491	693	31.5	368	273	267	65	142	1523	69.2

# **Virginia Tech Averages**

Games Played	Points/ game	FG Pct	3FG Pct	FT Pct	Rebounds/ game	Assists/ game	Turnovers/ game	Assist/Turnover ratio	Steals/ game	Blocks/ game
22	74.3	46.6	36.2	79.1	32.7	15.5	11.9	1.3	5.4	2.7

# **OPPONENTS GAME-BY-GAME**

	Total 3-Pointers Free th		Free thr	ows		Rebo	unds													
Opponent	Date	Score		FG-FGA	PCT	3FG-3FGA	PCT	FT-FTA	PCT	OFF	DEF	тот	AVG	PF	Α	то	BLK	STL	PTS	AVG
Coppin St.	11/06/2023	100-55	W	19-51	.373	5-17	.294	12-18	.667	4	18	22	22.0	21	5	19	4	6	55	55.0
vs South Carolina	11/10/2023	77-79	L	31-55	.564	10-21	.476	7-8	.875	8	22	30	26.0	16	16	10	2	2	79	67.0
Campbell	11/15/2023	60-44	W	14-51	.275	5-19	.263	11-16	.688	14	24	38	30.0	13	10	16	3	4	44	59.3
Wofford	11/19/2023	98-76	W	26-61	.426	13-31	.419	11-16	.688	10	18	28	29.5	20	13	15	4	3	76	63.5
vs Boise St.	11/23/2023	82-75	W	27-57	.474	8-21	.381	13-16	.813	8	27	35	30.6	20	10	16	3	3	75	65.8
vs Iowa St.	11/24/2023	71-62	W	21-50	.420	5-21	.238	15-26	.577	9	21	30	30.5	19	12	13	1	9	62	65.2
vs Fla. Atlantic	11/26/2023	50-84	L	33-58	.569	9-22	.409	9-11	.818	6	34	40	31.9	15	16	15	5	10	84	67.9
at Auburn	11/29/2023	57-74	L	24-62	.387	2-16	.125	24-36	.667	17	23	40	32.9	22	12	8	7	11	74	68.6
Louisville	12/03/2023	75-68	W	23-57	.404	6-19	.316	16-18	.889	9	24	33	32.9	21	11	14	4	6	68	68.6
Valparaiso	12/09/2023	71-50	W	21-52	.404	3-24	.125	5-8	.625	5	17	22	31.8	15	10	14	2	9	50	66.7
Vermont	12/16/2023	73-51	W	21-57	.368	4-20	.200	5-9	.556	4	22	26	31.3	19	7	9	2	2	51	65.3
American	12/21/2023	77-55	W	21-54	.389	8-15	.533	5-11	.455	8	15	23	30.6	13	13	9	0	6	55	64.4
at Wake Forest	12/30/2023	63-86	L	30-68	.441	7-19	.368	19-21	.905	11	26	37	31.1	15	9	7	3	9	86	66.1
at Florida St.	01/06/2024	74-77	L	28-61	.459	3-15	.200	18-29	.621	11	21	32	31.1	19	15	10	1	8	77	66.9
Clemson	01/10/2024	87-72	W	28-63	.444	9-26	.346	7-8	.875	10	18	28	30.9	14	13	11	3	4	72	67.2
Miami (FL)	01/13/2024	71-75	L	27-57	.474	9-25	.360	12-16	.750	4	20	24	30.5	12	13	11	2	9	75	67.7
at Virginia	01/17/2024	57-65	L	25-54	.463	4-14	.286	11-16	.688	5	28	33	30.6	11	18	7	2	10	65	67.5
at NC State	01/20/2024	84-78	W	26-60	.433	6-18	.333	20-24	.833	13	19	32	30.7	22	15	18	4	14	78	68.1
Boston College	01/23/2024	76-71	W	30-60	.500	6-18	.333	5-9	.556	13	22	35	30.9	13	14	15	2	7	71	68.3
Georgia Tech	01/27/2024	91-67	W	25-66	.379	8-22	.364	9-14	.643	13	18	31	31.0	16	14	5	5	2	67	68.2
Duke	01/29/2024	67-77	L	31-56	.554	9-17	.529	6-10	.600	10	28	38	31.3	18	19	14	3	1	77	68.6
at Miami (FL)	02/03/2024	74-82	L	24-53	.453	7-16	.438	27-29	.931	10	26	36	31.5	14	8	11	3	7	82	69.2
Total		1523		555-1263	.439	146-436	.335	267-369	.724	202	491	693	31.5	368	273	267	65	142	1523	69.2
Virginia Tech		1635		562-1205	.466	186-514	.362	325-411	.791	170	550	720	32.7	350	340	261	60	119	1635	74.3

# **Opponents Averages**

Games Played	Points/ game	FG Pct	3FG Pct	FT Pct	Rebounds/ game	Assists/ game	Turnovers/ game	Assist/Turnover ratio	Steals/ game	Blocks/ game
22	69.2	43.9	33.5	72.4	31.5	12.4	12.1	1.0	6.5	3.0

# **TEAM CATEGORY LEADERS**

# **Points**

##	Player	G	Pts	Pts/G
3	Pedulla, Sean	20	315	15.8
15	Kidd, Lynn	22	298	13.5
0	Cattoor, Hunter	21	295	14.0
23	Nickel, Tyler	21	183	8.7
31	Beran, Robbie	22	136	6.2
34	Poteat, Mylyjael	22	126	5.7
2	Collins, MJ	20	119	6.0
4	Long, Mekhi	18	67	3.7
10	Rechsteiner, Brandon	19	41	2.2
11	Camden, John	8	24	3.0
13	Young, Jaydon	15	23	1.5
5	Wessler, Patrick	7	8	1.1

**Field Goal Percentage** 

##	Player	FG	Att	Pct
15	Kidd, Lynn	118	180	.656
34	Poteat, Mylyjael	47	74	.635
0	Cattoor, Hunter	86	176	.489
31	Beran, Robbie	48	102	.471
23	Nickel, Tyler	57	131	.435
4	Long, Mekhi	26	62	.419
3	Pedulla, Sean	106	254	.417
11	Camden, John	7	17	.412
10	Rechsteiner, Brandon	14	37	.378
5	Wessler, Patrick	3	8	.375
2	Collins, MJ	43	138	.312
13	Young, Jaydon	7	25	.280

**3-Point FG Percentage** 

##	Player	3FG	Att	Pct
11	Camden, John	7	13	.538
0	Cattoor, Hunter	55	127	.433
23	Nickel, Tyler	37	93	.398
13	Young, Jaydon	7	18	.389
3	Pedulla, Sean	41	113	.363
31	Beran, Robbie	18	54	.333
10	Rechsteiner, Brandon	7	27	.259
2	Collins, MJ	14	56	.250

**Scoring Average** 

##	Player	G	Pts	Pts/G
3	Pedulla, Sean	20	315	15.8
0	Cattoor, Hunter	21	295	14.0
15	Kidd, Lynn	22	298	13.5
23	Nickel, Tyler	21	183	8.7
31	Beran, Robbie	22	136	6.2
2	Collins, MJ	20	119	6.0
34	Poteat, Mylyjael	22	126	5.7
4	Long, Mekhi	18	67	3.7
11	Camden, John	8	24	3.0
10	Rechsteiner, Brandon	19	41	2.2
13	Young, Jaydon	15	23	1.5
5	Wessler, Patrick	7	8	1.1

**Field Goal Attempts** 

##	Player	G	Att	Att/G
3	Pedulla, Sean	20	254	12.7
15	Kidd, Lynn	22	180	8.2
0	Cattoor, Hunter	21	176	8.4
2	Collins, MJ	20	138	6.9
23	Nickel, Tyler	21	131	6.2

# **Field Goals Made**

##	Player	G	Made	Made/G
15	Kidd, Lynn	22	118	5.4
3	Pedulla, Sean	20	106	5.3
0	Cattoor, Hunter	21	86	4.1
23	Nickel, Tyler	21	57	2.7
31	Beran, Robbie	22	48	2.2

**3-Point FG Attempts** 

##	Player	G	Att	Att/G
0	Cattoor, Hunter	21	127	6.0
3	Pedulla, Sean	20	113	5.7
23	Nickel, Tyler	21	93	4.4
2	Collins, MJ	20	56	2.8
31	Beran, Robbie	22	54	2.5

# 3-Point FG Made

##	Player	G	Made	Made/G
0	Cattoor, Hunter	21	55	2.6
3	Pedulla, Sean	20	41	2.1
23	Nickel, Tyler	21	37	1.8
31	Beran, Robbie	22	18	0.8
2	Collins, MJ	20	14	0.7

# **TEAM CATEGORY LEADERS**

**Free Throw Percentage** 

##	Player	Made	Att	Pct
13	Young, Jaydon	2	2	1.000
2	Collins, MJ	19	21	.905
15	Kidd, Lynn	62	70	.886
0	Cattoor, Hunter	68	77	.883
31	Beran, Robbie	22	26	.846
23	Nickel, Tyler	32	40	.800
3	Pedulla, Sean	62	80	.775
10	Rechsteiner, Brandon	6	8	.750
34	Poteat, Mylyjael	32	45	.711
11	Camden, John	3	5	.600
4	Long, Mekhi	15	30	.500
5	Wessler, Patrick	2	4	.500

# **Rebounds**

##	Player	G	Reb	Reb/G
15	Kidd, Lynn	22	146	6.6
4	Long, Mekhi	18	88	4.9
3	Pedulla, Sean	20	82	4.1
31	Beran, Robbie	22	78	3.5
34	Poteat, Mylyjael	22	67	3.0

**Rebounds Average** 

##	Player	G	Reb	Reb/G
15	Kidd, Lynn	22	146	6.6
4	Long, Mekhi	18	88	4.9
3	Pedulla, Sean	20	82	4.1
31	Beran, Robbie	22	78	3.5
34	Poteat, Mylyjael	22	67	3.0

# **Offensive Rebounds**

##	Player	G	OReb	OReb/G
15	Kidd, Lynn	22	32	1.5
34	Poteat, Mylyjael	22	27	1.2
4	Long, Mekhi	18	22	1.2
31	Beran, Robbie	22	15	0.7
3	Pedulla, Sean	20	11	0.6

# **Defensive Rebounds**

##	Player	G	DReb	DReb/G
15	Kidd, Lynn	22	114	5.2
3	Pedulla, Sean	20	71	3.6
4	Long, Mekhi	18	66	3.7
31	Beran, Robbie	22	63	2.9
0	Cattoor, Hunter	21	55	2.6

# **Free Throw Attempts**

##	Player	G	Att	Att/G
3	Pedulla, Sean	20	80	4.0
0	Cattoor, Hunter	21	77	3.7
15	Kidd, Lynn	22	70	3.2
34	Poteat, Mylyjael	22	45	2.0
23	Nickel, Tyler	21	40	1.9

# **Free Throws Made**

##	Player	G	Made	Made/G
0	Cattoor, Hunter	21	68	3.2
3	Pedulla, Sean	20	62	3.1
15	Kidd, Lynn	22	62	2.8
23	Nickel, Tyler	21	32	1.5
34	Poteat, Mylyjael	22	32	1.5

# **Assists**

##	Player	G	Ast	Ast/G
3	Pedulla, Sean	20	91	4.6
2	Collins, MJ	20	46	2.3
0	Cattoor, Hunter	21	38	1.8
15	Kidd, Lynn	22	31	1.4
23	Nickel, Tyler	21	30	1.4

# **Steals**

##	Player	G	Stl	StI/G
0	Cattoor, Hunter	21	22	1.0
3	Pedulla, Sean	20	17	0.9
2	Collins, MJ	20	17	0.9
31	Beran, Robbie	22	15	0.7
15	Kidd, Lynn	22	14	0.6

# **Blocked Shots**

##	Player	G	Blk	Blk/G
31	Beran, Robbie	22	21	1.0
15	Kidd, Lynn	22	11	0.5
34	Poteat, Mylyjael	22	7	0.3
4	Long, Mekhi	18	6	0.3
23	Nickel, Tyler	21	5	0.2

# **Minutes**

##	Player	G	Min	Min/G
0	Cattoor, Hunter	21	683	32:31
3	Pedulla, Sean	20	622	31:05
15	Kidd, Lynn	22	529	24:02
2	Collins, MJ	20	523	26:09
23	Nickel, Tyler	21	518	24:39

# **TEAM CATEGORY LEADERS**

# **Fouls**

##	Player	G	PF	PF/G
31	Beran, Robbie	22	60	2.7
0	Cattoor, Hunter	21	47	2.2
3	Pedulla, Sean	20	46	2.3
15	Kidd, Lynn	22	43	2.0
34	Poteat, Mylyjael	22	41	1.9

# **Turnovers**

##	Player	G	то	TO/G
3	Pedulla, Sean	20	74	3.7
15	Kidd, Lynn	22	32	1.5
0	Cattoor, Hunter	21	25	1.2
31	Beran, Robbie	22	24	1.1
2	Collins, MJ	20	21	1.1

# **Foul Outs**

##	Player	G	FO
31	Beran, Robbie	22	2
4	Long, Mekhi	18	2
3	Pedulla, Sean	20	1
0	Cattoor, Hunter	21	1
34	Poteat, Mylyjael	22	1

# **TEAM GAME HIGHS**

**Virginia Tech - Game Highs** 

DOINTS   100   Coppin St. (11/06/2023)   98   Wofford (11/19/2023)   91   Georgia Tech (01/27/2024)   87   Clemson (01/10/2024)   88   at NC State (01/20/2024)   89   Wofford (11/19/2023)   89   Wofford (11/19/2024)   89   Wofford (11/19/2023)   89   Wofford (11/106/2023)   89   Wofford (11/106/2023)   89   Wofford (11/106/2023)   89   Wofford (11/19/2023)   80   Wofford (11/19/2023)   80	
91   Georgia Tech (01/27/2024)   87   Clemson (01/10/2024)   at NC State (01/20/2024)     FIELD GOALS MADE	
87	
R84	
Second Street	
32   Georgia Tech (01/27/2024)     32   American (12/21/2023)     32   Coppin St. (11/06/2023)     50   FIELD GOAL ATTEMPTS   62   Coppin St. (11/06/2023)     60   Vs Fla. Atlantic (N) (11/26/2023)     7	
32	
Second	
FIELD GOAL ATTEMPTS         62         Coppin St. (11/06/2023)           60         vs Fla. Atlantic (N) (11/26/2023)           vs Fla. Atlantic (N) (11/26/2023)         vs Fla. Atlantic (N) (11/26/2023)           American (12/21/2023)         Wofford (11/19/2023)           3 PT FG MADE         13         Clemson (01/10/2024)           13         Coppin St. (11/06/2023)           3 PT FG ATTEMPTS         33         Miami (FL) (01/13/2024)           31         Coppin St. (11/06/2023)           3 PT FG PERCENTAGE         .542         (13-24)         Clemson (01/10/2024)           Wofford (11/19/2023)         Wofford (11/19/2023)	
FIELD GOAL PERCENTAGE	
Section   Field Goal Percentage   1.640   1.569   1.369   1.	
3 PT FG MADE	
3 PT FG MADE       13       Clemson (01/10/2024)         13       Coppin St. (11/06/2023)         3 PT FG ATTEMPTS       33       Miami (FL) (01/13/2024)         31       Coppin St. (11/06/2023)         3 PT FG PERCENTAGE       .542       (13-24)       Clemson (01/10/2024)         .500       (10-20)       Wofford (11/19/2023)	
3 PT FG ATTEMPTS     33 Miami (FL) (01/13/2024)       3 PT FG PERCENTAGE     .542 (13-24)     Clemson (01/10/2024)       .500 (10-20)     Wofford (11/19/2023)	
3 PT FG ATTEMPTS 33 Miami (FL) (01/13/2024) Coppin St. (11/06/2023) 3 PT FG PERCENTAGE 5.542 (13-24) Clemson (01/10/2024) (10-20) Wofford (11/19/2023)	
31 Coppin St. (11/06/2023)  3 PT FG PERCENTAGE 542 (13-24) Clemson (01/10/2024) (10-20) Wofford (11/19/2023)	
3 PT FG PERCENTAGE .542 (13-24) Clemson (01/10/2024) .500 (10-20) Wofford (11/19/2023)	
.500 (10-20) Wofford (11/19/2023)	
.500 (10-20) Wofford (11/19/2023)	
FREE THROWS MADE 23 at NC State (01/20/2024)	
,	
23 at Auburn (11/29/2023)	
23 vs Boise St. (N) (11/23/2023)	
23 Coppin St. (11/06/2023)	
FREE THROW ATTEMPTS 31 at Auburn (11/29/2023)	
29 Coppin St. (11/06/2023)	
FREE THROW PERCENTAGE 1.000 (16-16) Boston College (01/23/2024)	
1.000 (4-4) at Virginia (01/17/2024)	
<b>REBOUNDS</b> 44 at Auburn (11/29/2023)	
43 Coppin St. (11/06/2023)	
<b>ASSISTS</b> 29 Coppin St. (11/06/2023)	
23 Georgia Tech (01/27/2024)	
23 American (12/21/2023)	
<b>STEALS</b> 9 Coppin St. (11/06/2023)	
8 Boston College (01/23/2024)	
8 vs South Carolina (N) (11/10/2023)	
<b>BLOCKED SHOTS</b> 5 Clemson (01/10/2024)	
5 American (12/21/2023)	
<b>TURNOVERS</b> 21 at Auburn (11/29/2023)	
20 at NC State (01/20/2024)	
<b>FOULS</b> 25 at Auburn (11/29/2023)	
24 at Florida St. (01/06/2024)	

# **OPPONENT GAME HIGHS**

**Opponent - Game Highs** 

Opponent - Game riigns			
POINTS	86		at Wake Forest (12/30/2023)
	84		vs Fla. Atlantic (N) (11/26/2023)
	82		at Miami (FL) (02/03/2024)
	79		vs South Carolina (N) (11/10/2023)
	78		at NC State (01/20/2024)
FIELD GOALS MADE	33		vs Fla. Atlantic (N) (11/26/2023)
	31		Duke (01/29/2024)
	31		vs South Carolina (N) (11/10/2023)
FIELD GOAL ATTEMPTS	68		at Wake Forest (12/30/2023)
	66		Georgia Tech (01/27/2024)
FIELD GOAL PERCENTAGE	.569	(33-58)	vs Fla. Atlantic (N) (11/26/2023)
	.564	(31-55)	vs South Carolina (N) (11/10/2023)
3 PT FG MADE	13		Wofford (11/19/2023)
	10		vs South Carolina (N) (11/10/2023)
3 PT FG ATTEMPTS	31		Wofford (11/19/2023)
	26		Clemson (01/10/2024)
3 PT FG PERCENTAGE	.533	(8-15)	American (12/21/2023)
	.529	(9-17)	Duke (01/29/2024)
FREE THROWS MADE	27		at Miami (FL) (02/03/2024)
	24		at Auburn (11/29/2023)
FREE THROW ATTEMPTS	36		at Auburn (11/29/2023)
	29		at Miami (FL) (02/03/2024)
	29		at Florida St. (01/06/2024)
FREE THROW PERCENTAGE	.931	(27-29)	
	.905	(19-21)	at Wake Forest (12/30/2023)
REBOUNDS	40		at Auburn (11/29/2023)
	40		vs Fla. Atlantic (N) (11/26/2023)
ASSISTS	19		Duke (01/29/2024)
	18		at Virginia (01/17/2024)
STEALS	14		at NC State (01/20/2024)
	11		at Auburn (11/29/2023)
BLOCKED SHOTS	7		at Auburn (11/29/2023)
	5		Georgia Tech (01/27/2024)
	5		vs Fla. Atlantic (N) (11/26/2023)
TURNOVERS	19		Coppin St. (11/06/2023)
	18		at NC State (01/20/2024)
FOULS	22		at NC State (01/20/2024)
	22		at Auburn (11/29/2023)

# **TEAM GAME LOWS**

**Virginia Tech - Game Lows** 

virginia Tech - Game Lows			
POINTS	50		vs Fla. Atlantic (N) (11/26/2023)
	57		at Virginia (01/17/2024)
	57		at Auburn (11/29/2023)
	60		Campbell (11/15/2023)
	63		at Wake Forest (12/30/2023)
FIELD GOALS MADE	14		at Auburn (11/29/2023)
	20		vs Fla. Atlantic (N) (11/26/2023)
	20		vs Iowa St. (N) (11/24/2023)
FIELD GOAL ATTEMPTS	49		at NC State (01/20/2024)
	49		vs Iowa St. (N) (11/24/2023)
FIELD GOAL PERCENTAGE	.275	(14-51)	at Auburn (11/29/2023)
	.333	(20-60)	vs Fla. Atlantic (N) (11/26/2023)
3 PT FG MADE	2		vs Fla. Atlantic (N) (11/26/2023)
	4		Campbell (11/15/2023)
3 PT FG ATTEMPTS	16		at Wake Forest (12/30/2023)
	17		American (12/21/2023)
	17		vs Fla. Atlantic (N) (11/26/2023)
3 PT FG PERCENTAGE	.118	(2-17)	vs Fla. Atlantic (N) (11/26/2023)
	.211	(4-19)	Campbell (11/15/2023)
FREE THROWS MADE	4		at Virginia (01/17/2024)
	5		Miami (FL) (01/13/2024)
FREE THROW ATTEMPTS	4		at Virginia (01/17/2024)
	6		Miami (FL) (01/13/2024)
FREE THROW PERCENTAGE	.500	(7-14)	at Miami (FL) (02/03/2024)
	.615	(8-13)	vs Fla. Atlantic (N) (11/26/2023)
REBOUNDS	20		Duke (01/29/2024)
	22		Boston College (01/23/2024)
ASSISTS	7		at Auburn (11/29/2023)
	8		vs Fla. Atlantic (N) (11/26/2023)
STEALS	1		at Wake Forest (12/30/2023)
	2		Georgia Tech (01/27/2024)
	2		at Florida St. (01/06/2024)
BLOCKED SHOTS	0		vs Fla. Atlantic (N) (11/26/2023)
	1		at NC State (01/20/2024)
	1		at Virginia (01/17/2024)
	1		Valparaiso (12/09/2023)
	1		vs Iowa St. (N) (11/24/2023)
	1		vs South Carolina (N) (11/10/2023)
TURNOVERS	4		Duke (01/29/2024)
	5		vs South Carolina (N) (11/10/2023)
FOULS	10		Duke (01/29/2024)
	10		Clemson (01/10/2024)
	10		Valparaiso (12/09/2023)
	10		vs Fla. Atlantic (N) (11/26/2023)

# **OPPONENT GAME LOWS**

**Opponent - Game Lows** 

Opponent - Game Lows			
POINTS	44		Campbell (11/15/2023)
	50		Valparaiso (12/09/2023)
	51		Vermont (12/16/2023)
	55		American (12/21/2023)
	55		Coppin St. (11/06/2023)
FIELD GOALS MADE	14		Campbell (11/15/2023)
	19		Coppin St. (11/06/2023)
FIELD GOAL ATTEMPTS	50		vs Iowa St. (N) (11/24/2023)
	51		Campbell (11/15/2023)
	51		Coppin St. (11/06/2023)
FIELD GOAL PERCENTAGE	.275	(14-51)	Campbell (11/15/2023)
	.368	` '	Vermont (12/16/2023)
3 PT FG MADE	2		at Auburn (11/29/2023)
31110 PADE	3		at Florida St. (01/06/2024)
	3		Valparaiso (12/09/2023)
3 PT FG ATTEMPTS	14		at Virginia (01/17/2024)
31110 ATTEM 13	15		at Florida St. (01/06/2024)
	15		American (12/21/2023)
3 PT FG PERCENTAGE	.125	(3-24)	Valparaiso (12/09/2023)
3 FTT O FERCENTAGE	.125	(2-16)	at Auburn (11/29/2023)
FREE THROWS MADE	.125	(2-10)	Boston College (01/23/2024)
FREE THROWS MADE	5		American (12/21/2023)
			Vermont (12/16/2023)
	5		
FREE TUROW ATTEMPTS	5		Valparaiso (12/09/2023)
FREE THROW ATTEMPTS	8		Clemson (01/10/2024)
	8		Valparaiso (12/09/2023)
FREE TUROW REDCENTAGE	8	/F 11\	vs South Carolina (N) (11/10/2023)
FREE THROW PERCENTAGE	.455		American (12/21/2023)
	.556	(5-9)	Boston College (01/23/2024)
DEDOUBLE	.556	(5-9)	Vermont (12/16/2023)
REBOUNDS	22		Valparaiso (12/09/2023)
ACCICTO	22		Coppin St. (11/06/2023)
ASSISTS	5		Coppin St. (11/06/2023)
	7		Vermont (12/16/2023)
STEALS	1		Duke (01/29/2024)
	2		Georgia Tech (01/27/2024)
	2		Vermont (12/16/2023)
	2		vs South Carolina (N) (11/10/2023)
BLOCKED SHOTS	0		American (12/21/2023)
	1		at Florida St. (01/06/2024)
	1		vs Iowa St. (N) (11/24/2023)
TURNOVERS	5		Georgia Tech (01/27/2024)
	7		at Virginia (01/17/2024)
	7		at Wake Forest (12/30/2023)
FOULS	11		at Virginia (01/17/2024)
	12		Miami (FL) (01/13/2024)

# **GAME 1: COPPIN STATE**



Official Basketball Box Score - Final Coppin St. at Virginia Tech 11/06/23 Cassell Colseum, Blacksburg, Va. 2023-24 Men's Basketball

Game Time: 8:01 PM Game Duration: 1:53 Attendance: 8,925

Officials: Mark	Schnur, Isaac	Barnett,	Paul Tuomey

·	- 04 55		D-																in ocimia, istata		
opp	in St 55		He	FG	3P	FT	Re	ebou	nds	Fo	uls	ТР	AS	то	ет	Blo	cks	+/-	Shootii	ng By Pe	eriod
NO.	Name		Min	M-A	M-A	M-A	OR	DR	TOT	PF	FD	11-	AS	10	31	BS	BA	+/-	1st FG%	7-27	25.9%
4	Khali Horton	F	21:45	0-2	0-1	0-1	0	2	2	2	1	0	1	3	0	0	0	-19	3PT%	2-9	22.2%
35	Justin Winston	F	18:55	2-9	2-5	6-6	0	2	2	3	4	12	1	2	0	1	1	-19	FT%	3-6	50%
2	Zahree Harrison	G	25:15	1-4	0-2	0-0	0	2	2	3	1	2	1	3	1	0	0	-30	2 <sup>nd</sup> FG%	12-24	50.0%
13	Preist Ryan	G	23:11	5-12	1-2	1-1	0	2	2	0	1	12	0	0	0	0	2	-24	3PT%	3-8	37.5%
23	Camaren Sparrow	G	25:32	2-3	1-1	2-2	0	0	0	1	2	7	1	0	1	0	0	-20	FT%	9-12	75%
0	Malik Battle		16:46	1-4	1-3	0-2	0	1	1	3	2	3	1	2	0	0	1	-26	GM FG%	19-51	37.3%
5	Greg Spurlock		07:01	0-0	0-0	0-0	0	1	1	3	1	0	0	2	0	1	0	-10	3PT%	5-17	29.4%
20	Toto Fagbenle		21:20	4-6	0-0	2-2	1	4	5	2	1	10	0	2	3	1	0	-31	FT%	12-18	66.7%
10	Ryan Archey		19:13	4-10	0-2	0-2	1	0	1	3	1	8	0	0	0	0	0	-26	Dead	Ball Rebo	ounds: 4,
33	Luka Tekavcic		10:05	0-0	0-0	1-2	0	1	1	1	2	1	0	2	1	0	0	-8			
1	Daiquan Copeland		05:14	0-1	0-1	0-0	0	1	1	0	0	0	0	1	0	0	0	-9			
24	Ronnie Williams		01:17	0-0	0-0	0-0	0	0	0	0	0	0	0	0	0	0	0	-3			
11	Donald Ferguson		04:26	0-0	0-0	0-0	0	0	0	0	0	0	0	0	0	1	0	0			
Tea	n						2	2	4			0		2							
Tota	ls			19-51	5-17	12-18	4	18	22	21	16	55	5	19	6	4	4	-45			

		-NONE

/irgi	nia Tech - 100		Re	cord: 1	-0																
				FG	3P	FT	Re	bou	nds	Fo	uls	TP	AS	то	ст	Blo	cks	+/-	Shooti	ng By Pe	riod
NO.	Name		Min	M-A	M-A	M-A	OR	DR	тот	PF	FD	11-	AS	10	31	BS	BA	+/-	1 <sup>st</sup> FG%	13-30	43.3%
31	Robbie Beran	F	14:47	1-4	0-2	0-0	1	1	2	4	0	2	0	3	0	1	0	8	3PT%	4-13	30.8%
15	Lynn Kidd	С	22:53	6-6	0-0	2-5	3	8	11	1	4	14	0	3	0	1	0	25	FT%	15-19	78.9%
0	Hunter Cattoor	G	26:17	3-5	3-5	4-4	0	2	2	2	2	13	4	1	1	1	0	25	2 <sup>nd</sup> FG%	19-32	59.4%
2	MJ Collins	G	21:31	1-8	0-3	4-4	1	1	2	2	3	6	2	0	1	0	1	16	3PT%	9-18	50.0%
3	Sean Pedulla	G	26:16	5-11	3-7	2-2	1	3	4	2	4	15	10	2	2	0	0	24	FT%	8-10	80%
4	Mekhi Long		22:06	2-4	0-1	2-4	1	3	4	3	2	6	3	0	2	0	1	32	GM FG%	32-62	51.6%
23	Tyler Nickel		20:06	4-9	2-6	2-2	3	4	7	1	1	12	1	0	0	1	0	28	3PT%	13-31	41.9%
34	Mylyjael Poteat		15:25	4-5	0-0	1-2	1	2	3	1	1	9	1	0	0	0	1	21	FT%	23-29	79.3%
13	Jaydon Young		13:39	2-4	2-3	2-2	0	2	2	0	1	8	5	1	2	0	1	19	Dead	Ball Rebo	unds: 4,
10	Brandon Rechsteiner		11:24	3-4	2-3	4-4	1	1	2	0	3	12	3	0	1	0	0	18			
11	John Camden		05:36	1-2	1-1	0-0	0	2	2	0	0	3	0	1	0	0	0	9			
Tear	n						2	0	2			0		0							
Tota	nls			32-62	13-31	23-29	14	29	43	16	21	100	29	11	9	4	4	45			
													τ.	-4		Eaul	N I/	ONE			

	FT%	23-29	79.3%
	3PT%	13-31	41.9%
	GM FG%	32-62	51.6%
	FT%	8-10	80%
	3PT%	9-18	50.0%
	2 <sup>nd</sup> FG%	19-32	59.4%
Ш	F1%	15-19	78.9%

	Eagles	Hokies	Points f
Biggest lead	1 (1 <sup>st</sup> 17:03)	47 (2 <sup>nd</sup> 1:21)	Turnove
Best Scoring Run	5(2 <sup>nd</sup> 6:26)	14(1 <sup>st</sup> 7:41)	Paint
Lead Changes		2	Second
Times Tied		0	Fast Bro
Time with Lead	00:27	38:43	Bench

Points from	Eagles	Hokies	Period by	Per	iod S	coring
Turnovers	4	30				TOT
Paint	18	36		19		55
Second Chance	2	8	Eagles	19	36	55
Fast Breaks	2	10	Hokies	ΔE	cc	100
Bench	22	50	nokies	40	23	100

# **GAME 2: SOUTH CAROLINA**



Official Basketball Box Score - Final
Virginia Tech at South Carolina
11/10/23 Spectrum Center, Charlotte, N.C.
2023-24 Men's Basketbell

Officials: Tony Greene, Ted Valentine, KB Burdett

/irgi	nia Tech - 77		Re	cord: 1-	1																
				FG	3P	FT	Re	bou	nds	Fo	uls	TP	AS	Τ0	СТ	Blo	cks	+/-	Shooti	ing By Pe	riod
NO.	Name		Min	M-A	M-A	M-A	OR	DR	тот	PF	FD	IP	AS	10	31	BS	BA	+/-	1st FG%	11-30	36.7%
31	Robbie Beran	F	17:11	3-5	1-3	0-0	1	0	1	0	0	7	1	0	0	1	0	3	3PT%	2-14	14.3%
15	Lynn Kidd	С	26:28	5-7	0-0	2-2	1	5	6	2	2	12	2	2	2	0	0	4	FT%	7-8	87.5%
0	Hunter Cattoor	G	40:00	4-12	3-10	2-2	0	4	4	3	4	13	0	0	0	0	0	-2	2 <sup>nd</sup> FG%	15-22	68.2%
2	MJ Collins	G	17:51	1-3	0-0	0-0	0	0	0	1	0	2	2	0	2	0	1	2	3PT%	5-8	62.59
3	Sean Pedulla	G	38:29	7-13	3-6	9-11	1	8	9	1	5	26	5	2	1	0	1	-2	FT%	11-14	78.69
23	Tyler Nickel		22:09	0-3	0-2	2-2	0	0	0	0	1	2	1	0	0	0	0	-4	GM FG%	26-52	50.09
34	Mylyjael Poteat		13:30	3-3	0-0	3-4	1	0	1	2	3	9	0	1	1	0	0	-6	3PT%	7-22	31.89
4	Mekhi Long		22:51	3-5	0-0	0-1	1	0	1	3	1	6	2	0	2	0	0	-5	FT%	18-22	81.89
10	Brandon Rechsteiner		01:31	0-1	0-1	0-0	0	0	0	0	0	0	0	0	0	0	0	0	Dead	Ball Rebo	unds: 2,
Tear	n			-			1	0	1			0		0							
Tota	ıls			26-52	7-22	18-22	6	17	23	12	16	77	13	5	8	1	2	-2			
					•								Te	chn	ical	Foul	s::N	ONE			

1st FG%	11-30	36.7%
3PT%	2-14	14.3%
FT%	7-8	87.5%
2 <sup>nd</sup> FG%	15-22	68.2%
3PT%	5-8	62.5%
FT%	11-14	78.6%
GM FG%	26-52	50.0%
3PT%	7-22	31.8%
FT%	18-22	81.8%
Dead	Ball Rebo	ounds: 2, 0

South	Carolina - 79		Re	cord: 2-0	)													
				FG	3P	FT	Re	bou	nds	Fo	uls	TP	•	то	ОТ.	Blo	cks	+/-
NO.	Name		Min	M-A	M-A	M-A	OR	DR	TOT	PF	FD	IP	AS	10	31	BS	ВА	+/-
2	B.J. Mack	F	25:46	9-16	1-4	0-1	1	5	6	3	3	19	1	1	0	0	0	-3
4	Stephen Clark	F	12:10	1-3	0-0	0-0	1	1	2	1	0	2	1	0	0	0	1	-5
10	Myles Stute	F	34:36	7-11	5-6	2-2	3	2	5	3	2	21	0	1	0	0	0	5
5	Meechie Johnson	G	28:40	4-8	1-4	2-2	0	4	4	1	1	11	5	4	0	0	0	-7
55	Ta'lon Cooper	G	31:16	5-8	2-4	0-0	0	2	2	2	1	12	7	0	0	0	0	0
1	Jacobi Wright		22:13	4-7	1-2	3-3	0	1	1	2	2	12	0	2	1	0	0	8
12	Zachary Davis		17:31	0-1	0-1	0-0	0	0	0	1	1	0	0	0	1	1	0	4
15	Morris Ugusuk		12:24	0-0	0-0	0-0	0	1	1	1	0	0	2	1	0	1	0	3
31	Benjamin Bosmans- Verdonk		15:24	1-1	0-0	0-0	3	4	7	2	2	2	0	1	0	0	0	5
Tear	n						0	2	2			0		0				
Tota	ls			31-55	10-21	7-8	8	22	30	16	12	79	16	10	2	2	1	2
													To	echn	ical	Foul	s::N	ONE

	Shooti	ng By Pe	riod
1 <sup>st</sup>	FG%	15-26	57.7%
	3PT%	6-11	54.5%
	FT%	2-2	100%
2 <sup>nd</sup>	FG%	16-29	55.2%
	3PT%	4-10	40.0%
	FT%	5-6	83.3%
GM	FG%	31-55	56.4%
	3PT%	10-21	47.6%
	FT%	7-8	87.5%

	VT	USC	
Biggest lead	5 (1 <sup>st</sup> 16:13)	10 (1 <sup>st</sup> 5:24)	Points from Turnovers
Best Scoring Run	5(1st 16:13)	12(1st 8:20)	Paint
Lead Changes		3	Second Chan
Times Tied	- 6	3	Fast Breaks
Time with Lead	06:16	30:33	Bench

Г	USC	Period	by Pe	eriod S	coring
ı	7			2nd	TOT
3	36	VT	31	46	7
	12	VI	31	46	77
	0	USC	20	41	79
7	14	030	30	41	19

# **GAME 3: CAMPBELL**



Official Basketball Box Score - Final Campbell at Virginia Tech /15/23 Cassell Coliseum, Blackst 2023-24 Men's Basketball

	700II 111			00.0																	
				FG	3P	FT Rebounds Fo		Fo	uls	ΤP	**	то	ОТ.	Blocks		Blocks			Shooti	ng By Pe	riod
NO.	Name		Min	M-A	M-A	M-A	OR	DR	TOT	PF	FD	IP	AS	10	31	BS	BA	+/-	1st FG%	4-21	19.0%
22	Laurynas Vaistaras	F	16:07	0-6	0-3	3-4	1	4	5	3	2	3	1	1	0	0	1	-13	3PT%	1-8	12.5%
0	Gediminas Mokseckas	G	25:38	2-5	1-3	0-0	1	1	2	1	0	5	2	2	0	0	0	-20	FT%	7-8	87.5%
1	Tasos Cook	G	13:41	1-2	1-1	0-0	0	1	1	0	0	3	0	2	0	0	1	-12	2 <sup>nd</sup> FG%	10-30	33.3%
10	Mason Grant	G	18:54	0-4	0-0	0-0	1	2	3	3	0	0	0	1	0	2	0	-17	3PT%	4-11	36.4%
30	Anthony Dell'Orso	G	38:33	2-13	1-3	1-3	2	6	8	0	3	6	4	5	0	0	1	-14	FT%	4-8	50%
2	Colby Duggan		16:11	1-2	1-2	0-0	0	1	1	2	0	3	1	0	0	0	0	1	GM FG%	14-51	27.5%
13	Jasin Sinani		26:30	2-5	1-3	0-0	2	3	5	1	0	5	0	0	0	1	0	-6	3PT%	5-19	26.3%
35	Alex Kotov		23:53	2-6	0-1	5-6	1	3	4	1	3	9	2	2	3	0	0	-3	FT%	11-16	68.8%
5	Elijah Walsh		20:33	4-8	0-3	2-3	3	3	6	2	3	10	0	1	1	0	0	4	Dead	Ball Rebo	unds: 3, I
Tear	n						3	0	3			0		2							
Tota	ıls			14-51	5-19	11-16	14	24	38	13	11	44	10	16	4	3	3	-16			

0	18:54	0-4	0-0	0-0	1	2	3	3	0	0	0	1	0	2	0	-17	3PT%	4-11	36.49
0 0	38:33	2-13	1-3	1-3	2	6	8	0	3	6	4	5	0	0	1	-14	FT%	4-8	509
	16:11	1-2	1-2	0-0	0	1	1	2	0	3	1	0	0	0	0	1	GM FG%	14-51	27.59
	26:30	2-5	1-3	0-0	2	3	5	1	0	5	0	0	0	1	0	-6	3PT%	5-19	26.39
	23:53	2-6	0-1	5-6	1	3	4	1	3	9	2	2	3	0	0	-3	FT%	11-16	68.89
	20:33	4-8	0-3	2-3	3	3	6	2	3	10	0	1	1	0	0	4	Dead	Ball Rebo	unds: 3
					3	0	3			0		2							
		14-51	5-19	11-16	14	24	38	13	11	44	10	16	4	3	3	-16			
											Te	echn	ical	Fou	ls::N	ONE			
	-																		

Virgii	nia Tech - 60		Re	cord: 2-	1													
				FG	3P	FT	Re	bou	ınds	Fo	uls	ΤP	40	то	ст	Blo	cks	+/-
NO.	Name		Min	M-A	M-A	M-A	OR	DR	TOT	PF	FD	11-	AS	10	31	BS	BA	+/-
31	Robbie Beran	F	27:49	2-5	0-2	2-2	0	3	3	1	1	6	1	0	2	2	1	15
15	Lynn Kidd	С	24:48	9-12	0-0	6-7	5	10	15	2	4	24	1	2	0	0	0	11
0	Hunter Cattoor	G	35:01	4-11	4-9	0-0	0	4	4	0	2	12	0	0	0	0	0	15
2	MJ Collins	G	32:44	2-10	0-3	0-0	0	3	3	0	0	4	4	1	2	1	0	17
3	Sean Pedulla	G	25:50	2-9	0-3	1-2	0	2	2	4	3	5	5	1	2	0	1	17
4	Mekhi Long		13:05	0-2	0-0	1-2	1	1	2	2	2	1	0	1	0	0	0	1
34	Mylyjael Poteat		14:18	3-4	0-0	2-2	2	1	3	1	1	8	0	1	0	0	1	5
13	Jaydon Young		12:15	0-4	0-2	0-0	0	0	0	0	0	0	1	0	0	0	0	0
10	Brandon Rechsteiner		14:10	0-1	0-0	0-0	0	0	0	1	0	0	2	0	0	0	0	-1
Tear	n						1	1	2			0		1				
Tota	le			22-58	4-19	12-15	q	25	34	11	13	60	14	7	6	3	3	16

;	.,		Shooti	ng By Pe	eriod
	+/-	1 <sup>st</sup>	FG%	10-28	35.7%
	15		3PT%	1-11	9.1%
	11		FT%	5-6	83.3%
	15	2 <sup>nd</sup>	FG%	12-30	40.0%
	17		3PT%	3-8	37.5%
	17		FT%	7-9	77.8%
	1	GM	FG%	22-58	37.9%
	5		3PT%	4-19	21.1%
	0	П	FT%	12-15	80.0%
	-1		Dead	Ball Rebo	unds: 6, 0

0	0	0	-1	Dead Ball Rebounds

CU	Hokies	Dainta frans	011					
et	nd		CU	nokies	Period by	y Per	iod S	coring
,	,	Turnovers	9	12		1st	2nd	TOT
7(2 <sup>nd</sup> 13:10)	10(1 <sup>st</sup> 13:45)	Paint	18	30				
	0	Second Chance	14	-11	CU	16	28	44
	1	Fast Breaks	4	6	Hakiaa	26	24	60
00:00	37:52	Bench	27	9	nokies	26	- 54	60
	0 (1 <sup>st</sup> 20:00) 7(2 <sup>nd</sup> 13:10)	0 (1 <sup>st</sup> 20:00) 19 (2 <sup>nd</sup> 15:05) 7(2 <sup>nd</sup> 13:10) 10(1 <sup>st</sup> 13:45) 0	0 (1 <sup>st</sup> 20:00) 19 (2 <sup>nd</sup> 15:05) Turnovers 7(2 <sup>nd</sup> 13:10) 10(1 <sup>st</sup> 13:45) Paint 0 Paint Second Chance 1 Fast Breaks	0 (1 <sup>st</sup> 20:00) 19 (2 <sup>nd</sup> 15:05) Turnovers 9 Paint 18 Second Chance 14 Fast Breaks 4	O (1st 20:00)   19 (2nd 15:05)   Turnovers   9   12     7(2nd 13:10)   10(1st 13:45)   Paint   18   30     0   1   1   Fast Breaks   4   6	0 (1 <sup>st</sup> 20:00) 19 (2 <sup>nd</sup> 15:05) Points from CU Hokkes) Prize of 15:05 Points from CU Hokkes Prize of 15:05 Points from CU	0 (1 <sup>81</sup> 20:00) 19 (2 <sup>nd</sup> 15:05) Points from CU Hokies   Period by Per   7(2 <sup>nd</sup> 13:10) 10(1 <sup>81</sup> 13:45)   Paint 18   30   CU   16   Second Chance 14   11   1   Fast Breaks 4   6   Hokies 26	O (1 <sup>st</sup> 20:00)   19 (2 <sup>rd</sup> 15:05)   Points from   CU   Hokies   Points from   CU   Foints from   CU   Foint

# **GAME 4: WOFFORD**



Official Basketball Box Score - Final Wofford at Virginia Tech 11/19/23 Cassel Colseum, Blacksburg, Vi 2023-24 Men's Basketball

Officials: Raymie Styons, Justin Porterfield, Chase Shav

offe	ord - 76	Re	cord: 2	-2																	
			FG	3P	FT	Re	bou	nds	Fo	uls	70	AS	τ0	СТ	Blo	cks			Shootii	ng By Pe	riod
10.	Name	Min	M-A	M-A	M-A	OR	DR	TOT	PF	FD	IP	AS	10	31	BS	BA	+/-	1 <sup>st</sup>	FG%	13-26	50.0%
14	Kyler Filewich C	22:48	2-5	0-0	4-7	6	4	10	2	5	8	1	3	0	0	0	-15		3PT%	6-14	42.9%
0	Jackson Sivills G	28:34	5-11	3-8	0-0	0	2	2	3	1	13	3	2	0	2	1	-22		FT%	1-1	100%
2	Dillon Bailey G	23:43	4-7	2-4	2-2	0	1	1	2	4	12	0	2	0	0	1	-15	2 <sup>nc</sup>	FG%	13-35	37.1%
5	Chase Martin G	18:27	0-3	0-1	0-0	0	3	3	2	1	0	1	2	0	0	0	-16		3PT%	7-17	41.2%
10	Corey Tripp G	27:44	5-12	3-8	1-2	1	4	5	3	3	14	2	3	0	0	0	-20		FT%	10-15	66.7%
11	Quentin Meza	21:21	2-5	2-4	2-2	0	0	0	0	3	8	1	1	0	0	0	-8	GN	IFG%	26-61	42.6%
32	Jeremy Lorenz	23:55	2-5	0-1	2-3	1	2	3	2	3	6	1	2	1	2	1	-10		3PT%	13-31	41.9%
1	Chase Cormier	18:18	4-7	3-4	0-0	0	1	1	1	0	11	2	0	2	0	0	-4		FT%	11-16	68.8%
24	Belal El Shakery	15:10	2-6	0-1	0-0	1	0	1	5	0	4	2	0	0	0	1	0	_	Dead	Ball Rebo	unds: 2, 0
ea	m	•	•	•	•	1	1	2			0		0		•						
ota	nls		26-61	13-31	11-16	10	18	28	20	20	76	13	15	3	4	4	-22				
												T	ochn	leai	Fou	le…N	ONE				

				FG	3P	FT	Re	bou	nds	Fo	uls	TD	AS	то	ст	Blo	cks	+/-
NO.	Name		Min	M-A	M-A	M-A	OR	DR	TOT	PF	FD	IP	AS	10	31	BS	BA	+/-
31	Robbie Beran	F	23:25	1-3	0-1	1-2	0	4	4	4	1	3	1	3	1	3	0	19
15	Lynn Kidd	С	20:55	6-8	0-0	8-8	2	5	7	1	5	20	3	0	0	1	0	16
0	Hunter Cattoor	G	28:48	5-8	4-7	3-3	0	2	2	2	3	17	3	2	1	0	0	25
2	MJ Collins	G	26:23	2-5	0-0	2-2	0	3	3	1	3	6	3	0	0	0	1	13
3	Sean Pedulla	G	23:01	9-16	0-0	1-2	1	4	5	2	2	19	2	1	0	0	3	16
4	Mekhi Long		18:08	2-5	0-2	2-2	0	3	3	5	1	6	1	2	1	0	0	8
34	Mylyjael Poteat		14:19	2-3	0-0	0-0	3	2	5	2	1	4	2	2	1	0	0	9
23	Tyler Nickel		22:19	3-3	3-3	5-7	1	0	1	2	4	14	2	0	2	0	0	4
10	Brandon Rechsteiner		15:32	2-4	2-4	0-0	0	1	1	0	0	6	2	0	0	0	0	14
13	Jaydon Young		03:57	0-1	0-1	0-0	0	1	1	1	0	0	1	0	0	0	0	-6
11	John Camden		03:13	1-2	1-2	0-0	0	1	1	0	0	3	0	0	0	0	0	-8
Tear	n						2	1	3			0		1				
Tota	1-			20 50	10.00	00.00	^	07	00	20	00	20	00	4.4	^	4	- 4	00

П		Shooti	ng By Pe	eriod
Ш	1 <sup>st</sup>	FG%	14-31	45.2%
Н		зрт%	6-11	54.5%
П		FT%	9-9	100%
Н	2 <sup>nd</sup>	FG%	19-27	70.4%
Ш		3PT%	4-9	44.4%
П		FT%	13-17	76.5%
Н	GM	FG%	33-58	56.9%
Н		зрт%	10-20	50.0%
Ш		FT%	22-26	84.6%
Ι.		Dead	Ball Rebo	unds: 2, 1

Totals			33-58	10-20	22-26	9	27	36	20	20	98	20	11	6	4 4	22	l
												Te	chn	ical F	ouls::N	IONE	
	WOF	Hokie	es	Points	from	ı	WOF	Hok	eeir	ь.			D		coring	1	
Biggest lead	0 (1 <sup>st</sup> 20:00)	31 (2 <sup>nd</sup> 3		Turnov		+	7	2		P	erio			2nd	TOT		
Best Scoring Run	9(2 <sup>nd</sup> 0:29)	12(2 <sup>nd</sup> 3	3:37)	Paint		+	24	4	4	H		$^{-}$		_			
Lead Changes	,	0		Second	d Chanc	e	14	- 18	8		WO	F	33	43	76		
Times Tied		0		Fast B	reaks	T	1	- 15	9	Τ.	łokie		43	55	98		
Time with Lead	00:00	39:0	n .	Rench		Т	29	3	3		IOKI	98	43	22	96		

# **GAME 5: BOISE STATE**



Official Basketball Box Score - Final Boise St. at Virginia Tech 3 State Farm Field House, Lake Buena V 2023-24 Men's Basketball

Game Time: 8:00 PM Game Duration: 2:00 Attendance: 2,458

Boise	St 75		Re	cord: 2-	2																
				FG	3P	FT	Re	eboι	ınds	Fo	uls	тп	40	то	ет	Blo	ocks	+/-	Shoo	ting By Pe	eriod
NO.	Name		Min	M-A	M-A	M-A	OR	DR	TOT	PF	FD	11-	AS	10	31	BS	BA	+/-	1st FG%	17-35	48.6%
2	Tyson Degenhart	F	36:26	5-7	0-1	8-9	3	5	8	2	10	18	2	0	0	2	0	-1	3PT%	5-12	41.7%
31	Cam Martin	F	27:13	2-6	0-1	4-4	1	3	4	2	4	8	1	3	1	0	1	-7	FT%	2-4	50%
11	Chibuzo Agbo	G	36:07	6-12	3-8	0-0	1	8	9	4	1	15	1	2	0	0	0	-2	2 <sup>nd</sup> FG%	10-22	45.5%
12	Max Rice	G	33:39	5-12	2-7	0-0	0	5	5	3	1	12	2	6	0	0	0	-3	3PT%	3-9	33.3%
15	Jace Whiting	G	19:16	2-4	0-0	0-0	0	1	1	1	0	4	0	1	2	0	1	-1	FT%	11-12	91.7%
0	Roddie Anderson III		13:08	1-5	1-2	0-0	0	1	1	3	0	3	2	1	0	0	1	-5	GM FG%	27-57	47.4%
1	O'Mar Stanley		25:34	5-9	2-2	1-3	1	2	3	2	3	13	2	1	0	0	1	-8	3PT%	8-21	38.1%
5	RJ Keene		06:08	1-2	0-0	0-0	1	1	2	2	0	2	0	0	0	1	0	-5	FT%	13-16	81.3%
3	Kobe Young		01:32	0-0	0-0	0-0	0	0	0	1	0	0	0	0	0	0	0	-1	Dea	d Ball Rebo	ounds: 1, 0
13	Andrew Meadow		00:57	0-0	0-0	0-0	0	1	1	0	0	0	0	0	0	0	0	-2			
Tear	n						1	0	1			0		2							
Tota	ls			27-57	8-21	13-16	8	27	35	21	19	75	10	16	3	3	4	-7			
																	-				

,,,	2	2	)	)	-	•	L
T1				o	sh 181	4.40	

Virgi	nia Tech - 82		Re	cord: 4-	1													
				FG	3P	FT	Re	bou	ınds	Fo	uls	ΤP	40	то	ет	Blo	cks	+/-
NO.	Name		Min	M-A	M-A	M-A	OR	DR	TOT	PF	FD	11-	АЗ	10	31	BS	BA	+/-
31	Robbie Beran	F	28:22	1-3	0-0	2-2	0	3	3	4	1	4	1	1	1	2	1	-5
15	Lynn Kidd	С	28:52	6-8	0-0	7-7	1	5	6	2	6	19	1	1	1	0	0	11
0	Hunter Cattoor	G	36:51	5-11	5-10	4-5	0	1	1	3	4	19	1	1	1	0	0	13
2	MJ Collins	G	08:19	0-3	0-1	0-0	0	0	0	3	0	0	0	0	0	0	0	-4
3	Sean Pedulla	G	36:08	5-16	1-3	7-8	0	6	6	1	6	18	7	3	2	0	2	8
4	Mekhi Long		11:55	2-2	0-0	0-0	1	4	5	3	0	4	1	1	0	0	0	12
23	Tyler Nickel		31:41	5-10	1-4	3-5	1	3	4	0	3	14	2	1	1	1	0	11
34	Mylyjael Poteat		10:51	2-2	0-0	0-0	1	0	1	3	0	4	1	0	0	1	0	-4
10	Brandon Rechsteiner		03:52	0-0	0-0	0-0	0	1	1	0	0	0	0	0	0	0	0	-1
13	Jaydon Young		03:09	0-0	0-0	0-0	0	0	0	0	0	0	0	0	0	0	0	-6
Tear	n						0	1	1			0		1				
Tota	ls			26-55	7-18	23-27	4	24	28	19	20	82	14	9	6	4	3	7

4	9	6	4	3	7	l
_			_		21.5	

							Te	chnica	Fouls	::1
	BSU	VAT	Points from	RSII	VAT	n · ·				1
Biggest lead	12 (1st 16:29)	9 (2 <sup>nd</sup> 0:19)	Turnovers	11	27	Period	1st	2nd	TOT	1
Best Scoring Run	9(1 <sup>st</sup> 16:29)	14(1 <sup>st</sup> 2:26)		36	32		ist	zna	101	ł
Lead Changes	3	11(1 2:20)	Second Chance		2	BSU	41	34	75	
Times Tied	4		Fast Breaks	12	19	VAT				
Time with Lead	21:12	16:55	Bench	18	22	VAI	44	38	82	

# **GAME 6: IOWA STATE**



Official Basketball Box Score - Final lowa St. at Virginia Tech 3 State Farm Field House, Lake Buena Vista, Fla. 2023-24 Men's Basketball

Game Time: 5:30 PM Game Duration: 2:01

owa:	St 62		Re	cord: 5-	1																
				FG	3P	FT	Re	bou	nds	Fo	uls	ΤP	40	то	ст	Blo	cks	+/-	Shootii	ng By Pe	eriod
NO.	Name		Min	M-A	M-A	M-A	OR	DR	TOT	PF	FD	11-	AS	10	31	BS	BA	+/-	1st FG%	11-27	40.7
0	Tre King	F	24:32	3-6	0-1	4-4	1	6	7	4	3	10	1	2	1	0	1	-9	3PT%	2-9	22.2
12	Robert Jones	F	23:14	2-3	0-0	1-2	3	4	7	1	1	5	0	1	0	1	0	1	FT%	6-9	66.7
22	Milan Momcilovic	F	35:19	7-10	3-5	4-5	1	1	2	4	4	21	0	2	2	0	0	-4	2 <sup>nd</sup> FG%	10-23	43.5
3	Tamin Lipsey	G	35:37	6-13	1-3	5-8	3	2	5	2	6	18	4	5	3	0	0	-12	3PT%	3-12	25.0
10	Keshon Gilbert	G	30:21	1-6	0-4	1-6	0	3	3	4	3	3	4	2	2	0	0	-4	FT%	9-17	52.9
5	Curtis Jones		25:49	1-8	1-7	0-0	0	2	2	2	0	3	2	0	1	0	0	-11	GM FG%	21-50	42.0
33	Omaha Biliew		04:22	0-0	0-0	0-0	0	1	1	0	0	0	0	1	0	0	0	-4	3PT%	5-21	23.8
4	Demarion Watson		07:29	0-0	0-0	0-0	0	1	1	1	0	0	0	0	0	0	0	-5	FT%	15-26	57.7
1	Jackson Paveletzke		13:18	1-4	0-1	0-1	0	1	1	1	1	2	1	0	0	0	0	3	Dead	Ball Rebo	unds: 4
Tear	n						1	0	-1			0		0							
Tota	ls			21-50	5-21	15-26	9	21	30	19	18	62	12	13	9	1	1	-9			
							_			_			Т	echr	ical	Fou	le::N	ONE			

/irgir	nia Tech - 71		Re	cord: 5-	1													
				FG	3P	FT	Re	bou	nds	Fo	uls	TP	AS	то	ęт	Blo	cks	+/-
NO.	Name		Min	M-A	M-A	M-A	OR	DR	TOT	PF	FD		73		٥.	BS	BA	Ψ/
31	Robbie Beran	F	15:54	1-4	0-2	2-2	1	1	2	4	2	4	0	0	0	0	0	0
15	Lynn Kidd	C	28:32	5-6	0-0	3-3	1	3	4	2	4	13	2	3	1	0	0	3
0	Hunter Cattoor	G	25:42	4-9	3-7	7-8	0	3	3	5	3	18	1	1	1	0	0	5
2	MJ Collins	G	27:46	1-8	0-3	2-2	1	4	5	1	1	4	3	2	4	0	0	9
3	Sean Pedulla	G	32:56	5-9	5-7	2-2	0	4	4	2	5	17	6	5	1	0	1	14
4	Mekhi Long		23:59	1-4	0-2	2-2	1	7	8	2	1	4	1	2	0	0	0	9
34	Mylyjael Poteat		10:57	0-1	0-0	1-2	2	0	2	0	1	1	1	0	0	1	0	6
23	Tyler Nickel		27:10	3-7	3-6	1-2	2	1	3	1	2	10	1	2	0	0	0	4
10	Brandon Rechsteiner		07:04	0-1	0-1	0-0	0	0	0	1	0	0	1	0	0	0	0	-5
Tear	n						0	4	4			0		0				
Tota	ls			20-49	11-28	20-23	8	27	35	18	19	71	16	15	7	1	1	9

Shooti	ng By Pe	riod
1 <sup>st</sup> FG%	13-28	46.4%
3PT%	8-18	44.4%
FT%	6-7	85.7%
2 <sup>nd</sup> FG%	7-21	33.3%
3PT%	3-10	30.0%
FT%	14-16	87.5%
GM FG%	20-49	40.8%
3PT%	11-28	39.3%
FT%	20-23	87.0%
Dead	Ball Rebo	unds: 3, 0

Technical Fouls::NONE

	ISU	VAT							
			Points from	ISU	VAT	Period	by P	eriod S	Scoring
Biggest lead	3 (1 <sup>st</sup> 18:05)	12 (1st 0:10)	Turnovers	12	7		1st	2nd	TOT
Best Scoring Run	9(2 <sup>nd</sup> 8:44)	9(1st 2:27)	Paint	26	16				
Lead Changes	8	3	Second Chance	8	10	ISU	30	32	62
Times Tied		7	Fast Breaks	8	5	VAT	40	31	71
Time with Lead	05:19	29:08	Bench	5	15	VAI	40	31	71

# **GAME 7: FLORIDA ATLANTIC**



Official Basketball Box Score - Final Fla. Atlantic at Virginia Tech

Shooting By P

st FG% 10-28
3PT% 0-8
FT% 4-5
and FG% 10-32
3PT% 2-9
FT% 4-8
iM FG% 20-60
3PT% 2-17
FT% 8-13

35.7% 0.0% 80% 31.3% 22.2% 50% 33.3% 11.8% 61.5%

				FG	3P	FT	Re	bou	nds	Fo	uls					Blo	cks		Shootii	ng By Pe	riod
NO.	Name		Min	M-A	M-A	M-A	OR	DR	тот	PF	FD	TP	AS	то	ST	BS	ВА	+/-	1 <sup>st</sup> FG%	13-27	48.1%
50	Vladislav Goldin	F	21:52	7-7	0-0	0-0	1	3	4	3	0	14	0	1	0	3	0	19	3PT%	3-10	30.09
1	Johnell Davis	G	20:41	5-8	2-3	0-0	0	7	7	3	0	12	1	5	2	1	0	21	FT%	3-4	759
12	Jalen Gaffney	G	34:11	4-7	1-2	0-0	2	4	6	0	1	9	6	0	1	0	0	37	2 <sup>nd</sup> FG%	20-31	64.59
15	Alijah Martin	G	28:17	5-9	3-4	4-4	1	7	8	0	4	17	4	2	1	0	0	30	3PT%	6-12	50.09
23	Brandon Weatherspoon	G	29:18	2-8	2-8	0-0	0	2	2	1	0	6	0	2	1	0	0	28	FT%	6-7	85.79
4	Bryan Greenlee		23:43	4-6	1-2	1-1	0	5	5	3	1	10	4	2	3	0	0	16	GM FG%	33-58	56.99
0	Brenen Lorient		13:16	1-6	0-2	0-0	0	1	1	2	0	2	0	2	1	0	0	1	3PT%	9-22	40.99
3	Giancarlo Rosado		12:36	2-3	0-0	1-2	1	1	2	1	1	5	1	0	0	1	0	12	FT%	9-11	81.89
25	Tre Carroll		07:38	2-3	0-1	3-3	0	1	1	0	2	7	0	1	0	0	0	7	Dead	Ball Rebo	unds: 1,
5	Isaiah Gaines		04:29	1-1	0-0	0-1	0	2	2	2	1	2	0	0	1	0	0	0			
30	Leo Beath		02:36	0-0	0-0	0-0	0	1	1	0	0	0	0	0	0	0	0	0			
13	Jack Johnson		01:23	0-0	0-0	0-0	0	0	0	0	0	0	0	0	0	0	0	-1			
Tear	n						1	0	1			0		0							
Γota	ls			33-58	9-22	9-11	6	34	40	15	10	84	16	15	10	5	0	34			

				FG	3P	FT	Re	bou	ınds	Fo	uls	TP		то	~=	Blo	ocks	Ε,
NO.	Name		Min	M-A	M-A	M-A	OR	DR	TOT	PF	FD	IP	AS	10	SI	BS	BA	+/-
31	Robbie Beran	F	17:01	0-2	0-0	0-0	1	1	2	0	1	0	1	0	2	0	0	-22
15	Lynn Kidd	С	23:02	4-8	0-0	1-2	1	6	7	1	1	9	0	2	0	0	0	-36
0	Hunter Cattoor	G	30:55	4-13	0-8	3-3	0	0	0	2	2	11	0	2	0	0	1	-23
2	MJ Collins	G	18:24	1-6	0-1	0-0	0	0	0	0	2	2	0	2	3	0	1	-21
3	Sean Pedulla	G	27:02	5-16	0-4	1-1	0	1	1	2	1	11	1	2	0	0	2	-18
4	Mekhi Long		22:59	1-5	0-0	0-0	2	7	9	2	1	2	1	2	0	0	0	-12
23	Tyler Nickel		24:24	1-2	0-1	0-0	0	1	1	1	1	2	1	0	0	0	0	-31
34	Mylyjael Poteat		15:12	2-3	0-0	2-4	0	2	2	0	4	6	1	1	1	0	0	2
10	Brandon Rechsteiner		09:14	1-2	1-1	0-1	0	0	0	1	1	3	1	1	0	0	0	-6
13	Jaydon Young		05:32	0-1	0-1	0-0	0	0	0	1	0	0	1	1	0	0	1	-3
11	John Camden		04:29	1-2	1-1	0-0	0	0	0	0	0	3	0	1	0	0	0	0
5	Patrick Wessler		01:46	0-0	0-0	1-2	0	1	1	0	1	1	1	0	0	0	0	0

н	)		,	,	_	)
	Т	echr	nical	Fou	ıls::N	ΟN

	FAU	VAT							
Biggest lead			Points from	FAU	VAT	Period	by Po	eriod S	coring
	38 (2 <sup>nd</sup> 0:51)	- ( /	IUIIIOVEIS	23	11		1st	2nd	TOT
Best Scoring Run 1	19(2 <sup>nd</sup> 16:31)	7(2 <sup>nd</sup> 14:44)	Paint	48	32				-
Lead Changes	0		Second Chance	12	6	FAU	32	52	84
Times Tied	2		Fast Breaks	16	2	VAT	24	26	50
Time with Lead	37:51	00:00	Bench	26	17	VAI	24	20	50

# **GAME 8: AUBURN**



Official Basketball Box Score - Final Virginia Tech at Auburn

/irgii	nia Tech - 57		Re	cord: 5-	3																
				FG	3P	FT	Re	bou	nds	Fo	uls	Ŧ	• 6	то	СТ	Blo	cks	+/-	Shooti	ing By Pe	eriod
NO.	Name		Min	M-A	M-A	M-A	OR	DR	TOT	PF	FD	IP	AS	10	31	BS	BA	+/-	1st FG%	7-21	33.39
23	Tyler Nickel	F	19:29	0-5	0-3	0-0	1	0	1	3	1	0	0	3	0	0	0	-24	3PT%	1-7	14.39
31	Robbie Beran	F	10:48	0-1	0-1	2-2	0	2	2	5	1	2	0	1	0	1	0	-5	FT%	9-14	64.39
15	Lynn Kidd	С	29:17	2-6	0-0	2-2	2	5	7	1	1	6	1	2	2	1	1	-7	2 <sup>nd</sup> FG%	7-30	23.39
0	Hunter Cattoor	G	31:57	4-11	1-6	7-9	1	5	6	3	5	16	1	3	0	0	2	-16	3PT%	5-13	38.59
3	Sean Pedulla	G	27:42	0-9	0-2	4-6	1	1	2	1	5	4	1	7	1	0	2	-20	FT%	14-17	82.4
4	Mekhi Long		18:23	1-2	0-0	3-5	3	4	7	5	4	5	0	2	0	0	0	-4	GM FG%	14-51	27.59
34	Mylyjael Poteat		09:11	1-4	0-0	2-2	1	1	2	2	2	4	0	0	0	0	2	-9	3PT%	6-20	30.09
13	Jaydon Young		24:22	3-6	3-4	0-0	0	1	1	1	0	9	1	1	1	0	0	-4	FT%	23-31	74.29
10	Brandon Rechsteiner		12:18	1-2	0-1	0-0	1	0	1	2	0	2	2	1	0	0	0	3	Dead	Ball Rebo	unds: 4
11	John Camden		15:01	2-4	2-3	3-5	2	4	6	2	2	9	1	1	1	0	0	2			
5	Patrick Wessler		01:32	0-1	0-0	0-0	0	1	1	0	0	0	0	0	0	0	0	-1			
Tear	n						5	3	8			0		0							
Tota	ls			14-51	6-20	23-31	17	27	44	25	21	57	7	21	5	2	7	-17			

													Te	echn	ical	Foul	s::N	ONE	
Aubu	rn - 74		Re	cord: 5-	1														
				FG	3P	FT	Re	bou	ınds	Fo	uls	TP	AS	τ0	ОТ.	Blo	cks	+/-	Sh
NO.	Name		Min	M-A	M-A	M-A	OR	DR	TOT	PF	FD	IP	AS	10	31	BS	BA	+/-	1 <sup>st</sup> FG
2	Jaylin Williams	F	12:41	1-4	0-1	1-1	2	3	5	4	2	3	2	1	2	0	0	14	3P
4	Johni Broome	F	26:24	11-19	0-2	8-13	7	6	13	1	7	30	0	2	1	3	1	12	FT
5	Chris Moore	F	19:50	0-2	0-1	0-2	1	0	- 1	2	2	0	0	1	0	1	1	-2	2 <sup>nd</sup> FG
1	Aden Holloway	G	21:57	0-7	0-2	0-0	0	1	1	2	0	0	2	1	3	0	0	12	3P
12	Denver Jones	G	24:05	1-4	0-2	6-6	1	4	5	0	5	8	1	0	1	0	0	14	FT
10	Chad Baker-Mazara		23:16	5-10	0-3	5-5	2	2	4	3	3	15	3	0	2	1	0	17	GM FG
31	Chaney Johnson		17:54	1-4	1-1	0-0	1	2	3	3	1	3	1	2	0	2	0	4	3P
0	K.D. Johnson		12:19	1-6	0-3	0-0	0	2	2	6	0	2	0	1	1	0	0	10	FT
3	Tre Donaldson		18:23	4-6	1-1	0-0	2	0	2	0	0	9	3	0	1	0	0	0	
44	Dylan Cardwell		12:04	0-0	0-0	2-5	0	0	0	1	3	2	0	0	0	0	0	4	
24	Lior Berman		04:47	0-0	0-0	0-0	0	1	- 1	0	0	0	0	0	0	0	0	0	
20	Carter Sobera		01:38	0-0	0-0	0-0	0	0	0	0	0	0	0	0	0	0	0	-1	
21	Blake Muschalek		01:38	0-0	0-0	2-4	0	0	0	0	2	2	0	0	0	0	0	-1	
23	Addarin Scott		01:32	0-0	0-0	0-0	0	0	0	0	0	0	0	0	0	0	0	1	
55	Jalen Harper		01:32	0-0	0-0	0-0	0	0	0	0	0	0	0	0	0	0	0	1	
Tear	n						1	2	3			0		0					1
Tota	ls			24-62	2-16	24-36	17	23	40	22	25	74	12	8	11	7	2	17	

31100	ung by F	eriou
1st FG%	11-30	36.7%
3PT%	1-11	9.1%
FT%	10-15	66.7%
2 <sup>nd</sup> FG%	13-32	40.6%
3PT%	1-5	20.0%
FT%	14-21	66.7%
GM FG%	24-62	38.7%
3PT%	2-16	12.5%
FT%	24-36	66.7%
Dead	d Ball Rebo	ounds: 6, 1

poeting By Poriod

	VAT	AUB	Points from	VAT	AUB	Danier	. L D.		coring
Biggest lead	0. (48) 00.000	21 (2 <sup>nd</sup> 5:42)			_	Period	Dy P	erioa s	coring
Diggest lead	0 (15-20:00)	21 (2 5:42)	Turnovers	5	30		1st	2nd	TOT
Best Scoring Run	9(1st 4:23)	7(1st 16:15)	Paint	14	42				
Lead Changes		0	Second Chance	14	26	VAT	24	33	57
Times Tied		0	Fast Breaks	3	13	AUB	33	41	74
Time with Load	00:00	20:07	Donob	20	22	AUB	33	41	/4

# **GAME 9: LOUISVILLE**



Official Basketball Box Score - Final Louisville at Virginia Tech 12/03/23 Cassell Coliseum, Blacksb 2023-24 Men's Basketball

Shooting By Period

Louis	FG 3P FT Rebounds Fouls Blocks																	
				FG	3P	FT	Re	bou	ınds	Fo	uls	тр	AS	то	ет	Blo	cks	+/-
NO.	Name		Min	M-A	M-A	M-A	OR	DR	TOT	PF	FD		~5		٥.	BS	BA	T/-
0	Mike James	F	33:26	4-12	2-5	0-0	2	7	9	4	2	10	4	1	1	0	0	-8
5	Brandon Huntley-Hatfield	F	38:01	4-6	0-1	6-6	2	7	9	3	5	14	0	1	0	1	0	-1
12	JJ Traynor	F	27:36	3-7	1-2	1-2	2	3	5	2	1	8	0	0	0	2	0	3
22	Tre White	G	34:18	4-10	1-4	1-1	0	3	3	1	2	10	4	3	3	1	0	1
55	Skyy Clark	G	36:10	4-12	1-4	7-8	0	2	2	4	5	16	3	3	0	0	2	1
4	Ty-Laur Johnson 19:03			4-8	1-3	1-1	1	1	2	3	2	10	0	2	2	0	0	-10
1	Curtis Williams		05:35	0-2	0-0	0-0	0	0	0	0	0	0	0	0	0	0	0	-10
34	Emmanuel Okorafor		01:59	0-0	0-0	0-0	0	0	0	0	0	0	0	0	0	0	0	-6
10				0-0	0-0	0-0	0	0	0	4	0	0	0	1	0	0	0	-5
Tear	n		2	1	3			0		3								
Tota	ls		23-57	6-19	16-18	9	24	33	21	17	68	11	14	6	4	2	-7	

11	14	6	4	2	-7
+			1		01:5

Virgi	nia Tech - 75		Re	cord: 6-	3 (1-0)													
				FG	3P	FT	Re	bοι	ınds	Fo	uls	тп	AS	то	ет	Blo	cks	+/-
NO.	Name		Min	M-A	M-A	M-A	OR	DR	TOT	PF	FD	11-	AS	10	31	BS	BA	+/-
23	Tyler Nickel	F	24:48	1-6	1-6	0-0	0	2	2	2	0	3	2	0	1	1	0	5
31	Robbie Beran	F	12:47	1-7	0-4	0-0	0	1	1	0	1	2	0	0	0	1	1	-12
15	Lynn Kidd	С	24:40	8-13	0-0	3-4	0	4	4	4	2	19	1	1	0	0	0	4
0	Hunter Cattoor	G	38:27	3-6	1-3	5-5	1	2	3	2	6	12	2	2	3	0	0	6
3	Sean Pedulla	G	26:19	2-6	0-3	4-6	1	4	5	4	4	8	4	4	0	0	0	-7
2	MJ Collins		23:49	5-10	3-3	7-7	2	2	4	3	5	20	4	1	0	0	2	9
4	Mekhi Long		27:20	1-3	0-1	2-4	2	6	8	0	2	4	1	1	2	0	0	19
34	Mylyjael Poteat		15:13	3-4	0-0	1-1	0	2	2	2	1	7	1	0	0	0	1	3
10	Brandon Rechsteiner		03:31	0-0	0-0	0-0	0	0	0	0	0	0	1	0	0	0	0	11
13	Jaydon Young		03:06	0-0	0-0	0-0	0	0	0	0	0	0	0	0	0	0	0	-3
Tear	n		2	1	3			0		1		•						
Tota	ls	22-27	8	24	32	17	21	75	16	10	6	2	4	7				
													т.	aaba	iool	Ear	la :: N	ONE

•	10	٥	2	4	/	
г	ochn	ical	E0	le··N	ONE	

	Cards	Hokies							
			Points from	Cards	Hokies	Period by	/ Per	iod S	corina
Biggest lead	8 (1 <sup>st</sup> 16:32)	8 (2 <sup>nd</sup> 0:12)	Turnovers	17	17		1st	2nd	TOT
Best Scoring Run	7(1st 16:32)	11(2 <sup>nd</sup> 17:44)	Paint	26	36	t			
Lead Changes	9		Second Chance	5	10	Cards	31	37	68
Times Tied		2	Fast Breaks	12	5	Hokies	30	45	75
Time with Lead	19:45	18:32	Bench	10	31	nokies	30	45	/5

# **GAME 10: VALPARAISO**



Official Basketball Box Score - Final Valparaiso at Virginia Tech 12/09/23 Cassell Colseum, Blacksburg, Va. 2023-24 Men's Basketball

Officials: Bert Smith, Tommy Morrissey, JW Lucas

				FG	3P	FT	Re	bou	nds	Fo	uls					Blo	cks		Shooti	ng By Pe	riod
NO.	Name		Min	M-A	M-A	M-A	OR	DR	тот	PF	FD	TP	AS	то	ST	BS	ВА	+/-	1 <sup>st</sup> FG%	9-27	33.39
1	Jerome Palm	F	13:16	0-3	0-0	0-0	0	0	0	2	0	0	0	1	0	0	0	-1	3PT%	2-14	14.39
13	Cooper Schwieger	F	26:00	1-4	0-3	0-0	0	2	2	3	1	2	0	2	1	0	0	-30	FT%	3-4	759
0	Jaxon Edwards	G	30:26	6-10	1-4	0-1	1	4	5	3	2	13	0	1	1	0	0	-24	2 <sup>nd</sup> FG%	12-25	48.09
6	Darius DeAveiro	G	38:24	2-6	1-4	2-2	1	3	4	3	3	7	6	4	0	0	0	-17	3PT%	1-10	10.0
19	Isaiah Stafford	G	32:01	5-15	1-8	3-5	0	3	3	0	3	14	4	4	4	2	1	-11	FT%	2-4	509
4	Sherman Weatherspoon		22:15	2-6	0-4	0-0	1	0	-1	2	1	4	0	1	1	0	0	-9	GM FG%	21-52	40.4
5	Ola Ajiboye		06:54	0-1	0-0	0-0	0	0	0	1	0	0	0	0	1	0	0	2	3PT%	3-24	12.5
21	Kaspar Sepp		29:08	5-7	0-1	0-0	1	4	5	1	0	10	0	1	1	0	0	-11	FT%	5-8	62.5
3	Anthony Sciarroni		01:36	0-0	0-0	0-0	0	0	0	0	0	0	0	0	0	0	0	-4	Dead	Ball Rebo	unds: 1
Tear	n						1	1	2			0		0							
Tota	ls			21-52	3-24	5-8	5	17	22	15	10	50	10	14	9	2	1	-21			

Virgi	nia Tech - 71		Re	cord: 7-	3																
				FG	3P	FT	Re	bou	nds	Fo	uls	TD	AS	т0	СТ	Blo	cks		Shooti	ng By Pe	eriod
NO.	Name		Min	M-A	M-A	M-A	OR	DR	тот	PF	FD	IP	AS	10	SI	BS	BA	+/-	1st FG%	12-21	57.1%
23	Tyler Nickel	F	25:43	4-7	4-7	0-0	0	2	2	1	0	12	3	0	1	0	0	18	3PT%	6-12	50.0%
15	Lynn Kidd	С	22:05	4-7	0-0	6-6	1	5	6	0	4	14	1	1	0	0	0	10	FT%	7-8	87.5%
0	Hunter Cattoor	G	33:26	5-9	3-6	6-6	0	3	3	1	4	19	3	2	1	0	0	26	2 <sup>nd</sup> FG%	11-32	34.4%
4	Mekhi Long	G	20:50	3-4	0-0	0-2	4	2	6	1	2	6	2	2	1	0	0	19	3PT%	4-15	26.7%
10	Brandon Rechsteiner	G	27:57	1-6	1-6	2-2	0	1	1	1	1	5	3	3	1	0	0	18	FT%	8-10	80%
31	Robbie Beran		21:13	3-6	2-4	1-2	1	3	4	1	2	9	3	3	0	1	1	7	GM FG%	23-53	43.4%
2	MJ Collins		18:13	0-4	0-2	0-0	0	1	1	1	0	0	1	2	0	0	1	0	3PT%	10-27	37.0%
34	Mylyjael Poteat		13:09	3-4	0-0	0-0	2	4	6	2	2	6	2	0	0	0	0	6	FT%	15-18	83.3%
13	Jaydon Young		11:17	0-2	0-1	0-0	0	3	3	1	0	0	0	1	1	0	0	-1	Dead	Ball Rebo	ounds: 2, 0
11	John Camden		02:32	0-2	0-1	0-0	2	0	2	1	0	0	0	0	0	0	0	4			
5	Patrick Wessler		01:51	0-1	0-0	0-0	1	1	2	0	0	0	0	0	0	0	0	2			
33	Michael Ward		00:52	0-0	0-0	0-0	0	0	0	0	0	0	0	0	0	0	0	-2			
55	Conner Venable		00:52	0-1	0-0	0-0	1	0	1	0	0	0	0	0	0	0	0	-2			

ŀ	st FG%	12-21	57.1%
ı	3PT%	6-12	50.0%
ı	FT%	7-8	87.5%
ŀ	2 <sup>nd</sup> FG%	11-32	34.4%
ı	3PT%	4-15	26.7%
ı	FT%	8-10	80%
k	GM FG%	23-53	43.4%
ı	3PT%	10-27	37.0%
	FT%	15-18	83.3%
	Dead	Ball Rebo	unds: 2, 0

							,,,,,,		
	Valpo	Hokies	Points from	Volno	Hokies		_		
Biggest lead	4 (48) 40 000	25 (2 <sup>nd</sup> 10:05)			HORIES	Period b	y Per	lod S	coring
Diggest leau	1 (15.19:28)	25 (2" 10:05)	Turnovers	14	17		1st	2nd	TOT
Best Scoring Run	7(2 <sup>nd</sup> 7:30)	9(2 <sup>nd</sup> 10:05)	Paint	24	22				
Lead Changes			Second Chance	3	11	Valpo	23	27	50
Times Tied		1	Fast Breaks	4	4	Hokies	0.7	34	74
Time with Lead	00:53	38:32	Bench	14	15	nokies	3/	34	/1

# **GAME 11: VERMONT**



Official Basketball Box Score - Final Vermont at Virginia Tech 12/16/23 Cassell Coliseum Blacket '16/23 Cassell Coliseum, Blacksb 2023-24 Men's Basketball

Shooting By Period

1st FG% 13-28 46.4%
3PT% 8-17 47.1%
FT% 2-2 100%
2nd FG% 10-26 38.5%
3PT% 2-12 16.7%
FT% 15-21 71.4%
SM FG% 23-54 42.6%
MFG% 23-54 42.6%
FF% 17-23 73.9%
Dead Ball Rebounds: 6,0

																Offic	ials: E	ill Covin	gton Jr., Justin I	'orterheid,	Trey Styon
Verm	ont - 51		Red	ord: 8-4	ļ																
				FG	3P	FT	Re	bou	ınds	Fo	uls	TP	• 6	то	СТ	Blo	cks		Shooti	ng By Pe	riod
NO.	Name		Min	M-A	M-A	M-A	OR	DR	TOT	PF	FD	IP	AS	10	31	BS	BA	+/-	1st FG%	7-27	25.9%
0	lleri Ayo-Faleye	F	17:32	1-4	0-0	0-0	1	1	2	3	0	2	0	1	0	2	0	-18	3PT%	2-12	16.7%
24	Matt Veretto	F	15:33	0-4	0-2	0-0	0	2	2	3	0	0	0	0	1	0	0	-1	FT%	1-3	33.3%
3	TJ Hurley	G	17:33	4-7	0-2	1-1	0	1	1	1	3	9	0	1	0	0	0	-24	2 <sup>nd</sup> FG%	14-30	46.7%
12	Shamir Bogues	G	12:08	0-1	0-0	1-2	0	3	3	0	1	1	0	2	1	0	1	-5	3PT%	2-8	25.0%
20	TJ Long	G	21:25	2-7	1-4	0-0	0	3	3	1	0	5	0	0	0	0	0	-6	FT%	4-6	66.7%
1	Aaron Deloney		18:30	1-3	0-2	0-0	0	1	1	1	0	2	4	1	0	0	0	-14	GM FG%	21-57	36.8%
32	Nick Fiorillo		23:26	5-10	1-4	2-3	0	2	2	2	5	13	0	1	0	0	1	-4	3PT%	4-20	20.0%
2	Sam Alamutu		14:50	2-3	0-1	0-0	1	2	3	1	0	4	2	0	0	0	0	-3	FT%	5-9	55.6%
5	Brenton Mills		23:05	2-7	0-1	1-3	0	2	2	1	3	5	1	0	0	0	0	-21	Dead	Ball Rebo	unds: 1, 2
21	Seth Joba		13:08	2-5	1-1	0-0	0	2	2	3	0	5	0	0	0	0	1	-14			
4	Jackson Skipper		15:47	2-5	1-3	0-0	1	2	3	3	2	5	0	2	0	0	0	-2			
13	Jace Roquemore		05:49	0-1	0-0	0-0	1	0	1	0	1	0	0	0	0	0	0	2			
25	Michel Ndayishimiye		01:15	0-0	0-0	0-0	0	0	0	0	0	0	0	1	0	0	0	0			
Tear	n						0	1	1			0		0							
Tota	ls			21-57	4-20	5-9	4	22	26	19	15	51	7	9	2	2	3	-22			
													1	echi	nical	Fou	ls::N	ONE			

9	nia Tech - 73			cord: 8-														
				FG	3P	FT	Re	bou	ınds	Fo	uls	TD	AS	то	ст	Blo	cks	+/
NO.	Name		Min	M-A	M-A	M-A	OR	DR	TOT	PF	FD	11-	АЗ	10	31	BS	BA	+/
23	Tyler Nickel	F	29:41	4-9	2-7	3-3	0	2	2	2	2	13	2	1	0	0	1	1:
15	Lynn Kidd	С	23:35	4-7	0-0	9-11	4	7	11	1	11	17	1	3	1	0	0	1
0	Hunter Cattoor	G	21:44	3-8	2-5	2-2	0	2	2	2	2	10	1	1	2	1	0	5
3	Sean Pedulla	G	16:21	2-5	1-4	2-2	0	2	2	1	1	7	1	0	0	0	0	1
4	Mekhi Long	G	15:45	1-5	0-1	0-0	1	6	7	4	0	2	1	0	0	0	1	5
10	Brandon Rechsteiner		23:39	2-4	1-3	0-0	0	2	2	2	0	5	3	0	1	0	0	
31	Robbie Beran		18:43	1-4	1-3	0-0	1	6	7	2	0	3	2	1	2	1	0	1
13	Jaydon Young		18:44	2-4	2-3	0-0	0	1	1	0	0	6	1	0	0	0	0	2
34	Mylyjael Poteat		10:37	2-3	0-0	0-0	0	1	1	1	1	4	1	0	0	0	0	1
11	John Camden		13:51	1-3	1-3	0-0	0	2	2	0	0	3	0	1	0	0	0	-3
5	Patrick Wessler		05:49	1-2	0-0	1-2	0	2	2	0	1	3	0	0	0	1	0	-3
55	Conner Venable		01:32	0-0	0-0	0-3	0	0	0	0	1	0	0	0	0	0	0	-
Tear	n						1	2	3			0		0				_
Γota	is			23-54	10-29	17-23	7	35	42	15	19	73	13	7	6	3	2	2

	UVM	Hokies	Points from	U
Biggest lead	0 (1st 20:00)	27 (2 <sup>nd</sup> 7:12)	Turnovers	_
Best Scoring Run	5(1st 2:25)	18(1st 7:25)	Paint	2
Lead Changes		0	Second Chance	
Times Tied		0	Fast Breaks	
Time with Lead	00:00	37:47	Bench	*

UVM	Hokies	Period by	/ Per	iod S	coring
3	17		1st	2nd	TOT
26	24		4-		51
4	8	UVM	17	34	51
1	7	Hakiaa	20	27	73
34	24	nokies	30	3/	/3
	3 26 4 1	4 8	3 17 26 24 4 8 1 7 Hokies	3 17 1st 26 24 4 8 1 7 Hokies 36	3 17 26 24 4 8 1 7 Hoking 36 37

# **GAME 12: AMERICAN**



Official Basketball Box Score - Final **American at Virginia Tech** 12/21/23 Cassell Colseum, Blacksburg, Vs 2023-24 Men's Basketbal

lmer	ican - 55	Re	cord: 5-	7																
			FG	3P	FT	Re	bou	nds	Fo	uls	ΤP	AS	τ0	ОТ.	Blo	cks		Shootii	ng By Pe	riod
NO.	Name	Min	M-A	M-A	M-A	OR	DR	TOT	PF	FD	IP	AS	10	31	BS	BA	+/-	1st FG%	12-24	50.0
33	Matt Mayock	22:11	3-3	3-3	0-0	0	4	4	1	1	9	1	0	1	0	0	-8	3PT%	5-7	71.4
22	Jermaine Ballisager Webb0	25:35	7-12	0-0	1-2	2	4	6	4	3	15	1	1	1	0	2	-5	FT%	0-2	0
1	Elijah Stephens 0	27:08	3-13	1-4	1-1	0	0	0	2	2	8	3	1	0	0	0	-22	2 <sup>nd</sup> FG%	9-30	30.0
4	Lincoln Ball (	25:29	0-8	0-0	0-0	2	4	6	1	0	0	1	0	0	0	0	-20	3PT%	3-8	37.5
8	Lorenzo Donadio C	27:26	3-7	1-3	1-4	1	0	1	0	5	8	1	2	2	0	0	-17	FT%	5-9	55.6
3	Colin Smalls	20:50	2-2	1-1	1-2	0	0	0	1	1	6	3	0	1	0	0	-9	GM FG%	21-54	38.9
21	Noah Jones	13:08	0-2	0-0	0-0	2	0	2	4	1	0	1	0	0	0	1	-17	3PT%	8-15	53.3
12	Geoff Sprouse	25:03	2-5	2-4	1-2	0	1	1	0	1	7	2	2	0	0	1	-12	FT%	5-11	45.5
23	Greg Jones	11:53	1-1	0-0	0-0	0	0	0	0	0	2	0	1	1	0	0	0	Dead	Ball Rebo	unds: 6
14	Gibraltar Coleman	01:17	0-1	0-0	0-0	0	0	0	0	0	0	0	0	0	0	1	0			
Tear	n					1	2	3			0		2							
Tota	ls		21-54	8-15	5-11	8	15	23	13	14	55	13	9	6	0	5	-22			

														Cilli	icai	· ou	3v	OIVL			
Virgir	nia Tech - 77		Re	ord: 9-3	3																
				FG	3P	FT	Re	bou	nds	Fo	uls	ΤP	•	то	СТ	Blo	cks	+/-	Shooti	ng By Pe	riod
NO.	Name		Min	M-A	M-A	M-A	OR	DR	TOT	PF	FD	IP	AS	10	31	BS	BA	+/-	1st FG%	16-26	61.5%
23	Tyler Nickel	F	29:03	2-7	1-4	0-0	0	0	0	2	0	5	0	1	0	0	0	20	3PT%	3-10	30.0%
15	Lynn Kidd	С	23:58	14-15	0-0	3-3	2	9	11	1	2	31	1	0	0	2	0	16	FT%	2-2	100%
0	Hunter Cattoor	G	27:26	3-6	2-5	1-2	0	2	2	3	2	9	2	1	2	1	0	14	2 <sup>nd</sup> FG%	16-24	66.7%
4	Mekhi Long	G	19:23	1-1	0-0	0-0	0	4	4	1	0	2	2	1	0	0	0	15	3PT%	2-7	28.6%
10	Brandon Rechsteiner	G	30:22	1-4	0-2	0-1	0	0	0	2	2	2	11	2	0	0	0	21	FT%	6-10	60%
34	Mylyjael Poteat		09:09	1-1	0-0	3-5	0	2	2	2	4	5	2	0	0	0	0	4	GM FG%	32-50	64.0%
11	John Camden		05:34	0-1	0-1	0-0	0	0	0	0	0	0	0	1	0	0	0	1	3PT%	5-17	29.4%
13	Jaydon Young		05:08	0-1	0-1	0-0	0	0	0	0	0	0	1	0	0	0	0	2	FT%	8-12	66.7%
31	Robbie Beran		20:37	3-3	1-1	0-0	1	3	4	2	0	7	2	0	2	1	0	7	Dead	Ball Rebo	unds: 2, 0
2	MJ Collins		22:02	5-8	1-3	1-1	1	2	3	0	1	12	2	1	0	0	0	8			
5	Patrick Wessler		06:53	2-3	0-0	0-0	1	1	2	1	2	4	0	0	0	1	0	2			
33	Michael Ward		00:13	0-0	0-0	0-0	0	0	0	0	0	0	0	0	0	0	0	0			
55	Conner Venable		00:13	0-0	0-0	0-0	0	0	0	0	0	0	0	0	0	0	0	0			
Tear	n						0	2	2			0		0							
Tota	ls			32-50	5-17	8-12	5	25	30	14	13	77	23	7	4	5	0	22			
													Te	echn	ical	Foul	s::N	ONE			

L	1 <sup>st</sup> FG%	16-26	61.5%
1	3PT%	3-10	30.0%
ı	FT%	2-2	100%
ı	2 <sup>nd</sup> FG%	16-24	66.7%
ı	3PT%	2-7	28.6%
ı	FT%	6-10	60%
ı	GM FG%	32-50	64.0%
ı	3PT%	5-17	29.4%
ı	FT%	8-12	66.7%
ı	Dead	Ball Rebo	ounds: 2, 0
ı			

	Eagles	Hokies	Points from	Englas	Hokies		_		
Biggest lead	0 (481 40.47)	25 (2 <sup>nd</sup> 2:38)				Period by	Per	lod S	
Diggest lead	2 (1119:17)	25 (2 2:36)	Turnovers	2	15		1st	2nd	TOT
Best Scoring Run	7(1st 12:25)	9(1st 13:54)	Paint	24	48				
Lead Changes		1	Second Chance	9	6	Eagles	29	26	55
Times Tied		0	Fast Breaks	0	4	Hokies	37	40	77
Time with Lead	00:24	38:53	Bench	15	28	nokies	3/	40	11
Time with Lead	00:24	38:53	Bench	15	28	Hokies	31	40	11

# **GAME 13: WAKE FOREST**



Official Basketball Box Score - Final
Virginia Tech at Wake Forest
12/30/23 LJVM Coliseum, Winston-Salem

Shooting By Period
1st FG% 17-33 51.5%,
3PT% 2-4 50.0%,
FT% 8-9 88.9%,
apt GG 13-35 37.1%,
3PT% 5-15 33.3%,
FT% 11-12 91.7%,
GM FG% 30-68 44.1%,
3PT% 719 36.8%,
FT% 19-21 90.5%,

Virgi	nia Tech - 63		Re	cord: 9-	4 (1-1)																	
				FG	3P	FT	Re	bοι	ınds	Fo	uls	тр	AS	то	ет	Blo	cks	+/-		Shootii	ng By Pe	riod
NO.	Name		Min	M-A	M-A	M-A	OR	DR	TOT	PF	FD	"	AS	10	31	BS	BA	+/-	1 <sup>st</sup>	FG%	9-24	37.5%
15	Lynn Kidd	С	29:20	7-15	0-0	0-0	1	4	5	3	4	14	3	3	0	0	0	-11		3PT%	0-5	0.0%
0	Hunter Cattoor	G	32:36	5-7	1-3	3-3	0	6	6	3	2	14	2	1	0	0	0	-19		FT%	6-7	85.7%
2	MJ Collins	G	19:33	0-3	0-0	0-0	0	2	2	0	0	0	0	1	0	0	0	-13	2 <sup>nd</sup>	FG%	15-28	53.6%
3	Sean Pedulla	G	19:26	2-8	1-4	0-0	0	2	2	2	1	5	2	6	0	0	2	-13		3PT%	5-11	45.5%
4	Mekhi Long	G	18:58	2-3	0-1	1-4	2	3	5	2	2	5	0	2	0	1	0	-23		FT%	4-7	57.1%
10	Brandon Rechsteiner		20:34	2-3	0-1	0-0	0	4	4	1	0	4	1	3	0	0	0	-10	GM	FG%	24-52	46.2%
31	Robbie Beran		16:42	3-6	2-4	0-0	0	2	2	4	1	8	2	2	0	2	0	0		3PT%	5-16	31.3%
34	Mylyjael Poteat		06:43	1-2	0-0	0-0	0	1	-1	1	0	2	0	0	0	0	-1	-11		FT%	10-14	71.4%
23	Tyler Nickel		28:31	2-4	1-2	6-7	0	2	2	1	5	11	1	0	1	0	0	-14	_	Dead	Ball Rebo	ounds: 2, 0
5	Patrick Wessler		03:57	0-1	0-1	0-0	0	0	0	1	0	0	0	0	0	1	0	-1				
13	Jaydon Young		03:40	0-0	0-0	0-0	0	1	1	0	0	0	1	0	0	0	0	0				
Tear	n						1	1	2			0		1								
Tota	ils			24-52	5-16	10-14	4	28	32	18	15	63	12	19	1	4	3	-23				
													-			-		ONE				

Technic	al Fouls	::NONE

Vake	Forest - 86		Re	cord: 9-	3 (1-0)												Blocks BS BA		
				FG	3P	FT	Re	bou	nds	Fo	uls	ΤP	40	то	ет	Blo	cks	+/	
NO.	Name		Min	M-A	M-A	M-A	OR	DR	TOT	PF	FD	11-	AS	10	31	BS	BA	+/	
11	Andrew Carr	F	28:48	4-9	0-3	7-7	2	6	8	0	5	15	0	2	2	1	0	2	
4	Efton Reid	С	19:49	5-9	1-1	2-2	2	6	8	4	1	13	2	1	2	0	1	10	
0	Kevin Miller	G	31:16	4-14	0-1	6-6	0	2	2	2	5	14	2	3	1	0	1	18	
2	Cameron Hildreth	G	30:06	5-12	2-2	2-2	0	2	2	4	2	14	1	0	1	0	0	18	
23	Hunter Sallis	G	33:57	8-14	2-6	2-4	4	5	9	1	4	20	1	0	1	2	1	20	
25	Zach Keller		20:11	1-3	0-1	0-0	0	1	1	1	1	2	2	0	2	0	1	13	
20	Parker Friedrichsen		20:29	1-3	1-3	0-0	0	0	0	2	0	3	0	0	0	0	0	11	
1	Marqus Marion		11:12	1-2	0-0	0-0	3	1	4	1	0	2	0	0	0	0	0	2	
10	Abramo Canka		01:28	0-0	0-0	0-0	0	1	1	0	0	0	1	0	0	0	0	2	
45	Vincent Ricchiuti		01:22	1-2	1-2	0-0	0	0	0	0	0	3	0	0	0	0	0	0	
52	Will Underwood		01:22	0-0	0-0	0-0	0	0	0	0	0	0	0	0	0	0	0	0	
Tean	n						0	2	2			0		1					
Tota	ls			30-68	7-19	19-21	11	26	37	15	18	86	9	7	9	3	4	23	
							0 0 0 0 0 0 0 0 0 0 0 0 0 0 0 0												

_	 		0.15

	VTECH	WAKE
Biggest lead	0 (1st 20:00)	28 (2 <sup>nd</sup> 15:01)
Best Scoring Run	5(2 <sup>nd</sup> 5:53)	11(2 <sup>nd</sup> 19:46)
Lead Changes		0
Times Tied		0
Time with Lead	00:00	38:21

oints from	VTECH	WAKE	I
urnovers	7	23	r
aint	30	36	r
econd Chance	0	18	
ast Breaks	5	0	
oneh	25	10	

Period by	Per	iod S	coring
	1st	2nd	TOT
VTECH	24	39	63
WAKE	44	42	86

# **GAME 14: FLORIDA STATE**



Official Basketball Box Score - Final Virginia Tech at Florida State 01/06/24 Donald L. Tucker Center, Tallahasse 2023-24 Men's Basketball

Officials: Jamie Luckie, AJ Desai, Michael Roberts

/irgi	nia Tech - 74		Re	cord: 9	-5 (1-2)																
				FG	3P	FT	Re	bou	nds	Fo	uls	Ŧ	2	то	ОТ.	Blo	cks	+/-	Shooti	ng By Pe	riod
NO.	Name		Min	M-A	M-A	M-A	OR	DR	тот	PF	FD	IP	AS	10	31	BS	BA	+/-	1 <sup>st</sup> FG%	12-28	42.9%
23	Tyler Nickel	F	20:14	2-4	1-2	4-5	1	0	1	1	3	9	1	2	0	0	0	6	3PT%	5-14	35.7%
15	Lynn Kidd	С	25:17	1-5	0-0	0-0	3	5	8	4	1	2	3	3	0	1	1	-6	FT%	1-3	33.3%
0	Hunter Cattoor	G	37:42	6-8	5-6	2-2	1	4	5	1	3	19	1	2	1	0	0	-1	2 <sup>nd</sup> FG%	13-23	56.5%
3	Sean Pedulla	G	33:42	9-17	3-6	5-8	0	2	2	4	7	26	2	4	0	0	0	6	3PT%	6-9	66.7%
4	Mekhi Long	G	18:58	1-3	0-1	2-4	0	4	4	3	2	4	1	1	0	2	0	9	FT%	12-17	70.6%
31	Robbie Beran		25:14	1-3	0-2	0-0	0	3	3	4	2	2	0	2	0	1	0	-11	GM FG%	25-51	49.0%
2	MJ Collins		22:04	4-8	2-5	0-1	1	3	4	1	1	10	1	1	0	0	0	-11	3PT%	11-23	47.8%
10	Brandon Rechsteiner		06:18	0-1	0-1	0-0	0	0	0	1	0	0	0	1	1	0	0	-9	FT%	13-20	65.0%
34	Mylyjael Poteat		10:31	1-2	0-0	0-0	1	5	6	5	0	2	0	0	0	0	0	2	Dead	Ball Rebo	unds: 4, 0
Tear	n				•		0	2	2			0		0							
Tota	ls			25-51	11-23	13-20	7	28	35	24	19	74	9	16	2	4	1	-3			
													Te	echn	ical	Fou	ls::N	ONE			

.0110	la State - 77	_	ne	cord: 8-				_		_	_			_	_	_	_	_
				FG	3P	FT	Re	bou	ınds	Fo	uls	тр	AS	т∩	ςт	Blo	cks	+/
NO.	Name		Min	M-A	M-A	M-A	OR	DR	TOT	PF	FD		73		٠.	BS	BA	Τ,
2	Jamir Watkins	F	27:43	3-14	0-4	4-5	2	6	8	1	3	10	4	1	0	0	3	4
5	De'Ante Green	F	10:11	1-2	0-0	3-3	0	0	0	0	2	5	0	0	0	0	0	-5
11	Baba Miller	F	26:21	3-5	1-2	1-3	3	7	10	5	5	8	5	1	3	0	0	5
1	Jalen Warley	G	16:41	2-5	0-0	1-3	3	0	3	4	2	5	1	1	0	0	0	-4
22	Darin Green Jr.	G	31:28	4-7	2-4	0-0	0	1	1	2	0	10	2	1	3	0	0	6
3	Cameron Corhen		16:43	4-4	0-0	1-1	1	2	3	1	2	9	0	0	0	1	0	6
10	Taylor Bol Bowen		13:31	2-4	0-1	2-4	0	0	0	2	2	6	0	1	0	0	0	-1
23	Primo Spears		24:43	4-9	0-1	3-5	0	1	-1	2	5	11	2	3	1	0	0	0
0	Chandler Jackson		09:11	0-2	0-1	0-0	1	0	1	1	0	0	1	1	1	0	0	-4
20	Josh Nickelberry		09:31	0-2	0-2	2-2	0	0	0	0	1	2	0	0	0	0	0	-1
33	Jaylan Gainey		11:45	5-7	0-0	1-3	1	2	3	1	2	11	0	1	0	0	1	7
12	Tom House		02:12	0-0	0-0	0-0	0	0	0	0	0	0	0	0	0	0	0	2
Tear	n						0	2	2			0		0				
Tota	ls			28-61	3-15	18-29	11	21	32	19	24	77	15	10	8	1	4	3

Shooti	ng By Pe	eriod
1 <sup>st</sup> FG%	10-26	38.5%
3PT%	1-8	12.5%
FT%	6-7	85.7%
2 <sup>nd</sup> FG%	18-35	51.4%
3PT%	2-7	28.6%
FT%	12-22	54.5%
GM FG%	28-61	45.9%
3PT%	3-15	20.0%
FT%	18-29	62.1%
Dead	Ball Rebo	unds: 5, 1

Technical	Fouls::N	ONE

	VT	FSU							
n:			Points from	VT	FSU	Period	by P	eriod S	Scoring
Biggest lead	9 (2 <sup>rid</sup> 15:53)	10 (2 <sup>nd</sup> 2:19)	Turnovers	8	17		1st	2nd	TOT
Best Scoring Run	10(1st 5:55)	14(2 <sup>nd</sup> 8:33)	Paint	22	42				
Lead Changes		4	Second Chance	11	9	VT	30	44	74
Times Tied		6	Fast Breaks	2	4	FSU	27	50	77
Time with Lead	18:44	17:49	Bench	14	39	FSU	2/	50	//

# **GAME 15: CLEMSON**



Official Basketball Box Score - Final Clemson at Virginia Tech 10/24 Cassell Coliseum, Blacksb 2023-24 Men's Basketball

Shooting By Pe st FG% 20-31 3PT% 9-14 FT% 4-5 nd FG% 11-26 3PT% 4-10 FT% 8-9 MFG% 31-57 3PT% 13-24 FT% 12-14

64.5% 64.3% 80% 42.3% 40.0% 88.9% 54.4% 54.2%

			FG	3P	FT	Re	bou	nds	Fo	uls		AS			Blo	cks	+/-	Shooti	ng By Pe	eriod
NO.	Name	Min	M-A	M-A	M-A	OR	DR	TOT	PF	FD	IP	AS	10	31	BS	BA	+/-	1st FG%	16-29	55.2%
4	Ian Schieffelin F	24:12	7-10	1-1	0-1	5	3	8	3	2	15	2	0	0	0	1	-11	3PT%	7-13	53.8%
21	Chauncey Wiggins F	22:02	5-7	2-4	0-0	1	2	3	0	0	12	0	0	0	1	0	-9	FT%	5-5	100%
24	PJ Hall F	30:00	4-13	3-8	0-0	1	3	4	3	3	11	0	1	0	1	1	-11	2 <sup>nd</sup> FG%	12-34	35.3%
1	Chase Hunter G	36:54	3-13	1-5	2-2	3	1	4	2	1	9	2	1	0	0	1	-10	3PT%	2-13	15.4%
11	Joseph Girard III	33:29	3-10	1-5	5-5	0	2	2	1	3	12	4	6	2	0	0	-14	FT%	2-3	66.7%
2	Dillon Hunter	20:40	2-4	1-3	0-0	0	0	0	0	0	5	2	0	1	0	1	-10	GM FG%	28-63	44.4%
10	RJ Godfrey	13:45	3-3	0-0	0-0	0	1	1	2	1	6	1	2	1	0	0	-5	3PT%	9-26	34.6%
33	Bas Leyte	03:45	0-0	0-0	0-0	0	0	0	3	0	0	0	0	0	1	0	-1	FT%	7-8	87.5%
0	Josh Beadle	0-0	0-0	0	3	3	0	0	2	2	1	0	0	1	-4	Dead	Ball Rebo	ounds: 0,		
Tear	n	•	0	3	3			0		0										
Tota	ls	7-8	10	18	28	14	10	72	13	11	4	3	5	-15						
									_			Т	echr	nical	For	ls::N	ONE			

Virgi	nia Tech - 87		Re	cord: 10	1-5 (2-2)													
				FG	3P	FT	Re	bou	ınds	Fo	uls	TD	AS	то	ςт	Blo	cks	+/-
NO.	Name		Min	M-A	M-A	M-A	OR	DR	TOT	PF	FD		~5		٥.	BS	BA	<b>T</b> /-
31	Robbie Beran	F	18:06	3-4	2-3	0-0	2	6	8	2	1	8	0	2	0	0	0	14
15	Lynn Kidd	С	23:23	3-6	0-0	0-0	0	2	2	2	0	6	1	0	1	2	0	1
0	Hunter Cattoor	G	13:52	0-0	0-0	0-0	0	0	0	1	0	0	1	1	1	0	0	8
2	MJ Collins	G	32:39	1-5	0-2	0-0	1	1	2	1	1	2	7	2	0	0	1	12
3	Sean Pedulla	G	34:33	9-16	6-10	8-8	0	4	4	0	6	32	7	2	4	0	1	12
4	Mekhi Long		20:29	4-9	0-1	0-0	3	4	7	1	0	8	0	2	0	2	1	5
34	Mylyjael Poteat		18:02	2-4	0-0	1-2	1	2	3	2	3	5	0	1	0	0	0	10
23	Tyler Nickel		27:59	8-11	5-7	3-4	0	4	4	1	3	24	1	1	1	1	0	12
10	Brandon Rechsteiner		05:27	1-2	0-1	0-0	0	1	1	0	0	2	0	0	0	0	0	3
13	Jaydon Young		05:30	0-0	0-0	0-0	0	1	-1	0	0	0	0	0	0	0	0	-2
Tear	n						2	1	3			0		0				
Tota	ls			31-57	13-24	12-14	9	26	35	10	14	87	17	11	7	5	3	15

Record: 11-4 (1-3)

						160	annic	ai Fu	uisivc
	Tigers	Hokies	Points from	Tiners	Hokies	Period by	. D		
Biggest lead	4 (1st 19:00)	15 (2 <sup>nd</sup> 0:42)	Turnovers	13	19	Period b		2nd	TOT
Best Scoring Run	7(2 <sup>nd</sup> 17:39)	8(1 <sup>st</sup> 14:48)	Paint	28	34	_			
Lead Changes		1	Second Chance	12	8	Tigers	44	28	72
Times Tied		1	Fast Breaks	2	6	Hokies	53	34	87
Time with I ead	05-06	36:57	Rench	13	39	HUKIES	33	34	07

# **GAME 16: MIAMI**



Official Basketball Box Score - Final **Miami at Virginia Tech** 01/13/24 Cassell Colseum, Blacksburg, Vi 2023-24 Men's Basketball

Miam	i - 75	R	ecord: 12	2-4 (3-2	)																
			FG	3P	FT	Re	ebou	ınds	Fo	uls	ΤP	40	то	ОТ.	Blo	cks	+/-		Shootir	ng By Pe	riod
NO.	Name	Min	M-A	M-A	M-A	OR	DR	TOT	PF	FD	IP	AS	10	31	BS	BA	+/-	1 <sup>st</sup>	FG%	12-34	35.3%
15	Norchad Omier	31:31	7-12	0-1	0-2	1	4	5	3	3	14	0	4	2	0	0	4		3PT%	3-15	20.0%
0	Matthew Cleveland (	39:01	7-11	1-3	6-7	1	3	4	0	5	21	1	2	2	0	1	4		FT%	2-2	100%
4	Bensley Joseph (	22:16	0-5	0-3	4-4	0	3	3	1	3	4	1	2	1	0	0	-9	2 <sup>nd</sup>	FG%	15-23	65.2%
5	Wooga Poplar (	36:02	4-12	3-8	0-0	0	1	1	2	2	11	4	0	1	0	1	4		3PT%	6-10	60.0%
24	Nijel Pack (	34:46	7-12	3-5	2-3	2	6	8	1	3	19	5	0	1	1	1	5		FT%	10-14	71.4%
23	AJ Casey	09:28	0-1	0-1	0-0	0	0	0	1	0	0	0	0	0	0	0	0	GM	FG%	27-57	47.4%
7	Kyshawn George	26:52	2-4	2-4	0-0	0	2	2	4	2	6	2	3	2	1	0	12		3PT%	9-25	36.0%
3	Christian Watson	00:02	0-0	0-0	0-0	0	0	0	0	0	0	0	0	0	0	0	0		FT%	12-16	75.0%
13	Jakai Robinson	00:02	0-0	0-0	0-0	0	0	0	0	0	0	0	0	0	0	0	0	_	Dead I	Ball Rebo	unds: 3, 1
Tear	n					0	1	-1			0		0		•						
Tota	ls		27-57	9-25	12-16	4	20	24	12	18	75	13	11	9	2	3	4				
			•									Te	echni	ical	Foul	s::N	ONE				

Virgir	nia Tech - 71		Red	cord: 10	-6 (2-3)														
				FG	3P	FT	Re	bou	nds	Fo	uls	TD	AS	то	ст	Blo	cks	+/-	lΓ
NO.	Name		Min	M-A	M-A	M-A	OR	DR	TOT	PF	FD	11-	AS	10	31	BS	BA	+/-	1
23	Tyler Nickel	F	37:17	2-10	2-8	0-0	0	1	1	2	1	6	4	2	1	0	0	-2	Н
31	Robbie Beran	F	24:58	3-7	2-5	0-0	2	3	5	5	1	8	0	1	1	0	1	2	Н
15	Lynn Kidd	С	24:30	8-8	0-0	0-0	1	3	4	4	1	16	2	0	1	0	0	-5	2
2	MJ Collins	G	34:17	1-6	1-5	3-4	1	6	7	1	2	6	1	1	0	0	0	1	Н
3	Sean Pedulla	G	38:30	13-23	5-13	2-2	3	7	10	3	6	33	4	6	1	0	1	-1	Ш
34	Mylyjael Poteat		15:03	1-2	0-0	0-0	1	2	3	1	0	2	0	0	0	2	0	-1	Ho
4	Mekhi Long		15:03	0-0	0-0	0-0	0	3	3	1	1	0	1	1	0	1	0	-6	Ш
10	Brandon Rechsteiner		03:56	0-0	0-0	0-0	0	0	0	1	0	0	0	2	0	0	0	-1	Ш
13	Jaydon Young		06:27	0-2	0-2	0-0	0	0	0	0	0	0	0	1	0	0	0	-7	١-
Tear	n						0	1	1			0		1					
Tota	ls			28-58	10-33	5-6	8	26	34	18	12	71	12	15	4	3	2	-4	l

Shooti	ng By Pe	eriod
1 <sup>st</sup> FG%	12-30	40.0%
3PT%	6-20	30.0%
FT%	0-0	0%
2 <sup>nd</sup> FG%	16-28	57.1%
3PT%	4-13	30.8%
FT%	5-6	83.3%
GM FG%	28-58	48.3%
3PT%	10-33	30.3%
FT%	5-6	83.3%
Dead	Ball Rebo	unds: 2, 1

	Canes	Hokies	Points from	0	Hokies				
Biggest lead	7 (2 <sup>nd</sup> 16:26)	0 (48] 44.00)				Period by	y Per	iod S	coring
			Turnovers	15	12		1st	2nd	TOT
Best Scoring Run	10(2 <sup>nd</sup> 19:37)	8(1 <sup>st</sup> 15:59)	Paint	36	32				75
Lead Changes	10	0	Second Chance	10	-11	Canes	29	46	75
Times Tied	8		Fast Breaks	9	8	Hokies	30	41	71
Time with Lead	15:37	19:45	Bench	6	2	nokies	30	*1	/ 1

# **GAME 17: VIRGINIA**



Virginia Tech at Virginia
7/24 John Paul Jones Arena Charlotter

Shooting By Period # FG% 10-30 33.3

# FG% 10-30 33.3% 3PT% 4-10 40.0% FT% 1-2 50% 3PT% 0-4 0.0% FT% 10-14 71.4% 3M FG% 25-54 46.3% 3PT% 4-14 28.6% FT% 11-16 68.8%

27.3% 33.3% 100% 46.9% 38.9% 100% 21-54 11-30 38.9% 36.7%

33.39

	Virgini	a vs Vi	rgna	Lech	Men's	Bask	etbal	Comr	nonwe	ath Ci								
											Off	icials:	Bill Co	vingto	n, Jr., I	Brian O'Co	onnell, Ton	y Hender
10	7 (2-4)																	
	3P	FT	Re	bou	nds	Fo	uls	TP	• 6	то	СТ	Blo	cks	+/-		Shooti	ng By P	eriod
	M-A	M-A	OR	DR	TOT	PF	FD	IP	AS	10	31	BS	BA	+/-	1 <sup>st</sup>	FG%	6-22	27.39
	2-4	0-0	0	6	6	4	1	10	0	2	0	1	0	-3		3PT%	4-12	33.39
	0-0	0-0	0	2	2	0	0	2	2	1	0	0	0	-8		FT%	2-2	1009
)	2-5	0-0	0	4	4	4	3	12	3	1	2	0	0	-6	2 <sup>ne</sup>	FG%	15-32	46.99
	1-3	0-0	0	1	1	2	0	3	2	0	1	0	0	-3		3PT%	7-18	38.99
ò	4-9	2-2	1	5	6	2	2	18	5	7	0	0	2	-4		FT%	2-2	1009
	0-1	0-0	0	2	2	0	0	2	0	0	0	0	0	-3	GN	IFG%	21-54	38.99
	2-7	2-2	0	4	4	0	2	8	1	3	0	0	0	-6		3PT%	11-30	36.79
	0.0	0.0	3	2	5	2	3	2	1	1	Λ	0	0	-3		ETW.	4.4	100.00

				FG	3P	FT	Re	bou	nds	Fo	uls	TP	40	то	ст	Blo	cks	+/-	
NO.	Name		Min	M-A	M-A	M-A	OR	DR	TOT	PF	FD	11-	АЗ	10	31	BS	BA	+/-	1
31	Robbie Beran	F	18:39	4-7	2-4	0-0	0	6	6	4	1	10	0	2	0	1	0	-3	
15	Lynn Kidd	С	16:13	1-3	0-0	0-0	0	2	2	0	0	2	2	1	0	0	0	-8	ı
0	Hunter Cattoor	G	38:23	5-10	2-5	0-0	0	4	4	4	3	12	3	1	2	0	0	-6	2
2	MJ Collins	G	33:59	1-3	1-3	0-0	0	1	1	2	0	3	2	0	1	0	0	-3	ı
3	Sean Pedulla	G	32:47	6-16	4-9	2-2	1	5	6	2	2	18	5	7	0	0	2	-4	ı
4	Mekhi Long		08:39	1-3	0-1	0-0	0	2	2	0	0	2	0	0	0	0	0	-3	d
23	Tyler Nickel		23:57	2-8	2-7	2-2	0	4	4	0	2	8	1	3	0	0	0	-6	ı
34	Mylyjael Poteat		20:10	1-3	0-0	0-0	3	2	5	2	3	2	1	1	0	0	0	-3	П
10	Brandon Rechsteiner		07:13	0-1	0-1	0-0	0	2	2	0	0	0	0	0	0	0	0	-4	-
Tean	n			-			0	0	0			0		0					
Tota	ls			21-54	11-30	4-4	4	28	32	14	11	57	14	15	3	1	2	-8	
													Te	echn	ical	Foul	s::N	ONE	
/irgin	ia - 65		Re	ord: 12	-5 (3-3)														

FG

Virgi	nia - 65		Re	cord: 12	-5 (3-3	)												
				FG	3P	FT	Re	bou	ınds	Fo	uls	ΤP	AS	τ0	СТ	Blo	cks	. 1
NO.	Name		Min	M-A	M-A	M-A	OR	DR	TOT	PF	FD	IP	AS	10	31	BS	BA	+/-
22	Jordan Minor	F	26:29	5-8	0-0	6-8	2	3	5	3	4	16	2	1	2	0	1	4
2	Reece Beekman	G	37:48	6-13	2-3	2-3	0	4	4	0	3	16	4	4	4	0	0	3
4	Andrew Rohde	G	24:59	0-4	0-3	0-0	0	2	2	1	1	0	3	0	1	0	0	6
11	Isaac McKneely	G	34:21	3-8	0-2	2-2	0	2	2	1	1	8	3	1	1	0	0	7
13	Ryan Dunn	G	25:46	3-4	0-0	0-0	1	6	7	2	2	6	0	1	1	1	0	3
1	Dante Harris		16:57	2-5	0-2	1-3	0	2	2	3	2	5	5	0	1	1	0	5
0	Blake Buchanan		11:22	4-5	0-0	0-0	1	2	3	0	1	8	1	0	0	0	0	7
34	Jacob Groves		14:49	2-5	2-4	0-0	1	2	3	1	0	6	0	0	0	0	0	2
35	Leon Bond III		04:54	0-1	0-0	0-0	0	1	1	0	0	0	0	0	0	0	0	6
10	Taine Murray		02:34	0-1	0-0	0-0	0	0	0	0	0	0	0	0	0	0	0	-3
Tear	n						0	4	4			0		0				
Tota	ls			25-54	4-14	11-16	5	28	33	11	14	65	18	7	10	2	1	8
										•			Te	chn	ical	Foul	s::N	ONE

					Tecl	nnical	Fouls::	۷C
Points from	VAT	UVA	ĺ	Period	by P	eriod S	coring	ĺ
urnovers	6	6			1st	2nd	TOT	
Paint	20	36			40			
Second Chance	6	8		VAT	18	39	57	
ast Breaks	17	4		UVA	25	40	65	
Ponoh	12	10		UVA	25	40	65	

# **GAME 18: NC STATE**



Official Basketball Box Score - Final
Virginia Tech at NC State 11/20/24 PNC Arena, I 2023-24 Men's Bask

Officials: Roger Ayers, Tommy Morrissey, Sean Hull

Shooting By Per 1st FG% 15-31 3PT% 2-7 FT% 0-0 2nd FG% 11-29 3PT% 4-11 FT% 20-24 GM FG% 26-60 3PT% 6-18 FT% 20-24

28.6% 0% 37.9% 36.4% 83.3% 43.3% 33.3% 83.3%

				FG	3P	FT	Re	bou	nds	Fo	uls					Blo	cks		Shooti	ng By Pe	riod
NO.	Name		Min	M-A	M-A	M-A					FD	TP	AS	то	ST	BS	BA	+/-	1st FG%	11-25	44.0%
31	Robbie Beran	F	24:44	3-4	1-1	4-4	0	3	3	3	2	11	0	1	2	1	0	7	3PT%	3-7	42.9%
15	Lynn Kidd	С	23:57	6-8	0-0	2-2	0	6	6	1	2	14	3	1	2	0	1	-2	FT%	8-9	88.9%
0	Hunter Cattoor	G	33:22	4-8	3-6	8-10	0	4	4	1	6	19	2	1	1	0	1	5	2 <sup>nd</sup> FG%	15-24	62.5%
2	MJ Collins	G	29:24	3-9	1-3	0-0	1	2	3	1	1	7	1	3	1	0	0	8	3PT%	6-12	50.0%
3	Sean Pedulla	G	36:11	5-10	1-3	2-3	0	2	2	3	5	13	9	7	0	0	1	8	FT%	15-19	78.9%
4	Mekhi Long		13:42	0-2	0-1	0-0	0	3	3	3	0	0	1	0	0	0	1	-2	GM FG%	26-49	53.1%
34	Mylyjael Poteat		15:04	1-2	0-0	6-8	1	1	2	2	4	8	0	0	1	0	0	8	3PT%	9-19	47.4%
10	Brandon Rechsteiner		02:24	0-0	0-0	0-0	0	1	1	0	0	0	0	4	0	0	0	-1	FT%	23-28	82.1%
23	Tyler Nickel		21:12	4-6	3-5	1-1	0	0	0	2	2	12	0	0	0	0	0	-1	Dead	Ball Rebo	unds: 4,
Tear	n		-	-		-	3	1	4			0		3							
Tota	ls			26-49	9-19	23-28	5	23	28	16	22	84	16	20	7	1	4	6			

			_			_											_	$\overline{}$
				FG	3P	FT	Re	bou	ınds	Fo	uls	тр	۸C	то	ςт	Blo	cks	+/-
NO.	Name		Min	M-A	M-A	M-A	OR	DR	TOT	PF	FD		73	.0	٥.	BS	BA	T/-
30	D.J. Burns Jr.	Ŧ	17:24	3-8	0-0	2-2	1	3	4	4	1	8	3	3	2	1	0	-8
0	DJ Horne	G	34:16	6-13	3-6	1-2	0	0	0	1	1	16	3	4	3	0	1	0
1	Jayden Taylor	G	29:49	4-12	0-4	7-8	0	5	5	5	4	15	1	2	3	0	0	-10
11	Dennis Parker, Jr.	G	17:21	1-3	0-1	1-2	2	0	2	1	1	3	1	0	0	0	0	-5
14	Casey Morsell	G	38:15	4-7	2-3	9-10	3	0	3	3	6	19	2	2	3	1	0	-3
23	Mohamed Diarra		21:19	3-6	0-1	0-0	3	5	8	5	3	6	0	2	1	0	0	1
34	Ben Middlebrooks		10:39	1-5	0-0	0-0	2	1	3	3	0	2	0	3	1	2	0	-4
12	Michael O'Connell		25:35	3-5	0-2	0-0	2	1	3	0	0	6	5	1	1	0	0	1
2	Kam Woods		03:33	0-0	0-0	0-0	0	0	0	0	0	0	0	0	0	0	0	-3
10	Breon Pass		01:50	1-1	1-1	0-0	0	0	0	0	0	3	0	0	0	0	0	1
Tear	n					•	0	4	4			0		1				
Tota	ls			26-60	6-18	20-24	13	19	32	22	16	78	15	18	14	4	1	-6

6-18	20-24	13	19	32	22	16	78	15	18	14	4	1	-6
								Т	echn	ical	Foul	s::N	IONE
Points	from		VT	S	Т	Pe	rio	d by I	Perio	d S	corin	q	
Turno	vers		22	2	5		П	1st	2nd	t	TOT	٦	
Paint			32	3	2	v	_	33	51		84	1	
Secon	d Char	nce	5	1	8	ľ	'	33	51		84		
Fast E	reaks		18	2	0	S		32	46	Т	78	7	
Rench	_		20	1	7	9	١	32	46		78		

# **GAME 19: BOSTON COLLEGE**

VAT UVA

4 (1st 18:34) 13 (2nd 16:25)

Best Scoring Run 8(2<sup>nd</sup> 13:34) 9(2<sup>nd</sup> 16:25)



Biggest lead

Lead Changes Times Tied

Official Basketball Box Score - Final
Boston College at Virginia Tech

Shooting By Pe st FG% 17-28 3PT% 6-12 FT% 4-4 and FG% 9-25 3PT% 2-10 FT% 12-12 iM FG% 26-53 3PT% 8-22 FT% 16-16

60.7% 50.0% 100% 36.0% 20.0% 100% 49.1% 36.4% 100.0%

	ii oonege 71			ora. II																	
				FG	3P	FT	Re	bou	nds	Fo	uls	TP	AS	то.	от	Blo	cks	+/-	Shoot	ing By Pe	riod
NO.	Name	- 10	Min	M-A	M-A	M-A	OR	DR	TOT	PF	FD	11-	AS	10	31	BS	BA	+/-	1st FG%	14-31	45.2%
10	Prince Aligbe	F 2	22:40	4-4	1-1	0-0	0	2	2	0	0	9	2	0	0	0	0	-7	3PT%	3-9	33.3%
12	Quinten Post	F 2	27:19	7-10	1-2	0-1	1	6	7	3	2	15	0	4	3	2	1	3	FT%	2-3	66.7%
21	Devin McGlockton	F 3	34:56	9-13	1-1	0-1	5	5	10	3	3	19	0	2	1	0	0	0	2 <sup>nd</sup> FG%	16-29	55.2%
00	Chas Kelley III	G 2	22:19	0-1	0-1	2-2	0	1	1	0	1	2	2	3	0	0	0	-4	3PT%	3-9	33.3%
3	Jaeden Zackery	G 3	36:01	3-8	0-1	0-0	2	2	4	3	3	6	7	3	1	0	1	-1	FT%	3-6	50%
15	Claudell Harris Jr.	2	25:29	5-16	3-9	1-2	0	4	4	1	2	14	2	2	1	0	2	-5	GM FG%	30-60	50.0%
45	Mason Madsen	1	3:05	0-2	0-1	0-0	0	1	1	0	0	0	0	0	0	0	0	-6	3PT%	6-18	33.3%
2	Armani Mighty	1	0:21	2-3	0-0	2-3	2	0	2	2	2	6	1	1	1	0	0	-3	FT%	5-9	55.6%
13	Donald Hand Jr.	0	7:50	0-3	0-2	0-0	0	1	1	1	1	0	0	0	0	0	0	-2	Dead	Ball Rebo	unds: 3,
Tear	n					•	3	0	3			0		0							
Tota	ls			30-60	6-18	5-9	13	22	35	13	14	71	14	15	7	2	4	-5			
													Т	echr	nical	Fou	ls::N	ONE			

				FG	3P	FT	Re	hou	nds	Fο	uls					Blo	rke	
NO.	Name		Min	M-A	M-A	M-A		DR	TOT			TP	AS	то	ST	BS	BA	+/
31	Robbie Beran	F	34:28	3-5	1-2	2-2	1	1	2	3	1	9	2	1	1	0	0	3
15	Lynn Kidd	С	24:59	4-9	0-0	2-2	0	5	5	2	2	10	0	1	2	1	0	1
0	Hunter Cattoor	G	35:32	4-6	3-5	6-6	0	3	3	1	5	17	3	2	3	1	0	1
2	MJ Collins	G	33:10	5-12	1-6	0-0	0	1	1	0	1	11	3	1	1	0	0	6
3	Sean Pedulla	G	36:48	5-13	2-7	4-4	0	6	6	5	3	16	4	6	1	1	1	4
34	Mylyjael Poteat		14:55	3-4	0-0	2-2	3	1	4	2	1	8	1	0	0	1	0	4
23	Tyler Nickel		20:08	2-4	1-2	0-0	0	0	0	1	0	5	3	0	0	0	1	6
Tean	n						1	0	1			0		0				
Tota	ls			26-53	8-22	16-16	5	17	22	14	13	76	16	11	8	4	2	5
													Te	chn	ical	Foul	s::N	n

	Eagles	Hokies	P
Biggest lead	3 (1 <sup>st</sup> 17:30)	13 (1st 3:25)	T
Best Scoring Run	5(1st 17:30)	8(1st 3:25)	Р
Lead Changes	- 2	2	S
Times Tied		3	Fa
Time with Lead	01:53	35:37	В

Points from	Eagles	Hokies	Period by	/ Per	iod S	coring
urnovers	10	19		1st	2nd	TOT
Paint	44	28		33	38	74
Second Chance	11	4	Eagles	33	38	71
ast Breaks	4	6	Hokies	44	32	76
Bench	20	13	nokies	44	32	10

# **GAME 20: GEORGIA TECH**

14 (2<sup>nd</sup> 2:21) 6 (1<sup>st</sup> 17:23)

Best Scoring Run 8(1<sup>st</sup> 15:04) 8(2<sup>nd</sup> 1:37)

19:46



Biggest lead

Lead Changes

Biggest lead

Lead Changes Times Tied
Time with Lead

Official Basketball Box Score - Final Georgia Tech at Virginia Tech

Shooting By Period

1st FG% 17-33 51.5%
3PT% 5-14 35.7%
FT% 5-5 100%
2nd FG% 15-25 60.0%
3PT% 7-13 53.8%
FT% 10-12 83.3%
GM FG% 32-58 55.2%
3PT% 12-27 44.4%
FF% 15-17 88.2%
Deat Blackbourter 1.

seorg	gia Tech - 67		He	cord: 9-			-			-		_	_			ъ.	_	_			
				FG	3P	FT			nds			TP	AS	то	ST		cks	+/-		ng By Pe	
NO.	Name		Min	M-A	M-A	M-A	OR	DR	TOT	PF	FD		~5	.0	٥.	BS	BA	T/-	1st FG%	10-34	29.4%
11	Baye Ndongo	F	28:39	7-13	0-0	2-5	5	4	9	2	4	16	0	1	0	2	0	-13	3PT%	5-13	38.5%
23	Ibrahima Sacko	F	06:38	0-0	0-0	0-0	0	0	0	0	0	0	0	0	0	0	0	-10	FT%	3-5	60%
2	Naithan George	G	32:13	3-10	1-2	0-0	2	0	2	1	1	7	8	1	0	0	0	-10	2 <sup>nd</sup> FG%	15-32	46.9%
13	Miles Kelly	G	26:10	4-9	1-3	2-2	0	3	3	2	4	11	1	0	1	1	0	-13	3PT%	3-9	33.3%
14	Kowacie Reeves Jr.	G	25:13	2-10	2-6	0-0	0	0	0	0	1	6	1	1	0	0	1	-25	FT%	6-9	66.7%
1	Kyle Sturdivant		17:48	3-10	1-4	2-2	1	2	3	2	1	9	3	1	1	0	0	-13	GM FG%	25-66	37.9%
3	Dallan "Deebo" Coleman		10:52	1-4	1-3	0-0	0	4	4	2	1	3	0	0	0	0	1	-3	3PT%	8-22	36.4%
5	Tafara Gapare		11:05	0-2	0-1	0-0	0	0	0	0	1	0	0	0	0	0	0	-14	FT%	9-14	64.3%
12	Tyzhaun Claude		23:33	3-3	0-0	2-3	3	0	3	4	3	8	0	1	0	2	0	-7	Dead	Ball Rebo	unds: 3,
24	Amaree Abram		06:46	0-1	0-0	1-2	0	0	0	0	1	1	0	0	0	0	0	-14			
4	Carter Murphy		11:03	2-4	2-3	0-0	0	1	1	3	0	6	1	0	0	0	1	2			
Tear	n						2	4	6			0		0							
Tota	ls			25-66	8-22	9-14	13	18	31	16	17	67	14	5	2	5	3	-24			
												Tech	nica	l Fo	uls:(	Claud	de 2 <sup>n</sup>	d1:32			

												CIII	iicai	· ou	13.0	iauu		1.02
Virgi	nia Tech - 91		Re	cord: 13	3-7 (5-4)													
				FG	3P	FT	Re	bοι	ınds	Fo	uls	70	AS	τ0	СТ	Blo	cks	+/-
NO.	Name		Min	M-A	M-A	M-A	OR	DR	TOT	PF	FD	IP	AS	10	31	BS	BA	+/-
31	Robbie Beran	F	26:27	4-7	1-3	5-6	1	8	9	3	3	14	2	1	0	0	0	20
15	Lynn Kidd	С	15:32	7-9	0-0	4-4	3	1	4	4	3	18	1	1	0	0	1	4
0	Hunter Cattoor	G	38:07	4-7	3-6	0-1	0	4	4	3	3	11	5	1	1	0	0	21
2	MJ Collins	G	33:39	3-9	1-4	0-0	0	3	3	1	0	7	4	2	1	0	1	20
3	Sean Pedulla	G	35:25	3-8	3-6	0-0	0	2	2	1	3	9	5	1	0	0	0	18
34	Mylyjael Poteat		23:17	6-9	0-0	6-6	1	5	6	2	3	18	1	1	0	2	3	15
23	Tyler Nickel		22:07	4-7	3-6	0-0	1	2	3	2	0	11	3	0	0	1	0	6
10	Brandon Rechsteiner		01:32	0-1	0-1	0-0	0	0	0	0	0	0	0	0	0	0	0	3
13	Jaydon Young		01:32	0-0	0-0	0-0	0	1	1	1	0	0	1	0	0	0	0	3
5	Patrick Wessler		01:11	0-0	0-0	0-0	0	0	0	0	0	0	0	0	0	0	0	5
11	John Camden		01:11	1-1	1-1	0-0	0	1	1	0	0	3	1	0	0	0	0	5
Tear	n		•	•	•	•	2	2	4			0		0				
Tota	ls			32-58	12-27	15-17	8	29	37	17	15	91	23	7	2	3	5	24

GT Hokies 3 (1st 17:36) 24 (2nd 0:27)

36:42 Bench

Best Scoring Run 7(2<sup>nd</sup> 10:58) 11(2<sup>nd</sup> 4:34)

Time with Lead 00:44

	1-1	0-0	0	1	1	0	0	3	1	0	0	0	0	5
			2	2	4			0		0				
	12-27	15-17	8	29	37	17	15	91	23	7	2	3	5	24
									Τe	chn	ical F	oul	s::N	ONE
ı			_		1									
l	Points	from		GT	Hol	cles	P	erio	d by	Per	iod S	1006	ing	
l	Turnov	/ers		10	4	1	ΙF			1st	2nd	T	TC	
I	Paint		П	30	3	6	۱ħ					١,		
I	Secon	d Chanc	ce	14	9	9		GT	1	28	39	1 6	37	
I	Fast B	reaks		4	(	)	Г	Hoki		44	47		91	
	Bench			27	3	2	Ľ	HUKI	ยร	44	+	Ľ	71	

42

# **BOX SCORES**

# **GAME 21: DUKE**

# NC44

Biggest lead

Lead Changes Times Tied

Best Scoring Run 12(1st 9:42) 8(1st 0:58)

Time with Lead 32:58 06:05

Official Basketball Box Score - Final **Duke at Virginia Tech** 01/29/24 Cassel Colseum, Blacksburg, Va. 2023-24 Men's Basketball

Game Time: 7:01 PM Game Duration: 1:52 Attendance: 8,925

Duke	- 77	Re	cord: 16	-4 (7-2)	)															
			FG	3P	FT	Re	bou	nds	Fo	uls	тп	40	то	ст	Blo	cks	+/-	Shooti	ng By Pe	eriod
NO.	Name	Min	M-A	M-A	M-A	OR	DR	TOT	PF	FD	11-	AS	10	31	BS	BA	+/-	1st FG%	15-29	51.7%
25	Mark Mitchell F	31:07	4-6	0-0	0-0	2	6	8	2	1	8	1	6	0	2	1	7	3PT%	5-9	55.6%
30	Kyle Filipowski C	30:38	6-9	0-1	2-5	1	7	8	4	4	14	2	3	1	0	0	3	FT%	0-0	0%
0	Jared McCain G	38:28	3-10	1-6	2-2	1	9	10	2	1	9	3	0	0	0	1	7	2 <sup>nd</sup> FG%	16-27	59.3%
1	Caleb Foster G	14:50	3-6	2-2	0-0	0	0	0	2	1	8	2	1	0	0	0	3	3PT%	4-8	50.0%
5	Tyrese Proctor G	37:37	5-8	2-3	0-0	0	3	3	1	0	12	5	2	0	0	0	8	FT%	6-10	60%
3	Jeremy Roach	29:05	5-11	4-5	2-2	0	0	0	3	1	16	4	2	0	0	-1	12	GM FG%	31-56	55.4%
15	Ryan Young	14:30	5-6	0-0	0-1	3	2	5	4	2	10	2	0	0	1	0	9	3PT%	9-17	52.9%
13	Sean Stewart	03:45	0-0	0-0	0-0	1	0	1	0	0	0	0	0	0	0	0	1	FT%	6-10	60.0%
Tear	n					2	1	3			0		0					Dead	Ball Rebo	ounds: 3, 2
Tota	ls		31-56	9-17	6-10	10	28	38	18	10	77	19	14	1	3	3	10			

•	• • •		,	-		
T	achn	ical	Foul	s::N0	JVIE	

Virgi	nia Tech - 67		Red	cord: 13	-8 (5-5)	)															
				FG	3P	FT	Re	bou	nds	Fo	uls	тр	AS	то	ет	Blo	cks	+/-	Shoo	ting By P	eriod
NO.	Name		Min	M-A	M-A	M-A	OR	DR	тот	PF	FD	IP	AS	10	31	BS	BA	+/-	1st FG%	11-26	42.3%
31	Robbie Beran	F	31:34	3-7	1-5	0-0	0	2	2	3	1	7	3	0	1	1	1	-8	3PT%	3-11	27.3%
15	Lynn Kidd	С	22:50	5-9	0-0	2-2	0	4	4	2	2	12	1	0	0	1	0	1	FT%	4-4	100%
0	Hunter Cattoor	G	39:28	5-8	2-4	3-3	0	0	0	1	4	15	0	0	1	0	0	-11	2 <sup>nd</sup> FG%	15-32	46.9%
2	MJ Collins	G	33:57	7-13	3-6	0-0	0	2	2	0	1	17	3	1	0	1	0	-3	3PT%	3-11	27.3%
3	Sean Pedulla	G	38:28	4-15	0-6	4-5	0	3	3	2	7	12	6	1	1	0	0	-10	FT%	5-8	62.5%
23	Tyler Nickel		16:33	0-1	0-1	0-0	0	2	2	0	0	0	1	0	1	0	0	-8	GM FG%	26-58	44.8%
34	Mylyjael Poteat		17:10	2-5	0-0	0-2	3	3	6	2	3	4	1	2	0	0	2	-11	3PT%	6-22	27.3%
Tear	n				•		1	0	1			0		0		•			FT%	9-12	75.0%
Tota	ls			26-58	6-22	9-12	4	16	20	10	18	67	15	4	4	3	3	-10	Dea	d Ball Reb	ounds: 1, 0
													_			_		ONE			

						1	0	1			0		0				
			26-58	6-22	9-12	4	16	20	10	18	67	15	4	4	3	3	-1
												T	echn	ical	Fo	uls::N	10
	Devils	Hoki		Points	from	l	De	vils	Hoki	es	Per	iod l	oy Pe	rio	d Sc	coring	ī
	14 (2 <sup>nd</sup> 1:21)			Turno	vers			7	-11				1st	2	nd	TOT	1
Run	12(1st 9:42)	8(1 <sup>st</sup> 0	:58)	Paint			4	2	36		_	evils	35	Т	42	77	1
3	1			Secon				5	8		0	eviis	33	1	42	- //	
	0	)		Fast E	reaks	•		5	2		п,	kies	29	Τ,	38	67	1
d	32:58	06:0	5	Bench	1		2	6	4		п	Kies	23	,	30	57	

# **GAME 22: MIAMI**



Official Basketball Box Score - Final Virginia Tech at Miami (FL) 2203/24 Watsco Center, Coral Gables, Fla. 2023-24 Men's Basketball

Game Time: 12:00 PM Game Duration: 2:04 Attendance: 7,234

Officials: Raymie Styons, A.J. Desai, Sean Hull

Virgir	nia Tech - 74		Re	cord: 13	-9 (5-6)																
				FG	3P	FT	Re	ebou	nds	Fo	uls	Ŧ	•	то	ОТ.	Blo	cks	+/-	Shooti	ng By Pe	riod
NO.	Name		Min	M-A	M-A	M-A	OR	DR	тот	PF	FD	IP	AS	10	31	BS	ВА	+/-	1 <sup>st</sup> FG%	14-30	46.79
31	Robbie Beran	F	29:33	4-5	1-2	1-2	2	1	3	2	2	10	3	0	0	1	0	-8	3PT%	5-14	35.79
15	Lynn Kidd	С	23:36	3-5	0-0	0-0	1	10	11	3	0	6	1	2	1	1	1	1	FT%	2-4	509
0	Hunter Cattoor	G	37:21	6-13	5-11	2-3	1	0	1	4	5	19	3	0	0	0	0	-7	2 <sup>nd</sup> FG%	14-28	50.09
2	MJ Collins	G	33:24	0-5	0-3	0-0	0	3	3	1	0	0	3	0	1	0	0	-4	3PT%	6-16	37.59
3	Sean Pedulla	G	35:41	8-18	3-10	2-6	2	3	5	4	4	21	5	7	1	0	0	-6	FT%	5-10	509
34	Mylyjael Poteat		15:09	3-4	0-0	2-3	0	1	1	4	2	8	0	1	2	0	1	-7	GM FG%	28-58	48.39
23	Tyler Nickel		23:16	4-8	2-4	0-0	1	1	2	4	1	10	0	1	2	0	1	-6	3PT%	11-30	36.79
13	Jaydon Young		01:58	0-0	0-0	0-0	0	0	0	0	0	0	0	0	0	0	0	-3	FT%	7-14	50.09
Tear	n						0	2	2			0		0					Dead	Ball Rebo	ounds: 3
Tota	ıls			28-58	11-30	7-14	7	21	28	22	14	74	15	11	7	2	3	-8			

3PT% FT%	5-14 2-4	35.7% 50%
2 <sup>nd</sup> FG%	14-28	50.0%
3PT%	6-16	37.5%
FT%	5-10	50%
GM FG%	28-58	48.3%
3PT%	11-30	36.7%
FT%	7-14	50.0%
Dead	Ball Rebo	ounds: 3. 0

														CIIII	icai	Foul	514	OIVE			
Miam	i (FL) - 82		Re	cord: 15	5-7 (6-5	)															
				FG	3P	FT	Re	bou	nds	Fo	uls	τn	2	то	ОТ.	Blo	cks	+/-	Shooti	ng By Pe	riod
NO.	Name		Min	M-A	M-A	M-A	OR	DR	TOT	PF	FD	IP	AS	10	51	BS	BA	+/-	1 <sup>st</sup> FG%	9-26	34.6%
15	Norchad Omier	F	26:17	5-7	0-0	6-6	0	7	7	5	4	16	1	3	1	1	0	17	3PT%	3-7	42.9%
0	Matthew Cleveland	G	32:44	4-9	1-2	6-6	5	8	13	3	4	15	0	3	0	0	0	3	FT%	5-6	83.3%
5	Wooga Poplar	G	34:05	1-5	1-2	4-4	1	3	4	1	2	7	2	0	1	0	0	13	2nd FG%	15-27	55.6%
7	Kyshawn George	G	34:03	5-8	2-2	4-5	2	3	5	1	3	16	2	2	4	1	1	10	3PT%	4-9	44.4%
24	Nijel Pack	G	35:08	4-15	1-5	5-6	0	1	1	1	5	14	2	2	1	0	1	-2	FT%	22-23	95.7%
4	Bensley Joseph		21:31	5-7	2-4	2-2	1	1	2	2	2	14	1	0	0	1	0	8	GM FG%	24-53	45.3%
10	Paul Djobet		03:44	0-2	0-1	0-0	0	0	0	0	1	0	0	0	0	0	0	2	3PT%	7-16	43.8%
1	Michael Nwoko		05:10	0-0	0-0	0-0	0	0	0	1	1	0	0	0	0	0	0	-2	FT%	27-29	93.1%
23	AJ Casey		07:18	0-0	0-0	0-0	0	1	1	0	0	0	0	1	0	0	0	-9	Dead	Ball Rebo	unds: 0. 1
Tear	n						1	2	3			0		0							
Tota	ıls			24-53	7-16	27-29	10	26	36	14	22	82	8	11	7	3	2	8			
							•						Te	echn	ical	Foul	s::N	ONE			

Shooti	ng By Pe	erioa
1 <sup>st</sup> FG%	9-26	34.6%
3PT%	3-7	42.9%
FT%	5-6	83.3%
2 <sup>nd</sup> FG%	15-27	55.6%
3PT%	4-9	44.4%
FT%	22-23	95.7%
GM FG%	24-53	45.3%
3PT%	7-16	43.8%
FT%	27-29	93.1%
Dead	Ball Rebo	unds: 0,

	VaT	MIA	Points from	VaT	MIA				
Biggest lead	10 (1st 0:37)	9 (2 <sup>nd</sup> 0:49)	Turnovers	13	14	Period	by P	eriod S	Scoring TOT
Best Scoring Run				32	26				
Lead Changes	8		Second Chance	10	16	VaT	35	39	74
Times Tied	5		Fast Breaks	3	9	MIA	26	56	82
Time with Lead	21:09	16:17	Bench	18	14	IVIIA	20	30	02

**GAME 23: NOTRE DAME** 

**GAME 24: FLORIDA STATE** 



HUNTER CATTOOR
GR. • G • 6-3 • 200
ORLANDO, FLA.
BISHOP MOORE



MJ COLLINS
SO. • G • 6-4 • 195
CLOVER, S.C.
COMBINE ACADEMY



SEAN PEDULLA
JR. • G • 6-1 • 195
EDMOND, OKLA.
EDMOND MEMORIAL



MEKHI LONG GR. • F • 6-7 • 200 BRYANS ROAD, MD. OLD DOMINION



PATRICK WESSLER
R-FR. • C • 7-0 • 255
MATTHEWS, N.C.
COMBINE ACADEMY



BRANDON RECHSTEINER
FR. • G • 6-1 • 185
ACWORTH, GA.
ETOWAH



JOHN CAMDEN R-SO. • F • 6-8 • 220 DOWNINGTOWN, PA. BREWSTER ACADEMY



JAYDON YOUNG FR. • G • 6-4 • 205 GOLDSBORO, N.C. GREENSBORO DAY SCHOOL



LYNN KIDD SR. • C • 6-10 • 235 GAINESVILLE, FLA. CLEMSON



TYLER NICKEL SO. • G/F • 6-7 • 220 HARRISONBURG, VA. NORTH CAROLINA



ROBBIE BERAN GR. • F • 6-9 • 215 RICHMOND, VA. NORTHWESTERN



MICHAEL WARD SO. • G • 6-2 • 175 BETHESDA, MD. WALT WHITMAN



MYLYJAEL POTEAT SR. • F • 6-9 • 265 REIDSVILLE, N.C. RICE



CONNER VENABLE FR. • G • 6-3 • 190 WASHINGTON, D.C. THE HEIGHTS SCHOOL



MIKE YOUNG
HEAD COACH
5TH SEASON



J.D. BYERS
ASSISTANT COACH
1ST SEASON



KEVIN GILTNER
ASSISTANT COACH
5TH SEASON



CHRISTIAN WEBSTER
ASSISTANT COACH
8TH SEASON