NOTRE DAME BASEBALL

Fighting Irish Media

Claire Kramer • ckramer@nd.edu

913-952-6454 (cell)

GAMES NO. 47-49

	SERIES AT A GLANCE											
Date	Time (ET)	Opponent	Location	Probable Starters/Result	τν							
May 10	6:30 PM	Toledo	Jake Kline Field at Frank Eck Stadium	RHP DJ Helwig vs. TBA	None							
May 11	2 PM	Toledo	Jake Kline Field at Frank Eck Stadium	RHP Matt Bedford vs. TBA	ACCNX							
May 12	1 PM	Toledo	Jake Kline Field at Frank Eck Stadium	RHP Rory Fox vs. TBA	None							

THE COACHES											
	Record at Program	Years at Program	Career Record (Seasons)	Alma Mater							
Shawn Stiffler (Notre Dame John P. and Catherine Murphy Head Baseball Coach)	55-45	Two (2023-24)	395-243 (12 seasons)	George Mason '01							
Mike Bell (Toledo)	109-125	Five (2020-24)	109-125 (Five seasons)	Ohio Dominican '99							

	BY THE N	UMBERS					
1	Notre Dame leads the nation in fielding percentage, boasting a .984 rate with 1,189 putouts, 416 assists and just 26 errors.	15	Notre Dame's 15 home runs in the weekend series at Tennessee Tech were more than any team in Division I baseball over the course of that week, and in fewer games than any of the other teams in the Top 10 of				
2	Shawn Stiffler is in his second season with the Irish, after leading Notre Dame to a 30-24 season in 2023. He owns a 395-243 career record. Stiffler came to South Bend after spending the 10 seasons at the helm of the VCU program, following the departure of current Florida State head coach Link Jarrett after	19	that category that weekend.The Irish introduce 19 newcomers, featuring 10 freshmen and nine grad transfers, to the 2023 roster.				
	the 2022 series and College World Series run. INF Estevan Moreno is the only player in Division I baseball to hit three home runs in two separate games this season. Moreno hit three home	41	INF Connor Hincks leads the ACC in fielding double plays this season with 41. The next-closest individual has 31. Notre Dame has turned 42 double plays this season, ranking first in the ACC.				
3	runs in the 15-11 Saturday win at Tennessee Tech and in the 11-2 mid- week victory at home vs. Purdue. He tied a program record for home runs in a single game with both performances. He has achieved the feat three times, the most of any Irish player in program history (also hit three April 21, 2023 vs. Virginia).	43	Notre Dame scored 43 runs in the series at Tennessee Tech (14-3 game one, 15-11 game two, 14-11 game three). It marked just the third time Notre Dame has scored 40 runs in three straight games against a single team since 2001 (the team scored 40 against Rutgers over three games in 2006 and 42 against Wake Forest over three games in 2022).				
5	INF Connor Hincks ranks T-second in the ACC in triples with five. Hincks, in his first year of a regular starting role, has 21 extra-base hits thus far this season, adding 10 doubles and seven home runs. He was a double shy of hitting for the cycle in the 7-6 win over Valparaiso (April 16, 2024).	52	Notre Dame is ranked No. 52 in the RPI headed into the weekend. The Irish have played six teams this season that are ranked in the Top 50: No. 4 Clemson, No. 6 North Carolina, No. 7 Florida State, No. 11 Wake Forest, No. 24 NC State, No. 43 Virginia Tech,				
5	Five of Notre Dame's 2024 opponents are ranked in the Top 25 (D1Baseball): No. 2 Clemson, No. 8 Florida State, No. 11 North Carolina, No. 12 Wake Forest and No. 23 NC State	48	D1Baseball tabbed OF T.J. Williams as No. 48 on the publication's Midseason Top 100 Outfielders List. This season, Williams is batting .340 with 52 hits, eight home runs and 28 RBI.				
13	RHP Matt Bedford has been a consistent starter for the Irish, leading all ACC players this season with 13 starts.	100	Perfect Game ranked two Irish players in their Top 100 Lists for each class. David Lally Jr. ranked No. 69 among the nation's sophomores, and Jack Penney came in at No. 71 among juniors				
14	INF Estevan Moreno came in at No. 14 on D1Baseball's Top 50 Second Basemen through Week 12 list.		and Jack Penney came in at No. 71 among juniors.				



AT A GLANCE

NCAA RANKING SUMMARY

NCAA Statistics

Notre Dame - 2023-24 Baseball Ranking Summary thru games 05/05/2024

	National	Conference			., Conference		
Statistic	Rank		Value	National Leader	Value	Leader	Value
Base on Balls (295 ranked)	203	14	193	South Carolina Troy	319	Wake Forest	310
Batting Average (295 ranked)	170	13	0.274	Austin Peay	0.358	3 Virginia	0.337
Double Plays (295 ranked)	19	1	42	Michigan	53	Notre Dame	42
Double Plays Per Game (295 ranked)	18	1	0.91	Michigan	1.10	Notre Dame	0.91
Doubles (295 ranked)	70	8	93	Austin Peay	130	Virginia	118
Doubles Per Game (295 ranked)	76	8	2.02	Columbia	2.98	8 Virginia	2.51
Earned Run Average (295 ranked)	129	9	5.86	Lamar University	3.26	North Carolina	4.02
Fielding Percentage (295 ranked)	1	1	0.984	Notre Dame	0.984	Notre Dame	0.984
Hit Batters (295 ranked)	138	2	62	Saint Peter's	120	Wake Forest	70
Hit by Pitch (295 ranked)	115	3	65	UC Irvine	132	2 Duke	69
Hits (295 ranked)	157	11	426	Austin Peay	613	8 Virginia	574
Hits Allowed Per Nine Innings (295 ranked)	82	8	9.22	Arkansas	6.68	3 Duke	7.06
Home Runs (295 ranked)	36	8	78	Austin Peay	130	Wake Forest	89
Home Runs Per Game (295 ranked)	35	9	1.70	Austin Peay	2.77	Virginia Tech	1.93
On Base Percentage (295 ranked)	192	14	0.374	Austin Peay	0.456	8 Virginia	0.429
Runs (295 ranked)	80	10	344	Austin Peay	523	8 Virginia	454
Sacrifice Bunts (294 ranked)	86	3	22	Western Ky.	65	Boston College	9 36
Sacrifice Flies (295 ranked)	222	13	16	Nicholls	40) Virginia	34
Scoring (295 ranked)	77	10	7.5	Austin Peay	11.1	Virginia	9.7
Shutouts (124 ranked)	124	9	1	Texas A&M	8	Florida St. Virginia	4
Slugging Percentage (295 ranked)	52	10	0.502	Austin Peay	0.675	Virginia Tech	0.570
Stolen Bases (295 ranked)	203	10	40	VMI	161	Louisville	100
Stolen Bases Per Game (295 ranked)	207	10	0.87	VMI	3.16	Louisville	2.13
Strikeout-to-Walk Ratio (295 ranked)	154	13	1.74	Arizona	3.57	Florida St.	2.43
Strikeouts Per Nine Innings (295 ranked)	194	14	7.9	Arkansas	12.2	2 Wake Forest	11.7
Triple Plays (1 ranked)				6 teams tied	1		
Triples (295 ranked)	36	3	14	Wofford	28	Louisville	21
Triples Per Game (295 ranked)	43	4	0.30	Wofford	0.62	2 Louisville	0.45
WHIP (295 ranked)	98	7	1.53	Arkansas	1.14	I Duke	1.31
WL Pct (295 ranked)	116	11	0.543	Texas A&M	0.833	Clemson	0.783
Walks Allowed Per Nine Innings (295 ranked)	117	8	4.52	Arizona	2.53	North Carolina	3.90

NCAA RANKING SUMMARY

Statistic	Player	National (Rank	lational Conference Rank Rank Rank				Conference Leader	Value
Base on Balls (134 ranked)	Jack Penney	91	11	36	Travis Bazzana, Oregon St.	59	Nick Kurtz, Wake Forest	58
Base on Balls Per Game (147 ranked)	Jack Penney	136	13	0.78	Nick Kurtz, Wake Forest	1.38	Nick Kurtz, Wake Forest	1.38
Batting Average (248 ranked)					Charlie Condon, Georgia	0.459	Ben Watson, Virginia Tech	0.420
Complete Games (36 ranked)					Mason Martinez, Grambling	4	Cameron Jones, Georgia Tech Gage Ziehl, Miami (FL)	2
Doubles (117 ranked)	Estevan Moreno	48	2	17	Brandon Eike, VCU Carlos Martinez, UMass Lowell	24 24	Gavin Kilen, Louisville	19
Doubles Per Game (149 ranked)	Estevan Moreno	34	2	0.40	Carlos Martinez, UMass Lowell	0.53	Gavin Kilen, Louisville	0.42
Earned Run Average (200 ranked)					Hagen Smith, Arkansas	1.36	Jamie Arnold, Florida St.	2.37
Games Started (19 ranked)	Matt Bedford	4	1	13	Chase Hennessey, Utah Valley	22	Matt Bedford, Notre Dame	13
Hit Batters (142 ranked)					Jacob Riordan, San Diego St.	22	Rafe Schlesinger, Miami (FL)	16
Hit By Pitch Per Game (150 ranked)	TJ Williams	82	4	0.35	Luke Beckstein, Northeastern	0.70	Kyle Wolff, Boston College	0.43
Hit by Pitch (122 ranked)	TJ Williams	71	4	15	JT Landwehr, Mount St. Mary's	31	Kyle Wolff, Boston College	20
Hits (146 ranked)					Joshua Kuroda-Grauer, Rutgers	85	Ben Watson, Virginia Tech	76
Hits Allowed Per Nine Innings (150 ranked)					Hagen Smith, Arkansas	3.95	Chase Burns, Wake Forest	5.28
Hits Per Game (149 ranked)					Joshua Kuroda-Grauer, Rutgers		Ben Watson, Virginia Tech	1.69
Home Runs (149 ranked)	David Glancy	149	19	13	Charlie Condon, Georgia		Drew Burress, Georgia Tech	20
Home Runs Per Game (150 ranked)	David Glancy	150	18		Charlie Condon, Georgia		Nick Kurtz, Wake Forest	0.45
On Base Percentage (150 ranked)	Barria Glarioj			0.00	Corey Collins, Georgia		Nick Kurtz, Wake Forest	0.532
Pitching Appearances (122 ranked)	Nate Hardman	78	10	22	Hunter Holmes, Wichita St.		Will Ray, Wake Forest	27
Runs (142 ranked)	Jack Penney	70	8		Lyle Miller-Green, Austin Peay	1	Vance Honeycutt, North Carolina	64
Runs Batted In (142 ranked)	ousier enney				Brooks Bryan, Troy		James Tibbs III. Florida St.	70
Runs Batted In Per Game (150 ranked)					Brooks Bryan, Troy		James Tibbs III, Florida St.	1.56
Runs Per Game (147 ranked)	Jack Penney	83	12	1 15	Lyle Miller-Green, Austin Peay	-	Vance Honeycutt, North Carolina	1.42
Sacrifice Bunts (91 ranked)	TJ Williams	91	3		Garrison Weiss. Prairie View		Sam McNulty, Boston College	1.42
Sachice Bunts (91 ranked)	15 Williams	91	3	0	Will Worthington, San Diego	15		12
Sacrifice Bunts Per Game (148 ranked)	TJ Williams	109	5	0.14	Garrison Weiss, Prairie View	0.34	Sam McNulty, Boston College	0.26
Sacrifice Flies (55 ranked)	Estevan Moreno	55	7	5	Matt King, UTSA	10	Griff O'Ferrall, Virginia	9
Saves (529 ranked)	Nate Hardman Bennett Flynn	77 293	5 20		Mason Burns, Western Ky. Ethan Bates, Louisiana Tech	14 14	Charlie Beilenson, Duke	9
Slugging Percentage (250 ranked)	Estevan Moreno	86	11	0.691	Charlie Condon, Georgia	1.105	James Tibbs III, Florida St.	0.830
Stolen Bases (132 ranked)					Jackson Strong, Canisius	38	JT Benson, Louisville	31
Stolen Bases Per Game (150 ranked)					Jackson Strong, Canisius	0.95	JT Benson, Louisville	0.72
Strikeout-to-Walk Ratio (147 ranked)					Kyle Roche, Richmond	27.50	Chase Burns, Wake Forest	6.09
Strikeouts (143 ranked)					Chase Burns, Wake Forest	140	Chase Burns, Wake Forest	140
Strikeouts Per Nine Innings (150 ranked)					Hagen Smith, Arkansas	17.05	Chase Burns, Wake Forest	16.80
Total Bases (150 ranked)					Charlie Condon, Georgia	200	James Tibbs III, Florida St.	142
Toughest to Strike Out (150 ranked)	Tito Flores	83	5	94	Ricky Teel, Winthrop		Griff O'Ferrall, Virginia	12.0
Triples (85 ranked)	Connor Hincks Jack Penney	12 85	2		Ethan Conrad, Marist		Anthony Donofrio, North Carolina	-
Triples Per Game (150 ranked)	Connor Hincks	20	3	0.11	Ethan Conrad, Marist	0.28	Anthony Donofrio, North Carolina	0.14
Victories (146 ranked)					Matthew Matthijs, North Carolina		Matthew Matthijs, North Carolina	11
WHIP (150 ranked)					Trey Yesavage, East Carolina		Chase Burns, Wake Forest	0.89
Walks Allowed Per Nine Innings (150 ranked	1)				Kyle Roche, Richmond		Ethan Darden, Clemson Shea Sprague, North Carolina	1.61 1.61

AT A GLANCE

2024 ACC DDESEASON DANKINGS

TOLEDO SERIES HISTORY

	IOLLDO	JEWIES	1113101/1
TOLEDO	Lead 47-14	33-7 a	t ND 13-7 at UT 1-0 Neutral
5/26/1934	W	7-5	Notre Dame, IN
5/4/1935	W	5-3	Toledo, OH
4/16/1936	W	7-6	Notre Dame, IN
5/1/1936	W	5-4	Toledo, OH
5/15/1947	W	8-5	Notre Dame, IN
6/3/1948	W	7-1	Toledo, OH
5/5/1961	W(14)	3-1	Toledo, OH
4/27/1962	L	8-9	Notre Dame, IN
4/28/1962	W	5-1	Notre Dame, IN
4/19/1963	W	14-3	Toledo, OH
4/20/1963	W	6-3	Toledo, OH
4/17/1964	W	10-6	Toledo, OH
4/9/1965	W	10-1	Notre Dame, IN
4/10/1965	W	8-2	Notre Dame, IN
4/10/1965	W	4-0	Notre Dame, IN
5/20/1966	L	5-7	Toledo, OH
5/12/1967	W	5-4	Toledo, OH
5/13/1967	L	2-4	Toledo, OH
5/10/1968	W	10-7	Notre Dame, IN
5/2/1969	W	16-3	Toledo, OH
5/3/1969	L	4-8	Toledo, OH
5/3/1969	W	1-0	Toledo, OH
4/24/1970	W	7-4	Notre Dame, IN
4/24/1970	W	7-4	Notre Dame, IN
4/25/1970	W	5-4	Notre Dame, IN
4/16/1971	L	1-2	Toledo, OH
4/17/1971	L	3-4	Toledo, OH
4/17/1971	L	5-2 0-2	Toledo, OH
4/7/1974 4/13/1975	W	3-2	Notre Dame, IN Toledo, OH
4/13/19/5	L	3-2 1-6	Toledo, OH
4/11/1976	L	3-13	Notre Dame, IN
4/11/1976	L	3-11	Notre Dame, IN
4/2/1977	L	7-8	Notre Dame, IN
4/2/1977	Ĺ	4-5	Notre Dame, IN
4/6/1992	Ŵ	13-7	South Bend, IN
4/20/1993	Ŵ	5-2	Notre Dame, IN
4/20/1993	W(7)	2-1	Notre Dame, IN
4/7/1994	w	5-3	Notre Dame, IN
4/11/1996	W	8-6	Notre Dame, IN
4/24/1997	W	15-9	Notre Dame, IN
4/23/1998	W	15-4	Notre Dame, IN
4/13/2000	W	6-3	Notre Dame, IN
3/28/2001	W	6-1	Notre Dame, IN
4/17/2002	W	15-4	Notre Dame, IN
3/25/2003	W	8-3	Notre Dame, IN
4/21/2004	W	9-3	Notre Dame, IN
4/5/2005	W	6-2	Notre Dame, IN
4/18/2006	W	8-2	Notre Dame, IN
4/17/2007	W	8-7	Notre Dame, IN
4/15/2008	W	6-1	Notre Dame, IN
4/1/2009	W	11-7	Notre Dame, IN
4/27/2010	W	9-0	Notre Dame, IN
4/3/2012	W	7-3	Notre Dame, IN
4/23/2013	L	3-15	Toledo, OH
4/16/2014	W	4-3	Toledo, OH
4/15/2015	L	0-5	Notre Dame, IN
3/16/2016	W	10-3	Notre Dame, IN
4/12/2017	W	8-3	Notre Dame, IN
2/22/2020	vv	9-2	San Antonio, TX

GUEY ALL PREJEAJUN KANKINUJ										
Atla	ntic									
Rk.	Team	Points (*)								
1.	Wake Forest	95 (10)								
2. 3. 4. 5. 6.	Clemson	79 (2)								
3.	NC State	68								
4.	Florida State	54								
5.	Louisville	48								
6.	Notre Dame	31								
7.	Boston College	17								
Coas	stal									
Rk.	Team	Points (*)								
1	11	00 (7)								
1.	Virginia	88 (7)								
2.	Virginia North Carolina	88 (7) 86 (6)								
<u>2.</u> <u>3.</u>	Virginia North Carolina Duke									
<u>2.</u> <u>3.</u> <u>4.</u>	Duke Miami									
<u>2.</u> <u>3.</u> <u>4.</u> <u>5.</u>	Duke Miami	86 (6) 71 (1)								
<u>1.</u> <u>2.</u> <u>3.</u> <u>4.</u> <u>5.</u> <u>6.</u>	Duke Miami Georgia Tech Virginia Tech	86 (6) 71 (1) 56 40 34								
7.	Duke Miami Georgia Tech	86 (6) 71 (1) 56 40 34 17								

2024	ACC STAN	IDINGS
Atlantic	ACC	Overall
Clemson	17-7	37-10
Florida State	14-9	36-10
NC State	13-10	27-18
Louisville	13-11	29-19
Wake Forest	12-12	33-16
Notre Dame	9-18	25-21
Boston College	8-19	21-25
Coastal	ACC	Overall
North Carolina	17-7	36-11
Virginia	14-10	36-12
Duke	14-10	33-14
Virginia Tech	13-11	31-15
Georgia Tech	12-12	28-18
Miami	8-16	21-26
Pitt	6-18	21-24

2024

- Following the series sweep at Rice, Notre Dame received votes in the National College Baseball Writers Association poll.
- Notre Dame's four wins to begin the season was the program's best start since 2004, when the Irish opened the season 7–0.
- Notre Dame split the four-game series at FIU, going 2-2 in Miami Feb. 23-25.
- The Irish launched several comeback campaigns to earn the series sweep of Tennessee Tech March 1-3. The Irish posted 15 home runs over the weekend, the most of any Division I team that week and in fewer games than the rest of the Top 10. INF Estevan Moreno hit three home runs in Saturday's contest, tying a program record, which he had already matched once before.

- Notre Dame scored 43 runs in the series at Tennessee Tech (14-3 game one, 15-11 game two, 14-11 game three). It marked just the third time Notre Dame has scored 40 runs in three straight games against a single team since 2001 (the team scored 40 against Rutgers over three games in 2006 and 42 against Wake Forest over three games in 2022).
- Notre Dame's home opener was an 11-2 win over Purdue. Moreno set a program record for most career games with three home runs, hitting three bombs in the victory.
- The Irish fell victim to a sweep to open ACC play at Virginia Tech. INF Connor Hincks had a standout weekend for Notre Dame, posting a .417 batting average with five hits, two doubles, two runs scored and three RBI. Three of his hits, two RBI and one run came in Sunday's game. He started all three games at first base for Notre Dame and played a role in two double plays, including an unassisted double play Saturday. In total, Hincks noted 22 putouts, two assists and zero errors on the weekend.
- Notre Dame took both games at Radford 10-3, 11-6. Five Irish batters posted multi-hit games in the first win, while OF Simon Baumgardt hit his first-career grand slam to cement the second win.
- The Irish fell to Florida State in Tallahassee, as the Seminoles continued their unbeaten streak and entered the national rankings after the weekend.
- Notre Dame earned its first ACC series win at home vs. Miami, as pitching was the difference for the Irish in the wins.
- The Irish fell in all three games at No. 22 NC State. After an eight-inning 10-0 loss in the series opener, Notre Dame battled in both games to a tie score in the second game, and a 6-4 lead in the third game, heading to the bottom of the ninth. In both games, NC State posted walk-off hits to take the games.
- The Irish fell to No. 2 Clemson in three close games, including a 10-run comeback beginning in the seventh inning of the Sunday game to send the matchup to extra innings.
- After a dominant 11-2 win over Butler at home, Notre Dame went back on the road to face another ranked team, No. 13 North Carolina and fell in three games to the Tar Heels.
- The Irish bounced back at home with two midweek games vs. Valparaiso and Purdue Fort Wayne. The Irish run-ruled the Mastodons 15-5, and both days saw an Irish batter come within one hit of the cycle, with INF Connor HIncks missing by a double and INF Simon Baumgardt missing by a triple.

- Notre Dame recorded its first ACC sweep of the season going 14-3 (7), 9-4 and 13-0 (7) vs. Boston College. It marked Notre Dame's first run-rule victories of the season. The 13-0 win in the series finale was a combined no-hitter from Fox, McDonough, Cooper and Jacobsen, Notre Dame's first since Brian Piotrowicz on May 11, 1988 vs. Ball State.
- The Irish came back from a midweek and seriesopening loss to take the series from No. 8 Wake Forest, winng Saturday's contest 11-3 and clinging the win Sunday 8-7 with a walkoff homer on the first pitch of the bottom of the ninth from TJ Williams.
- Notre Dame went on the road for the first time in two weeks to Michigan State, taking a 4-3 midweek over the Spartans.
- The Irish took an important ACC series win over Pitt after a series-opening loss on Friday. OF TJ Williams made the catch of the year in college baseball in Friday's matchup, and Notre Dame won the Saturday and Sunday games at 15-8 and 8-6.

New Lineup in 2024

- Notre Dame returns five regular starters from the 2023 lineup in DM Jefferson, Brady Gumpf, TJ Williams, Jack Penney and Estevan Moreno.
- With the graduation of key pieces of the 2023 lineup (and 2022 College World Series team) in Carter Putz, Zack Prajzner, Jack Zyska, and Brooks Coetzee, new faces for the Irish have emerged in the lineup.
- Notre Dame welcomes nine graduate transfers and 10 freshmen to the roster in the 2024 season.

The Outfield

- Notre Dame returns three experienced outfielders in TJ Williams, DM Jefferson and Brady Gumpf. Williams, one of the top defensive centerfielders in college baseball, led the ACC in 2023 in sacrifice bunts (11).
- The three are joined by graduate transfers Tito Flores and David Glancy. Flores is a two-time Big Ten all-tournament team selection, while Glancy led St. John's with 13 home runs in 2023, and is ranked as one of D1Baseball's Top 100 outfielders entering 2024.
- No. 1 Jefferson: Has made 13 starts at DH for the Irish in 2024.
- No. 2 Glancy: Leads the team in home runs

 (13) and ranks second in RBI (42); Hit two home runs in four series this season at Rice, at FIU, at Virginia Tech and vs. Miami. Was responsible for Notre Dame's first home run of the season at Rice. Hit two home runs in the 12-10 (10 innings) loss to Miami, including a grand slam. Also went 4-5

AT A GLANCE

with 4 RBI and hit a home run to give Notre Dame a ninth-inning 6-4 lead in the series finale at No. 22 NC State, but the Irish were unable to hold on.

- No. 6 Williams: A four-year member of the Irish, and a leader on the team, Williams currently paces the Irish with a .340 with 52 hits, eight home runs and 28 RBI. He posted the first multi-home run game of his career with two home runs in the 13-4 win at FIU (2/23/24). He was responsible for the walkoff homer in the win over Wake Forest to clinch the series, and made the catch of the year in college baseball, a Willie Mays-esque over the shoulder diving catch in center field.
- No. 7 Flores: Hit Notre Dame's first grand slam of the season in the ninth inning of the Rice series finale, cementing the sweep.
- No. 16 Bowen: Has appeared in three games and scored two runs this season; marked his first appearance for the Irish at Rice as a pinch runner, and took his first at-bat at Radford.
- No. 21 Gumpf: Ranks third on the team in doubles (10); Hit two doubles in a single game March 9 at Virginia Tech, a single-game career high for the senior; Hit his first home runs of the season at Tennessee Tech, with one homer on Friday (March 1) and one on Sunday (March 3).

The Infield

- Jack Penney and Estevan Moreno will look to build off their success in the infield in 2023. Penney tied for the team lead with 10 home runs before being sidelined by an injury, while Moreno, in a breakout freshman season, became the first Irish player since 2016 to hit three home runs in a single game (4/21/23 vs. Virginia). He has again achieved the feat twice since then, setting a program record.
- The Irish also return Connor Hincks, Casey Kmet, Nick DeMarco and Rory Fox, all of whom saw playing time last season.
- Joining the infield are impact transfers Simon Baumgardt and Josh Hahn. Baumgardt is ranked in D1Baseball's Top 50 third basemen entering 2024.
- No. 3 Moreno: The only player in Division I baseball to hit three home runs in two separate games this season; Hit three home runs in the 15-11 win at Tennessee Tech and the 11-2 win vs. Purdue, tying a program record for home runs in a single game. He has achieved the feat three times, the only Irish player in program history to do so (also hit three homers April 21, 2023 vs. Virginia). Moreno leads the team in doubles (15).
- No. 11 Penney: Leads the team with in runs scored (53) and walks drawn (36) this season.
- No. 12 Hincks: Leads the ACC in fielding double plays (41) and is tied for second in triples (5). Had

a standout weekend for the Irish at Virginia Tech, posting a .417 batting average with five hits, two doubles, two runs scored and three RBI; started all three games at first base for Notre Dame and played a role in two double plays, including an unassisted double play.

- **No. 15 Hahn:** Recorded the go-ahead RBI after being hit by a pitch with the bases loaded in the first game of the series at Rice.
- No. 18 Baumgardt: Has started all 46 games at third base, and ranks third on the team in home runs (10).

Behind the Plate

- With the departure of Vinny Martinez, the catcher position is open entering 2023-24 for the Irish, and multiple players could compete for playing time from the catchers group, which includes senior Tony Lindwedel, junior Joey Spence, and freshmen Carson Tinney, Troy Reader and Davis Johnson.
- No. 8 Tinney: Started 15 games; hit the first homer of his career to score the go-ahead run in the series finale at Rice. Suffered a season-ending ACL injury during the series finale vs. Boston College.
- No. 13 Spence: Started 24 games; posted his first home run of the season at Virginia Tech (March 10).
- No. 28 Lindwedel: Started nine games at catcher, posting his first hit of the season at Radford (March 12).
- No. 55 Johnson: Made his first-career start as a DH in the 15-5 win over Purdue Fort Wayne, scoring his first run in an Irish uniform; saw first collegiate action as a pinch hitter on March 8 at Virginia Tech, and saw first action behind the plate on March 9 at Virginia Tech.

On the Mound

- Matt Bedford, Jack Radel and Rory Fox have earned starting roles over the past few weeks for the Irish, as Caden Spivey, Bennett Flynn and Ricky Reeth have seen significant time as relievers.
- Radek Birkholz also returns for the Irish, and will join transfers Bennett Flynn, Will Jacobsen and Nate Hardman in relief roles for Notre Dame.
- Jack Findlay continues to recover from an injury.
- **Rice:** The Irish started Spivey (Friday), Dennies (Saturday) and Bedford (Sunday). Birkholz (Friday), RHP Tobey McDonough (Saturday) and LHP Ryan Lynch (Sunday) earned the wins.
- Hardman posted two saves on the weekend, a figure which was tied for the ACC lead after the first week.
- FIU: The Irish started Spivey (Friday), Dennies

(Saturday Game One), Bedford (Saturday Game Two) and McDonough (Sunday) at FIU. Flynn and RHP Jack Radel earned the two wins, and Bedford and Hardman absorbed the losses. Radel's win was the first of his college career, while Flynn's win was his first in an Irish uniform. Flynn also earned a save, his first at Notre Dame.

- Tennessee Tech: The Irish started Bedford (Friday), Dennies (Saturday) and Spivey (Sunday) against the Golden Eagles. On Friday, Bedford went three full innings only allowing one hit. Birkholz entered to pitch for his second win, and Flynn got three innings of work, earning a save with an impressive seven strikeouts in nine batters faced. After a rocky start Saturday, Rory Fox secured the win, while Ricky Reeth pitched an impressive four innings with four strikeouts. The Irish got down early on Sunday, but a group effort including Jack Radel's three full innings allowed the Irish to battle back. Keenan Mork secured his first-career win, and Hardman earned the save.
- **Purdue:** Bedford earned the win via the bullpen day setup, going three innings and only allowing two hits and zero runs.
- Virginia Tech: The Irish started Reeth (Friday), McDonough (Saturday) and Bedford (Sunday). All three shouldered losses. Fox and Flynn entered in their respective games for meaningful innings, but the Irish were unable to secure a lead.
- **Radford:** Notre Dame took the bullpen approach at Radford, as 11 different pitchers saw action over the two-game span. Freshman RHP Jack Radel made his first-career start and earned the win on March 12, and RHP Nate Hardman posted a win, his first in an Irish uniform, in the March 13 contest.
- Florida State: The Irish struggled at Florida State, as McDonough, Bedford and Reeth shouldered the losses. Notre Dame's staff showed promise through impressive performances from Radel, Cooper, Fox and Spivey.
- Western Michigan: Radek Birkholz pitched two scoreless innings in relief to earn the win.
- Miami: Notre Dame made a statement on the mound Friday and Saturday, with Spivey and Reeth earning the wins after strong starts from Bedford and Radel. After extra innings on Sunday, Flynn shouldered the loss.
- NC State: Bedford, Radel and Fox again started on the mound for the Irish, with Radel allowing just one run in 4.0 innings of work on Saturday. Bedford, Spivey and Reeth absorbed the losses.
- Clemson: Bedford, Radel and Fox continued in their starting roles against No. 2 Clemson, and got

AT A GLANCE

off to strong starts, but the Irish were unable to hold on. Bedford pitched a career-high 4.2 innings Friday, Radel went a career-high 5.0 innings on Saturday night, and Fox went 4.1 innings with six strikeouts Sunday.

- **Butler:** Cooper earned the win, his first of the season, with a career-high four strikeouts, while RHP Tobey McDonough started for the Irish, going two hitless and scoreless innings.
- North Carolina: Bedford, Radel and Fox started on the mound for Notre Dame, and each shouldered the losses.
- Valparaiso/Purdue Fort Wayne: Against Valpo, Helwig made his first-career start and earned his first-career win on a bullpen day, as Hardman notched his fourth save of the season. Vs. PFW, McDonough struck out five, allowing no walks and only one hit. Jacobsen earned the win with 2.0 innings pitched and three strikeouts, while Lally Jr. put together an impressive performance on the mound, going 2.2 innings and dealing three strikeouts. Mayes made an impact in his firstcareer appearance, striking out two in a complete inning of work.
- Boston College: The story of the weekend was the combined no-hitter in the series finale from Fox, McDonough, Cooper and Jacobsen. It marked the first no-hitter for Notre Dame since Brian Piotrowicz on May 11, 1988 vs. Ball State. Fox pitched 1.2 innings to start, but a comebacker hit his arm and forced him to leave the game. McDonough entered and pitched 3.1 innings, while Cooper and Jacobsen followed with an inning each. Pitching was strong in Friday's and Saturday's wins, as well, as starting pitchers Bedford and Radel earned the wins.
- Wake Forest: Starting pitchers were solid across the board in the series win vs. Wake Forest. Bedford went 5.2 innings on Friday, giving up just one run (unearned). Radel was impressive on Saturday, earning the win with 5.1 IP and five strikeouts. Fox started Sunday with 4.2 IP, and after the game was tied in the eighth, Hardman earned the win.
- Pitt: All three starters went at least four innings in each game of the series, with Reeth pitching the relief performance of the weekend, going four innings with just three hits, no runs, three strikeouts and one walk. McDonough earned the win Saturday, and Fox earned the win Sunday.

John P. And Catherine Murphy Head Baseball Coach

 Shawn Stiffler is in his second season with the Irish, and led Notre Dame to a 30-24 record in his first season. He owns a 395-243 career record.

- Stiffler came to South Bend after spending the last 10 seasons at the helm of the VCU program where he accrued a 340-198 overall record, and dominated the Atlantic 10 with a record of 146-71.
- He was a monumental piece in VCU's success where he turned the Rams into one of the most consistent programs in the country, as it is one of just seven programs nationally to earn 34 or more wins in each of the last eight full seasons.
- In Stiffler's 10-seasons at the helm of the VCU program, the Rams won Atlantic 10 Regular Season Championships in 2017, 2019 and 2021. The 2017 A-10 Regular Season Championship was the first in program history at VCU.
- Stiffler also led VCU to the NCAA Championship Tournament in 2015, 2021 and 2022.
- Stiffler earned American Baseball Coaches' Association (ABCA) East-Region Coach of the Year honors following the 2015 season in which he led VCU to the A-10 Championship and its first-ever Super Regional.
- The 2019 A-10 Coach of the Year guided four Rams to All-American honors, five Freshman All-Americans, 20 ABCA All-Region honorees and 48 All A-10 selections.

Meet the Assistants

- Assistant coach Logan Robbins (position players) enters his second season at Notre Dame and joined the Irish after spending seven seasons at Old Dominion in Norfolk, Virginia.
- Robbins led the Monarch offense to new heights as hitters finished second in Conference USA in 2021 and 2022, hitting a .301 and a .296 team average, respectively.
- In 2021, the Monarchs finish second in the country with 105 home runs, smashing the previous home run record of 67, followed by a 2022 squad that hit 128 home runs as a team, finishing third nationally.
- Robbins offense finished in the top 15 nationally in home runs, home runs per game, scoring and slugging percentage.
- Robbins played at Western Kentucky University and was a 10th round draft pick by the Atlanta Braves in 2011.
- Assistant coach Seth Voltz (pitchers) begins his second season with Notre Dame, having joined the Fighting Irish after spending the 2022 season under Stiffler at VCU, and previously worked as an assistant coach at Wofford College.
- Voltz led the Rams to the 2022 Atlantic 10 Championship, winning 17-consecutive games `Hill Regional where they notched wins over North

AT A GLANCE

Carolina and Georgia.

- VCU finished the 2022 campaign with a 42-20 record, and ranked in the top 20 in Division I in ERA (3.91 – 9th), WHIP (1.29 – 12th) and walks allowed per nine innings (3.12 – 10th).
- Voltz was an assistant coach with the Wofford Terriers from 2017-20.
- He helped the Terriers win the first Southern Conference Regular Season Championship in program history in 2021, after a 36-21 regular season and a 21-9 SoCon record.
- The 492 strikeouts in the 2021 campaign is the second-most in SoCon history and the third-most in program history.
- After graduating from VCU in 2012, where he was a four-year letterwinner under Stiffler, he began his coaching career as the Rams' volunteer coach and then coached as an assistant at UT Martin from 2015-16.

- **Ryan Munger** (position players/catchers) assumes an assistant coach role after serving as Notre Dame's volunteer assistant coach in 2023. Munger served as an assistant coach at Davidson for the previous seven seasons, and was elevated to recruiting coordinator in July of 2018.
- After joining Davidson in the fall of 2013, Munger worked primarily with the catchers and assisted with hitting. In 2022, he helped guide the Wildcats to a 43-13 overall mark, a 20-4 Atlantic 10 Conference record as Davidson earned the 2022 Atlantic 10 Regular Season Championship, finishing a game ahead of Stiffler's VCU team.
- In his time with Davidson, Munger helped lead the program to new heights, winning the most games in a season in program history in 2017, 2018 and further improving that total during the 2022 season. He led the Wildcats to their first-ever conference title in the program's 115-year history in 2017, and was just the

second four-seed to ever sweep an NCAA Regional.

• Munger played baseball at Duke and was a team captain in 2012 and 2013.

			2	024 R	OST	ER		
No.	Name	Pronunciation	CI.	Pos.	Ht.	Wt.	B/T	Hometown/Previous School
1	DM Jefferson		Sr.	OF	6-0	200	L/R	Washington, DC/St. John's
2	David Glancy	glance-ee	Gr.	OF	5-11	200	R/R	Neptune City, NJ/Red Bank Catholic/St. John's
3	Estevan Moreno	more-ay-no	So.	INF	6-3	215	R/R	Hanover Park, IL/ Montini Catholic
5	David Lally Jr.		So.	RHP	6-5	215	R/R	Grand Blanc, MI/Grand Blanc Community
6	TJ Williams		Sr.	OF	5-11	180	R/L	Germantown, MD/Georgetown Prep
7	Tito Flores	TEE-toe	Gr.	OF	6-1	200	R/R	Allen Park, MI/Brother Rice/Michigan
8	Carson Tinney	tinn-ee	Fr.	C	6-3	220	R/R	Castle Pines, CO/Valor Christian
9	Troy Reader	ree-der	Fr.	C	5-11	190	R/R	Tampa, FL/Berkeley Prep
10	Rory Fox		So.	RHP	6-3	200	L/R	Waukesha, WI Catholic Memorial
11	Jack Penney		Jr.	INF	6-1	190	L/R	Wakefield, MA/Phillips Academy
12	Connor Hincks	heenks	Sr.	INF	6-1	200	L/R	Western Springs, IL/Benet Academy/Virginia
13	Joey Spence		Jr.	C	5-10	205	L/R	West Bend, IN/West Bend East
14	Nathan Manning		Gr.	OF	6-0	185	L/R	Mission Viejo, CA/Capistrano Valley/California
15	Josh Hahn	h-ahh-n	Gr.	INF	6-1	215	L/L	Huntington Beach, CA/Huntington Beach/UCLA
16	Drayk Bowen	Drake	So.	INF	6-2	234	R/R	Merrillville, IN/ Andrean
18	Simon Baumgardt	bomb-guardt	Gr.	INF	6-3	200	R/R	Evergreen, CO/Lakewood/Tulane
19	Casey Kmet		Gr.	INF	5-10	210	R/R	Arlington Heights, IL/St. Viator
20	Nick DeMarco		Jr.	INF/RHP	5-11	200	R/R	St. Charles, IL/St. Charles North
21	Brady Gumpf		Sr.	OF	6-2	200	R/R	South Bend, IN/St. Joseph
23	Tobey McDonough		Gr.	RHP	6-3	210	R/R	Naples, FL/Gulf Coast/Brown
24	Jack Findlay	fin-dlee	Jr.	LHP	6-3	220	L/L	Ledgewood, NJ/Roxbury
25	Ryan Lynch		Sr.	LHP	6-2	200	R/L	Granger, IN/Penn
26	Caden Spivey	SPY-vee	So.	RHP	6-1	195	R/R	Vidalia, GA/Vidalia Comprehensive
27	Jack Radel	ruh-DELL	Fr.	RHP	6-5	210	R/R	Sioux Falls, SD/Roosevelt
28	Tony Lindwedel	LIND-wed-elle	Sr.	C	5-11	185	R/R	St. Louis, MO/St. Louis University HS
31	Keenan Mork		Fr.	RHP	6-2	195	L/R	River Falls, WI/River Falls
32	Matt Bedford		Sr.	RHP	6-2	205	R/R	Staten Island, NY/St. Peter's Boys HS
33	Radek Birkholz	Rad-ik	Jr.	RHP	5-11	200	R/R	Highlands Ranch, CO/Valor Christian
34	Nate Hardman		Gr.	RHP	6-2	235	R/R	Bloomington, IL/University HS/Evansville
39	Hagan Ward	hay-gan	Fr.	RHP	6-7	240	R/R	Wellesley, MA/St. Sebastian's School
40	Aidan Krupp		Jr.	RHP	6-3	210	R/R	River Forest, IL/Oak Park & River Forest
41	Jackson Dennies		Sr.	RHP	6-4	240	R/R	New Orleans, LA/Archbishop Rummel
42	Bennett Flynn		Gr.	RHP	6-1	190	R/R	Mill Valley, CA/Tamalpais/Davidson
44	Tore Indomenico	tory end-oh-men-i-co	Fr.	LHP	5-11	210	L/L	Chicago, IL/P27 Academy
45	DJ Helwig		Fr.	RHP	6-5	190	R/R	Mokena, IL/St. Laurence
49	Ricky Reeth		Jr.	RHP	6-4	190	L/R	Windermere, FL/West Orange
50	Sammy Cooper		Sr.	RHP	6-0	200	R/R	Lee's Summit, MO/Lee's Summit West
51	Justin Mayes	mays	Fr.	LHP	5-10	210	L/L	Clearwater, FL/Calvary Christian
52	Will Jacobsen	mays		RHP		210	R/R	San Francisco, CA/The Branson School/Harvard
			Gr.		6-2			
55	Davis Johnson		Fr.	C	6-0	195	L/R	Providence, RI/Moses Brown

John P. and Catherine Murphy Head Baseball Coach - 29 Shawn Stiffler (George Mason '01)

Assistant Coach - 37 Ryan Munger (Duke '13) Assistant Coach - 47 Logan Robbins (Western Kentucky '12) Assistant Coach - 35 Seth Voltz (Virginia Commonwealth '12) Director of Analytics - Daniel Isufi (Dayton '22, Virginia Commonwealth '23)

2024 REGULAR SEASON SCHEDULE (25-21)

		2024 REGUI			DULE (25-2	1)	
Day	Date	Opponent	Site	TV	Time (Eastern)	Results	Decision
Friday	Feb. 16	at Rice	Houston, TX	ESPN+	7:30 p.m.	W, 3-1	W: R. Birkholz (1-0)
Saturday	Feb. 17	at Rice	Houston, TX	ESPN+	3 p.m.	W, 9-5	W:T. McDonough (1-0)
Sunday	Feb. 18	at Rice	Houston, TX	ESPN+	2 p.m.	W, 13-10	W: R. Lynch (1-0)
Friday	Feb. 23	at FIU	Miami, FL	ESPN+	6:30 p.m.	W, 13-4	W: B. Flynn (1-0)
Saturday	Feb. 24	at FIU (DH1)	Miami, FL	None	2 p.m.	L, 8-10	L: N. Hardman (0–1)
Saturday	Feb. 24	at FIU (DH2)	Miami, FL	None	6 p.m.	L, 5-10 L, 5-10	L: M. Bedford (0-1)
Sunday	Feb. 25	at FIU	Miami, FL	ESPN+	12 p.m.	W, 3-1	W: J. Radel (1-0)
	March 1	at Tennessee Tech				W, 14-3	
Friday			Cookeville, TN	None	4 p.m.		W: R. Birkholz (2-0)
Saturday	March 2	at Tennessee Tech	Cookeville, TN	None	3 p.m.	W, 15-11	W: R. Fox (1-0)
Sunday	March 3	at Tennessee Tech	Cookeville, TN	None	2 p.m.	W, 14-11	W: K. Mork (1-0)
Tuesday	March 5	Purdue	Notre Dame, IN	ACCNX	4:30 p.m.	W, 11-2	W: M. Bedford (1-1)
Friday	March 8	*at Virginia Tech	Blacksburg, VA	ACCNX	2 p.m.	L, 3-11	L: R. Reeth (0-1)
Saturday	March 9	*at Virginia Tech	Blacksburg, VA	ACCNX	6 p.m.	L, 5-10	L: T. McDonough (1-1)
Sunday	March 10	*at Virginia Tech	Blacksburg, VA	ACCNX	2 p.m.	L, 8-11	L: M. Bedford (1-2)
Tuesday	March 12	at Radford	Radford, VA	ESPN+	4 p.m.	W, 10-3	W: J. Radel (2-0)
Wednesday	March 13	at Radford	Radford, VA	ESPN+	4 p.m.	W, 11-6	W: N. Hardman (1–1)
Friday	March 15	*at Florida State	Tallahassee, FL	ACCNX	6 p.m.	L, 4-8	L: T. McDonough (1-2)
Saturday	March 16	*at Florida State	Tallahassee, FL	ACCNX	3 p.m.	L, 2-4	L: M. Bedford (1-3)
Sunday	March 17	*at Florida State	Tallahassee, FL	ACCNX	1 p.m.	L, 3-4	L: R. Reeth (0-2)
Tuesday	March 19	Western Michigan	Notre Dame, IN	ACCNX	4:30 p.m.	W, 16-11	W: R. Birkholz (3-0)
Friday	March 22	*Miami	Notre Dame, IN	ACCNX	3:30 p.m.	W, 6-2	W: C. Spivey (1-0)
Saturday	March 23	*Miami	Notre Dame, IN	ACCNX	2 p.m.	Ŵ, 5-2	W: R. Reeth (1-2)
Sunday	March 24	*Miami	Notre Dame, IN	ACCNX	1 p.m.		L: B. Flynn (1-1)
Tuesday	March 26	Bowling Green	Notre Dame, IN	ACCNX	4:30 p.m.	Canceled	
Thursday	March 28	*at No. 22 NC State	Raleigh, NC	ACCNX	6 p.m.	L, 0-10 (8)	L: M. Bedford (1-4)
Friday	March 29	*at No. 22 NC State	Raleigh, NC	ACCN	8 p.m.	L, 6-7	L: B. Flynn (1-2)
Saturday	March 30	*at No. 22 NC State	Raleigh, NC	ACCNX	1 p.m.	L, 6-7	L: R. Reeth (1-3)
Tuesday	April 2	Michigan State	Notre Dame, IN	ACCNX	6:30 p.m.	Canceled	L. N. NCCUI (1 3)
Friday	April 5	* No. 2 Clemson	Notre Dame, IN	ACCNX	4:30 p.m.	L, 3-7	L: R. Reeth (1-4)
	April 6	* No. 2 Clemson		ESPN2		L, 3-7 L, 2-3	
Saturday			Notre Dame, IN	ACCNX	5:30 p.m.		L: J. Radel (2-1)
Sunday	April 7	* No. 2 Clemson	Notre Dame, IN		1 p.m.		L: D. Lally Jr. (0-1)
Wednesday	April 10	Butler	Notre Dame, IN	ACCNX	6:30 p.m.	W, 11-2	W: S. Cooper (1-0)
Friday	April 12	*at No. 13 North Carolina	Chapel Hill, NC	ACCNX	6 p.m.	L, 0-13 (7)	L: M. Bedford (1-5)
Saturday	April 13	*at No. 13 North Carolina	Chapel Hill, NC	ACCNX	2 p.m.	L, 2-7	L: J. Radel (2–2)
Sunday	April 14	*at No. 13 North Carolina	Chapel Hill, NC	ACCNX	1 p.m.	L, 3-10	L: R. Fox (1-1)
Tuesday	April 16	Valparaiso	Notre Dame, IN	ACCNX	4:30 p.m.	W, 7-6	W: D. Helwig (1-0)
Wednesday	April 17	Purdue Fort Wayne	Notre Dame, IN	ACCNX	6:30 p.m.	W, 15-5 (8)	
Friday	April 19	*Boston College	Notre Dame, IN	ACCNX	6:30 p.m.		W: M. Bedford (2-5)
Saturday	April 20	*Boston College	Notre Dame, IN	ACCNX	2 p.m.	W, 9-4	W: J. Radel (3-2)
Sunday	April 21	*Boston College	Notre Dame, IN	ACCNX	1 p.m.	W, 13-0 (7)	W: T. McDonough (2-2
Wednesday	April 24	Central Michigan	Notre Dame, IN	ACCNX	6:30 p.m.	L, 0-2	L: K. Mork (1-1)
Friday	April 26	* No. 8 Wake Forest	Notre Dame, IN	ACCNX	4 p.m.	L, 3-4	L: B. Flynn (1-2)
Saturday	April 27	* No. 8 Wake Forest	Notre Dame, IN	ACCN	7 p.m.	Ŵ, 11-3	W: J. Radel (4-2)
Sunday	April 28	* No. 8 Wake Forest	Notre Dame, IN	ACCNX	12 p.m.	Ŵ, 8-7	W: N. Hardman (2-1)
Tuesday	April 30	at Michigan State	East Lansing, MI	B1G+	7 p.m.	W, 4-3	W: W. Jacobsen (2–0)
Friday	May 3	*Pittsburgh	Notre Dame, IN	ACCNX	6:30 p.m.	L, 1-3	L: M. Bedford (2-6)
Saturday	May 4	*Pittsburgh	Notre Dame, IN	ACCN	4 p.m.	W, 15-8	W: T. McDonough (3-2
Sunday	May 5	*Pittsburgh	Notre Dame, IN	ACCN	2 p.m.	W, 8-6	W: R. Fox (2-1)
Friday	May 10	Toledo	Notre Dame, IN	ACCNX	6:30 p.m.	11,00	
Saturday	May 10 May 11	Toledo	Notre Dame, IN	ACCNX	-		
			Notre Dame, IN	ACCNX	2 p.m.		
Sunday Tuosday	May 12	Toledo			1 p.m.		
Tuesday	May 14	at Butler	Indianapolis, IN	TBA	4 p.m.		
Thursday	May 16	*at Louisville	Louisville, KY	ACCNX	6 p.m.		
Friday	May 17	*at Louisville	Louisville, KY	ACCNX	6 p.m.		
Saturday	May 18	*at Louisville	Louisville, KY	ACCNX	1 p.m.		

*Atlantic Coast Conference Games // All times Eastern // All dates, times and broadcast schedules subject to change Home games in **BOLD**, played at Frank Eck Stadium

ACC Network Extra games available on ESPN apps and watchespn.com

Rankings listed from prior games are rankings of teams at time of game. Rankings listed for future games are the team's current ranking (D1Baseball)



2024 OVERALL STATISTICS



2024 Notre Dame Baseball Overall Statistics for Notre Dame (as of May 05, 2024) (All games Sorted by Batting avg)

Record: 25-21 Home: 14-7 Away: 11-14 ACC: 9-18

Player	avg	gp-gs	ab	r	h	2b	3b	hr	rbi	tb	slg%	bb	hp	so	gdp	ob%	sf	sh	sb-att	ро	а	е	fld%
6 TJ Williams	.340	43-41	153	37	52	6	0	8	28	82	.536	16	15	38	0	.451	0	6	9-12	95	1	1	.990
2 David Glancy	.311	43-43	167	40	52	7	1	13	42	100	.599	21	9	41	5	.414	1	0	4-6	78	1	1	.988
3 Estevan Moreno	.309	42-39	139	40	43	17	0	12	39	96	.691	13	10	43	2	.395	5	0	7-7	77	106	4	.979
18 Simon Baumgardt	.297	46-46	172	35	51	13	1	10	38	96	.558	22	4	44	2	.381	4	0	2-3	47	65	4	.966
21 Brady Gumpf	.287	42-31	122	18	35	11	0	6	25	64	.525	9	4	33	1	.353	1	0	2-2	30	1	0	1.000
12 Connor Hincks	.280	46-45	182	31	51	10	5	7	44	92	.505	16	0	52	0	.333	3	3	1-3	344	34	3	.992
8 Carson Tinney	.268	28-15	56	12	15	4	0	3	9	28	.500	8	4	15	1	.397	0	1	1-3	104	7	0	1.000
13 Joey Spence	.267	33-24	75	15	20	4	1	5	9	41	.547	11	1	27	0	.368	0	2	0-0	157	11	2	.988
7 Tito Flores	.253	45-44	170	28	43	8	1	4	34	65	.382	18	4	18	4	.337	1	2	1-2	61	1	0	1.000
11 Jack Penney	.246	46-46	175	53	43	10	3	6	28	77	.440	36	5	32	7	.387	1	0	6-10	51	123	4	.978
14 Nathan Manning	1.000	3-0	1	1	1	0	0	0	1	1	1.000	0	0	0	0	1.000	0	0	0-0	1	0	0	1.000
20 Nick DeMarco	.250	13-6	20	6	5	3	0	1	2	11	.550	5	0	7	0	.400	0	3	0-0	6	8	1	.933
19 Casey Kmet	.200	12-0	5	3	1	0	0	0	0	1	.200	2	0	3	0	.429	0	0	1-1	0	0	0	.000
1 DM Jefferson	.157	27-14	51	13	8	0	2	0	3	12	.235	10	5	12	0	.348	0	2	5-5	0	0	0	.000
15 Josh Hahn	.147	15-8	34	6	5	0	0	3	8	14	.412	2	2	16	0	.237	0	1	0-0	47	2	1	.980
28 Tony Lindwedel	.038	22-9	26	3	1	0	0	0	1	1	.038	4	2	10	0	.219	0	0	1-1	71	10	0	1.000
55 Davis Johnson	.000	5-3	7	1	0	0	0	0	0	0	.000	0	0	4	0	.000	0	2	0-0	1	0	0	1.000
16 Drayk Bowen	.000	3-0	1	2	0	0	0	0	0	0	.000	0	0	1	0	.000	0	0	0-0	0	0	0	.000
Totals	.274	46	1556	344	426	93	14	78	311	781	.502	193	65	396	22	.374	16	22	40-55	1189	416	26	.984
Opponents	.267	46	1523	285	406	69	9	66	259	691	.454	199	62	346	30	.370	21	14	31-39	1187	406	47	.971

LOB - Team (321), Opp (345). DPs turned - Team (42), Opp (26). IBB - Team (3), D Glancy 2, J Penney 1, Opp (6). Picked off - C Tinney 2, J Penney 1, T Williams 1, DM Jefferson 1, E Moreno 1, D Glancy 1.

(All games Sorted by Earned run avg)

Player	era	w-l	app g	gs	cg	sho	sv	ip	h	r	er	bb	so	2b	3b	hr	b/avg	wp	hp	bk :	sfa	sha
27 Jack Radel	4.10	4-2	13	9	0	0/0	0	48.1	49	22	22	18	37	4	2	7	.266	0	5	2	2	2
32 Matt Bedford	4.91	2-6	13 1	13	0	0/0	0	51.1	47	31	28	23	34	14	3	6	.244	3	7	0	1	2
51 Justin Mayes	0.00	0-0	1	0	0	0/0	0	1.0	0	0	0	0	2	0	0	0	.000	0	1	0	0	0
45 DJ Helwig	2.92	1-0	7	3	0	0/0	0	12.1	9	5	4	4	9	0	0	1	.205	2	3	0	0	0
31 Keenan Mork	3.00	1-1	3	0	0	0/0	0	3.0	0	1	1	4	1	0	0	0	.000	0	1	0	0	1
33 Radek Birkholz	4.67	3-0	9	0	0	0/0	0	17.1	10	9	9	17	20	1	1	2	.175	1	2	0	0	2
50 Sammy Cooper	4.91	1-0	10	0	0	0/1	0	11.0	8	6	6	8	13	4	1	1	.205	0	6	0	1	0
34 Nate Hardman	4.94	2-1	22	0	0	0/0	5	27.1	25	16	15	9	25	5	0	6	.245	0	2	0	2	1
52 Will Jacobsen	5.16	2-0	16	0	0	0/1	0	22.2	15	14	13	10	21	1	1	6	.188	4	2	0	1	0
42 Bennett Flynn	5.24	1-2	17	0	0	0/0	2	34.1	29	21	20	25	44	3	1	6	.236	4	4	0	3	1
23 Tobey McDonough	5.33	3-2	16	5	0	0/1	0	25.1	25	20	15	14	26	6	0	3	.248	4	6	0	1	0
10 Rory Fox	5.74	2-1	13	7	0	0/1	0	42.1	49	35	27	13	31	11	0	8	.290	0	5	0	4	0
49 Ricky Reeth	6.00	1-4	15	1	0	0/0	0	42.0	50	29	28	8	31	9	0	7	.298	3	7	0	1	3
26 Caden Spivey	8.31	1-1	13	3	0	0/0	0	26.0	37	24	24	18	23	4	0	2	.330	0	4	0	2	1
25 Ryan Lynch	9.00	1-0	7	0	0	0/0	0	2.0	5	3	2	1	2	0	0	2	.500	1	0	0	1	0
5 David Lally Jr.	9.45	0-1	12	0	0	0/0	0	13.1	14	18	14	15	15	2	0	0	.269	0	5	0	1	0
39 Hagan Ward	12.60	0-0	4	1	0	0/0	0	5.0	7	7	7	2	4	2	0	1	.350	2	1	1	0	0
41 Jackson Dennies	15.55	0-0	5	4	0	0/0	0	11.0	26	20	19	6	7	2	0	8	.473	1	1	0	1	1
40 Aidan Krupp	54.00	0-0	2	0	0	0/0	0	0.2	1	4	4	4	1	1	0	0	.333	1	0	0	0	0
Totals	5.86	25-21	46	46	0	1/1	7	396.1	406	285	258	199	346	69	9	66	.267	26	62	3	21	14
Opponents	6.85	21-25	46	46	1	3/2	11	395.2	426	344	301	193	396	93	14	78	.274	34	65	3	16	22

PB - Team (15), J Spence 11, C Tinney 3, T Lindwedel 1, Opp (21). Pickoffs - Team (3), D Lally 1, R Reeth 1, N Hardman 1, Opp (7). SBA/ATT - J Spence (18-20), C Tinney (9-11), T Lindwedel (4-6), T McDonough (4-5), R Reeth (4-4), J Radel (3-4), R Fox (3-3), DJ Helwig (1-3), R Birkholz (3-3), D Lally (2-3), B Flynn (2-2), H Ward (1-2), W Jacobsen (2-2), N Hardman (1-2), J Dennies (2-2), C Spivey (0-1), S Cooper (1-1), A Krupp (1-1), M Bedford (1-1).

🍠 NDBASEBALL

2024 FIELDING STATISTICS

Player	c	ро	а	е	fld%	dp	sba	csb	sba%	pb	ci
8 Carson Tinney	111	104	7	0	1.000	0	9	2	.818	.3	0
28 Tony Lindwedel	81	71	10	0	1.000	0	4	2	.667	1	0
7 Tito Flores	62	61	1	0	1.000	0	0	0		0	0
21 Brady Gumpf	31	30	1	0	1.000	0	0	0		0	0
5 David Lally Jr.	8	3	5	0	1.000	0	2	1	.667	0	0
34 Nate Hardman	7	2	5	0	1.000	0	1	1	.500	0	0
27 Jack Radel	4	1	3	0	1.000	0	3	1	.750	0	0
23 Tobey McDonough	4	3	1	0	1.000	0	4	1	.800	0	0
26 Caden Spivey	4	0	4	0	1.000	0	0	1	.000	0	0
52 Will Jacobsen	4	1	3	0	1.000	0	2	0	1.000	0	0
45 DJ Helwig	3	0	3	0	1.000	0	1	2	.333	0	0
41 Jackson Dennies	3	1	2	0	1.000	0	2	0	1.000	0	0
14 Nathan Manning	1	1	0	0	1.000	0	0	0		0	0
55 Davis Johnson	1	1	0	0	1.000	0	0	0		0	0
33 Radek Birkholz	1	0	1	0	1.000	0	3	0	1.000	0	0
40 Aidan Krupp	1	0	1	0	1.000	0	1	0	1.000	0	0
31 Keenan Mork	1	1	0	0	1.000	0	0	0		0	0
12 Connor Hincks	381	344	34	3	.992	41	0	0		0	0
6 TJ Williams	97	95	1	1	.990	1	0	0		0	0
13 Joey Spence	170	157	11	2	.988	0	18	2	.900	11	0
2 David Glancy	80	78	1	1	.988	0	0	0		0	0
15 Josh Hahn	50	47	2	1	.980	2	0	0		0	0
3 Estevan Moreno	187	77	106	4	.979	28	0	0		0	0
11 Jack Penney	178	51	123	4	.978	23	0	0		0	0
18 Simon Baumgardt	116	47	65	4	.966	11	0	0		0	0
20 Nick DeMarco	15	6	8	1	.933	0	0	0		0	0
49 Ricky Reeth	10	2	7	1	.900	0	4	0	1.000	0	0
32 Matt Bedford	9	2	6	1	.889	0	1	0	1.000	0	0
10 Rory Fox	6	1	4	1	.833	0	3	0	1.000	0	0
42 Bennett Flynn	4	2	1	1	.750	0	2	0	1.000	0	0
25 Ryan Lynch	1	0	0	1	.000	0	0	0		0	0
16 Drayk Bowen	0	0	0	0	.000	0	0	0		0	0
51 Justin Mayes	0	0	0	0	.000	0	0	0		0	0
1 DM Jefferson	0	0	0	0	.000	0	0	0		0	0
39 Hagan Ward	0	0	0	0	.000	0	1	1	.500	0	0
19 Casey Kmet	0	0	0	0	.000	0	0	0		0	0
50 Sammy Cooper	0	0	0	0	.000	0	1	0	1.000	0	0
Totals	1631	1189	416	26	.984	42	31	8	.795	15	0
Opponents	1640	1187	406	47	.971	26	40	15	.727	21	0

2024 Notre Dame Baseball Overall Statistics for Notre Dame (as of May 05, 2024) (All games Sorted by Fielding pct)

J NDBASEBALL

2024 MISCELLANEOUS STATISTICS

Score by inning Notre Dame Opponents	S	1 41 46	2 33 27	3 27 25	4 44 27	5 31 30	6 40 58	7 52 16	8 49 35	9 26 17	EX 1 4	1	fotal 344 285
	Non-Co Hom Awa Na Da Nig vs Lo	Overa onference onference ay game eutral si ay game ht game eft start	all ce ce es es te es es er	25-2 9-1 16- 14- 11-1 18-1 7- 9-	8 3 7 4 0 3 8 5				Aft	er 7 er 8	eadin trailin tie eadin trailin tie eadin trailin tie	g g g g g g g g g g g g g g g	21-2 3-18 1-1 20-4 2-16 1-0 20-0 0-16 2-3
	1-Ri 2-Ri 5+Ri	ght start un game un game un game ra inning	es es es	16-1 3- 3- 13- 0-2	6 5 7					1 ho	ne run me ru ne run	n	5-8 5-7 15-6
	Scoring	Shutou g 0-2 rui	ts าร	1- 0-	3 7			Орро		1 ho	ne run me ru 2+ HR	n	8-2 11-8 6-11
		. 3-5 rui . 6-9 rui 10+ rui	าร	4- 6- 15-	4) error 1 erro - error	or	17-12 7-4 1-5
(t 0-2 rui . 3-5 rui . 6-9 rui 10+ rui	าร าร	7- 9 5 4-1	5 5			C) error 1 erro - error	or	7-12 7-6 11-3
			st st	13-3 9-4 17-3 8-13	9 8			С)ut-hit b	ру ор	poner poner are tie	nt	16-4 7-16 2-1
Record when te Runs 0 W-L 0-3	am score 1 0-1	es: 2 0-3	3 2-5	4 1-		5 1-2	6 1-		7 1-0		8 -2	9 2-0	10+ 15-2
Record when op Runs 0 W-L 1-0	1	scores 2 4-1	: 3 5-2	4 2-		5 2-0	6 3-		7 1-4		3 -1	9 0-0	10+ 4-10
Record when le a Inn. 1 W-L 9-1	ading aft 2 12-2	t er: 3 15-6	4 17-6	5 20		6 21-2	7 20		8 20-0				
Record when tra Inn. 1 W-L 6-9	2	er: 3 6-12	4 7-14	5 4-1		6 3-18	7 2-		8 0-16				
Record when tie Inn. 1 W-L 10-11	ed after: 2 6-9	3 4-3	4 1-1	5 1-		6 1-1	7 1-		8 2-3				
Current winning s Longest winning Longest losing st	streak: 5												
Home attendance Away attendance Total attendance	: 47992	24 da	ates a	vg =	1999)							

2024 MISCELLANEOUS STATISTICS

Multiple Hit Games	2	3	4	5+	Total
12 Connor Hincks	11	5	-	-	16
6 TJ Williams	10	3	2	-	15
2 David Glancy	9	3	2	-	14
18 Simon Baumgardt	11	2	1	-	14
11 Jack Penney	10	3	-	-	13
3 Estevan Moreno	9	4	-	-	13
7 Tito Flores	8	3	-	-	11
21 Brady Gumpf	6	2	-	-	8
8 Carson Tinney	3	-	-	-	3
13 Joey Spence	2	-	-	-	2
20 Nick DeMarco	1	-	-	-	1
TEAM	80	25	5	0	110

Multiple RBI Games	2	3	4	5+	Total
12 Connor Hincks	9	3	1	-	13
18 Simon Baumgardt	8	2	1	-	11
3 Estevan Moreno	3	3	3	1	10
2 David Glancy	4	2	1	2	9
7 Tito Flores	3	3	2	-	8
11 Jack Penney	4	3	-	-	7
6 TJ Williams	6	-	1	-	7
21 Brady Gumpf	7	-	-	-	7
15 Josh Hahn	2	1	-	-	3
20 Nick DeMarco	1	-	-	-	1
8 Carson Tinney	-	-	1	-	1
13 Joey Spence	-	1	-	-	1
TEAM	47	18	10	3	78

Hitting Streaks	Longest	Current
3 Estevan Moreno	12	2
6 TJ Williams	9	-
11 Jack Penney	7	-
18 Simon Baumgardt	6	3
21 Brady Gumpf	6	5
2 David Glancy	6	3
12 Connor Hincks	5	3
13 Joey Spence	5	-
1 DM Jefferson	4	-
7 Tito Flores	4	-
8 Carson Tinney	4	2
15 Josh Hahn	2	-
20 Nick DeMarco	2	-
19 Casey Kmet	1	1
14 Nathan Manning	1	1
28 Tony Lindwedel	1	-

Reached Base Streaks	Longest	Current
18 Simon Baumgardt	15	15
3 Estevan Moreno	14	2
11 Jack Penney	14	-
7 Tito Flores	12	6
1 DM Jefferson	10	-
12 Connor Hincks	9	4
6 TJ Williams	9	-
21 Brady Gumpf	8	5
2 David Glancy	8	6
13 Joey Spence	6	2
8 Carson Tinney	6	2
20 Nick DeMarco	4	-
28 Tony Lindwedel	2	-
15 Josh Hahn	2	-
19 Casey Kmet	1	1
14 Nathan Manning	1	1

2024 MISCELLANEOUS STATISTICS

STARTERS SUMMARY

	1					Po	sitior	'n								Batti	ng Or	der			
Player	GS	р	с	1b	2b	3b	ss	If	cf	rf	of	dh	1st	2nd	3rd	4th	5th	6th	7th	8th	9th
18 Simon Baumgard	46					46										21	11	14			<u> </u>
11 Jack Penney	46						46						9	4	18		14	1			
12 Connor Hincks	45			41	4										21	3	14	3	4		
7 Tito Flores	44									38		6		3	2	12	2	16	9		
2 David Glancy	43							35	2			6	4	39							
6 TJ Williams	41	-			-				41				27								14
3 Estevan Moreno	39				39				-						5	10		2	4	7	11
21 Brady Gumpf	31							10	3	8		10						5	17	9	
13 Joey Spence	24		23						-			1							4	11	9
8 Carson Tinney	15		14						-			1					2	1		9	3
1 DM Jefferson	14							1				13	6					2	6		
32 Matt Bedford	13	13																			
27 Jack Radel	9	9																			
28 Tony Lindwedel	9		9																	6	3
15 Josh Hahn	8			5								3					3	2	2	1	
10 Rory Fox	7	7																			
20 Nick DeMarco	6				3							3								2	4
23 Tobey McDonoug	5	5										-									
41 Jackson Dennies	4	4																			
55 Davis Johnson	3											3								1	2
26 Caden Spivey	3	3																			
45 DJ Helwig	3	3																			
49 Ricky Reeth	1	1																			
39 Hagan Ward	1	1																			

2024 NOTRE DAME GAME-BY-GAME

2024 Notre Dame Baseball Team Game-by-Game for Notre Dame (as of May 09, 2024) Batting (All games)

Date	Opponent	ab	r	h	rbi	2b	3b	hr	tb	bb	ibb	sb	CS	hbp	sac	sf	gdp	k	ро	а	e	lob	avg
Feb 16	at RICE	29	3	3	2	0	0	0	3	7	0	0	0	3	1	0	0	9	27	12	0	10	.103
Feb 17	at RICE	30	9	6	6	0	0	2	12	6	0	1	1	3	3	1	0	7	27	8	0	7	.153
Feb 18	at RICE	35	13	11	12	1	0	5	27	14	1	1	0	1	1	0	2	12	27	11	1	11	.213
Feb 23	at FIU	33	13	9	11	1	0	4	22	7	0	4	1	1	0	1	1	12	27	5	1	2	.228
Feb 24	at FIU	40	8	11	8	1	0	2	18	1	0	2	1	3	0	0	1	12	24	5	0	9	.240
Feb 24	at FIU	31	5	6	4	3	0	0	9	6	0	1	0	2	1	1	0	10	24	11	0	9	.232
Feb 25	at FIU	30	3	7	3	2	0	1	12	3	0	2	1	2	1	0	0	10	27	2	1	6	.232
Mar 01	at Tennessee Tech	42	14	13	14	2	0	6	33	6	0	0	1	1	0	0	0	6	27	9	0	8	.244
Mar 02	at Tennessee Tech	41	15	14	13	2	1	4	30	3	0	2	1	3	0	0	2	7	27	8	1	5	.257
Mar 03	at Tennessee Tech	39	14	14	13	3	0	5	32	7	0	2	0	1	0	0	0	7	27	8	0	6	.269
Mar 05	PURDUE	35	11	13	11	2	2	3	28	2	0	0	0	1	0	0	2	8	27	15	0	3	.278
*Mar 08	at Virginia Tech	28	3	3	3	1	0	0	4	1	0	1	0	0	1	1	0	12	24	10	2	1	.266
*Mar 09	at Virginia Tech	37	5	10	5	3	0	2	19	2	0	1	0	1	0	0	0	13	24	5	1	8	.267
*Mar 10	at Virginia Tech	40	8	13	7	3	0	2	22	2	0	0	1	1	0	0	0	7	24	9	2	8	.271
Mar 12	at Radford	39	10	13	9	3	1	0	18	0	0	3	0	0	0	1	1	6	27	12	0	3	.276
Mar 13	at Radford	38	11	11	10	2	0	2	19	5	0	1	0	2	0	1	1	5	27	8	1	8	.277
*Mar 15	at Florida State	33	4	7	4	1	2	1	15	4	0	0	0	3	0	0	0	13	24	9	1	9	.273
*Mar 16	at Florida State	32	2	6	2	3	0	1	12	1	0	1	0	2	0	0	0	17	24	7	0	6	.269
*Mar 17	at Florida State	30	3	6	3	2	0	2	14	2	0	1	0	0	0	0	2	4	24	5	2	2	.266
Mar 19	WESTERN MICHIGAN	38	16	18	13	5	0	1	26	8	0	3	1	2	1	1	2	5	27	11	0	10	.277
*Mar 22	MIAMI	32	6	9	6	0	3	0	15	4	0	1	1	0	1	0	0	6	27	10	0	7	.277
*Mar 23	MIAMI	29	5	10	5	3	0	0	13	4	0	1	0	2	1	1	2	4	27	13	0	8	.280
*Mar 24	MIAMI	42	10	14	9	3	0	2	23	4	0	0	1	1	0	0	0	9	30	15	1	7	.283
*Mar 28	at NC State	27	0	3	0	3	0	0	6	0	0	0	0	0	0	0	0	10	22	7	0	3	.203
*Mar 29	at NC State	37	6	12	5	6	0	0	18	7	0	1	1	0	1	0	0	12	25	6	0	12	.279
*Mar 30	at NC State	34	6	7	6	1	0	1	11	3	0	0	0	2	1	0	0	9	26	8	0	7	.279
*Apr 05	CLEMSON	34	3	7	3	2	0	1	12	2	1	0	0	2	0	0	0	8	20	13	0	8	.270
*Apr 06	CLEMSON	35	2	9	2	0	1	1	14	0	0	0	0	1	0	1	0	7	27	10	0	8	.274
-							•	1		5		-	-	3									
*Apr 07	CLEMSON BUTLER	43	12 11	10 8	11 7	2	0	1	15 12	5 10	0	0	0	3 1	0	2	0	11 6	33 27	8 9	4	8 9	.271 .271
Apr 10		31				1	0	•		10		0	0				0						
*Apr 12	at North Carolina	24	0	3	0	1	0	0	4		0	0 0	0	0	0	0	0	5	18	7	0	4	.268
*Apr 13	at North Carolina	34	2	9	2	0	0	0	9 12	2	0	-	0	0		0	0	9	24	4	0	8	.268
*Apr 14	at North Carolina	35	3	10	3	3	0	1	13	5	0	0	0	1	0	0	0	9	24	10	3	11	.266
Apr 16		35	7	12	7	1		1	18	3	0	1	0		0	0	1	2	27	9	0	8	.268
Apr 17	PURDUE FORT WAYNE	38	15	17	11	3	1	2	28	7	0	2	0	2	1	0	1	9	24	5	0	10	.274
*Apr 19	BOSTON COLLEGE	33	14	16	14	5	1	4	35	6	0	0	0	2	0	0	1	5	21	11	0	9	.279
*Apr 20	BOSTON COLLEGE	36	9	14	9	1	0	2	21	3	0	2	0	1	1	1	0	9	27	11	0	9	.282
*Apr 21	BOSTON COLLEGE	32	13	13	13	4	0	5	32	4	0	0	0	0	0	0	0	6	21	9	2	5	.285
Apr 24	CENTRAL MICHIGAN	28	0	1	0	0	0	0	1	4	0	0	0	1	0	0	0	5	27	11	0	6	.280
*Apr 26	WAKE FOREST	30	3	4	3	2	0	2	12	2	0	0	1	0	0	0	0	17	27	13	1	2	.277
*Apr 27	WAKE FOREST	35	11	11	9	2	1	4	27	6	0	0	0	2	0	0	1	11	27	7	0	8	.278
*Apr 28	WAKE FOREST	27	8	6	7	0	0	3	15	5	0	0	0	2	1	2	0	9	27	11	0	5	.277
Apr 30	at Michigan State	27	4	3	3	1	0	1	7	10	0	4	1	3	1	1	0	12	27	11	0	11	.274
*May 03	PITTSBURGH	30	1	6	1	0	0	0	6	2	0	0	0	0	1	0	2	9	27	10	0	5	.272
*May 04	PITTSBURGH	37	15	13	15	6	0	3	28	4	0	0	0	5	1	0	0	6	27	9	1	8	.274
*May 05	PITTSBURGH	31	8	8	7	3	0	0	11	3	0	1	1	1	1	0	0	9	27	9	0	4	.274
Totals		1556	344	426	311	93	14	78	781	193	3	40	15	65	22	16	22	396	1189	416	26	321	.274

2024 NOTRE DAME GAME-BY-GAME

2024 Notre Dame Baseball Team Game-by-Game for Notre Dame (as of May 09, 2024) Pitching (All games)

Date	Opponent	ip	h	r	er	bb	so	2b	3b	hr	wp	bk	hbp	dp	ibb	score	w-l	sv	era
Feb 16	at RICE	9.0	4	1	1	3	7	0	0	0	0	0	0	0	0	3-1	1-0	1	1.00
Feb 17	at RICE	9.0	9	5	5	7	5	1	1	1	1	0	2	0	0	9-5	2-0	2	3.00
Feb 18	at RICE	9.0	12	10	9	7	5	1	0	3	0	0	0	0	0	13-10	3-0	2	5.00
Feb 23	at FIU	9.0	4	4	4	5	11	2	0	1	0	0	3	1	0	13-4	4-0	2	4.75
Feb 24	at FIU	8.0	12	10	10	2	4	1	0	5	0	0	1	0	0	8-10	4-1	2	5.93
Feb 24	at FIU	8.0	9	10	10	4	6	3	0	1	2	0	6	1	1	5-10	4-2	2	6.75
Feb 25	at FIU	9.0	8	1	1	2	13	0	1	1	0	0	1	1	0	3-1	5-2	3	5.90
Mar 01	at Tennessee Tech	9.0	3	3	3	4	12	0	0	1	0	0	0	1	0	14-3	6-2	4	5.53
Mar 02	at Tennessee Tech	9.0	14	11	10	4	10	1	0	3	0	0	1	2	0	15-11	7-2	4	6.04
Mar 03	at Tennessee Tech	9.0	9	11	10	9	8	2	0	1	1	0	3	0	0	14-11	8-2	5	6.44
Mar 05	PURDUE	9.0	8	2	2	5	7	2	0	0	0	0	2	2	0	11-2	9-2	5	6.03
*Mar 08	at Virginia Tech	8.0	16	11	11	3	8	2	1	1	0	1	2	1	0	3-11	9-3	5	6.51
*Mar 09	at Virginia Tech	8.0	11	10	9	3	6	2	0	4	3	0	2	1	1	5-10	9-4	5	6.77
*Mar 10	at Virginia Tech	8.0	9	11	11	7	8	1	3	4	0	0	4	1	0	8-11	9-5	5	7.14
Mar 12	at Radford	9.0	5	3	3	1	9	3	0	0	0	0	1	1	0	10-3	10-5	5	6.85
Mar 13	at Radford	9.0	10	6	5	4	9	0	0	2	2	0	1	1	2	11-6	11-5	5	6.73
*Mar 15	at Florida State	8.0	13	8	8	4	7	4	0	2	1	0	1	1	0	4-8	11-6	5	6.86
*Mar 16	at Florida State	8.0	7	4	4	2	9	1	1	1	1	0	1	1	0	2-4	11-7	5	6.74
*Mar 17	at Florida State	8.0	9	4	3	0	4	0	0	2	0	0	2	1	0	3-4	11-8	5	6.57
Mar 19	WESTERN MICHIGAN	9.0	11	11	11	7	9	2	0	3	1	1	0	1	0	16-11	12-8	5	6.80
*Mar 22	MIAMI	9.0	9	2	2	3	12	5	0	0	0	0	1	1	0	6-2	13-8	5	6.56
*Mar 23	MIAMI	9.0	9	2	2	2	5	0	0	1	0	0	1	2	0	5-2	14-8	5	6.35
*Mar 24	MIAMI	10.0	12	12	11	7	8	1	0	1	1	0	2	1	0	10-12	14-9	5	6.53
*Mar 28	at NC State	7.1	10	10	8	2	3	3	0	1	1	0	4	1	0	0-10	14-10	5	6.64
*Mar 29	at NC State	8.1	11	7	7	8	5	0	0	1	1	0	1	1	0	6-7	14-11	5	6.68
*Mar 30	at NC State	8.2	11	7	7	2	4	0	0	2	0	0	1	2	0	6-7	14-12	5	6.70
*Apr 05	CLEMSON	9.0	12	7	7	4	5	3	0	2	1	0	1	1	0	3-7	14-13	5	6.71
*Apr 06	CLEMSON	9.0	7	3	3	4	5	0	0	2	0	0	0	0	0	2-3	14-14	5	6.57
*Apr 07	CLEMSON	11.0	13	13	5	7	13	3	0	2	0	0	0	0	0	12-13	14-15	5	6.47
Apr 10	BUTLER	9.0	6	2	2	3	13	1	0	1	0	0	2	1	0	11-2	15-15	5	6.31
*Apr 12	at North Carolina	6.0	11	13	13	4	6	3	0	3	1	0	1	0	0	0-13	15-16	5	6.61
*Apr 13	at North Carolina	8.0	11	7	7	3	9	2	1	3	0	1	0	0	0	2-7	15-17	5	6.64
*Apr 14	at North Carolina	8.0	11	10	5	5	6	2	0	1	2	0	0	2	0	3-10	15-18	5	6.62
Apr 16	VALPARAISO	9.0	10	6	5	4	7	2	0	1	0	0	2	1	0	7-6	16-18	6	6.57
Apr 17	PURDUE FORT WAYNE	8.0	5	5	5	5	13	1	0	1	1	0	1	0	0	15-5	17-18	6	6.54
*Apr 19	BOSTON COLLEGE	7.0	6	3	2	3	2	3	0	0	2	0	2	4	0	14-3	18-18	6	6.45
*Apr 20	BOSTON COLLEGE	9.0	13	4	4	2	11	0	1	1	1	0	1	2	0	9-4	19-18	6	6.38
*Apr 21	BOSTON COLLEGE	7.0	0	0	0	3	7	0	0	0	0	0	1	1	0	13-0	20-18	6	6.24
Apr 24	CENTRAL MICHIGAN	9.0	3	2	2	8	6	1	0	0	1	0	1	0	0	0-2	20-19	6	6.13
*Apr 26	WAKE FOREST	9.0	4	4	3	8	8	1	0	1	1	0	0	1	0	3-4	20-20	6	6.05
*Apr 27	WAKE FOREST	9.0	6	3	3	5	10	1	0	0	0	0	0	0	0	11-3	21-20	6	5.97
*Apr 28	WAKE FOREST	9.0	10	7	7	5	5	3	0	2	0	0	2	1	1	8-7	22-20	6	5.99
Apr 30	at Michigan State	9.0	4	3	3	3	5	0	0	1	0	0	1	0	0	4-3	23-20	6	5.92
*May 03	PITTSBURGH	9.0	9	3	3	5	8	1	0	0	0	0	0	1	0	1-3	23-21	6	5.85
*May 04	PITTSBURGH	9.0	11	8	6	6	8	3	0	3	1	0	1	1	0	15-8	24-21	6	5.86
*May 05	PITTSBURGH	9.0	9	6	6	5	5	2	0	0	0	0	3	1	1	8-6	25-21	7	5.86
Totals		396.1	406	285	258	199	346	69	9	66	26	3	62	42	6	344-285	25-21	7	5.86

2024 OPPONENT GAME-BY-GAME

2024 Notre Dame Baseball Opponent Game-by-Game for Notre Dame (as of May 09, 2024) Batting (All games)

Feb 16 Feb 17 Feb 18 Feb 23 Feb 24 Feb 24	at RICE at RICE at RICE	31 35	1	4	1	~	-																
Feb 18 Feb 23 Feb 24	at RICE	35			1	0	0	0	4	3	0	0	0	0	0	0	0	7	27	7	2	6	.129
Feb 23 Feb 24			5	9	5	1	1	1	15	7	0	0	0	2	0	1	0	5	27	10	2	13	.197
Feb 24	. =	36	10	12	10	1	0	3	22	7	0	1	0	0	1	2	0	5	27	11	1	9	.245
	at FIU	30	4	4	3	2	0	1	9	5	0	0	0	3	0	0	1	11	27	8	0	7	.220
Feb 24	at FIU	34	10	12	10	1	0	5	28	2	0	0	0	1	1	1	0	4	27	9	5	5	.247
10024	at FIU	32	10	9	8	3	0	1	15	4	1	1	0	6	0	0	1	6	27	8	0	8	.253
Feb 25	at FIU	35	1	8	1	0	1	1	13	2	0	0	0	1	0	0	1	13	27	7	2	10	.249
Mar 01	at Tennessee Tech	29	3	3	3	0	0	1	6	4	0	0	0	0	0	0	1	12	27	9	3	3	.233
Mar 02	at Tennessee Tech	39	11	14	10	1	0	3	24	4	0	2	0	1	0	0	2	10	27	17	3	6	.249
Mar 03	at Tennessee Tech	34	11	9	9	2	0	1	14	9	0	1	0	3	0	1	0	8	27	12	1	9	.251
Mar 05	PURDUE	32	2	8	2	2	0	0	10	5	0	2	0	2	0	0	2	7	24	9	0	10	.251
*Mar 08	at Virginia Tech	40	11	16	10	2	1	1	23	3	0	2	0	2	1	0	0	8	27	8	1	11	.265
*Mar 09	at Virginia Tech	32	10	11	7	2	0	4	25	3	1	4	0	2	0	2	0	6	27	8	0	5	.271
*Mar 10	at Virginia Tech	31	11	9	11	1	3	4	28	7	0	0	0	4	1	0	1	8	27	10	1	8	.272
Mar 12	at Radford	30	3	5	3	3	0	0	8	1	0	1	0	1	0	1	1	9	27	13	2	3	.266
Mar 13	at Radford	34	6	10	6	0	0	2	16	4	2	0	1	1	1	1	1	9	27	11	2	8	.268
*Mar 15	at Florida State	37	8	13	7	4	0	2	23	4	0	1	0	1	0	0	1	7	27	7	0	10	.273
*Mar 16	at Florida State	29	4	7	4	1	1	1	13	2	0	1	0	1	0	1	0	9	27	5	0	5	.272
*Mar 17	at Florida State	32	4	9	3	0	0	2	15	0	0	0	0	2	0	0	0	4	27	19	0	6	.272
Mar 19	WESTERN MICHIGAN	35	11	11	11	2	0	3	22	7	0	1	0	0	0	2	0	9	24	15	2	6	.274
*Mar 22	MIAMI	36	2	9	2	5	0	0	14	3	0	0	0	1	0	0	1	12	24	8	1	11	.273
*Mar 23	MIAMI	33	2	9	2	0	0	1	12	2	0	0	0	1	0	0	2	5	24	10	0	7	.273
*Mar 24	MIAMI	38	12	12	11	1	0	1	16	7	0	0	0	2	2	2	1	8	30	11	1	9	.275
*Mar 28	at NC State	30	10	10	9	3	0	1	16	2	0	2	0	4	0	1	0	3	24	6	0	5	.277
*Mar 29	at NC State	35	7	11	7	0	0	1	14	8	0	0	0	1	0	0	0	5	27	6	2	12	.279
*Mar 30	at NC State	35	7	11	7	0	0	2	17	2	0	2	0	1	0	0	0	4	27	7	1	5	.280
*Apr 05	CLEMSON	36	7	12	7	3	0	2	21	4	0	0	2	1	0	0	1	5	27	10	0	7	.282
*Apr 06	CLEMSON	32	3	7	3	0	0	2	13	4	0	0	0	0	1	1	0	5	27	14	1	8	.280
*Apr 07	CLEMSON	48	13	13	10	3	0	2	22	7	0	2	0	0	0	1	0	13	33	12	2	10	.280
Apr 10	BUTLER	32	2	6	2	1	0	1	10	3	0	0	0	2	1	0	1	13	24	7	3	9	.277
*Apr 12	at North Carolina	29	13	11	13	3	0	3	23	4	0	0	0	1	0	0	0	6	21	4	0	3	.280
*Apr 13	at North Carolina	34	7	11	7	2	1	3	24	3	0	1	0	0	0	1	0	9	27	9	0	7	.281
*Apr 14	at North Carolina	34	10	11	6	2	0	1	16	5	0	2	0	0	0	1	1	6	27	9	1	6	.282
Apr 16	VALPARAISO	35	6	10	6	2	0	1	15	4	0	0	1	2	0	0	1	7	24	6	0	8	.282
Apr 17	PURDUE FORT WAYNE	29	5	5	5	1	0	1	9	5	0	2	0	1	0	0	0	13	23	9	2	6	.280
*Apr 19	BOSTON COLLEGE	23	3	6	3	3	0	0	9	3	0	0	0	2	0	0	4	2	18	7	0	4	.279
*Apr 20	BOSTON COLLEGE	36	4	13	3	0	1	1	18	2	0	0	0	1	1	0	2	11	24	7	0	9	.282
*Apr 21	BOSTON COLLEGE	20	0	0	0	0	0	0	0	3	0	0	1	1	0	0	1	7	18	6	0	3	.277
Apr 24	CENTRAL MICHIGAN	28	2	3	2	1	0	0	4	8	0	1	1	1	1	0	0	6	27	6	0	9	.274
*Apr 26	WAKE FOREST	30	4	4	3	1	0	1	8	8	0	1	0	0	1	0	1	8	27	3	0	8	.270
*Apr 27	WAKE FOREST	31	3	6	3	1	0	0	7	5	0	1	1	0	0	1	0	10	24	4	1	7	.269
*Apr 28	WAKE FOREST	37	7	10	7	3	0	2	19	5	1	0	0	2	0	0	0	5	24	8	1	10	.269
Apr 30	at Michigan State	30	3	4	3	0	0	1	7	3	0	0	1	1	0	0	0	5	27	4	2	4	.266
*May 03	PITTSBURGH	34	3	9	3	1	0	0	10	5	0	0	0	0	1	0	1	8	27	10	0	10	.266
*May 04	PITTSBURGH	37	8	11	6	3	0	3	23	6	0	0	0	1	1	0	1	8	24	12	1	10	.267
*May 05	PITTSBURGH	34	6	9	5	2	0	0	11	5	1	0	0	3	0	1	0	5	24	8	1	10	.267
Totals		1523	285	406	259	69	9	66	691	199	6	31	8	62		21	30	346			47	345	.267

2024 OPPONENT GAME-BY-GAME

2024 Notre Dame Baseball Opponent Game-by-Game for Notre Dame (as of May 09, 2024) Pitching (All games)

Feb 16 at RICE 90 0 0 0 0 0 1 0 1 0 <	Date	Opponent	ір	h	r	er	bb	so	2b	3b	hr	wp	bk	hbp	dp	ibb	score	w-l	sv	era
Feb 18 at RICE 90 11 13 14 12 1 0 5 2 0 1 2 1 0.13 0.3 0 Feb 23 at Flu 90 13 3 7 12 1 0 2 0 2 0 3 1 0 4.13 0.4 0 Feb 24 at Flu 90 6 5 6 10 3 0 0 0 2 0 1 0 0 3.3 3 10 2 0 1 2 0 1.14 2.4 1 Mar 03 at Tennessee Tech 90 13 11 12 2 1 11 2 0 11 11 2 1 11 13 3 11 Mar 03 at Tennessee Tech 90 13 3 2 1 13 10 10 1 10 11 3 <td>Feb 16</td> <td>at RICE</td> <td>9.0</td> <td>3</td> <td>3</td> <td>1</td> <td>7</td> <td>9</td> <td>0</td> <td>0</td> <td>0</td> <td>1</td> <td>0</td> <td>3</td> <td>1</td> <td>0</td> <td>1-3</td> <td>0-1</td> <td>0</td> <td>1.00</td>	Feb 16	at RICE	9.0	3	3	1	7	9	0	0	0	1	0	3	1	0	1-3	0-1	0	1.00
Feb 24 at FlU 90 91 13 7 12 1 0 4 1 0 4.13 0 4.13 0 4.13 0 4.13 0 4.13 0 4.13 0 4.13 0 4.14 0 Feb 24 at FlU 90 6 5 5 6 1 0 0 2 0 0 1.3 2.5 1 Feb 25 at FlU 90 14 14 15 6 2 0 1 0 0 2 0 1.14 2.5 1 Mar03 at Tennessee Tech 90 14 14 13 7 7 3 0 0 1 0 0 1.14 2.8 1 Mar04 at Virginia Tech 90 13 3 2 1 1 0 0 1 0 0 1 0 0 1.14 0 1.13 1 2 1 0 0 1.14 1.14 1.14 1.14 <	Feb 17	at RICE	9.0	6	9	4	6	7	0	0	2	2	0	3	0	0	5-9	0-2	0	2.50
Feb 24 at FIU 90 11 8 6 1 12 1 0 2 0 0 3 1 0 10.8 1.4 0 Feb 25 at FIU 90 6 5 6 10 3 10 2 0 1 0 1.3 1.4 0 1.3 1.4 0 1.3 1.4 0 1.3 1.4 0 0 1.3 1.4 0 1.3 1.4 1.4 1.3 7 7 3 0 0 1 0 0 1 0 1.1 2.0 0 1 0 0 1 0 1 1.1 2.0 1 1.1 0 1 1 1 1.2 1.3 1.0 1.0 1.1 0 1.1 1.1 1.1 1.1 1.1 1.1 1.1 1.1 1.1 1.1 1.1 1.1 1.1 1.1 1.1	Feb 18	at RICE	9.0	11	13	13	14	12	1	0	5	2	0	1	2	1	10-13	0-3	0	6.00
Feb 24 at FIU 90 6 5 5 6 10 3 0 0 2 0 0 1.3 2.5 1 Feb 25 at FIU 90 7 3 3 3 10 2 0 1 0 0 0 1.3 2.5 1 Mar 03 at Tennessee Tech 90 14 15 11 3 7 7 3 0 0 1 2 0 1.14 2.6 1.14 2.0 1.114 2.8 1 12 1 0 0 0 1 0 0 1 1.14 2.8 1 12 1 0 0 1 1.14 2.8 1 1.14 0 1.14 1.14 2.8 1.1 1.1 2.0 1.1 0 0 1.11 1.1	Feb 23	at FIU	9.0	9	13	13	7	12	1	0	4	1	0	1	1	0	4-13	0-4	0	7.75
Feb 26 at FU 90 7 3 3 10 2 0 1 0 0 2 0 1 3 4 1 Mar 01 at Tennessee Tech 90 14 15 11 3 7 2 0 0 0 0 0 11-15 2 7 1 Mar 03 at Tennessee Tech 90 14 14 13 7 7 3 0 5 1 0 0 0 0 11-15 2 0 1 0 0 0 1 0 0 1 0 0 1 0 0 1 0 1 0 1 0 0 1 0 1 0 1 0 1 0 1 0 0 1 0 0 1 0 1 0 1 0 0 1 1 0 1 1 <	Feb 24	at FIU	9.0	11	8	6	1	12	1	0	2	0	0	3	1	0	10-8	1-4	0	7.40
Mar 01 at Tennessee Tech 9.0 13 14 15 11 3 7 2 1 4 0 0 3 14 2.6 1 Mar 03 at Tennessee Tech 9.0 14 14 13 7 7 3 0 5 1 0 0 1 3 0 2 0 1 43 0 2 0 1 14 14 13 7 7 3 0 2 0 0 1 0 0 1 3 0 2 1 12 2 3 0 0 1 0 0 1 3 0 2 1 0 0 1 0 0 1 0 0 1 0 0 1 0 1 0 1 0 1 0 1 0 1 0 1 0 1 1 0 1 0 0 1 1 0 1 1 0 0 1 1 <	Feb 24	at FIU	9.0	6	5	5	6	10	3	0	0	2	0	2	0	0	10-5	2-4	1	7.00
Mar 02 at Tennessee Tech 9.0 14 15 11 3 7 2 1 4 0 0 3 2 0 11-15 2.7 1 Mar 03 at Tennessee Tech 9.0 14 14 12 2 2 3 0 0 1 2 0 0 1 2 0 0 1 2 0 0 1 0 0 0 1 0 0 1 0 0 0 0 0 1 0 0 1 0 0 1 0 0 1 0 0 1 0 0 1 0 0 1 0 0 1 1 0 0 1 1 0 0 1 1 0 0 1 1 0 0 1 1 0 0 1 0 0 1 1 0 0 0 1 1 0 1 1 0 1 1 0 1	Feb 25	at FIU	9.0	7	3	3	3	10	2	0	1	0	0	2	0	0	1-3	2-5	1	6.43
Mar 03 at Tennessee Tech 9.0 14 14 13 7 7 3 0 5 1 0 1 2 0 11-14 2.8 1 Mar 03 Purdue 8.0 13 11 11 2 8 2 2 3 0 0 1 3 0 2.11 2.0 0 0 1.3 0 2.11 2.9 0 0 1.3 3 3 1 1 0 0 1 0 0 1.15 5.9 2 1.3 3 0 2 0 0 1 0 0 1.0 0 1.0 0 1.0 0 1.0 0 1.0 0 1.0 0 1.0 0 1.0 0 1.0 <th1.0< th=""> 1.0 1.0</th1.0<>	Mar 01	at Tennessee Tech	9.0	13	14	11	6	6	2	0	6	2	0	1	0	0	3-14	2-6	1	7.00
Mar 05 Purdue 80 13 11 11 2 8 2 2 3 0 0 1 3 0 2.11 2.9 1 Mar 06 at Virginia Tech 9.0 3 3 2 1 12 1 0 0 1 0 0 1.5 5.9 3 Mar 10 at Virginia Tech 9.0 13 8 7 2 7 3 0 2 0 0 1 0 5.5 5 2 1 0 1 0 3 0 0 1 0 3 0 0 1 0 3 0 0 1 0 3 0 0 0 1 0 3 0 0 1 1 0 3 0 0 1 1 0 2 0 1 1 0 0 0 1 1 0 0 1 1 0 0 1 1 0 0 1 1 0<	Mar 02	at Tennessee Tech	9.0	14	15	11	3	7	2	1	4	0	0	3	2	0	11-15	2-7	1	7.44
*Mar 08 at Virginia Tech 9.0 3 3 2 1 12 1 0 0 1 0 0 1.13 3.9 1 Mar 08 at Virginia Tech 9.0 10 5 5 2 13 3 0 2 0 0 1 0 0 1.13 3.9 1 Mar 12 at Radford 9.0 13 10 8 0 6 3 1 0 1 0 0 1 0 0 1.18 5.9 3 Mar 12 at Radford 9.0 11 11 5 5 2 0 2 1 0 0 0 0 0 3.10 6.11 5.11 3 Mar 13 at Florida State 9.0 6 2 2 1 17 3 0 1 0 2 0 1.16 8.12 6 Mar 14 Western Michigan 8.0 10 5 5 4 4 3 0 0	Mar 03	at Tennessee Tech	9.0	14	14	13	7	7	3	0	5	1	0	1	2	0	11-14	2-8	1	8.00
*Mar 09 at Virginia Tech 9.0 10 5 5 2 13 3 0 2 0 0 1 0 0 1.5 4.9 2 Mar 10 at Radford 9.0 13 10 8 7 2 7 3 0 2 0 0 1 0 0 1.1 0 3 1 0 1 0 3 0 1.0 3.10 6.11 5.1 3 Mar 15 at Florida State 9.0 6 2 2 1 1 0 2 0 0 0 4.4 4 13 1 2 1 1 0 2 0 4.4 4.4 4 13 1 2 1 1 0 2 0 4.4 4.4 13 1 2 1 1 0 2 0 4.4 3 1 1 1 0 2 0 1.11 6 1.11 6 1.11 6 1 1 1<	Mar 05	Purdue	8.0	13	11	11	2	8	2	2	3	0	0	1	3	0	2-11	2-9	1	8.36
*Mar 09 at Virginia Tech 9.0 10 5 5 2 13 3 0 2 0 0 1 0 0 1.5 4.9 2 Mar 10 at Radford 9.0 13 10 8 0 2 0 2 0 0 1 0 0 1.18 5.9 3 Mar 13 at Radford 9.0 11 11 5 5 5 2 0 2 1 0 0 0 8.4 6.11 5.11 3 Mar 15 at Florida State 9.0 6 2 1 1 0 0 0 0 2 0 4.2 7.1 5 Mar 17 at Florida State 9.0 6 3 3 2 2 0 2 1 0 0 2 0 1.4 6 6 1.4 1.0 0 2 0 1.1 6 6 1.1 1.0 0 0 2 0 1.1 1.0	*Mar 08	at Virginia Tech	9.0	3	3	2	1	12	1	0	0	1	0	0	0	0	11-3	3-9	1	7.82
*Mar 10 at Virginia Tech 9.0 13 8 7 2 7 3 0 2 0 0 1 0 0 11.8 5-9 3 Mar 12 at Radford 9.0 13 10 8 0 6 3 1 0 1 0 1 0 1.1 0 1.1 0 1.1 0 1.1 0 1.1 0 1.1 0 1.1 0 1.1 0 1.1 0 1.1 0 1.1 0 1.1 0 1.1 0 1.1 0 1.1 0 1.1 0 1.1 0 1.1 0 1.1 0 0 0 0.1 4.2 0.1 1.1 0 0 0 0.1 4.3 8.1 6 0 3 0 0 0 0 0 0 0 0.2 0 0 1.1 6 1.1 4.4 3.3 0 0 0 0 0 0 1.1 1.1 1.1	*Mar 09		9.0	10	5	5	2	13	3	0	2	0	0	1	0	0	10-5	4-9	2	7.60
Mar 12 at Radford 9.0 13 10 8 0 6 3 1 0 1 0 1 0 1.0 3.10 5.10 3 Mar 13 at Radford 9.0 11 11 5 5 5 2 0 2 2 1 1 0 6 1.4 5 5 5 2 0 2 1 1 0 0 6 1.4 4 4 1.3 1 2 1 1 0 0 2 0 4.4 4.4 1.4 1 0 0 2 0 4.3 8.1 6 6 0 3 0 0 0 0 0 0 4.4 3 0 <	*Mar 10	-	9.0	13	8	7		7	3	0	2	0	0	1	0	0	11-8	5-9	3	7.56
**Mar 15 at Florida State 9.0 7 4 4 1 1 2 1 1 0 3 0 0 8.4 6-11 4 *Mar 15 at Florida State 9.0 6 2 2 1 17 3 0 1 0 0 2 0 0 4.2 7.11 5 *Mar 17 at Florida State 9.0 6 3 3 2 4 2 0 1 1 0 2 0 1.4.1 8.11 6 *Mar 17 at Stetern Michigan 8.0 10 5 5 4 4 3 0 0 0 0 0 0 1.1 0 0 0 1.1 0 0 0 1.1 1.0 0 0 1.1 1.0 0 0 1.1 1.0 1.1 1.0 1.1 1.0 1.1 1.0 1.0 1.0 1.0 1.0 1.0 1.0 1.0 1.0 <th1.1< th=""> <th1.0< th=""> 1.0 1.0</th1.0<></th1.1<>	Mar 12		9.0	13	10	8	0	6	3	1	0	1	0	0	1	0	3-10	5-10	3	7.59
**Mar 15 at Florida State 9.0 7 4 4 1 1 2 1 1 0 3 0 0 8.4 6-11 4 *Mar 15 at Florida State 9.0 6 2 2 1 17 3 0 1 0 0 2 0 0 4.2 7.11 5 *Mar 17 at Florida State 9.0 6 3 3 2 4 2 0 1 1 0 2 0 1.4.1 8.11 6 *Mar 17 at Stetern Michigan 8.0 10 5 5 4 4 3 0 0 0 0 0 0 1.1 0 0 0 1.1 0 0 0 1.1 1.0 0 0 1.1 1.0 0 0 1.1 1.0 1.1 1.0 1.1 1.0 1.1 1.0 1.0 1.0 1.0 1.0 1.0 1.0 1.0 1.0 <th1.1< th=""> <th1.0< th=""> 1.0 1.0</th1.0<></th1.1<>										0				2	1	0	6-11			7.43
*Mar 16 at Florida State 90 6 2 2 1 17 3 0 1 0 0 2 0 4-2 7.11 5 Mar 17 at Florida State 90 6 3 3 2 4 2 0 2 1 0 0 2 0 4.3 8.11 6 Mar 19 Western Michigan 80 18 16 16 8 5 5 0 1 1 0		at Florida State													0			6-11	4	7.22
*Mar 17 at Florida State 9.0 6 3 3 2 4 2 0 2 1 0 0 2 0 4-3 8-11 6 Mar 19 Western Michigan 8.0 18 16 16 8 5 0 1 1 0 <td>*Mar 16</td> <td></td> <td></td> <td></td> <td></td> <td></td> <td>1</td> <td></td> <td>3</td> <td></td> <td>1</td> <td></td> <td></td> <td></td> <td></td> <td></td> <td></td> <td></td> <td>5</td> <td>6.93</td>	*Mar 16						1		3		1								5	6.93
Mar 19 Western Michigan 8.0 18 16 16 8 5 5 0 1 1 0 2 2 0 11-16 8-12 6 Mar 22 Miami 8.0 9 6 5 4 4 3 0 0 0 0 0 2 2 0 2.5 8-14 6 Mar 24 Miami 10.0 14 10 10 4 9 3 0 2 0 0 1 0 0 10 0 10 0 0 10 11.4 6 11.4 6 11.4 6 11.4 6 11.4 6 11.4 0 1 1 0 0 0 0 0 1.4 1 0 0 1.4 1 0 0 1.4 1							2				2								6	6.72
**Mar 22 Miami 8.0 9 6 5 4 6 0 3 0 0 0 0 2.2 0 2.5 8.14 6 *Mar 23 Miami 10.0 14 10 10 4 9 3 0 2 0 0 1 0 0 12.10 9.14 6 *Mar 24 Miami 10.0 14 10 10 4 9 3 0 2 0 0 10 0 10.14 6 *Mar 28 at NC State 9.0 1 6 6 7 12 6 0 0 1 0 0 0 0 7.6 12.14 6 *Mar 30 at NC State 9.0 7 3 2 2 8 2 0 1 0 0 13.12 15.14 8 *Apr 05 Clemson 9.0 9 2 2 9 0 1 0 1 0 1 15.15 8																				7.23
**Mar 23 Miami 8.0 10 5 5 4 4 3 0 0 0 2 2 0 2-5 8-14 6 *Mar 24 Miami 10.0 14 10 10 4 9 3 0 2 0 0 1 0 0 12-10 9-14 6 *Mar 29 at NC State 9.0 12 6 6 7 12 6 0 0 1 0 0 0 7-6 11-14 6 *Mar 20 at NC State 9.0 7 6 6 3 9 1 0 1 0 0 7-6 12-14 6 *Mar 30 at NC State 9.0 7 3 2 2 8 2 0 1 0 0 1 7-3 13-14 7 *Mar 30 Not 12 9 5 11 0 0 1 0 0 1 10 1 2-11 15-15 8 7		-																		7.16
*Mar 24 Miami 10.0 14 10 10 4 9 3 0 2 0 0 1 0 0 12-10 9-14 6 *Mar 28 at NC State 9.0 12 6 6 7 12 6 0 0 1 0 0 0 10-14 6 *Mar 29 at NC State 9.0 7 6 6 3 9 1 0 1 0 0 0 7.6 11-14 6 *Apr 05 Clemson 9.0 7 3 2 2 8 2 0 1 0 0 1.3.14 7 *Apr 07 Clemson 10.0 12 9 5 11 2 0 1 0 0 1.3.14 7.8 7.3 1.3.14 7 *Apr 10 Butler 8.0 8 11 11 10 6 1 0 1 0 1 2.11 1.5.15 8 *Apr 10 Butler																				7.10
*Mar 28 at NC State 8.0 3 0 0 10 3 0 0 0 0 0 0 10-0 10-14 6 *Mar 29 at NC State 9.0 12 6 6 7 12 6 0 0 1 0 0 0 7.6 11-14 6 *Mar 30 at NC State 9.0 7 6 6 3 9 1 0 1 1 0 2 0 7.6 12-14 6 *Apr 05 Clemson 9.0 9 2 1 0 7 0 1 1 0 0 3 0 0 3.14.4 7 *Apr 06 Clemson 10 12 9 5 11 2 0 1 0 0 3 0 0 13.12 15.14 8 Apr 10 Butler 8.0 8 11 11 10 0 1 1 0 0 0 13.15.15 8 *																				7.19
*Mar 29 at NC State 9.0 12 6 6 7 12 6 0 0 1 0 0 0 7.6 11-14 6 *Mar 30 at NC State 9.0 7 6 6 3 9 1 0 1 0 2 0 0 7.6 12-14 6 *Apr 05 Clemson 9.0 9 2 1 0 7 0 1 1 0 0 1 0 0 1 0 0 3.2 14.4 8 *Apr 06 Clemson 10 10 12 9 5 11 2 0 0 0 0 0 0 13.0 0 13.12 15.15 8 *Apr 10 Butler 8.0 8 11 11 10 6 1 0 1 0 0 0 13.12 15.15 8 *Apr 13 at North Carolina 9.0 7 3 2 2 3 0 1														-						6.92
*Mar 30 at NC State 9.0 7 6 6 3 9 1 0 1 1 0 2 0 0 7.6 12-14 6 *Apr 05 Clemson 9.0 7 3 2 2 8 2 0 1 0 0 2 0 1 7.3 13.14 7 *Apr 06 Clemson 9.0 9 2 1 0 7 0 1 1 0 0 3 0 0 1.5 1 0 0 1 0 0 3 0 0 1 1 0 0 1 0 1 0 1 0 0 0 0 0 0 1 1 1 0 1 1 1 0 0 1 1 1 0 1																				6.88
*Apr 05 Clemson 9.0 7 3 2 2 8 2 0 1 0 0 2 0 1 7-3 13-14 7 *Apr 06 Clemson 9.0 9 2 1 0 7 0 1 1 0 0 3 0 0 3-2 14-14 8 *Apr 07 Clemson 11.0 10 12 9 5 11 2 0 1 0 0 3 0 0 13-12 15-15 8 *Apr 10 Butler 8.0 8 11 11 10 6 1 0 1 0 1 2.1 15-15 8 *Apr 12 at North Carolina 9.0 9 2 2 9 0 0 1 0 0 0 0 0 0 0 0 13-0 16-15 8 Apr 14 at North Carolina 9.0 7 3 2 1 1 0 0 0																				6.85
*Apr 06 Clemson 9.0 9 2 1 0 7 0 1 1 0 0 3.2 14.14 8 *Apr 07 Clemson 11.0 10 12 9 5 11 2 0 1 0 0 3 0 0 13.12 15.14 8 Apr 10 Butler 8.0 8 11 11 0 6 1 0 1 4 0 1 0 12.11 15.15 8 *Apr 12 at North Carolina 7.0 3 0 0 1 5 1 0																				6.67
*Apr 07Clemson11.0101295112010030013.1215.148Apr 10Butler8.081111106101401012-1115.158*Apr 12at North Carolina7.0300151000000013.016.158*Apr 13at North Carolina9.092229000110007.217.158*Apr 14at North Carolina9.07325930110010.318.158Apr 16Valparaiso8.0127732111001106.718.168Apr 17Purdue Fort Wayne7.217151379312312105.1518.178*Apr 19Boston College6.016141465514002103.1418.188*Apr 20Boston College6.013131346405000000.1318.208Apr 24 <td></td> <td>6.46</td>																				6.46
Apr 10Butler8.081111106101401012-1115-158*Apr 12at North Carolina7.0300151000000013-016-158*Apr 13at North Carolina9.09222900010007-217-158*Apr 14at North Carolina9.07325930110010010-318-158Apr 16Valparaiso8.0127732111001106-718-168Apr 17Purdue Fort Wayne7.217151379312312105-1518-178*Apr 19Boston College6.016141465514002103-1418-188*Apr 20Boston College6.0131313464050000001-1318-208Apr 24Central Michigan9.01004500000001-1210	•					•				•	•			-						6.50
*Apr 12at North Carolina7.030015100000013-016-158*Apr 13at North Carolina9.092229000100007-217-158*Apr 14at North Carolina9.0732593011000010-318-158Apr 16Valparaiso8.0127732111001106-718-168Apr 17Purdue Fort Wayne7.217151379312312105-1518-178*Apr 19Boston College6.016141465514002103-1418-188*Apr 20Boston College6.013131346405000001-3318-208Apr 24Central Michigan9.01004500000000001-3318-208Apr 26Wake Forest8.011118611214102100 <td< td=""><td>-</td><td></td><td></td><td></td><td></td><td></td><td></td><td></td><td></td><td></td><td></td><td></td><td></td><td></td><td></td><td></td><td></td><td></td><td></td><td>6.67</td></td<>	-																			6.67
*Apr 13at North Carolina9.09222900010007.217.158*Apr 14at North Carolina9.0732593011010010.318.158Apr 16Valparaiso8.0127732111001106-718.168Apr 17Purdue Fort Wayne7.217151379312312105-1518.178*Apr 19Boston College6.016141465514002103-1418.188*Apr 20Boston College8.0149939102001004-918.198*Apr 21Boston College6.013131346405000001.318.208Apr 24Central Michigan9.01004500000004.320-2010*Apr 27Wake Forest8.011118611214102103.420-2110	-																			6.50
*Apr 14 at North Carolina 9.0 7 3 2 5 9 3 0 1 1 0 1 0 10.3 18-15 8 Apr 16 Valparaiso 8.0 12 7 7 3 2 1 1 1 0 0 1 1 0 6-7 18-16 8 Apr 17 Purdue Fort Wayne 7.2 17 15 13 7 9 3 1 2 3 1 2 1 0 5-15 18-17 8 *Apr 19 Boston College 6.0 16 14 14 6 5 5 1 4 0 0 2 1 0 3-14 18-18 8 *Apr 20 Boston College 8.0 14 9 9 3 9 1 0 2 0 0 0 4-9 18-19 8 *Apr 21 Boston College 6.0 13 13 13 4 6 4 0 5 <td< td=""><td>-</td><td></td><td></td><td></td><td></td><td></td><td></td><td></td><td></td><td></td><td></td><td></td><td></td><td></td><td></td><td></td><td></td><td></td><td></td><td>6.36</td></td<>	-																			6.36
Apr 16Valparaiso8.0127732111001106-718-168Apr 17Purdue Fort Wayne7.217151379312312105-1518-178*Apr 19Boston College6.016141465514002103-1418-188*Apr 20Boston College8.0149939102001004-918-198*Apr 21Boston College6.013131346405000001.1318-208Apr 24Central Michigan9.01004500000001.129*Apr 27Wake Forest9.043321720200004.320-2010*Apr 28Wake Forest8.011118611214102103.420-2310*Apr 28Wake Forest8.068859003212007-820-2210*Apr 28Wak																			-	6.23
Apr 17Purdue Fort Wayne7.217151379312312105-1518-178*Apr 19Boston College6.016141465514002103-1418-188*Apr 20Boston College8.0149939102001004-918-198*Apr 21Boston College6.013131346405000000-1318-208Apr 24Central Michigan9.0100450000002-019-209*Apr 27Wake Forest9.043321720200004-320-2010*Apr 27Wake Forest8.068859003212007-820-2210*Apr 28Wake Forest8.068859003212003-420-2310*Apr 28Wake Forest9.06112900000203-420-2310*May 03Pittsburgh<	-																			6.27
* Apr 19 Boston College 6.0 16 14 14 6 5 5 1 4 0 0 2 1 0 3-14 18-18 8 * Apr 20 Boston College 8.0 14 9 9 3 9 1 0 2 0 0 1 0 0 4-9 18-19 8 * Apr 21 Boston College 6.0 13 13 13 4 6 4 0 5 0 0 0 0 4-9 18-19 8 Apr 24 Central Michigan 9.0 1 0 0 4 5 0					-						-								-	6.49
*Apr 20 Boston College 8.0 14 9 9 3 9 1 0 2 0 0 1 0 0 4-9 18-19 8 *Apr 21 Boston College 6.0 13 13 13 13 4 6 4 0 5 0 0 0 0 0-13 18-20 8 Apr 24 Central Michigan 9.0 1 0 0 4 5 0 0 0 0 0 0 1 0 0 2-0 19-20 9 *Apr 26 Wake Forest 9.0 4 3 3 2 17 2 0 2 0 0 0 4-3 20-20 10 *Apr 27 Wake Forest 8.0 11 11 8 6 11 2 1 4 1 0 2 1 0 3-11 20-21 10 *Apr 28 Wake Forest 8.0 6 8 8 5 9 0 0	-	,								1					1					6.77
*Apr 21 Boston College 6.0 13 13 13 13 4 6 4 0 5 0 0 0 0 0.13 18-20 8 Apr 24 Central Michigan 9.0 1 0 0 4 5 0 0 0 0 0 2-0 19-20 9 *Apr 26 Wake Forest 9.0 4 3 3 2 17 2 0 2 0 0 0 4-3 20-20 10 *Apr 27 Wake Forest 8.0 11 11 8 6 11 2 1 4 1 0 2 1 0 3-11 20-21 10 *Apr 28 Wake Forest 8.0 6 8 8 5 9 0 0 3 2 1 2 1 2 0 3 2 1 2 1 0 3 0 0 3-11 20-21 10 *Apr 28 Wake Forest 8.0 6	•	v					-			0	-	•	-		0	-			-	6.85
Apr 24 Central Michigan 9.0 1 0 0 4 5 0 0 0 0 1 0 0 2-0 19-20 9 *Apr 26 Wake Forest 9.0 4 3 3 2 17 2 0 2 0 0 0 4-3 20-20 10 *Apr 27 Wake Forest 8.0 11 11 8 6 11 2 1 4 1 0 2 1 0 3-11 20-20 10 *Apr 27 Wake Forest 8.0 11 11 8 6 11 2 1 4 1 0 2 1 0 3-11 20-20 10 *Apr 28 Wake Forest 8.0 6 8 8 5 9 0 0 3 2 1 2 0 0 3 0 3-11 20-21 10 *Apr 28 Wake Forest 8.0 6 8 5 9 0 0 1		_							•					•						7.09
*Apr 26 Wake Forest 9.0 4 3 3 2 17 2 0 2 0 0 0 0 4-3 20-20 10 *Apr 27 Wake Forest 8.0 11 11 8 6 11 2 1 4 1 0 2 1 0 3-11 20-21 10 *Apr 28 Wake Forest 8.0 6 8 8 5 9 0 0 3 2 1 2 0 0 7-8 20-21 10 *Apr 28 Wake Forest 8.0 6 8 8 5 9 0 0 3 2 1 2 0 0 7-8 20-22 10 Apr 30 at Michigan State 9.0 3 4 4 10 12 1 0 1 1 0 3 0 0 3-4 20-23 10 *May 03 Pittsburgh 9.0 6 1 1 2 9 0 0 <t< td=""><td></td><td>v</td><td></td><td></td><td></td><td></td><td></td><td></td><td></td><td></td><td></td><td></td><td></td><td></td><td></td><td></td><td></td><td></td><td></td><td>6.90</td></t<>		v																		6.90
*Apr 27 Wake Forest 8.0 11 11 8 6 11 2 1 4 1 0 2 1 0 3-11 20-21 10 *Apr 28 Wake Forest 8.0 6 8 8 5 9 0 0 3 2 1 2 0 0 7-8 20-21 10 Apr 30 at Michigan State 9.0 3 4 4 10 12 1 0 1 1 0 3 0 0 3-4 20-21 10 *May 03 Pittsburgh 9.0 3 4 4 10 12 1 0 1 1 0 3 0 0 3-4 20-23 10 *May 03 Pittsburgh 9.0 6 1 1 2 9 0 0 0 0 2 0 3-1 21-23 11 *May 04 Pittsburgh 8.0 13 15 13 4 6 6 0 3		_																		6.80
*Apr 28 Wake Forest 8.0 6 8 8 5 9 0 0 3 2 1 2 0 0 7-8 20-22 10 Apr 30 at Michigan State 9.0 3 4 4 10 12 1 0 1 1 0 3 0 0 3-4 20-23 10 *May 03 Pittsburgh 9.0 6 1 1 2 9 0 0 0 0 0 2 0 3-4 20-23 10 *May 04 Pittsburgh 8.0 13 15 13 4 6 6 0 3 0 0 2 0 3-1 21-23 11 *May 05 Pittsburgh 8.0 8 6 3 9 3 0 1 5 0 0 8-15 21-24 11 *May 05 Pittsburgh 8.0 8 6 3 9 3 0 1 0 1 0 6-8																				6.85
Apr 30at Michigan State9.03441012101103003-420-2310*May 03Pittsburgh9.061129000000203-121-2311*May 04Pittsburgh8.013151346603015008-1521-2411*May 05Pittsburgh8.086393001006-821-2511																				
*May 03 Pittsburgh 9.0 6 1 1 2 9 0 0 0 0 2 0 3-1 21-23 11 *May 04 Pittsburgh 8.0 13 15 13 4 6 6 0 3 0 1 5 0 0 8-15 21-24 11 *May 05 Pittsburgh 8.0 8 6 3 9 3 0 1 0 0 6-8 21-25 11																				6.89
*May 04 Pittsburgh 8.0 13 15 13 4 6 6 0 3 0 1 5 0 0 8-15 21-24 11 *May 05 Pittsburgh 8.0 8 6 3 9 3 0 1 0 0 6-8 21-25 11																				6.82
*May 05 Pittsburgh 8.0 8 8 6 3 9 3 0 0 1 0 1 0 0 6-8 21-25 11	•	-			-															6.68
	-	-												5						6.85
i otais 395.2 426 344 301 193 396 93 14 78 34 3 65 26 3 285-344 21-25 11		Pittsburgh												1						6.85
	Iotals		395.2	426	344	301	193	396	93	14	78	34	3	65	26	3	285-344	21-25	11	6.85

Hits: 3 (2x, MR 4/23/23 vs. UVA)

Runs: 3 (3/2/24 at Tennessee Tech) **RBI:** 3 (2/25/22 vs. MC)

Junior | OF

Career Highs

#1 DM JEFFERSON



News & Notes

• Set a career high with three RBI against Marist (2/25/22)

- Notched a career-high three hits vs. Virginia (4/23/23) and his first-career home run vs. Virginia (4/21/23)
- Made his collegiate debut against Manhattan (2/18/22)

CAREER SUMMARY

Year	avg	gp-gs	ab	r	h	2b	3b	hr	rbi	tb	slg%	bb	hbp	so	gdp	ob%	sf	sh	sb-att	ро	а	е	fld%
2022	.220	22-9	41	7	9	0	0	0	8	9	.220	3	0	9	0	.273	0	0	2-2	0	0	0	.000
2023 2024	.254	45-37	118	13	30	9	1	1	13	44	.373	15	7	30	2	.366	2	3	10-11	36	0	2	.947
2024	.157	27-14	51	13	8	0	2	0	3	12	.235	10	5	12	0	.348	0	2	5-5	0	0	0	.000
TOTAL	.224	94-60	210	33	47	9	3	1	24	65	.310	28	12	51	2	.345	2	5	17-18	36	0	2	.947

2024 GAME-BY-GAME

				#1 D)M J	effers	on -	27 ga	mes	(All g	game	s)									
Date Feb 16	Opponent at RICE	Pos *dh	АВ 4	R 0	H	RBI 0	2B ()	3B 0	HR 0	BB ()	SB ()	cs 0	HBP 1	SAC	SF (GDP ()	к 2	PO 0	A 0	E 0	Avg .000
Feb 17	at RICE	*dh	2	2	1	ň	ň	ŏ	ŏ	ŏ	1	ŏ	2	1	ñ	ŏ	0	ŏ	ň	ň	.167
Feb 18	at RICE	*dh	2	1	0	ŏ	ŏ	ŏ	ŏ	3	0	ŏ	1	0	ŏ	ŏ	ŏ	ŏ	ŏ	ŏ	.125
Feb 23	at FIU	*dh	4	1	ŏ	ŏ	ŏ	ŏ	ŏ	ĭ	ĭ	ŏ	Ó	ŏ	ŏ	ŏ	ž	ŏ	ŏ	ŏ	.083
Feb 24	at FIU-1	*dh	ż	ò	ŏ	ŏ	ŏ	ŏ	ŏ	ò	ò	ŏ	ĭ.	ŏ	ŏ	ŏ	1	ŏ	ŏ	ŏ	.071
Feb 25	at FIU	*dh	3	Ĭ	ŏ	ŏ	ŏ	ŏ	ŏ	Ĭ	Ĭ	ŏ	Ó	ŏ	ŏ	ŏ	2	Ŏ	ŏ	ŏ	.059
Mar 02	at Tennessee Tech	*dh	Ă	ġ.	Ĭ	Ĭ	Ŏ	ľ	Ŏ	1	Ò	Ŏ	Ŏ	Ŏ	Ŏ	Ŏ	ō	Ŏ	Ŏ	Ŏ	.095
Mar 03	at Tennessee Tech	*of	3	Ó	1	0	Ó	0	Ó	1	1	Ó	Ó	Ó	Ó	Ó	1	Ó	Ó	Ó	.125
Mar 05	PURDUE	dh	2	1	1	1	Ó	1	Ó	0	0	Ó	Ó	Ó	Ó	Ó	0	Ó	Ó	Ó	.154
Mar 09	at Virginia Tech	*dh	2	0	1	0	0	0	0	0	1	0	0	0	0	0	0	0	0	0	.179
Mar 10	at Virginia Tech	*dh	3	0	0	0	0	0	0	0	0	0	0	0	0	0	0	0	0	0	.161
Mar 12	at Radford	ph/of	1	0	0	0	0	0	0	0	0	0	0	0	0	0	0	0	0	0	.156
Mar 13	at Radford	ph	1	1	1	0	0	0	0	0	0	0	0	0	0	0	0	0	0	0	.182
Mar 15	at Florida State	*dh	2	0	0	0	0	0	0	1	0	0	0	0	0	0	Q	0	0	0	.171
Mar 16	at Florida State	ph	1	0	0	0	0	Q	Ó	Q	Q	0	0	Q	0	0	1	0	Q	0	.167
Mar 22	MIAMI	ph	0	Q	0	0	0	0	0	0	0	0	0	1	0	0	0	0	0	0	.167
Mar 23	MIAMI	dh	0	1	Q	0	0	0	0	1	0	0	0	0	0	0	0	0	0	0	.167
Mar 24	MIAMI	_ph/of	2	1	1	0	0	0	0	0	0	0	Q	0	0	0	0	Q	0	Q	.184
Mar 28	at NC State	*ḋh	3	0	0	0	0	0	0	0	0	0	0	0	0	0	0	0	0	0	.171
Mar 29	at NC State	ph	1	0	0	0	0	0	0	0	0	0	0	0 0	0 0	0	0	0	0	Ŭ	.167
Apr 05 Apr 07	CLEMSON	ph	1	0	0	Ŭ	0	Ŭ	Ŭ	0	Ŭ	0	0	Ŭ	Ŭ 0	0	Ŭ	Ŭ	Ŭ	Ŭ	.163
Apr U7	CLEMSON	ph	0		0	0	0	Ŭ	0		0	0	0	0	0	0	U U	0	0	0	.163
Apr 10	BUTLER	ph/of	2	0	1	1	0	0	0	0	0	0	0	0	0	0	0	0	0	0	.178
Apr 12	at North Carolina at North Carolina	*ḋh *dh	2	0	0	0	0	0	0	0	0	0	0	0	0	0	1	0	0	0	.170 .163
Apr 13	CENTRAL MICHIGAN	ph	1	0	0	0	0	0	0	0	0	0	0	0	0	0	0	0	0	0	.163
Apr 24 Apr 27	WAKE FOREST	ph	1	0	0	0	0	0	0	0	0	0	0	0	0	0	1	0	0	0	.160
Totals	WARL I UNEST	14gs	51	13	8	3	0	2	0	10	5	0	5	2	0	0	12	0	0	0	.157

On base pct. .348 • Slugging pct. .235



#2 DAVID GLANCY

Graduate Student | OF News & Notes • Led St. John's with 13 home runs in 2023 • Hit two home runs in both the Rice and FIU series. • BIG EAST Weekly Honor Roll selection (May 22, 2023) **Career Highs** • Made his first appearance and start in an Irish uniform • BIG EAST Academic Honor Roll (2023) Hits: 4 (2x, MR 3/30/24 at NC 2/16/24 at Rice. • BIG EAST Player of the Week (April 25, 2022) State) • No. 97 outfielder in the nation as ranked by D1Baseball **Runs:** 5 (5/18/23 at Butler) entering 2024 **HR:** 3 (3/22/22 vs. Hofstra) • Graduate transfer from St. John's (2020-23) **RBI:** 8 (3/10/20 vs. St. Peter's) **CAREER SUMMARY**

Year	Team	GP	G	BA	OBPct	SigPct	R	AB	H	2B 🗧	3B	тв	HR	RBI	BB	HBP	SF	SH	κ
2019-20	St. John's (NY)	9	9	0.423	0.448	0.885	9	26	11	3	0	23	3	12	2		1		5
2020-21	St. John's (NY)	28	28	0.212	0.333	0.365	13	85	18	7		31	2	11	13	3	1		25
2021-22	St. John's (NY)	55	55	0.294	0.389	0.505	44	214	63	10	1	108	11	43	31	4	3		45
2022-23	St. John's (NY)	45	45	0.284	0.411	0.597	46	176	50	14	1	105	13	37	32	6			54
2023-24	Notre Dame	43	43	0.311	0.414	0.599	40	167	52	7	1	100	13	42	21	9	1		41
Totals		180	180	0.290	0.396	0.549	152	668	194	41	3	367	42	145	99	22	6		170

2024 GAME-BY-GAME

				#2 Da	avid	Glan	icy - 4	l3 ga	ames	(All ç	game	s)									
Date	Opponent	Pos	AB	Ŗ	H	RBI	2B	3B	HR	BB	SB			SAC		GDP	Ķ	PO	A	E	Avg
Feb 16	at RICE	*of	4	1	0	1	0	0	0	1	0	0	0	0	0	0	1	1	0	0	.00Ŏ
Feb 17	at RICE	*of/of	3	3	1	2	0	0	1	2	0	0	0	0	0	0	0	5 5	0	0	.143
Feb 18	at RICE	*of	5	1	1	1	0	Ŏ	1		0	0	0	0	0	1	Ž	5	Ó	0	.167
Feb 23	at FIU	*of	3	1	2	2	0	0	1	2	0	1	0	0	0	0	0	3	0	0	.267
Feb 24	at FIU-1	*of	4	1	1	2	1	Ó	0	2 0	1	1	1	Ó	Ó	Ó	Ó	3 5	Ó	Ó	.263
Feb 24	at FIU-2	*dh	4	0	1	1	0	Ó	Ó	Ó	0	0	0	Ó	1	Ó	Ó	0	Ó	Ó	.261
Feb 25	at FIU	*of	3	Ž	2	1	Ó	Ó	1	1	1	Ó	Ó	Ó	0	Ó	1	3	Ó	Ó	.308
Mar 05	PURDUE	*dh	3	0	0	0	Ó	Ó	0	0	0	Ó	Ó	Ó	Ó	1	0	Ő	Ó	Ó	.276
Mar 08	at Virginia Tech	*dh	3	Õ	1	1	Ŏ	Õ	Õ	Ō	Ŏ	Õ	Õ	Ŏ	Õ	Ó	1	Õ	Õ	Ō	.281
Mar 09	at Virginia Tech	*of	4	Ž	1	2	Õ	Õ	1	Ő	Ó	Ő	1	Ŏ	Õ	Õ	2	1	Õ	Õ	.278
Mar 10	at Virginia Tech	*of	5	2 3	2	1	1	Õ	1	Ō	Ŏ	Õ	Ó	Ŏ	Õ	Õ	Ō	1	Õ	Õ	.293
Mar 12	at Radford	*of	4	Õ	ō	Ó	Ó	Ŏ	Ó	Ŏ	Ŏ	Ŏ	Õ	Õ	Ŏ	Ŏ	1	Ó	Õ	Ŏ	.267
Mar 13	at Radford	*dh	5	Ĩ	Ž	Ť	Ŏ	Ŏ	Ŏ	Ŏ	Ŏ	Ŏ	Ŏ	Ŏ	Ŏ	Ŏ	Ò	Ŏ	Ŏ	Ŏ	.280
Mar 15	at Florida State	*of	3	1	ō	Ó	Ŏ	Ŏ	Ŏ	Ĭ	Ŏ	Ŏ	Ĭ	Ŏ	Ŏ	Ŏ		3	Ŏ	Ŏ	.264
Mar 16	at Florida State	*of	Ă	Ó	Ť	Ť	Ŏ	Ŏ	Ŏ	Ò	Ŏ	Ŏ	Ó	Ŏ	Ŏ	Ŏ	2	Ž	Ŏ	Ŏ	.263
Mar 17	at Florida State	*of	4	Õ	1	Ó	1	Ŏ	Õ	Ŏ	Ŏ	Ŏ	Õ	Õ	Ŏ	Ž	1	2	Õ	Ŏ	.262
Mar 19	WESTERN MICHIGAN	*ďh	6	ĭ	1	3	1	ŏ	ŏ	ŏ	ŏ	ŏ	ŏ	ŏ	ŏ	1	1	ō	ŏ	ŏ	.254
Mar 22	MIAMI	*of	3	1	1	1	Ó	Ĭ	Ŏ	Ĭ	Ŏ	Ŏ	Ŏ	ŏ	Ŏ	Ó	1	Ĭ	Ŏ	Ŏ	.257
Mar 23	MIAMI	*of	Ž	Ò	1	Ó	Õ	Ó	Ŏ	1	Ŏ	Ŏ	1	Õ	Ŏ	ŏ	Ó	Ż	Õ	Õ	.264
Mar 24	MIAMI	*dh	5	Ž	Ż	Ğ	Ŏ	Ŏ	Ž	Ó	Ŏ	Ŏ	1	ŏ	Ŏ	Ŏ	Ž	Ō	Ŏ	Ŏ	.273
Mar 28	at NC State	*of	3	ō	ō	ŏ	ŏ	ŏ	ō	ŏ	ŏ	ŏ	Ò	ŏ	ŏ	ŏ	2	ĭ	ŏ	ŏ	.262
Mar 29	at NC State	*of	3	ŏ	Ĭ	Ĭ	Ŏ	Ŏ	Ŏ	Ž	Ŏ	Ŏ	Ŏ	ŏ	Ŏ	ŏ	ō	2	Ŏ	Ŏ	.265
Mar 30	at NC State	*of	5	ž	4	4	ŏ	ŏ	1	ō	ŏ	ŏ	ŏ	ŏ	ŏ	ŏ	Ĭ	4	ŏ	ŏ	.295
Apr 05	CLEMSON	*of	4	1	1	1	Ŏ	Ŏ	1	Ĭ	Ŏ	Ŏ	ŏ	ŏ	Ŏ	ŏ	Ó	Ż	Ŏ	Ŏ	.293
Apr 06	CLEMSON	*of	4	ò	ż	Ò	Ŏ	ŏ	Ò	Ò	ŏ	ŏ	ŏ	ŏ	ŏ	ŏ	Ĭ	ō	ŏ	ŏ	.302
Apr 07	CLEMSON	*of	5	Ž	2	Ŏ	Ŏ	Ŏ	Ŏ	Ĭ	Ŏ	Ŏ	Ŏ	ŏ	Ŏ	Ŏ	Ó	Ĭ	Ŏ	Ŏ	.307
Apr 10	BUTLER	*of	3	3	1	Ĭ	ŏ	ŏ	ĭ	1	ŏ	ŏ	ĭ	ŏ	ŏ	ŏ	1	3	ŏ	ŏ	.308
Apr 12	at North Carolina	*of	3	Ŏ	Ó	Ó	Ŏ	Ŏ	Ó	Ó	Ŏ	Ŏ	Ó	ŏ	Ŏ	Ŏ	Ó	Ž	Ŏ	Ŏ	.299
Apr 13	at North Carolina	*of	4	ŏ	ŏ	ŏ	ŏ	ŏ	ŏ	ŏ	ŏ	ŏ	ŏ	ŏ	ŏ	ŏ	Ĭ	2	ŏ	ŏ	.288
Apr 14	at North Carolina	*of	5	ŏ	1	ŏ	Ŏ	Ŏ	ŏ	ŏ	ŏ	Ŏ	ŏ	ŏ	ŏ	Ŏ	2	2	Ŏ	Ŏ	.284
Apr 16	VALPARAISO	*of	4	ŏ	1	ŏ	Ŏ	Ŏ	ŏ	Ĭ	ŏ	Ŏ	ŏ	ŏ	ŏ	ŏ	1	1	ŏ	ŏ	.283
Apr 17	PURDUE FORT WAYN	*of	5	Ŏ	Ż	Ĭ	Ŏ	Ŏ	Ŏ	Ó	Ĭ	Ŏ	Ŏ	Ŏ	Ŏ	Ŏ	Ó	1	Ŏ	Ŏ	.288
Apr 19	BOSTON COLLEGE	*of	Š	Ž	3	Ò	ŏ	ŏ	ŏ	ŏ	Ò	ŏ	ŏ	ŏ	ŏ	ŏ	Ĭ	4	ŏ	ŏ	.300
Apr 20	BOSTON COLLEGE	*of	5	1	3	3	Ŏ	Ŏ	Ĭ	ŏ	ŏ	Ŏ	ŏ	ŏ	ŏ	Õ	Ż	1	Ĭ	Ŏ	.311
Apr 21	BOSTON COLLEGE	*of	ŭ	ò	ŏ	ŏ	ŏ	ŏ	ò	ŏ	ŏ	ŏ	ŏ	ŏ	ŏ	ŏ	1	1	ò	ŏ	.302
Apr 24	CENTRAL MICHIGAN	*of	2	ŏ	ŏ	ŏ	ŏ	ŏ	ŏ	ĭ	ŏ	ŏ	ĭ	ŏ	ŏ	ŏ	2	2	ŏ	ŏ	.298
Apr 26	WAKE FOREST	*of	4	ŏ	ŏ	ŏ	ŏ	ŏ	ŏ	ò	ŏ	ŏ	ò	ŏ	ŏ	ŏ	2	2	ŏ	ĭ	.290
Apr 27	WAKE FOREST	*of	4	ž	3	ŏ	ŏ	ŏ	ŏ	ĭ	ŏ	ŏ	ŏ	ŏ	ŏ	ŏ	ŏ	Ō	ŏ	Ó	.302
Apr 28	WAKE FOREST	*of	3	1	ŏ	ŏ	ŏ	ŏ	ŏ	ò	ŏ	ŏ	ĭ	ŏ	ŏ	ŏ	2	4	ŏ	ŏ	.296
Apr 30	at Michigan State	*of	3	Ó	ŏ	ŏ	ŏ	ŏ	ŏ	ĭ	ĭ	ŏ	1	ŏ	ŏ	ŏ	2	3	ŏ	ŏ	.290
May 03	PITTSBURGH	*of	3	ŏ	1	ŏ	ŏ	ŏ	ŏ	1	Ó	ŏ	Ó	ŏ	ŏ	Ő	1	ŏ	ŏ	ŏ	.291
May 03	PITTSBURGH	*of	6	4	4	5	3	ŏ	1	Ó	ŏ	ŏ	ŏ	ŏ	ŏ	ŏ	Ó	3	ŏ	ŏ	.305
May 04	PITTSBURGH	*of	3	2	2	ő	ŏ	ŏ	Ó	1	ŏ	ŏ	ŏ	ŏ	ŏ	ŏ	1	3	ŏ	ŏ	.303
Totals		43gs	167	40	52	42	7	Ť	13	21	4	2	<u> </u>	ŏ	1	5	41	78	Ĭ	Ť	.311
	not 111 • Slugging not				~-	-				- 1		-	v	v	•	v					

On base pct. .414 • Slugging pct. .599

```
🗾 NDBASEBALL
```

Hits: 3 (5x, MR 4/2124 vs. Boston

Runs: 4 (4/279/24 vs. No. 8 Wake

RBI: 6 (3/2/24 at Tennessee Tech))

HR: 3 (3x, MR 3/5/24 vs. Purdue)

Sophomore | INF

Career Highs

College)

Forest)

#3 ESTEVAN MORENO



News & Notes

Hit three home runs in the 15-11 win at Tennessee Tech (3/2/24) and in the 11-2 victory vs. Purdue (3/5/24). He tied a program record for home runs in a single game with both performances. He has achieved the feat three times, the most of any Irish player in program history (also hit three April 21, 2023 vs. Virginia).

Notched his first-career RBI in the win over Lipscomb (2/18/23)

•

٠

•

- Tallied his first-career hit at UNC Greensboro (2/26/23)
- Hit his first-career home run in the 7-3 win at UAB (3/4/23), bringing in three runs for the Irish
- Marked his first-career multi-hit game in the series opened at Wake Forest (3/18/23) with two hits

CAREER SUMMARY

Year	avg	gp-gs	ab	r	h	2b	3b	hr	rbi	tb	slg%	bb	hbp	so	gdp	ob%	sf	sh	sb-att	ро	а	e	fld%
2023	.209	52-51	177	27	37	5	0	7	24	63	.356	18	6	65	0	.302	1	0	6-8	77	141	7	.969
2024	.309	42-39	139	40	43	17	0	12	39	96	.691	13	10	43	2	.395	5	0	7-7	77	106	4	.979
TOTAL	.253	94-90	316	67	80	22	0	19	63	159	.503	31	16	108	2	.344	6	0	13-15	154	247	11	.973

2024 GAME-BY-GAME

			#	3 Es	teva	n Mo	reno -	42 (game	s (All	gam	es)									
Date	Opponent	Pos	AB	R	Н	RBI	2B	3B	HR	BB	SB	cs		SAC		GDP	ĸ	PO	A	E	Avg
Feb 16	at RICE	2b	0	0	0	0	0	0	0	0	0	Q	0	0	0	0	0	0	2 3	0	.000
Feb 17	at RICE	*2b *2b	3 2	0	0	0	0 0	0	0	1	0	0	0	0	0	0	1	0 2	3	0	.000 .200
Feb 18 Feb 23	at RICE at FIU	*2b	2	0	0	1	0	0	0	Ó	0	0	0	0	1	0	2	2	1	1	.200
Feb 23	at FIU-1	20 2b	1	Ő	Ő	Ö	Ő	Ő	Ő	ŏ	Ő	ŏ	Ő	ŏ	Ó	Ő	1	1	Ö	Ó	.125
Feb 25	at FIU	*2b	2	ŏ	ŏ	ŏ	ŏ	ŏ	Ŏ	ŏ	ŏ	ŏ	Ő	ŏ	ŏ	ŏ	1	Ó	1	ŏ	.091
Mar 01	at Tennessee Tech	*2b	4	2	1	ŏ	1	ŏ	ŏ	ŏ	ŏ	ŏ	1	ŏ	ŏ	ŏ	1	2	2	ŏ	.133
Mar 02	at Tennessee Tech	*2b	4	3	3	Ğ	Ó	ŏ	ž	Ĭ	ŏ	ŏ	Ó	ŏ	ŏ	ŏ	Ó	2	2	ŏ	.263
Mar 03	at Tennessee Tech	*2Ď	5	Ĭ	Ĭ	Ŏ	Ŏ	Ŏ	Ŏ	Ò	Ĭ	Ŏ	Ŏ	Ŏ	Ŏ	Ŏ	Ĭ	2 2	22	Ŏ	.250
Mar 05	PURDUE	*2b	4	3	3	4	Ó	Ó	3	Ó	0	Ó	Ó	Ó	Ó	Ó	0	2 2	4	Ó	.321
Mar 08	at Virginia Tech	*2b	3	0	0	0	0	0	0	0	0	0	0	0	0	0	1	2	4	2	.290
Mar 09	at Virginia Tech	*2b	4	0	0	0	0	0	0	0	0	0	0	0	0	0	3	2	2	0	.257
Mar 10	at Virginia Tech	*2b	4	1	1	Q	0	0	0	0	Q	0	0	0	Q	0	1	0	1	0	.256
Mar 12	at Radford	*2b	3	1	2	1	0	0	0	0	1	0	0	0	1	0	1	2	4	0	.286
Mar 13	at Radford	2b	1	1	0	0	0	0	0	0	0	0	1	0	0	0	0	1	0	0	.279
Mar 15	at Florida State	*2b *2b	4	0	0	0 0	0 0	0	0 0	0	0	0	0	0	0	0	2	2	2	0	.277 .255
Mar 16 Mar 17	at Florida State at Florida State	*2b	3	0	1	1	1	0	0	0	0	0	0	0	0	0	0	2		0	.255
Mar 19	WESTERN MICHIGAN	*2b	1	3	3	2	1	0	0	Ő	1	0	1	Ő	0	0	0	2	5	Ő	.239
Mar 22	MIAMI	*2b	4	Ő	1	Ó	Ó	Ő	Ő	ŏ	Ó	Ŏ	Ó	ŏ	Ő	Ŏ	2	1	3	ŏ	.295
Mar 23	MIAMI	*2b	4	ŏ	2	1	2	ŏ	ŏ	ŏ	ŏ	ŏ	ŏ	ŏ	ŏ	1	ō	4	ő	ŏ	.303
Mar 24	MIAMI	*2Ď	4	Ĭ	1	Ó	Ō	ŏ	Ŏ	Ĭ	ŏ	Ŏ	Ŏ	Ŏ	ŏ	Ó	Ž	5	3	ŏ	.300
Mar 28	at NC State	*2b	3	Ó	1	Õ	1	Õ	Õ	Ó	Õ	Õ	Ō	Õ	Õ	Õ	2 2	Ž	1	Ō	.301
Mar 29	at NC State	*2b	5	0	2	3	2	Ó	0	Ó	Ó	Ó	Ó	Ó	Ó	Ó	3	1	3	Ó	.308
Mar 30	at NC State	*2b	2	3	1	0	1	0	0	2	0	0	0	0	0	0	0	2	1	0	.312
Apr 05	CLEMSON	*2b	4	0	2	2	2	0	0	0	0	0	0	0	Q	0	0	2	2	0	.321
Apr 06	CLEMSON	*2b	3	0	1	1	Q	0	Q	0	0	0	Q	0	1	0	2	2	1	0	.322
Apr 07	CLEMSON	*2b/3b	5	2	2 2	4	1	0	1	0	0	0	1	0	0	0	2	2 2	5	0	.326
Apr 14	at North Carolina	*2b *2b	4	0	2	0	2 0	0 0	0	0	0	0	0	0	0	0	0	2	4 3	0	.333 .323
Apr 16 Apr 17	VALPARAISO PURDUE FORT WAYN	*2b	3 1	2	0	0	0	0	0	2	1	0	2	0	0	0	1	0	0	0	.323
Apr 19	BOSTON COLLEGE	*2b	5	Ő	ŏ	Ő	ŏ	Ő	Ő	Ó	Ó	Ő	Ő	ŏ	Ő	Ő	1		5	Ő	.305
Apr 20	BOSTON COLLEGE	*2b	3	1	1	ŏ	ŏ	ŏ	ŏ	1	1	ŏ	ŏ	ŏ	1	ŏ	Ó	4	5 2	ŏ	.306
Apr 21	BOSTON COLLEGE	*2b	4	3	3	4	ŏ	ŏ		Ó	Ó	ŏ	ŏ	ŏ	Ó	ŏ	Ĭ	3	2	ŏ	.321
Apr 24	CENTRAL MICHIGAN	*2Ď	4	ŏ	ŏ	ò	ŏ	ŏ	2 0	ŏ	ŏ	ŏ	ŏ	ŏ	ŏ	ŏ	1	- ă	1	ŏ	.310
Apr 26	WAKE FOREST	*2b	4	1	1	Ŏ	1	Ŏ	0	Ŏ	Ŏ	Ŏ	Ŏ	Ŏ	Ŏ	Ŏ	Ż	Ĭ	6	Ŏ	.308
Apr 27	WAKE FOREST	*2b	4	4	2	3	0	Ō	2	Ó	Ó	Ó	1	Ó	Ó	Ó	0	1	2	Ó	.315
Apr 28	WAKE FOREST	*2b	1	1	0	1	0	0	0	1	Q	0	1	0	1	0	0	1	4	0	.312
Apr 30	at Michigan State	*2b	4	1	0	0	0	0	0	1	1	0	0	0	0	Q	3	4	Ź	0	.302
May 03	PITTSBÜRGH	*2b	4	0	0	0	0	0	0	0	0	0	0	0	0	1	2	1	4	0	.293
May 04	PITTSBURGH	*2b	3	2	2	3	0	0	1	0	0	0	2	0	0	0	1	1	3	1	.301
May 05	PITTSBURGH	*2b	120	~	12	2	2	0	12	12	7	0	0	0	0	0	12	3	3	0	.309
Totals		39gs	139	40	43	39	17	U	12	13	1	U	10	U	5	2	43	11	106	4	.309

On base pct. .395 • Slugging pct. .691

🔰 NDBASEBALL

FIGHTINGIRISH.COM/SPORTS/BASEBALL

21

IP: 3.0 (2x, MR 4/19/23 vs. West-

Strikeouts: 4 (4/19/23 vs. Western

Career Highs

ern Michigan)

Michigan)

#5 DAVID LALLY JR.



Sophomore | RHP

News & Notes

- Named the No. 69 sophomore in the country by Perfect Game in 2024
- Made his first start against Saint Joseph's (3/15/23)
- Recognized in 2023 as one of the top 100 freshmen in the country by Perfect Game

CAREER SUMMARY

Year	avg	gp-gs	ab	r	h	2b	3b	hr	rbi	tb	slg%	bb	hbp	so	gdp	ob%	sf	sh	sb-att		ро	а	е	fld%
2023	.000	0-0	0	0	0	0	0	0	0	0	.000	0	0	0	0	.000	0	0	0-0		0	4	0	1.000
2024	.000	0-0	0	0	0	0	0	0	0	0	.000	0	0	0	0	.000	0	0	0-0		3	5	0	1.000
TOTAL	.000	0-0	0	0	0	0	0	0	0	0	.000	0	0	0	0	.000	0	0	0-0		3	9	0	1.000
Year	era	w-l	арр	gs	cg	sho	sv	ip	h		r er	bk	o so	2b) 3b	hr		bf	bavg	wp	hbp	bk	sfa	sha
2023	5.29	0-0	9	6	0	0/1	0	17.0	23	1	0 10	16	5 14	5	i 0	0	ç	92	.324	1	3	2	2	0
2024	9.45	0-1	12	0	0	0/0	0	13.1	14	1	8 14	15	5 15	2	2 0	0	7	73	.269	0	5	0	1	0
TOTAL	7.12	0-1	21	6	0	0/1	0	30.1	37	2	8 24	31	29	7	0	0	16	65	.301	1	8	2	3	0

2024 GAME-BY-GAME

				#5 D	avid L	ally J	lr 6 g	games	i (All g	game	s)							
Date Feb 18 Feb 24 Mar 15 Mar 24 Mar 28 <u>Apr 17</u> Totals On base	Opponent at RICE at FIU-2 at Florida State MIAMI at NC State PURDUE FORT WAYN pct000 • Slugging pct	Pos p p p p 0gs 000	AB 0 0 0 0 0 0 0	R 0 0 0 0 0	H R 0 0 0 0 0 0	0 0 0 0	B 3E 0 0 0 0 0 0 0 0 0 0 0 0 0 0 0 0 0 0 0 0 0 0) 0) 0) 0) 0	BB 0 0 0 0 0 0	SB 0 0 0 0 0 0	СS Н 0 0 0 0 0	BP SAC 0 0 0 0 0 0 0 0 0 0 0 0 0 0 0 0	0 0 0	GDP 0 0 0 0 0 0	K PO 0 1 0 0 0 0 0 0 0 0 0 2 0 3	A 1 1 1 1 0 5	E 0 0 0 0 0	Avg .000 .000 .000 .000 .000 .000 .000
			#5	David	l Lally	Jr	12 арј	pearar	nces (All ga	ames)							
Date Feb 18 Feb 24 Mar 13 Mar 15 Mar 27 Mar 24 Mar 28 Apr 05 Apr 07 Apr 10 Apr 12 <u>Apr 17</u> Totals	Opponent at RICE at FIU-2 at Radford at Florida State at Florida State MIAMI at NC State CLEMSON CLEMSON BUTLER at North Carolina PURDUE FORT WAYN	GS	2.1 1.1 1.0 0.2 0.1 1.0 0.1 1.1 1.0 0.1	H R 22 30 00 00 22 55 10 02 1 1 1 00 1 22 5 2 00 4 18	23 00 00 40 00	BB 43 0 2 0 1 1 0 2 1 1 0 2 1 15	SO 21 220000 01 31 31 5	2B 0 0 0 0 0 0 0 0 0 0 0 0 2	3B 0 0 0 0 0 0 0 0 0 0 0 0 0 0	HR 0 0 0 0 0 0 0 0 0 0 0 0 0 0 0 0 0	WP 0 0 0 0 0 0 0 0 0 0 0 0 0	BK HBP 0 00 0 00 0 00 0 00 0 00 0 00 0 00 0		Score 13-10 5-10 11-6 4-8 3-4 10-12 0-10 3-7 12-13 11-2 0-13 15-5 87-100	0-0 0-0 0-1 0-1 0-1 0-1	Sv 000000000000000000000000000000000000	ERA 7.71 9.64 7.94 7.11 12.15 10.57 10.12 8.68 7.84 11.81 9.45	44 52 14 21 11 18 20 3 25 15 30

🍠 NDBASEBALL

Hits: 4 (2x, MR 3/24/24 vs. Miami)

Runs: 3 (4x, MR 4/7/24 vs.

HR: 2 (2/23/24 at FIU) **RBI:** 4 (2x, MR 2/23/24 at FIU)

Senior | OF

Career Highs

Clemson)

#6 TJ WILLIAMS



News & Notes

Had the first multi-home run game of his career with two in the series opener at FIU (2/23/24)
Matched a career-high with three hits in the series finale at Rice (2/18/24)
Finished 3-4 against Michigan State, recording his third home run of the season (4/11/23)
Hit the first homerun of the 2023 season in the first game of the year at Lipscomb (2/17/23)
Member of the ACC Student Athlete Advisory Council

CAREER SUMMARY

Year	avg	gp-gs	ab	r	h	2b	3b	hr	rbi	tb	slg%	bb	hbp	so	gdp	ob%	sf	sh	sb-att	ро	а	е	fld%
2021	.333	12-0	6	7	2	0	0	0	3	2	.333	3	0	3	0	.556	0	0	0-0	4	0	1	.800
2022	.254	28-14	71	16	18	3	2	1	10	28	.394	3	1	17	0	.289	1	4	2-2	41	1	2	.955
2023	.244	54-53	197	35	48	8	3	4	16	74	.376	13	12	51	1	.326	2	11	9-13	132	3	2	.985
2024	.340	43-41	153	37	52	6	0	8	28	82	.536	16	15	38	0	.451	0	6	9-12	95	1	1	.990
TOTAL	.281	137-108	427	95	120	17	5	13	57	186	.436	35	28	109	1	.371	3	21	20-27	272	5	6	.979

2024 GAME-BY-GAME

					#6 T	JW	/illian	ıs - 4	3 gar	mes (All ga	ames)									
Feb 17 at RICE of 1 0 <		Opponent at RICE				Н 1		2B 0			вв 1				SAC 1				РО 2		Е 0	Avg .500
Feb 23 air FIU for 3 3 2 4 0 0 2 1 1 0	Feb 17	at RICE	of	1			Ő				Ó				Ó				1			.333
Feb 24at FlU-1*of 4 0 1 0 </td <td></td> <td></td> <td></td> <td></td> <td>1</td> <td></td> <td></td> <td></td> <td></td> <td></td> <td>1</td> <td>1</td> <td>ě</td> <td></td> <td>1</td> <td></td> <td></td> <td></td> <td></td> <td></td> <td></td> <td></td>					1						1	1	ě		1							
Feb 24at FIU-2tof311000001100500Mar 01at Tennessee Techtof532200				-		2					1	1										
Feb 25 at FeIU *of 4 0 2 0 1 0					1	1				•	•		•	•	•		•	•	2	•	•	
Mar 01 at Tennessee Tech "of 5 3 2 2 0 0 1 0 <td></td> <td></td> <td></td> <td>•</td> <td>0</td> <td>2</td> <td></td> <td>1</td> <td></td> <td>•</td> <td>•</td> <td></td> <td>•</td> <td></td> <td></td> <td></td> <td></td> <td></td> <td>4</td> <td>•</td> <td>•</td> <td></td>				•	0	2		1		•	•		•						4	•	•	
Mar 03 at Tennessee Tech *of 4 1 1 1 0 0 0 0 0 0 1 0 0 0 1 0 </td <td></td> <td></td> <td></td> <td></td> <td></td> <td>2</td> <td>2</td> <td>Ó</td> <td></td> <td>1</td> <td></td> <td></td> <td></td>						2	2	Ó											1			
Mar 05 PURDUE *of 4 0 1 0 <			*of	Ž		2	1		Ō	Ó	1	2	Ō	2				Ó	2	Ő	Ō	.519
Mar 08 at Virginia Tech *of 2 0 1 0 0 0 0 0 0 0 1 0 0 0 1 0 <td></td> <td></td> <td></td> <td></td> <td>1</td> <td>1</td> <td>1</td> <td>1</td> <td></td> <td></td> <td></td> <td></td> <td></td> <td></td> <td>0</td> <td>0</td> <td>0</td> <td></td> <td>4</td> <td></td> <td></td> <td>.484</td>					1	1	1	1							0	0	0		4			.484
Mar 09 at Vrögnina Tech *of 4 0 <td></td> <td></td> <td></td> <td></td> <td>•</td> <td>1</td> <td></td> <td></td> <td></td> <td></td> <td>•</td> <td></td> <td>•</td> <td></td> <td></td> <td></td> <td></td> <td></td> <td>1</td> <td>•</td> <td></td> <td></td>					•	1					•		•						1	•		
$ \begin{array}{c ccccccccccccccccccccccccccccccccccc$.432
Mar 13 at Radford *of 4 1 1 0 0 1 1 0 0 1 1 0							1												2			
$ \begin{array}{cccccccccccccccccccccccccccccccccccc$				4	1		1			1	1	•						1			•	
Mar 17 at Florida State *of 3 0 1 0 0 0 1 0 0 0 1 0 0 0 1 0 0 0 1 1 0 0 0 1 1 0 0 0 1 1 0 0 0 1 1 0 0 0 1 1 0 0 0 1 1 0 0 0 0 1 1 0 <td></td> <td></td> <td></td> <td>3</td> <td>Ó</td> <td>Ó</td> <td>Ó</td> <td>Ō</td> <td>Ŏ</td> <td>Ó</td> <td>1</td> <td>Ŏ</td> <td>Ŏ</td> <td>Ĩ</td> <td>Ŏ</td> <td>Ŏ</td> <td></td> <td>2</td> <td>1</td> <td>Ŏ</td> <td>Ŏ</td> <td>.373</td>				3	Ó	Ó	Ó	Ō	Ŏ	Ó	1	Ŏ	Ŏ	Ĩ	Ŏ	Ŏ		2	1	Ŏ	Ŏ	.373
Mar 19 WESTERN MICHIGAN *of 4 2 4 2 0 0 0 2 0 1 1 0 0 1 0 0 1 0 0 1 1 0 0 1 1 0 0 0 0 0 1 1 0 0 0 0 1 1 0 0 0 0 0 1 1 0				4	1		1		•	1	0		•					1		•		
Mar 23 MIAMI *of 4 1 1 1 0 0 0 0 1 0 0 0 1 0 0 0 1 0 0 0 1 0 0 0 1 0 0 0 1 0 0 0 1 0 <t< td=""><td></td><td></td><td></td><td>•</td><td></td><td></td><td>0</td><td></td><td></td><td>•</td><td>1</td><td></td><td>•</td><td>0</td><td>0</td><td></td><td></td><td>1</td><td>4</td><td>•</td><td>•</td><td></td></t<>				•			0			•	1		•	0	0			1	4	•	•	
Mar 23 MIAMI *of 4 1 1 1 0 0 0 0 1 0 0 0 1 0 0 0 1 0 0 0 1 0 0 0 1 0 0 0 1 0 0 0 1 0 <t< td=""><td></td><td></td><td></td><td></td><td>2</td><td></td><td>2</td><td></td><td></td><td></td><td></td><td>2</td><td>•</td><td>1</td><td>1</td><td></td><td></td><td></td><td>1</td><td></td><td></td><td></td></t<>					2		2					2	•	1	1				1			
Mar 24 MIAMI *of 5 3 4 2 1 0 0 1 0 0 0 1 0 1 0 1 0 1 0 1 0 1 0 1 0 1 0 1 0 1 0 0 0 0 0 0 0 1 0 0 1 0 0 1 0 0 0 0 0 1 0 0 0 0 0 0 1 0 0 0 0 0 1 1 0 0 0 0 0 1 1 0 0 0 0 0 0 1 1 0 0 0 0 0 1 1 0 0 0 0 1 1 0 0 1 1 0 0 0 0 1 1 0 0 1 1 0 0 1 1 0 0 1 1 1 <t< td=""><td></td><td></td><td></td><td></td><td>1</td><td>1</td><td>2</td><td></td><td></td><td></td><td>•</td><td>•</td><td>•</td><td>1</td><td></td><td></td><td></td><td>1</td><td></td><td>•</td><td>•</td><td></td></t<>					1	1	2				•	•	•	1				1		•	•	
Mar 28 at NC State *of 3 0					3	4	2	•	•		•	•	1	Ó	•	•		Ó	1	•		
Mar 29 at NC State *of 3 1 1 0 1 0 0 2 0 1 0 0 0 0 0 0 0 0 0 0 1 4 0 0 415 Mar 30 at NC State *of 4 1 1 0 0 0 0 0 1 0 0 0 1 0 0 1 0 0 1 0 0 0 1 0 0 0 0 0 1 0 <td></td> <td></td> <td></td> <td></td> <td></td> <td></td> <td></td> <td>ò</td> <td></td> <td></td> <td>Ò</td> <td>ŏ</td> <td>Ò</td> <td></td> <td></td> <td></td> <td></td> <td></td> <td>5</td> <td></td> <td>•</td> <td></td>								ò			Ò	ŏ	Ò						5		•	
Apr 05 CLEMSON *of 4 0	Mar 29		*of	3	1	1							1	Ó				1		Ó		
Apr 06 CLEMSON *of 4 1 2 0 0 0 0 1 0					1	1		•			•	•	•	1	•	•		1		1	•	
Apr 07 CLEMSON *of 4 3 1 0 0 0 0 0 2 0 0 2 3 0 0 .388 Apr 10 BUTLER *of 3 0 0 0 0 0 0 0 1 0 0 1 1 0 0 .376 Apr 12 at North Carolina *of 3 0 0 0 0 0 0 0 0 0 0 0 1 0 0 .376 Apr 13 at North Carolina *of 5 1 1 0 0 0 0 0 0 0 0 0 0 0 1 0 0 .358 Apr 16 VALPARAISO *of 5 1 3 2 0 0 0 0 0 0 0 0 1 0 1 .355 Apr 16 VALPARAISO *of 4 1 2 1 1 0	Apr 05				0									1								
Apr 10 BUTLER *of 3 0 0 0 0 1 0 0 1 0 0 1 1 0 0 .376 Apr 12 at North Carolina *of 3 0 </td <td>Apr 00</td> <td></td> <td></td> <td></td> <td>2</td> <td></td> <td></td> <td>•</td> <td>•</td> <td>•</td> <td>•</td> <td>•</td> <td>•</td> <td>2</td> <td>•</td> <td></td> <td></td> <td></td> <td></td> <td>•</td> <td>•</td> <td></td>	Apr 00				2			•	•	•	•	•	•	2	•					•	•	
Apr 12 at North Carolina *of 3 0 1 1 0 1 3 3 3 0 0 0 0 0 1 1 0 1 0 0 0 0 0 1 1 0 1 3 3 3 0 0 0 1 0 0 0 1 1 1 1 1 </td <td></td> <td>1</td> <td></td> <td>•</td> <td></td> <td>1</td> <td></td> <td></td> <td>1</td> <td>1</td> <td></td> <td></td> <td>376</td>											1		•		1			1	1			376
Apr 14 at North Carolina * of 1 1 0 0 0 0 3 0 1 0 0 1 1 0 1 1 0 1 1 0 1 1 0 0 0 1 0 0 0 1 0 0 1 1 0 1 355 Apr 16 VALPARAISO *of 5 1 2 0 <td< td=""><td></td><td></td><td>*of</td><td>•</td><td></td><td></td><td>Ő</td><td>Ő</td><td></td><td></td><td>Ó</td><td>•</td><td>•</td><td></td><td>Ó</td><td>Ŏ</td><td></td><td>1</td><td>Ż</td><td></td><td></td><td></td></td<>			*of	•			Ő	Ő			Ó	•	•		Ó	Ŏ		1	Ż			
Apr 17 PURDUE FORT WAYN *of 5 1 2 1 0 0 0 0 1 0 0 2 2 0 0 .367 Apr 19 BOSTON COLLEGE *of 4 1 2 1 1 0 1 0 0 0 1 0 0 0 1 0 0 0 1 0 0 0 1 0 0 0 1 0 0 0 1 0 0 0 1 0 0 0 1 0 0 0 1 0 0 0 1 0 0 0 1 0 0 0 0 0 1 0				5	1	1			•		•	•	•	•	•			1	4	•	0	
Apr 17 PURDUE FORT WAYN *of 5 1 2 1 0 0 0 0 1 0 0 2 2 0 0 .367 Apr 19 BOSTON COLLEGE *of 4 1 2 1 1 0 1 0 0 0 1 0 0 0 1 0 0 0 1 0 0 0 1 0 0 0 1 0 0 0 1 0 0 0 1 0 0 0 1 0 0 0 1 0 0 0 1 0 0 0 1 0 0 0 0 0 1 0	Apr 14			1	1	0	0	0				0						1	1		1	.355
Apr 19 BOSTON COLLEGE *of 4 1 2 1 1 0 1 0 0 1 0 0 0 1 0 0 0 1 0 0 0 1 0 0 0 1 0 0 0 1 0 0 0 1 0 0 0 1 0 0 0 1 0 0 0 1 0 0 0 1 0 0 0 1 0 0 0 1 0 0 0 1 0 0 0 0 0 0 0 0 0 1 0 0 1 0	Apr 16			5	1		2		•	•	•	1	•	•	•	•				•	•	
Apr 20 BOSTON COLLEGE *of 4 2 3 1 0 0 0 1 0 0 0 1 0 0 0 1 0 0 0 1 0 0 0 1 0 0 0 1 0 0 0 1 0 0 0 1 0 0 0 1	Apr 17			5 4	1	2	1	1		1				1				2 1				.307
Apr 24 CENTRAL MICHIGAN *of 4 0 <td></td> <td></td> <td></td> <td>- T</td> <td>2</td> <td></td> <td>1</td> <td>0</td> <td></td> <td>0</td> <td></td> <td>1</td> <td>•</td> <td>1</td> <td></td> <td></td> <td></td> <td>0</td> <td></td> <td></td> <td></td> <td></td>				- T	2		1	0		0		1	•	1				0				
Apr 26 WAKE FOREST * of 4 0	Apr 24			4	Ō		Ó					Ó		Ó				ĭ				
Apr 27 WAKE FOREST * of 5 1 1 1 0 0 1 0 0 0 0 0 0 3 3 0 0 .355 Apr 28 WAKE FOREST * of 4 2 1 1 0 0 1 0<	Apr 26		*of	4	Õ	Õ	Ő	Ő	Ō	Ő	Ő	Ő	Ő	Õ	Ő	Ő	Õ	1		Ő	Ő	.360
Apr 30 at Michigan State *of 4 0 1 0 1 0 0 0 0 2 0 .349 May 03 PITTSBURGH *of 4 0 <td>Apr 27</td> <td></td> <td></td> <td>5</td> <td>1</td> <td>1</td> <td>1</td> <td></td> <td></td> <td>1</td> <td>Q</td> <td>•</td> <td>•</td> <td></td> <td></td> <td></td> <td></td> <td></td> <td></td> <td></td> <td></td> <td>.355</td>	Apr 27			5	1	1	1			1	Q	•	•									.355
May 03 PITTSBURGH *of 4 0 0 0 0 0 0 0 0 0 0 0 0 0 0 0 340 May 05 PITTSBURGH of 0 0 0 0 0 0 0 0 0 0 0 0 0 0 0 0 0 0	Apr 28					1	1	0			1		0									
May 05 PITTSBURGH of 0 0 0 0 0 0 0 0 0 0 0 0 0 0 0 0 0 0				- T		1		1			1	•	1							•		
Totals 41gs 153 37 52 28 6 0 8 16 9 3 15 6 0 0 38 95 1 1 .340	May 05			4							0		•									
	Totals			153				Ğ	ŏ		16		3		Ğ	ŏ	ŏ	<u> </u>	<u> </u>	Ĭ	Ĩ	.340

On base pct. .451 • Slugging pct. .536

#7 TITO FLORES



Graduate Student | OF

Career Highs Hits: 4 (5/12/23 vs. Northwestern) Runs: 4 (3/21/23 vs. Akron) RBI: 4 (4x, MR 4/19/24 vs. Boston College) • Notched Notre Dame's first grand slam of the season in the 13-10, season-finale win at Rice (2/18/24)

News & Notes

• Made his first appearance and start in an Irish uniform 2/16/24 at Rice.

Big Ten All-Tournament Team - OF (2023) and DH (2022)
Academic All-Big Ten (2023, 2021)

• Big Ten Sportsmanship Award recipient (2023)

 ABCA/Rawlings NCAA Division I All-Midwest Region Second Team - DH(2022)

- All-Big Ten Conference Second Team OF (2021)
- Graduate transfer from Michigan (2020-23)

Year	Team	GP	G	BA	OBPct	SigPct	R	AB	H	2B	3B '	TB	HR	RBI	BB	HBP	SF	SH	κ
2019-20	Michigan	3	3	1.000	1.000	1.000		2	2	0	0	2	0						
2020-21	Michigan	46	46	0.325	0.429	0.552	34	163	53	14	1	90	7	37	21	11	3		2
2021-22	Michigan	62	62	0.276	0.376	0.502	47	239	66	19	1	120	11	49	24	15	1		5
2022-23	Michigan	55	55	0.274	0.367	0.441	36	186	51	11	1	82	6	25	16	14	5		2
2023-24	Notre Dame	45	45	0.253	0.337	0.382	28	170	43	8	1	65	4	34	18	4	1	2	1
Totals		211	211	0.283	0.378	0.472	145	760	215	52	4	359	28	145	79	44	10	2	12

2024 GAME-BY-GAME

				#7	Tito	Flore	s - 4	5 gan	nes (/	All ga	imes))								
Date	Opponent	Pos	AB	R	H	RBI	2B	3B	HR	BB	SB	CS HE			GDP	ĸ	PO	A	E	Avg
Feb 16	at RICE	*of	5	0	2	0	0	0	0	0	0	0	0 0	0	0	0	3	0	0	.40Ŏ
Feb 17	at RICE	*of	4	0	0	Q	0	0	Q	0	0	0	0 1	0	Q	2	1	0	0	.222
Feb 18	at RICE	*of	4	2	1	4	0	0	1	Ž	0	0	0 0	0	1	Q	0	0	0	.231
Feb 23	at FIU	*of	4	2	1	1	0	0	Q	1	0	0	0 0	0	1	1	2 2	0	0	.235
Feb 24	at FIU-1	*of	5	1	3	2	0	0	1	0	0	0	0 0	0	0	1		0	0	.318
Feb 24	at FIU-2	*of	2	0	Q	1	0	0	0	3	0	0	0 0	0	0	0	1	0	0	.292
Feb 25	at FIU	*of	3	Q	1	2	0	0	Ő	Ő	0	0	1 0	0	0	0	4	0	Ó	.296
Mar 01	at <u>T</u> ennessee <u>T</u> ech	*of	4	1	0	0	0	0	0	2	0	0	0 0	0	0	0	1	0	0	.258
Mar 02	at <u>T</u> ennessee <u>T</u> ech	*of	6	Q	1	3	0	0	Q	0	0	1	0 0	0	0	1	3	0	Ő	.243
Mar 03	at Tennessee Tech	*of	6	1	2	3	0	0	1	0	0	0	0 0	0	0	0	1	0	0	.256
Mar 05		*of	4	1	1	1	Ő	0	0	0	0	0	0 0	0	0	0	Q	0	Õ	.255
Mar 08	at Virginia <u>T</u> ech	*of	3	0	0	0	0	0	0	0	0	0	0 0	0	0	2	1	0	0	.240
Mar 09	at Virginia Tech	*of	4	0	1	0	0	0	0	1	0	0	0 0	0	0	0	1	0	0	.241
Mar 10	at Virginia Tech	*of	5	0	1	2	1	0	0	0	0	0	0 0	0	0	0	1	0	0	.237
Mar 12	at Radford	*of	5	2 2	3	1	0	0	0	0	1	0	0 0	0	0	0	2 2	0	0	.266
Mar 13	at Radford	*of	5	2	1	1	1	0	0	0	0	0	0 0	0	1	0	2	0	0	.261
Mar 16	at Florida State	*dh	3	0	0	0	0	0	0	0	0	0	0 0	0	0	2	Ō	0	0	.250
Mar 17	at Florida State	*of	3	0	0	0	0	0	0	0	0	0	0 0	0	0	0	4 2	0	0	.240
Mar 19	WESTERN MICHIGAN	*of	5	2	2	1	0	0	0		0	0	0 0	0	1	0	2	0	0	.250
Mar 22	MIAMI	*of	3	2	0	0	0	0	0		0	0	0 0	0	0	0	Ō	0	0	.241
Mar 23	MIAMI	*of	3		1	0	0	0	0		0	0	0 0	0	0	1	0	1	0	.244
Mar 24	MIAMI	*of	4		2 0	0	1	0	0		0	0	$ \begin{array}{ccc} 0 & 0 \\ 0 & 0 \end{array} $	0	0	0	4	0	0	.256 .247
Mar 28	at NC State at NC State	*of *of	4	0	2	0	0 1	0	0	0	0	0	0 0 0	0	0	0	2 1	0	0	.247
Mar 29 Mar 30	at NC State	*dh	4	2	0	0	0	0	0	0	0	0		0	Ő	0	Ó	0	Ő	.236
Apr 05	CLEMSON	*of	4	0	1	Ő	Ő	0	0	0	Ő	Ő	0 0	Ő	Ő	0	2	Ő	Ő	.240
Apr 05 Apr 06	CLEMSON	*of	4	Ő	1	Ő	Ő	1	Ő	Ő	ŏ	Ő	0 0	Ő	Ő	Ő	4	Ő	Ő	.240
Apr 07	CLEMSON	*dh	5	Ő	3	3	1	Ó	Ő	Ő	ŏ	ŏ	0 0	Ő	Ő	1	Ō	ŏ	Ő	.240
Apr 10	BUTLER	*dh	1	1	0	0	ó	ŏ	Ő	1	ŏ	ŏ	0 0	ŏ	ŏ	1	Ő	ŏ	ŏ	.203
Apr 12	at North Carolina	*of	3	Ó	1	ŏ	ŏ	ŏ	Ő	Ó	ŏ	ŏ	ŏŏ	ŏ	ŏ	Ó	ŏ	ŏ	ŏ	.256
Apr 13	at North Carolina	*of	3	ŏ	1	ŏ	ŏ	ŏ	ŏ	ŏ	ŏ	ŏ	0 1	ŏ	ŏ	ŏ	0	ŏ	ŏ	.258
Apr 14	at North Carolina	*of	4	ŏ	1	ŏ	ŏ	ŏ	Ő	ŏ	Ő	ŏ	ŏ Ŏ	ŏ	ŏ	ŏ	Ō	ŏ	ŏ	.258
Apr 16	VALPARAISO	*dh	3	1	Ó	ŏ	ŏ	ŏ	ŏ	1	ŏ	ŏ	ŏ ŏ	ŏ	ŏ	ŏ	ŏ	ŏ	ŏ	.252
Apr 17	PURDUE FORT WAYN	dh	2	1	1	1	ŏ	ŏ	ŏ	Ó	ŏ	ŏ	ŏŏ	ŏ	ŏ	1	ŏ	ŏ	ŏ	.256
Apr 19	BOSTON COLLEGE	*of	4	1	2	4	ŏ	ŏ	ĭ	ŏ	ŏ	ŏ	ŏŏ	ŏ	ŏ	ò	ĭ	ŏ	ŏ	.263
Apr 20	BOSTON COLLEGE	*of	4	1	2	1	ŏ	ŏ	Ó	ŏ	ŏ	ŏ	ŏ ŏ	ŏ	ŏ	ŏ	1	ŏ	ŏ	.270
Apr 21	BOSTON COLLEGE	*of	4	1	2	1	ž	ŏ	ŏ	ŏ	ŏ	ŏ	ŏŏ	ŏ	ŏ	ĭ	ò	ŏ	ŏ	.276
Apr 24	CENTRAL MICHIGAN	*dh	3	Ó	Ō	Ó	Ō	ŏ	ŏ	ŏ	ŏ	ŏ	ŏŏ	ŏ	ŏ	Ó	ŏ	ŏ	ŏ	.270
Apr 26	WAKE FOREST	*of	3	ŏ	ŏ	ŏ	ŏ	ŏ	ŏ	ŏ	ŏ	ŏ	ŏŏ	ŏ	ŏ	Ĭ	ž	ŏ	ŏ	.265
Apr 27	WAKE FOREST	*of	4	ŏ	Ĭ	ŏ	ŏ	ŏ	ŏ	ŏ	ŏ	ŏ	1 Ŭ	ŏ	ŏ	1	2	ŏ	ŏ	.265
Apr 28	WAKE FOREST	*of	3	ŏ	ò	Ĭ	ŏ	ŏ	ŏ	Ĭ	ŏ	ŏ	ο ŏ	ŏ	ŏ	1	1	ŏ	ŏ	.259
Apr 30	at Michigan State	*of	ž	Ŏ	Ŏ	1	Ŏ	Ŏ	Ŏ	Ó	Ŏ	ŏ	1 Ŏ	1	Ŏ	Ó	1	Ŏ	Ŏ	.256
May 03	PITTSBURGH	*of	3	Ŏ	1	Ò	Ŏ	Ŏ	Ŏ	Ŏ	Ŏ	Ŏ	Ó Ŏ	Ò	Ŏ	Ŏ	4	Ŏ	Ŏ	.258
May 04	PITTSBURGH	*of	4	1	1	Ő	1	Ő	Õ	Õ	Ŏ	Ő	1 0	Ő	Ő	Ő	1	Ŏ	Õ	.257
May 05	PITTSBURGH	*of	3	1	Ó	Õ	Ó	Õ	Õ	1	Õ	Õ	0 0	Õ	Ō	Õ	2	Ō	Õ	.253
Totals		44gs	170	28	43	34	8	1	4	18	1	1	4 2	1	4	18	61	1	Ő	. <u>253</u> .253
		Ū																		
On base	pct337 • Slugging pct	382																		

🗾 NDBASEBALL

24

Hits: 2 (23, MR /21/24 vs. Boston

Runs: 2 (3/24/24 vs. Miami)

Freshman | C

Career Highs

College)

#8 CARSON TINNEY



News & Notes

• • • •	First team all-conference, and all-state honorable mention in high school
•	As a junior, posted a .440 avg and 1.343 OPS. As a senior, marked a .400 avg and 1.591 OPS
•	Four Year All Catholic Selection, 2019 First Team selection
•	Played summer ball for Slammers Colorado

CAREER SUMMARY

Year	avg	gp-gs	ab	r	h	2b	3b	hr	rbi	tb	slg%	bb	hbp	so	gdp	ob%	sf	sh	sb-att	ро	а	е	fld%
2024	.268	28-15	56	12	15	4	0	3	9	28	.500	8	4	15	1	.397	0	1	1-3	104	7	0	1.000
TOTAL	.268	28-15	56	12	15	4	0	3	9	28	.500	8	4	15	1	.397	0	1	1-3	104	7	0	1.000

2024 GAME-BY-GAME

			1	#8 C	arso	n Tin	ney -	28 g	ames	i (All	game	es)									
Date	Opponent	Pos	AB	R	H	RBI	2B	3B	HR	BB	SB	cs	HBP	SAC		GDP	K	PO	A	E	Avg
Feb 17	at RICE	*c	3	Q	Q	Q	0	Q	Q	1	0	0	Q	0	0	0	2	5	0	0	.000
Feb 18	at RICE	C	1	1	1	1	0	0	1	0	0	0	0	0	0	0	Q	1	Q	0	.250
Feb 23	at FIU	*C	4	1	1	0	0	0	0	0	0	0	0	0	0	0	1	10	1	0	.250
Feb 24	at FIU-1	Ċ	1	0	Q	0	Q	0	0	Q	0	0	0	0	0	0	0	0	Q	0	.222
Feb 24	at FIU-2	*c	3	2	1	0	1	0	0	1	0	0	0	0	0	0	0	5	1	0	.250
Feb 25	at FIU	C	0	0	0	0	0	0	0	0	0	0	1	0	0	0	0	5	0	0	.250
Mar 01	at Tennessee Tech	*c	2	0	0	0	0	0	0	3	0	1	0	0	0	0	0	10	0	0	.214
Mar 02	at Tennessee Tech	*с	5	1	1	0	0	0	0	0	0	0	0	0	0	0	2	10	0	0	.211
Mar 03	at Tennessee Tech	C	1	0	0	0	0	0	0	0	0	0	0	0	0	0	0	3	0	0	.200
Mar 05	PURDUE	*c	4	0	1	1	0	0	0	0	0	0	0	0	0	0	3	7	0	0	.208
Mar 09	at Virginia Tech	ph	1	0	0	0	0	0	0	0	0	0	0	0	0	0	0	0	0	0	.200
Mar 10	at Virginia Tech	ph	1	0	0	0	0	0	0	0	0	0	0	0	0	0	1	0	0	0	.192
Mar 15	at Florida State	ph	0	0	0	0	0	0	0	0	0	0	1	0	0	0	0	0	0	0	.192
Mar 16	at Florida State	*C	3	1	1	0	1	0	0	0	0	0	0	0	0	0	0	8	1	0	.207
Mar 17	at Florida State	ph/c	1	0	1	0	0	0	0	0	0	0	0	0	0	0	0	2	0	0	.233
Mar 22	MIAMI	Ċ	0	0	0	0	0	0	0	1	0	1	0	0	0	0	0	3	0	0	.233
Mar 23	MIAMI	*c	3	1	2	1	0	0	0	0	0	0	0	0	0	1	0	3	1	0	.273
Mar 24	MIAMI	*c	2	2	1	0	1	0	0	1	0	0	0	0	0	0	1	6	1	0	.286
Mar 28	at NC State	*c	2	0	0	0	0	0	0	0	0	0	0	0	0	0	2	3	0	0	.270
Mar 29	at NC State	*c	3	1	2	1	1	0	0	1	1	0	0	1	0	0	1	6	0	0	.300
Apr 05	CLEMSON	ph/c	0	0	0	0	0	0	0	0	0	0	1	0	0	0	0	0	0	0	.300
Apr 06	CLEMSON	*ḋh	4	0	0	0	0	0	0	0	0	0	0	0	0	0	0	0	0	0	.273
Apr 07	CLEMSON	ph	1	0	0	0	0	0	0	0	0	0	0	0	0	0	0	0	0	0	.267
Apr 13	at North Carolina	*с	4	0	0	0	0	0	0	0	0	0	0	0	0	0	2	9	0	0	.245
Apr 16	VALPARAISO	*c	2	0	0	0	0	0	0	0	0	0	1	0	0	0	0	4	1	0	.235
Apr 17	PURDUE FORT WAYN	ph	1	0	0	0	0	0	0	0	0	0	0	0	0	0	0	0	0	0	.231
Apr 19	BOSTON COLLEGE	ph	1	1	1	1	0	0	1	0	0	0	0	0	0	0	0	0	0	0	.245
Apr 21	BOSTON COLLEGE	*Ċ	3	1	2	4	0	0	1	0	0	0	0	0	0	0	0	4	1	0	.268
Totals		15gs	56	12	15	9	4	0	3	8	1	2	4	1	0	1	15	104	7	0	.268

On base pct. .397 • Slugging pct. .500

#9 TROY READER

Freshman C	 News & Notes Collegiate Baseball Newspaper 2023 second team All-American First team All-Region as a senior according to 813 Preps 5 year varsity baseball letterman; Nine career home runs in high school .359 batting average as a senior; five home runs, seven doubles, 24 RBI, 33 hits Played summer ball with Top Tier Roos American
	CAREER SUMMARY

Has not yet played





#10 RORY FOX



Sophomore | INF/RHP

News & Notes

Threw a career-high four strikeouts against UNCG (2/25/23)

Career Highs IP: 5.0 (3/30/24 at NC State) Strikeouts: 6 (4/7/24 vs Clemson)

CAREER SUMMARY

Year	avg	gp-gs	ab	r	h	2b	3b	hr	rbi	tb	slg%	bb	hbp	so	gdp	ob%	sf	sh	sb-att		ро	а	е	fld%
2023	.000	1-0	1	0	0	0	0	0	0		.000	1	0	0	0	.500	0	0	0-0		0	0	0	.000
2024	.000	0-0	0	0	0	0	0	0	0	0	.000	0	0	0	0	.000	0	0	0-0		1	4	1	.833
TOTAL	.000	1-0	1	0	0	0	0	0	0	0	.000	1	0	0	0	.500	0	0	0-0		1	4	1	.833
Year	era	w-l	app	gs	cg	sho	sv	ip	h	r	er	bb	S 0	2b	3b	hr		bf	bavg	wp	hbp	bk	sfa	sha
2023	12.60	0-1	3	0	0	0/0	0	5.0	10	9	7	1	6	4	0	3	2	26	.400	2	0	0	0	0
2023 2024	12.60 5.74	0-1 2-1	3 13	0 7	0 0	0/0 0/1	0 0	5.0 42.1	10 49	9 35	7 27	1 13	6 31	4 11	0	3 8	2 19		.400 .290	2 0	0 5	0 0	0 4	0 0

2024 GAME-BY-GAME

				;	#10	Rory	/ Fox	- 5 gar	nes (A	All ga	mes)										
Date Feb 17 Mar 19 Apr 07 Apr 14 <u>Apr 21</u>	Opponent at RICE WESTERN MICHIGAN CLEMSON at North Carolina BOSTON COLLEGE	Pos p p *p *p	AE ((((() () () () () () () () (j	0 0 0 0 0	2B 3B 0 0 0 0 0 0 0 0 0 0	HR 0 0 0 0	BB 0 0 0 0	SB 0 0 0 0	0 0 0 0	HBP 0 0 0 0	SAC 0 0 0 0	SF 0 0 0 0	GDP 0 0 0 0 0	K 0 0 0 0	PO 0 1 0 0	A 1 0 1 1	E 0 0 0	Avg .000 .000 .000 .000 .000
Totals	nat 000 · Olympian act	3gs	() () (J	0	0 0	0	0	0	0	0	0	0	0	0	1	4	1	.000
Un base	pct000 • Slugging pct	000		#10	Ror	y Fo	x - 13	3 appea	rance	es (Al	l gam	nes)									
Date Feb 17	Opponent at RICE	GS	IP 0.2	н 0	R 0	er 0	BB 2 0	so 0	2B 0	3В 0	HR 0	WP	0	HBP 0	IBB 0	Score 9-5	0	/-L -0	Sv 0	ERA 0.00	NP 16
Feb 23 Mar 02	at FIU at Tennessee Tech		2.0 2.2	0 1	0 2	0 2	3	2 4	0 0	0 0	0 1	0 0	0 0	1 0	0	13-4 15-11	•	-0 -0	0 0	0.00 3.38	14 56
Mar 09 Mar 15	at Virginia Tech at Florida State		3.1 3.0	2 4	1	1	0	3 2	1 2	0 0	0 0	0	0	0	0	5-10 4-8		-0 -0	0	3.12 3.09	50 52
Mar 19	WESTERN MICHIGAN		2.1	5 5	4	4	1	23	Ō	ŏ	2	Õ	ŏ	Ő	Ő	16-11	1	-Õ	Õ	5.14	42
Mar 24 Mar 30	MIAMI at NC State	*	4.0 5.0	5 6	3 3	3 3	2	3	1 0	0	0	0	0	0	0	10-12 6-7		-0 -0	0 0	5.50 5.48	55 70
Apr 07	CLEMSON	*	4.1	8	9	3	Ó	6	3	Ő	1	0	0	0	0	12-13		-0 -0	0	5.60	74
Apr 14	at North Carolina	*	3.2	8	7	5	2 0	1	Ž	0	1	0	Ŏ	Ŏ	Õ	3-10		-1	Ŏ	6.39	60
Apr 21	BOSTON COLLEGE	*	1.2	ò	0	Ő	0	2	0	0	0	Ó	0	1	0	13-0		-1	0	6.06	27
Apr 28 <u>May 05</u>	WAKE FOREST PITTSBURGH	*	4.2 5.0	5	3	3	2	2	1	0	2	0	0	03	0	8-7 8-6		-1 -1	0 0	6.03 5.74	78 81
Totals		7	42.1	49	35	27	13	31	11	Ŏ	8	Ő	Ŏ	5	1	122-104			Ŏ	5.74	-

#11 JACK PENNEY

Junior INF Career Highs Hits: 4 (4/23/23 vs. UVA) Runs: 4 (2x, MR 4/7/24 vs. No. 2 Clemson) HR: 2 (3/3/24 at Tennessee Tech) RBI: 5 (3/11/23 at Georgia Tech)	 News & Notes Leads the ACC in walks per game (2.33) and single-game walks with four on 2/18/24 at Rice, including an IBB). Ranked the No. 32 SS in the country by D1Baseball, and the No. 71 junior in the nation by Perfect Game. Led the Irish with ten home runs in 2023 Hit two grand slams in 2023, in the win over FSU (4/31/23) and in the win over Georgia Tech (3/11/23) Hit his first-career home run and tied a career high with 2 RBI against Valpo (4/19/22) Made his collegiate debut against Manhattan (2/18/22)
	CAREER SUMMARY

Year	avg	gp-gs	ab	r	h	2b	3b	hr	rbi	tb	slg%	bb	hbp	SO	gdp	ob%	sf	sh	sb-att	ро	а	е	fld%
2022	.288	39-18	73	16	21	6	2	4	19	43	.589	12	4	23	1	.407	2	3	4-4	26	49	3	.962
2022 2023 2024	.241	46-46	170	38	41	4	1	10	27	77	.453	26	2	43	3	.347	1	3	8-8	41	97	5	.965
2024	.246	46-46	175	53	43	10	3	6	28	77	.440	36	5	32	7	.387	1	0	6-10	51	123	4	.978
TOTAL	.251	131-110	418	107	105	20	6	20	74	197	.471	74	11	98	11	.375	4	6	18-22	118	269	12	.970

2024 GAME-BY-GAME

				#11 、	Jack	Penr	ney -	46 ga	ames	(All g	game	s)						
Date Feb 16 Feb 17 Feb 18 Feb 23 Feb 24 Feb 25 Mar 01 Mar 02 Mar 03 Mar 05 Mar 10 Mar 12 Mar 13 Mar 15 Mar 16 Mar 28 Mar 29 Mar 30 Apr 05 Apr 06 Apr 07 Apr 12 Apr 14 Apr 16 Apr 21 Apr 24 Apr	Opponent at RICE at RICE at RICE at RICE at FIU at FIU-1 at FIU-2 at FIU at Tennessee Tech at Tennessee Tech at Tennessee Tech PURDUE at Virginia Tech at Virginia Tech at Virginia Tech at Virginia Tech at Radford at Radford at Florida State at NC State CLEMSON CLEMSON CLEMSON BUTLER at North Carolina at North Carolina VALPARAISO PURDUE FORT WAYN BOSTON COLLEGE BOSTON COLLEGE BOSTON COLLEGE BOSTON COLLEGE BOSTON COLLEGE BOSTON COLLEGE	Pos *SS *SS *SS *SS	AB 333244334665235555554343435555535555555555	R112211023311121110020100101042001122130	Jack H011010101013220002300011000220001111220011112201111220111112201111122011111220111112201111122011111220111112201111122011111220111111	RBI 0 1 0 0 0 0 0 0 0 0 0 0 0 0 0 0 0 0 0	2B 0 0 0 0 0 0 0 0 0 0 0 0 0 0 0 0 0 0 0	3B 000000000000000000000000000000000000	HR00000011200000000000000000000000000000	(All 9 BB 2 1 4 0 0 1 1 0 0 0 0 1 1 0 0 0 0 1 1 0 0 0 0	SB 00020011000000000000000000000000000000	CS HBP SAC 0 0 0 1 1 0 0 0 0 1 1 0 0 0 0 0 1 0 0 0 0 <td>SF GDP 0 0</td> <td>K000011111000201112222133101010221000101110000011012</td> <td>PO210131013232100102001012310031112202201</td> <td>A221213143263131253113252221441242332224254</td> <td>E0000010100000010000000000000000000000</td> <td>Avg .000 .167 .125 .167 .125 .158 .130 .138 .200 .225 .214 .200 .225 .233 .215 .217 .209 .229 .221 .209 .202 .212 .209 .202 .212 .209 .202 .212 .209 .202 .212 .209 .202 .212 .209 .202 .212 .209 .225 .214 .209 .225 .214 .209 .225 .214 .209 .225 .214 .209 .225 .214 .209 .225 .214 .209 .225 .214 .209 .225 .214 .209 .225 .214 .209 .225 .214 .209 .225 .214 .209 .225 .212 .200 .225 .212 .209 .225 .212 .209 .225 .212 .209 .225 .212 .209 .225 .212 .209 .220 .212 .200 .225 .229 .220 .212 .229 .220 .220 .220 .220 .220 .220 .22</td>	SF GDP 0 0	K000011111000201112222133101010221000101110000011012	PO210131013232100102001012310031112202201	A221213143263131253113252221441242332224254	E0000010100000010000000000000000000000	Avg .000 .167 .125 .167 .125 .158 .130 .138 .200 .225 .214 .200 .225 .233 .215 .217 .209 .229 .221 .209 .202 .212 .209 .202 .212 .209 .202 .212 .209 .202 .212 .209 .202 .212 .209 .202 .212 .209 .225 .214 .209 .225 .214 .209 .225 .214 .209 .225 .214 .209 .225 .214 .209 .225 .214 .209 .225 .214 .209 .225 .214 .209 .225 .214 .209 .225 .214 .209 .225 .214 .209 .225 .212 .200 .225 .212 .209 .225 .212 .209 .225 .212 .209 .225 .212 .209 .225 .212 .209 .220 .212 .200 .225 .229 .220 .212 .229 .220 .220 .220 .220 .220 .220 .22
Apr 20 Apr 21 Apr 24 Apr 26 Apr 27 Apr 28 Apr 30 May 03 May 04 May 05	BOSTON COLLEGE	*SS *SS *SS *SS *SS *SS *SS *SS *SS *SS	5 3 3 3 3 3 3 2 3 4 4	1 3 0 2 2 1 0 2 1	2 0 1 1 2 0 0 1 0	1 3 0 1 0 0 1 0	1 0 1 1 0 0 0 0 0		0 1 0 0 0 0 0 0 0 0 0	1 1 1 2 1 3 1 1 0		$\begin{array}{cccccccccccccccccccccccccccccccccccc$	0 0	1 0 1 2 0 0 1 0 0 0	2 0 1 2 3 0 0 0	4 2 5 4 1 2 5 5 3 3		.245 .253
Totals On base	pct387 • Slugging pct	46gs 440	175	53	43	28	10	3	6	36	6	4 5 0	1 7	32	51	123	4	.246

🔰 NDBASEBALL

***** 28

Hits: 3 (4x, MR / 19/24 vs. Boston

Runs: 3 (2x, MR /19/24 vs. Boston

RBI: 4 (3/1/24 at Tennessee Tech)

Senior | INF

Career Highs

College)

College)

#12 CONNOR HINCKS



News & Notes

• Hit his first-career home run in the 13-10 series finale win at Rice (2/18/24)

- Made his first start against Butler (3/28/23)
- Transfer from Virginia (2021)

CAREER SUMMARY

Year	avg	gp-gs	ab	r	h	2b	3b	hr	rbi	tb	slg%	bb	hbp	so	gdp	ob%	sf	sh	sb-att	ро	а	е	fld%
2022	.000	3-0	2	0	0	0	0	0	0	0	.000	0	0	1	0	.000	0	0	0-0	2	0	0	1.000
2023	.167	7-1	6	1	1	0	0	0	1	1	.167	2	0	2	0	.375	0	0	0-0	12	0	0	1.000
2024	.280	46-45	182	31	51	10	5	7	44	92	.505	16	0	52	0	.333	3	3	1-3	344	34	3	.992
TOTAL	.274	56-46	190	32	52	10	5	7	45	93	.489	18	0	55	0	.332	3	3	1-3	358	34	3	.992

2024 GAME-BY-GAME

			#	12 (Conn	or Hi	ncks ·	- 46 g	game	s (All	gam	es)									
Date	Opponent	Pos	AB	R	Н	RBI	2B	3B	HR	BB	SB			AC	SF GDP		PO	A	E	Avg	
Feb 16	at RICE	*2b	3	0	Q	Q	Q	Q	Q	Q	Q	Q	0	Q	0 0		2	2	0	.00Ŏ	
Feb 17	at RICE	1b *1b/0b	0	0 2	0	0	0	0	0	0	0	0	0	0	0 0		2	0	0	.000	
Feb 18	at RICE	*1b/2b	5		2	2	0	0		1	0	0	0	0	0 0			0	0	.250	
Feb 23 Feb 24	at FIU at FIU-1	*1b *2b/1b	3 5	2	2	3 0	0	0	0	2 0	0	0	0	0			5 2	0	0	.273 .312	
Feb 24 Feb 24	at FIU-2	*2b/1b	3	0	4	2	1	0	0	1	0	0	0	1			4	5	0	.312	
Feb 24 Feb 25		*1b/2b	3	Ő	Ó	0	0	0	0	1	Ő	0	0	0	0 0		1	0	0	.273	
Mar 01	at FIU at Tennessee Tech	*1b	6	2	3	4	0	0	1	Ó	Ő	Ő	Ő	0	0 0			Ő	0	.321	
Mar 02	at Tennessee Tech	*1b	5	Ő	1	0	ŏ	Ő	Ó	ŏ	ŏ	ŏ	ŏ	ŏ	0 0		9 7	1	ŏ	.303	
Mar 02	at Tennessee Tech	*1b	4	2	1	Ő	ŏ	Ő	Ő	1	ŏ	ŏ	ŏ	Ő	0 0		5	2	ŏ	.297	
Mar 05	PURDUE	*1b	4	3	3	1	1	1	ŏ	Ó	ŏ	ŏ	ŏ	Ő	0 0		11	2 2	ŏ	.341	
Mar 08	at Virginia Tech	*1b	2	ŏ	ň	1	Ó	Ó	ŏ	Ŏ	ŏ	ŏ	ŏ	ŏ	1 0		7	Ó	ŏ	.326	
Mar 09	at Virginia Tech	*1b	5	1	0	Ó	ĭ	ŏ	ŏ	ŏ	ŏ	ŏ	ŏ	ŏ	όŏ		8	ŏ	ŏ	.333	
Mar 10	at Virginia Tech	*1b	Š	1	3	Ž	1	ŏ	ŏ	ŏ	ŏ	ŏ	ŏ	ŏ	ŏŏ		7	Ž	ŏ	.358	
Mar 12	at Radford	*1b	ŭ 4	ż	ž	1	1	ĭ	ŏ	ŏ	ŏ	ŏ	ŏ	ŏ	ŏ ŏ		10	Ō	ŏ	.368	
Mar 13	at Radford	*2b/1b	3	1	1	1	Ó	Ó	ŏ	Ž	ŏ	ŏ	ŏ	ŏ	Õ Õ			Ž	Ĭ	.367	
Mar 15	at Florida State	*1b	Ă	Ż	Ż	Ż	Ŏ	Ĭ	1	1	Ŏ	Ŏ	Ŏ	Ŏ	ŎŎ		3	ō	Ó	.375	
Mar 16	at Florida State	*1b	4	0	0	0	Ó	0	0	0	Ó	Ó	Ó	Ó	0 0) 4	8	1	Ó	.353	
Mar 17	at Florida State	*1b	4	Ó	Ó	Ó	Ó	Ó	Ó	Ó	Ó	Ó	Ó	Ó	0 0		4	1	Ó	.333	
Mar 19	WESTERN MICHIGAN	*1b	5	0	0	1	0	0	0	0	0	0	0	0	1 0		10	0	0	.312	
Mar 22	MIAMI	*1b	4	0	1	1	0	0	0	0	0	0	0	0	0 0		8	1	0	.309	
Mar 23	MIAMI	*1b	3	0	1	0	0	0	0	0	1	0	0	1	0 0	•	12	0	0	.310	
Mar 24	MIAMI	*1b	5	0	2	1	0	0	0	0	0	0	0	0	0 0		11	1	1	.315	
Mar 28	at NC State	*1b	3	0	Q	0	Q	0	0	0	0	0	0	0	0 0	2	5	1	0	.304	
Mar 29	at NC State	*1b	5	0	1	Q	1	0	0	0	0	0	0	Q	0 0		6	0	0	.299	
Mar 30	at NC State	*1b	4	0	1	1	0	0	0	0	0	0	0	1	0 0		10	3	0	.297	
Apr 05	CLEMSON	*1b	4	0	Q	Q	Q	Q	Q	Q	0	Q	0	0	0 0		11	1	Q	.286	
Apr 06	CLEMSON	*1b *1b/0b	4	0	0	0	0	0	0	0	0	0	0	0	0 0		10	0	0	.275	
Apr 07	CLEMSON	*1b/2b *1b/2b	5	0		3	0	0	0	0	0	0	0	0	1 0		12	0	0	.272	
Apr 10 Apr 12	BUTLER at North Carolina	*1b	4	0	2	2 0	0	0	0	1	0	0	0	0			6 3	3 0	0	.200	
Apr 12 Apr 13	at North Carolina	*1b	2 4	Ő	2	1	Ó	0	0	Ó	Ő	Ő	Ő	0	0 0		3	Ő	0	.203	
Apr 13	at North Carolina	*1b	5	Ő	0	Ó	Ő	0	Ő	Ő	Ő	Ő	ŏ	0	0 0		12	1	Ő	.279	
Apr 16	VALPARAISO	*1b	4	2	3	3	ŏ	1	1	ŏ	ŏ	ŏ	ŏ	Ő	0 0		8	Ó	ŏ	.293	
Apr 17	PURDUE FORT WAYN	*1b	5	1	2	1	1	Ó	ó	ŏ	ŏ	ŏ	ŏ	ŏ	0 0		4	1	ŏ	.297	
Apr 19	BOSTON COLLEGE	*1b	4	3	3	2	Ó	ĭ	ŏ	ĭ	ŏ	ŏ	ŏ	ŏ	ŏŏ		9	Ó	ŏ	.310	
Apr 20	BOSTON COLLEGE	*1b	5	ŏ	ŏ	ō	ŏ	ò	ŏ	ò	ŏ	ŏ	ŏ	ŏ	ŏŏ		8	ĭ	ŏ	.299	
Apr 21	BOSTON COLLEGE	*1Ď	3	Ĭ	ŏ	ŏ	ŏ	ŏ	ŏ	Ĭ	ŏ	ŏ	ŏ	ŏ	Õ Õ		ž	1	Ĭ	.293	
Apr 24	CENTRAL MICHIGAN	*1Ď	3	Ó	Ŏ	Ŏ	Ŏ	Ŏ	Ŏ	1	Ŏ	Ŏ	Ŏ	Ŏ	ŎŎ		ġ	Ó	Ò	.288	
Apr 26	WAKE FOREST	*1b	4	1	1	1	Õ	Ő	1	Ó	Õ	Õ	Õ	Õ	ÕÕ		12	Ō	Õ	.287	
Apr 27	WAKE FOREST	*1b	5	2	2	2	1	Ó	1	Ó	Ó	Ó	Ó	Ó	0 0		7	1	Ó	.290	
Apr 28	WAKE FOREST	*1b	4	0	0	1	0	0	0	0	0	0	0	0	0 0		11	1	0	.283	
Apr 30	at Michigan State	*1b	3	Ó	0	1	Ó	Ó	Ó	2	Ó	Ó	0	Ó	0 0) 1	12	0	Ó	.278	
May 03	PITTSBURGH	*1b	4	0	1	0	0	0	0	0	0	0	0	0	0 0		9	0	0	.277	
May 04	PITTSBURGH	*1b	5	0	1	2	1	0	0	0	0	0	0	0	0 0		11	0	0	.275	
<u>May 05</u>	PITTSBURGH	<u>,*</u> 1b	4	_1	_2	2	0	0	0	0	0	1	0	0	0 0			0	0	.280	
Totals		45gs	182	31	51	44	10	5	1	16	1	2	0	3	3 0) 52	344	34	3	.280	

On base pct. .333 • Slugging pct. .505

🔰 NDBASEBALL

Junior | C

#13 JOEY SPENCE



Career Highs Hits: 2 (2x, MR 3/22/24 vs. Miami)

News & Notes

Made his collegiate debut against Manhattan (2/18/22)

• Recorded his first career home run in the win over Northwestern (4/4/23)

• Drafted by the Arizona Diamondbacks in the 18th round of the 2021 MLB Draft

CAREER SUMMARY


Year	avg	gp-gs	ab	r	h	2b	3b	hr	rbi	tb	slg%	bb	hbp	so	gdp	ob%	sf	sh	sb-att	ро	а	e	fld%
2022	.231	14-1	13	1	3	3	0	0	3	6	.462	2	0	5	0	.313	1	0	0-0	7	1	0	1.000
2023	.333	8-1	9	1	3	0	0	1	2	6	.667	1	1	4	0	.455	0	0	0-0	1	0	0	1.000
2024	.267	33-24	75	15	20	4	1	5	9	41	.547	11	1	27	0	.368	0	2	0-0	157	11	2	.988
TOTAL	.268	55-26	97	17	26	7	1	6	14	53	.546	14	2	36	0	.368	1	2	0-0	165	12	2	.989

2024 GAME-BY-GAME

				#13	Joey	Sper	nce -	33 ga	ames	(All ç	game	es)									
Date	Opponent	Pos	AB	R	H	RBI	2B	3B	HR	BB	SB	CS	HBP	SAC	SF	GDP	Ķ	PO	Α	E	Avg
Feb 18	at RICE	ph/c	2	0	1	1	1	Q	Q	Q	Q	0	Q	0	Q	0	1	1	0	0	.500
Feb 24	at FIU-1	ph/c	2	0	0	0	Q	0	0	0	0	0	0	0	0	0	1	2 8	0	0	.250
Feb 25	at FIU	*C	3	0	1	0	1	0	0	0	0	0	0	0	0	0	1	8	0	0	.286
Mar 01	at <u>T</u> ennessee <u>T</u> ech	C	0	Q	Q	0	0	0	0	0	0	0	0	0	0	0	0	3 5	Q	0	.286
Mar 03	at Tennessee Tech	*C	2	1	1	0	0	0	0	2	0	0	0	0	0	0	0	5	1	0	.333
Mar 08	at Virginia <u>T</u> ech	*C	3	1	1	0	0	0	0	0	0	0	0	0	0	0	1	8 6	0	Q	.333
Mar 09	at Virğinia Tech	*c	2	0	0	0	0	0	0	0		0	0	0	0	0	2	6	0	1	.286
Mar 10	at Virginia Tech	С	1	1	1	1	Q	0	1	0	0	0	0	0	0	0	0	1	1	0	.333
Mar 13	at Radford	C	1	0	1	0	1	0	0	0	0	0	0	0	0	0	0	4	0	0	.375
Mar 15	at Florida State	ph/c	2	0	0	Q	0	0	Q	0	0	0	0	0	0	0	0	3	0	0	.333
Mar 17	at Florida State	*c	2	2	1	1	0	0	1	Q	0	0	0	0	0	0	1	2	0	0	.350
Mar 19	WESTERN MICHIGAN	*c	4	3	2	Q	0	Q	0	1	0	0	0	0	0	0	1	7	2	0	.375
Mar 22	MIAMI	*c	3	1	2	1	0	1	0	0	0	0	0	0	0	0	1	8	0	0	.407
Mar 24	MIAMI	ph/c	2	0	1	0	0	0	0	0	0	0	0	0	0	0	0	1	2	0	.414
Mar 28	at NC State	ph/c	1	0	1	0	1	0	0	Q	0	0	0	0	0	0	Q	0	0	0	.433
Mar 29	at NC State	*dh	3	Q	Q	0	0	0	0	1	0	0	0	Q	0	0	1	0	Q	0	.394
Mar 30	at NC State	*c	4	Q	Q	0	0	0	0	0	0	0	0	0	0	0	1	3	1	0	.351
Apr 05	CLEMSON	*c	2	1	1	0	0	0	0	0	0	0	0	0	0	0	0	5 5	Q	0	.359
Apr 06	CLEMSON	*c	3	0	0	0	0	0	0	0	0	0	0	0	0	0	3	5	1	0	.333
Apr 07	CLEMSON	*c	5	0	0	0	0	0	0	0	0	0	0	0	0	0	1	12	0	1	.298
Apr 12	at North Carolina	*C	2	0	0	0	0	0	0	0	0	0	0	0	0	0	0	6	0	0	.286
Apr 13	at North Carolina	ph	1	0	1	0	0	0	0	Q	0	0	0	0	0	0	0	0	0	0	.300
Apr 14	at North Carolina	*c	3	Q	Q	0	0	0	0	1	0	0	0	0	0	0	2	6	0	0	.283
Apr 17	PURDUE FORT WAYN	*C	2	1	1	0	0	0	Q	2	0	0	0	0	0	0	1	13	0	0	.291
Apr 19	BOSTON COLLEGE	*c	3	1	1	3	0	Q	1	0	Q	0	Q	Q	Q	Q	2	2	Q	Q	.293
Apr 20	BOSTON COLLEGE	*C	3	0	1	0	0	0	0	0	0	0	0	1	0	0	1	8	1	0	.295
Apr 24	CENTRAL MICHIGAN	*c	2	0	0	0	0	0	0	Q	0	0	0	0	0	0	Q	5	1	0	.286
Apr 26	WAKE FOREST	*C	2	Q	0	0	0	0	Q	1	0	0	0	0	0	0	1	8	0	0	.277
Apr 28	WAKE FOREST	*c	2	1	1	1	0	Q	1	Q	0	0	Q	Q	0	Q	0	2	Q	Q	.284
Apr 30	at Michigan State	*c	3	1	1	1	0	0	1	1	0	0	0	Q	0	0	2	5	1	0	.286
May 03	PITTSBÜRGH	*c	2	Q	0	0	0	0	0	0	0	0	0	1	0	0	1	8	0	0	.278
May 04	PITTSBURGH	*c	1	1	0	0	0	0	0	2	0	0	Q	0	0	0	1	7	Q	Q	.274
<u>May 05</u>	PITTSBURGH	*c	2	0	0	0	0	0	0	0	0	0	1	0	0	0	1	3	0	0	.267
Totals		24gs	75	15	20	9	4	1	5	11	0	0	1	2	0	0	27	157	11	2	.267

On base pct. .368 • Slugging pct. .547

FIGHTINGIRISH.COM/SPORTS/BASEBALL



Graduate Student | OF

Hits: 5 (3/20/21 vs. California

Runs: 2 (12x, MR 5/19/23 at

RBI: 4 (4x, MR 4/18/23 vs. SF)

Career Highs

Washington)

Baptist)

#14 NATHAN MANNING



News & Notes

- Made his first appearance for the Irish in the 10-3 win at Radford (3/12/24)
- 2x CoSIDA Academic All-District First Team (2021, 2022)
- 3x Pac-12 Spring Academic Honor Roll (2021, 2022, 2023)
- Graduate transfer from Cal (2020-23)

CAREER SUMMARY

Year	Team	GP	G	BA	OBPct	SIgPct F	2	AB I	Н	2B 3	3B '	ТΒ	HR	RBI	BB	HBP
2019-20	California	5	5	0.000	0.333	0.000		2		0	0	0	0		1	
2020-21	California	48	48	0.277	0.353	0.338 2	24	148	41	6		50	1	21	15	3
2021-22	California	45	45	0.256	0.331	0.364 2	22	121	31	4		44	3	17	10	4
2022-23	California	28	28	0.330	0.417	0.457 1	6	94	31	5	2	43	1	16	13	1
2023-24	Notre Dame	3	3	1.000	1.000	1.000	1	1	1			1		1		
Totals	·	129	129	0.284	0.364	0.377 6	33	366	104	15	2	138	5	55	39	8

2024 GAME-BY-GAME

Graduate Student | INF/OF

Hits: 3 (4x, MR 5/24/23 vs.

Career Highs

Washington)

#15 JOSH HAHN



News & Notes

- Made his first appearance and start in an Irish uniform 2/16/24 at Rice.
- 2021 Pac-12 Academic Honor Roll
- Six-time UCLA Director's Honor Roll

Graduate transfer from UCLA (2020-23)

Runs: 3 (5/24/23 vs. Washington) RBI: 4 (5/24/23 vs. Washington)

CAREER SUMMARY

Year	Team	GP	G	ва	OBPct	SIgPct	R	AB	н	2B	3B	тв	HR	RBI	вв	НВР	SF	SH	к
2019-20	UCLA	8	8	0.176	0.300	0.176	1	17	3	0	0	3	0		3				5
2020-21	UCLA	39	39	0.250	0.377	0.430	17	100	25	4	1	43	4	26	19	2	2 1	1	1 28
2021-22	UCLA	37	37	0.186	0.319	0.322	12	59	11	2		19	2	13	10	2	2 1		16
2022-23	UCLA	31	31	0.326	0.379	0.395	9	86	28	3		34	1	12	6	2	2 1	3	3 20
2023-24	Notre Dame	15	15	0.147	0.237	0.412	6	34	5			14	3	8	2	2	2	1	1 16
Totals		130	130	0.243	0.346	0.382	45	296	72	9	1	113	10	59	40	8	3 3	3 5	5 85

2024 GAME-BY-GAME

				#15	Jos	h Hał	nn - 1	5 gai	mes (All ga	ames	5)									
Date Feb 16	Opponent at RICE	Pos *1b	АВ 2	R 0	н 0	RBI 1	2B 0	зв 0	HR 0	вв 1	SB 0	cs 0	HBP 1	sac 0	SF 0	GDP 0	к 1	РО 13	A 0	E O	Avg .000
Feb 17 Feb 18 Feb 24	at RICE at RICE at FIU-1	*1b ph/1b *1b	3	1 0 1	0 0 1	0	0	0	0 0 1	1 0 0	0	0	0	0	0	0	1 2 1	6 2 4	0 1 1	0	.000 .000 .100
Feb 24 Feb 25	at FIU-2 at FIU	*1b ph/1b	4 1	1 0	1	0 0	Ŭ Q	Ŭ 0	0 0	0 0	Ŭ 0	Ŭ 0	0 0	0 1	Ŭ 0	Ŭ 0	3 0	12 1	0 0	0 0	.143 .133
Mar 01 Mar 03 Mar 09	at Tennessee Tech at Tennessee Tech at Virginia Tech	*ḋh *dh ph	5 5 1	1 1 0	1 1 0	2	0	0	1 1 0	0	0	0	0	0	0	0	2	0	0 0 0	0 0 0	.150 .160 .154
Mar 10 Mar 12	at Virginia Tech at Radford	ph ph/1b	1	Ŏ	0 0	0 0	0 0	0 0	0	0 0	0 0	0	0	0	0 0	Ő	1	0 1	0 0	0 0	.148 .143
Mar 13 Apr 05 Apr 07	at Radford CLEMSON CLEMSON	*1b *dh 1b	3	1	1	0	0	0	0	0	0	0	0	0	0	0	0	6 0 1	0	0 0 1	.161 .152 .152
Apr 10 Totals	BUTLER	<u>ph/1b</u> 8gs	1 34	0 6	0 5	0 8	0 0	0 0	0 3	0 2	0 0	0 0	0 2	0 1	0 0	0	1 16	1 47	0 2	<u>0</u> 1	.102 .147 .147

On base pct. .237 • Slugging pct. .412



#16 DRAYK BOWEN

Sophomore INF Career Highs Runs: 1 (2x, MR 3/3/24 at Tennes- see Tech)	 News & Notes Saw his first plate appearance at Radford (March 12) Scored his first-career run as a pinch runner in his first appearance for Notre Dame Ranked as the eighth-best baseball prospect in Indiana per Prep Baseball Report in the 2023 class Two-time Preseason All-American selection, two-time All-Conference selection, two-time All-Area selection State Champion Played summer ball for Indiana Bulls National
	CAREER SUMMARY

Year	avg	gp-gs	ab	r	h	2b	3b	hr	rbi	tb	slg%	bb	hbp	so	gdp	ob%	sf	sh	sb-att	ро	а	е	fld%
2024 TOTAL	.000	3-0	1	2	0	0	0	0	0	0	.000	0	0	1	0	.000	0	0	0-0	0	0	0	.000
TOTAL	.000	3-0	1	2	0	0	0	0	0	0	.000	0	0	1	0	.000	0	0	0-0	0	0	0	.000

2024 GAME-BY-GAME

				#16	Dray	/k Bo	wen -	· 3 ga	ames	(All g	game	s)									
Date Feb 18	Opponent at RICE	Pos pr	AB 0	R 1	н 0	RBI 0	2B 0	3В 0	hr 0	вв 0	SB 0	cs 0	нвр 0	sac 0	SF 0	GDP 0	к 0	РО 0	A 0	Е 0	Avg .000
Mar 03	at Tennessee Tech	pr	0	1	0	0	0	0	0	0	0	0	0	0	0	0	0	0	0	0	.000
Mar 12	at Radford	ph	1	0	0	0	0	0	0	0	0	0	0	0	0	0	1	0	0	0	.000
Totals		0gs	1	2	0	0	0	0	0	0	0	0	0	0	0	0	1	0	0	0	.000

On base pct. .000 • Slugging pct. .000



#18 SIMON BAUMGARDT

Career Hig Hits: 4 (3x Fort Wayne Runs: 3 (5x Fort Wayne	x, MR 4/17/24 vs. Purdue 2) x, MR 4/17/24 vs. Purdue	 News & Notes Hit his first-career grand slam in the 11-6 win at Radford (3/13/24) Hit two home runs in the series at Rice (Feb. 16-18, 2024) Made his first appearance and start in an Irish uniform 2/16/24 at Rice. Ranked No. 50 among the nation's third basement in 2024 according to D1Baseball First collegiate at-bat came against Florida Gulf Coast, also scoring a run (2/16/20) Graduate transfer from Tulane (2020-23)
	, init 3, 13, 2 Fut hadroid,	CAREER SUMMARY

Year	Team	GP	G	BA	OBPct	SIgPct	R	AB	н	2B	3B	тв	HR	RBI	BB	HBP	SF	SH	ĸ
2019-20	Tulane	4	4	0.333	0.500	0.333	2	3	1	0	0	1	0			1			2
2020-21	Tulane	38	38	0.265	0.379	0.402	18	117	31	8	1	47	2	20	18	4	1	2	24
2021-22	Tulane	48	48	0.260	0.373	0.425	24	127	33	9		54	4	25	20	4	2		31
2022-23	Tulane	59	59	0.277	0.383	0.530	46	202	56	12		107	13	38	28	8	2	2	57
2023-24	Notre Dame	46	46	0.297	0.381	0.558	35	172	51	13	1	96	10	39	22	4	4		44
Totals		195	195	0.277	0.380	0.491	125	621	172	42	2	305	29	122	88	21	9	4	158


2024 GAME-BY-GAME

			#18	8 Sin	non	Baum	gardt	- 46	gam	es (A	ll ga	mes)									
Date	Opponent	Pos	АВ 3	R 0	H	RBI	2B 0	3В 0	HR	B₿	SB	cs	нвр 0	SAC		GDP	Ķ	PO	A 3	E 0	Avg .000
Feb 16	at RICE	*3b *3b			0	0			0	1	0				0	0	1	1	3		.000
Feb 17	at RICE		4	1	2	3	0	0		0	0	0	0	0		0	4	3 2	3	0	.286
Feb 18	at RICE	*3b	5	2			0	0			0	0	0	0	0	0					.250
Feb 23	at FIU	*3b *3b	p	1	3	0	0	0	0	0	0	0	0	0	0	0	4	1	1	0	.235 .318
Feb 24	at FIU-1	3D *2h	5 5 5	2														2	1		.310
Feb 24	at FIU-2	*3b		0	0	0	0	0	0	0	0	0	0	0	0	0	2			0	.259 .258
Feb 25	at FIU	*3b	4	0		0	0	0	0	0	0		0	0	0	0		0	0	0	.200
Mar 01	at Tennessee Tech	*3b *3b	4		2	2 0	0	0			0	0	0	0	0	0		0		0	.286
Mar 02	at Tennessee Tech	*3D *25	4		1			0	0	0	0	0		0	0	0			0	•	.202
Mar 03	at Tennessee Tech	*3b *3b	3	2	3	2	2		0	2	0	0	0	0	0	0	0	2		0	.333
Mar 05	PURDUE	*3b	4		2		0	0	0	0	0		0	0	0	0	U 1		0 1	0	.348 .327
Mar 08	at Virginia Tech	3D *25	3	0	0	0	0		0	0	0	0	0	0	0	0		2		0	.321
Mar 09	at Virginia Tech	*3b *2b			1	1	0	0		1	•		1	0	0	•	1	1	2	•	.327
Mar 10 Mar 12	at Virginia Tech at Radford	*3b *3b	3 4	0	2 2	1	0 2	0 0	0	0	0	0	0	0	0	0	0	2	2	0	.345
		*3b	4	2 2	2	2 4	0	0	1	0	0	0	0	0		0	1	1	4	Ő	.356 .365
Mar 13	at Radford	*3b	4 5	ő	4	4	1	0	0		0		0		0	0			1	0	.353
Mar 15	at Florida State	3D *25								0		0		0	0		2	0		0	.303
Mar 16	at Florida State	*3b	4	0		0		0	0	0	0	0	0	0	0	0	2	0		0	.347
Mar 17	at Florida State	*3b		0	0	0	0	0	0			•	0	0	0	0	0	1			.333
Mar 19	WESTERN MICHIGAN	*3b	3	2	2		ļ	0		3	0	0	0	0	0	0	0	0	2	0	.346
Mar 22	MIAMI	*3b	3	0	0	0	0	0	0	1	0	0	0	0	0	0	0	2	2	0	.333
Mar 23	MIAMI	*3b	3	0	0	1	0	0	0	0	0	0	0	0	1	0	1	3	2	0	.321
Mar 24	MIAMI	*3b *3b	5	0	0	0	0	0	0	0	0	0	0	0	0	0	0	1		0	.303
Mar 28	at NC State	*3D *2b	3	0		0		0	0	0	0	0	0	0	0	0		2		0	.304
Mar 29	at NC State	*3b	5	0		0	0	0	0	0	0	0	0	0	0	0	2	3		0	.299
Mar 30	at NC State	*3b	4	0	0	0	0	0	0	0	0	0		0	0	0	0	0	1	0	.287
Apr 05	CLEMSON	*3b	4	0		0	0	0	0	0	0	0	0	0	0	0	0	1	4	0	.286
Apr 06	CLEMSON	*3b *3b	4	0			0	0	0	0	0	0	0	0	0	0	0	0	2	0	.284
Apr 07	CLEMSON	*3D *25	3	0	0	0	0	0	0	0	0	0	0	0	0	0	2		0		.277
Apr 10	BUTLER	*3b	2	I		2	0	0	0		0	0	0	0		0	0	0	0	0	.281
Apr 12	at North Carolina	*3b		0	0	0	0	0	0	0	0		0	0	0	0	0		0	0	.274
Apr 13	at North Carolina	*3b	4		2		0	0	0	0	0	0	0	0	0	0	0	0	0	0	.281
Apr 14	at North Carolina	*3b	4	1	1	0		0	0	1	0		0	0	0	0	1	0	1	1	.272
Apr 16		*3b	4 5	1	1	0	0	0	0	0	0	0	0	0	0	0	1	2	1	0	.271
Apr 17 Apr 19	PURDUE FORT WAYN BOSTON COLLEGE	*3b *3b	2	3 2	4	3	2	0	0	0 2	0	0	0	0	0	0	0	1	3	0	.291 .301
Apr 19 Apr 20			4	4	2	1	2	0	0	4		0	0	0			1	1	1	0	.301
	BOSTON COLLEGE	*3b *3b		1		1	0	0	1	0	0	0	0	0	0	0	1	0	4	0	.293
Apr 21	BOSTON COLLEGE		4	2 0	2		0	0		0	0	0	0	0	0	0	0	1	3	0	.299 .297
Apr 24	CENTRAL MICHIGAN	*3b *3b	4	1	1	0 2	0	0	0		0	0	0	0	0	0		1	3 1	Ő	.291
Apr 26	WAKE FOREST	*3b	3	0	1	2	0	1	0	0	0	0	0		0	0	2	2	1	0	.298 .299
Apr 27 Apr 28	WAKE FOREST WAKE FOREST	*3b		1	1	2	0	0	1	4	0	0	0	0	1	0	1	4	2	0	.299
Apr 28 Apr 30		*3b	2	1	0	2	0	0	0	1	1	0	1	0	0	0	3	0	3 3	0	.301 .296
Apr 30	at Michigan State	3D *2b		1	2	0	0	0	0	0	0	0	0	0	0	0	0	1	0	0	.296
May 03	PITTSBURGH	*3b *3b	4 5		4	2	1	0	0	0	0	0	0	0	0	0	0	1	1	0	.298
May 04	PITTSBURGH	*3b	5 4	0	1	4		0	0	0	0	0	0	0	0	0	0	1	2	0	.290
<u>May 05</u> Totals	PITTSBURGH	46gs	172	35	51	38	13	1	10	22	2	1		0	0	<u> </u>	44	47	65		<u>.297</u> .297
IUIAIS		4095	1/2	33	51	30	13	1	10	22	2		4	U	4	2	44	41	00	4	.231

On base pct. .381 • Slugging pct. .558



#19 CASEY KMET



Career Highs Hits: 2 (5/18/23)

Senior | INF

News & Notes

• Made his first start of the season against Lipscomb (2/17/23), starting 11 games in 2023

CAREER SUMMARY

Year	avg	gp-gs	ab	r	h	2b	3b	hr	rbi	tb	slg%	bb	hbp	SO	gdp	ob%	sf	sh	sb-att	ро	а	e	fld%
2021	.000	6-0	2	0	0	0	0	0	0	0	.000	0	0	1	0	.000	0	0	0-0	1	0	0	1.000
2022	.200	4-0	5	1	1	1	0	0	1	2	.400	0	0	2	0	.200	0	0	0-0	0	2	1	.667
2023	.209	26-11	43	8	9	1	0	0	3	10	.233	5	2	9	0	.320	0	2	3-3	13	16	4	.879
2024	.200	12-0	5	3	1	0	0	0	0	1	.200	2	0	3	0	.429	0	0	1-1	0	0	0	.000
TOTAL	.200	48-11	55	12	11	2	0	0	4	13	.236	7	2	15	0	.313	0	2	4-4	14	18	5	.865

2024 GAME-BY-GAME

	#19 Casey Kmet - 12 games (All games)																				
Date Feb 25	Opponent at FIU	Pos	AB	R	Н	RBI	2B	3B	HR	BB	SB	cs	HBP	SAC	SF	GDP	K	PO	A	E	Avg .000
		pr	Ų	Ŭ	Ŭ	Ŭ	Ŭ	U U	Ŭ	Ŭ,	Ŭ	Ŭ	U U	Ŭ,	Ŭ	Ŭ	Ų	Ŭ	Ŭ	Ŭ	.000
Mar 08	at Virginia Tech	ph	1	Q	Q	Q	Q	Q	Q	Q	Q	Q	Ū	0	Q	Q	1	Q	0	0	.000
Mar 10	at Virğinia Tech	ph/dh	0	0	0	0	0	0	0	1	0	0	0	0	0	0	0	0	0	0	.000
Mar 15	at Florida State	pr/dh	0	0	0	0	0	0	0	0	0	0	0	0	0	0	0	0	0	0	.000
Mar 22	MIAMI	pr	0	1	0	0	0	0	0	0	1	0	0	0	0	0	0	0	0	0	.000
Mar 23	MIAMI	ph	1	0	0	0	0	0	0	0	0	0	0	0	0	0	0	0	0	0	.000
Mar 29	at NC State	pr	0	1	0	0	0	0	0	0	0	0	0	0	0	0	0	0	0	0	.000
Apr 07	CLEMSON	pr/dh	0	0	0	0	0	0	0	1	0	0	0	0	0	0	0	0	0	0	.000
Apr 12	at North Carolina	ph	1	0	0	0	0	0	0	0	0	0	0	0	0	0	1	0	0	0	.000
Apr 17	PURDUE FORT WAYN	ph/dh	1	0	0	0	0	0	0	0	0	0	0	0	0	0	1	0	0	0	.000
May 04	PITTSBURGH	ph	1	1	1	0	0	0	0	0	0	0	0	0	0	0	0	0	0	0	.200
<u>May 05</u>	PITTSBURGH	pr	0	0	0	0	0	0	0	0	0	0	0	0	0	0	0	0	0	0	.200
Totals		0ġs	5	3	1	0	0	0	0	2	1	0	0	0	0	0	3	0	0	0	.200

On base pct. .429 • Slugging pct. .200



#20 NICK DEMARCO



Junior | INF/RHPNews & NotesCareer Highs
Runs: 2 (3x, MR 4/21/24 vs. Boston
College)• 2021 Gatorade Illinois Player of the Year
• Hit his first career home run against #9 Miami (5/21/22)
• Made his collegiate debut against Manhattan (2/18/22)
• Made his collegiate debut against Manhattan (2/18/22)IP: 1.0 (4/14/22 at Duke)Strikeouts: 1 (4/14/22 at Duke)

CAREER SUMMARY

Year	avg	gp-gs	ab	r	h	2b	3b	hr	rbi	tb	slg%	bb	hbp	so	gdp	ob%	sf	sh	sb-att		ро	а	е	fld%
2022	.333	12-0	9	4	3	0	0	1	1	6	.667	1	0	2	0	.400	0	0	0-0		2	2	1	.800
2023	.059	23-6	34	5	2	0	0	0	0	2	.059	3	4	18	1	.220	0	0	1-2		5	12	0	1.000
2024	.250	13-6	20	6	5	3	0	1	2	11	.550	5	0	7	0	.400	0	3	0-0		6	8	1	.933
TOTAL	.159	48-12	63	15	10	3	0	2	3	19	.302	9	4	27	1	.303	0	3	1-2		13	22	2	.946
Year	era	w-l	арр	gs	cg	sho	sv	ip)	h	r	er b	b s	o 21	o 3b	hr		bf	bavg	wp	hbp	bk	sfa	sha
2022	27.00	0-0	1	0	0	0/0	0	1.0) .	4	3	3	0 .	1 '	1 0	0		8	.571	0	1	0	0	0
TOTAL	27.00	0-0	1	0	0	0/0	0	1.0) .	4	3	3	0	1 '	1 0	0		8	.571	0	1	0	0	0

2024 GAME-BY-GAME

			#	¥20 M	Nick	DeMa	arco -	13 g	ames	s (All	game	es)									
Date	Opponent	Pos	AB	R	H	RBI	2B	3B	HR	BB	SB	cs	HBP	SAÇ	SF	GDP	K	PO	A	E	Avg
Feb 17	at RICE	ph	Q	0	Q	0	0	Q	0	0	0	Q	0	1	Q	0	Q	0	0	0	.00Ŏ
Mar 01	at Tennessee Tech	ph/3b	1	0	0	0	0	0	0	0	0	0	0	0	0	0	1	0	0	0	.000
Mar 08	at Virginia Tech	ph	1	0	0	0	0	0	0	0	0	0	0	0	0	0	0	0	0	0	.000
Mar 12	at Radford	Зb	0	0	0	0	0	0	0	0	0	0	0	0	0	0	0	0	1	0	.000
Apr 07	CLEMSON	3b	1	0	0	0	0	0	0	0	0	0	0	0	0	0	0	0	1	0	.000
Apr 10	BUTLER	*2b/3b	3	2	1	0	1	0	0	2	0	0	0	0	0	0	1	0	1	1	.167
Apr 12	at North Carolina	*2b	2	0	1	0	0	0	0	0	0	0	0	0	0	0	0	3	3	0	.250
Apr 13	at North Carolina	*2b	2	0	0	0	0	0	0	1	0	0	0	0	0	0	1	3	2	0	.200
Apr 17	PURDUE FORT WAYN	ph	0	0	0	0	0	0	0	0	0	0	0	0	0	0	0	0	0	0	.200
Apr 21	BOSTON COLLEGE	*ḋh	3	2	2	0	2	0	0	1	0	0	0	0	0	0	1	0	0	0	.308
Apr 28	WAKE FOREST	*dh	3	0	0	0	0	0	0	0	0	0	0	1	0	0	2	0	0	0	.250
May 04	PITTSBURGH	ph	1	2	1	2	0	0	1	1	0	0	0	0	0	0	0	0	0	0	.294
May 05	PITTSBURGH	*ḋh	3	0	0	0	0	0	0	0	0	0	0	1	0	0	1	0	0	0	.250
Totals		6qs	20	6	5	2	3	0	1	5	0	0	0	3	0	0	7	6	8	1	.250

On base pct. .400 • Slugging pct. .550



Hits: 3 (2x, MR 4/16/24 vs. Valpo)

Runs: 2 (4x, MR 4/20/24 vs. BC) **RBI:** 2 (9x, MR 4/20/24 vs. BC)

Senior | OF

Career Highs

#21 BRADY GUMPF



News & Notes

• Hit his first career home run against Wake Forest (4/23/22)

- Made his collegiate debut against Manhattan (2/18/22)
- Son of longtime Notre Dame softball coach Deanna Gumpf

CAREER SUMMARY

avg	gp-gs	ab	r	h	2b	3b	hr	rbi	tb	slg%	bb	hbp	so	gdp	ob%	sf	sh	sb-att	ро	а	е	fld%
.375	8-0	8	3	3	2	0	1	5	8	1.000	1	0	1	0	.444	0	0	0-0	0	0	0	.000
.244	36-20	86	7	21	5	0	2	7	32	.372	1	3	31	0	.266	4	0	1-1	43	1	0	1.000
.287	42-31	122	18	35	11	0	6	25	64	.525	9	4	33	1	.353	1	0	2-2	30	1	0	1.000
.273	86-51	216	28	59	18	0	9	37	104	.481	11	7	65	1	.322	5	0	3-3	73	2	0	1.000
	.375 .244 .287	.375 8-0 .244 36-20 .287 42-31	.375 8-0 8 .244 36-20 86 .287 42-31 122	.375 8-0 8 3 .244 36-20 86 7 .287 42-31 122 18	.375 8-0 8 3 3 .244 36-20 86 7 21 .287 42-31 122 18 35	.375 8-0 8 3 3 2 .244 36-20 86 7 21 5 .287 42-31 122 18 35 11	.375 8-0 8 3 3 2 0 .244 36-20 86 7 21 5 0 .287 42-31 122 18 35 11 0	.375 8-0 8 3 3 2 0 1 .244 36-20 86 7 21 5 0 2 .287 42-31 122 18 35 11 0 6	.375 8-0 8 3 3 2 0 1 5 .244 36-20 86 7 21 5 0 2 7 .287 42-31 122 18 35 11 0 6 25	.375 8-0 8 3 3 2 0 1 5 8 .244 36-20 86 7 21 5 0 2 7 32 .287 42-31 122 18 35 11 0 6 25 64	.375 8-0 8 3 3 2 0 1 5 8 1.000 .244 36-20 86 7 21 5 0 2 7 32 .372 .287 42-31 122 18 35 11 0 6 25 64 .525	.375 8-0 8 3 3 2 0 1 5 8 1.000 1 .244 36-20 86 7 21 5 0 2 7 32 .372 1 .287 42-31 122 18 35 11 0 6 25 64 .525 9	.375 8-0 8 3 3 2 0 1 5 8 1.000 1 0 .244 36-20 86 7 21 5 0 2 7 32 .372 1 3 .287 42-31 122 18 35 11 0 6 25 64 .525 9 4	.375 8-0 8 3 3 2 0 1 5 8 1.000 1 0 1 .244 36-20 86 7 21 5 0 2 7 32 .372 1 3 31 .287 42-31 122 18 35 11 0 6 25 64 .525 9 4 33	.375 8-0 8 3 3 2 0 1 5 8 1.000 1 0 1 0 .244 36-20 86 7 21 5 0 2 7 32 .372 1 3 31 0 .287 42-31 122 18 35 11 0 6 25 64 .525 9 4 33 1	.375 8-0 8 3 3 2 0 1 5 8 1.000 1 0 1 0 .444 .244 36-20 86 7 21 5 0 2 7 32 .372 1 3 31 0 .266 .287 42-31 122 18 35 11 0 6 25 64 .525 9 4 .33 1 .353	.375 8-0 8 3 2 0 1 5 8 1.000 1 0 1 0 .444 0 .244 36-20 86 7 21 5 0 2 7 32 .372 1 3 31 0 .266 4 .287 42-31 122 18 35 11 0 6 25 64 .525 9 4 33 1 .353 1	.375 8-0 8 3 3 2 0 1 5 8 1.000 1 0 1 0 .444 0 0 .244 36-20 86 7 21 5 0 2 7 32 .372 1 3 31 0 .266 4 0 .287 42-31 122 18 35 11 0 6 25 64 .525 9 4 33 1 .353 1 0	.375 8-0 8 3 3 2 0 1 5 8 1.000 1 0 1 0 .444 0 0 0-0 .244 36-20 86 7 21 5 0 2 7 32 .372 1 3 31 0 .266 4 0 1-1 .287 42-31 122 18 35 11 0 6 25 64 .525 9 4 33 1 .353 1 0 2-2	.375 8-0 8 3 3 2 0 1 5 8 1.000 1 0 1 0 .444 0 0 0 0 .244 36-20 86 7 21 5 0 2 7 32 .372 1 3 31 0 .266 4 0 1-1 43 .287 42-31 122 18 35 11 0 6 25 64 .525 9 4 33 1 .353 1 0 2-2 30	.375 8-0 8 3 2 0 1 5 8 1.000 1 0 1 0 .444 0 0 0 0 .244 36-20 86 7 21 5 0 2 7 32 .372 1 3 31 0 .266 4 0 1-1 43 1 .287 42-31 122 18 35 11 0 6 25 64 .525 9 4 33 1 .353 1 0 2-2 30 1	.375 8-0 8 3 3 2 0 1 5 8 1.000 1 0 1 0 .444 0 <

2024 GAME-BY-GAME

			;	#21	Brad	y Gui	mpf -	42 g	ames	(All	game	es)									
Date Feb 16	Opponent at RICE	Pos	AB 1	R 0	н 0	RBI 0	2B 0	3B 0	HR 0	BB 0	SB 0	сsн 0		sac 0	SF 0	GDP 0	к 0	PO 0	A 0	Е 0	Avg .000
Feb 16 Feb 17	at RICE	ph *of	4	0	1	0	0	0	0	0	0	0	0	0	0	0	Ő	2	0	0	.000
Feb 23	at FIU	of	0	Ő	Ó	ŏ	ŏ	ŏ	Ő	ŏ	Ő	Ő	ŏ	ŏ	ŏ	ŏ	Ő	Ő	ŏ	ŏ	.200
Feb 24	at FIU-1	ph/dh	2	1	ŏ	ŏ	ŏ	ŏ	ŏ	ŏ	ŏ	ŏ	ŏ	ŏ	ŏ	ŏ	ĭ	ŏ	ŏ	ŏ	.143
Feb 24	at FIU-2	*of	4	ò	ŏ	ŏ	ŏ	ŏ	ŏ	ŏ	ŏ	ŏ	ŏ	ŏ	ŏ	ŏ	- İ	ŏ	ŏ	ŏ	.091
Feb 25	at FIU	ph	Ó	Ŏ	Ŏ	Ŏ	Ŏ	Ŏ	Ŏ	Ŏ	Ŏ	Ŏ	Ŏ	Ŏ	Ó	Ŏ	Ó	Ŏ	Ŏ	Ŏ	.091
Mar 01	at Tennessee Tech	*of	5	2	3	1	1	Ó	1	Ó	Ó	Ó	0	0	0	Ó	Ó	1	Ó	Ó	.250
Mar 02	at Tennessee Tech	*of	5	1	1	0	0	0	0	0	0	0	0	0	0	1	1	1	0	0	.238
Mar 03	at Tennessee Tech	ph/of	1	1	1	2	Q	0	1	0	0	0	0	0	0	0	0	1	Q	0	.273
Mar 05	PURDUE	*of	4	1	1	2	1	0	0	0	0	0	0	0	0	0	2	2	1	0	.269
Mar 08	at Virginia <u>T</u> ech	*of	3	1	1	0	1	0	0	0	0	0	0	0	0	0	1	1	0	0	.276
Mar 09	at Virginia Tech	ph/dh	2	0	2	2	2	0	0	0	0	0	0	0	0	0	0	0	0	0	.323
Mar 10	at Virginia Tech	*Of	5	0	0	0	0	0	0	0	0	0	0	0	0	0	1	3	0	0	.278 .275
Mar 12 Mar 13	at Radford at Radford	*dh *of	4	0	1	2	0	0	0 0	0	0 0	0	0	0	0	0	0	0	0	0	.275
Mar 15	at Florida State	*of	4	Ő	2	1	Ő	ŏ	Ő	Ő	Ő	Ő	0	ŏ	Ó	Ő	2	2	Ő	Ő	.273
Mar 16	at Florida State	*of	2	Ő	1	0	1	ŏ	Ő	ŏ	1	Ő	2	ŏ	ŏ	Ő	1	0	ŏ	ŏ	.300
Mar 17	at Florida State	*dh	3	1	1	1	Ó	ŏ	1	ŏ	Ó	ŏ	Ō	ŏ	ŏ	ŏ	Ó	ŏ	ŏ	ŏ	.302
Mar 19	WESTERN MICHIGAN	*of	4	1	2	1	1	ŏ	ò	ĭ	ŏ	ŏ	ŏ	ŏ	ŏ	ŏ	ĭ	š	ŏ	ŏ	.316
Mar 22	MIAMI	*dh	3	Ò	Ō	1	Ó	Ŏ	Ŏ	Ó	Ŏ	Ŏ	Ŏ	Ŏ	Ŏ	Ŏ	1	Ŏ	ŏ	ŏ	.300
Mar 23	MIAMI	*dh	3	Õ	Ž	1	1	Ŏ	Ō	Õ	Ō	Ō	Ō	Õ	Õ	Õ	1	Ō	Ŏ	Ō	.317
Mar 24	MIAMI	*of	3	0	0	0	0	0	0	0	0	0	0	0	0	0	2	0	0	0	.303
Mar 30	at NC State	*of	4	0	0	0	0	0	0	0	0	0	0	0	0	0	3	1	0	0	.286
Apr 05	CLEMSON	ph/dh	2	Q	Q	Q	0	0	Q	0	0	0	0	0	0	0	1	0	0	0	.278
Apr 06	CLEMSON	ph	1	1	1	1	0	0	1	0	0	0	0	0	0	0	0	0	0	0	.288
Apr 07	CLEMSON	*of	6	0	0	0	0	0	0	0	0	0	0	0	0	0	1	1	0	0	.266
Apr 10	BUTLER	*of dh	3	0 0	0	0	0	0 0	0 0	0	0	0 0	0	0	0	0			0 0	0 0	.256 .262
Apr 13 Apr 14	at North Carolina at North Carolina	*dh	2	0	2	0	0	0	0	0	0 0	0	0	0	0	0	1	0 0	0	0	.202
Apr 14 Apr 16	VALPARAISO	*of	4	Ő	3	1	1	ŏ	Ő	Ő	Ő	Ő	Ő	ŏ	Ő	Ő	Ó	2	Ő	Ő	.273
Apr 17	PURDUE FORT WAYN	*of	2	2	2	2	Ó	ŏ	1	3	ŏ	ŏ	ŏ	ŏ	ŏ	ŏ	ŏ	Ő	ŏ	ŏ	.309
Apr 19	BOSTON COLLEGE	*dh	1	1	Ō	Ō	ŏ	ŏ	Ó	2	ŏ	ŏ	Ĭ	ŏ	ŏ	ŏ	ŏ	ŏ	ŏ	ŏ	.305
Apr 20	BOSTON COLLEGE	*dh	ż	ż	Ĭ	Ž	Ŏ	ŏ	Ĭ	1	ŏ	ŏ	Ò	ŏ	ŏ	ŏ	Ž	ŏ	ŏ	ŏ	.306
Apr 21	BOSTON COLLEGE	*of	3	0	Ó	Ō	Õ	Õ	Ó	1	Ő	Õ	Õ	Õ	Õ	Õ	1	Ő	Õ	Õ	.297
Apr 24	CENTRAL MICHIGAN	*of	2	0	0	0	0	0	0	1	0	0	0	0	0	0	0	4	0	0	.291
Apr 26	WAKE FOREST	*dh	3	0	0	0	0	0	0	0	0	0	0	0	0	0	3	0	0	0	.283
Apr 27	WAKE FOREST	*dh	3	0	Q	0	0	0	0	0	0	0	0	0	0	0	1	0	0	0	.275
Apr 28	WAKE FOREST	ph ,	1	0	1	0	0	0	0	0	0	0	0	0	0	0	0	0	0	0	.282
Apr 30	at Michigan State	ph/dh	1	0	1	0	0	0	0	0	1	0	0	0	0	0	0	0	0	0	.288
May 03	PITTSBURGH	*dh *of	3	0	1	1	0	0	0	0	0	0	0	0	0	0	1	0	0	0	.289
May 04	PITTSBURGH PITTSBURGH	*of *of/of	4	0	1	0	1	0	0	0	0	0 0		0	0	0 0	0	2	0 0	0	.288
<u>May 05</u> Totals	FILISDUKGN	31gs	122	18	35	25	11	0	6	9	2	0	0	0	1	1	33	30	1	0	<u>.287</u> .287
IUIAIS		Jiya	122	10	55	20	11	U	0	9	2	U	4	U	I	I	55	50	I	U	.201

On base pct. .353 • Slugging pct. .525

NDBASEBALL

IP: 7.0 (3x, MR 5/7/22 vs. Cornell)

Strikeouts: 8 (2x, MR 4/9/23 at

Career Highs

Cornell)

#23 TOBEY MCDONOUGH



Г

Graduate Student | RHP News & Notes

• Made his first start for Notre Dame in the 3-1 win 2/25/24 at FIU

- Made his first appearance in an Irish uniform 2/17/24 at Rice, earning the win.
- 2022 First Team All-Ivy League
- Graduate transfer from Brown (2020-23)

CAREER SUMMARY

Year	Team	GP	G	Арр	GS	ERA	IP (CG	ΗF	RΕ	R BE	3 SO	SHO BF	P-OAB 2	2B-A 3	B-A B	k HR-A	WP	HB I
2019-20	Brown		1 1	1		0.00	1.0		1		(0 3	4	4					
2021-22	Brown		11 11	11	11	3.17	65.1	1	57 2	29 2	23 16	6 52	271	252	11	1	4	7	1
2022-23	Brown		8 8	8	7	8.10	30.0		43 3	39 2	27 1	1 25	156	135	11	3	3	4	6
2023-24	Notre Dame		16 16	16	5	5.33	25.1		25 2	20 1	15 14	4 26	122	101	6		3	4	6
Totals			36 36	36	23	4.81	121.2	1	126 8	38 6	65 4 ⁻	1 106	553	492	28	4	10	15	13

			#	23 1	Fobey	y Mc	Done	ough ·	4 ga	nes (All ga	imes)								
Date Mar 19 Mar 28 Apr 10 Apr 21	Opponent WESTERN MICHIGAN at NC State BUTLER BOSTON COLLEGE	Pos p p *p p	AB 0 0 0) () () ()))	BI 2 0 0 0 0	2B 3I 0 0 0 0		000000000000000000000000000000000000000	0 0 0 0	0 0 0 0	0 0 0	SAC 0 0 0 0	0 0 0 0	GDP 0 0 0	K PO 0 0 0 1 0 1 0 1	A 1 0 0	E 0 0 0	Avg .000 .000 .000 .000
Totals 1gs 0<																				
#23 Tobey McDonough - 16 appearances (All games)																				
#23 Tobey McDonough - 16 appearances (All games) Date Opponent GS IP H R B B BK HB Score W-L SV ERA NP Feb 17 at RICE 1.0 1 0 0 STATE Date Opponent GS IP H R B BK HB Score W-L SV ERA NP Feb 17 at RICE 1.0 0 0 0 0 STATE Total RICE 1 0 0 1 STATE STATE N STATE STATE STATE STATE <th <="" colspan="2" state<="" td=""></th>																				
Feb 25 Mar 03	at FIU at Tennessee Tech	*	2.0 2.1	2 1	0 1	0	0	3 2	0	0	0 0	0	0	0	0	3-1 14-11	1-0 1-0	0	0.00	48
Mar 09 Mar 15	at Virginia Tech at Florida State	*	2.2 1.0	4 6	5 6	4 6	1	2	0	0	2	0	0	2	0	5-10 4-8	1-1 1-2	0	5.62	58 47
Mar 19	WESTERN MICHIGAN		1.1	2	1	1	0	1	1	Õ	Ó	Ó	Õ	Ó	Ŏ	16-11	1-2	Ŏ	10.45	27
Mar 28 Apr 07	at NC State CLEMSON		1.1 1.0	0 2	0	0	0	1	0	0	0	0	0	0	0	0-10 12-13	1-2 1-2	0	9.26 9.24	20 25
Apr 10	BUTLER	*	2.0	0	ò	Ó	ò	1	ŏ	ŏ	Ó	ŏ	ŏ	1	ŏ	11-2	1-2	ŏ	7.98	32
Apr 14	at North Carolina	*	0.1	2	2 0	0	1	1	0	0	0	1	0	0	0	3-10	1-2	0	7.80	22
Apr 17 Apr 21					0		1		•			•		•	•		2-2			42
Apr 26	WAKE FOREST		1.1	1	ŏ	0	2	1	1	0		0	0	Ó	Ó	3-4	2-2	0	5.40	34
A:				1	2			1	1								2-2			
Apr 21 BOSTON COLLEGE 3.1 0 0 1 2 0 0 0 0 0 13-0 2-2 0 5.75 42 Apr 26 WAKE FOREST 1.1 1 0 0 2 1 0 0 0 0 3.4 2-2 0 5.40 34 Apr 28 WAKE FOREST 0.2 1 2 0 1 0 0 0 0 0 8-7 2-2 0 6.04 18														0	0	4-3 15-8	2-2 3-2	0	5.79 5.33	15 41
Apr 28 Apr 30 <u>May 04</u>	at Michigan State PITTSBURGH		2.0	1																

IP: 5.2 (3/19/23 at Wake Forest)

Strikeouts: 10 (3/19/23 at Wake

Junior | LHP

Career Highs

Forest)

#24 JACK FINDLAY

À	Ď	
16 31	16 .1	5
-	-	

News & Notes

• Threw career-high 10 strikeouts in win over No. 4 Wake Forest (3/19/23)

- Recognized by Perfect Game as one of the top 50 sophomores in the country in 2023
- 2022 Perfect Game Second Team Freshman All-American
- 2022 Collegiate Baseball Freshman All-American
 - No. 61 on Perfect Game's Top-75 Freshmen List (2022)

CAREER SUMMARY

Year	avg	gp-gs	ab	r	h	2b	3b	hr	rbi	tb	slg%	bb	hbp	SO	gdp	ob%	sf	sh	sb-att		ро	а	е	fld%
2022	.000	0-0	0	0	0	0	0	0	0	0	.000	0	0	0	0	.000	0	0	0-0		0	3	2	.600
2023	.000	0-0	0	0	0	0	0	0	0	0	.000	0	0	0	0	.000	0	0	0-0		1	3	0	1.000
TOTAL	.000	0-0	0	0	0	0	0	0	0	0	.000	0	0	0	0	.000	0	0	0-0		1	6	2	.778
Year	era	w-l	арр	gs	cg	sho	sv	ip	h	r	er	bb	S 0	2b) 3b	hr		bf	bavg	wp	hbp	bk	sfa	sha
0000	1.89	6-2	19	8	0	0/0	4	47.2	29	12	10	15	53	2	0	4	18	7	.175	5	3	0	0	3
2022	1.09	0-2	13	0	0	0/0		47.4	23	14	10	10	55		. 0		10	1	.175	0	•			
2022 2023	3.79	0-2 4-2	10	5	0	0/0	0	40.1	35	18	17	11	54	13	. 0	4	17		.230	4	6	0	1	0

2023 GAME-BY-GAME (HAS NOT YET PLAYED IN 2024)

				#24	Jack I	Findla	ay - 3 (games	(All g	game	s)								
Date Mar 10 Mar 26 <u>Apr 02</u> Totals	Opponent at Georgia Tech LOUISVILLE-1 NORTH CAROLINA-1	Pos p *p 2gs	AB 0 0 0	R 0 0 0	H R 0 0 0	2 BI 2 0 0 0 0	0 (B HR) 0) 0) 0) 0	BB 0 0 0	SB 0 0 0	cs 0 0 0	HBP 0 0 0	SAC 0 0 0	SF 0 0 0	GDP 0 0 0	K PO 0 0 0 1 0 0 0 1	A 1 0 2 3	E 0 0 0	Avg .000 .000 .000 .000
On bas	On base pct000 • Slugging pct000 #24 Jack Findlay - 10 appearances (All games) Date Opponent GS IP H R ER BB SO 2B 3B HR WP BK HBP IBB Score W-L Sv ERA NP																		
	Date Opponent GS IP H R ER BB SO 2B 3B HR WP BK HBP IBB Score W-L Sv ERA NP																		
Date Feb 17 Feb 24 Mar 03 Mar 10 Mar 14 Mar 19 Mar 26 Apr 02 Apr 02 Apr 08 <u>Apr 15</u> Totals	Opponent at Lipscomb at UNC Greensboro at UAB at Georgia Tech vs Saint Joseph's at Wake Forest LOUISVILLE-1 NORTH CAROLINA-1 at Pitt at Clemson	GS * * * * 5	3.0 3.1 4.0 3.2 3.0 5.2 5.1 5.0 5.1 2.0	0 3 3 3 2	2 2 1 1 0 1 1 1 0 3 2 2 2 5 5	BB 3 0 0 1 0 0 2 2 2 1 11	so 7 5 6 4 3 10 9 6 2 2 5 4	2B 0 1 2 2 0 2 1 2 2 1 3	3B 0 0 0 0 0 0 0 0 0 0 0 0 0	HR 0 0 0 0 0 0 2 0 1 1 4	WP 0 1 0 0 0 0 0 1 0 0 0 1 4	вк 0 0 0 0 0 0 0 0 0 0 0 0 0 0	HBP 3 1 0 1 0 0 0 0 0 0 0 0 0 0 0 0 0 6	IBB 0 0 0 0 0 0 0 0 0 0 0 0 0 0 0	Score 4-5 6-5 7-2 4-7 6-3 3-1 5-4 2-5 5-9 1-5 43-46	W-L 0-0 2-0 2-0 3-0 4-0 4-1 4-1 4-2 4-2	Sv 0 0 0 0 0 0 0 0 0 0 0 0 0 0 0 0 0	ERA 6.00 4.26 2.61 2.65 1.99 2.57 2.73 2.82 3.79	67 47 55 55 43 93 93 100

Senior | LHP

Career Highs

#25 RYAN LYNCH



News & Notes

• Earned the win in the 13-10 series finale victory at Rice (2/18/24).

• Recorded six strikeouts across 2.0 IP against Northwestern at Wrigley (5/16/23)

• Pitched a career-high 2.1 innings, recording a career-high three strikeouts against Louisville (3/26/23)

IP: 2.1 (3/26/23 vs. Louisville) Strikeouts: 6 (5/16/23 vs. Northwestern)

CAREER SUMMARY

Year	avg	gp-gs	ab	r	h	2b	3b	hr	rbi	tb	slg%	bb	hbp	SO	gdp	ob%	sf	sh	sb-att		ро	а	е	fld%
2024	.000	0-0	0	0	0	0	0	0	0	0	.000	0	0	0	0	.000	0	0	0-0		0	0	1	.000
TOTAL	.000	0-0	0	0	0	0	0	0	0	0	.000	0	0	0	0	.000	0	0	0-0		0	0	1	.000
Year	era	w-l	app	gs	cg	sho	sv	ip	h		er	bb	S0	2b) 3b	hr		bf	bavg	wp	hbp	bk	sfa	sha
2021	27.00	0-0	1	0	0	0/0	0	0.2	1	2	2	3	1	1	0	0		6	.333	3	0	0	0	0
2022	99.00	0-0	1	0	0	0/0	0	0.0	2	2	2	0	0	C	0	1		2 1	1.000	0	0	0	0	0
2023	9.00	0-1	15	0	0	0/1	1	11.0	15	11	11	4	19	C) 1	4	5	i1	.326	2	1	0	0	0
2024	9.00	1-0	7	0	0	0/0	0	2.0	5	3	2	1	2	C	0	2	1	2	.500	1	0	0	1	0
TOTAL	11.20	1-1	24	0	0	0/1	1	13.2	23	18	17	8	22	1	1	7	7	'1	.377	6	1	0	1	0

2024 GAME-BY-GAME

				#25	Ry	an Ly	nch -	· 1 ga	ame (All ga	imes))									
Date Apr 14	Opponent at North Carolina	Pos p	AB 0	R 0	н 0	RBI 0	2B 0	3В 0	hr 0	BB 0	SB 0	cs 0	нвр 0	sac 0	SF 0	GDP 0	к 0	РО 0	A 0	Е 1	Avg .000
Totals		0gs	0	0	0	0	0	0	0	0	0	0	0	0	0	0	0	0	0	1	.000

On base pct. .000 • Slugging pct. .000

#25 Ryan Lynch - 7 appearances (All games)

Date Feb 18	Opponent at RICE	GS	IР 0.2	н 0	R 0	er 0	вв 0	so 0	2B 0	3В 0	hr 0	WР 0	вк 0	нвр 0	ІВВ 0	Score 13-10	W-L 1-0	Sv 0	ERA 0.00	NP 8
Mar 08	at Virginia Tech		0.0	1	1	1	0	0	0	0	1	0	0	0	0	3-11	1-0	0	13.50	5
Mar 13	at Radford		0.1	2	1	1	0	0	0	0	1	0	0	0	0	11-6	1-0	0	18.00	3
Mar 28	at NC State		0.0	1	0	0	0	0	0	0	0	0	0	0	0	0-10	1-0	0	18.00	2
Apr 07	CLEMSON		0.1	0	0	0	0	0	0	0	0	0	0	0	0	12-13	1-0	0	13.50	4
Apr 10	BUTLER		0.2	1	0	0	0	2	0	0	0	0	0	0	0	11-2	1-0	0	9.00	10
<u>Apr 14</u>	at North Carolina		0.0	0	1	0	1	0	0	0	0	1	0	0	0	3-10	1-0	0	9.00	5
Totals		0	2.0	5	3	2	1	2	0	0	2	1	0	0	0	53-62	1-0	0	9.00	-

#26 CADEN SPIVEY



Sophomore | RHP

Strikeouts: 4 (2x, MR 3/12/24 at

IP: 4.2 (4/30/23 vs FSU)

Career Highs

Radford)

News & Notes

- Started the first game of the season for the Irish (2/16/24 at Rice).
 - Made his first start vs. Valpo (4/18/23)
- Made his debut at Georgia Tech (3/11/23)

CAREER SUMMARY

Year	avg	gp-gs	ab	r	h	2b	3b	hr	rbi	tb	slg%	bb	hbp	so	gdp	ob%	sf	sh	sb-att		ро	а	е	fld%
2023	.000	0-0	0	0	0	0	0	0	0	0	.000	0	0	0	0	.000	0	0	0-0		1	4	2	.714
2024	.000	0-0	0	0	0	0	0	0	0	0	.000	0	0	0	0	.000	0	0	0-0		0	4	0	1.000
TOTAL	.000	0-0	0	0	0	0	0	0	0	0	.000	0	0	0	0	.000	0	0	0-0		1	8	2	.818
Year	era	w-l	арр	gs	cg	sho	sv	ip	h		r er	bb) SO	2b) 3b	hr		bf	bavg	wp	hbp	bk	sfa	sha
2023	4.11	4-1	15	1	0	0/1	0	35.0	34	1	9 16	12	25	8	0	5	15	54	.252	4	6	1	1	0
2024	8.31	1-1	13	3	0	0/0	0	26.0	37	24	4 24	18	3 23	4	. 0	2	13	37	.330	0	4	0	2	1
TOTAL	5.90	5-2	28	4	0	0/1	0	61.0	71	4	3 40	30) 48	12	0	7	29	91	.287	4	10	1	3	1

				#26	6 Ca	den S	Spive	ey - 3 g	ames	i (All g	game	es)								
Date Feb 16 Mar 22 <u>Apr 06</u> Totals	Opponent at RICE MIAMI CLEMSON	Pos *p p p 1gs	AE C C C) () () () () () (HR 0 0 0	BB 0 0 0	SB 0 0 0	cs 0 0 0	HBP 0 0 0	SAC 0 0 0	SF 0 0 0	GDP 0 0 0	K PO 0 0 0 0 0 0 0 0 0 0	A 1 2 4	E 0 0 0	Avg .000 .000 .000 .000
Apr 06 CLEMSON p 0 <t< td=""></t<>																				
		GS * * 3	P 3.0 3.0 2.0 3.0 1.0 2.2 2.1 4.0 1.2 0.2 2.0 0.2 26.0	3353203645102	R 129 12002 13003 24	ER 1 2 9 1 2 0 0 2 1 3 0 0 3 24	BB 1 2 3 1 0 0 2 1 2 1 3 18	so 1 3 0 4 4 2 2 2 2 2 0 1 0 23												61 50 35 53 53 53 53 53 54 17 69 69 69 48 69 522 33

#27 JACK RADEL



Freshman | RHP

News & Notes

• Earned his first-career win in the 3-1 victory on 2/25/24 at FIU IP: 5.1 (4/27/24 vs. No. 8 Wake • Made his first-career appearance 2/18/24 at Rice. Forest) • Two-time All-State selection Strikeouts: 6 (4/13/24 at North • Two-time All-Conference selection in baseball and an All-Conference selection in basketball Carolina) • Played in the 2017 Little League World Series

CAREER SUMMARY

Year	avg	gp-gs	ab	r	h	2b	3b	hr	rbi	tb	slg%	bb	hbp	so	gdp	ob%	sf	sh	sb-att		ро	а	е	fld%
2024	.000	0-0	0	0	0	0	0	0	0	0	.000	0	0	0	0	.000	0	0	0-0		1	3	0	1.000
TOTAL	.000	0-0	0	0	0	0	0	0	0	0	.000	0	0	0	0	.000	0	0	0-0		1	3	0	1.000
Year	era	w-l	app	gs	cg	sho	sv	ip	o h		r er	bb	so	2b	3b	hr		bf	bavg	wp	hbp	bk	sfa	sha
2024	4.10	4-2	13	9	0	0/0	0	48.1	49	2	2 22	18	37	4	2	7	2′	11	.266	0	5	2	2	2
2024	4.10	- L																						

Date Opponent Pos AB R H RBI 2B 3B HR BB SB CS HBP AC SF GDP K PO A E Avg Mar 17 at Florida State *p 0			#2	7 Jack	Radel - 4 g	games (All game	s)				
On base pct000 • Slugging pct000 #27 Jack Radel - 13 appearances (All games) #27 Jack Radel - 13 appearances (All games) Date Opponent GS IP H R ER BB SO 2B 3B HR WP BK HBP IBB Score W-L Sv ERA NP Feb 18 at RICE Feb 18 at RICE GS IP H R ER BB SO 2B 3B HR WP BK HBP IBB Score W-L Sv ERA NP Feb 25 at FIU JO 0 0 0 0 0 0 0 0 0 0 0 0 0 0 0 0 0 0 0	Mar 08 at Virginia Tech Mar 17 at Florida State Apr 20 BOSTON COLLEGE May 04 PITTSBURGH	р *р *р *р	0 0 0 0 0 0 0 0	0 0 0	0 0 0 0 0 0 0 0	0 0 0 0 0 0 0 0	0 0	0 0 0	0 0 0 0 0 0 0 0 0	0 0 0 1 0 0 0 0	1 0 0 0 1 0 1 0	.000 .000 .000 .000
#27 Jack Radel - 13 appearances (All games) Date Opponent GS IP H R ER BB SO 2B 3B HR WP BK HBP IBB Score W-L Sv ERA NP Feb 18 at RICE 1.1 4 1 1 0 0 0 0 0 0 13.10 0-0 0 6.75 28 Feb 25 at FIU 3.0 1 0 0 2 0 1 0 0 1.0 3.1 1-0 0 2.08 36 Mar 03 at Tennessee Tech 3.0 3 0 0 3 1 0 0 1 1 1.0 1.1 1.0 1.123 49 Mar 03 at Virginia Tech 2.0 4 4 2 1 0 1 0 3.41 1.0 0 1.1 1.23 49 Mar 12 at Radford * 3.0 1 0 0 0 0 0 0<		-	0 0	U	0 0	0 0	0 0	0 0	0 0 0	0 1	5 0	.000
Date Opponent GS IP H R ER BB SO 2B 3B HR WP BK HBP IBB Score W-L Sv ERA NP Feb 18 at RICE 1.1 4 1 1 1 0 0 0 0 0 0 13-10 0-0 0 67.5 28 Feb 25 at FIU 3.0 1 0 0 2 0 1 0 0 1 0 3.1 1 0 0 0 1 0 3.1 1 0 0 0 1 0 1.1 0 1.23 49 Mar 03 at Tennessee Tech 3.0 1 0 0 0 0 0 0 1 0 3.11 1 0 1 0 0 1.0 0 1.0 3.4 2.0 0 3.31 44 Mar 23			"o= 1				<i></i>	,				
Feb 18 at RICE 1.1 4 1 1 1 0 0 0 0 0 13-10 0-0 0 6.75 28 Feb 25 at FIU 3.0 1 0 0 0 2 0 1 0 0 0 1 0 3.1 1 0 0 0 1 0 3.1 1 0 0 0 1 0 3.1 1 0 0 0 1 0 3.1 1 0 0 0 1 0 1.1 1 1 0 0 0 1 0 3.1 1 0 0 0 1 0 1.1 1 1 0 0 0 1 0 3.1 1 0 0 0 1 1 1 1 0 0 0 1 1 1 1 0 0 0 1 1 1 1 1 0 0 1 1 1 1 1 1			#27 J	ack Rad	lel - 13 apj	pearanc	es (All ga	ames)				
	Feb 18at RICEFeb 25at FIUMar 03at Tennessee TechMar 08at Virginia TechMar 12at RadfordMar 17at Florida StateMar 23MIAMIMar 29at NC StateApr 06CLEMSONApr 13at North CarolinaApr 20BOSTON COLLEGEApr 27WAKE FORESTMay 04PITTSBURGH	1 33 22 * 3 * 4 * 4 * 4 * 4 * 4 * 5 * 5 * 5 * 4	$\begin{array}{cccccccccccccccccccccccccccccccccccc$	$\begin{array}{cccccccccccccccccccccccccccccccccccc$	1 0 2 3 2 0 4 1 3 2 3 6 0 2 2 3 1 0 5 5 5 2	0 0 1 0 0 0 0 0 1 0 1	$\begin{array}{cccc} 0 & 0 \\ 1 & 0 \\ 0 & 0 \\ 1 & 0 \\ 0 & 0 \\ 0 & 0 \\ 0 & 0 \\ 0 & 0 \\ 0 & 2 \\ 0 & 2 \\ 0 & 1 \\ 0 & 0 \\ 0 & 1 \end{array}$	$\begin{array}{cccc} 0 & 0 \\ 0 & 0 \\ 0 & 1 \\ 0 & 0 \\ 0 & 0 \\ 0 & 0 \\ 0 & 0 \\ 0 & 0 \\ 0 & 0 \\ 0 & 1 \\ 0 & 0 \\ 0 & $	$\begin{array}{cccccccccccccccccccccccccccccccccccc$) 0-0 1-0 1-0 2-0 2-0 2-0 2-0 2-1 2-2 3-2 4-2 4-2	$ \begin{array}{cccccccccccccccccccccccccccccccccccc$	28 36 49 50 46 76 62 76 836 895 68

#28 TONY LINDWEDEL



Senior | C

News & Notes

Made his first-career start at Rice (2/16/24).

• Hit his first career home run against No. 4 Wake Forest (3/18/23)

Career Highs Runs: 2 (2/25/22 vs. Marist) RBI: 2 (3/18/23 at Wake Forest)

CAREER SUMMARY

Year	avg	gp-gs	ab	r	h	2b	3b	hr	rbi	tb	slg%	bb	hbp	SO	gdp	ob%	sf	sh	sb-att	ро	а	е	fld%
2022	.500	7-0	4	3	2	1	0	0	1	3	.750	1	0	1	0	.600	0	0	0-0	12	0	0	1.000
2023	.333	4-0	3	2	1	0	0	1	2	4	1.333	0	0	1	0	.333	0	0	0-0	1	0	0	1.000
2024	.038	22-9	26	3	1	0	0	0	1	1	.038	4	2	10	0	.219	0	0	1-1	71	10	0	1.000
TOTAL	.121	33-9	33	8	4	1	0	1	4	8	.242	5	2	12	0	.275	0	0	1-1	84	10	0	1.000

2024 GAME-BY-GAME

			#2	28 To	ony l	Lindw	vedel	- 22	game	es (Al	l gan	nes)								
Date	Opponent	Pos	AB	Ŗ	H	RBI	2B	3B	HR	BB	SB	CS HBF	SAC	SF	GDP	Ķ	PO	A	E	Avg
Feb 16	at RICE	*C	2	1	Q	0	0	0	0	1	0	0 1	0	0	0	1	5	2	0	.00Ō
Feb 18	at RICE	*с	2	0	0	0	0	0	0	0	0	0 () ()	0	0	2	3	0	0	.000
Feb 23	at FIU	С	0	0	0	0	0	0	0	0	0	0 () ()	0	0	0	0	0	0	.000
Feb 24	at FIU-1	*с	2	0	0	0	0	0	0	0	0	0 () ()	0	0	2	2	0	0	.000
Mar 08	at Virginia Tech	С	0	0	0	0	0	0	0	0	0	0 () ()	0	0	0	0	0	0	.000
Mar 09	at Virginia Tech	С	0	0	0	0	0	0	0	0	0	0 () ()	0	0	0	0	0	0	.000
Mar 10	at Virginia Tech	*с	2	0	0	0	0	0	0	0	0	0 () ()	0	0	0	7	0	0	.000
Mar 12	at Radford	*C	4	1	1	1	0	0	0	0	0	0 () ()	0	0	0	8	1	0	.083
Mar 13	at Radford	*с	2	0	0	0	0	0	0	0	0	0 1	0	0	0	1	6	1	0	.071
Mar 15	at Florida State	*с	2	0	0	0	0	0	0	0	0	0 () ()	0	0	1	4	0	0	.062
Mar 23	MIAMI	С	0	0	0	0	0	0	0	0	0	0 () ()	0	0	0	0	1	0	.062
Apr 05	CLEMSON	С	0	0	0	0	0	0	0	0	0	0 () ()	0	0	0	0	1	0	.062
I Apr 10	BUTLER	*с	2	1	0	0	0	0	0	2	1	0 () ()	0	0	0	11	3	0	.056
I Apr 16	VALPARAISO	pr/c	1	0	0	0	0	0	0	0	0	0 0) ()	0	0	0	3	0	0	.053
I Apr 19	BOSTON COLLEGE	ċ	0	0	0	0	0	0	0	0	0	0 0) ()	0	0	0	0	0	0	.053
I Apr 20	BOSTON COLLEGE	С	0	0	0	0	0	0	0	0	0	0 () ()	0	0	0	2	0	0	.053
Apr 21 Apr 24	BOSTON COLLEGE	С	1	0	0	0	0	0	0	0	0	0 0) ()	0	0	0	3	0	0	.050
Apr 24	CENTRAL MICHIGAN	С	0	0	0	0	0	0	0	0	0	0 0) ()	0	0	0	1	0	0	.050
I Apr 27	WAKE FOREST	*с	3	0	0	0	0	0	0	1	0	0 () ()	0	0	2	10	1	0	.043
I Apr 28	WAKE FOREST	С	1	0	0	0	0	0	0	0	0	0 () ()	0	0	1	3	0	0	.042
May 04	PITTSBURGH	С	1	0	0	0	0	0	0	0	0	0 () ()	0	0	0	1	0	0	.040
May 05	PITTSBURGH	С	1	0	0	0	0	0	0	0	0	0 0) ()	0	0	0	2	0	0	.038
Totals		9gs	26	3	1	1	0	0	0	4	1	0 2	2 0	0	0	10	71	10	0	.038

On base pct. .219 • Slugging pct. .038



#31 KEENAN MORK

	Freshman RHP Career Highs IP: 2.0 (3/3/24 at Tennessee Tech) K: 1 (3/3/24 at Tennessee Tech)	 News & Notes Made his first-career appearance 2/24/24 at FIU in the first game of the doubleheader 2023, 2022 First Team All-Conference 2023 Second Team All-State, 2022 First Team All-State 2022 Pitcher of the Year Senior year posted a .35 ERA, 16 hits, 2 earned runs, 75 strikeouts, 17 walks, 39.0 innings pitched
A A		 Senior year posted a .35 ERA, 16 hits, 2 earned runs, 75 strikeouts, 17 walks, 39.0 innings pitched Played summer ball with Great Lakes Baseball Academy, receiving Workhorse of the Year award

CAREER SUMMARY

Year	avg	gp-gs	ab	r	h	2b	3b	hr	rbi	tb	slg%	bb	hbp	so	gdp	ob%	sf	sh	sb-att		ро	а	е	fld%
2024	.000	0-0	0	0	0	0	0	0	0	0	.000	0	0	0	0	.000	0	0	0-0		1	0	0	1.000
TOTAL	.000	0-0	0	0	0	0	0	0	0	0	.000	0	0	0	0	.000	0	0	0-0		1	0	0	1.000
Year	era	w-l	app	gs	cg	sho	sv	ip) ł	h	r e	r b	b so	21	o 3b	hr		bf	bavg	wp	hbp	bk	sfa	a sha
2024	3.00	1-1	3	0	0	0/0	0	3.0) ()	1	1	4 1	() (0		14	.000	0	1	0	C) 1
TOTAL	3.00	1-1	3	0	0	0/0	0	3.0) ()	1	1	4 1	(0 0	0		14	.000	0	1	0	C) 1

				#3	1 K	eena	ın Mo	ork - 1	gam	e (All	gam	es)									
Date <u>Mar 03</u> Totals	Opponent at Tennessee Tech	Pos p Ogs	АВ 0 0	R 0 0	. (H R))	BI 2 0 0	2 B 3 0 0	B HI 0 (0 (R В)	3 S I)	s cs 0 0 0 0	нвр 0 0	SAC 0	SF 0	GDP 0	к 0 0	PO 1	A 0	Е 0 0	Avg .000 .000
On base	pct000 • Slugging pct.	.000	щ	34 14	·	14		2			(
			#	31 K	een	an w	ork -	з ар	peara	nces	(All (games)								
Date Feb 24	Opponent at FIU-1	GS	IР 0.1	н 0	R 0	er 0	ВВ 0	so 0	2B 0	3B 0	HR 0	WP	вк 0	НВР 0	IBB 0	Score 8-10	0	/-L -0	Sv 0	ERA 0.00	NP 8
Mar 03 Apr 24	at Tennessee Tech CENTRAL MICHIGAN		2.0 0.2	0	0 1	1	3	0	0 0	0 0	0	0	0	0 1	0 0	14-11 0-2		-0 -1	0 0	0.00 3.00	31 24
Totals		0	3.0	0	1	1	4	1	0	0	0	0	0	1	0	22-23	1	-1	0	3.00	-

#32 MATT BEDFORD



Junior | RHP

News & Notes

- Made his first career start at Saint Joseph's (3/14/23)
- Threw a career-high four strikeouts in the win over UNCG (2/26/23)
- Made his first career appearance against Michigan State (5/10/22)
- Missed the 2021 season due to injury

Strikeouts: 7 (3/22/24 vs. Miami)

IP: 5.2 (4/26/24 vs. No. 8 Wake

Career Highs

Forest)

CAREER SUMMARY

Year	avg	gp-gs	ab	r	h	2b	3b	hr	rbi	tb	slg%	bb	hbp	SO	gdp	ob%	sf	sh	sb-att		ро	а	е	fld%
2022	.000	0-0	0	0	0	0	0	0	0	0	.000	0	0	0	0	.000	0	0	0-0		0	1	0	1.000
2023	.000	0-0	0	0	0	0	0	0	0	0	.000	0	0	0	0	.000	0	0	0-0		1	3	0	1.000
2024	.000	0-0	0	0	0	0	0	0	0	0	.000	0	0	0	0	.000	0	0	0-0		2	6	1	.889
TOTAL	.000	0-0	0	0	0	0	0	0	0	0	.000	0	0	0	0	.000	0	0	0-0		3	10	1	.929
Year	era	w-l	app	gs	cg	sho	sv	ip	h		r er	bb) SO	2b	3b	hr		bf	bavg	wp	hbp	bk	sfa	sha
2022	6.10	1-0	10	0	0	0/2	0	10.1	15	÷	77	4	13	1	0	0	į	50	.341	3	2	0	0	0
2023	6.86	1-3	14	2	0	0/1	0	21.0	24	18	8 16	11	18	6	2	2	1()2	.282	5	5	1	1	0
2024	4.91	2-6	13	13	0	0/0	0	51.1	47	3	1 28	23	34	14	3	6	22	26	.244	3	7	0	1	2
TOTAL	5.55	4-9	37	15	0	0/3	0	82.2	86	5	6 51	38	65	21	5	8	3	78	.267	11	14	1	2	2

				<u></u>		-4 P	م مالا م			/ 4 11		-)								
				#3	52 Ma			rd - 6 (games		-									
Date Feb 18 Mar 01 Mar 05 Mar 10 Mar 22 <u>Apr 26</u> Totals	Opponent at RICE at Tennessee Tech PURDUE at Virginia Tech MIAMI WAKE FOREST	Pos *p *p *p *p 6gs				0 0 0 0 0	BI 2 0 0 0 0 0 0 0 0		B HR 0 0 0 0 0 0 0 0 0 0 0 0 0 0 0 0 0 0 0 0 0 0 0 0	BB 0 0 0 0 0 0	SB 0 0 0 0 0 0	cs 0 0 0 0 0 0	HBP 0 0 0 0 0 0	SAC 0 0 0 0 0 0 0	SF 0 0 0 0 0 0	GDP 0 0 0 0 0 0 0	K PO 0 0 0 1 0 0 0 1 0 0 0 2	A 1 2 0 2 6	E 0 0 1 0 0	Avg .000 .000 .000 .000 .000 .000
On base	epct000 • Slugging pct	000																		
			#	#32 N	/latt E	Bedfo	ord -	13 ap	pearar	ices (All ga	ames))							
Date Feb 18 Feb 24 Mar 05 Mar 10 Mar 16 Mar 22 Mar 28 Apr 05 Apr 12 Apr 19 Apr 26 <u>May 03</u> Totals	Opponent at RICE at FIU-2 at Tennessee Tech PURDUE at Virginia Tech at Florida State MIAMI at NC State CLEMSON at North Carolina BOSTON COLLEGE WAKE FOREST PITTSBURGH	GS * * * * * * * * * * * * * *	IP 3.0 4.0 3.0 2.1 4.0 4.1 3.2 4.2 3.2 5.0 5.2 5.0 51.1	H 4 3 1 2 3 3 4 6 2 7 4 2 6 47	R 4 2 0 0 4 2 1 5 0 7 2 1 3 31	ER 3 2 0 0 4 2 1 5 0 7 1 0 3 28	BB 2 1 1 2 2 0 1 1 3 1 2 3 4 23	so 1 3 3 0 1 4 7 1 5 1 0 3 5 34	2B 1 0 0 0 4 3 1 2 2 0 1 14	3B 0 0 2 1 0 0 0 0 0 0 0 0 0 0 3	HR 1 0 0 0 1 1 0 0 0 0 0 0 6	WP 0 0 0 0 0 0 0 0 0 0 0 0 0 0 0 3	ВК 00 00 00 00 00 00 00 00 00 00	HBP 0 0 0 0 3 1 0 2 0 0 0 0 1 0 0 7	IBB 0 1 0 0 0 0 0 0 0 0 0 0 0 0 0 1	Score 13-10 5-10 14-3 11-2 8-11 2-4 6-2 0-10 3-7 0-13 14-3 3-4 1-3 80-82	W-L 0-0 0-1 1-1 1-2 1-3 1-3 1-4 1-4 1-5 2-5 2-5 2-6 2-6	Sv 0 0 0 0 0 0 0 0 0 0 0 0 0 0 0 0 0 0	ERA 9,00 6,43 4,50 5,28 5,12 4,56 5,50 4,78 6,06 5,53 4,86 4,91 4,91	47 65 39 50 46 54 67 53 76 65 73

#33 RADEK BIRKHOLZ

• Earned the win in the season-opener 3-1 victory over Rice (2/16/24)

• Named to the NCBWA Stopper of the Year Award Watch List (2024)



News & Notes

Career Highs IP: 4.0 (4/29/22 vs. BC) Strikeouts: 7 (4/29/22 vs. BC)

Junior | RHP

• Set a career high with 4.0 innings pitched and 7 strikeouts against Boston College (4/29/22)

- Made his collegiate debut against Monmouth (2/26/22~1)
- 2021 Gatorade Colorado Player of the Year

CAREER SUMMARY

Year	avg	gp-gs	ab	r	h	2b	3b	hr	rbi	tb	slg%	bb	hbp	SO	gdp	ob%	sf	sh	sb-att		ро	а	е	fld%
2022	.000	0-0	0	0	0	0	0	0	0	0	.000	0	0	0	0	.000	0	0	0-0		1	1	0	1.000
2023	.000	0-0	0	0	0	0	0	0	0	0	.000	0	0	0	0	.000	0	0	0-0		5	4	0	1.000
2024	.000	0-0	0	0	0	0	0	0	0	0	.000	0	0	0	0	.000	0	0	0-0		0	1	0	1.000
TOTAL	.000	0-0	0	0	0	0	0	0	0	0	.000	0	0	0	0	.000	0	0	0-0		6	6	0	1.000
Year	era	w-l	арр	gs	cg	sho	sv	ip	h		r er	bb	s0	2b) 3b	hr		bf	bavg	wp	hbp	bk	sfa	sha
2022	4.98	1-0	21	1	0	0/0	0	21.2	24	10	5 12	14	29	6	i 0	2	1()5	.282	0	3	0	2	1
2023	4.91	2-3	18	4	0	0/0	1	44.0	39	2	9 24	18	35	10) 1	6	19	96	.232	4	7	0	3	0
2024	4.67	3-0	9	0	0	0/0	0	17.1	10	9	99	17	20	1	1	2	-	78	.175	1	2	0	0	2
TOTAL	4.88	6-3	48	5	0	0/0	1	83.0	73	54	4 45	49	84	17	2	10	3	79	.235	5	12	0	5	3

				#33	Rad	lek B	Birkho	olz - 1	game	e (All	game	es)								
Date Mar 01	Opponent at Tennessee Tech	Pos p	AE) ()	0	RB C) ()	0	hr 0	вв 0	SB 0	0	0	sac 0	0	GDP 0	к ро 0 0	A 1	Е 0	Avg .000
Totals		0gs	C) ()	0	C) 0	0	0	0	0	0	0	0	0	0	0 0	1	0	.000
On base	pct000 • Slugging pct	000																		
			#:	33 Ra	dek l	Birkł	10lz -	9 app	earar	nces ((All g	ames)							
Date Feb 16 Feb 23 Mar 01 Mar 05	Opponent at RICE at FIU at Tennessee Tech PURDUE	GS	IP 3.0 2.1 3.0 2.0	н 0 1 2 3 2	R 02321	er 0 2 3 2	BB 1 3 3 2	so 3 4 2 2	2B 0 0 1	3B 0 0 0	HR 0 1 1	WP 0 0 0	0 0 0	0 1 0	IBB 0 0 0	Score 3-1 13-4 14-3 11-2	W-L 1-0 1-0 2-0 2-0	Sv 0 0 0	ERA 0.00 3.38 5.40 6.10	NP 42 48 47 50
Mar 10 Mar 13 Mar 16	at Virginia Tech at Radford at Florida State		1.2 1.0 1.0	2 1	1 0 0	1 0	2 0	1 3	0 0	1 0	0 0 0	0 0 0	0 0 0 0	0 0 0 0	0 0 0	8-11 11-6 2-4	2-0 2-0 2-0	0 0 0 0	6.00 5.54 5.14	27 18 19
Mar 19 Mar 24 Totals	WESTERN MICHIGAN MIAMI	0	2.0 <u>1.1</u> 17.1	0 0 10	0 1 9	0 1 9	3 1 17	3 1 20	0	0	0	0	0	0 1 2	0	16-11 10-12 88-54	3-0 <u>3-0</u> 3-0	0 0 0	4.50 <u>4.67</u> 4.67	
10(013		U	17.1	10	5	5	11	20	1		L		0	L	0	00-04	0-0	U	т.0 <i>1</i>	

#34 NATE HARDMAN

Graduate Student RHI Career Highs IP: 3.1 (3/8/23 at Vandert Strikeouts: 5 (2x, MR 5/7 Bradley)	 Made his first appearance in an Irish uniform 2/16/24 at Rice, earning two saves on the weekend - 2/16 and 2/17 Named to the NCBWA Stopper of the Year Award Watch List (2024 and 2023) Transfer from Evansville (2022-23). Also on the roster at St. Louis University (2020) and Lincoln Land Community.
ACE	

Year	Team	GP G	Ар	p GS	S ERA IF	>	CG H	R	ER	BB	so	SHO BF	P-OAB	2B-A	3B-A	Bk	HR-A	WP	ΗВ	BB
2021-22	Evansville	24 2	4 2	24	5.02 2	8.2	22	21	16	22	26	134	107	3	1	1	5	10	4	
2022-23	Evansville	30 3	0 3	0	5.21 3	8.0	33	24	22	19	52	172	147	8	1	1	1	5	5	3
2023-24	Notre Dame	22 2	2 2	2	4.94 2	27.1	25	16	15	9	25	116	102	5			6		2	2
Totals		76 7	6 7	6	5.07 9	4.0	80	61	53	50	103	422	356	16	2	2	12	15	11	5

				#34	Nate	Hardn	nan - 7 g	games	s (All	game	es)									
Date Mar 02 Mar 10 Mar 13 Mar 24 Apr 05 Apr 14 <u>Apr 20</u> Totals On base	Opponent at Tennessee Tech at Virginia Tech at Radford MIAMI CLEMSON at North Carolina BOSTON COLLEGE	Pos p p p p p p o gs .000	AB 0 0 0 0 0 0 0	R 0 0 0 0 0 0	H 0 0 0 0 0 0	RBI 0 0 0 0 0 0 0	2B 3B 0 0 0 0 0 0 0 0 0 0 0 0 0 0 0 0 0 0 0 0 0 0 0 0	0 0 0 0 0 0	BB 0 0 0 0 0 0 0	SB 0 0 0 0 0 0 0	cs 0 0 0 0 0 0 0	HBP 0 0 0 0 0 0 0	SAC 0 0 0 0 0 0 0	SF 0 0 0 0 0 0	GDP 0 0 0 0 0 0 0	K 0 0 0 0 0 0	PO 0 1 0 0 0 0 1 2	A 1 1 1 1 5	E 0 0 0 0 0 0	Avg .000 .000 .000 .000 .000 .000 .000
			#34	4 Nat	e Haro	dman	- 22 apj	peara	nces	(All g	ames	5)								
Date Feb 16 Feb 24 Mar 02 Mar 03 Mar 10 Mar 13 Mar 13 Mar 19 Mar 24 Mar 28 Apr 05 Apr 07 Apr 12 Apr 14 Apr 16 Apr 20 Apr 24 Apr 27 Apr 28 Apr 30 May 04 <u>May 05</u> Totals	Opponent at RICE at RICE at RICE at FIU-1 at Tennessee Tech at Tennessee Tech at Virginia Tech at Radford WESTERN MICHIGAN MIAMI at NC State CLEMSON CLEMSON at North Carolina at North Carolina at North Carolina VALPARAISO BOSTON COLLEGE CENTRAL MICHIGAN WAKE FOREST WAKE FOREST at Michigan State PITTSBURGH PITTSBURGH	GS	IP 1.0 1.1 1.0 1.0 1.0 2.0 1.2 1.0 1.1 1.1 1.1 1.1 1.1 1.1 1.1 1.1 1.1 1.0	015102221103111110022200	0 (0 0 (0 3 2 0 (0 1 0 0 (0 1 0 0 (0 0 0 0 (0 0 0 0 0 0 0 0 0 0 0 0 0	$\begin{array}{cccccccccccccccccccccccccccccccccccc$	0 0 0 2 1 1 2 1 1 0 2 2 2 1 2 2 1 2 2	2B 0 1 1 0 0 0 0 0 0 0 0 0 0 0 0 0	3B 0 0 0 0 0 0 0 0 0 0 0 0 0 0 0 0 0 0 0	HR 0010010001000100001000010000000000000	WP 00 00 00 00 00 00 00 00 00 00 00 00 00	BK 00 00 00 00 00 00 00 00 00 00 00 00 00	HBP 0 0 0 0 0 0 0 0 0 0 0 0 0 0 0 0 0 0 0	IBB 00 00 00 00 00 00 00 00 00 00 00 00 0	Score 3-1 9-5 8-10 15-11 14-11 8-11 11-6 16-12 0-10 3-7 12-13 0-13 3-10 7-6 9-4 0-2 11-3 8-7 4-3 15-8 <u>8-6</u> 174-17	1- 1-	$\overline{0}$	s v12223333333333444444455	ERA 0.00 3.86 10.80 9.00 7.45 6.57 6.59 6.60 6.06 5.71 5.89 5.59 4.96 4.44 5.33 5.13 4.94 4.94	$\begin{array}{c} 10\\ 239\\ 11\\ 90\\ 222\\ 25\\ 129\\ 232\\ 225\\ 129\\ 232\\ 214\\ 156\\ 216\\ 14\\ 14\end{array}$

#39 HAGAN WARD


Freshman RHP	News & Notes
IP: 2.0 (3/13/24 at Radford)	 Made his first-career appearance on 2/24/24 at FIU in the second game of the doubleheader 4x Varsity Baseball letters 3x All-League Team Tossed 106 innings throughout his career, managing a 1.25 ERA and only 31 walks. Played for New England Ruffnecks No. 268 overall recruit per Perfect Game

CAREER SUMMARY

Year	era	w-l	app	gs	cg	sho	sv	ip	h	r	er	bb	so	2b	3b	hr	bf	bavg	wp	hbp	bk	sfa	sha
2024	12.60	0-0	4	1	0	0/0	0	5.0	7	7	7	2	4	2	0	1	23	.350	2	1	1	0	0
TOTAL	12.60	0-0	4	1	0	0/0	0	5.0	7	7	7	2	4	2	0	1	23	.350	2	1	1	0	0

				#39	Haga	an W	ard -	4 app	earan	ces (All ga	mes)								
Date Feb 24	Opponent at FIU-2	GS	IР 1.2	н 3	R 3	er 3	вв 0	so 1	2B 1	3В 0	HR 1	WP 0	вк 0	HBP 1	ІВВ 0	Score 5-10	w- L 0-0	Sv 0	ERA 16.20	NР 31
Mar 13	at Radford		2.0	2	1	1	1	1	0	0	0	1	0	0	0	11-6	0-0	0	9.82	32
Mar 19	WESTERN MICHIGAN	*	0.1	2	3	3	1	1	1	0	0	1	1	0	0	16-11	0-0	0	15.75	23
<u>Apr 14</u>	at North Carolina		1.0	0	0	0	0	1	0	0	0	0	0	0	0	3-10	0-0	0	12.60	11
Totals		1	5.0	7	7	7	2	4	2	0	1	2	1	1	0	35-37	0-0	0	12.60	-

#40 AIDAN KRUPP



News & Notes

2020 Central Region Honorable Mention Preseason Underclass All American
 2019 WWBA Underclass World Championship All Tournament Team

- 2017 14U National Championship All Tournament Team
- Played club for Rake City (2014-20)
- Won the 2019 Wilson Premier Championships in Arizona

CAREER SUMMARY

Year	avg	gp-gs	ab	r	h	2b	3b	hr	rbi	tb	slg%	bb	hbp	SO	gdp	ob%	sf	sh	sb-att		ро	а	е	fld%
2024	.000	0-0	0	0	0	0	0	0	0	0	.000	0	0	0	0	.000	0	0	0-0		0	1	0	1.000
TOTAL	.000	0-0	0	0	0	0	0	0	0	0	.000	0	0	0	0	.000	0	0	0-0		0	1	0	1.000
Year	era	w-l	app	gs	cg	sho	sv	ip	ł	ı	r e	r bi	o so	2b	3b	hr		bf	bavg	wp	hbp	bk	sfa	sha
2024	54.00	0-0	2	0	0	0/0	0	0.2	: 1	1	4	1 4	1 1	1	0	0		7	.333	1	0	0	0	0
TOTAL	54.00	0-0	0	•	^	0/0	•	0.2			4				^	0		7	.333	4	0	0	0	0

2024 GAME-BY-GAME

				#40	Aida	n Kru	ıpp - 1 g	ame	(All g	ames)									
Date Apr 17	Opponent PURDUE FORT WAYN	Pos p	AB 0	R 0	н I 0 0	rbi 0 0	2B 3B 0 0 0 0	HR 0 0	ВВ 0 0	SB 0	cs 0	нвр 0	SAC 0	SF 0	GDP 0	к 0 0	PO 0	A 1	Е 0	Avg .000 .000
Totals		Ogs	0	0	0	0	0 0	0	0	0	0	0	0	0	0	0	0	1	0	.000
On base	pct000 • Slugging pct	000																		
			#40	Aid	an K	rupp ·	- 2 appe	aranc	es (A	ll gar	nes)									
Date Apr 10 <u>Apr 17</u> Totals	Opponent BUTLER PURDUE FORT WAYN	GS	IP H 0.1 0 0.1 1 0.2 1	R 0 4 4	ER 0 4 4	1	1	2B 0 1	3B 0 0 0	HR 0 0	WP 0 1	вк 0 0	нвр 0 0	IBB 0 0	Score 11-2 15-5 26-7	0	V-L)-0) <u>-0</u>)-0	Sv 0 0	ERA 0.00 <u>54.00</u> 54.00	8 30

🍠 NDBASEBALL

#41 JACKSON DENNIES



Senior | RHP

News & Notes

• Ranked No. 105 among the nation's starting pitchers by D1Baseball (2024)

Career Highs IP: 5.0 (5/19/23 vs. Boston College) Strikeouts: 7 (4/2/23 vs. UNC)

CAREER SUMMARY

Year	avg	gp-gs	ab	r	h	2b	3b	hr	rbi	tb	slg%	bł	o h	nbp	so	gdp	ob%	sf	sh	sb-att		ро	а	е	fld%
2022	.000	0-0	0	0	0	0	0	0	0	0	.000	()	0	0	0	.000	0	0	0-0		1	1	0	1.000
2023	.000	0-0	0	0	0	0	0	0	0	0	.000	()	0	0	0	.000	0	0	0-0		3	5	0	1.000
2024	.000	0-0	0	0	0	0	0	0	0	0	.000	()	0	0	0	.000	0	0	0-0		1	2	0	1.000
TOTAL	.000	0-0	0	0	0	0	0	0	0	0	.000	()	0	0	0	.000	0	0	0-0		5	8	0	1.000
Year	era	w-l	арр	gs	cg	sho	sv	ip	h		r	er	bb	so	2b	3b	hr		bf	bavg	wp	hbp	bk	sfa	sha
2021	15.00	0-0	3	0	0	0/0	0	3.0	7		5	5	2	2	1	1	0		16	.500	0	0	0	0	0
2022	6.35	1-1	20	0	0	0/0	0	17.0	18	1	14 1	2	11	20	5	0	1	8	82	.277	2	2	1	4	0
2023	3.11	0-4	14	13	0	0/1	0	46.1	35	1	18 1	6	19	49	5	1	3	20	03	.206	2	11	0	1	2
2024	15.55	0-0	5	4	0	0/0	0	11.0	26	2	20 1	9	6	7	2	0	8	(64	.473	1	1	0	1	1
TOTAL	6.05	1-5	42	17	0	0/1	0	77.1	86	5	57 5	2	38	78	13	2	12	30	65	.283	5	14	1	6	3

				#41	Jack	son	Denn	nies - 3	gam	es (A	ll gar	nes)									
Date Feb 17	Opponent at RICE	Pos *p	AI	B 0		H RE	3 1 2 0	в зв 0 0	HR 0	BB 0	SB 0	cs 0	HBP 0	SAC 0	SF 0	GDP 0	к 0	РО 0	A 1	Е 0	Avg .000
Feb 24 Mar 13	at FIU-1 at Radford	*p *p *p		0	0	0 (0 0 0 0		0 0	0 0	0 0	0 0	0 0	0 0	0 0	0 0	1	0	0 0	.000
Totals		3gs	(<u>ŏ</u> ŏ	Ŏ	Ŏ	Ŏ	Ŏ	Ő	Ő	Ŏ	Ŏ	Ő	1	2	Ŏ	.000
011 0436	pct000 • Slugging pct.	.000																			
Date	Opponent		#4	н	R	ER	BB	s - 5 ap	2B	3B	(All HR	WP	BK	HBP	IBB	Score		V-L	Sv	ERA	NP
Date Feb 17 Feb 24	Opponent at RICE at FIU-1	GS *	ІР 3.1 4.0	н	R	ER 3		so 2 2	•	3B 0 0	HR 1	• • •	в к 0	1 0	0 0	9-5 8-10	0)-0)-0	0	8.10 8.59	65 49
Date Feb 17 Feb 24 Mar 02 Mar 09 Mar 13	Opponent at RICE	GS *	IP 3.1			ER	вв 3	so	2B 0	3В 0	•	WP	BK	1	0	9-5	000000000000000000000000000000000000000)-0	0	8.10	65

Graduate Student | RHP

#42 BENNETT FLYNN



News & Notes

₽			Earned his first win (2/23/24) and first save (2/25/24) in an Irish uniform at FIU
50	Career Highs	1.	Led the Irish in strikeouts for the Rice series with four
	IP: 5.0 (2x, MR 5/12/23 vs. St.	•	Named to the NCBWA Stopper of the Year Award Watch List (2024)
E	Louis)		Graduate transfer from Davidson (2020-23)
	Strikeouts: 8 (4/24/22 at Rhode	 • ,	Atlantic 10 First Team (2022, 2023)
Left.	Island)		Collegiate Baseball Freshman All-American Team (2020)
YAY		 • :	Set Davidson program mark for strikeouts per nine innings in a career (13.4)

CAREER SUMMARY

Year	Team	GP G	і Арр	GS I	ERA I	Р	CG H	R	ER	BB	SO S	SHO BF	P-OAB 🛛	2B-A	3 B-A	Bk H	IR-A	WP	HB	IBB
2019-20	Davidson	7	7 7		0.90	10.0		4	1 1	3	13	36	32				1			
2020-21	Davidson	19 1	9 19		7.79	17.1	1	18 1	5 15	i 16	28	84	66	4		1	2	5	1	
2021-22	Davidson	22 2	2 22		1.41	38.1	2	20	7 6	5 17	58	154	133	4	1			7	3	
2022-23	Davidson	20 2	0 20	4	3.36	56.1	4	10 2	6 21	35	82	249	203	4			7	10	5	3
2023-24	Notre Dame	17 1	7 17		5.24	34.1	2	29 2	1 20	25	44	156	123	3	1		6	4	4	1
Totals		85 8	5 85	4	3.63	156.1	11	11 7	0 63	96	225	679	557	15	2	1	16	26	13	4

				#42	Benne	tt Fly	nn - 4 g	game	s (All	game	es)									
Date Feb 18 Mar 10 Mar 16 <u>Mar 24</u> Totals	Opponent at RICE at Virginia Tech at Florida State MIAMI	Pos p p p Ogs	AB 0 0 0 0 0 0	0 0 0	H F 0 0 0 0	ВІ 2 0 0 0 0 0	B 3B 0 0 0 0 0 0 0 0 0 0 0 0 0 0	0	BB 0 0 0 0	SB 0 0 0 0	CS 0 0 0 0	HBP 0 0 0 0	SAC 0 0 0 0	SF 0 0 0 0	GDP 0 0 0 0	K 0 0 0 0	PO 0 1 1 2	A 1 0 0 1	E 0 1 0 0	Avg .000 .000 .000 .000 .000
On base	pct000 • Slugging pct	.000	#4	12 Ben	inett Fl	ynn -	17 app	peara	nces (All g	ames	5)								
Date Feb 16 Feb 18 Feb 23 Feb 25 Mar 01 Mar 05 Mar 10 Mar 10 Mar 20 Mar 24 Mar 29 Apr 16 Apr 20 Apr 26 Apr 28 May 05 Totals	Opponent at RICE at RICE at FIU at FIU at FIU at Tennessee Tech PURDUE at Virginia Tech at Florida State MIAMI MIAMI at NC State CLEMSON VALPARAISO BOSTON COLLEGE WAKE FOREST WAKE FOREST PITTSBURGH	GS	P 2.0 0.2 1.2 1.1 3.0 3.1 3.0 2.0 2.2 2.0 0.1 2.0 3.0 2.0 3.0 2.0 3.1 3.1 3.0 2.0 3.1 3.1 3.0 2.0 3.1 3.1 3.0 3.1 3.0 3.0 3.1 3.0 3.0 3.0 3.0 3.0 3.0 3.0 3.0 3.0 3.0	1 0 3 0 1 2 3 2 4 3 0 3 3 1	R ER 01 1 00 0 01 1 01 1 01 1 01 1 01 1 01 1 01 1 01 1 01 1 01 1 01 1 01 1 01 1 01 1 01 1	BB 1000110002 1233421233 12233 25	so 3 1 2 2 7 4 5 4 3 3 1 0 1 4 4 4 0 0	28 0 0 0 0 0 0 0 0 0 0 0 0 0 0 0 0 0 0 0	3B 0 0 0 0 0 0 0 0 0 0 0 0 0 0 0 1	HR 0 1 0 0 2 0 0 0 1 0 0 0 1 0 0 0 1 0 0 0 1 0 0 0 1 0	WP 0 0 0 0 0 0 0 0 0 0 0 0 0 0 0 1 1 1 0 0 0 4	BK 00 00 00 00 00 00 00 00 00 00 00 00 00	HBP 0 0 0 0 0 1 1 0 0 0 0 0 0 0 1 0 0 0 0	IBB 0 0 0 0 0 0 0 0 0 0 0 0 0 0 0 0 0 0	Score 3-1 13-10 13-4 3-1 14-2 8-11 2-4 6-2 10-12 10-7 12-13 7-6 9-4 3-4 8-7 8-6 136-97	W 0- 1- 1- 1- 1- 1- 1- 1- 1- 1- 1- 1- 1-	0 0 0 0 0 0 0 0 0 0 0 0 0 0 0 0 0 0 0	Sv 00012222222222222222222222222222222222	ERA 0.00 3.388 2.088 1.54 3.60 3.500 4.80 5.34 5.34 5.24 5.24	38 13 17 34 35 61 51 38 54 58 14 44 59 46 5

#44 TORE INDOMENICO



Freshman | LHP

News & Notes

• Played for Canes National – New York Mets scout team

CAREER SUMMARY

Has not yet played



Freshman | RHP

#45 DJ HELWIG



News & Notes

3x All-state player

All-conference first team

- Ended his high school career with 24 wins and 195 strikeouts
- Played summer ball for the Chicago Elite

CAREER SUMMARY

Year	avg	gp-gs	ab	r	h	2b	3b	hr	rbi	tb	slg%	bb	hbp	so	gdp	ob%	sf	sh	sb-att		ро	а	е	fld%
2024	.000	0-0	0	0	0	0	0	0	0	0	.000	0	0	0	0	.000	0	0	0-0		0	3	0	1.000
TOTAL	.000	0-0	0	0	0	0	0	0	0	0	.000	0	0	0	0	.000	0	0	0-0		0	3	0	1.000
Year	era	w-l	app	gs	cg	sho	sv	ip	ł	ı	r er	bk) SO	2b) 3b	hr		bf	bavg	wp	hbp	bk	sfa	sha
2024	2.92	1-0	7	3	0	0/0	0	12.1	ç)	5 4	4	9	C) 0	1	Ę	51	.205	2	3	0	0	0
TOTAL	2.92	1-0	7	3	0	0/0	0	12.1	g)	5 4	4	9	C	0	1	Ę	51	.205	2	3	0	0	0

				#4	5 D.	J Hel	lwig	- 3 gai	nes (All ga	imes))									
Date Mar 28 Apr 16 <u>Apr 24</u> Totals	Opponent at NC State VALPARAISO CENTRAL MICHIGAN	Pos p *p 2gs	AB 0 0 0 0	R 0 0 0	H 0 0 0	RBI 0 0 0 0		B 3 B 0 0 0 0 0 0 0 0	HR 0 0 0	BB 0 0 0	SB 0 0 0	cs 0 0 0	HBP 0 0 0	SAC 0 0 0	SF 0 0 0	GDP 0 0 0	к 0 0 0	PO 0 0 0	A 1 1 3	E 0 0 0	Avg .000 .000 .000 .000
On base	pct000 • Slugging pct.	.000																			
				#45 I	DJ H	elwig	g - 7	appea	rance	s (Al	l gam	nes)									
Date Mar 08 Mar 13 Mar 15 Mar 28 Apr 16 Apr 24 <u>Apr 30</u> Totals	Opponent at Virginia Tech at Radford at Florida State at NC State VALPARAISO CENTRAL MICHIGAN at Michigan State	GS * * 3	IP 1.0 1.0 0.1 3.0 3.0 3.0 12.1	H 1 2 2 2 0 1 9	R 0 1 4 0 0 5	ER 0 1 3 0 0 0 4	BB 0 0 1 2 1 4	SO 0 1 0 3 2 2 9	2B 0 0 0 0 0 0 0 0	3B 0 0 0 0 0 0 0 0	HR 0 1 0 0 0 0 1	WP 0 0 1 0 1 0 2	BK 0 0 0 0 0 0 0 0	HBP 0 0 2 0 0 1 3	IBB 0 0 0 0 0 0 0 0	Score 3-11 11-6 4-8 0-10 7-6 0-2 4-3 29-46	0 0 0 1 1	/-L -0 -0 -0 -0 -0 -0	Sv 0 0 0 0 0 0 0	ERA 0.00 0.00 3.00 10.80 5.68 3.86 2.92 2.92	18 17 12 16 38 33 39

#49 RICKY REETH



News & Notes

• Posted a career-high six strikeouts at FIU (2/25/24)

• Recorded his first win against Western Michigan (4/19/23)

Career Highs IP: 5.0 (3/23/24 vs. Miami) Strikeouts: 6 (2/25/24 at FIU)

Junior | RHP

CAREER SUMMARY

Year	avg	gp-gs	ab	r	h	2b	3b	hr	rbi	tb	slg%	bb	hbp	so	gdp	ob%	sf	sh	sb-att		ро	а	е	fld%
2023	.000	0-0	0	0	0	0	0	0	0	0	.000	0	0	0	0	.000	0	0	0-0		0	3	1	.750
2024	.000	0-0	0	0	0	0	0	0	0	0	.000	0	0	0	0	.000	0	0	0-0		2	7	1	.900
TOTAL	.000	0-0	0	0	0	0	0	0	0	0	.000	0	0	0	0	.000	0	0	0-0		2	10	2	.857
Year	era	w-l	арр	gs	cg	sho	sv	ip	h		r er	bb	50 SO	2b	3b	hr		bf	bavg	wp	hbp	bk	sfa	sha
2023	6.46	1-0	8	0	0	0/1	0	15.1	11	1	1 11	8	12	2	0	3	6	65	.196	2	0	0	1	0
2024	6.00	1-4	15	1	0	0/0	0	42.0	50	2	9 28	8	31	9	0	7	18	37	.298	3	7	0	1	3
TOTAL	6.12	2-4	23	1	0	0/1	0	57.1	61	4(39	16	43	11	0	10	25	52	.272	5	7	0	2	3

				#4	9 Ri	cky	Reet	h - 8 g	games	(All g	james	5)									
Date Mar 02 Mar 08 Mar 12 Mar 17 Mar 30 Apr 19 Apr 28 May 03 Totals On base	Opponent at Tennessee Tech at Virginia Tech at Radford at Florida State at NC State BOSTON COLLEGE WAKE FOREST PITTSBURGH	Pos p p p p p p 1gs	AE () () () () () () () () () () ()) 0) 0) 0) 0) 0) 0) 0					B HR 0 0 0 0 0 0 0 0 0 0 0 0 0 0 0 0	0 0 0 0 0	SB 0 0 0 0 0 0 0 0	CS 0 0 0 0 0 0 0 0	HBP 0 0 0 0 0 0 0	SAC 0 0 0 0 0 0 0	SF 0 0 0 0 0 0 0 0	GDP 0 0 0 0 0 0 0 0	K 000000000000000000000000000000000000	PO 0 0 1 0 1 0 2	A 1 1 1 0 1 1 7	E 0 0 1 0 0 0 0	Avg .000 .000 .000 .000 .000 .000 .000 .0
			i	#49 R	licky	Ree	th - ′	15 app	bearar	ices (/	All ga	mes)									
Date Feb 18 Feb 25	Opponent at RICE at FIU	GS	IР 1.0 2.2	н 2 2	R 2	ER 2 0	BB 0	so 1 6	2B 0	3B 0 0	HR 1 0	WP 0 0	вк 0 0	HBP 0 0	IBB 0	Score 13-10 3-1	W - 0- 0-	-0	Sv 0	ERA 18.00 4.91	NP 12 54
Mar 02 Mar 08 Mar 12	at Tennessee Tech at Virginia Tech at Radford	*	4.0 3.0 3.0	2 2 7 2	0051	0 5 1	0 0 0	4 3	0 2 1	0 0 0	0 0	0 0 0	0 0 0	1 1 0	0 0 0	15-11 3-11 10-3	0- 0- 0-	.0 .1	0 0 0	2.35 5.91 5.27	54 50 31
Mar 17 Mar 23	at Florida State MIAMI		2.1 5.0	2 5	3	2	Ŭ 0	1	0	Ŏ O	1	0 0	0 0	1 0	0 0	3-4 5-2	0- 1-	.2 -2	0 0	5.62 4.71	32 47
Mar 30 Apr 05 Apr 10	at NC State CLEMSON BUTLER		3.2 2.2 2.1	5 7 4	4 6 2	4 6 2	1 1 1	3 0 2	0 2 0	0 0 0	2	0 1 0	0 0 0	1 0 0	0 0 0	6-7 3-7 11-2	1- 1- 1-	-4 -4	0 0 0	5.47 6.91 6.98	77 44 47
Apr 16 Apr 19 Apr 24	VALPARAISO BOSTON COLLEGE CENTRAL MICHIGAN		2.0 2.0 2.1	3 2 2	1 1 1	1 1	0 1 1	1 2 1	2 1 1	0 0 0	0 0 0	0 2 0	0 0 0	0 1 0	0 0 0	7-6 14-3 0-2	1- 1- 1-	4	0 0 0	6.82 6.68 6.50	27 44 31
Apr 28 <u>May 03</u> Totals	WAKE FOREST PITTSBURGH	1	2.0 4.0 42.0	2 3 50	2 0 29	2 0 28	1 1 8	1 3 31	0 0 9	0 0 0	0 0 7	0 0 3	0 0 0	2 0 7	0 0 0	8-7 <u>1-3</u> 102-79	1- 1- 1-	4	0 0 0	6.63 6.00 6.00	34 61

#50 SAMMY COOPER



Senior | RHP

News & Notes

Made his collegiate debut against Marist (2/25/22)
 Microd the 2021 season due to inium:

Missed the 2021 season due to injury

Career Highs IP: 3.0 (3x, MR 4/18/23 vs. Valpo) Strikeouts: 4 (4/10/24 vs. Butler)

CAREER SUMMARY

Year	avg	gp-gs	ab	r	h	2b	3b	hr	rbi	tb	slg%	bb	hbp	SO	gdp	ob%	sf	sh	sb-att		ро	а	е	fld%
2022	.000	0-0	0	0	0	0	0	0	0	0	.000	0	0	0	0	.000	0	0	0-0		1	0	0	1.000
2023	.000	0-0	0	0	0	0	0	0	0	0	.000	0	0	0	0	.000	0	0	0-0		2	3	1	.833
TOTAL	.000	0-0	0	0	0	0	0	0	0	0	.000	0	0	0	0	.000	0	0	0-0		3	3	1	.857
Year	era	w-l	арр	gs	cg	sho	sv	ip	h		r er	bb) SO	2b) 3b	hr		bf	bavg	wp	hbp	bk	sfa	sha
2022	6.75	0-0	6	0	0	0/1	0	5.1	5		4 4	4	l 5	0	0	1	:	26	.227	2	0	0	0	0
2023	7.06	3-1	17	0	0	0/0	2	21.2	30	1	7 17	6	6 8	6	0	3	9	99	.330	1	1	0	0	1
2024	4.91	1-0	10	0	0	0/1	0	11.0	8		6 6	8	3 13	4	. 1	1	ļ	54	.205	0	6	0	1	0
TOTAL	6.39	4-1	33	0	0	0/2	2	38.0	43	2	7 27	18	3 26	10) 1	5	1	79	.283	3	7	0	1	1

			#5	io Sa	mm	y Coc	oper -	10 ap	opeara	ances	s (All	games	s)							
Date Feb 24	Opponent at FIU-2	GS	IР 1.0	н 1	R 2	er 2	вв 0	so 1	2B 1	зв 0	hr 0	WP 0	вк 0	нвр 2	івв 0	Score 5-10	W-L 0-0	Sv 0	ERA 18.00	NP 30
Mar 05	PURDUE		1.0	2	0	0	0	1	1	0	0	0	0	1	0	11-2	0-0	0	9.00	27
Mar 15	at Florida State		2.0	1	0	0	0	1	1	Q	Q	Q	0	Q	0	4-8	0-0	0	4.50	28
Mar 28	at NC State		0.0	0	0	0	0	0	0	Q	Q	0	0	Q	0	0-10	0-0	0	4.50	-
Apr 07	CLEMSON		1.2	0	0	0	2	3	0	0	0	0	0	0	0	12-13	0-0	0	3.18	30
Apr 10	BUTLER		1.2	0	Q	Q	1	4	Q	Q	0	Q	0	Q	0	11-2	1-0	0	2.45	28
Apr 13	at North Carolina		1.2	2	1	1	Q	1	1	1	Q	0	0	0	Q	2-7	1-0	0	3.00	32
Apr 16	VALPARAISO		1.0	1	2	2	2	1	0	0	0	0	0	2	0	7-6	1-0	0	4.50	37
Apr 21	BOSTON COLLEGE		1.0	Q	Q	Q	2	1	0	0	0	0	0	Q	0	13-0	1-0	0	4.09	24
<u>May 04</u>	PITTSBURGH		0.0	1	1	1	1	0	0	0	1	0	0	1	0	<u>15-8</u>	<u>1-0</u>	0	4.91	11
Totals		0	11.0	8	6	6	8	13	4	1	1	0	0	6	0	80-66	1-0	0	4.91	-



Freshman | LHP

#51 JUSTIN MAYES



News & Notes Saw his first-career action vs. Purdue Fort Wayne, posting two strikeouts in an inning of work

IP: 1.0 (4/17/24 vs. Purdue Fort Wayne) Strikeouts: 2 (4/17/24 vs. Purdue Fort Wayne)

• During his high school career, pitched 18 innings and threw 30 strikeouts

• Played summer ball for Travel Beast


• 2023 Florida State Champion

CAREER SUMMARY

Year	era	w-l	арр	gs	cg	sho	sv	ip	h	r	er	bb	SO	2b	3b	hr	bf	bavg	wp	hbp	bk	sfa	sha
2024	0.00	0-0	1	0	0	0/0	0	1.0	0	0	0	0	2	0	0	0	4	.000	0	1	0	0	0
TOTAL	0.00	0-0	1	0	0	0/0	0	1.0	0	0	0	0	2	0	0	0	4	.000	0	1	0	0	0

				#51	Justi	in Ma	iyes ·	1 app	bearar	nce (/	All ga	mes)								
Date <u>Apr 17</u> Totals	Opponent PURDUE FORT WAYN	GS O	1.0 1.0	н 0 0	R 0 0	ER 0	BB 0	so 2 2	2B 0	3B 0 0	HR 0 0	WP 0	вк 0 0	HBP 1 1	IBB 0 0	Score 15-5 15-5	W-L 0-0 0-0	Sv 0	ERA 0.00 0.00	NP 16 -

#52 WILL JACOBSEN



Career Highs IP: 6.0 (4/4/23 at Northeastern) **Strikeouts:** 4 (3x, MR 4/28/23 vs. Columbia) Hits: 4 (4/24/22 at Princeton)

RBI: 6 (2x, MR 3/4/23 at FIU) **Runs:** 2 (8x, MR 5/13/23 vs. Yale) News & Notes • Made his first appearance in an Irish uniform at Rice (2/17/24)

- Graduate transfer from Harvard (2020-23)
- Second Team All-Ivy accolades (2023)
- CSC Academic All-District honors (2023)
- Honorable Mention All-Ivy honors (2022)
- Academic All-Ivy accolades (2022)

CAREER SUMMARY

CGHREF	G App GS ERA IP	P G App C	Team	GP G App GS	SERA IP CGH R ER BB SO SHO BF	P-OAB 2B-A 3B-A Bk HR-A WP HB IBB
0.80 1.2 1 2 2	6 2 10.80 1.2	6 6 2	9-20 Harvard	6 6 2	10.80 1.2 1 2 2 3 10	0 6 1
5.28 29.0 27 20 17	40 12 3 5.28 29.0	40 40 12	I-22 Harvard	40 40 12 3	3 5.28 29.0 27 20 17 15 17 13	0 110 6 1 3 3 2
.01 34.2 40 31 27	42 10 8 7.01 34.2	42 42 10	2-23 Harvard	42 42 10 8	8 7.01 34.2 40 31 27 20 25 169	9 136 9 6 4 9
16 22 2 15 14 13	16 16 5.16 22.2	16 16 16	3-24 Notre Dame	16 16 16	5.16 22.2 15 14 13 10 21 93	3 80 1 1 6 4 2
		404 404 40	ls	104 104 40 11		
i.03 88.0 83 67 59						
i.03 88.0 83 67 59			r Team			
6.03 88.0 83 67 59 ct SigPct R A	BA OBPct Sig	G BA		GP G BA OB	BPct SigPct R AB H 2B 3B	TB HR RBI BB HBP SF SH K
.03 88.0 83 67 59 ct SigPct R A 167 0.167 2	BA OBPct Sig	G BA 6 6 0.167	r Team	GP G BA OB 6 6 0.167	BPct SigPct R AB H 2B 3B 0.167 0.167 2 24 4 0 0	TB HR RBI BB HBP SF SH K
SigPct R A 167 0.167 2 353 0.442 19	BA OBPct SIg 0.167 0.167 0.327 0.353	G BA 6 6 0.167 40 40 0.327	r Team 9-20 Harvard	GP G BA OB 6 6 0.167 40 40 0.327	BPct SigPct R AB H 2B 3B 0.167 0.167 2 24 4 0 0 0.353 0.442 19 147 48 6 1	TB HR RBI BB HBP SF SH K

2024 GAME-BY-GAME

				#52 V	Vill Ja	cobs	en - 3 g	game	s (All	gam	es)								
Date Mar 19 Apr 21 <u>Apr 27</u> Totals	Opponent WESTERN MICHIGAN BOSTON COLLEGE WAKE FOREST	Pos p p Ogs	AB 0 0 0	R 0 0 0		0 0	2 B 3 B 0 0 0 0 0 0 0 0	0	BB 0 0 0	SB 0 0 0	CS 0 0 0	HBP 0 0 0	SAC 0 0 0	SF 0 0 0	GDP 0 0 0	K PO 0 1 0 0 0 0 0 1	A 0 1 1 2	E 0 0 0	Avg .000 .000 .000 .000
On base	pct000 • Slugging pct	000																	
			#52	2 Will	Jacob	sen -	15 app	peara	nces	(All g	james)							
Date Feb 17 Feb 24 Mar 03 Mar 09 Mar 13 Mar 19 Apr 07 Apr 10 Apr 12 Apr 14 Apr 17 Apr 21 Apr 24 Apr 27 <u>Apr 30</u> Totals	Opponent at RICE at FIU-1 at Tennessee Tech at Virginia Tech at Radford WESTERN MICHIGAN CLEMSON BUTLER at North Carolina at North Carolina PURDUE FORT WAYN BOSTON COLLEGE CENTRAL MICHIGAN WAKE FOREST at Michigan State	GS 0	2.2 2.2 0.2 0.2 1.1 0.2 1.0 0.2 2.0 2.0 2.0 2.0 2.0 2.0 2.0	H R 1 1 2 3 0 1 1 1 1 1 0 0 1 1 0 0 1 1 0 0 1 0 0 0 1 0 0 0 2 12	ER 1 3 0 1 1 3 0 0 1 0 0 0 0 1 1	BB 0 1 2 0 1 2 1 0 0 1 1 0 0 1 1 0 0 1 1	SO 2200 0102 1321 31 19	2B 0 0 0 0 0 0 0 0 0 0 0 0 0 0 0 0 0 0 0	3B 1 0 0 0 0 0 0 0 0 0 0 0 0 0 0 0 0 1	HR 0 2 0 0 0 1 0 0 0 0 1 0 0 0 0 5	WP 0 1 2 1 0 0 0 0 0 0 0 0 0 0 0 0 0 0 0 0	ВК 0 0 0 0 0 0 0 0 0 0 0 0 0 0 0 0 0 0 0	HBP 0 1 0 0 0 0 0 0 0 0 0 0 0 0 0 0 0 0 2	IBB 0 0 0 0 0 0 0 0 0 0 0 0 0 0 0 0 0 0	Score 9-5 8-10 14-11 5-10 11-6 11-1 12-13 11-2 0-13 3-10 15-5 13-0 0-2 11-3 4-3 132-104	W-L 0-0 0-0 0-0 0-0 0-0 0-0 0-0 1-0 1-0 1-0	Sv 0 0 0 0 0 0 0 0 0 0 0 0 0 0 0 0 0 0 0	ERA 3.38 6.75 6.00 6.75 9.35 8.68 7.88 8.92 6.19 5.94 5.30 4.79 4.79	NP 31 43 18 14 14 27 20 16 8 25 46 9 21 35 21

NDBASEBALL

#55 DAVIS JOHNSON

₩	Freshman C

News & Notes

• Scored his first-career run vs. Purdue Fort Wayne (4/17/24)

- First Team All-State
- Rhode Island State Catcher of the Year
- Played for the New England Scorpions/Scorpions Giants Scout Team

CAREER SUMMARY

Year	avg	gp-gs	ab	r	h	2b	3b	hr	rbi	tb	slg%	bb	hbp	so	gdp	ob%	sf	sh	sb-att	ро	а	е	fld%
2024	.000	5-3	7	1	0	0	0	0	0	0	.000	0	0	4	0	.000	0	2	0-0	1	0	0	1.000
TOTAL	.000	5-3	7	1	0	0	0	0	0	0	.000	0	0	4	0	.000	0	2	0-0	1	0	0	1.000

2024 GAME-BY-GAME

Mar09 at	pponent t Virginia Tech t Virginia Tech PURDUE FORT WAYN	Pos ph C	АВ 1 0 2	R 0 0	H 0 0	RBI 0 0	2B 0 0	3B 0 0	HR 0 0	BB 0 0	SB 0	0 0	HBP 0 0	SAC 0 0	SF (0 0	GDP 0 0	к 1 0	PO 0	A 0 0	Е 0 0	Avg .000
Apr30 at	t Michigan State	*dh *dh <u>*dh</u> 3gs	2	0	0	0	0	0	0	0 0 0	0 0 0	0 0 0	0	0 1 1 2	0	0	0	0	0 0 0	0 0 0	.000. 000. 000.

🕑 NDBASEBALL

THE LAST TIME

PLAYER HIT A GRAND SLAM	Carson Tinney, April 21, 2024 vs. Boston College (13-0 win, 10 innings)
PLAYER LED OFF A GAME WITH A HR	TJ Williams, April 27, 2024 vs. No. 8 Wake Forest (11-3 win)
	Estevan Moreno, May 4, 2024 vs. Not 8 water of est (11-5 will)
PLAYER HAD A FIRST INNING HR (NOT LEAD OFF)	
PLAYER LED OFF AN INNING WITH A HOMER	David Glancy (sixth inning) vs. Pitt, May 4, 2024 (15-8 win)
PLAYER HIT FOR THE CYCLE	Zak Kutsulis, March 11, 2016 at #4 Louisville (4-5; 1B, HR, 3B, RBI 2B)
PLAYER HIT TWO HOME RUNS IN ONE GAME	Estevan Moreno, April 27, 2024 vs. No. 8 Wake Forest (2-4, 2 HR, 3 RBI)
PLAYER HIT THREE HOME RUNS IN A GAME	Estevan Moreno, March 5, 2024 vs. Purdue (3-4, 3 HR, 3 R, 4 RBI)
PLAYER HIT AN INSIDE-THE-PARK HOME RUN	Carson Tinney, April 19, 2024, vs. Boston College (14-3 win)
PLAYER HAD 8 AT BATS IN A GAME	Frank DeSico & Charlie Markson, May 3, 2013 vs USF (8-2 loss in 19)
PLAYER SCORED FOUR RUNS IN A GAME	David Glancy, May 4, 2024 vs. Pitt (4-6, 3 2B, 1 HR, 4 R, 5 RBI)
PLAYER SCORED FIVE RUNS IN A GAME	Niko Kavadas, June 5, 2021 vs UConn (3-4, 2 HR, 2 BB, 8 RBI, 5 R)
PLAYER HAD 4 HITS IN A GAME	David Glancy, May 4, 2024 vs. Pitt (4-6, 3 2B, 1 HR, 4 R, 5 RBI)
PLAYER HAD 5 HITS IN A GAME	Jake Johnson, May 16, 2017 vs. Western Michigan (5-5, 2 RBI, R)
PLAYER HAD 6 HITS IN A GAME	Steve Sollmann, June 1, 2002 vs South Alabama NCAAs (6-7; 25-1 win)
PLAYER HAD 6 RBI IN A GAME	David Glancy, March 24, 2024 vs. Miami (12-10 loss - 10 innings)
PLAYER HAD 7 RBI IN A GAME	Eric Gilgenbach, Feb. 18, 2018 at #9 LSU (11-3 win)
PLAYER HAD 8+ RBI IN A GAME	Niko Kavadas, June 5, 2021 vs UConn (3-4, 2 HR, 2 BB, 5 R, 8 RBI)
PLAYER HAD 2 GROUND-RULE DOUBLES IN A GAME	Kyle Fiala, April 28, 2015 vs. Michigan State (9-6 loss in 12)
PLAYER HAD 3 DOUBLES IN A GAME	David Glancy, May 4, 2024 vs. Pitt (15-8 win)
PLAYER HIT 2 TRIPLES IN A GAME	Jake Shepski, Apr. 22, 2015 vs Chicago State (3-4, 2 3B, 1 2B, 3 RBI, 2 R in 10-0 win)
PLAYER HIT 3 TRIPLES IN A GAME	Bob Roemer, Apr. 15, 1973 vs Xavier (11-3 win)
PLAYER RECORDED 10-14 TOTAL BASES	David Glancy, May 4, 2024 vs. Pitt (4-6, 3 2B, 1 HR, 4 R, 5 RBI)
PLAYER RECORDED 15+ TOTAL BASES	Jake Shepski, March 24, 2016 at Virginia Tech (5-6, 3 HR, 2B, 3B, 9 RBI, 4 R, 17 TB)
PLAYER WALKED THREE TIMES IN A GAME	Jack Penney (3), April 30, 2024 at Michigan State (4-3 win)
PLAYER WALKED FOUR TIMES IN A GAME	Jack Penney (4 BB, 2 runs), February 18, 2024 at Rice (13-10 win)
PLAYER WAS HIT BY A PITCH THREE OR MORE TIMES	Brooks Coetzee, March 15, 2023 vs. Holly Springs (1-2, 4 HBP, 2 R, RBI, in 10-9 win with walk-off HBP)
PLAYER STRUCK OUT FIVE OR MORE TIMES IN A GAME	Ross Brezovsky, June 2, 2006 vs Coll. of Charleston in NCAA Lexington, Ky. Regional (2-8, 6 K)
PLAYER HAD TWO SAC BUNTS IN A GAME	Daniel Jung, April 26, 2017 vs. Eastern Michigan (0-2, 2 SAC)
PLAYER HAD TWO SAC FLIES IN A GAME	Daniel Jung, April 2, 2017 vs. NC State (9-2 loss)
PLAYER STOLE 3 BASES IN A GAME	Ryan Cole, May 1, 2022 vs. Boston College (16-10 win)
PLAYER STRANDED 6-9 RUNNERS ON BASE	Jack Penney, April 16, 2024 vs. Valparaiso (1-5, 6 LOB)
PLAYER STRANDED 10 OR MORE RUNNERS ON BASE	Evan Sharpley, May 19, 2009 vs St. John's (1-6, RBI, 10 LOB)
NOTRE DAME STOLE FOUR OR MORE BASES IN A GAME	4, April 30, 2024 at Michigan State (4-3 win)
NOTRE DAME STOLE EIGHT OR MORE BASES IN A GAME	14, March 26, 2019 vs. Chicago State (6-3 win)
NOTRE DAME WAS WALKED 10 OR MORE TIMES IN A GAME	10, April 30, 2024 at Michigan State (4-3 win)
NOTRE DAME WAS HIT BY FIVE OR MORE PITCHES IN A GAME	6, March 15, 2023 vs Holly Springs (10-9 win)
NOTRE DAME HIT THREE HOMERS IN AN INNING	5th inning vs. No. 2 Louisville (Jack Penney, Carter Putz, Brooks Coetzee III), March 26, 2023
NOTRE DAME HIT THREE HOMERS IN A GAME	vs. No. 8 Wake Forest (Joey Spence, Simon Baumgardt, TJ Williams), April 28, 2024
NOTRE DAME HIT FOUR HOMERS IN A GAME	vs. No. 8 Wake Forest (TJ Williams , Estevan Moreno - 2, Connor Hincks), April 27, 2024
NOTRE DAME HIT FIVE HOMERS IN A GAME	vs. Boston College (Jack Penney, Estevan Moreno - 2, Simon Baumgardt, Carson Tinney), April 21, 2024
NOTRE DAME HIT FILE HOMERS IN A GAME	at Tennessee Tech (Penney, Hincks, Baumgardt, Gumpf, Hahn, Williams), March 1, 2024
NOTRE DAME HIT BACK-TO-BACK HOME RUNS	Estevan Moreno and Simon Baumgardt, April 21, 2024 (13-0 win vs. Boston College)
NOTRE DAME WON ON A WALK-OFF HIT (NOT HR)	Carter Putz, April 23, 2022 (13-12 win over Wake Forest, walk-off single)
NOTRE DAME WON ON A WALK OFF WILD PITCH	vs. Akron (Macon, Ga.), Feb. 28, 2015 (5-4 win)

🔰 NDBASEBALL

***** 59

THE LAST TIME

DTRE DAME WON ON A WALK-OFF ERROR DTRE DAME WON ON A WALK-OFF WALK DTRE DAME WON ON A WALK-OFF BALK N OPPONENT HIT THREE HOME RUNS IN ONE GAME	vs. Wake Forest, April 1, 2016 (E6 on Throw, 6-5 win) Niko Kavadas, May 11, 2019 (5-4 win over Canisius) Daniel Jung, May 12, 2019 (3-2 win (11) over Canisius)
OTRE DAME WON ON A WALK-OFF BALK	Daniel Jung, May 12, 2019 (3-2 win (11) over Canisius)
	Daniel Jung, May 12, 2019 (3-2 win (11) over Canisius)
I OPPONENT HIT THREE HOME RUNS IN ONE GAME	
	Adam Duvall (at Louisville), Apr. 26, 2009 (4-4, 3 HR, 7 RBI in 13-12 ND win)
N OPPONENT HIT A WALK-OFF HOME RUN	Garrett Pennington, March 30, 2024 at No. 22 NC State (Three-run HR in 9th; NCSU 7 - ND 6)
tching Categories	
TCHER THREW A NO-HITTER	Brian Piotrowicz, May 11, 1988 vs Ball State (2-0 win)
TCHER(S) THREW A COMBINED NO-HITTER	Rory Fox (1.2), Tobey McDonough (3.1), Sammy Cooper (1.0) and Will Jacobsen (1.0), April 21, 2024
	vs. Boston College (13-0 win- seven innings)
TCHER THREW A PERFECT GAME	Never
TCHER(S) THREW A ONE-HITTER	Austin Temple (W, 7 IP, 1 H) & Will Mercer (2 IP, 0 H), March 6, 2022 at Minnesota (3-1 win)
TCHER(S) THREW A TWO-HITTER	Jack Findlay (5.2 IP, 2 H, 0 R, 0 ER, 0 BB, 10 K) March 19, 2023 at No. 4 Wake Forest (3-1 win)
TCHER(S) THREW A THREE-HITTER	M. Hearne (7.0 IP, 3 H, 1 R, 1 ER, 2 BB, 4 SO) & S. Guenther (2.0 IP, 2 SO) May 14, 2016 at #16 UNC (3-1 win)
TCHER THREW A COMPLETE GAME	John Michael Bertrand (9.0 IP, 5 H, 0 R, 0 ER, 1 BB, 6 K, 108 pitches) June 4, 2021 vs. Central Michigan (10-0 win)
TCHER THREW A COMPLETE GAME (9-innings)	John Michael Bertrand (9.0 IP, 5 H, 0 R, 0 ER, 1 BB, 6 K, 108 pitches) June 4, 2021 vs. Central Michigan (10-0 win)
TCHER THREW A COMPLETE GAME (10-innings)	Adam Norton (10 IP, 12 H, 2 ER, 6 K, 1 BB), May 4, 2013 vs USF (4-3 loss)
TCHER THREW A HOME COMPLETE GAME	John Michael Bertrand (9.0 IP, 5 H, 0 R, 0 ER, 1 BB, 6 K, 108 pitches) June 4, 2021 vs. Central Michigan (10-0 win)
TCHER THREW A HOME COMPLETE GAME (10-innings)	Adam Norton (10 IP, 12 H, 2 ER, 6 K, 1 BB), May 4, 2013 vs USF (4-3 loss)
TCHER THREW A ROAD COMPLETE GAME (9-innings)	John Michael Bertrand (9.0 IP, 2 H, 2 R, 1 ER, 0 BB, 8 K, 95 pitches) May 20, 2021 vs. Virginia Tech (8-2 win)
TCHER THREW A MIDWEEK COMPLETE GAME	Michael Hearne (9.0 IP, 7 H, 0 R, 0 ER, 0 BB, 2 K, 91 pitches) April 19, 2016 at #21 Mich. St. (1-0 win)
TCHER THREW A MIDWEEK COMPLETE GAME SHUTOUT	Michael Hearne (9.0 IP, 7 H, 0 R, 0 ER, 0 BB, 2 K, 91 pitches) April 19, 2016 at #21 Mich. St. (1-0 win)
TCHER THREW 9.0+ INNINGS	Adam Norton (10 IP, 12 H, 2 ER, 6 K, 1 BB), May 4, 2013 vs USF (4-3 loss)
TCHER THREW A COMPLETE GAME SHUTOUT	John Michael Bertrand (9.0 IP, 5 H, 0 R, 0 ER, 1 BB, 6 K, 108 pitches) June 4, 2021 vs. Central Michigan (10-0 win)
TCHER THREW A COMPLETE GAME ACC SHUTOUT	Michael Hearne (9.0 IP, 7 H, 0 R, 0 ER, 0 BB, 5 K) April 12, 2014 vs Boston Coll. (@ Chicago St.) (7-0 win)
TCHER THREW A COMPLETE GAME HOME SHUTOUT	John Michael Bertrand (9.0 IP, 5 H, 0 R, 0 ER, 1 BB, 6 K, 108 pitches) June 4, 2021 vs. Central Michigan (10-0 win)
TCHER THREW A COMPLETE GAME ROAD SHUTOUT	Michael Hearne (9.0 IP, 7 H, 0 R, 0 ER, 0 BB, 2 K, 91 pitches) April 19, 2016 at #21 Michigan State (1-0 win)
TCHER THREW BACK-TO-BACK COMPLETE GAMES (9-innings)	Michael Hearne, April 13, 2016 vs. Valparaiso (3-1 win) & April 19, 2016 at #21 Michigan State (1-0 win)
N OPPOSING PITCHER NO-HIT NOTRE DAME	Mar. 26, 2010 at USF, Randy Fontanez (12K) (4-0 loss)
N OPPOSING PITCHER THREW A COMPLETE GAME	Sam Highfill, March 28, 2024 vs. No. 22 NC State (8.0 IP, 10-0 win for NC State)
TCHER ALLOWED 12-13 HITS IN A GAME	Sean Guenther, March 19, 2016 at #13 NC State, 7.0 IP, 12 H, 4 ER, 5 K
TCHER ALLOWED 14+ HITS IN A GAME	Eric Maust, May 10, 2009 vs USF, 7.1 IP, 14 H, 4 ER, 4 K
TCHER ALLOWED 10 ER IN A GAME	Ryan Richter, Apr. 10, 2010 vs Rutgers, 3.0 IP, 11 H, 10 ER, 2 K
TCHER ALLOWED 11 ER IN A GAME	Cole Johnson, Apr. 17, 2009 vs West Virginia, 5.0 IP, 10 H, 11 ER, 3 K
TCHER ALLOWED 12 ER IN A GAME	David Phelps, May 21, 2008 vs West Virginia, 5.2 IP, 10 H, 12 ER, 3 K
TCHER WALKED 6 IN A GAME	John Michael Bertrand, March 19, 2022 at Louisville
TCHER WALKED 7 IN A GAME	Pat Connaughton, Apr. 6, 2014 at #1 Florida State, 5.2 IP, 7 H, 4 ER, 7 BB, 5 K
TCHER WALKED 8 OR MORE IN A GAME	Pat Connaughton, May 9, 2014 vs #22 Clemson, 8.0 IP, 3 H, 1 ER, 8 BB, 0 K
TCHER STRUCK OUT 10-11 BATTERS IN A GAME	Jack Findlay (5.2 IP, 2 H, 0 R, 0 ER, 0 BB, 10 K) March 19, 2023 at No, 4 Wake Forest (3-1 win)
TCHER STRUCK OUT 12-14 BATTERS IN A GAME	John Michael Bertrand, April 1, 2022 at Florida State (7.2 IP. 12K)
TCHER STRUCK OUT 15+ BATTERS IN A GAME	Aaron Heilman, Apr. 15, 2000 at West Virginia, 10 IP, 2 BB, 18 K
N OPPOSING STARTING PITCHER PITCHED LESS THAN 1.0 INNING	North Carolina's Caden O'Brien, May 2, 2021 (0.0 IP, 1 H, 4 R, 4 ER, 3 BB, 19 pitches, No Decision)
N OPPOSING PITCHER STRUCK OUT 10 OR MORE BATTERS IN A GAME	Chase Burns - 14, April 26, 2024 vs. No. 8 Wake Forest (4 H, 3 R, 2 BB, 7.0 IP in 4-3 ND loss)
N OPPOSING PITCHER STRUCK OUT 15 OR MORE BATTERS IN A GAME	Kyle Hansen - 15 (St. John's-1), Apr. 21, 2011 (6-0 St. John's win)

***** 60

THE LAST TIME

NOTRE DAME SWEPT A SERIES AGAINST A TOP-10 TEAM	April 21-23, 2023 vs #8 Virginia (10-7, 10-2, 5-4)
NOTRE DAME SWEPT A SERIES AGAINST A RANKED TEAM	April 21-23, 2023 vs #8 Virginia (10-7, 10-2, 5-4)
NOTRE DAME WON A SERIES AGAINST A RANKED TEAM ON THE ROAD	June 10-12, 2022 at #1 Tennessee (8-6, 4-12, 7-3)
NOTRE DAME WON A SERIES AGAINST A RANKED TEAM	April 26-28, 2024 vs No. 8 Wake Forest (3-4, 11-3, 8-7)
NOTRE DAME BEAT A TOP-5 TEAM ON THE ROAD	March 19, 2023 at #2 Wake Forest (3-1)
NOTRE DAME BEAT A TOP-5 TEAM AT HOME	April 23, 2023 vs #8 Virginia (5-4)
NOTRE DAME BEAT A RANKED TEAM ON THE ROAD	June 13, 2022 at #1 Tennessee (7-3)
NOTRE DAME BEAT A RANKED TEAM	April 28, 2024 vs No. 8 Wake Forest (8-7)
NOTRE DAME SURRENDERED AN EXTRA-INNING LEAD	March 11, 2016 at #4 Louisville (led 2-1 in 10th & 3-2 in 11th), gave up 1 in 10th & 2 in 11th, 4-3 loss in 11)
NOTRE DAME SURRENDERED A NINTH-INNING LEAD	March 30, 2024 at No. 22 NC State (led 6-4 in the ninth and lost 7-6)
NOTRE DAME CAME BACK FROM A DEFICIT OF 7 OR MORE RUNS	April 7, 2024 vs. No. 2 Clemson (Came back to tie from 11-1 deficit, lost 13-12 in 11 innings)
NOTRE DAME CAME BACK FROM A DEFICIT OF 10 OR MORE RUNS	April 7, 2024 vs. No. 2 Clemson (Came back to tie from 11-1 deficit, lost 13-12 in 11 innings)
NOTRE DAME LEFT 15 OR MORE RUNNERS ON BASE	March 19, 2016 at #13 NC State (17 LOB in 8-4 win in 12 innings)
NOTRE DAME SCORED 10 OR MORE RUNS IN AN INNING	May 1, 2022 vs. Boston College (11 run 6th inning in 16-10 win)
NOTRE DAME SCORED 30 OR MORE RUNS	34, May 25, 1900 vs Indiana (34-7 win)
NOTRE DAME SCORED 20 OR MORE RUNS	21, April 23, 2022 vs. Wake Forest (21-3 win)
NOTRE DAME RECORDED 20 OR MORE HITS	20, Feb. 25, 2022 vs. Marist (20-2 win)
Scoring & Miscellaneous Categories	
NOTRE DAME HAD TWO PLAYERS WITH 10 OR MORE PUTOUTS	Connor Hincks (12) and Joey Spence (12), April 7, 2024 vs. No. 2 Clemson (13-12 loss, 11 innings)
NOTRE DAME COMMITTED NINE OR MORE ERRORS IN A GAME(9)	Feb. 19, 2012 vs Purdue (15-8 loss)
NOTRE DAME COMMITTED SEVEN OR EIGHT ERRORS IN A GAME(7)	Apr. 5, 2012 at Seton Hall-1 (5-4 loss)
NOTRE DAME COMMITTED SIX ERRORS IN A GAME	Feb. 15, 2014 at Florida Atlantic (16-6 loss)
NOTRE DAME COMMITTED FIVE ERRORS IN A GAME	Feb. 23, 2017 at UC Irvine (18-4 loss)
NOTRE DAME COMMITTED FOUR ERRORS IN A GAME	April 7, 2024 vs. No. 2 Clemson (12-13 loss)
NOTRE DAME HAD NO ERRORS IN A SERIES	March 28-30, 2024 at No. 22 NC State
PLAYER COMMITTED FOUR OR MORE ERRORS IN A GAME	Tommy Chase, Feb. 19, 2012 vs Purdue (4 errors in 15-8 loss)
PLAYER COMMITTED THREE ERRORS IN A GAME	Lane Richards, Feb. 14, 2015 at Oklahoma (3 errors in 10-9 win)
PLAYER HAD 10 OR MORE ASSISTS IN A GAME	Mick Doyle (10), Apr. 18, 2010 at Seton Hall (7-4 win)
PLAYER HAD 18 OR MORE PUTOUTS IN A GAME	Zak Kutsulis (19), March 21, 2015 vs Louisville (6-4 loss in 18)
PLAYER HAD 15 OR MORE PUTOUTS IN A GAME	Carter Putz (16), June 5, 2022 vs. #24 Texas Tech (2-1 win)
PLAYER HAD 20 OR MORE FIELDING CHANCES IN A GAME	Trey Mancini (22), May 3, 2013 vs USF (8-2 loss, 19)
Fielding Categories	
NOTRE DAME DID NOT WALK A BATTER	March 17, 2024 (Jack Radel, Ricky Reeth, David Lally Jr and Caden Spivey in 3-4 loss at Florida State)
NOTRE DAME WAS SHUT OUT IN THREE-STRAIGHT GAMES	Mar. 2-4, 2012 at Texas State (6-0, 6-0, 5-0)
NOTRE DAME WAS SHUT OUT IN CONSECUTIVE GAMES	March 9-10, 2018 at Miami (3-0, 9-0)
NOTRE DAME WAS SHUT OUT	April 24, 2024 vs. Central Michigan (2-0)
NOTRE DAME SHUT OUT AN OPPONENT (1 OR MORE PITCHERS)	April 24, 2024 (13-0 win vs. Boston College): Rory Fox (1.2) Tobey McDonough (3.1), Sammy Cooper (1.0), Will Jacobsen (1.0)
PITCHER HIT THREE OR MORE BATTERS IN A GAME	Matt Bedford, March 10, 2024 at Virginia Tech (3 HBP in 2.1 IP)
PITCHER RECORDED 15 WINS IN A SEASON	Aaron Heilman, 2001 (15-0)
PITCHER RECORDED 10 WINS IN A SEASON	Adam Norton, 2013 (10-5)
PITCHER STARTED SEASON 5-0 OR BETTER	John Michael Bertrand (6-0) & Jack Findlay (5-0), 2022
PITCHER ALLOWED 4 HOME RUNS IN A GAME	David Phelps, Apr. 25, 2008 vs St. John's, 6.2 IP, 12 H, 6 ER, 1 K

T NDBASEBALL

61

THE LAST TIME

NOTRE DAME SWEPT A 3-GAME CONFERENCE SERIES	April 19-21, 2024 vs. Boston College (14-3, 9-4, 13-0)
NOTRE DAME SWEPT A 3-GAME CONFERENCE SERIES (HOME)	April 19-21, 2024 vs. Boston College (14-3, 9-4, 13-0)
NOTRE DAME SWEPT A 3-GAME CONFERENCE SERIES (ROAD)	April 1-3, 2022 at #5 Florida State (2-0 (12), 5-4, 9-7)
NOTRE DAME SWEPT A 3-GAME NON-CONFERENCE SERIES	March 1-3, 2024 at Tennessee Tech (14-3, 15-11, 14-11)
NOTRE DAME SWEPT A 3-GAME NON-CONFERENCE SERIES (HOME)	May 12-14, 2023 vs Akron (5-2, 5-4, 2-1)
NOTRE DAME SWEPT A 3-GAME NON-CONFERENCE SERIES (ROAD)	March 1-3, 2024 at Tennessee Tech (14-3, 15-11, 14-11)
NOTRE DAME SWEPT A 3-GAME NON-CONFERENCE WEEKEND	March 4-6 (Cambria College Classic) Illinois (W, 6-1), Michigan State (2-1) & Minnesota (3-1)
NOTRE DAME SWEPT A 4-GAME NON-CONFERENCE WEEKEND	Feb. 19-22, 2015 (Alamo Irish Classic) Incarnate Word (W, 14-1 & 11-1), Villanova (8-1) & Northwestern (7-3)
NOTRE DAME WAS SWEPT IN A CONFERENCE SERIES	April 12-14, 2024, vs. No. 13 North Carolina (0-13, 2-7, 3-10)
NOTRE DAME WAS SWEPT IN A 3-GAME CONFERENCE SERIES	April 12-14, 2024, vs. No. 13 North Carolina (0-13, 2-7, 3-10)
NOTRE DAME WAS SWEPT IN A CONFERENCE SERIES (HOME)	April 5-7, 2024, vs. No. 2 Clemson (7-3, 3-2, 13-12 (11))
NOTRE DAME WAS SWEPT IN A 3-GAME CONFERENCE SERIES (HOME)	April 5-7, 2024, vs. No. 2 Clemson (7-3, 3-2, 13-12 (11))
NOTRE DAME WAS SWEPT IN A 3-GAME NON-CONFERENCE SERIES	Feb. 15-17, 2019 at Arizona State (1-10, 7-21, 5-16)
NOTRE DAME WAS SWEPT IN 3-GAME NON-CONF. SERIES (HOME)	Mar. 20-21, 2010 vs Michigan State (0-13, 4-7, 0-3)
NOTRE DAME WAS SWEPT IN A 3-GAME NON-CONF. SERIES (ROAD)	Feb. 15-17, 2019 at Arizona State (1-10, 7-21, 5-16)
THE IRISH PLAYED EXTRA INNINGS	April 7, 2024 vs. No. 2 Clemson (13-12 loss - 11 innings)
THE IRISH PLAYED IN A 0-0 GAME THAT WENT TO EXTRA INNINGS	April 1, 2022 at #5 Florida State (0-0 into the 12th, ND won 2-0 in 12)
THE IRISH PLAYED 14 OR MORE INNINGS	April 18, 2015 vs. NC State (4-2 loss in 14)
THE IRISH PLAYED 18 OR MORE INNINGS	March 21, 2015 vs. #8 Louisville (6-4 loss in 18)
THE IRISH PLAYED 19 OR MORE INNINGS	May 3, 2012 vs USF (8-2 loss in 19)
THE IRISH PLAYED TWO CONSECUTIVE EXTRA-INNING GAMES	March 19, 2017 at Pitt (won 4-3 in 11 innings and lost 2-1 in 12 innings of doubleheader)
THE IRISH PLAYED THREE CONSECUTIVE EXTRA-INNING GAMES	Mar. 13-15, 2001 in Fresno, CA vs Navy (4-4/10) & vs Fresno State (5-4 win/10) & vs Miami (0H) (3-2 win/11)
NOTRE DAME PLAYED A GAME OVER 4 HOURS	March 19, 2021 vs. Duke (6-4 win in 13 innings; 4:16)
NOTRE DAME PLAYED A GAME UNDER 2 HOURS	April 19, 2022 vs. Valpo (5-1 win in 9 innings and 1:56)
NOTRE DAME PLAYED CONSECUTIVE GAMES UNDER 2 HOURS	April 3, 2009 vs Villanova (3-1 win in 9 innings; 1:41) & April 4, 2009 vs Villanova (9-3 win in 9 innings; 1:43)