SCORE BY QUARTERS

Team	1st	2nd	3rd	4th	Total
Notre Dame	14	17	13	7	51
Navy	0	7	7	0	14

SCORING SUMMARY

Qtr	Time	Scoring Play	V-H
1st	10:28	ND - #13 R.Leonard 1 yd rush (#92 Z.Yoakam kick), 9-75, 04:32	7-0
1st	05:44	ND - #10 K.Mitchell 6 yd pass from #13 R.Leonard (#92 Z.Yoakam kick), 3-7, 01:19	14-0
2nd	13:33	Navy - #11 B.Horvath 47 yd rush (#17 N.Kirkwood kick), 5-80, 02:18	14-7
2nd	12:28	ND - #4 J.Love 64 yd rush (#92 Z.Yoakam kick), 3-75, 01:05	21-7
2nd	05:05	ND - #4 J.Love 2 yd rush (#92 Z.Yoakam kick), 9-40, 04:57	28-7
2nd	00:26	ND - #92 Z.Yoakam 32 yd FG, 9-63, 01:20	31-7
3rd	08:44	Navy - #22 E.Heidenreich 1 yd rush (#17 N.Kirkwood kick), 12-75, 06:16	31-14
3rd	05:35	ND - #5 B.Collins 37 yd pass from #13 R.Leonard (#92 Z.Yoakam kick), 7-75, 02:57	38-14
3rd	04:18	ND - #3 J.Sneed 0 yd fumble return (#90 E.Goins kick missed), 01:17	44-14
4th	07:08	ND - #21 K.Young 4 yd rush (#92 Z.Yoakam kick), 4-16, 02:12	51-14

TIME DETAILS

Kickoff time: 12:08 PM End of Game: 03:20 PM Total elapsed: 03:12

OFFICIALS

Referee: Marcus Woods Umpire: Sean Geraghty Linesman: Monique Washington Line judge: Jim Casey Back judge: Jacques Hooper Field judge: Conor Clougherty Side judge: Mike Cullin Center judge: Jeffrey Tomlin Replay Official: William Scott

WEATHER

Weather: Sunny 63 F Wind: South East 8 mph



FULL GAME

NOTRE DAME

RUSHING	No.	Gain	Loss	Net	TD	Lg	Avg
Jeremiyah Love	12	103	1	102	2	64	8.5
Riley Leonard	10	88	5	83	1	24	8.3
Kedren Young	10	52	0	52	1	10	5.2
Jadarian Price	5	19	0	19	0	7	3.8
Aneyas Williams	3	9	0	9	0	4	3.0
Totals:	40	271	6	265	4	64	6.6

PASSING			C-A	-I	Yds	Т	D	Lo	ng	Sack
Riley Leonard			13-2	1-0	178	2	2	4	12	1
Steve Angeli			2-4-	-0	23	(0	1	19	0
	Tot	als:	15-2	5-0	201	2	2	4	12	1
RECEIVING			TAR	No.	Yard	ls	YΑ	C	TD	Long
Jordan Faison			5	4	52		2	5	0	26
Beaux Collins			2	2	42		C)	1	37
Mitchell Evans			2	2	25		1	1	0	13
Kris Mitchell			4	2	10		6	i	1	6
Jaden Greathouse			3	1	42		19	9	0	42
Davis Sherwood			1	1	19		1	7	0	19
Aneyas Williams			1	1	8		2	2	0	8
Jayden Thomas			2	1	5		C)	0	5
Jeremiyah Love			1	1	-2		C)	0	0
Eli Raridon			1	0	0		C)	0	0
Jayden Harrison			1	0	0		C)	0	0
	Tot	als:	23	15	201		8	0	2	42
PUNTING			No.	Yds	Avg		Lor	ıg	In20	ТВ
James Rendell			2	90	45.0)	49)	1	0
	Tot	als:	2	90	45.0)	49)	1	0
RETURNS		Pun	t		Kicko	ff		İ	Inter	cept
	No	Yds	s Lg	No	Yds	L	.g	No	Yd	s Lg
Jordan Faison	0	0	0	1	16	1	6	0	0	0
Leonard Moore	0	0	0	0	0	(0	1	0	0
Totals:	0	0	0	1	16	1	6	1	0	0
FIELD GOALS			Qtr	Т	ime	C	Dist		Re	sult
Zac Yoakam			1st	0	0:51		36		MIS	SED
Zac Yoakam			2nd	0	0:26		32		GC	OOD
KICKOFFS			No.	Ya	ards	A	٩vg		ТВ	ОВ
Eric Goins			8	5	503	6	2.9		3	0
Marcello Diomede			1		55	5	5.0		0	0
ALL-PURPOSE			Rush	R	v K	R	PF	?	IR	Total
Jeremiyah Love			102	-2	2 0)	0		0	100
Riley Leonard			83	() ()	0		0	83
Jordan Faison			0	5	2 1	6	0		0	68
Kedren Young FUMBLES			52	() ()	0		0	52

Notre Dame - None

Navy - Alex Tecza 2-1, Blake Horvath 2-2, Isaiah Bryant 2-1, Eli Heidenreich 1-1

RUSHING		No.	Gain	Loss	Net	TD	L	3	Avg
Blake Horvath		14	141	12	129	1	60)	9.2
Eli Heidenreich		11	52	1	51	1	12	2	4.6
Alex Tecza		12	37	4	33	0	7	,	2.8
Shane Reynolds		1	6	0	6	0	6	i	6.0
Daba Fofana		2	4	0	4	0	2	2	2.0
Braxton Woodson		2	1	0	1	0	1		0.5
TEAM		1	0	2	-2	0	0)	-2.0
	Totals:	43	241	19	222	2	60	0	5.2
PASSING	•	C-	A-I	Yds	TD	Lor	ng	S	ack
Blake Horvath		7-	13-1	88	0	32	2		0
Luke Hutchison		0-	1-0	0	0	0			0
	Totals:	7-	14-1	88	0	0 32		0	
RECEIVING		TA	R No.	Yard	ls Y	AC	TD	L	.ong
Alex Tecza		3	2	39		7	0		32
Eli Heidenreich		4	2	10		8	0		6
Brandon Chatman		2	1	21		1	0		21
Luke Hutchison		1	1	11		2	0		11
Nathan Kent		3	1	7		0	0		7
Blake Horvath		1	0	0	1	0	0		0
	Totals:	14	7	88	1	18	0		32

PUNTING			No.	Yds	Avg	Lo	ng	In20	ТВ
Riley Riethman			2	120	60.0	6	8	0	2
	Tot	als:	2	120	60.0	6	8	0	2
RETURNS		Pun	t	ı	Kickof	f	I	nterce	pt
	No	Yds	Lg	No	Yds	Lg	No	Yds	Lg
Isaiah Bryant	1	2	2	4	43	17	0	0	0
Eli Heidenreich	1	-1	0	0	0	0	0	0	0
Totals:	2	1	2	4	43	17	0	0	0
FIELD GOALS			Qtr	Ti	me	Dist		Resu	lt
Nathan Kirkwood			2nd	01	:46	40		MISS	ED

KICKOFFS	No.	Yards	Avg	TB	ОВ
Lance Gossett	3	184	61.3	0	0

ALL-PURPOSE	Rush	Rcv	KR	PR	IR	Total
Blake Horvath	129	0	0	0	0	129
Alex Tecza	33	39	0	0	0	72
Eli Heidenreich	51	10	0	-1	0	60
Isaiah Bryant	0	0	43	2	0	45



PIREST DOWNS	FULL GAME	ND	Navy
Passing 8 4 Porally 1 3 NET YARDS RUSHING 265 222 Rushing Allempta 40 43 Average Per Bush 6.6 5.2 Rushing Touchdowns 4 2 Yards Gained Rushing 271 241 Yards Gained Rushing 6 19 Ever YARDS PASSING 201 88 Compelions-Attempts-Int 1525-0 7-14-1 Average Per Completion 13.4 12.6 Passing Touchdowns 2 0 TOTAL OFFERSE YARDS 466 310 Total offence plays 65 37 Average Par Rush 9.6 30 Total offence plays 65 37 Average Wards Per Plut 9.0 2.5 Tumbos: Number Lost 0 0 7.5 Pull'S-YARDS 29.0 2120 Ner Yards Per Putt 45.0 0 0 10-1 Yards 9.6 9.6 0	FIRST DOWNS	20	17
Penally	Rushing	11	10
KET YARDS RUSHING 255 222 Rushing Attempts 40 43 Average Por Rush 6.6 5.2 Rushing Touchdowns 4 2 Yards Gained Rushing 271 244 Yards Gained Rushing 6 19 Yards Gained Rushing 6 19 ETY YARDS PASSING 201 88 Completions Attempts Int 15.25 0 7.14-1 Average Per Completion 13.4 12.6 Passing Touchdowns 2 0 OTAL OFFENSE VARDS 466 310 Total offense plays 65 57 Average Per Completion 13.4 12.6 Passing Touchdowns 2 0 OTAL OFFENSE VARDS 466 310 Oral Corrections of Park 465 37 Average Per Completion 13.4 12.6 Passing Touchdowns 2 0 Total Corrections Comments 46 310 Total Corrections Comments 45 40	Passing	8	4
Flushing Attempts 40 43 Average Per Push 6.6 5.2 Flushing Touchdowns 4 2 Vardis Gainer Bushing 6 19 HET YARDS PASSING 201 88 Completions Attempts Int 15.25.0 7-14-1 Average Per Attempt 8.0 6.3 Average Per Attempt Interface 8.0 6.3 Vaverage Per Completion 13.4 12.6 Passing Touchdowns 2 0 TOTAL OFFENSE YARDS 486 310 Total offerse plays 65 57 Average Par Completion 12.2 0 Total offerse plays 65 310 Total Offerse plays 65 57 Average Variation 0.0 7-5 Variation 0.0 0.7 Fariation State Surface 9-80 5-40 Vulture-YARDS 2-90 2-10 Average Yards Per Purt 45.0 0.0 Inside 2D 1 0	Penalty	1	3
Average Per Push	NET YARDS RUSHING	265	222
Rishing Touchdowns	Rushing Attempts	40	43
Yards Cained Rushing 271 241 Yards Lots Rushing 6 19 IET YARDS PASSING 201 88 Completions-Attempts-Int 15/250 7-14-1 Average Per Attempt 8.0 6.3 Average Per Completion 19.4 12.6 Passing Touchdowns 2 0 O'OTAL OFFENSE YARDS 466 310 Total offense plays 65 57 Average Gain Per Pity 7.2 5.4 umbles: Number-Lost 0.0 7-5 renalities: Number Lost 0.0 7-5 renalities: Number Yards 9-80 5-40 PUINTS-YARDS 2-90 2-120 Varrage Sards Per Punt 44.5 40 Inside 20 1 0 On Yards 0 2 Tell or Jack Per Punt 44.5 40 Inside 20 1 0 O' Yards 9-58 3-18 Average Yards Per Kickoff 44.5 4	Average Per Rush	6.6	5.2
Yards Lost Rushing 6 19 BET YARDS PASSING 201 88 Completions-Attempts Int 15:250 7:4-1 Average Par Cattempt 8.0 6.3 Average Par Completion 13:4 12.6 Passing Touchdowns 2 0 OTOTAL OFFENSE YARDS 466 310 Total offense plays 65 57 Average Gain Per Play 7.2 5.4 Tumbles: Number-Lost 0.0 7.5 Fernalities: Number-Yards 9.80 5-40 PUNTS-YARDS 2.90 2.120 Average Yards Per Punt 45.5 40 Nat Yards Per Punt 45.5 40 Sob Yards 0 2 2 Sob Yards 0 2 2 Cluckbacks 0 2 2 Fair catch 0 2 1 Ou-doublacks 0 2 1 Average Yards Per Kickoff 48.6 43.3 3 3 <td>Rushing Touchdowns</td> <td>4</td> <td>2</td>	Rushing Touchdowns	4	2
NET YARDS PASSING 201 88 Compelions-Altempts-Intl 15-25-0 7-14-1 Average Per Altempt 8.0 6.3 Average Per Completion 13.4 12.6 Passing Touchdowns 2 0 TOTAL OFFENSE YARDS 486 310 Total offerse plays 65 57 Vaverage Gain Per Play 7.2 5.4 **umbles: Number Lost 0.0 7.5 **Palletis: Number Yards 9.80 5-40 **PUNTS-YARDS 2.90 2.120 **Varsage Per Punt 45.0 60.0 **Var Yards Per Punt 41.5 40 **Var Yards Per Punt 44.5 40 **Inside 20 1 0 2 **Fair catch 0 2 2 **Four Yards 6.2 6.1 3 **Var Yards Per Kickoff 62.0 6.13 3 **Var Yards Per Kickoff 62.0 6.13 3 **Var Yards Per Kickoff 62.0 6.	Yards Gained Rushing	271	241
Completions-Attempts-Int 15-25-0 7-14-1 Average Per Completion 8.0 6.3 Passing Touchdowns 2 0 OTOTAL OFTENSE YANDS 466 310 Total offense plays 65 57 Average Gain Per Play 7.2 5.4 wimbles: Number Lost 0-0 7.5 Penallies: Number Vards 9-80 5-40 Puntiliss: Number Yards 9-80 5-40 Average Yards Per Punt 45.0 60.0 Net Yards Per Punt 44.5 40 Net Yards Per Punt 44.5 40 Inside 20 1 0 50 Yards 0 2 Touchbacks 0 0 Fair Catch 0 0 Vardage Per Rickoff 44.8 43.3 Touchbacks 3 0 <tr< td=""><td>Yards Lost Rushing</td><td>6</td><td>19</td></tr<>	Yards Lost Rushing	6	19
Average Per Attempt 8.0 6.3 Average Per Completion 13.4 12.6 Passing Touchdowns 2 0 COTAL OFERNSE YARDS 466 310 Total offense plays 65 57 Average Gain Per Play 7.2 5.4 Furblisk: Number Lost 0.0 0.75 Femalties: Number Yards 980 5.40 PUNTS-YARDS 2.90 2.120 Average Yards Per Punt 45.0 60.0 Net Yards Per Punt 44.5 40 Incide 20 1 0 Sob - Yards 0 2 Touchbacks 0 2 Fair catch 0 0 QCKOFF-YARDS 9.558 3.184 Average Yards Per Kickoff 62.0 61.3 Average Practicked 62.0 61.3 Average Practicked 3 0 Fair Catch Yards 37 38 Punt Yards Per Kickoff 44.8 43.3 Outh Yard	NET YARDS PASSING	201	88
Average Per Completion 13.4 12.6 Passing Touchdowns 2 0 TOTAL OFFERSY 466 310 TOTAL OFFERSY 65 57 Average Gain Per Play 7.2 5.4 Furnbles: Number-Lost 0-0 7.5 Fenalties: Number-Vards 9-80 5-40 PUNTSY-VARDS 2-90 2-120 Average Yards Per Punt 45.0 60.0 Inside 20 1 0 10 ** Yards 0 2 10 ** Touchbacks 0 2 Fair catch 0 2 10 ** Concept Per Kickoff 62.0 61.3 Net Yards Per Kickoff 44.8 43.3 10 ** Touchbacks 3 0 Fair catch Yards 37 38 Net Yards Per Kickoff 44.8 43.3 10 ** Touchbacks 3 0 Fair Catch Yards 37 38 Net Yards Per Kickoff 62.0 61.3 Net Yards Per Kick	Completions-Attempts-Int	15-25-0	7-14-1
Passing Touchdowns 2 0 OTAL OFFENSE YARDS 466 310 Total offense Parlay 65 57 Average Gain Per Play 7.2 5.4 umbles: Number-Lost 0.0 7.5 Fenalties: Number-Vards 9.80 5.40 PUNTS-VARDS 2.90 2.120 Average Yards Per Punt 44.5 40 Inside 20 1 0 50+ Yards 0 2 Touchbacks 0 2 Fair catch 0 0 CKCKOFF-VARDS 9.568 3.184 Average Yards Per Kikotif 62.0 61.3 Net Yards Per Kikotif 44.8 43.3 Touchbacks 3 0 Fair Catch Yards 37 38 Touchbacks 3 0 Fair Catch Yards 0.0 0.5 Touchbacks 3 0 Fair Catch Yards 0.0 0.5 Touchbacks 3 0 </td <td>Average Per Attempt</td> <td>8.0</td> <td>6.3</td>	Average Per Attempt	8.0	6.3
TOTAL OFFENSE YARDS 466 310 Average Gain Per Play 7.2 5.4 Average Gain Per Play 7.2 5.4 umbles: Number-Lost 0-0 7.5 Penaltisis: Number Vards 980 5.40 PUNTS-YARDS 2-90 2-120 Average Yards Per Purt 45.5 60.0 Net Yards Per Purt 44.5 40 Inside 20 1 0 2 50+ Yards 0 2 2 50+ Yards 0 2 2 Fair catch 0 0 0 CKCKOFF-VARDS 9-588 3-184 Average Yards Per Kickoff 62.0 61-3 Net Yards Per Kickoff 62.0 61-3 Net Yards Per Kickoff 44.8 43.3 10-cubhacks 37 38 Verage Par Return 0.0 0.5 Cickoff returns: Number-Yads-TD 1-16-0 4-43-0 Average Per Return 10.0 0.0 Receptable Fi	Average Per Completion	13.4	12.6
Total offense plays 65 57 Average Gain Per Play 7.2 5.4 umbles: Number-Lost 0-0 7-5 Penalties: Number-Yards 9.80 5.40 PUNTS-YARDS 2.90 2-120 Average Yards Per Punt 45.0 60.0 Net Yards Per Punt 44.5 40 Inside 20 1 0 50- Yards 0 2 Touchbacks 0 2 Fair catch 0 0 KOKOFF-YARDS 9-558 3-184 Average Yards Per Kickoff 62.0 61.3 Net Yards Per Kickoff 62.0 61.3 Net Yards Per Kickoff 44.8 43.3 Touchbacks 3 0 Fair Catch Yards 37 38 Tour Intures: Number-Yards-TD 0-0 0.5 Average Per Return 0.0 0.5 Kickoff returns: Number-Yards-TD 1-6.0 4-43-0 Average Per Return 3.0 0	Passing Touchdowns	2	0
Average Gain Per Play 7.2 5.4 'umblies: Number-Lost 0.0 7.5 Penalties: Number-Yards 9.80 5.40 PUNTS-YARDS 2.90 2-120 Average Yards Per Punt 45.0 60.0 Net Yards Per Punt 44.5 40 Inside 20 1 0 50+ Yards 0 2 Touchbacks 0 0 Fair catch 0 0 Occoping Alexand 48.8 43.3 Touchbacks 3 0 Fair Catch Yards 35.0 3.8 Average Parkickoff 44.8 43.3 Net Yards Per Kickoff 44.8 43.3 Touchbacks 3 0 Fair Catch Yards 37 38 Punt returns: Number-Yards-TD 0.0 0.5 Average Per Return 16.0 10.8 Interceptions: Number-Yds-TD 11-0 0.0 Variage Per Return 16.0 0.0 Variage Per Return	TOTAL OFFENSE YARDS	466	310
Fumbles: Number-Lost 0-0 7-5 Fenalties: Number-Yards 980 5-40 ValVITS-YARDS 2-90 2-120 Average Yards Per Punt 45.0 60.0 Net Yards Per Punt 44.5 40 Inside 20 1 0 2 50+ Yards 0 2 2 Touchbacks 0 2 2 Fair catch 0 0 0 OCKCKOF+VARDS 9-558 3-184 4 Average Yards Per Kickoff 62.0 61.3 4 Net Yards Per Kickoff 62.0 61.3 4 Net Yards Per Kickoff 44.8 43.3 0 Fair Catch Yards 3 0 6 Fair Catch Yards 3 0 2-1-0 Average Per Kickoff 0-0 0-5 6 Cickoff ethurs: Number-Yards-TD 1-10-0 0-0 0-0 Cickoff ethurs: Number-Yards-TD 2-28-1 0-0 0-0 Oisseesion Time	Total offense plays	65	57
Penalties: Number-Yards 9-80 5-40 PUNTS-VARDS 2-90 2-120 Average Yards Per Punt 45.0 60.0 Net Yards Per Punt 44.5 40 Inside 20 1 0 56+ Yards 0 2 Touchbacks 0 2 Fair catch 0 0 OCKCOFF-VARDS 9-558 3-184 Average Yards Per Kickoff 62.0 61.3 Net Yards Per Kickoff 62.0 61.3 Net Yards Per Kickoff 44.8 43.3 Touchbacks 37 38 Pair Catch Yards 37 38 Punt returns: Number-Yards-TD 0-0 2-1-0 Average Per Return 16.0 16.8 Kickoff returns: Number-Yds-TD 1-16-0 4-43-0 Average Per Return 16.0 10.8 Interceptions: Number-Yds-TD 2-28-1 0-0 Valuerceptions: Number-Yds-TD 2-28-1 0-0 Valuerceptionsous 0 0 <td>Average Gain Per Play</td> <td>7.2</td> <td>5.4</td>	Average Gain Per Play	7.2	5.4
PUNTS-YARDS 2-90 2-120 Average Yards Per Punt 45.0 60.0 Net Yards Per Punt 44.5 40 Inside 20 1 0 50+ Yards 0 2 Touchbacks 0 2 Fair catch 0 0 QCKOFF-YARDS 9-558 3-184 Average Yards Per Kickoff 62.0 61.3 Net Yards Per Kickoff 44.8 43.3 Touchbacks 3 0 Fair Catch Yards 37 38 Punt returns: Number-Yards-TD 0-0 0-5 Average Per Return 0.0 0.5 Kickoff returns: Number-Yds-TD 1-16-0 4-43-0 Average Per Return 10.0 0-0 Micscellaneous Yards 10.0 0-0 Villacellaneous Yards 10.0 0-0 Villacellaneous Yards 10.0 0-0 Possession Time 30.29 29.31 1st Quarter 10.0 0-0 2n	Fumbles: Number-Lost	0-0	7-5
Average Yards Per Punt 45.0 60.0 Net Yards Per Punt 44.5 40 Inside 20 1 0 50+ Yards 0 2 Touchbacks 0 0 Fair catch 0 0 KICKOFF-YARDS 9-558 3-184 Average Yards Per Kickoff 62.0 61.3 Net Yards Per Kickoff 44.8 43.3 Touchbacks 3 0 Fair Catch Yards 37 38 Peut returns: Number-Yards-TD 0-0 0.5 Cickoff returns: Number-Yards-TD 1.160 4.43 Average Per Return 10.0 0.0 netroeptions: Number-Yds-TD 1.0 0 verage Per Return 10.0 0 netroeptions: Number-Yds-TD 1.0 0 netroeptions: Number-Yds-TD 2.28-1 0-0 verage Per Return 10.0 0 netroeptions: Number-Yds-TD 2.9 29:31 1st Quarter 0 0	Penalties: Number-Yards	9-80	5-40
Net Yards Per Punt 44.5 40 Inside 20 1 0 56+ Yards 0 2 Touchbacks 0 2 Fair catch 0 0 GKCKOFF-YARDS 9-558 3-184 Average Yards Per Kickoff 62.0 61.3 Net Yards Per Kickoff 44.8 43.3 Touchbacks 3 0 Fair Catch Yards 37 38 Punt returns: Number-Yards-TD 0-0-0 2-1-0 Average Per Return 0.0 0.5 Gkoffer feutns: Number-Yds-TD 1-16-0 4-43-0 Average Per Return 16.0 10.8 Interceptions: Number-Yds-TD 2-28-1 0-0-0 Valuation 9.0 0 Passession Time 30:29 29:31 1st Cuarter 99:56 05:52 <	PUNTS-YARDS	2-90	2-120
Net Yards Per Punt 44.5 40 Inside 20 1 0 5b+ Yards 0 2 Touchbacks 0 2 Fair catch 0 0 QKCKOFF-YARDS 9558 3.184 Average Yards Per Kickoff 44.8 43.3 Touchbacks 3 0 Fair Catch Yards 37 38 Punt returns: Number-Yards-TD 0.0 2-1.0 Average Per Return 0.0 0.5 Gickoff returns: Number-Yds-TD 1.16-0 4.43-0 Average Per Return 16.0 10.8 Average Per Return 16.0 10.8 Average Per Return 10.0 0.0 Giscellaneous Yards-TD 2-28-1 0.0 Versege Per Return 10.0 0.0 Metzersession Time 30:29 29:31 41st Quarter 90:98 0.52 22rd Quarter 90:98 0.52 22rd Quarter 90:50 0.0 10rd-Va	Average Yards Per Punt		
Inside 20 1 0 50+ Yards 0 2 Touchbacks 0 0 Fair catch 0 0 ICKOFF-YARDS 9-558 3-184 Average Yards Per Kickoff 62.0 61.3 Net Yards Per Kickoff 44.8 43.3 Touchbacks 3 0 Fair Catch Yards 37 38 Purt returns: Number-Yards-TD 0-0-0 2-1-0 Average Per Return 0.0 0.5 Kickoff returns: Number-Yds-TD 11-60 443-0 Average Per Return 16.0 10.8 Increceptions: Number-Yds-TD 1-0-0 0-0 Increceptions: Number-Yds-TD 2-28-1 0-0 Increceptions: Number-Yds-TD 2-28-1 0-0 Inscellaneous Yards 0 0 Oosession Time 30.29 29.31 1st Quarter 9:08 05.52 2nd Quarter 9:06 05.52 2nd Quarter 9:06 05.04 <	-		
Touchbacks 0 2 Fair catch 0 0 GKCKOFF-YARDS 9-558 3-184 Average Yards Per Kickoff 62.0 61.3 Net Yards Per Kickoff 44.8 43.3 Touchbacks 3 0 Fair Catch Yards 37 38 Punt returns: Number-Yards-TD 0-0-0 2-1-0 Average Per Return 0.0 0.5 Kickoff returns: Number-Yds-TD 1-16-0 4-43-0 Average Per Return 16.0 10.8 Interceptions: Number-Yds-TD 1-0 0-0 Verble Beturns: Number-Yds-TD 2-28-1 0-0 Visiosellaneous Yards 0 0 Versession Time 30:29 29:31 Versession Time 90:08 05:52 2nd Quarter 90:08 05:52 2nd Quarter 90:06 06:44 3rd Quarter 90:56 05:04 4rb Quarter 90:56 05:04 4rb Quarter 90:56 1.3	Inside 20	1	0
Touchbacks 0 2 Fair catch 0 0 GKCKOFF-YARDS 9-558 3-184 Average Yards Per Kickoff 62.0 61.3 Net Yards Per Kickoff 44.8 43.3 Touchbacks 3 0 Fair Catch Yards 37 38 Punt returns: Number-Yards-TD 0-0-0 2-1-0 Average Per Return 0.0 0.5 Kickoff returns: Number-Yds-TD 1-16-0 4-43-0 Average Per Return 16.0 10.8 Interceptions: Number-Yds-TD 1-0 0-0 Verble Beturns: Number-Yds-TD 2-28-1 0-0 Visiosellaneous Yards 0 0 Versession Time 30:29 29:31 Versession Time 90:08 05:52 2nd Quarter 90:08 05:52 2nd Quarter 90:06 06:44 3rd Quarter 90:56 05:04 4rb Quarter 90:56 05:04 4rb Quarter 90:56 1.3	50+ Yards	0	2
KICKOFF-YARDS 9-558 3-184 Average Yards Per Kickoff 62.0 61.3 Net Yards Per Kickoff 44.8 43.3 Touchbacks 3 0 Fair Catch Yards 37 38 Purt returns: Number-Yards-TD 0-0-0 2-1-0 Average Per Return 0.0 0.5 Cikoff returns: Number-Yds-TD 1-16-0 4-43-0 Average Per Return 16.0 10.8 Interceptions: Number-Yds-TD 2-28-1 0-0-0 Possession Time 30:29 29:31 1st Quarter 09:08 05:52 2nd Quarter 09:08 05:52 4th Quarter 09:08 05:04 1bird-Down Conversions 1-1 2-3 3red-Zone Scores-Chances 5-6 1-3 Touchdowns 1	Touchbacks	0	
Average Yards Per Kickoff 62.0 61.3 Net Yards Per Kickoff 44.8 43.3 Touchbacks 3 0 Pair Catch Yards 37 38 Pair Catch Yards 0-0-0 2-1-0 Average Per Return 0.0 0.5 Kickoff returns: Number-Yds-TD 1-16-0 4-43-0 Average Per Return 16.0 10.8 Interceptions: Number-Yds-TD 2-28-1 0-0-0 Fumble Returns: Number-Yds-TD 0 0-0 Fumble Returns: Number-Yds-TD 0 0-0 Full Quarter 09:0 05:0 15 duther 09:56 05:04 Full Quarter 09:0	Fair catch	0	0
Net Yards Per Kickoff 44.8 43.3 Touchbacks 3 0 Fair Catch Yards 37 38 Punt returns: Number-Yards-TD 0-0 2-1-0 Average Per Return 0.0 0.5 Kickoff returns: Number-Yds-TD 1-16-0 4-43-0 Average Per Return 16.0 10.8 Interceptions: Number-Yds-TD 1-0.0 0-0-0 Fumble Returns: Number-Yds-TD 0 0 Version Session Time 30:29 29:31 1st Quarter 09:08 05:52 2nd Quarter 08:16 06:44 3rd Quarter 09:56 05:04 4th Quarter 09:56 05:04 1chird-Down Conversions 1-1 2-3 3rd-Zone Scores-Chances 5-6 1-3 3rd-Zone Scores-Chances 4 1 1cuchdowns 4 1 7at Kicks 6-7 2-2 2PLS Conversions 0-0 0-0 6ield Goals 1-2 0-1	KICKOFF-YARDS	9-558	3-184
Net Yards Per Kickoff 44.8 43.3 Touchbacks 3 0 Pair Catch Yards 37 38 Punt returns: Number-Yards-TD 0-0 0.5 Average Per Return 0.0 0.5 Kickoff returns: Number-Yds-TD 1-16-0 4-43-0 Average Per Return 16.0 10.8 Interceptions: Number-Yds-TD 10-0 0-0-0 Viscellaneous Yards 0 0 Possession Time 30:29 29:31 1st Quarter 09:08 05:52 2nd Quarter 08:06 06:44 3rd Quarter 09:06 05:04 4th Quarter 09:56 05:04 4th Ounter 09:56 05:04 1clind-Down Conversions 1-1 2-3 3cd-Zone Scores-Chances 5-6 1-3 Touchdowns 4 1 Field goals 1 0 Alt Kicks 6-7 2-2 Alt Kicks 6-7 2-2 Al	Average Yards Per Kickoff	62.0	61.3
Fair Catch Yards 37 38 Put returns: Number-Yards-TD 0-0-0 2-1-0 Average Per Return 0.0 0.5 Kickoff returns: Number-Yds-TD 1-16-0 4-43-0 Average Per Return 16.0 10.8 Average Per Return 16.0 10.8 Interceptions: Number-Yds-TD 1-0-0 0-0-0 Fumble Returns: Number-Yds-TD 2-28-1 0-0-0 Miscellaneous Yards 0 0 Possession Time 30:29 29:31 1st Quarter 09:08 05:52 2nd Quarter 08:16 06:44 3rd Quarter 09:08 05:04 1hird-Down Conversions 8-13 4-11 5-0x14-Down Conversions 1-1 2-3 3rd-Zone Scores-Chances 5-6 1-3 Touchdowns 4 1 Field goals 1 0 2rd Kicks 6-7 2-2 2rd Kicks 6-7 2-2 2rd Kicks 6-7 2-2	-	44.8	43.3
Punt returns: Number-Yards-TD 0-0-0 2-1-0 Average Per Return 0.0 0.5 Kickoff returns: Number-Yds-TD 1-16-0 4-43-0 Average Per Return 16.0 10.8 hereceptions: Number-Yds-TD 1-0-0 0-0-0 remble Returns: Number-Yds-TD 2-28-1 0-0-0 discellaneous Yards 0 0 Dessession Time 30:29 29:31 1st Quarter 09:08 05:52 2nd Quarter 09:08 05:52 2nd Quarter 09:08 05:04 4th Quarter 09:56 05:04 Fourth-Down Conversions 8-13 4-11 Fourth-Down Conversions 1-1 2-3 Red-Zone Scores-Chances 5-6 1-3 Touchdowns 4 1 Field goals 1 0 PAT Kicks 6-7 2-2 PIS Conversions 0-0 0-0 Field Goals 1-2 0-1	Touchbacks	3	0
Average Per Return 0.0 0.5 Cickoff returns: Number-Yds-TD 1-16-0 4-43-0 Average Per Return 16.0 10.8 Interceptions: Number-Yds-TD 1-0-0 0-0-0 Gunble Returns: Number-Yds-TD 2-28-1 0-0-0 Miscellaneous Yards 0 0 Possession Time 30:29 29:31 1st Quarter 09:08 05:52 2rd Quarter 08:16 06:44 3rd Quarter 09:08 05:04 4th Quarter 09:56 05:04 1chird-Down Conversions 8-13 4-11 1chird-Down Conversions 1-1 2-3 1ced-Zone Scores-Chances 5-6 1-3 1rouchdowns 4 1 1 Field goals 1 0 2AT Kicks 6-7 2-2 2PLS Conversions 0-0 0-0 2Field Goals 1-2 0-1	Fair Catch Yards	37	38
Average Per Return 0.0 0.5 Cickoff returns: Number-Yds-TD 1-16-0 4-43-0 Average Per Return 16.0 10.8 Interceptions: Number-Yds-TD 1-0-0 0-0-0 Fumble Returns: Number-Yds-TD 2-28-1 0-0-0 Miscellaneous Yards 0 0 Possession Time 30:29 29:31 1st Quarter 09:08 05:52 2nd Quarter 08:16 06:44 3rd Quarter 09:08 05:04 4th Quarter 09:56 05:04 1chird-Down Conversions 8-13 4-11 2ced-Zone Scores-Chances 5-6 1-3 1ced-Zone Scores-Chances 5-6 1-3 1cuchdowns 4 1 1cuchdowns 4 1 1cuchdowns 4 1 1cuchdowns 0 1-5 2ct Act Kicks 6-7 2-2 2ct Scores-Chances 6-7 2-2 2ct Scores-Chances 6-7 2-2			
Kickoff returns: Number-Yds-TD 1-16-0 4-43-0 Average Per Return 16.0 10.8 nterceptions: Number-Yds-TD 1-0-0 0-0-0 Fumble Returns: Number-Yds-TD 2-28-1 0-0-0 Miscellaneous Yards 0 0 Ossession Time 30:29 29:31 1st Quarter 09:08 05:52 2nd Quarter 09:08 05:52 2nd Quarter 03:09 11:51 4th Quarter 09:56 05:04 1hird-Down Conversions 8-13 4-11 Fourth-Down Conversions 1-1 2-3 1ed-Zone Scores-Chances 5-6 1-3 Touchdowns 4 1 Field goals 1 0 2acks By: Number-Yards 0-0 1-5 2-AT Kicks 6-7 2-2 2Pts Conversions 1-2 0-1	Average Per Return		0.5
Average Per Return 16.0 10.8 Interceptions: Number-Yds-TD 1-0-0 0-0-0 Fumble Returns: Number-Yds-TD 2-28-1 0-0-0 Miscellaneous Yards 0 0 Possession Time 30:29 29:31 1st Quarter 09:08 05:52 2nd Quarter 08:16 06:44 3rd Quarter 09:56 05:04 4th Quarter 09:56 05:04 Flirid-Down Conversions 8-13 4-11 Fourth-Down Conversions 1-1 2-3 Red-Zone Scores-Chances 5-6 1-3 Red-Zone Scores-Chances 4 1 Field goals 1 0 Sacks By: Number-Yards 0-0 1-5 PAT Kicks 6-7 2-2 PPIS Conversions 0-0 0-0 Field Goals 1-2 0-1			
Interceptions: Number-Yds-TD 1-0-0 0-0-0 Fumble Returns: Number-Yds-TD 2-28-1 0-0-0 Miscellaneous Yards 0 0 Possession Time 30:29 29:31 1st Quarter 09:08 05:52 2nd Quarter 08:16 06:44 3rd Quarter 09:56 05:04 4th Quarter 09:56 05:04 Third-Down Conversions 8-13 4-11 Fourth-Down Conversions 1-1 2-3 Red-Zone Scores-Chances 5-6 1-3 Touchdowns 4 1 Field goals 1 0 Sacks By: Number-Yards 0-0 1-5 PAT Kicks 6-7 2-2 PPS Conversions 0-0 0-0 Field Goals 1-2 0-1		16.0	10.8
Fumble Returns: Number-Yds-TD 2-28-1 0-0-0 discellaneous Yards 0 0 Possession Time 30:29 29:31 1st Quarter 09:08 05:52 2nd Quarter 08:16 06:44 3rd Quarter 03:09 11:51 4th Quarter 09:56 05:04 Third-Down Conversions 8-13 4-11 Fourth-Down Conversions 1-1 2-3 8ed-Zone Scores-Chances 5-6 1-3 Touchdowns 4 1 Field goals 1 0 Sacks By: Number-Yards 0-0 1-5 PAT Kicks 6-7 2-2 2Pts Conversions 0-0 0-0 Field Goals 1-2 0-1	•		
Assession Time 0 0 Possession Time 30:29 29:31 1st Quarter 09:08 05:52 2nd Quarter 08:16 06:44 3rd Quarter 03:09 11:51 4th Quarter 09:56 05:04 Finird-Down Conversions 8-13 4-11 Fourth-Down Conversions 1-1 2-3 Red-Zone Scores-Chances 5-6 1-3 Touchdowns 4 1 Field goals 1 0 2AT Kicks 6-7 2-2 2PAT Kicks 6-7 2-2 2PIS Conversions 0-0 0-0 Field Goals 1-2 0-1	•		
Possession Time 30:29 29:31 1st Quarter 09:08 05:52 2nd Quarter 08:16 06:44 3rd Quarter 03:09 11:51 4th Quarter 09:56 05:04 Phird-Down Conversions 8-13 4-11 Fourth-Down Conversions 1-1 2-3 Red-Zone Scores-Chances 5-6 1-3 Touchdowns 4 1 Field goals 1 0 PAT Kicks 6-7 2-2 LPts Conversions 0-0 0-0 Field Goals 1-2 0-1			
1st Quarter 09:08 05:52 2nd Quarter 08:16 06:44 3rd Quarter 03:09 11:51 4th Quarter 09:56 05:04 1hird-Down Conversions 8-13 4-11 Fourth-Down Conversions 1-1 2-3 Red-Zone Scores-Chances 5-6 1-3 Touchdowns 4 1 Field goals 1 0 Sacks By: Number-Yards 0-0 1-5 PAT Kicks 6-7 2-2 Pts Conversions 0-0 0-0 field Goals 1-2 0-1	Possession Time		
2nd Quarter 08:16 06:44 3rd Quarter 03:09 11:51 4th Quarter 09:56 05:04 third-Down Conversions 8-13 4-11 Fourth-Down Conversions 1-1 2-3 Red-Zone Scores-Chances 5-6 1-3 Touchdowns 4 1 Field goals 1 0 Sacks By: Number-Yards 0-0 1-5 PAT Kicks 6-7 2-2 Pts Conversions 0-0 0-0 field Goals 1-2 0-1			
3rd Quarter 03:09 11:51 4th Quarter 09:56 05:04 Phird-Down Conversions 8-13 4-11 Fourth-Down Conversions 1-1 2-3 Red-Zone Scores-Chances 5-6 1-3 Touchdowns 4 1 Field goals 1 0 Sacks By: Number-Yards 0-0 1-5 PAT Kicks 6-7 2-2 Pts Conversions 0-0 0-0 Field Goals 1-2 0-1			
4th Quarter 09:56 05:04 Fhird-Down Conversions 8-13 4-11 Fourth-Down Conversions 1-1 2-3 Red-Zone Scores-Chances 5-6 1-3 Touchdowns 4 1 Field goals 1 0 Sacks By: Number-Yards 0-0 1-5 PAT Kicks 6-7 2-2 Pts Conversions 0-0 0-0 Field Goals 1-2 0-1			
Finird-Down Conversions 8-13 4-11 Fourth-Down Conversions 1-1 2-3 Red-Zone Scores-Chances 5-6 1-3 Touchdowns 4 1 Field goals 1 0 Sacks By: Number-Yards 0-0 1-5 PAT Kicks 6-7 2-2 Pts Conversions 0-0 0-0 Field Goals 1-2 0-1			
Fourth-Down Conversions 1-1 2-3 Red-Zone Scores-Chances 5-6 1-3 Touchdowns 4 1 Field goals 1 0 Sacks By: Number-Yards 0-0 1-5 PAT Kicks 6-7 2-2 Pts Conversions 0-0 0-0 Field Goals 1-2 0-1			
Red-Zone Scores-Chances 5-6 1-3 Touchdowns 4 1 Field goals 1 0 Sacks By: Number-Yards 0-0 1-5 PAT Kicks 6-7 2-2 Pts Conversions 0-0 0-0 Field Goals 1-2 0-1			
Touchdowns 4 1 Field goals 1 0 Sacks By: Number-Yards 0-0 1-5 PAT Kicks 6-7 2-2 Pts Conversions 0-0 0-0 Field Goals 1-2 0-1			
Field goals 1 0 Sacks By: Number-Yards 0-0 1-5 PAT Kicks 6-7 2-2 2Pts Conversions 0-0 0-0 Field Goals 1-2 0-1			
Gacks By: Number-Yards 0-0 1-5 PAT Kicks 6-7 2-2 2Pts Conversions 0-0 0-0 Field Goals 1-2 0-1			
PAT Kicks 6-7 2-2 2Pts Conversions 0-0 0-0 Field Goals 1-2 0-1			
Pts Conversions 0-0 0-0 CFIELD Goals 1-2 0-1			
Field Goals 1-2 0-1			
		27	0



FULL GAME

NOTRE DAME

#	Name	Solo	Ast	Total	Sacks-Yds	TFL-Yds	FF	FR-Yds	Int-Yds	BrUp	Blks	QBH
24	Jack Kiser	5	4	9	0.0-0	1.0-1	0	1-0	0-0	0	0	0
3	Jaylen Sneed	0	9	9	0.0-0	0.5-0	0	1-0	0-0	0	0	0
8	Adon Shuler	5	2	7	0.0-0	0.0-0	0	1-28	0-0	0	0	0
44	Junior Tuihalamaka	3	4	7	0.0-0	0.0-0	0	1-0	0-0	0	0	1
0	Xavier Watts	1	4	5	0.0-0	0.0-0	0	0-0	0-0	1	0	0
34	Drayk Bowen	1	4	5	0.0-0	0.0-0	0	0-0	0-0	0	0	0
97	Gabriel Rubio	2	2	4	0.0-0	0.0-0	0	0-0	0-0	0	0	0
56	Howard Cross III	0	4	4	0.0-0	0.0-0	0	0-0	0-0	0	0	1
28	Luke Talich	2	1	3	0.0-0	0.0-0	0	0-0	0-0	0	0	0
27	Kyngstonn Viliamu-Asa	0	3	3	0.0-0	0.0-0	0	0-0	0-0	0	0	0
29	Christian Gray	1	1	2	0.0-0	0.5-1	0	0-0	0-0	0	0	0
40	Joshua Burnham	0	2	2	0.0-0	0.0-0	0	0-0	0-0	1	0	0
41	Donovan Hinish	0	2	2	0.0-0	0.0-0	0	0-0	0-0	0	0	0
4	Jaiden Ausberry	1	0	1	0.0-0	0.0-0	0	0-0	0-0	0	0	0
10	Loghan Thomas	1	0	1	0.0-0	0.0-0	0	0-0	0-0	0	0	0
15	Leonard Moore	1	0	1	0.0-0	0.0-0	0	0-0	1-0	0	0	0
23	Kennedy Urlacher	0	1	1	0.0-0	0.0-0	0	0-0	0-0	0	0	0
2	Rod Heard II	0	1	1	0.0-0	0.0-0	0	1-0	0-0	0	0	0
99	Rylie Mills	0	1	1	0.0-0	0.0-0	0	0-0	0-0	0	0	0
37	Max Hurleman	0	1	1	0.0-0	0.0-0	0	0-0	0-0	0	0	0
	Totals	23	46	69	0.0-0	2.0-2	0	5-28	1-0	2	0	2

#	Name		Solo	Ast	Total	Sacks-Yds	TFL-Yds	FF	FR-Yds	Int-Yds	BrUp	Blks	QBH
44	Colin Ramos		5	10	15	0.0-0	0.5-1	0	0-0	0-0	0	0	0
43	Kyle Jacob		3	7	10	0.0-0	0.0-0	0	0-0	0-0	1	0	1
35	Luke Pirris		3	3	6	0.5-2	1.5-4	0	0-0	0-0	0	0	0
18	Rayuan Lane		0	6	6	0.0-0	0.0-0	0	0-0	0-0	0	0	0
13	Andrew Duhart		4	0	4	0.0-0	0.0-0	0	0-0	0-0	0	0	0
14	Jaxson Campbell		2	2	4	0.0-0	0.0-0	0	0-0	0-0	0	0	0
7	Mbiti Williams Jr.		2	1	3	0.0-0	0.0-0	0	0-0	0-0	0	0	0
0	Kenneth McShan		1	2	3	0.0-0	0.0-0	0	0-0	0-0	0	0	0
5	Matthew Seliga		1	2	3	0.0-0	0.0-0	0	0-0	0-0	0	0	0
96	Landon Robinson		0	3	3	0.0-0	0.5-0	0	0-0	0-0	0	0	0
97	Matthew Reyes		1	1	2	0.0-0	0.0-0	0	0-0	0-0	0	0	0
1	Dashaun Peele		1	1	2	0.0-0	0.0-0	0	0-0	0-0	1	0	0
39	Job Grant		1	1	2	0.0-0	0.0-0	0	0-0	0-0	0	0	0
94	Justin Reed		0	2	2	0.5-3	0.5-3	0	0-0	0-0	1	0	0
53	Marcus Bleazard		0	2	2	0.0-0	0.0-0	0	0-0	0-0	0	0	0
28	Amin Hassan		1	0	1	0.0-0	0.0-0	0	0-0	0-0	0	0	0
10	Arnel Heathington		1	0	1	0.0-0	0.0-0	0	0-0	0-0	0	0	0
98	Kendall Whiteside		0	1	1	0.0-0	0.0-0	0	0-0	0-0	0	0	0
95	Griffen Willis		0	1	1	0.0-0	0.0-0	0	0-0	0-0	0	0	0
91	Chreign LaFond		0	1	1	0.0-0	0.0-0	0	0-0	0-0	0	0	0
28	Bryce Allen		0	1	1	0.0-0	0.0-0	0	0-0	0-0	0	0	0
16	Giuseppe Sessi		0	1	1	0.0-0	0.0-0	0	0-0	0-0	0	0	0
		Totals	26	48	74	1.0-5	3.0-8	0	0-0	0-0	3	0	1



_			_		
Pos	##	OFFENSE	Pos	##	OFFENSE
WR	10	Mitchell, Kris	QB	11	Horvath, Blake
QB	13	Leonard, Riley	RB	22	Heidenreich, Eli
RB	4	Love, Jeremiyah	RB	24	Chatman, Brandon
WR	5	Collins, Beaux	FB	37	Reynolds, Shane
OL	50	Spindler, Rocco	FB	45	Fofana, Daba
OL	54	Knapp, Anthonie	OG	62	Bouton, Javan
OL	59	Wagner, Aamil	OG	64	Purvis, Ben
OL	74	Schrauth, Billy	OC	65	Self, Brent
OL	78	Coogan, Pat	ОТ	68	McMahon, Connor
TE	88	Evans, Mitchell	OG	69	Nichols, Cam
TE	9	Raridon, Eli	TE	83	Howard, Cody
Pos	##	DEFENSE	Pos	##	DEFENSE
Pos	## 0	DEFENSE Watts, Xavier	Pos CB	## 1	DEFENSE Peele, Dashaun
S	0	Watts, Xavier	СВ	1	Peele, Dashaun
S CB	0 15	Watts, Xavier Moore, Leonard	CB CB	1 13	Peele, Dashaun Duhart, Andrew
S CB LB	0 15 24	Watts, Xavier Moore, Leonard Kiser, Jack	CB CB LB	1 13 14	Peele, Dashaun Duhart, Andrew Campbell, Jaxson
S CB LB CB	0 15 24 29	Watts, Xavier Moore, Leonard Kiser, Jack Gray, Christian	CB CB LB S	1 13 14 18	Peele, Dashaun Duhart, Andrew Campbell, Jaxson Lane, Rayuan
S CB LB CB	0 15 24 29 34	Watts, Xavier Moore, Leonard Kiser, Jack Gray, Christian Bowen, Drayk	CB CB LB S	1 13 14 18 35	Peele, Dashaun Duhart, Andrew Campbell, Jaxson Lane, Rayuan Pirris, Luke
S CB LB CB LB	0 15 24 29 34 4	Watts, Xavier Moore, Leonard Kiser, Jack Gray, Christian Bowen, Drayk Ausberry, Jaiden	CB CB LB S LB	1 13 14 18 35 43	Peele, Dashaun Duhart, Andrew Campbell, Jaxson Lane, Rayuan Pirris, Luke Jacob, Kyle
S CB LB CB LB LB LB	0 15 24 29 34 4	Watts, Xavier Moore, Leonard Kiser, Jack Gray, Christian Bowen, Drayk Ausberry, Jaiden Burnham, Joshua	CB CB LB S LB LB	1 13 14 18 35 43	Peele, Dashaun Duhart, Andrew Campbell, Jaxson Lane, Rayuan Pirris, Luke Jacob, Kyle Ramos, Colin
S CB LB CB LB LB LB LB	0 15 24 29 34 4 40 44	Watts, Xavier Moore, Leonard Kiser, Jack Gray, Christian Bowen, Drayk Ausberry, Jaiden Burnham, Joshua Tuihalamaka, Junior	CB CB LB S LB LB CB	1 13 14 18 35 43 44 7	Peele, Dashaun Duhart, Andrew Campbell, Jaxson Lane, Rayuan Pirris, Luke Jacob, Kyle Ramos, Colin Williams Jr., Mbiti

Notre Dame

0-Colzie, Deion, 1-Greathouse, Jaden, 1-Clark, Jordan, 10-Thomas, Loghan, 13-Minich, Ben, 14-Gilbert, Micah, 16-Rendell, James, 18-Angeli, Steve, 2-Heard II, Rod, 2-Harrison, Jayden, 20-Williams, Aneyas, 21-Young, Kedren, 21-Hobbs, Karson, 22-Ford, Devyn, 23-Urlacher, Kennedy, 24-Price, Jadarian, 25-Zinter, Preston, 26-Salerno, Chris, 27-Viliamu-Asa, Kyngstonn, 28-Talich, Luke, 3-Sneed, Jaylen, 30-Young, Bryce, 32-Fisher, Justin, 35-Rezac, Teddy, 37-Hurleman, Max, 38-Sherwood, Davis, 39-Monteforte, Rino, 41-Hinish, Donovan, 45-Onyiuke, Kobi, 48-Diomede, Marcello, 55-Terek, Chris, 6-Faison, Jordan, 64-Otting, Joe, 72-Pendleton, Sam, 75-Absher, Sullivan, 77-Chan, Ty, 79-Baker, Tosh, 83-Thomas, Jayden, 84-Bauman, Kevin, 87-Flanagan, Cooper, 88-Mukam, Armel, 9-Oben, RJ, 90-Goins, Eric, 92-Yoakam, Zac, 96-Vinci, Joseph, 97-Rubio, Gabriel

Navy

0-Myers, Kroy, 0-McShan, Kenneth, 10-Heathington, Arnel, 16-Sessi, Giuseppe, 17-Kirkwood, Nathan, 25-Bryant, Isaiah, 28-Hassan, Amin, 28-Allen, Bryce, 29-Leonard, Gage, 32-Stepp, Turner, 33-Sanders, Jordan, 34-Franklin, Benjamin, 36-Hamilton, Phillip, 39-Grant, Job, 4-Walker, Adam, 42-Ingle, William, 43-Noe, Gavin, 46-Tecza, Alex, 5-Woodson, Braxton, 5-Seliga, Matthew, 53-Bleazard, Marcus, 56-Parker, MarcAnthony, 57-Spelios, Dylan, 58-Cauley, Coleman, 61-Acevedo, Jaylin, 72-Crawford, Greyson, 73-Whitehouse, Michael, 74-Hooper, Caden, 79-Smith II, Hoke, 8-Johnson II, Greg, 82-Kent, Nathan, 84-Velez, Regis, 88-Scully, Thomas, 89-Hutchison, Luke, 90-Riethman, Riley, 91-LaFond, Chreign, 92-Fry, Rayne, 95-Willis, Griffen, 98-Whiteside, Kendall, 99-Narayan, Tyler, 99-Gossett, Lance



NOTRE DAME

	Driv			Started		Drive I	Ended	Consumed	
Team Qtr		Spot	Time	Obtained	Spot	Time	How lost	PI - Yds	TOP
ND	1st	ND 25	15:00	Kickoff	Navy00	10:28	*TOUCHDOWN	9 - 75	04:32
ND		Navy07	07:03	Fumble	Navy00	05:44	*TOUCHDOWN	3 - 7	01:19
ND		Navy44	04:08	Fumble	Navy18	00:51	Missed FG	8 - 26	03:17
ND	2nd	ND 25	13:33	Kickoff	Navy00	12:28	*TOUCHDOWN	3 - 75	01:05
ND		ND 20	10:56	Punt	ND 21	10:02	Punt	3 - 1	00:54
ND		Navy40	10:02	Punt	Navy00	05:05	*TOUCHDOWN	9 - 40	04:57
ND		ND 23	01:46	FieldGoalMissed	Navy14	00:26	*FIELD GOAL	9 - 63	01:20
ND	3rd	ND 25	08:32	Kickoff	Navy00	05:35	*TOUCHDOWN	7 - 75	02:57
ND	4th	ND 20	11:44	Interception	ND 34	09:20	Punt	4 - 14	02:24
ND		Navy16	09:20	Punt	Navy00	07:08	*TOUCHDOWN	4 - 16	02:12
ND		ND 20	05:20	Punt	Navy26	00:00	End of half	8 - 54	05:20

Notre Dame	Q1	Q2	Q3	Q4	H1	H2	Total
Time of possession	09:08	08:16	03:09	09:56	17:24	13:05	30:29
3rd down conversions	3-4	1-4	2-2	2-3	4-8	4-5	8-13
Average field position	Navy42	ND 32	ND 25	ND 41	ND 43	ND 37	ND 41
4th down conversions	0-0	1-1	0-0	0-0	1-1	0-0	1-1

		Drive Started				Drive E	Ended	Consumed	
Team Qtr		Spot	Time	Obtained	Spot	Time	How lost	PI - Yds	TOP
Navy	1st	Navy11	10:23	Kickoff	Navy35	07:03	Fumble	6 - 24	03:20
Navy		Navy25	05:44	Kickoff	Navy44	04:08	Fumble	3 - 19	01:36
Navy		Navy20	00:51	FieldGoalMissed	ND 00	13:33	*TOUCHDOWN	5 - 80	02:18
Navy	2nd	Navy35	12:18	Kickoff	Navy48	10:56	Punt	4 - 13	01:22
Navy		Navy12	05:00	Kickoff	ND 23	01:46	Missed FG	8 - 65	03:14
Navy		Navy25	00:26	Kickoff	Navy23	00:00	End of half	12	00:26
Navy	3rd	Navy25	15:00	Kickoff	ND 00	08:44	*TOUCHDOWN	12 - 75	06:16
Navy		Navy04	05:35	Kickoff	Navy00	04:18	Fumble	34	01:17
Navy		Navy25	04:18	Kickoff	ND 17	11:44	Interception	13 - 58	07:34
Navy	4th	Navy25	07:08	Kickoff	Navy32	05:20	Punt	3 - 7	01:48

Navy	Q1	Q2	Q3	Q4	H1	H2	Total
Time of possession	05:52	06:44	11:51	05:04	12:36	16:55	29:31
3rd down conversions	1-1	1-3	2-6	0-1	2-4	2-7	4-11
Average field position	Navy19	Navy24	Navy18	Navy25	Navy21	Navy20	Navy21
4th down conversions	0-0	0-0	2-3	0-0	0-0	2-3	2-3



			Drive Started			Drive E	Consu	Consumed	
Team	Qtr	Spot	Time	Obtained	Spot	Time	How lost	PI - Yds	TOP
ND	1st	ND 25	15:00	Kickoff	Navy00	10:28	*TOUCHDOWN	9 - 75	04:32
Navy		Navy11	10:23	Kickoff	Navy35	07:03	Fumble	6 - 24	03:20
ND		Navy07	07:03	Fumble	Navy00	05:44	*TOUCHDOWN	3 - 7	01:19
Navy		Navy25	05:44	Kickoff	Navy44	04:08	Fumble	3 - 19	01:36
ND		Navy44	04:08	Fumble	Navy18	00:51	Missed FG	8 - 26	03:17
Navy		Navy20	00:51	FieldGoalMissed	ND 00	13:33	*TOUCHDOWN	5 - 80	02:18
ND	2nd	ND 25	13:33	Kickoff	Navy00	12:28	*TOUCHDOWN	3 - 75	01:05
Navy		Navy35	12:18	Kickoff	Navy48	10:56	Punt	4 - 13	01:22
ND		ND 20	10:56	Punt	ND 21	10:02	Punt	3 - 1	00:54
ND		Navy40	10:02	Punt	Navy00	05:05	*TOUCHDOWN	9 - 40	04:57
Navy		Navy12	05:00	Kickoff	ND 23	01:46	Missed FG	8 - 65	03:14
ND		ND 23	01:46	FieldGoalMissed	Navy14	00:26	*FIELD GOAL	9 - 63	01:20
Navy		Navy25	00:26	Kickoff	Navy23	00:00	End of half	12	00:26
Navy	3rd	Navy25	15:00	Kickoff	ND 00	08:44	*TOUCHDOWN	12 - 75	06:16
ND		ND 25	08:32	Kickoff	Navy00	05:35	*TOUCHDOWN	7 - 75	02:57
Navy		Navy04	05:35	Kickoff	Navy00	04:18	Fumble	34	01:17
Navy		Navy25	04:18	Kickoff	ND 17	11:44	Interception	13 - 58	07:34
ND	4th	ND 20	11:44	Interception	ND 34	09:20	Punt	4 - 14	02:24
ND		Navy16	09:20	Punt	Navy00	07:08	*TOUCHDOWN	4 - 16	02:12
Navy		Navy25	07:08	Kickoff	Navy32	05:20	Punt	3 - 7	01:48
ND		ND 20	05:20	Punt	Navy26	00:00	End of half	8 - 54	05:20



Date: Oct 26, 2024 Site: East Rutherford, New Jersey

Stadium: MetLife Stadium Attendance: 76112

P1

R3

R2

1st Quarter

Navy wins toss and defers; ND will receive; Nav will defend South end-zone.

(15:00) #99 L.Gossett kickoff 63 yards to the ND 02 fair catch by #6 J.Faison at ND 02.

Notre Dame drive starts at 15:00

- 1-10 ND 25 (14:59) No Huddle-Shotgun #13 R.Leonard pass complete short right to #10 K.Mitchell caught at ND 23, for 4 yards to the ND 29 (#14 J.Campbell).
- 2-6 ND 29 (14:26) No Huddle-Shotgun #13 R.Leonard pass complete short middle to #88 M.Evans caught at ND 32, for 13 yards to the ND 42 (#44 C.Ramos), 1ST DOWN.
- 1-10 ND 42 (13:51) No Huddle-Shotgun #4 J.Love rush middle for 5 yards gain to the ND 47 (#44 C.Ramos; #43 K.Jacob).
- ND 47 (13:19) No Huddle-Shotgun #4 J.Love rush middle for 1 yard loss to the ND 46 (#35 L.Pirris; #96 L.Robinson). 2-5 ND 46 (12:36) No Huddle-Shotgun #13 R.Leonard pass complete deep middle to #1 J.Greathouse caught at Navy31, for 42 yards 3-6 P2 to the Navy12 (#7 M.Williams Jr.), 1ST DOWN.
- 1-10 Navy12 (11:53) No Huddle-Shotgun #13 R.Leonard pass complete short left to #5 B.Collins caught at Navy07, for 5 yards to the Navv07, out of bounds at Navv07.
- (11:22) No Huddle-Shotgun #4 J.Love rush middle for 3 yards gain to the Navy04 (#18 R.Lane; #0 K.McShan). 2-5 Navy07
- (10:48) No Huddle-Shotgun #4 J.Love rush middle for 3 yards gain to the Navy01 (#44 C.Ramos), 1ST DOWN. 3-2 Navy04
- Navy01 (10:28) No Huddle #13 R.Leonard rush middle for 1 yard gain to the Navy00 TOUCHDOWN, clock 10:28. 1-G

#92 Z. Yoakam kick attempt good (H: #26 C.Salerno, LS: #39 R.Monteforte) Navy03

Notre Dame 7, Navy 0.

9 plays, 75 yards, 04:32

(10:28) #90 E.Goins kickoff 65 yards to the Navy00 #25 I.Bryant return 11 yards to the Navy11 (#28 L.Talich).

Navy drive starts at 10:23

- 1-10 Navy11 (10:22) #11 B.Horvath rush left for 3 yards gain to the Navy14 (#0 X.Watts; #24 J.Kiser).
- (09:46) No Huddle #22 E.Heidenreich rush left for 3 yards gain to the Navy17 (#8 A.Shuler; #40 J.Burnham). 2-7 Navy14
- (09:06) No Huddle #11 B.Horvath pass complete short right to #82 N.Kent caught at Navy24, for 7 yards to the Navy24 (#0 P1 3-4 Navy17 X.Watts), 1ST DOWN.

6 plays, 24 yards, 03:20

- 1-10 Navy24 (08:23) No Huddle #46 A.Tecza rush right for 3 yards gain to the Navy27 (#24 J.Kiser).
- (07:46) No Huddle-Shotgun #46 A.Tecza rush middle for 7 yards gain to the Navy34 (#24 J.Kiser), 1ST DOWN. 2-7 Navy27
- 1-10 Navy34 (07:10) No Huddle #46 A.Tecza rush right for 1 yard gain to the Navy35 fumbled by #46 A.Tecza at Navy30 recovered by ND #8 A.Shuler at Navy35 #8 A.Shuler return 28 yards to the Navy07 (#28 A.Hassan).

Notre Dame drive starts at 07:03

- Navy07 (06:58) No Huddle-Shotgun #24 J.Price rush middle for 4 yards gain to the Navy03 (#97 M.Reyes). 1-G
- Navy03 2-G (06:29) No Huddle-Shotgun #24 J.Price rush middle for 2 yards gain to the Navy01 (#43 K.Jacob).
- (06:15) No Huddle #13 Ř.Leonard rush middle for 1 yard gain to the Navy00 TÓUCHDOWN nullified by penalty, clock 06:13 3-G Navy01 PENALTY ND False Start (#74 B.Schrauth) 5 yards from Navy01 to Navy06. NO PLAY.
- (05:44) No Huddle-Shotgun #13 R.Leonard pass complete short middle to #10 K.Mitchell caught at Navy00, for 6 yards to Navy06 the Navy00 TOUCHDOWN, clock 05:44.
 - Navy03 #92 Z.Yoakam kick attempt good (H: #26 C.Salerno, LS: #39 R.Monteforte).

Notre Dame 14, Navy 0.

3 plays, 7 yards, 01:19 (05:44) #90 E.Goins kickoff 65 yards to the Navy00, Touchback.

Navy drive starts at 05:44

- P3 1-10 Navy25 (05:37) No Huddle-Shotgun #11 B.Horvath pass complete deep right to #46 A.Tecza caught at ND 48, for 32 yards to the ND 43 (#24 J.Kiser), 1ST DOWN.
- 1-10 ND 43 (05:07) No Huddle #46 A.Tecza rush middle for 4 yards gain to the ND 39 (#8 A.Shuler).
- 2-6 ND 39 (04:28) No Huddle-Shotgun #22 E.Heidenreich rush left for 7 yards gain to the ND 32 (#4 J.Ausberry) PENALTY Navy Personal Foul (#62 J.Bouton) 15 yards from ND 39 to Navy46. NO PLAY.
- 2-21 Navy46 (04:07) No Huddle #11 B.Horvath rush middle for 2 yards loss to the Navy44 fumbled by #11 B.Horvath at Navy44 recovered by ND #44 J.Tuihalamaka at Navy44, End Of Play.

3 plays, 19 yards, 01:36

Notre Dame drive starts at 04:08

- (04:07) No Huddle-Shotgun #13 R.Leonard pass complete short left to #4 J.Love caught at Navy46, for 2 yards loss to the 1-10 Navy44 Navy46 (#35 L.Pirris; #44 C.Ramos).
- (03:30) No Huddle-Shotgun #13 R.Leonard rush middle for 17 yards gain to the Navy29 (#13 A.Duhart), 1ST DOWN. 2-12 Navy46 R4
- (02:58) No Huddle-Shotgun #13 R.Leonard rush right for 8 yards gain to the Navy21 (#35 L.Pirris), out of bounds. 1-10 Navy29
- 2-2 Navy21 (02:41) No Huddle-Shotgun #13 R.Leonard pass complete short right to #83 J.Thomas caught at Navy16, for 5 yards to the P5 Navy16 (#1 D.Peele), out of bounds, 1ST DOWN.
- (02:16) No Huddle-Shotgun #4 J.Love rush middle for 3 yards gain to the Navy13 (#43 K.Jacob; #44 C.Ramos). 1-10 Navy16
- (01:42) No Huddle-Shotgun #13 R.Leonard pass incomplete short right to #83 J.Thomas thrown to Navy00 broken up by #1 2-7 Navy13 D.Peele.
- 3-7 Navy13 (01:36) No Huddle-Shotgun #13 R.Leonard sacked for loss of 5 yards to the Navy18 (#94 J.Reed, #35 L.Pirris).
- 4-12 Navy18 (00:50) #92 Z.Yoakam field goal attempt from 36 yards NO GOOD (H: #26 C.Salerno, LS: #39 R.Monteforte), clock 00:51. 8 plays, 26 yards, 03:17

Navy drive starts at 00:51

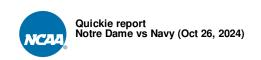
- 1-10 Navy20 (00:50) No Huddle-Shotgun #11 B.Horvath pass complete short left to #22 E.Heidenreich caught at Navy20, for 6 yards to the Navy26 (#3 J.Sneed; #44 J.Tuihalamaka).
- (00:17) No Huddle #11 B.Horvath rush middle for 5 yards gain to the Navy31 (#44 J.Tuihalamaka; #3 J.Sneed), 1ST R4 2-4 Navy26 DOWN.

		Time		1st D	owns		Conve	ersions				
Summary	Score	Poss	R	Р	Χ	Т	3rd	4td	Rushing	Passing	Penalties	
Notre Dame	14	09:08	2	3	0	5	3-4	0-0	11-40	7-8-0-73	1-5	-
Navv	0	05:52	2	2	0	4	1-1	0-0	8-24	3-3-0-45	1-15	









FIRST QUARTER ND Navy Score 14 0 5 FIRST DOWNS 4 **RUSHES-YARDS (NET)** 11-40 8-24 PASSING YDS (NET) 73 45 Passes Cmp-Att-Int 7-8-0 3-3-0 **TOTAL OFFENSE PLAYS-YARDS** 19-113 11-69 Fumble Returns-Yards 1-28 0-0 Punt Returns-Yards 0-0 0-0 Kickoff Returns-Yards 0-0 1-11 Interception Returns-Yards 0-0 0-0 Punts (Number-Avg) 0-0.0 0-0.0 0-0 2-2 Fumbles-Lost Penalties-Yards 1-5 1-15 Possession Time 09:08 05:52 Third-Down Conversions 3 of 4 1 of 1 0 of 0 0 of 0 Fourth-Down Conversions Red-Zone Scores-Chances 2-3 0-0

Nathan Kent

Punting

Eli Heidenreich

NOTRE DAME								
Rushing	No.	Gain	Loss	Net	TD	Lg	Avg	
Riley Leonard	4	26	5	21	1	17	5.2	
Jeremiyah Love	5	14	1	13	0	5	2.6	
Jadarian Price	2	6	0	6	0	4	3.0	
Passing	C-A-I)	/ds	TD	Long		Sack	
Riley Leonard	7-8-0		73	1	42		1	
Receiving	TAR	No.	Yards	s YA	СТ	D	Long	
Kris Mitchell	2	2	10	6		1	6	
Jaden Greathouse	1	1	42	19)	0	42	
Mitchell Evans	1	1	13	10)	0	13	
Beaux Collins	1	1	5	0		0	5	
Punting	No.	Yds	Avg	Lon	g l	n20	ТВ	
Punt Returns	No.		Yards	7	D.	L	.ong	
Kick Returns	No.		Yards	1	D	L	.ong	

Tackles	UA-A	Total	Sacks	TFL
Jack Kiser	3-1	4	0.0	0.0
Adon Shuler	1-1	2	0.0	0.0
Jaylen Sneed	0-2	2	0.0	0.0
Junior Tuihalamaka	0-2	2	0.0	0.0
Qtr Time Scoring P	lay			

1St	10:28	ND - #13 R.Leonard 1 yd rush (#92 Z.Yoakam kick), 9-75, 04:32
1st	05:44	ND - #10 K.Mitchell 6 yd pass from #13 R.Leonard (#92 Z.Yoakam kick), 3-7, 01:19

	NA	VY				
No.	Gain	Loss	Net	TD	Lg	Avg
4	15	0	15	0	7	3.8
3	8	2	6	0	5	2.0
1	3	0	3	0	3	3.0
C-A-I	•	Yds	TD	Long	9	Sack
3-3-0		45	0	32		0
TAR	No.	Yard	s Y	AC	TD	Long
1	1	32		5	0	32
	4 3 1 C-A-I 3-3-0	No. Gain 4 15 3 8 1 3 C-A-I 3-3-3-0	4 15 0 3 8 2 1 3 0 C-A-I Yds 3-3-0 45 TAR No. Yards	No. Gain Loss Net 4 15 0 15 3 8 2 6 1 3 0 3 C-A-I Yds TD 3-3-0 45 0 TAR	No. Gain Loss Net TD 4 15 0 15 0 3 8 2 6 0 1 3 0 3 0 C-A-I Yds TD Long 3-3-0 45 0 32 TAR No. Yards YAC	No. Gain Loss Net TD Lg 4 15 0 15 0 7 3 8 2 6 0 5 1 3 0 3 0 3 C-A-I VJ strong Long 3-3-0 45 0 32 TD TAR No. Yards YAC TD

0

6

Long

6

Avg

0

0

In20

TB

NAVV

Punt Returns	No.	Yards	TD	Long
Kick Returns	No.	Yards	TD	Long
Isaiah Bryant	1	11	0	11
Tackles	UA-A	Total	Sacks	TFL
Colin Ramos	2-3	5	0.0	0.5
Luke Pirris	1-3	4	0.5	1.5
Kyle Jacob	1-2	3	0.0	0.0
Amin Hassan	1-0	1	0.0	0.0
				V-H
				7.0

Yds

No.

7-0	
14-0	



R8

2nd Quarter

1-10	Navy31	(14:59) No Huddle-Shotgun #46 A.Tecza rush middle for 3 yards gain to the Navy34 (#97 G.Rubio; #24 J.Kiser).	
2-7	Navy34	(14:24) No Huddle #11 B.Horvath pass incomplete deep middle to #82 N.Kent thrown to ND 28 PENALTY ND Pass	X5
	-	Interference (#29 C.Gray) 15 yards from Navy34 to Navy49, 1ST DOWN. NO PLAY.	
1-10	Navy49	(14:17) No Huddle #46 A.Tecza rush middle for 4 yards gain to the ND 47 (#24 J.Kiser).	
2-6	ND 47	(13:40) No Huddle #11 B.Horvath rush right for 47 yards gain to the ND 00 TOUCHDOWN, clock 13:33, 1ST DOWN.	R6
		#17 N.Kirkwood kick attempt good (H: #90 R.Riethman, LS: #92 R.Fry).	

Notre Dame 14, Navy 7.

5 plays, 80 yards, 02:18

(13:33) #99 L.Gossett kickoff 55 yards to the ND 10 fair catch by #37 M.Hurleman at ND 10. Notre Dame drive starts at 13:33

1-10 ND 25 (13:29) No Huddle-Shotgun #13 R.Leonard rush right for 7 yards gain to the ND 32 (#43 K.Jacob).

2-3 ND 32 (13:07) No Huddle-Shotgun #4 J.Love rush middle for 4 yards gain to the ND 36 (#44 C.Ramos; #43 K.Jacob), 1ST DOWN. R6 1-10 ND 36 (12:36) No Huddle-Shotgun #4 J.Love rush middle for 64 yards gain to the Navy00 TOUCHDOWN, clock 12:28, 1ST R7

DOWN.

Navy03 #92 Z.Yoakam kick attempt good (H: #26 C.Salerno, LS: #39 R.Monteforte)

Notre Dame 21, Navy 7.

3 plays, 75 yards, 01:05

(12:28) #90 E.Goins kickoff 62 yards to the Navy03 #25 I.Bryant return 17 yards to the Navy20 (#10 L.Thomas; #37 M.Hurleman) PENALTY ND False Start (#10 L.Thomas) 5 yards from ND 35 to ND 30. NO PLAY. (12:23) #90 E.Goins kickoff 52 yards to the Navy18 #25 I.Bryant return 17 yards to the Navy35 (#23 K.Urlacher; #2 R.Heard

Navy drive starts at 12:18

- (12:15) No Huddle #11 B.Horvath pass complete short left to #89 L.Hutchison caught at Navy44, for 11 yards to the Navy46 P7 1-10 Navy35 (#29 C.Gray), 1ST DOWN.
- 1-10 Navy46 (11:44) No Huddle #45 D.Fofana rush middle for 2 yards gain to the Navy48 (#56 H.Cross III; #27 K.Viliamu-Asa).
- (11:11) No Huddle-Shotgun #11 B.Horvath pass incomplete short middle to #46 A.Tecza thrown to Navy50 broken up by 2-8 Navy48
- 3-8 Navy48 (11:08) No Huddle #11 B.Horvath pass incomplete deep right to #82 N.Kent thrown to ND 20 QB hurried by #56 H.Cross III.
- 4-8 Navy48 (11:00) #90 R.Riethman punt 52 yards to the ND 00, Touchback. 4 plays, 13 yards, 01:22

Notre Dame drive starts at 10:56

(10:53) No Huddle-Shotgun #13 R.Leonard pass incomplete short middle to #6 J.Faison thrown to ND 38.

- 1-10 ND 20 (10:48) No Huddle-Shotgun #24 J.Price rush middle for 1 yard gain to the ND 21 (#44 C.Ramos). 2-10 ND 20
- ND 21 (10:12) No Huddle-Shotgun #13 R.Leonard pass incomplete short right to #1 J.Greathouse thrown to ND 18 broken up by 3-9 #94 J.Reed.
- 4-9 ND 21 (10:07) #16 J.Rendell punt 41 yards to the Navy38 #25 I.Bryant return 2 yards to the Navy38 fumbled by #25 I.Bryant at Navy38 recovered by ND #24 J.Kiser at Navy40, End Of Play. 3 plays, 1 yards, 00:54

Notre Dame drive starts at 10:02

- (09:58) No Huddle-Shotgun #13 R.Leonard pass complete short middle to #6 J.Faison caught at Navy21, for 23 yards to 1-10 Navy40 the Navy17 (#1 D.Peele), out of bounds PENALTY ND Holding (#59 A.Wagner) 10 yards from Navy40 to Navy50. NO PI AY
- 1-20 Navy50 (09:31) No Huddle-Shotgun #13 R.Leonard pass complete short right to #6 J.Faison caught at ND 48, for 5 yards to the Navy45 (#43 K.Jacob).
- 2-15 Navy45 (08:54) No Huddle-Shotgun #13 R.Leonard pass incomplete short left to #1 J.Greathouse thrown to Navy38 broken up by #43 K.Jacob.
- 3-15 Navy45 (08:51) No Huddle-Shotgun #13 R.Leonard pass complete short right to #20 A.Williams caught at Navy39, for 8 yards to the Navy37 (#44 C.Ramos; #7 M.Williams Jr.).
- 4-7 (08:05) Shotgun #13 R.Leonard pass complete short middle to #6 J.Faison caught at Navy26, for 17 yards to the Navy20 **P8** Navy37 (#44 C.Ramos), 1ST DOWN.
- 1-10 Navy20 (07:37) No Huddle-Shotgun #13 R.Leonard rush middle for 5 yards gain to the Navy15 (#13 A.Duhart), out of bounds.
- (07:00) No Huddle-Shotgun #20 A.Williams rush middle for 4 yards gain to the Navy11 (#43 K.Jacob; #44 C.Ramos). 2-5 Navy15 (06:23) Timeout by ND .
- (06:21) No Huddle-Shotgun #4 J.Love rush middle for 2 yards gain to the Navy09 (#44 C.Ramos; #14 J.Campbell), 1ST 3-1 Navy11 R9 DOWŃ.
- 1-G Navy09 (05:42) No Huddle-Shotgun #4 J.Love rush middle for 7 yards gain to the Navy02 (#18 R.Lane; #96 L.Robinson).
- (05:05) No Huddle-Shotgun #4 J.Love rush middle for 2 yards gain to the Navy00 TOUCHDOWN, clock 05:05. Navy02 2-G
- #92 Z.Yoakam kick attempt good (H: #26 C.Salerno, LS: #39 R.Monteforte)

Notre Dame 28, Navy 7.

9 plays, 40 yards, 04:57 (05:05) #90 E.Goins kickoff 65 yards to the Navy00 #25 I.Bryant return 12 yards to the Navy12 (#10 L.Thomas).

Navy drive starts at 05:00

- 1-10 Navy12 (04:57) No Huddle-Shotgun #11 B.Horvath rush middle for 60 yards gain to the ND 28 (#15 L.Moore), 1ST DOWN.
- (04:14) No Huddle-Shotgun #11 B.Horvath pass incomplete short right to #82 N.Kent thrown to ND 18. 1-10 ND 28
- 2-10 ND 28 (04:10) No Huddle-Shotgun #46 A.Tecza rush middle for 4 yards gain to the ND 24 (#4 J.Ausberry).
- (03:33) No Huddle-Shotgun #11 B.Horvath rush left for 6 yards gain to the ND 18 (#44 J.Tuihalamaka), out of bounds, 1ST ND 24 R9 3-6 DOWN.
- 1-10 ND 18 (02:45) No Huddle-Shotgun #46 A.Tecza rush middle for 4 yards loss to the ND 22 fumbled by #46 A.Tecza at ND 22 recovered by Navy #46 A.Tecza at ND 22, End Of Play.
- 2-14 ND 22 (02:03) No Huddle-Shotgun #22 E.Heidenreich rush left for 1 yard loss to the ND 23 (#29 C.Gray; #3 J.Sneed).
- (01:55) No Huddle-Shotgun #11 B.Horvath pass incomplete short right to #22 E.Heidenreich thrown to ND 12 broken up by 3-15 ND 23 #0 X.Watts
- 4-15 ND 23 (01:46) #17 N.Kirkwood field goal attempt from 40 yards NO GOOD (H: #90 R.Riethman, LS: #92 R.Fry), clock 01:46.



8 plays, 65 yards, 03:14

Notre Dame drive starts at 01:46

1-10 ND 23	(01:45) No Huddle-Shotgun #13 R.Leonard pass complete deep left to #6 J.Faison caught at ND 43, for 26 yards to the ND	P10
	49 (#13 A.Duhart), out of bounds, 1ST DOWN.	

1-10 ND 49 (01:37) No Huddle-Shotgun #24 J.Price rush middle for 5 yards gain to the Navy46 (#96 L.Robinson; #18 R.Lane).

2-5 Navy46 (01:16) No Huddle-Shotgun #13 R.Leonard rush middle for 15 yards gain to the Navy31 (#35 L.Pirris), out of bounds, 1ST R11 DOWN.

1-10 Navy31 (01:08) No Huddle-Shotgun #13 R.Leonard pass incomplete short right to #10 K.Mitchell thrown to Navy20.

2-10 Navy31 (01:04) No Huddle-Shotgun #13 R.Leonard pass complete short left to #88 M.Evans caught at Navy20, for 12 yards to the P12 Navy19 (#7 M.Williams Jr.), 1ST DOWN.
(01:01) Timeout by ND.

1-10 Navy19 (01:01) No Huddle-Shotgun #13 R.Leonard pass incomplete short right thrown to Navy13 QB hurried by #43 K.Jacob.

2-10 Navy19 (00:54) No Huddle-Shotgun #13 R.Leonard rush middle for 5 yards gain to the Navy14 (#98 K.Whiteside; #44 C.Ramos).

3-5 Navy14 (00:34) No Huddle-Shotgun #13 R.Leonard pass incomplete short middle to #10 K.Mitchell thrown to Navy00.

4-5 Navy14 (00:26) #92 Z.Yoakam field goal attempt from 32 yards GOOD (H: #26 C.Salerno, LS: #39 R.Monteforte), clock 00:26.

Notre Dame 31, Navy 7. 9 plays, 63 yards, 01:20

(00:26) #90 E.Goins kickoff 62 yards to the Navy03 fair catch by #25 I.Bryant at Navy03.

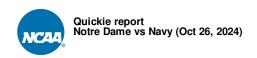
Navy drive starts at 00:26

1-10 Navy25 (00:24) Kneel down by Navy at Navy23 for loss of 2 yards.

1 plays, -2 yards, 00:26

		Time	e 1st Downs			Conve	rsions				
Summary	Score	Poss	R	Р	X	Т	3rd	4td	Rushing	Passing	Penalties
Notre Dame	17	08:16	4	3	0	7	1-4	1-1	12-121	5-11-0-68	3-30
Navy	7	06:44	3	1	1	5	1-3	0-0	10-119	1-5-0-11	0-0





SECOND QUARTER ND Navy Score 17 FIRST DOWNS 7 5 **RUSHES-YARDS (NET)** 12-121 10-119 PASSING YDS (NET) 68 11 5-11-0 1-5-0 Passes Cmp-Att-Int **TOTAL OFFENSE PLAYS-YARDS** 23-189 15-130 Fumble Returns-Yards 0-0 0-0 Punt Returns-Yards 0-0 1-2 Kickoff Returns-Yards 0-0 2-29 Interception Returns-Yards 0-0 0-0 Punts (Number-Avg) 1-41.0 1-52.0 Fumbles-Lost 0-0 2-1 Penalties-Yards 3-30 0-0 Possession Time 08:16 06:44 Third-Down Conversions 1 of 4 1 of 3 1 of 1 0 of 0 Fourth-Down Conversions Red-Zone Scores-Chances 2-2 0-1

N	OTRE	DAME				
No.	Gain	Loss	Net	TD	Lg	Avg
5	79	0	79	2	64	15.8
4	32	0	32	0	15	8.0
2	6	0	6	0	5	3.0
1	4	0	4	0	4	4.0
C-A-	·l	Yds	TD	Lon	g	Sack
5-11-	-0	68	0	26		0
TAR	No.	Yards	s YA	C	TD	Long
4	3	48	19	9	0	26
1	1	12	1		0	12
1	1	8	2		0	8
2	0	0	0		0	0
No.	Yds	Avg	Lon	g	In20	ТВ
-	41	41.0	41		0	0
1	41	71.0	71		U	•
	No. 5 4 2 1 C-A- 5-11 TAR 4 1 2	No. Gain 5 79 4 32 2 6 1 4 C-A-I 5-11-0 Vo. 4 3 1 1 1 1 2 0	5 79 0 4 32 0 2 6 0 1 4 0 C-A-I Yds 5-11-0 68 TAR No. Yards 4 3 48 1 1 12 1 1 8 2 0 0	No. Gain Loss Net 5 79 0 79 4 32 0 32 2 6 0 6 1 4 0 4 C-A-I Yds TD 5-11-0 68 0 TAR No. Yards YA 4 3 48 19 1 1 12 1 1 1 8 2 2 0 0 0	No. Gain Loss Net TD 5 79 0 79 2 4 32 0 32 0 2 6 0 6 0 1 4 0 4 0 C-A-I Yds TD Lon 5-11-0 68 0 26 TAR No. Yards YAC 4 3 48 19 1 1 12 1 1 1 8 2 2 0 0 0	No. Gain Loss Net TD Lg 5 79 0 79 2 64 4 32 0 32 0 15 2 6 0 6 0 5 1 4 0 4 0 4 C-A-I Yds TD Long 5-11-7 68 0 26 TD 4 3 48 19 0 1 1 12 1 0 1 1 8 2 0 2 0 0 0 0

Kick Returns	No. Yards		TD	Long			
Tackles	UA-A	Total	Sacks	TFL			
Christian Gray	1-1	2	0.0	0.5			
Jack Kiser	1-1	2	0.0	0.0			
Gabriel Rubio	0-1	1	0.0	0.0			
Howard Cross III	0-1	1	0.0	0.0			
Qtr Time Scoring Play							

2nd

13:33 Navy - #11 B.Horvath 47 yd rush (#17 N.Kirkwood kick), 5-80, 02:18

Rushing	No.	Gain	Loss	Net	TD	Lg	Avg	
Blake Horvath	3	113	0	113	1	60	37.7	
Alex Tecza	4	11	4	7	0	4	1.8	
Daba Fofana	1	2	0	2	0	2	2.0	
Eli Heidenreich	1	0	1	-1	0	0	-1.0	
Passing	C-A	-I Y	ds	TD	Long	g	Sack	
Blake Horvath	1-5-	0 .	11	0	11		0	
Receiving	TAR	No.	Yards	s YA	C	TD	Long	
Luke Hutchison	1	1	11	2	2	0	11	
Alex Tecza	1	0	0	()	0	0	
Nathan Kent	2	0	0	()	0	0	
Eli Heidenreich	1	0	0	()	0	0	
Punting	No.	Yds	Avg	Loi	ng	In20	ТВ	
Riley Riethman	1	52	52.0	52	2	0	1	
Punt Returns	No.		Yards	,	TD		Long	
Isaiah Bryant	1		2		0		2	
Kick Returns	No.		Yards	,	TD	L	.ong	
Isaiah Bryant	2		29		0		17	
Tackles	UA	-A	Total	;	Sacks	i	TFL	
Colin Ramos	2-	5	7		0.0		0.0	
Kyle Jacob	2-	2	4		0.0		0.0	
Andrew Duhart	2-0	0	2		0.0		0.0	
Landon Robinson	0-2	2	2		0.0		0.0	
							V-H	
							0-7	
							77	





3rd Quarter

(15:00) #90 E.Goins kickoff 65 yards to the Navy00, Touchback.

Navy drive starts at 15:00

- 1-10 Navy25 (14:58) No Huddle #46 A.Tecza rush middle for 1 yard gain to the Navy26 (#3 J.Sneed; #44 J.Tuihalamaka).
- 2-9 Navy26 (14:18) No Huddle #22 E.Heidenreich rush right for 7 yards gain to the Navy33 (#8 A.Shuler).
- 3-2 Navy33 (13:43) No Huddle #46 A.Tecza rush middle for 3 yards gain to the Navy36 (#3 J.Sneed; #24 J.Kiser), 1ST DOWN.
- 1-10 Navý36 (13:03) No Huddle #11 B.Horvath pass complete deep right to #24 B.Chatman caught at ND 44, for 21 yards to the ND 43 P11 (#3 J.Sneed; #8 A.Shuler), 1ST DOWN.
- 1-10 ND 43 (12:20) No Huddle #11 B.Horvath pass complete short right to #22 E.Heidenreich caught at ND 41, for 4 yards to the ND 39 (#8 A.Shuler), out of bounds.
- 2-6 ND 39 (11:45) No Huddle #45 D.Fofana rush middle for 2 yards gain to the ND 37 (#34 D.Bowen; #56 H.Cross III) PENALTY ND X12 Personal Foul (#99 R.Mills) 15 yards from ND 37 to ND 22, 1ST DOWN.
- 1-10 ND 22 (11:27) No Huddle-Shotgun #11 B.Horvath rush middle for 4 yards gain to the ND 18 (#56 H.Cross III; #34 D.Bowen).
- 2-6 ND 18 (10:47) No Huddle-Shotgun #22 E.Heidenreich rush right for 12 yards gain to the ND 06 (#0 X.Watts; #41 D.Hinish), 1ST R13 DOWN.
- 1-G ND 06 (10:12) No Huddle-Shotgun #22 E.Heidenreich rush middle for 3 yards gain to the ND 03 (#41 D.Hinish; #40 J.Burnham).
- 2-G ND 03 (09:31) No Huddle-Shotgun #89 L.Hutchison pass incomplete short right to #11 B.Horvath thrown to ND 00.
- 3-G ND 03 (09:27) No Huddle #11 B.Horvath rush middle for 2 yards gain to the ND 01 (#97 G.Rubio)
- 4-G ND 01 (08:44) No Huddle #22 E.Heidenreich rush left for 1 yard gain to the ND 00 TOUCHDOWN, clock 08:44.
 - ND 03 #17 N.Kirkwood kick attempt good (H: #90 R.Riethman, LS: #92 R.Fry).

Notre Dame 31, Navy 14.

12 plays, 75 yards, 06:16

(08:44) #99 L.Gossett kickoff 56 yards to the ND 09 #2 J.Harrison return 16 yards to the ND 25 (#58 C.Cauley; #18 R.Lane)

PENALTY Navy Offside (#57 D.Spelios) 5 yards from Navy35 to Navy30. NO PLAY.

PENALTY Navy Delay Of Game (#99 L.Gossett) 5 yards from Navy30 to Navy25. NO PLAY.

(08:39) #99 L.Gossett kickoff 66 yards to the ND 09 #6 J.Faison return 16 yards to the ND 25 (#0 K.McShan).

Notre Dame drive starts at 08:32

- 1-10 ND 25 (08:32) No Huddle-Shotgun #4 J.Love rush middle for 7 yards gain to the ND 32 (#97 M.Reyes; #43 K.Jacob).
- 2-3 ND 32 (07:53) No Huddle-Shotgun #13 R.Leonard pass incomplete short left to #9 E.Raridon thrown to ND 36.
- 3-3 ND 32 (07:49) No Huddle-Shotgun #13 R.Leonard pass complete short right to #1 J.Greathouse caught at ND 37, for 0 yards to
- the ND 32 (#7 M.Williams Jr.) PENALTY ND Illegal Formation 5 yards from ND 32 to ND 27. NO PLAY.

 3-8 ND 27 (07:26) No Huddle-Shotgun #13 R.Leonard rush middle for 24 yards gain to the Navy49 (#13 A.Duhart), out of bounds.
- 3-8 ND 27 (07:26) No Huddle-Shotgun #13 R.Leonard rush middle for 24 yards gain to the Navy49 (#13 A.Duhart), out of bounds, 1ST R13 DOWN.
- 1-10 Navy49 (07:10) No Huddle-Shotgun #20 A.Williams rush middle for 3 yards gain to the Navy46 (#44 C.Ramos).
- 2-7 Navy46 (06:38) No Huddle-Shotgun #13 R.Leonard rush middle for 6 yards gain to the Navy40 (#35 L.Pirris).
- 3-1 Navy40 (06:13) No Huddle-Shotgun #4 J.Love rush middle for 3 yards gain to the Navy37 (#18 R.Lane; #43 K.Jacob), 1ST DOWN. R14
- 1-10 Navy37 (05:40) No Huddle-Shotgun #13 R.Leonard pass complete deep right to #5 B.Collins caught at Navy00, for 37 yards to the P15 Navy00 TOUCHDOWN, clock 05:35, 1ST DOWN.

Navy03 #92 Z.Yoakam kick attempt good (H: #26 C.Salerno, LS: #39 R.Monteforte).

Notre Dame 38, Navy 14.

7 plays, 75 yards, 02:57
(05:35) #90 E.Goins kickoff 64 yards to the Navy01 #25 I.Bryant return 3 yards to the Navy04 fumbled by #25 I.Bryant at Navy04, out of bounds at Navy04.

Navy drive starts at 05:35

- 1-10 Navy04 (05:33) No Huddle #22 E.Heidenreich rush middle for 6 yards gain to the Navy10 (#44 J.Tuihalamaka).
- 2-4 Navy10 (04:56) No Huddle #11 B.Horvath rush left for 1 yard loss to the Navy09 (#24 J.Kiser).
- 3-5 Navý09 (04:21) No Huddle #11 B.Horvath rush middle for 9 yards loss to the Navy00 fumbled by #11 B.Horvath at Navy01 recovered by ND #3 J.Sneed at Navy00 TOUCHDOWN, clock 04:18.

Navy03 #90 E.Goins kick attempt failed (H: #26 C.Salerno, LS: #39 R.Monteforte)

Notre Dame 44, Navy 14.

3 plays, -4 yards, 01:17

(04:18) #90 E.Goins kickoff 65 yards to the Navy00, Touchback.

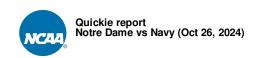
Navy drive starts at 04:18

- 1-10 Navy25 (04:10) No Huddle #11 B.Horvath pass incomplete short middle thrown to Navy28 PENALTY ND Roughing The Passer (#27 X14 K.Viliamu-Asa) 15 yards from Navy25 to Navy40, 1ST DOWN. NO PLAY.
- 1-10 Navy40 (04:02) No Huddle #11 B.Horvath rush right for 9 yards gain to the Navy49 (#97 G.Rubio).
- 2-1 Navy49 (03:29) No Huddle #46 A.Tecza rush middle for 6 yards gain to the ND 45 (#27 K.Viliamu-Asa; #34 D.Bowen), 1ST DOWN. R1
- 1-10 ND 45 (02:50) No Huddle #11 B.Horvath rush middle for 2 yards gain to the ND 43 (#99 R.Mills; #97 G.Rubio).
- 2-8 ND 43 (02:06) No Huddle #46 A.Tecza rush middle for 1 yard gain to the ND 42 (#27 K.Viliamu-Asa; #0 X.Watts).
- 3-7 ND 42 (01:32) No Huddle #22 E.Heidenreich rush right for 6 yards gain to the ND 36 (#34 D.Bowen; #0 X.Watts).
- 4-1 ND 36 (00:54) No Huddle #22 E.Heidenreich rush right for 4 yards gain to the ND 32 (#8 A.Shuler), 1ST DOWN. R16
 1-10 ND 32 (00:12) No Huddle #11 B.Horvath rush right for 2 yards gain to the ND 30 (#44 J.Tuihalamaka), out of bounds.

		Time	1st Downs				Conve	ersions				
Summary	Score	Poss	R	Р	X	Т	3rd	4td	Rushing	Passing	Penalties	
Notre Dame	13	03:09	2	1	0	3	2-2	0-0	5-43	1-2-0-37	3-35	
Navv	7	11:51	4	1	2	7	1-4	2-2	19-61	2-3-0-25	2-10	



13-7



THIRD QUARTER ND Navy Score 13 7 FIRST DOWNS 3 **RUSHES-YARDS (NET)** 5-43 19-61 PASSING YDS (NET) 37 25 Passes Cmp-Att-Int 1-2-0 2-3-0 **TOTAL OFFENSE PLAYS-YARDS** 7-80 22-86 Fumble Returns-Yards 1-0 0-0 Punt Returns-Yards 0-0 0-0 Kickoff Returns-Yards 1-16 1-3 Interception Returns-Yards 0-0 0-0 Punts (Number-Avg) 0-0.0 0.0-0 Fumbles-Lost 0-0 2-1 Popultios-Varde 3-35 2 10

Penalties-Yards										3-35				2-10		
Possession Time										03:09				11:51		
Third-Down Conversion	ns									2 of 2				1 of 4		
Fourth-Down Conversi	ons									0 of 0				2 of 2		
Red-Zone Scores-Cha	nces									0-0				1-2		
	NC	OTRE	DAME								NA	VY				
Rushing	No.	Gain	Loss	Net	TD	Lg	Avg	Rushi	ng	No.	Gain	Loss	Net	TD	Lg	Avg
Riley Leonard	2	30	0	30	0	24	15.0	Eli He	idenreich	7	39	0	39	1	12	5.6
Jeremiyah Love	2	10	0	10	0	7	5.0	Alex 7	ecza	4	11	0	11	0	6	2.8
Aneyas Williams	1	3	0	3	0	3	3.0	Blake	Horvath	7	19	10	9	0	9	1.3
								Daba	Fofana	1	2	0	2	0	2	2.0
Passing	C-A-I	Y	/ds 1	ΓD	Long	ı	Sack	Passi	ng	C-A-I	•	Yds ⁻	ΓD	Long	;	Sack
Riley Leonard	1-2-0	,	37	1	37		0	Blake	Horvath	2-2-0		25	0	21		0
								Luke Hutchison 0-1-0 0 0		0	0		0			
Receiving	TAR	No.	Yards	: Y	AC	TD	Long	Recei	ving	TAR	No.	Yards	YA	C T	D	Long
Beaux Collins	1	1	37	(0	1	37	Brand	on Chatman	1	1	21	1	(0	21
Eli Raridon	1	0	0	(0	0	0	Eli He	idenreich	1	1	4	2	2 (0	4
								Blake	Horvath	1	0	0	0) (0	0
Punting	No.	Yds	Avg	Lo	ng	In20	ТВ	Punti	ng	No.	Yds	Avg	Lon	ng I	n20	TB
Punt Returns	No.		Yards		TD	L	ong.	Punt	Returns	No.		Yards		TD	Lo	ong
Kick Returns	No.		Yards		TD	L	ong.	Kick F	Returns	No.		Yards		TD	Lo	ong
Jordan Faison	1		16		0		16	Isaiah	Bryant	1		3		0		3
Tackles	UA-	A	Total		Sacks		TFL	Tackle	es	UA-A	4	Total	5	Sacks		TFL
Adon Shuler	3-1		4		0.0		0.0	Kyle J	lacob	0-2		2		0.0		0.0
Drayk Bowen	0-4		4		0.0		0.0	Andre	w Duhart	1-0		1		0.0		0.0
Gabriel Rubio	2-1		3		0.0		0.0	Colin	Ramos	1-0		1		0.0		0.0
Jaylen Sneed	0-3		3		0.0		0.0	Kenne	eth McShan	1-0		1		0.0		0.0
Qtr Time Scoring F	Play															V-H
3rd 08:44 Navy - #2	2 E.Heide	enreich	1 yd rush	n (#17 l	N.Kirkv	vood l	kick), 12-	75, 06:16								0-7
3rd 05:35 ND - #5 B	.Collins 3	7 yd pa	ass from	#13 R.	Leonar	d (#92	2 Z.Yoaka	am kick), 7-75	, 02:57							7-7



 $\,$ 3rd $\,$ 04:18 $\,$ ND - #3 J.Sneed 0 yd fumble return (#90 E.Goins kick missed), 01:17 $\,$

4th Quarter

2-8	ND 30	(14:58) No Huddle #22 E.Heidenreich rush middle for 3 yards gain to the ND 27 (#8 A.Shuler).								
3-5	ND 27	(14:18) No Huddle #22 E.Heidenreich rush right for 7 yards gain to the ND 20 (#3 J.Sneed; #24 J.Kiser), 1ST DOWN.	R17							
1-10	ND 20	(13:40) No Huddle-Shotgun #11 B.Horvath pass incomplete deep right to #24 B.Chatman thrown to ND 00 QB hurried by								
		#44 J.Tuihalamaka.								
2-10	ND 20	(13:38) No Huddle-Shotgun #11 B.Horvath rush middle for 1 yard gain to the ND 19 (#44 J.Tuihalamaka; #56 H.Cross III).								
3-9	ND 19	(12:57) No Huddle #11 B.Horvath pass complete short middle to #46 A.Tecza caught at ND 14, for 7 yards to the ND 12								
		(#34 D.Bowen).								
4-2	ND 12	PENALTY Navy False Start (#82 N.Kent) 5 yards from ND 12 to ND 17. NO PLAY.								
4-7	ND 17	(11:47) No Huddle-Shotgun #11 B.Horvath pass intercepted by #15 L.Moore at ND 00, Touchback.								
		13 plays, 58 yards, 07:34								
Notre	Notre Dame drive starts at 11:44									

1-10 ND 20	(11:37) No Huddle-Shotgun #18 S.Angeli pass incomplete short right thrown to ND 31.	
2-10 ND 20	(11:28) No Huddle-Shotgun #18 S.Angeli sacked for loss of 9 yards to the ND 11 (#44 C.Ramos) PENALTY Navy Holding	X16
	10 yards from ND 20 to ND 30, 1ST DOWN. NO PLAY.	
1 10 ND 20	(11:12) No Huddle Shetgup #24 Drice ruch middle for 7 yarde gain to the ND 27 (#19 D Lanc: #1 D Deele)	

11:12) No Huddle-Shotgun #24 J.Price rush middle for 7 yards gain to the ND 37 (#18 R.Lane; #1 D.Peele) 1-10 ND 30

(10:35) No Huddle-Shotgun #24 J.Price rush middle for 1 yard gain to the ND 38 (#94 J.Reed; #95 G.Willis) PENALTY ND 2-3 ND 37 Illegal Shift 5 yards from ND 37 to ND 32. NO PLAY.

2-8 ND 32 (10:13) No Huddle-Shotgun #20 A.Williams rush middle for 2 yards gain to the ND 34 (#44 C.Ramos; #94 J.Reed). 3-6 ND 34 (09:36) No Huddle-Shotgun #18 S.Angeli pass incomplete short right to #2 J.Harrison thrown to ND 25.

(09:29) #16 J.Rendell punt 49 yards to the Navy17 #22 E.Heidenreich return for loss of 1 yard to the Navy17 fumbled by 4-6 ND 34 #22 E.Heidenreich at Navy17 recovered by ND #2 R.Heard II at Navy16, End Of Play.

Notre Dame drive starts at 09:20

1-10 Navy16 (09:18) No Huddle-Shotgun #18 S.Angeli pass complete short right to #6 J.Faison caught at Navy18, for 4 yards to the Navy12 (#14 J.Campbell).

(08:36) No Huddle-Shotgun #21 K.Young rush middle for 10 yards gain to the Navy02 (#14 J.Campbell; #18 R.Lane), 1ST 2-6 Navy12 R17

4 plays, 14 yards, 02:24

1-G Navy02 PENALTY ND False Start (#84 K.Bauman) 5 yards from Navy02 to Navy07. NO PLAY.

1-G Navy07 (07:41) No Huddle-Shotgun #21 K.Young rush middle for 3 yards gain to the Navy04 (#44 C.Ramos; #43 K.Jacob).

(07:08) No Huddle-Shotgun #21 K.Young rush middle for 4 yards gain to the Navy00 TOUCHDOWN, clock 07:08 PENALTY Navy04 Navy Offside declined.

Navy03 #92 Z. Yoakam kick attempt good (H: #26 C. Salerno, LS: #39 R. Monteforte)

Notre Dame 51, Navy 14.

4 plays, 16 yards, 02:12

(07:08) #48 M.Diomede kickoff 55 yards to the Navy10 fair catch by #22 E.Heidenreich at Navy10.

Navy drive starts at 07:08

1-10 Navy25 (07:05) No Huddle-Shotgun #5 B.Woodson rush right for 1 yard gain to the Navy26 (#28 L.Talich). #88 A.Mukam injured on the play.

- 2-9 Navy26 (06:42) No Huddle-Shotgun #37 S.Reynolds rush middle for 6 yards gain to the Navy32 (#3 J.Sneed; #28 L.Talich).
- Navy32 (06:01) No Huddle-Shotgun #5 B.Woodson rush left for 0 yards to the Navy32 (#3 J.Sneed; #37 M.Hurleman).
- Navy32 (05:29) #90 R.Riethman punt 68 yards to the ND 00, Touchback. 4-3

3 plays, 7 yards, 01:48

Notre Dame drive starts at 05:20

1-10 ND 20	(05:19) No Huddle-Shotgun #21 K.Young rush middle for 3 yards gain to the ND 23 (#5 M.Seliga; #95 G.Willis).	
2-7 ND 23	(04:39) No Huddle-Shotgun #21 K.Young rush middle for 10 yards gain to the ND 33 (#53 M.Bleazard; #5 M.Seliga), 1ST	R18
	DOWN.	
4 40 ND 00	(00 E4) N. H. J.II. OLD 1 (104 IC) (104	

(03:51) No Huddle-Shotgun #21 K.Young rush middle for 4 yards gain to the ND 37 (#39 J.Grant; #53 M.Bleazard). 1-10 ND 33 2-6 ND 37

(03:12) No Huddle-Shotgun #21 K.Young rush middle for 4 yards gain to the ND 41 (#0 K.McShan; #91 C.LaFond). (02:30) No Huddle-Shotgun #18 S.Angeli pass complete short right to #38 D.Sherwood caught at ND 43, for 19 yards to the P19 3-2 ND 41 Navy40 (#5 M.Seliga), 1ST DOWN.

(01:59) No Huddle-Shotgun #21 K.Young rush middle for 8 yards gain to the Navy32 (#28 B.Allen; #16 G.Sessi). 1-10 Navy40

2-2 Navy32

(01:15) No Huddle-Shotgun #21 K.Young rush middle for 1 yard gain to the Navy31 (#10 A.Heathington). 3-1 Navy31 (00:30) No Huddle-Shotgun #21 K.Young rush middle for 5 yards gain to the Navy26 (#39 J.Grant), 1ST DOWN. R20 8 plays, 54 yards, 05:20

		Time	1st Downs				Conve	rsions			
Summary	Score	Poss	R	Р	X	Т	3rd	4td	Rushing	Passing	Penalties
Notre Dame	7	09:56	3	1	1	5	2-3	0-0	12-61	2-4-0-23	2-10
Navy	0	05:04	1	0	0	1	1-3	0-1	6-18	1-3-1-7	2-15



FOURTH QUARTER	ND	Navy
Score	7	0
FIRST DOWNS	5	1
RUSHES-YARDS (NET)	12-61	6-18
PASSING YDS (NET)	23	7
Passes Cmp-Att-Int	2-4-0	1-3-1
TOTAL OFFENSE PLAYS-YARDS	16-84	9-25
Fumble Returns-Yards	0-0	0-0
Punt Returns-Yards	0-0	11
Kickoff Returns-Yards	0-0	0-0
Interception Returns-Yards	1-0	0-0
Punts (Number-Avg)	1-49.0	1-68.0
Fumbles-Lost	0-0	1-1
Penalties-Yards	2-10	2-15
Possession Time	09:56	05:04
Third-Down Conversions	2 of 3	1 of 3
Fourth-Down Conversions	0 of 0	0 of 1
Red-Zone Scores-Chances	1-1	0-0

	N	IOTRE	DAME				
Rushing	No.	Gain	Loss	Net	TD	Lg	Avg
Kedren Young	10	52	0	52	1	10	5.2
Jadarian Price	1	7	0	7	0	7	7.0
Aneyas Williams	1	2	0	2	0	2	2.0

Passing	C-A-I	Yo	ds Ti	D Lo	Long	
Steve Angeli	2-4-0	2	3 0	1	9	0
Receiving	TAR	No.	Yards	YAC	TD	Long
Davis Sherwood	1	1	19	17	0	19
Jordan Faison	1	1	4	6	0	4
Jayden Harrison	1	0	0	0	0	0
Punting	No.	Yds	Avg	Long	In20	ТВ
James Rendell	1	49	49.0	49	1	0
Punt Returns	No.	,	Yards	TD	L	.ona

Kick Returns	No.	Yards	TD	Long	
Tackles	UA-A	Total	Sacks	TFL	
Jaylen Sneed	0-3	3	0.0	0.0	
Luke Talich	1-1	2	0.0	0.0	
Adon Shuler	1-0	1	0.0	0.0	
Drayk Bowen	1-0	1	0.0	0.0	
Qtr Time Scoring Pla	ıy				

NAVY							
Rushing	No.	Gain	Loss	Net	TD	Lg	Avg
Eli Heidenreich	2	10	0	10	0	7	5.0
Shane Reynolds	1	6	0	6	0	6	6.0
Braxton Woodson	2	1	0	1	0	1	0.5
Blake Horvath	1	1	0	1	0	1	1.0
Passing	C-A-I	,	Yds	TD	Lon	g	Sack
Blake Horvath	1-3-1		7	0	7		0
Receiving	TAR	No.	Yard	s Y	AC	TD	Long
Alex Tecza	1	1	7	2	2	0	7
Brandon Chatman	1	0	0	()	0	0
Eli Heidenreich	1	0	0	()	0	0
Punting	No.	Yds	Avg	Loi	ng	In20	ТВ
Riley Riethman	1	68	68.0	68	3	0	1
Punt Returns	No.		Yards		TD	L	.ong
Eli Heidenreich	1		-1		0		0
Kick Returns	No.		Yards		TD	L	.ong
Tackles	UA-	A	Total		Sacks	;	TFL
Matthew Seliga	1-2		3		0.0		0.0
Colin Ramos	0-2		2		0.0		0.0
Jaxson Campbell		1-1			0.0		0.0
Job Grant	1-1		2		0.0		0.0
							V-H
							7-0

4th 07:08 ND - #21 K.Young 4 yd rush (#92 Z.Yoakam kick), 4-16, 02:12



