

# SCORE BY QUARTERS

Team	1st	2nd	3rd	4th	Total
Indiana	0	3	0	14	17
Notre Dame	7	10	3	7	27

# SCORING SUMMARY

Qtr	Time	Scoring Play	V-H
1st	10:57	UND - #4 J.Love 98 yd rush (#98 M.Jeter kick), 1-98, 00:14	0-7
2nd	12:52	UND - #83 J.Thomas 5 yd pass from #13 R.Leonard (#98 M.Jeter kick), 16-83, 09:08	0-14
2nd	03:26	IND - #39 N.Radicic 34 yd FG, 9-48, 04:00	3-14
2nd	00:07	UND - #98 M.Jeter 49 yd FG, 12-52, 03:13	3-17
3rd	04:21	UND - #98 M.Jeter 33 yd FG, 11-28, 06:42	3-20
4th	04:50	UND - #13 R.Leonard 1 yd rush (#98 M.Jeter kick), 9-78, 05:44	3-27
4th	01:27	IND - #4 M.Price 7 yd pass from #9 K.Rourke (#13 E.Sarratt pass from #9 K.Rourke), 12-76, 03:17	11-27
4th	00:25	IND - #3 O.Cooper Jr. 23 yd pass from #9 K.Rourke (#13 E.Sarratt pass from #9 K.Rourke failed), 8-50, 00:59	17-27

#### TIME DETAILS

Kickoff time: 08:10 PM End of Game: 11:36 PM Total elapsed: 03:26

#### OFFICIALS

Referee: David Alvarez Umpire: Marlow Fitzgerald Linesman: Andy Warner Line judge: Kelly Deterding Back judge: Donnie Aultman Field judge: Gabriel DeLeon Side judge: Fulton Carson Center judge: Dan Scanlan Replay Official: Eugene Semko

## WEATHER

Weather: Cloudy 27 F





# FULL GAME

# INDIANA

RUSHING	No.	Gain	Loss	Net	TD	Lg	Avg
Justice Ellison	11	43	6	37	0	15	3.4
Ty Son Lawton	10	37	3	34	0	22	3.4
Myles Price	1	2	0	2	0	2	2.0
Kurtis Rourke	5	8	18	-10	0	7	-2.0
Totals:	27	90	27	63	0	22	2.3

PASSING	C-A	<b>-</b> I	Yds	TD	L	ong	Sack
Kurtis Rourke	20-3	3-1	215	2		28	3
TEAM	0-1	-0	0	0		0	0
Totals:	20-3	4-1	215	2		28	3
RECEIVING	TAR	No.	Yard	ls `	AC/	TD	Long
Myles Price	6	5	56		34	1	17
Ke'Shawn Williams	8	5	45		12	0	16
Elijah Sarratt	7	4	67		16	0	28
Justice Ellison	2	2	6		9	0	7
Omar Cooper Jr.	3	1	23		3	1	23
Ty Son Lawton	1	1	10		4	0	10
Zach Horton	1	1	7		2	0	7
Miles Cross	4	1	1		1	0	1
Andison Coby	1	0	0		0	0	0
Totals:	33	20	215	5	81	2	28

PUNTING			No.	Yds	Avg	Lo	ng	In20	тв
James Evans			6	202	33.7	4	9	1	0
	Tot	als:	6	202	33.7	4	9	1	0
RETURNS		Punt		ł	Kickoff		Interce		pt
	No	Yds	Lg	No	Yds	Lg	No	Yds	Lg
Solomon Vanhorse	<b>No</b>	Yds 0	<b>Lg</b> 0	<b>No</b>	<b>Yds</b> 18	<b>Lg</b> 18	<b>No</b>	Yds 0	<b>Lg</b> 0
Solomon Vanhorse D'Angelo Ponds	-			<b>No</b> 1 0			-	1	

FIELD GOALS	Qtr	Time	Dist	Result
Nicolas Radicic	2nd	03:26	34	GOOD

KICKOFFS	No.	Yard	s .	Avg	тв	OB
Derek McCormick	2	125		62.5	0	0
ALL-PURPOSE	Rush	Rcv	KR	PR	IR	Total
Elijah Sarratt	0	67	0	0	0	67
Myles Price	2	56	0	0	0	58
Ke'Shawn Williams	0	45	0	0	0	45
Ty Son Lawton	34	10	0	0	0	44

FUMBLES

Indiana - Jailin Walker 1-0

Notre Dame - Mitchell Evans 1-0

# NOTRE DAME

RUSHING		No.	Gain	Loss	Net	TD	Lg	Avg
Jeremiyah Love		8	115	7	108	1	98	13.5
Jadarian Price		11	40	8	32	0	20	2.9
Riley Leonard		11	36	6	30	1	8	2.7
Aneyas Williams		4	24	0	24	0	12	6.0
TEAM		1	0	1	-1	0	0	-1.0
	Totals:	35	215	22	193	2	98	5.5
PASSING	Ĭ	C	C-A-I	Yds	TD	Lor	ng	Sack
Riley Leonard		23	3-32-1	201	1	44	1	2
	Totals	: 23	8-32-1	201	1	44	1	2

RECEIVING			TAR	No.	Yard	s Y/	AC	TD	Long
Jordan Faison			10	7	89	З	5	0	44
Aneyas Williams			5	4	15	1	6	0	9
Beaux Collins			4	2	18		6	0	10
Jeremiyah Love			2	2	18	1	7	0	10
Mitchell Evans			3	2	17	1	2	0	9
Jayden Thomas			2	2	13	1	2	1	8
Kris Mitchell			1	1	11		1	0	11
Jadarian Price			1	1	8		Э	0	8
Jaden Greathouse			1	1	8	:	2	0	8
Eli Raridon			1	1	4		C	0	4
Deion Colzie			1	0	0		C	0	0
	Tot	als:	31	23	201	1	10	1	44
PUNTING			No.	Yds	Avg	Lo	ng	In20	ТВ
James Rendell			2	68	34.0	3	7	1	0
	Tot	als:	2	68	34.0	3	7	1	0
RETURNS	Pun		t	Kicko		ff		Intere	cept
	No	Yds	s Lg	No	Yds	Lg	No	o Yd	s Lg
			-9			-9		,	5 <u>-</u> 9
Max Hurleman	1	9	9	0	0	0	0		- 3
Max Hurleman Jayden Harrison	1 0	9 0		-	0 22		_		0
			9	0	-	0	0	0	0
Jayden Harrison	0	0	9	0	22	0 17	0	0	0 0 0
Jayden Harrison Jordan Faison	0 0	0	9 0 0	0 2 0	22 43	0 17 43	0 0 0	0	0 0 0 0
Jayden Harrison Jordan Faison Xavier Watts	0 0 0	0 0 0	9 0 0 0	0 2 0 0	22 43 0 <b>65</b>	0 17 43 0	0 0 0	000000000000000000000000000000000000000	0 0 0 0 0 0
Jayden Harrison Jordan Faison Xavier Watts <b>Totals:</b>	0 0 0	0 0 0	9 0 0 0 9 0 9	0 2 0 0 2	22 43 0 <b>65</b> ne	0 17 43 0 <b>43</b>	0 0 0	0 0 0 0 0	0 0 0 0 0 0 0
Jayden Harrison Jordan Faison Xavier Watts Totals: FIELD GOALS	0 0 0	0 0 0	9 0 0 0 9 9 Qtr	0 2 0 0 2 <b>2</b> Tin	22 43 0 <b>65</b> ne 07	0 17 43 0 <b>43</b> Dist	0 0 0	0 0 0 0 0 <b>0</b> <b>0</b> <b>0</b> <b>Res</b>	0 0 0 0 0 0 0 0 0 0 0 0
Jayden Harrison Jordan Faison Xavier Watts <b>Totals:</b> <b>FIELD GOALS</b> Mitch Jeter	0 0 0	0 0 0	9 0 0 9 0 9 <b>9</b> <b>Qtr</b> 2nd	0 2 0 0 2 <b>2</b> Tin 00:	22 43 0 <b>65</b> 07 21	0 17 43 0 <b>43</b> <b>Dist</b> 49	0 0 1 1	0 0 0 0 <b>Res</b> GO	0 0 0 0 0 0 0 0 0 0 0 0 0 0 0 0 0 0 0
Jayden Harrison Jordan Faison Xavier Watts <b>Totals:</b> <b>FIELD GOALS</b> Mitch Jeter Mitch Jeter	0 0 0	0 0 0	9 0 0 9 0 9 9 Qtr 2nd 3rd	0 2 0 2 <b>2</b> <b>Tin</b> 00: 04: 12:	22 43 0 <b>65</b> ne 07 21	0 17 43 0 <b>43</b> <b>Dist</b> 49 33	0 0 1 1	0 0 0 0 0 <b>Res</b> GO	0 0 0 0 0 0 0 0 0 0 0 0 0 0 0 0 0 0 0
Jayden Harrison Jordan Faison Xavier Watts Totals: FIELD GOALS Mitch Jeter Mitch Jeter Mitch Jeter	0 0 0	0 0 0	9 0 0 9 0 9 <b>Qtr</b> 2nd 3rd 4th	0 2 0 2 <b>Tin</b> 00: 04: 12: <b>Ya</b>	22 43 0 <b>65</b> ne 07 21 12	0 17 43 0 <b>43</b> <b>Dist</b> 33 37	0 0 1 1	0 0 0 0 <b>Res</b> GO 60 BLOC	0 0 0 0 0 0 0 0 0 0 0 0 0 0 0 0 0 0 0
Jayden Harrison Jordan Faison Xavier Watts Totals: FIELD GOALS Mitch Jeter Mitch Jeter Mitch Jeter KICKOFFS	0 0 0	0 0 0	9 0 0 9 <b>Qtr</b> 2nd 3rd 4th <b>No.</b>	0 2 0 2 <b>Tin</b> 00: 04: 12: <b>Ya</b> 3	22 43 0 <b>65</b> 07 21 12 rds 53	0 17 43 0 <b>43</b> <b>Dist</b> 49 33 37 <b>Avg</b> 58.8	0 0 1 1 1	0 0 0 <b>Res</b> GO BLOC <b>TB</b>	0 0 0 0 0 0 0 0 0 0 0 0 0 0 0 0 0 0 0
Jayden Harrison Jordan Faison Xavier Watts Totals: FIELD GOALS Mitch Jeter Mitch Jeter Mitch Jeter KICKOFFS Eric Goins	0 0 0	0 0 0	9 0 0 9 <b>9</b> <b>Qtr</b> 2nd 3rd 4th <b>No.</b> 6	0 2 0 2 <b>Tin</b> 00: 04: 12: <b>Ya</b> 3	22 43 0 65 ne 07 21 12 rds 53 v KF	0 17 43 0 43 0 58 49 33 37 49 33 37 <b>Avg</b> 58.8 <b>R P</b>	0 0 1 1 1 8 8	0 0 0 0 0 8 0 0 8 0 0	0 0 0 0 0 0 0 0 0 0 0 0 0 0 0 0 0 0 0
Jayden Harrison Jordan Faison Xavier Watts Totals: FIELD GOALS Mitch Jeter Mitch Jeter Mitch Jeter KICKOFFS Eric Goins ALL-PURPOSE	0 0 0	0 0 0	9 0 0 9 <b>Qtr</b> 2nd 3rd 4th <b>No.</b> 6 <b>Rush</b>	0 2 0 2 <b>Tir</b> 00: 04: 12: <b>Ya</b> 3 <b>Rc</b>	22 43 0 65 ne 07 21 12 rds 53 v KF 0 43	0 17 43 0 43 0 58 49 33 37 49 33 37 <b>Avg</b> 58.8 <b>R P</b>	0 0 1 1 1 1 8 8	0 0 0 0 <b>Res</b> GO 6 0 BLOC <b>TB</b> 0 <b>IR</b>	0 0 0 0 0 0 0 0 0 0 0 0 0 0 0 0 0 0 0
Jayden Harrison Jordan Faison Xavier Watts Totals: FIELD GOALS Mitch Jeter Mitch Jeter Mitch Jeter KICKOFFS Eric Goins ALL-PURPOSE Jordan Faison	0 0 0	0 0 0	9 0 0 9 <b>9</b> <b>9</b> <b>9</b> <b>9</b> <b>9</b> <b>9</b> <b>9</b> <b>9</b> <b>9</b> <b></b>	0 2 0 2 <b>Tin</b> 00: 04: 12: <b>Ya</b> 3 <b>Rc</b>	22 43 0 65 ne 07 21 12 rds 53 v KF 0 43	0 17 43 0 43 0 43 0 43 0 43 49 33 37 Avg 58.8 <b>P</b> 3 (	0 0 1 1 1 1 8 8	0 0 0 0 0 0 0 0 0 0 0 0 0 1 0 1 0 1 0	0 0 0 0 0 0 0 0 0 0 0 0 0 0 0 0 0 0 0





FULL GAME	IND	UND
FIRST DOWNS	17	20
Rushing	6	8
Passing	10	11
Penalty	1	1
NET YARDS RUSHING	63	193
Rushing Attempts	27	35
Average Per Rush	2.3	5.5
Rushing Touchdowns	0	2
Yards Gained Rushing	90	215
Yards Lost Rushing	27	22
NET YARDS PASSING	215	201
Completions-Attempts-Int	20-34-1	23-32-1
Average Per Attempt	6.3	6.3
Average Per Completion	10.8	8.7
Passing Touchdowns	2	1
TOTAL OFFENSE YARDS	278	394
Total offense plays	61	67
Average Gain Per Play	4.6	5.9
Fumbles: Number-Lost	1-0	1-0
Penalties: Number-Yards	5-46	6-35
PUNTS-YARDS	6-202	2-68
Average Yards Per Punt	33.7	34.0
Net Yards Per Punt	32.2	34
Inside 20	1	1
50+ Yards	0	0
Touchbacks	0	0
Fair catch	1	1
KICKOFF-YARDS	2-125	6-353
Average Yards Per Kickoff	62.5	58.8
Net Yards Per Kickoff	30	40.2
Touchbacks	0	0
Fair Catch Yards	0	94
Punt returns: Number-Yards-TD	0-0-0	1-9-0
Average Per Return	0.0	9.0
Kickoff returns: Number-Yds-TD	1-18-0	2-65-0
Average Per Return	18.0	32.5
nterceptions: Number-Yds-TD	1-3-0	1-0-0
- Fumble Returns: Number-Yds-TD	0-0-0	0-0-0
Miscellaneous Yards	15	0
Possession Time	24:17	35:43
1st Quarter	07:03	07:57
2nd Quarter	07:29	07:31
3rd Quarter	03:45	11:15
4th Quarter	06:00	09:00
Fhird-Down Conversions	4-12	7-13
Fourth-Down Conversions	1-1	0-0
Red-Zone Scores-Chances	2-3	3-4
Touchdowns	1	2
Field goals	1	1
Sacks By: Number-Yards	2-6	3-18
PAT Kicks	0-0	3-10
2Pts Conversions	1-2	0-0
Field Goals	1-1	2-3
Points off Turnover	0	7





# FULL GAME

#	Name		Solo	Ast	Total	Sacks-Yds	TFL-Yds	FF	FR-Yds	Int-Yds	BrUp	Blks	QBH
4	Aiden Fisher		5	5	10	0.0-0	1.5-3	0	0-0	0-0	0	0	0
2	Jailin Walker		4	6	10	0.0-0	1.0-3	1	0-0	0-0	0	0	0
99	James Carpenter		6	1	7	1.0-5	2.0-9	0	0-0	0-0	1	1	1
1	Shawn Asbury II		3	4	7	0.0-0	1.0-1	0	0-0	0-0	1	0	0
25	Amare Ferrell		2	5	7	0.5-1	2.0-8	0	0-0	0-0	0	0	0
8	CJ West		2	4	6	0.0-0	1.5-1	0	0-0	0-0	0	0	0
12	Terry Jones Jr.		2	2	4	0.0-0	0.0-0	0	0-0	0-0	0	0	0
22	Jamari Sharpe		2	2	4	0.5-0	0.5-0	0	0-0	0-0	0	0	0
21	Rolijah Hardy		1	3	4	0.0-0	0.5-1	0	0-0	0-0	0	0	0
6	Mikail Kamara		0	3	3	0.0-0	0.0-0	0	0-0	0-0	0	0	0
97	Mario Landino		2	0	2	0.0-0	0.0-0	0	0-0	0-0	0	0	0
5	Ke'Shawn Williams		1	1	2	0.0-0	0.0-0	0	0-0	0-0	0	0	0
5	D'Angelo Ponds		0	2	2	0.0-0	0.0-0	0	0-0	1-3	0	0	0
46	Isaiah Jones		1	0	1	0.0-0	0.0-0	0	0-0	0-0	0	0	0
41	Lanell Carr Jr.		1	0	1	0.0-0	0.0-0	0	0-0	0-0	1	0	0
9	Jamier Johnson		0	1	1	0.0-0	0.0-0	0	0-0	0-0	0	0	0
24	Bryson Bonds		0	1	1	0.0-0	0.0-0	0	0-0	0-0	0	0	0
		Totals	32	40	72	2.0-6	10.0-26	1	0-0	1-3	3	1	1

# NOTRE DAME

#	Name		Solo	Ast	Total	Sacks-Yds	TFL-Yds	FF	FR-Yds	Int-Yds	BrUp	Blks	QBH
0	Xavier Watts		5	5	10	0.0-0	0.5-0	0	0-0	1-0	0	0	0
1	Jordan Clark		5	0	5	0.0-0	1.0-1	0	0-0	0-0	0	0	0
24	Jack Kiser		4	1	5	0.0-0	0.0-0	0	0-0	0-0	0	0	0
8	Adon Shuler		3	2	5	0.0-0	0.0-0	0	0-0	0-0	1	0	0
4	Jaiden Ausberry		2	1	3	0.0-0	2.0-3	0	0-0	0-0	0	0	0
40	Joshua Burnham		2	0	2	0.0-0	1.0-3	0	0-0	0-0	0	0	0
99	Rylie Mills		2	0	2	1.0-8	1.0-8	0	0-0	0-0	0	0	0
3	Jaylen Sneed		2	0	2	0.0-0	1.0-1	0	0-0	0-0	0	0	0
10	Loghan Thomas		2	0	2	1.0-2	1.0-2	0	0-0	0-0	0	0	0
29	Christian Gray		1	1	2	0.0-0	0.0-0	0	0-0	0-0	0	0	0
34	Drayk Bowen		1	1	2	0.0-0	1.5-2	0	0-0	0-0	0	0	2
2	Rod Heard II		1	1	2	0.0-0	0.0-0	0	0-0	0-0	0	0	0
15	Leonard Moore		1	1	2	0.0-0	0.0-0	0	0-0	0-0	0	0	0
97	Gabriel Rubio		0	2	2	0.0-0	0.0-0	0	0-0	0-0	0	0	0
30	Bryce Young		1	0	1	1.0-8	1.0-8	0	0-0	0-0	0	0	0
26	Chris Salerno		1	0	1	0.0-0	0.0-0	0	0-0	0-0	0	0	0
9	RJ Oben		1	0	1	0.0-0	0.0-0	0	0-0	0-0	0	0	0
1	Jaden Greathouse		1	0	1	0.0-0	0.0-0	0	0-0	0-0	0	0	0
4	Jeremiyah Love		0	1	1	0.0-0	0.0-0	0	0-0	0-0	0	0	0
0	Deion Colzie		0	1	1	0.0-0	0.0-0	0	0-0	0-0	0	0	0
44	Junior Tuihalamaka		0	1	1	0.0-0	0.0-0	0	0-0	0-0	1	0	0
56	Howard Cross III		0	1	1	0.0-0	0.0-0	0	0-0	0-0	1	0	0
13	Ben Minich		0	1	1	0.0-0	0.0-0	0	0-0	0-0	0	0	0
		Totals	35	20	55	3.0-18	10.0-28	0	0-0	1-0	3	0	2





#### INDIANA

Pos	##	OFFENSE	Pos	##	OFFENSE
WR	13	Sarratt, Elijah	WR	10	Mitchell, Kris
WR	3	Cooper Jr., Omar	QB	13	Leonard, Riley
WR	4	Price, Myles	RB	4	Love, Jeremiyah
TE	44	Horton, Zach	WR	5	Collins, Beaux
OL	56	Katic, Mike	OL	50	Spindler, Rocco
RB	6	Ellison, Justice	OL	54	Knapp, Anthonie
OL	65	Smith, Carter	OL	59	Wagner, Aamil
OL	74	Lynch, Bray	OL	74	Schrauth, Billy
OL	75	Wedig, Trey	OL	78	Coogan, Pat
OL	77	Stephens, Tyler	TE	87	Flanagan, Cooper
QB	9	Rourke, Kurtis	TE	9	Raridon, Eli
Pos	##	DEFENSE	Pos	##	DEFENSE
Pos DB	## 1	DEFENSE Asbury II, Shawn	Pos S	<b>##</b> 0	DEFENSE Watts, Xavier
DB	1	Asbury II, Shawn	S	0	Watts, Xavier
DB LB	1 2	Asbury II, Shawn Walker, Jailin	S S	0 1	Watts, Xavier Clark, Jordan
DB LB LB	1 2 21	Asbury II, Shawn Walker, Jailin Hardy, Rolijah	S S CB	0 1 15	Watts, Xavier Clark, Jordan Moore, Leonard
DB LB LB DB	1 2 21 22	Asbury II, Shawn Walker, Jailin Hardy, Rolijah Sharpe, Jamari	S S CB LB	0 1 15 24	Watts, Xavier Clark, Jordan Moore, Leonard Kiser, Jack
DB LB DB DB	1 2 21 22 25	Asbury II, Shawn Walker, Jailin Hardy, Rolijah Sharpe, Jamari Ferrell, Amare	S S CB LB CB	0 1 15 24 29	Watts, Xavier Clark, Jordan Moore, Leonard Kiser, Jack Gray, Christian
DB LB DB DB LB	1 2 21 22 25 4	Asbury II, Shawn Walker, Jailin Hardy, Rolijah Sharpe, Jamari Ferrell, Amare Fisher, Aiden	S S CB LB CB LB	0 1 15 24 29 34	Watts, Xavier Clark, Jordan Moore, Leonard Kiser, Jack Gray, Christian Bowen, Drayk
DB LB DB DB LB LB	1 2 21 22 25 4 41	Asbury II, Shawn Walker, Jailin Hardy, Rolijah Sharpe, Jamari Ferrell, Amare Fisher, Aiden Carr Jr., Lanell	S S CB LB CB LB LB	0 1 15 24 29 34 40	Watts, Xavier Clark, Jordan Moore, Leonard Kiser, Jack Gray, Christian Bowen, Drayk Burnham, Joshua
DB LB DB DB LB LB CB	1 2 21 22 25 4 41 5	Asbury II, Shawn Walker, Jailin Hardy, Rolijah Sharpe, Jamari Ferrell, Amare Fisher, Aiden Carr Jr., Lanell Ponds, D'Angelo	S CB LB CB LB LB DL	0 1 15 24 29 34 40 56	Watts, Xavier Clark, Jordan Moore, Leonard Kiser, Jack Gray, Christian Bowen, Drayk Burnham, Joshua Cross III, Howard

NOTRE DAME

#### Indiana

0-Coby, Andison, 12-Jones Jr., Terry, 13-Doss, Cedarius, 17-Lawton, Ty Son, 18-Vanhorse, Solomon, 19-Sanguinetti, Josh, 19-Cross, Miles, 24-Bonds, Bryson, 34-Utzinger, Jeff, 39-Radicic, Nicolas, 43-McCormick, Derek, 45-Walker, Trey, 46-Jones, Isaiah, 47-Langston, Mark, 5-Williams, Ke'Shawn, 7-Mangum-Farrar, Jacob, 78-Jones, Cooper, 8-West, CJ, 80-Becker, Charlie, 86-Foley, Brody, 88-West, Sam, 9-Johnson, Jamier, 91-Ndukwe, Daniel, 92-Burris Jr., Marcus, 94-Evans, James, 95-Tucker, Tyrique, 97-Landino, Mario

#### Notre Dame

0-Colzie, Deion, 1-Greathouse, Jaden, 10-Thomas, Loghan, 13-Minich, Ben, 16-Rendell, James, 2-Heard II, Rod, 2-Harrison, Jayden, 20-Williams, Aneyas, 21-Young, Kedren, 22-Ford, Devyn, 23-Urlacher, Kennedy, 24-Price, Jadarian, 25-Zinter, Preston, 25-Devezin, Dylan, 26-Salerno, Chris, 28-Talich, Luke, 3-Sneed, Jaylen, 30-Young, Bryce, 35-Tafelski, Jake, 35-Rezac, Teddy, 37-Hurleman, Max, 38-Sherwood, Davis, 39-Monteforte, Rino, 4-Ausberry, Jaiden, 41-Hinish, Donovan, 44-Tuihalamaka, Junior, 55-Terek, Chris, 6-Faison, Jordan, 72-Pendleton, Sam, 75-Absher, Sullivan, 77-Chan, Ty, 79-Baker, Tosh, 83-Thomas, Jayden, 84-Bauman, Kevin, 88-Evans, Mitchell, 90-Goins, Eric, 96-Vinci, Joseph, 97-Rubio, Gabriel, 98-Jeter, Mitch





# INDIANA

			Drive	Started			Drive En	Consu	umed	
Team	Qtr	Spot	Time	Obtain	ed	Spot	Time	How lost	PI - Yds	TOP
IND	1st	IND25	15:00	Kicko	ff	IND22	14:06	Punt	33	00:54
IND		UND41	13:23	Intercep	otion	UND17	11:11	Interception	4 - 24	02:12
IND		IND25	10:57	Kicko	ff	UND37	07:00	Punt	8 - 38	03:57
IND	2nd	IND25	12:52	Kicko	ff	UND50	09:30	Punt	6 - 25	03:22
IND		IND36	07:26	Punt	t	UND16	03:26	*FIELD GOAL	9 - 48	04:00
IND		IND25	00:07	Kicko	ff	IND31	00:00	End of half	1 - 6	00:07
IND	3rd	IND12	13:15	Punt	t	IND03	11:03	Punt	39	02:12
IND		IND25	04:21	Kicka	off	IND27	02:48	Punt	3 - 2	01:33
IND	4th	IND40	12:12	FieldGoal	Aissed	UND48	10:34	Punt	5 - 12	01:38
IND		IND24	04:44	Kicka	off	UND00	01:27	<b>*TOUCHDOWN</b>	12 - 76	03:17
IND		IND50	01:24	Kicko	Kickoff		00:25	*TOUCHDOWN	8 - 50	00:59
Indiana				Q1	Q2	Q3	Q4	H1	H2	Total

Time of possession	07:03	07:29	03:45	06:00	14:32	09:45	24:17
3rd down conversions	2-4	1-3	0-2	1-3	3-7	1-5	4-12
Average field position	IND36	IND29	IND19	IND38	IND33	IND30	IND31
4th down conversions	0-0	0-0	0-0	1-1	0-0	1-1	1-1

# NOTRE DAME

	Drive Started				Driv	ve Endec	1	Cons	Consumed		
Team	Qtr	Spot	Time	Obta	ined	Spot	Time		How lost	PI - Yds	TOP
UND	1st	UND41	14:06	Ρι	unt	UND40	13:23		Interception	21	00:43
UND		UND02	11:11	Interc	eption	IND00	10:57		*TOUCHDOWN	1 - 98	00:14
UND		UND17	07:00	Pu	unt	IND00	12:52		*TOUCHDOWN	16 - 83	09:08
UND	2nd	UND22	09:30	Pu	unt	UND27	07:26		Punt	4 - 5	02:04
UND		UND17	03:20	Kic	koff	IND31	00:07		*FIELD GOAL	12 - 52	03:13
UND	3rd	IND47	14:48	Kic	koff	IND43	13:15		Punt	3 - 4	01:33
UND		IND43	11:03	Pu	unt	IND15	04:21		*FIELD GOAL	11 - 28	06:42
UND		UND31	02:48	Pu	unt	IND19	12:12		Missed FG	11 - 50	05:36
UND	4th	UND22	10:34	Pu	unt	IND00	04:50		*TOUCHDOWN	9 - 78	05:44
UND		IND50	00:24	Kic	koff	UND49	00:00		End of half	11	00:24
Notre Dan	ne			Q1	Q2	Q3		Q4	H1	H2	Total
Time of po	ossession			07:57	07:31	11:15		09:00	15:28	20:15	35:43
3rd down o	conversions	;		3-3	2-4	1-5		1-1	5-7	2-6	7-13
Average fi	ield position	I.		UND20	UND20	UND47		UND36	UND20	UND43	UND31
4th down o	conversions	;		0-0	0-0	0-0		0-0	0-0	0-0	0-0





			Drive	Started		Drive	Consumed		
Team	Qtr	Spot	Time	Obtained	Spot	Time	How lost	PI - Yds	TOP
IND	1st	IND25	15:00	Kickoff	IND22	14:06	Punt	33	00:54
UND		UND41	14:06	Punt	UND40	13:23	Interception	21	00:43
IND		UND41	13:23	Interception	UND17	11:11	Interception	4 - 24	02:12
UND		UND02	11:11	Interception	IND00	10:57	<b>*TOUCHDOWN</b>	1 - 98	00:14
IND		IND25	10:57	Kickoff	UND37	07:00	Punt	8 - 38	03:57
UND		UND17	07:00	Punt	IND00	12:52	<b>*TOUCHDOWN</b>	16 - 83	09:08
IND	2nd	IND25	12:52	Kickoff	UND50	09:30	Punt	6 - 25	03:22
UND		UND22	09:30	Punt	UND27	07:26	Punt	4 - 5	02:04
IND		IND36	07:26	Punt	UND16	03:26	*FIELD GOAL	9 - 48	04:00
UND		UND17	03:20	Kickoff	IND31	00:07	*FIELD GOAL	12 - 52	03:13
IND		IND25	00:07	Kickoff	IND31	00:00	End of half	1 - 6	00:07
UND	3rd	IND47	14:48	Kickoff	IND43	13:15	Punt	3 - 4	01:33
IND		IND12	13:15	Punt	IND03	11:03	Punt	39	02:12
UND		IND43	11:03	Punt	IND15	04:21	*FIELD GOAL	11 - 28	06:42
IND		IND25	04:21	Kickoff	IND27	02:48	Punt	3 - 2	01:33
UND		UND31	02:48	Punt	IND19	12:12	Missed FG	11 - 50	05:36
IND	4th	IND40	12:12	FieldGoalMissed	UND48	10:34	Punt	5 - 12	01:38
UND		UND22	10:34	Punt	IND00	04:50	<b>*TOUCHDOWN</b>	9 - 78	05:44
IND		IND24	04:44	Kickoff	UND00	01:27	<b>*TOUCHDOWN</b>	12 - 76	03:17
IND		IND50	01:24	Kickoff	UND00	00:25	<b>*TOUCHDOWN</b>	8 - 50	00:59
UND		IND50	00:24	Kickoff	UND49	00:00	End of half	11	00:24





# **1st Quarter**

Notre Dame wins toss and defers; IND will receive; UND will defend North end-zone.

(15:00) #90 E.Goins kickoff 59 yards to the IND06 fair catch by #18 S.Vanhorse at IND06.

## Indiana drive starts at 15:00

1-10 IND25 (15:00) Shotgun #6 J.Ellison rush middle for 3 yards loss to the IND22 (#40 J.Burnham).

2-13 IND22 (14:22) Shotgun #9 K.Rourke pass incomplete deep right to #3 O.Cooper Jr. thrown to IND45.

3-13 IND22 (14:19) Shotgun #9 K.Rourke pass incomplete short middle to #19 M.Cross thrown to IND31.

4-13 IND22 (14:16) #94 J.Evans punt 37 yards to the UND41. 3 plays, -3 yards, 00:54

# Notre Dame drive starts at 14:06

1-10 UND41 (14:06) Shotgun #4 J.Love rush left for 1 yard loss to the UND40 (#8 C.West).

2-11 UND40 (13:31) No Huddle-Shotgun #13 R.Leonard pass intercepted by #5 D.Ponds at UND44 broken up by #99 J.Carpenter #5

D.Ponds return 3 yards to the UND41 (#4 J.Love; #0 D.Colzie). 2 plays, -1 yards, 00:43

#### Indiana drive starts at 13:23

1-10 UND41 (13:23) Shotgun #17 T.Lawton rush middle for 4 yards gain to the UND37 (#0 X.Watts) PENALTY IND Holding (#65 C.Smith) 10 yards from UND41 to IND49. NO PLAY.

- 1-20 IND49 (13:02) Shotgun #17 T.Lawton rush middle for 3 yards gain to the UND48 (#99 R.Mills). 2-17 UND48 (12:19) Shotgun #17 T.Lawton rush right for 3 yards gain to the UND45 (#44 J.Tuihalamaka; #24 J.Kiser).
- P1 3-14 UND45 (11:41) Shotgun #9 K.Rourke pass complete deep left to #13 E.Sarratt caught at UND17, for 28 yards to the UND17 (#29 C.Gray), 1ST DOWN.
- 1-10 UND17 (11:15) No Huddle-Shotgun #9 K.Rourke pass intercepted by #0 X.Watts at UND02, End Of Play.

#### 4 plays, 24 yards, 02:12

# Notre Dame drive starts at 11:11

(11:11) Timeout.

(11:11) Shotgun #4 J.Love rush left for 98 yards gain to the IND00 TOUCHDOWN, clock 10:57, 1ST DOWN. R1 1-10 UND02

	IND03	#98 M.Jeter kick attempt good (H: #26 C.Salerno, LS: #39 R.Monteforte).	
		Indiana 0, Notre Dame 7.	
		1 plays, 98 yards, 00:14	
		(10:57) #90 E.Goins kickoff 59 yards to the IND06 fair catch by #18 S.Vanhorse at IND06.	
India	na drive	starts at 10:57	
1-10	IND25	(10:57) Shotgun #6 J.Ellison rush left for 2 yards loss to the IND23 (#4 J.Ausberry).	
2-12	IND23	(10:20) Shotgun #6 J.Ellison rush middle for 10 yards gain to the IND33 (#0 X.Watts).	
3-2	IND33	(09:38) Shotgun #6 J.Ellison rush left for 6 yards gain to the IND39 (#0 X.Watts; #29 C.Gray), 1ST DOWN.	R2
	IND39	(09:00) Shotgun #9 K.Rourke pass incomplete short left to #13 E.Sarratt thrown to IND50.	
-	IND39	(08:57) Shotgun #17 T.Lawton rush left for 22 yards gain to the UND39 (#1 J.Clark), 1ST DOWN.	R3
	UND39	(08:16) Shotgun #17 T.Lawton rush middle for 1 yard gain to the UND38 (#56 H.Cross III; #97 G.Rubio).	
	UND38		
		(07:09) No Huddle-Shotgun #9 K.Rourke pass incomplete short left to #13 E.Sarratt thrown to UND18.	
4-8	UND37	(07:06) #94 J.Evans punt 20 yards to the UND17, out of bounds at UND17.	
	<u> </u>	8 plays, 38 yards, 03:57	
Notre	e Dame d	rive starts at 07:00	
		(07:00) Timeout.	
	UND17	(07:00) Shotgun #24 J.Price rush middle for 4 yards gain to the UND21 (#4 A.Fisher).	
	UND21		Do
3-6	UND21	(06:25) No Huddle-Shotgun #13 R.Leonard pass complete short right to #5 B.Collins caught at UND25, for 10 yards to the	P2
		UND31 (#12 T.Jones Jr.), out of bounds, 1ST DOWN.	
		(05:42) No Huddle-Shotgun #24 J.Price rush middle for 0 yards to the UND31 (#6 M.Kamara; #4 A.Fisher).	
2-10	UND31	(05:07) No Huddle-Shotgun #13 R.Leonard pass complete short left to #24 J.Price caught at UND30, for 8 yards to the	
~ ~		UND39 (#25 A.Ferrell; #4 A.Fisher).	DO
		(04:22) No Huddle-Shotgun #20 A.Williams rush middle for 6 yards gain to the UND45 (#1 S.Asbury II), 1ST DOWN.	R3
1-10	UND45	(03:43) No Huddle-Shotgun #13 R.Leonard pass complete short left to #88 M.Evans caught at UND47, for 8 yards to the	
0.0	IND47	IND47 fumbled by #88 M.Evans at UND50 forced by #2 J.Walker recovered by UND #6 J.Faison at IND47, End Of Play. (03:15) No Huddle-Shotgun #13 R.Leonard pass complete short left to #20 A.Williams caught at IND44, for 5 yards to the	P4
2-2	IND47	IND42, End Of Play, 1ST DOWN.	Γ4
1 10	IND42	(02:39) No Huddle-Shotgun #24 J.Price rush middle for 2 yards gain to the IND40 (#99 J.Carpenter).	
-	IND42 IND40	(02:39) No Huddle-Shotgun #24 3. Frice rush middle for 2 yards gain to the index (#39 3.Carpenter). (02:04) No Huddle-Shotgun #13 R.Leonard pass complete short right to #6 J.Faison caught at IND43, for 9 yards to the	P5
2-0	111040	IND31 (#25 A.Ferrell: #2 J.Walker), 1ST DOWN.	r J
1-10	IND31	PENALTY UND False Start (#88 M.Evans) 5 yards from IND31 to IND36. NO PLAY.	
	IND36	(00:58) Shotgun #24 J.Price rush left for 20 yards gain to the IND16 (#12 T.Jones Jr.; #9 J.Johnson), out of bounds, 1ST	R6
1-13	11000	DOWN.	110
1-10	IND16	(00:24) No Huddle-Shotgun #24 J.Price rush middle for 2 yards gain to the IND14 (#8 C.West; #2 J.Walker).	
. 10	110		

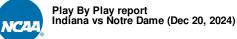
		Time	e 1st Downs Conversions										
Summary	Score	Poss	R	Р	Х	Т	3rd	4td	Rushing	Passing	Penalties		
Indiana	0	07:03	2	1	0	3	2-4	0-0	9-41	1-6-1-28	1-10		
Notre Dame	7	07:57	3	3	0	6	2-2	0-0	8-131	5-7-1-40	1-5		





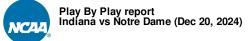
FIRST QUARTER								IND				UND	)	
Score								0				7		
FIRST DOWNS								3				6		
RUSHES-YARDS (NE	ET)							9-41				8-13	1	
PASSING YDS (NET	)							28				40		
Passes Cmp-Att-Int								1-6-1				5-7-1	l	
TOTAL OFFENSE PI	AYS-YAF	RDS						15-69				15-17	'1	
Fumble Returns-Yards	3							0-0				0-0		
Punt Returns-Yards								0-0				0-0		
Kickoff Returns-Yards	5							0-0				0-0		
Interception Returns-	/ards							1-3				1-0		
Punts (Number-Avg)								2-28.5				0-0.0	)	
Fumbles-Lost								0-0				1-0		
Penalties-Yards								1-10				1-5		
Possession Time								07:03				07:5	7	
Third-Down Conversion	ons							2 of 4				2 of 2	2	
Fourth-Down Convers	ions							0 of 0				0 of (	0	
Red-Zone Scores-Cha	ances							0-1				1-1		
		INDIA	<b>NA</b>					NC	TRE	DAME				
Rushing	No.	Gain	Loss	Net	TD L	g Avg	Rushing	No.	Gain	Loss	Net	TD	Lg	Avç
Ty Son Lawton	5	30	0	30	0 2	2 6.0	Jeremiyah Love	2	98	1	97	1	98	48.5
Justice Ellison	4	16	5	11	0 1	0 2.8	Jadarian Price	5	28	0	28	0	20	5.6
							Aneyas Williams	1	6	0	6	0	6	6.0
Passing	C-A-I	Y	′ds 1	D I	Long	Sack	Passing	C-A-I	Y	ds T	ГD	Long	3	Sack
Kurtis Rourke	1-6-1	:	28	0	28	0	Riley Leonard	5-7-1	2	10	0	10		0
Receiving	TAR	No.	Yards	YAC	; TD	Long	Receiving	TAR	No.	Yards	S YA	AC	TD	Long
Elijah Sarratt	3	1	28	0	0	28	Beaux Collins	1	1	10	(	6	0	10
Omar Cooper Jr.	1	0	0	0	0	0	Jordan Faison	2	1	9	1	2	0	9
Miles Cross	1	0	0	0	0	0	Jadarian Price	1	1	8	9	9	0	8
Ke'Shawn Williams	1	0	0	0	0	0	Mitchell Evans	1	1	8	(	6	0	8
Punting	No.	Yds	Avg	Long	In2	о тв	Punting	No.	Yds	Avg	Lo	ng	In20	тв
James Evans	2	57	28.5	37	1	0								
Punt Returns	No.		Yards	TC	)	Long	Punt Returns	No.		Yards		TD	L	Long
Kick Returns	No.		Yards	TC	)	Long	Kick Returns	No.		Yards		TD	L	Long
Tackles	UA-/	4	Total	Sa	acks	TFL	Tackles	UA-A	4	Total		Sacks		TFL
Aiden Fisher	1-2		3		).0	0.0	Christian Gray	1-1		2		0.0		0.0
Jailin Walker	1-2		3	C	0.0	0.0	Xavier Watts	1-1		2		0.0		0.0
Amare Ferrell	0-2		2	C	0.0	0.0	Adon Shuler	1-0		1		0.0		0.0
CJ West	1-1		2	C	0.0	1.0	Deion Colzie	0-1		1		0.0		0.0





# 2nd Quarter

2-8	IND14	(07:00) Timeout. (14:57) Shotgun #13 R.Leonard pass complete short left to #6 J.Faison caught at IND12, for 7 yards to the IND07 (#25	
3-1	IND07	A.Ferrell). (14:15) No Huddle-Shotgun #13 R.Leonard rush middle for 4 yards gain to the IND03 (#24 B.Bonds; #8 C.West), 1ST	R7
1-G	IND03	DOWN. (13:34) No Huddle-Shotgun #24 J.Price rush middle for 2 yards loss to the IND05 (#4 A.Fisher).	
	IND05	(12:55) No Huddle-Shotgun #13 R.Leonard pass complete short middle to #83 J.Thomas caught at IND00, for 5 yards to the IND00 TOUCHDOWN, clock 12:52.	
	IND03	#98 M.Jeter kick attempt good (H: #26 C.Salerno, LS: #39 R.Monteforte).	T
		Indiana 0, Notre Dame 14.	
		16 plays, 83 yards, 09:08 (12:52) Timeout.	
India	na drive	(12:52) #90 E.Goins kickoff 58 yards to the IND07 fair catch by #5 K.Williams at IND07. starts at 12:52	
	IND25 IND26	(12:52) Shotgun #9 K.Rourke rush right for 1 yard gain to the IND26 (#24 J.Kiser). (12:14) Shotgun #9 K.Rourke pass complete short middle to #5 K.Williams caught at IND35, for 10 yards to the IND36 (#0 X.Watts; #8 A.Shuler), 1ST DOWN.	P4
	IND36	(11:37) Shotgun #6 J.Ellison rush left for 15 yards gain to the UND49 (#24 J.Kiser), 1ST DOWN.	R5
		<ul> <li>(10:58) Shotgun #6 J.Ellison rush right for 0 yards to the UND49 (#0 X.Watts).</li> <li>(10:19) Shotgun #9 K.Rourke pass incomplete short right to #3 O.Cooper Jr. thrown to UND50 broken up by #44 J.Tuihalamaka.</li> </ul>	
		(10:15) Shotgun #17 T.Lawton rush middle for 1 yard loss to the UND50 (#3 J.Sneed). (09:35) #94 J.Evans punt 28 yards to the UND22, out of bounds at UND22. 6 plays, 25 yards, 03:22	
		Irive starts at 09:30	
		(09:30) Shotgun #13 R.Leonard pass complete short right to #10 K.Mitchell caught at UND32, for 11 yards to the UND33 (#22 J.Sharpe), 1ST DOWN.	P8
		(08:56) No Huddle-Shotgun #4 J.Love rush right for 1 yard loss to the UND32 (#1 S.Asbury II). (08:17) No Huddle-Shotgun #4 J.Love rush left for 5 yards loss to the UND27 (#25 A.Ferrell; #2 J.Walker).	
3-16	UND27	(07:38) No Huddle-Shotgun #13 R.Leonard pass incomplete short left to #5 B.Collins thrown to UND24 broken up by #41 L.Carr Jr	
4-16	UND27	(07:36) #16 J.Rendell punt 37 yards to the IND36. 4 plays, 5 yards, 02:04	
India	na drive	starts at 07:26	
1-10	IND36	(07:26) Timeout. (07:26) Shotgun #9 K.Rourke pass complete short left to #19 M.Cross caught at IND36, for 1 yard to the IND37 (#0 X.Watts).	
2-9 3-10	IND37 IND36	(06:49) Shotgun #17 T.Lawton rush middle for 1 yard loss to the IND36 (#34 D.Bowen; #0 X.Watts). (06:12) Shotgun #9 K.Rourke pass complete short middle to #13 E.Sarratt caught at UND49, for 15 yards to the UND49, End Of Play, 1ST DOWN.	P6
1-10	UND49	(05:49) Shotgun #9 K.Rourke pass incomplete short middle to #4 M.Price thrown to UND43 PENALTY UND Holding (#1 J.Clark) 10 yards from UND49 to UND39, 1ST DOWN. NO PLAY.	X7
1-10 2-10	UND39 UND39	(05:48) Shotgun #9 K.Rourke pass incomplete short left to #13 E.Sarratt thrown to UND21. (05:44) Shotgun #9 K.Rourke pass complete short middle to #4 M.Price caught at UND29, for 17 yards to the UND22 (#1	P8
1-10	UND22	J.Clark), 1ST DOWN. (05:24) No Huddle-Shotgun #9 K.Rourke pass complete short left to #4 M.Price caught at UND23, for 6 yards to the UND16 (#1 J.Clark), out of bounds.	
2-4	UND16	(04:50) Shotgun #6 J.Ellison rush middle for 1 yard loss to the UND17 (#4 J.Ausberry).	
3-5	UND17	(04:04) Shotgun #6 J.Ellison rush middle for 1 yard gain to the UND16 (#0 X.Watts). (03:30) Timeout by IND. (03:30) Timeout.	
4-4	UND16	(03:30) #39 N.Radicic field goal attempt from 34 yards GOOD (H: #94 J.Evans, LS: #47 M.Langston), clock 03:26.	1
		Indiana 3, Notre Dame 14. 9 plays, 48 yards, 04:00	
		(03:26) Timeout.	
Notre	Damo d	(03:26) #43 D.McCormick kickoff 65 yards to the UND00 #2 J.Harrison return 17 yards to the UND17 (#46 I.Jones).	
		Irive starts at 03:20 (03:20) Shotgun #13 R.Leonard rush left for 3 yards gain to the UND20 (#99 J.Carpenter), out of bounds.	
2-7		(02:45) No Huddle-Shotgun #13 R.Leonard rush middle for 1 yard gain to the UND21 (#99 J.Carpenter; #1 S.Asbury II). (02:00) Timeout.	
3-6	UND21	(02:00) Shotgun #13 R.Leonard pass complete short right to #6 J.Faison caught at UND31, for 10 yards to the UND31, End Of Play, 1ST DOWN. The previous play is under automatic review - "Pass completion". PLAY CONFIRMED.	P9
		(01:36) Shotgun #13 R.Leonard rush middle for 6 yards gain to the UND37, End Of Play. (01:10) No Huddle-Shotgun #13 R.Leonard rush middle for 6 yards gain to the UND43 (#4 A.Fisher), 1ST DOWN.	R10
1-10	UND43	(00:50) No Huddle-Shotgun #13 R.Leonard pass complete short middle to #20 A.Williams caught at UND48, for 9 yards to the IND48 (#4 A.Fisher; #5 D.Ponds).	1110
2-1 3-1	IND48 IND48	(00:42) Timeout by UND. (00:42) Shotgun #13 R.Leonard pass incomplete deep right to #6 J.Faison thrown to IND12. (00:36) No Huddle-Shotgun #20 A.Williams rush middle for 12 yards gain to the IND36 (#1 S.Asbury II; #25 A.Ferrell), 1ST	R11
	IND36 IND36	DOWN. (00:27) No Huddle-Shotgun #13 R.Leonard pass incomplete short middle to #20 A.Williams thrown to IND34. (00:23) No Huddle-Shotgun #13 R.Leonard pass incomplete short middle to #6 J.Faison thrown to IND30 QB hurried by #99	
3-10	IND36	J.Carpenter. (00:20) No Huddle-Shotgun #13 R.Leonard pass complete short right to #20 A.Williams caught at IND40, for 5 yards to the	
		POWERED BY genius sports	
		POWERED BY Sports	



IND31 (#2 J.Walker). (00:11) Timeout by UND.

(00:11) #98 M.Jeter field goal attempt from 49 yards GOOD (H: #26 C.Salerno, LS: #39 R.Monteforte), clock 00:07. Indiana 3. Notre Dame 17. IND31 4-5

inuiana S	, Notie Da	ine i/
12 plays	52 varde	02.12

12 plays, 52 yards, 03:13 (00:07) #90 E.Goins kickoff 58 yards to the IND07 fair catch by #18 S.Vanhorse at IND07. Indiana drive starts at 00:07

1-10 IND25 (00:07) Shotgun #17 T.Lawton rush left for 6 yards gain to the IND31 (#24 J.Kiser).

1 plays, 6 yards, 00:07

		1st D	owns		Conve						
Summary	Score	Poss	R	Р	Х	Т	3rd	4td	Rushing	Passing	Penalties
Indiana	3	07:29	1	3	1	5	1-3	0-0	8-20	5-7-0-49	0-0
Notre Dame	10	07:31	3	2	0	5	3-5	0-0	9-24	6-10-0-47	1-10





											-	)	
							3				10		
							5				5		
Г)							8-20				9-24	ŀ	
							49				47		
							5-7-0				6-10-	0	
AYS-YAI	RDS						15-69				19-7	1	
							0-0				0-0		
							0-0				0-0		
							0-0				1-17	,	
ards							0-0				0-0		
							1-28.0				1-37.	0	
							0-0				0-0		
							0-0				1-10	)	
							07:29				07:3	1	
IS							1 of 3				3 of	5	
ons							0 of 0				0 of	0	
nces							1-1				0-0		
	INDIA	NA					N	OTRE	DAME				
No.	Gain	Loss	Net T	D Lg	Avg	Rushing	No.	Gain	Loss	Net	TD	Lg	Avg
4	16	1	15 (		3.8	Riley Leonard	5	20	0	20	0	6	4.0
3	6	2	4 (	) 6	1.3	Aneyas Williams	1	12	0	12	0	12	12.0
1	1	0	1 (	) 1	1.0	Jadarian Price	1	0	2	-2	0	0	-2.0
						Jeremiyah Love	2	0	6	-6	0	0	-3.0
C-A-I	Y	ds T	D Lo	ong	Sack	Passing	C-A	-1	Yds	TD	Lon	g	Sack
5-7-0	2	19 (	) 1	17	0	Riley Leonard	6-10	-0	47	1	11		0
TAR	No.	Yards	YAC	TD	Long	Receiving	TAR	No.	Yards	Y/	AC	TD	Long
2	2	23	14	0	17	Jordan Faison	4	2	17	5	5	0	10
2	1	15	0	0	15	Aneyas Williams	3	2	14	1	3	0	9
1	1	10	1	0	10	Kris Mitchell	1	1	11	1	l	0	11
1	1	1	1	0	1	Jayden Thomas	1	1	5	(	)	1	5
No.	Yds	Avg	Long	In20	тв	Punting	No.	Yds	Avg	Lor	ng	In20	тв
1	28	28.0	28	0	0	James Rendell	1	37	37.0	37	7	0	0
No.		Yards	TD	L	.ong	Punt Returns	No.		Yards		TD	L	ong
No.		Yards	TD	L	.ong	Kick Returns	No.		Yards		TD	L	ong
						Jayden Harrison	1		17		0		17
UA-	A	Total	Sac	ks	TFL	Tackles	UA-	A	Total	:	Sacks		TFL
2-1		3	0.0	C	1.0	Xavier Watts	3-2	2	5		0.0		0.5
1-2		3	0.0	C	0.5	Jack Kiser	3-0	)	3		0.0		0.0
1-2		3	0.0	C	1.0	Jordan Clark	2-0	)	2		0.0		0.0
1-1		2			0.5	Adon Shuler	0-1	1	1		0.0		0.0
													V-H
Play													V-II
-	as 5 vd	pass fron	n #13 R.L	eonard (#	#98 M.Jeter	kick), 16-83, 09:08							0-7
	ards ards ns nces No. 4 3 1 C-A-I 5-7-0 TAR 2 2 1 1 No. 1 No. 1 No. 1 No. 1 No. 1 No. 1 No. 1 1 No. 1 1 No. 1 1 No. 1 1 No. 1 1 No. 1 1 No. 1 1 No. 1 1 No. 1 1 No. 1 1 1 No. 1 1 No. 1 1 1 No. 1 1 1 1 1 1 1 1 1 1 1 1 1	AYS-YARDS ards ards No. Gain 4 16 3 6 1 1 C-A-I Y 5-7-0 4 TAR No. 2 2 2 1 1 1 1 1 1 1 1 1 No. Yds 1 28 No.	AYS-YARDS         ards         ards         INS         INS         INS         INS         INS         INS         INS         INS         INS         Gain       Loss         4       16       1         3       6       2         1       1       0         C-A-I       Yds       T         5-7-0       49       0         C-A-I       Yds       T         5-7-0       49       0         C-A-I       Yds       T         2       2       23         2       2       23         2       2       23         1       1       10         1       1       10         1       1       10         1       28       28.0         No.       Yards         No.       Yards         UA-A       Total         2-1       3         1-2       3	AYS-YARDS         ards         ards         INS         INS         INDIANA         No.       Gain       Loss       Net       T         4       16       1       15       0         3       6       2       4       0         1       1       0       1       0         Frage       Yds       TD       Los         6       2       4       0       1         1       1       0       1       0       1         5-7-0       49       0       1       0       1         1       1       10       1       1       0       1         2       2       23       14       0       1       1       0         1       1       10       1	AYS-YARDS         ards         INDIANA         No.       Gain       Loss       Net       TD       Lg         4       16       1       15       0       15         3       6       2       4       0       6         1       1       0       1       6       1       15       0       15         3       6       2       4       0       6       1       1       1       6       1       15       0       15       3       6       2       4       0       6       1<	AYS-YARDS ards ards bas bas bas bas bas bas bas ba	AYS-YARDS ards ards bota toes INDIANA No. Gain 1 0 1 15 0 15 3.8 3 6 2 4 0 6 1.3 1 1 0 1 0 1 3.0 1 0 1 0 1 3.0 Aneyas Williams Jadarian Price Jaremiyah Love C-A-I VIS TO Long C-A-I VIS TO 17 0 TAR No. Yads TO 17 0 TAR No. Yads TO 17 0 TAR No. Yads TO 17 0 TAR No. Yads 1 1 0 1 0 17 2 2 2 23 14 0 17 3 14 0 17 2 2 2 23 14 0 17 3 14 0 17 3 14 0 17 4 16 0 17 3 14 0 17 4 16 0 17 3 14 0 17 4 10 17 5 70 49 0 17 1 1 1 1 1 0 17 1 2 1 15 0 0 15 1 1 1 1 1 0 1 No. Yads TD Long No. Yads TD Long Jader Inomas TAR No. Total TO TAR No. Total TO TAR No. Yads TD Long Jader Harrison Tackles Xavier Watts Jack Kiser Jordan Clark	3         5           T)         8-20           49         5-7-0           AYS-YARDS         15-69           AYS-YARDS         0-0           ards         0-0           ards         0-0           ards         0-0           ards         0-0           ards         0-0           brown         0-0           ards         0-0           ards         0-0           ards         0-0           brown         0-0           ards         0-1           brown         0-0           ards         0-1           brown         10           1         1         0           1         1         0           1         1         0         1           1         1         0         1           1         1         0         1           2         2<	3       5         5       5         49       49         49       0         40       00         415.49       00         415.40       00         415.40       00         416       1         10       1         10       1         11       1         11       1         11       1         11       1         11       1         11       1         11       1         11       1         11       1         12       1         13       6         2       1         12       1         13       1         14       16         15       0         16       1         16       1         17       0         18       10         19       0         10       1         11       1         12       1         13       0         14       0 <td< td=""><td>3       5         T)       8-20         49       57-0         AYS-YARDS       15.69         ards       0.0         ards       0.0         ards       0.0         ards       0.0         ards       0.0         s       128.0         ns       0.10         is       1 of 3         ns       0.10         is       1 of 3         ns       1 of 3         1       1       0       15         6       2       4       6       1.3         3       6       2       0       6         6-7-0       49       0       17       0         1       1       0       1       1.0         1       1       0       1       0         1       1       0       1       0         1       1       0       1       0         1       1       0       1       0         1       1       0       1       0         1       1       0       1       1         1</td><td>3         5           5         5           49         5-7-0           AYS-YARDS         5-7-0           ards         0-0           ards         0-0           ards         0-0           ards         0-0           seads         0-0           ards         0-0           seads         0-0           ards         0-0           seads         0-0           ards         0-0           seads         1-1           seads         <t< td=""><td>3       3       10         5       5         620       924         49       47         57-0       6-10         49       00         00       00         00       00         00       00         00       00         00       00         00       00         128.0       1-17         ards       00       00         00       00       1-17         ards       00       00       00         128.0       1-17       00       00       00         13       0       10       1-10       00       00       00         013       0       15       3       0       0       0       0         10       1       0       1       0       1       0       1       0         11       1       0       1       0       1       0       1       0         11       1       1       0       1       0       1       0       1       0         12       2       2       1       0</td><td>5         5         5           <math>49         <math>40</math> <math>40         <math>40         <math>40         <math>40         <math>40         <math>41         <math>41         <math>10         <math>10         <math>10         <math>10         10         <math>10           </math></math></math></math></math></math></math></math></math></math></math></math></math></math></math></math></math></math></math></math></math></math></math></math></math></math></math></math></math></math></math></math></math></math></math></math></math></math></math></math></math></math></math></math></math></math></math></math></math></math></math></math></math></math></td></t<></td></td<>	3       5         T)       8-20         49       57-0         AYS-YARDS       15.69         ards       0.0         ards       0.0         ards       0.0         ards       0.0         ards       0.0         s       128.0         ns       0.10         is       1 of 3         ns       0.10         is       1 of 3         ns       1 of 3         1       1       0       15         6       2       4       6       1.3         3       6       2       0       6         6-7-0       49       0       17       0         1       1       0       1       1.0         1       1       0       1       0         1       1       0       1       0         1       1       0       1       0         1       1       0       1       0         1       1       0       1       0         1       1       0       1       1         1	3         5           5         5           49         5-7-0           AYS-YARDS         5-7-0           ards         0-0           ards         0-0           ards         0-0           ards         0-0           seads         0-0           ards         0-0           seads         0-0           ards         0-0           seads         0-0           ards         0-0           seads         1-1           seads <t< td=""><td>3       3       10         5       5         620       924         49       47         57-0       6-10         49       00         00       00         00       00         00       00         00       00         00       00         00       00         128.0       1-17         ards       00       00         00       00       1-17         ards       00       00       00         128.0       1-17       00       00       00         13       0       10       1-10       00       00       00         013       0       15       3       0       0       0       0         10       1       0       1       0       1       0       1       0         11       1       0       1       0       1       0       1       0         11       1       1       0       1       0       1       0       1       0         12       2       2       1       0</td><td>5         5         5           <math>49         <math>40</math> <math>40         <math>40         <math>40         <math>40         <math>40         <math>41         <math>41         <math>10         <math>10         <math>10         <math>10         10         <math>10           </math></math></math></math></math></math></math></math></math></math></math></math></math></math></math></math></math></math></math></math></math></math></math></math></math></math></math></math></math></math></math></math></math></math></math></math></math></math></math></math></math></math></math></math></math></math></math></math></math></math></math></math></math></math></td></t<>	3       3       10         5       5         620       924         49       47         57-0       6-10         49       00         00       00         00       00         00       00         00       00         00       00         00       00         128.0       1-17         ards       00       00         00       00       1-17         ards       00       00       00         128.0       1-17       00       00       00         13       0       10       1-10       00       00       00         013       0       15       3       0       0       0       0         10       1       0       1       0       1       0       1       0         11       1       0       1       0       1       0       1       0         11       1       1       0       1       0       1       0       1       0         12       2       2       1       0	5         5         5 $49         40 40         40         40         40         40         41         41         10         10         10         10         10         10         10         10         10         10         10         10         10         10         10         10         10         10           $



# **3rd Quarter**

#43 D.McCormick kickoff 60 yards to the UND05 #2 J.Harrison return 5 yards to the UND10 lateral to #6 J.Faison for 43 yards gain to the IND47 (#1 S.Asbury II).

#### Notre Dame drive starts at 14:48

- 1-10 IND47 PENALTY UND Delay Of Game 5 yards from IND47 to UND48. NO PLAY. 1-15 UND48 Shotgun #13 R.Leonard pass complete short middle to #4 J.Love caught at UND50, for 8 yards to the IND44 (#1 S.Asbury
- II; #5 K.Williams).
- 2-7 IND44 No Huddle-Shotgun #4 J.Love rush middle for 1 yard gain to the IND43 (#21 R.Hardy; #6 M.Kamara). 3-6 IND43 No Huddle-Shotgun #13 R.Leonard pass incomplete short middle to #5 B.Collins thrown to IND31.
- IND43 4-6 #16 J.Rendell punt 31 yards to the IND12 fair catch by #4 M.Price at IND12.
- 3 plays, 4 yards, 01:33

### Indiana drive starts at 13:15

(13:15) Timeout.

1-10 IND12 Shotgun #9 K.Rourke sacked for loss of 8 yards to the IND04 (#99 R.Mills).

#99 R.Mills injured on the play. (12:57) Timeout.

- 2-18 IND04 Shotgun #6 J.Ellison rush left for 1 yard gain to the IND05 (#3 J.Sneed) PENALTY UND Offside (#40 J.Burnham) 5 yards from IND04 to IND09. NO PLAY.
  - 2-13 IND09 Shotgun #4 M.Price rush left for 2 yards gain to the IND11 (#40 J.Burnham).
- 3-11 IND11 Shotgun #9 K.Rourke sacked for loss of 8 yards to the IND03 (#30 B.Young).
- 4-19 IND03 #94 J.Evans punt 49 yards to the UND48 #37 M.Hurleman return 9 yards to the IND43 (#4 A.Fisher).
  - 3 plays, -9 yards, 02:12

## Notre Dame drive starts at 11:03

- 1-10 IND43 Shotgun #24 J.Price rush middle for 2 yards gain to the IND41 (#4 A.Fisher; #8 C.West).
- 2-8 IND41 No Huddle-Shotgun #13 R.Leonard pass complete short right to #6 J.Faison caught at IND36, for 8 yards to the IND33 (#22 P12 J.Sharpe; #12 T.Jones Jr.), 1ST DOWN.
- No Huddle-Shotgun #24 J.Price rush middle for 9 yards gain to the IND24 (#1 S.Asbury II; #2 J.Walker). 1-10 IND33
- IND24 No Huddle-Shotgun #13 R.Leonard pass complete short middle to #9 E.Raridon caught at IND20, for 4 yards to the IND20, 2-1 P13 End Of Play, 1ST DOWN.
- 1-10 IND20 No Huddle-Shotgun #24 J.Price rush middle for 1 yard gain to the IND19 (#21 R.Hardy; #6 M.Kamara).
- 2-9 IND19 No Huddle-Shotgun #13 R.Leonard sacked for loss of 5 yards to the IND24 (#99 J.Carpenter).
- 3-14 IND24 No Huddle-Shotgun #13 R.Leonard rush left for 0 yards to the IND24 (#99 J.Carpenter), out of bounds PENALTY IND X14 Personal Foul (#99 J.Carpenter) 12 yards from IND24 to IND12, 1ST DOWN.
- 1-10 IND12 No Huddle-Shotgun #13 R.Leonard pass complete short middle to #83 J.Thomas caught at IND16, for 8 yards to the IND04 (#2 J.Walker).
- 2-2 IND04 No Huddle-Shotgun #24 J.Price rush right for 2 yards loss to the IND06 (#21 R.Hardy; #4 A.Fisher). IND06 3-4 No Huddle-Shotgun #13 R.Leonard pass complete short left to #20 A.Williams caught at IND11, for 4 yards loss to the IND10 (#25 A.Ferrell). (04:25) Timeout by IND. PENALTY UND False Start (#72 S.Pendleton) 5 yards from IND10 to IND15. NO PLAY. #98 Muleter field goal attempt from 33 vards GOOD (H: #26 C.Salerno, LS: #39 R.Monteforte), clock 04:21. 4-8 IND10
- <u>4-13</u> IND15

+-13 I	11015	#30 M.Jeter held goal attempt from 33 yards GOOD (n. #20 0.3alemo, L3. #39 n.Monterorte), clock 04.
		Indiana 3, Notre Dame 20.
		11 plays, 28 yards, 06:42

(04:21)	Tin	neout.

#90 E.Goins kickoff 60 yards to the IND05 fair catch by #18 S.Vanhorse at IND05.

Indiana drive starts at 04:21

- 1-10 IND25 Shotgun #17 T.Lawton rush right for 1 yard loss to the IND24 (#1 J.Clark).
- Shotgun #9 K.Rourke pass complete short left to #5 K.Williams caught at IND24, for 8 yards to the IND32 (#2 R.Heard II; 2-11 IND24 #97 G.Rubio)
- Shotgun #9 K. Rourke pass incomplete short right to #19 M.Cross thrown to IND47 QB hurried by #34 D.Bowen. 3-3 IND32
- PENALTY IND False Start (#1 S.Asbury II) 5 yards from IND32 to IND27. NO PLAY. 4-3 IND32
- 4-8 IND27 #94 J.Evans punt 42 yards to the UND31 fair catch by #37 M.Hurleman at UND31. 3 plays, 2 yards, 01:33

#### Notre Dame drive starts at 02:48

		(02:48) Timeout.	
1-10	UND31	Shotgun #13 R.Leonard pass complete short right to #5 B.Collins caught at UND39, for 8 yards to the UND39 (#5 D.Ponds;	
		#2 J.Walker), out of bounds.	
2-2	UND39	No Huddle-Shotgun #4 J.Love rush left for 7 yards gain to the UND46 (#4 A.Fisher), out of bounds, 1ST DOWN.	R15
1-10	UND46	No Huddle-Shotgun #13 R.Leonard pass complete short left to #88 M.Evans caught at UND49, for 9 yards to the IND45,	
		End Of Play.	
2-1	IND45	No Huddle-Shotgun #13 R.Leonard pass complete short left to #4 J.Love caught at IND46, for 10 yards to the IND35 (#21	P16
		R.Hardy), 1ST DOWN.	
1-10	IND35	No Huddle-Shotgun #24 J.Price rush middle for 4 yards loss to the IND39 (#99 J.Carpenter).	

		Time		1st D	owns		Conve	ersions			
Summary	Score	Poss	R	Р	Х	Т	3rd	4td	Rushing	Passing	Penalties
Indiana	0	03:45	0	0	0	0	0-2	0-0	415	1-2-0-8	2-17
Notre Dame	3	11:15	1	3	1	5	0-3	0-0	9-9	8-9-0-51	3-15





THIRD QUARTER									IND				UNE	)	
Score									0				3		
FIRST DOWNS									0				5		
RUSHES-YARDS (NE	ET)								415				9-9		
PASSING YDS (NET)	)								8				51		
Passes Cmp-Att-Int									1-2-0				8-9-(	)	
TOTAL OFFENSE PL	AYS-YAF	RDS							67				18-6	0	
Fumble Returns-Yards	S								0-0				0-0		
Punt Returns-Yards									0-0				1-9		
Kickoff Returns-Yards	6								0-0				1-48	3	
Interception Returns-Y	/ards								0-0				0-0		
Punts (Number-Avg)									2-45.5				1-31.	0	
Fumbles-Lost									0-0				0-0		
Penalties-Yards									2-17				3-15	5	
Possession Time									03:45				11:1	5	
Third-Down Conversio	ons								0 of 2				0 of	3	
Fourth-Down Conversi	ions								0 of 0				0 of	0	
Red-Zone Scores-Cha	ances								0-0				1-2		
		INDI/	ANA						N	OTRE	DAME				
Rushing	No.	Gain	Loss	Net	TD	Lg	Avg	Rushing	No.	Gain	Loss	Net	TD	Lg	Avg
Myles Price	1	2	0	2	0	2	2.0	Jeremiyah Love	2	8	0	8	0	7	4.0
Ty Son Lawton	1	0	1	-1	0	0	-1.0	Jadarian Price	5	12	6	6	0	9	1.2
Kurtis Rourke	2	0	16	-16	0	0	-8.0	Riley Leonard	2	0	5	-5	0	0	-2.5
Passing	C-A-I	۱	(ds 1	D	Long	g	Sack	Passing	C-A-	۱ <b>۱</b>	′ds T	D	Long	g	Sack
Kurtis Rourke	1-2-0		8	0	8		2	Riley Leonard	8-9-0	)	51	0	10		1
Receiving	TAR	No.	Yards	YA	AC	TD	Long	Receiving	TAR	No.	Yards	Y	AC	TD	Long
Ke'Shawn Williams	1	1	8	6	3	0	8	Jeremiyah Love	2	2	18	1	7	0	10
Miles Cross	1	0	0	(	)	0	0	Mitchell Evans	1	1	9	6	3	0	9
								Beaux Collins	2	1	8	(	)	0	8
								Jordan Faison	1	1	8	3	3	0	8
Punting	No.	Yds	Avg	Lor	ng	In20	ТВ	Punting	No.	Yds	Avg	Loi	ng	In20	ТВ
James Evans	2	91	45.5	49	9	0	0	James Rendell	1	31	31.0	3	1	1	0
Punt Returns	No.		Yards		TD	L	.ong	Punt Returns	No.		Yards		TD	L	ong
								Max Hurleman	1		9		0		9
Kick Returns	No.		Yards		TD	L	.ong	Kick Returns	No.		Yards		TD	L	ong
								Jayden Harrison	1		5		0		5
								Jordan Faison	0		43		0		43
Tackles	UA-A	4	Total	:	Sacks		TFL	Tackles	UA-	Α	Total	;	Sacks		TFL
Aiden Fisher	2-2		4		0.0		0.5	Bryce Young	1-0	)	1		1.0		1.0
Rolijah Hardy	1-3		4		0.0		0.5	Gabriel Rubio	0-1		1		0.0	0.0	
Jailin Walker	1-2		3		0.0		0.0	Jordan Clark	1-0	)	1		0.0		1.0
James Carpenter	3-0		3		1.0		2.0	Joshua Burnham	1-0	)	1		0.0		0.0
Qtr Time Scoring															V-H
3rd 04.21 LIND - #9		22 vd	EC 11 20	06.4	2										0-3

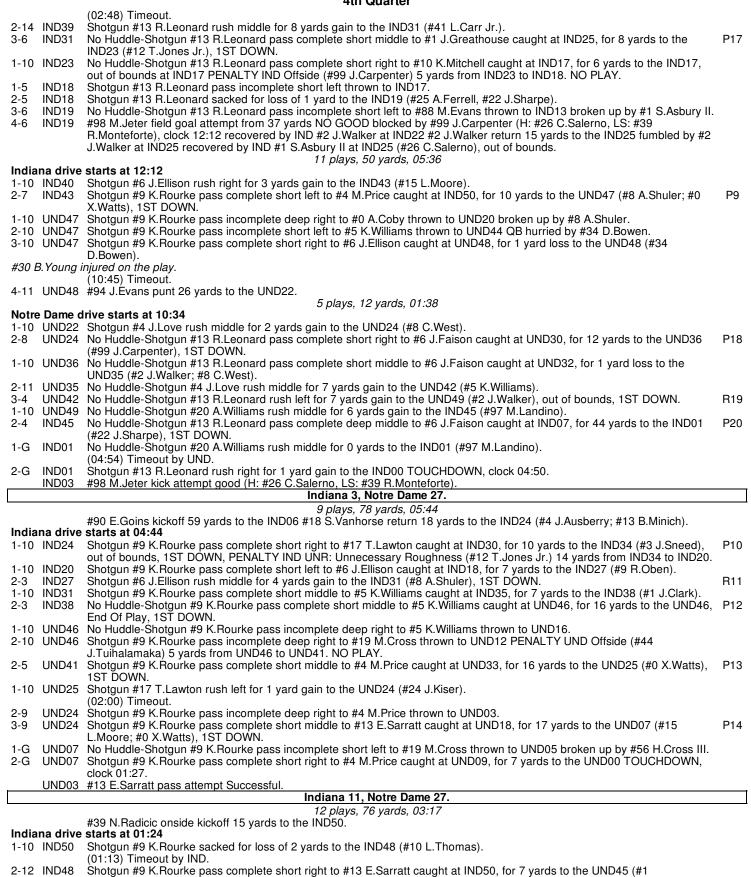
3rd 04:21 UND - #98 M.Jeter 33 yd FG, 11-28, 06:42

0-3



3-5

### 4th Quarter



J.Greathouse). UND45 Shotgun #9 K.Rourke pass complete short left to #5 K.Williams caught at UND41, for 4 yards to the UND41, End Of Play.

# POWERED BY genius sports



The previous play is under automatic review - "Short of the line to gain". PLAY OVERTURNED. (Original Play: Shotgun #9 K.Rourke pass complete short left to #5 K.Williams caught at UND40, for 5 yards to the UND40, End Of Play, 1ST DOWN). (00:52) Timeout by UND.

4-1	UND41	Shotgun #6 J.Ellison rush middle for 4 yards gain to the UND37 (#2 R.Heard II), 1ST DOWN.	R15
1-10	UND37	No Huddle-Shotgun #9 K.Rourke pass complete short left to #44 Z.Horton caught at UND32, for 7 yards to the UND30 (#8	
		A.Shuler), out of bounds.	
2-3	UND30	Shotgun #9 K.Rourke rush middle for 7 yards gain to the UND23 (#10 L.Thomas), 1ST DOWN.	R16
1-10	UND23	#9 K.Rourke pass incomplete, Spike.	
2-10	UND23	Shotgun #9 K.Rourke pass complete deep right to #3 O.Cooper Jr. caught at UND03, for 23 yards to the UND00	P17
		TOUCHDOWN, clock 00:25, 1ST DOWN.	
	UND03	#9 K.Rourke pass attempt failed.	

# Indiana 17, Notre Dame 27.

8 plays, 50 yards, 00:59

#39 N.Radicic onside kickoff 15 yards to the IND50, End Of Play.

#### Notre Dame drive starts at 00:24

1-10 IND50 Kneel down by #13 R.Leonard at UND49 for loss of 1 yard.

1 plays, -1 yards, 00:24

		Time		1st D	owns		Conve	ersions			
Summary	Score	Poss	R	Р	Х	Т	3rd	4td	Rushing	Passing	Penalties
Indiana	14	06:00	3	6	0	9	1-3	1-1	6-17	13-19-0-130	2-19
Notre Dame	7	09:00	1	3	0	4	2-3	0-0	9-29	4-6-0-63	1-5





14-7

FOURTH QUARTER									IND				UNE	)	
Score									14				7		
FIRST DOWNS									9				4		
RUSHES-YARDS (NE	Т)								6-17				9-29	)	
PASSING YDS (NET)									130				63		
Passes Cmp-Att-Int									13-19-0				4-6-0	)	
TOTAL OFFENSE PL	AYS-YAF	RDS							25-147				15-9	2	
Fumble Returns-Yards									0-0				0-0		
Punt Returns-Yards									0-0				0-0		
Kickoff Returns-Yards									1-18				0-0		
Interception Returns-Y	ards								0-0				0-0		
Punts (Number-Avg)									1-26.0				0-0.0	)	
Fumbles-Lost									1-0				0-0		
Penalties-Yards									2-19				1-5		
Possession Time									06:00				09:0	C	
Third-Down Conversion	าร								1 of 3				2 of	3	
Fourth-Down Conversion	ons								1 of 1				0 of	0	
Red-Zone Scores-Cha	nces								1-1				1-1		
		INDI/	ANA						N	OTRE	DAME				
Rushing	No.	Gain	Loss	Net	TD	Lg	Avg	Rushing	No.	Gain	Loss	Net	TD	Lg	Avç
Justice Ellison	3	11	0	11	0	4	3.7	Riley Leonard	4	16	1	15	1	8	3.8
Kurtis Rourke	2	7	2	5	0	7	2.5	Jeremiyah Love	2	9	0	9	0	7	4.5
Ty Son Lawton	1	1	0	1	0	1	1.0	Aneyas Williams	2	6	0	6	0	6	3.0
								TEAM	1	0	1	-1	0	0	-1.0
Passing	C-A	-1	Yds	TD	Long		Sack	Passing	C-A-	I Y	′ds <sup>-</sup>	ГD	Long	3	Sack
Kurtis Rourke	13-18	3-0	130	2	23		1	Riley Leonard	4-6-0	) (	63	0	44		1
TEAM	0-1-	0	0	0	0		0								
Receiving	TAR	No.	Yards	YA	с те	)	Long	Receiving	TAR	No.	Yards	Y/	AC	TD	Long
Myles Price	4	3	33	20	D 1		16	Jordan Faison	3	3	55	1	5	0	44
Ke'Shawn Williams	5	3	27	3	0		16	Jaden Greathouse	1	1	8	2	2	0	8
Elijah Sarratt	2	2	24	16	<b>5</b> 0		17	Mitchell Evans	1	0	0	(	)	0	0
Justice Ellison	2	2	6	9	0		7								
Punting	No.	Yds	Avg	Lon	ng In	20	тв	Punting	No.	Yds	Avg	Lor	ng	In20	тв
James Evans	1	26	26.0	26		0	0								
Punt Returns	No.		Yards	٦	ГD	L	ong	Punt Returns	Punt Returns No.		Yards		TD	L	ong
Kick Returns	No.		Yards	٦	٢D	L	ong	Kick Returns	No.		Yards		TD	L	ong
Solomon Vanhorse	1		18		0		18								
Tackles	UA-A	4	Total	S	Sacks		TFL	Tackles	UA-	A	Total	:	Sacks		TFL
CJ West	1-1		2		0.0		0.5	Adon Shuler	2-1		3		0.0		0.0
Jailin Walker	1-1		2		0.0		0.5	Xavier Watts	1-2	2	3		0.0		0.0
Jamari Sharpe	1-1		2		0.5		0.5	Leonard Moore	1-1	1	2		0.0		0.0
Mario Landino	2-0		2		0.0		0.0	Loghan Thomas	2-0	)	2		1.0		1.0
	lov														V-H
Qtr Time Scoring F	riay														• • •
4th 04:50 UND - #13	-	rd 1 vo	d rush (#98	3 M.Jet	ter kick).	9-7	8, 05:44								0-7

4th 00:25 IND - #3 O.Cooper Jr. 23 yd pass from #9 K.Rourke (#13 E.Sarratt pass from #9 K.Rourke failed), 8-50, 00:59

