TEXAS WOMEN'S BASKETB

36 NCAA TOURNAMENT APPEARANCES | 1986 NCAA CHAMPIONS | THREE FINAL FOUR APPEARANCES | 13-TIME CONFERENCE CHAMPIONS

GAME CAPSULE TEXAS AT NOTRE DAME (SEC-ACC CHALLENGE)

2024-25 SCHEDIUE AND RESULTS

		ՀՍՀ4-ՀᲔ ԾԵՊԸՍՍԼ	L AND DLOUL	IO
DAY	DATE	OPPONENT	TV	TIME /RESULT
SUN	N. 10	SOUTHEAST MISSOURI STATE	SECN+	W, 119-47
WED	N. 13	LAMAR	SECN+	W, 95-58
SUN	N. 17	at DePaul	FS1	W, 91-61
WED	N. 20	TARLETON STATE	SECN+	W, 83-41
FRI	N. 29	New Mexico State (Gulf Coast)	FloCollege	W, 90-50
SAT	N. 30	Butler	FloCollege	W, 94-59
SUN	D. 01	No. 12/10 West Virginia	FloCollege	W, 78-73
THUR	D. 05	at Notre Dame (SEC-ACC Chall)	ESPN	6 PM
SUN	D. 08	at James Madison	ESPN+	1 PM
WED	D. 11	SOUTHERN UNIVERSITY	SECN+	7 PM
SUN	D. 15	at Richmond	ESPN+	12 PM
TUES	D. 17	LA SALLE	SECN+	7 PM
SUN	D. 22	SOUTH DAKOTA STATE	SECN+	2 PM
SUN	D. 29	UTRGV	SEC Network	3 PM
THUR	J. 02	at Oklahoma*	ESPN2	8 PM
SUN	J. 05	ARKANSAS*	SECN+	2 PM
THUR	J. 09	ALABAMA*	SECN+	7 PM
SUN	J. 12	at South Carolina*	ESPN	12 PM
THUR	J. 16	at Auburn*	SECN+	6 PM
MON	J. 20	vs Maryland (Coretta Scott King)	FOX	4:30 PM
THUR	J. 23	TENNESSEE*	SEC Network	8 PM
SUN	J. 26	at Mississippi*	ESPN/ESPN2	2 PM
THUR	J. 30	MISSOURI	SEC Network	8 PM
SUN	F. 02	at Texas A&M*	SEC Network	5 PM
THUR	F. 06	VANDERBILT*	SEC Network	8 PM
SUN	F. 09	SOUTH CAROLINA*	ESPN	1 PM
THUR	F. 13	at Kentucky*	ESPN2	6 PM
SUN	F. 16	LSU*	ABC	2 PM
MON	F. 24	at Georgia*	SEC Network	6 PM
THUR	F. 27	at Mississippi State*	SECN+	6:30 PM
SUN	M. 2	FLORIDA*	SEC Network	1 PM
		SEC Championship (Mar. 5-9)		

* - SEC Conference game | All times Central. #Exhibition Game Rankings: Associated Press Top 25 / USA Today Coaches Poll

NCAA ALL-TIME WINS LEADERS

Tennessee	1,471
UConn	1,301
Stanford	1,239
James Madison	1,225
Texas	1,223
Louisiana Tech	1,214
Stephen F. Austin	1,205

ALL-TIME NCAA TOURNAMENT APPEARANCE LEADERS

Tennessee	42
Stanford	37
Texas	36
Georgia	36
UConn	35

TEXAS MEDIA RELATIONS

Jeremy Rosenthal (SID) **Associate Director of Communications**

765-586-6624 [cell]

jeremy.rosenthal@athletics.utexas.edu • TexasSports.com @TexasWBB [Twitter/Instagram/Facebook]



#4/3 TEXAS

#10/10 NOTRE

DAME 5-2. 0-0 ACC Head Coach: Vic Schaefer at Texas: 116-32. 5th season Career: 417-204, 20th season

Head Coach: Niele Ivey at ND: 94-34, 5th season Career: 94-34, 5th season



Date: Dec. 5, 2024 Time: 6:00 PM CT Location: South Bend, Ind. Arena: Purcell Pavilion (9,149) Series: The all-time series is 1-1 with the teams playing in 1986

and 1997



Play-by-Play: Ryan Ruocco Analyst: Rebecca Lobo Online: Watch ESPN/ESPN App



Play-by-Play: Craig Way Analyst: Kathy Harston Online: TexasLonghorns.com

TALE OF THE TAPE

~	Statistics	换
7-0	Overall Record	5-2
0-0	Conference Record	0-0
92.9	Points Per Game	85.6
40.6	Rebounds Per Game	47.0
+15.4	Rebound Margin	+11.7
16.6	Assists Per Game	16.4
13.3	Steals Per Game	12.0

THE 23-24 SEASON Texas went 33-5, their most wins in a season since the 1985-86 championship season where they went 34-0. For the second time in the last three seasons the Longhorns captured the conference tournament championship with a 70-53 win over lowa State in the final. Texas has earned a conference regular season or tournament championship in each of the last three seasons.

- MADISON BOOKER COMES UP BIG: Madison Booker (3X gold medalist with USA basketball prior to UT) is showing why she is one of the best players in the country. Booker earned WBCA First Team All-American honors and was selected the Cheryl Miller Small Forward of the Year in 23-24. Going into this season Booker has been selected one of 5 AP Preseason All-Americans.
- VIC SCHAEFER ENTERS 40TH YEAR OF COACHING: Texas head coach Vic Schaefer enters his 40th season of coaching and 20th season as a head coach. Schaefer is 116-32 at Texas and 417-204 in his career as a head coach.
- RORI HARMON RETURN: Harmon tore her ACL 12 games into the 23-24 season. Harmon was cleared for full contact on Oct. 17,2024.
- HOLLE 5TH YEAR: Shay Holle returns for her fifth season. Holle has played in 139 and when she hits the court for game 140 she will set a new UT record for games played in the NCAA Era. She is 10 wins from becoming the winningest Longhorn in the NCAA Era.
- DEFENSE GETTING IT DONE: Texas held opponents under 40 percent shooting in 23 games in the 23-24 season and were 22-1 when doing so. 26 times the Longhorns have held an opponent to single digits for a quarter. Shay Holle was selected to the Big 12 All-Defensive Team in the 2023-24 season.
- TEAM EFFORT: The Longhorns have had 10 different players score in double figures this season and four different players have had 20 point games. No player is averaging more than 25 minutes per game. And the Longhorns are averaging 40.3 bench points per game.
- JUSTICE DROPS 30: Against Butler freshman Justice Carlton scored 30 points on 12-15 shooting. Carlton is the first freshman in program history to have a 30-point game in her first 6 collegiate games. The last UT freshman to score 30 in a game was Rori Harmon in the 2022 season. Carlton was named the USBWA National Freshman of the Week and the SEC Freshman of the Week on Dec. 3.

STAT NOTES

- Rori Harmon moved into third on the Texas all-time career assist list and now has 547 career assists.
- Taylor Jones is 6 points away from 1,500 for her career.
- Rori Harmon is 9 points away from 1,000 for her career.
- Texas leads opponents in points off turnovers this season 236-84.
- The Longhorns are forcing 27.0 turnovers per game this season.
- Texas scored at least 78 points in each of their first seven games of the season. That is something that had not been achieved since the 1987-88 season.
- The Longhorns have made 150 free-throws this season and opponents have attempted 141. Texas is +54 on opponents in free-throws made this season. Texas leads the country in free-throws made per game (21.4).

TEXAS BASKETBALL GAME NOTES

QUICK FACTS

UNIVERSITY INFORMATION	
School	The University of Texas
Location	Austin, Texas 78713
Founded	1883
Enrollment52,273	[39,669 undergraduate]
Nickname	Longhorns
School Colors _ Burnt Ora	
Conference	
President	
Athletics Director	Chris Del Conte
Athletic Department Phone	
Website TexasS	
FACILITIES Arona	Mandy Contar
Arena	Moody Center
MEDIA DELATIONO	
MEDIA RELATIONS	540 474 0000
Office Phone	
Office Fax	
Sr. Associate AD, Media Re	
Office Phone	
E-mail john.bia	
Primary WBB Contact	
Mobile Phone	765-586-6624
Office Phone	
E-mail: jeremy.rosenthal	@athletics.utexas.edu

LINIU/CDOITY INCODMATION

PROGRAM HISTORY First Season of Women's Basketball1974-75 All-Time Record1223-440 [.731] Conference membership Southwest [1982-96]; Big 12 [1996-present]
Conference titles [regular season] 13 1982-83, 1983-84, 1984-85, 1985-86, 1986-87, 1987-88, 1988-89, 1989-90, 1992-93, 1995-96, 2002-03, 2003-04, 2022-23
Conference titles [tournament] 12
NCAA Tournament appearances 36 [51-34, .600] 1982-83, 1983-84, 1984-85, 1985-86, 1986-87, 1987-88, 1988-89, 1989-90, 1990-91, 1991-92, 1992-93, 1993-94, 1995-96, 1996-97, 1998-99, 1999-00, 2000-01, 2001-02, 2002-03, 2003-04, 2004-05, 2007-08, 2008-09, 2009-10, 2010-11, 2011-12, 2013-14, 2014-15, 2015-16, 2016-17, 2017-18, 2019-20, 2020-21, 2021-22, 2022-23 NCAA Final Four appearances 3
1985-86, 1986-87, 2002-03 NCAA titles

Head CoachVic Schaefer [Texas A&M '84] Record at Texas 116-32 / .767 [5th season] Career Record417-204/ .664 [20th season]				
Associate Head CoachElena Lovato[Missouri Southern State '05]				
Assistant Coach Lindsay Wisdom-Hylton [Purdue '09]				
Assistant Coach Blair Schaefer				
[Mississippi State '18]				
TEAM INFORMATION				
2023-24 Overall Record33-5				
Big 12 Conference Record / Finish 14-4 / 2nd				
2022-23 Final Ranking [AP/Coaches]7/5				
2023-24 Big 12 Championship3-0				
2023-24 NCAA Championship 3-1 [Elite Eight]				
Starters Returning / Lost4 / 1				
Letterwinners Returning / Lost:8 / 5				
Newcomers 5				
Breakdown by Class				
Seniors [5] Shay Holle, Taylor Jones, Aaliyah Moore, Rori Harmon, Laila Phelia				
Juniors [3] Jordana Codio, Sarah Graves, Ndjakalenga Mwenentanda				
Sophomores [3] Madison Booker, Kyla Oldacre, Abbie Boutilier				
Freshmen [3] Jordan Lee, Justice Carlton, Bryanna Preston				

COACHING STAFF

AWARDS

Website _____TexasSports.com/tickets

SEC PRESEASON AWARDS

Media

Co-SEC POY: Madison Booker First Team All-SEC: Madison Booker Second Team All-SEC: Rori Harmon

Coaches

SEC POY: Madison Booker

First Team All-SEC: Madison Booker Second Team All-SEC: Rori Harmon

POSITION WATCH LISTS

Rori Harmon (Nancy Lieberman Award) Laila Phelia (Ann Meyers Drysdale Award) Madison Booker (Cheryl Miller Award) Aaliyah Moore (Katrina McClain Award) Taylor Jones (Lisa Leslie Award)

*Texas one of 2 schools that have a player on each position award watch list.

PRESEASON AP ALL-AMERICAN

_____ 512-471-3333

Madison Booker

NAISMITH TROPHY WATCH LIST

Madison Booker Rori Harmon Laila Phelia

WOODEN AWARD WATCH LSIT

Madison Booker Rori Harmon Laila Phelia

WADE TROPHY WATCH LIST

Madison Booker Rori Harmon

EXIAS

#35 · MADISON BOOKER

2023-24 Accomplishments

- •Big 12 Player of the Year (Only freshman in Big 12 WBB history to earn Player of the Year honors)
- WBCA First Team All-American
- Cheryl Miller Small Forward of the Year
- AP Second Team All-American
- Big 12 Freshman of the Year
- Big 12 Tournament Most Outstanding Player
- All-Big 12 First Team (Unanimous selection)
- USBWA All-American
- Sporting News All-American
- 7X Big 12 Weekly Awards (5X Freshman, 2X Player)
- 3X National Player of the Week (2X Tamika Catchings Freshman, 1X Player)
- Averages in Big 12 play (running PG without Rori Harmon): 20.2 points per game, 5.4 rebounds per game, 5.2 assists per game, shooting 48 percent from the field and 91.6 percent from the free-throw line.
- In Big 12 Tournament averaged 21.3 points, 4 reb, 5 asst and had 3 TOs in 3 games.

TEXAS WBB 30 WIN SEASONS

1978-79: 37-4 1976-77: 36-10 1981-82: 35-4 1985-86: 34-0 1979-80: 33-4 2023-24: 33-5 1983-84: 32-3 1987-88: 32-3 1986-87: 31-2 2015-16: 31-5 1982-83: 30-3

2003-04: 30-5

CAREER ASSISTS

As	ts.	Player	G	Years
1.	776	Kamie Ethridge	132	1982-86
2.	605	Terri Mackey	108	1980-83
3.	547	Rori Harmon	86 20	21-present
4.	537	Amy Claborn	106	1987-91
5.	517	Edwina Brown	116	1996-00
6.	480	Carla Cortijo	104	2005-09
7.	454	Celina Rodrigo	134	2012-16
8.	450	NeKeshia Henderson	96	1991-95
9.	446	Beverly Williams	130	1984-88
10.	419	Sug Sutton	131	2016-20
	419	Nina Norman	126	2002-06

SERIES VS. NOTRE DAME (1-1)

NOTRE DAME [1-1] 84-59 12-05-86 Η W 03-17-97 Н L 83-86

TRIPLE-DOUBLE HISTORY

Triple doubles in Texas program history

Rori Harmon: 1/4/2023: 17 points/11 assists/10 rebounds

Ellen Bayer: 1/2/1990: 12 points/10 rebounds/12 blocks.

Edwina Brown: 12/12/1998: 13 points/10 as-

sists/10 rebounds

Edwina Brown: 2/12/2000: 18 points, 10 assists,

10 rebounds

Ashleigh Fontenette: 12/8/2010: 17 points, 10

assists, 10 rebounds.

COUNTDOWN TO 1,000 POINTS

Rori Harmon Needs 9 Madison Booker Needs 296 Shay Holle Needs 286 Needs 299 Aaliyah Moore

1,494 points (744 at UT) **Taylor Jones**

Laila Phelia 1,279 points

FOULS DRAWN

31 Kayla Oldacre Rori Harmon 22 Justice Carlton 21 Aaliyah Moore 21 Bryanna Preston 19 Madison Booker 18

CHARGES TAKEN

14 Rori Harmon 4 Bryanna Preston 3 Kayla Oldacre Justice Carlton 2 Ndjakalenga Mwenentanda

MCDONALDS ALL-AMERICANS ON THE TEXAS ROSTER

Rori Harmon Aaliyah Moore Madison Booker Jordan Lee Justice Carlton Kyla Oldacre

THE LONGHORNS WHEN		STREAKS	SEASON BY THE NUMBERS	
Hama	2.0		Double figure scoring games C	Con.
Home	3-0	TEAM	Madison Booker 5 1	I
Away	1-0	Current streak W7	Taylor Jones 3	
Neutral	3-0	Current home streak W3	Shay Holle 3	
Playing in overtime	0-0	Current road streak W1	Rori Harmon 3	
Leading at half	7-0	Current conference streak	Kayla Oldacre 3 2)
Trailing at half	0-0	07.00.	Justice Carlton 3 2)
Tied at half	0-0	SEASON	Bryanna Preston 2	
UT outrebounds opponent	7-0	Wins W7	Aaliyah Moore 2 2)
UT ges outrebounded	0-0	Home Wins W3	Jordan Lee 1	
Ties in rebounds	0-0	Road wins W1	Laila Phelia 1	
UT shoots 50 percent or better	5-0	Conference wins		
UT shoots less than 50 percent	2-0			
Opponent shoots 50 percent or better	3-0		20+ scoring games	
Opponent shoots less than 50 percent	4-0		Madison Booker 2	
Opponent shoots less than 40 percent	4-0		Kayla Oldacre 1	
UT shoots 70 percent or better from FT line	6-0	SEASON DOUBLE-DOUBLES	Justice Carlton 1	
UT shoots less than 70 percent from FT line	1-0		Aaliyah Moore 1	
UT makes more free-throws than opponent	6-0			
UT makes less free-throws than opponent	1-0	Madiaan Daakan	30+ scoring games	
UT is equal in free-throws made	0-0	Madison Booker	Justice Carlton 1 (vs. Butler 11/20/24)	
UT hits 5 or less 3-pointers	7-0	18 pts, 11 reb vs. SEMO		
UT hits 6-9 3-pointers	0-0	Karda Oldania	Double figure rebounding games	
UT hits 10+ 3-pointers	0-0	Kayla Oldacre	Kyla Oldacre 2	
UT scorers 59 points or less	0-0	21 pts, 14 reb vs. SEMO	Madison Booker 1	
UT scorers 60-69 points	0-0	T 1 1	Taylor Jones 1	
UT scores 70-79 points	1-0	Taylor Jones		
UT scorers 80-89 points	1-0	22 pts, 12 reb vs. DePaul	5+ assists	
UT scorers 90+ points	4-0		Rori Harmon 6	
UT scores 100+ points	1-0	Career double-doubles	Madison Booker 1	
Holding opponent to 59 points or less	5-0	T 10	Shay Holle 1	
Holding opponent to 50 points or less	3-0	Taylor Jones 19		
Holding opponent to 60-69 points	1-0	Rori Harmon 10		
Opponent scorers 70 or more points	1-0	Madison Booker 3		
UT wins offensive glass	7-0	Laila Phelia 1		
UT loses offensive glass	0-0			
Ties offensive glass	0-0		Led Texas in	
UT has 12 or fewer turnovers	1-0		Scoring	
UT has more than 12 turnovers	6-0		Madison Booker 2	
UT forces 15+ turnovers	7-0		Kyla Oldacre 1	
Leading with 5 minutes in regulation	7-0		Shay Holle 1	
Trailing with 5 minutes in regulation	0-0		Taylor Jones 1	
Tied with 5 minutes in regulation	0-0		Justice Carlton 1	
3 players scoring in double figures	4-0		Aaliyah Moore 1	
4 players scoring in double figures	1-0		Adilyan Woole	
5 players scoring in double figures	1-0		Rebounding	
6 players scoring in double figures	1-0		Kyla Oldacre 3	
7 players scoring in double figures	0-0		-	
Margin is 5 points or fewer	1-0		Madison Booker 2 Taylor Jones 1	
Margin is 6-10 points	0-0		Justice Carlton 1	
Margin is 11-20 points	0-0		Rori Harmon 1	
Margin is 21 or more points	6-0		NOT HAITION 1	
Playing against ranked opponents			Assists	
Playing against Top-10 teams	1-0		Rori Harmon 5	
Day games	2-0			
Night games	. 5-0		Madison Booker 1	

TEAM NOTES

TURNOVERS VS. OPPONENT				
Game	UT	Opponent		
SEMO	16	33		
Lamar	10	28		
DePaul	15	25		
TS	14	29		
NMSU	15	25		
Butler	14	29		
WVU	15	20		
Total	99	189		

SECOND CHANCE POINTS VS. OPPONENT				
Game	UT	Opponent		
SEMO	29	2		
Lamar	17	12		
DePaul	22	5		
TS	13	7		
NMSU	25	4		
Butler	21	9		
WVU	26	6		
Total	153	45		

POINTS OFF TURNOVERS VS. OPPONENT			
Game	UT	Opponent	
SEMO	37	8	
Lamar	41	8	
DePaul	29	22	
TS	35	6	
NMSU	37	8	
Butler	39	12	
WVU	18	20	
Total	236	84	

	POINTS IN THE PAINT VS. OPPONENT											
Game	UT	Opponent										
SEMO	86	18										
Lamar	48	30										
DePaul	62	24										
TS	38	16										
NMSU	44	20										
Butler	54	34										
WVU	36	38										
Total	368	181										

BENCH POINTS VS. OPPONENT									
Game	UT	Opponent							
SEMO	54	18							
Lamar	46	18							
DePaul	39	17							
TS	22	16							
NMSU	37	17							
Butler	59	29							
WVU	25	10							
Total	282	125							

	FAST BREAK	POINTS VS. OPPONENT
Game	UT	Opponent
SEMO	26	8
Lamar	14	4
DePaul	14	6
TS	15	3
NMSU	4	0
Butler	6	2
WVU	2	4
Total	81	27

TEXAS BASKETBALL GAME NOTES | **NOTEBOOK**

THE 51ST SEASON

• Texas tips off its 51st season of intercollegiate basketball when it faces Southeast Missouri State on November 10, 2024. The Longhorns hold an all-time record of 1216-440 [.731] in their previous 50 years of competition. UT played its first varsity basketball contest on Nov. 26, 1974 and recorded a 68-17 win at Huston-Tillotson.

THE 2023-24 SEASON

- In the 2023-24 season Texas won 33 games, their most in a season since the 1985-86 season. The Longhorns won the Big 12 Tournament Championship, marking their third straight conference championship. Texas advanced to the Elite Eight for the third time in the last four seasons. Madison Booker earned WBCA All-America honors and was named the Cheryl Miller Small Forward of the Year. Booker was also selected Big 12 Player of the Year and Big 12 Freshman of the Year.
- Texas is just one of five programs in the history of the Associated Press women's basketball poll to make 500 or more all-time appearances. The Longhorns accomplished the milestone on March 14, 2016. Texas joined Tennessee and Georgia as one of only three programs to accomplish the feat. Stanford and UConn since have also reached 500 appearances. The AP poll for women's basketball began in 1976.

AND THE SEC PRESEASON SURVEY SAYS...

- · The University of Texas women's basketball team was picked to finish second in the SEC by both the media and coaches.
- Madison Booker was selected Preseason Co-Player of the Year by the media and Preseason Player of the Year alone by the coaches.

NO. 5 RECRUITING CLASS FOR 2024

 Head coach Vic Schaefer has signed what is the No. 5 recruiting class for 2024. The class features Justice Carlton (Katy, Texas, ESPN No. 7 recruit), Jordan Lee (Stockton, Calif., ESPN No. 8 recruit) and Bryanna Preston (Jonesboro, Ga., ESPN No. 38 ranked recruit.

Justice Carlton - Katy, Texas - 6-1 F

- McDonalds All-American
- · Averaged 25 points/10 rebounds in the 2022-23
- · First Team All-State Honors.
- · Holds high school school records points in a game (46), rebounds in a game (23) and blocks in a game

Jordan Lee - Stockton, Calif. - 6-0 G

- McDonalds All-American
- · Averaged 20.1 points, 2.7 assists, 7.4 rebounds per game in 2022-23 season.
- First Team All-State Honors.
- · Also exceled in track and field and won state championships in 800m and 1600m

Bryanna Preston - Jonesboro, Ga. - 5-9 G

- Averaged 18.7 points, 6.7 assists, 3.6 rebounds and 2.2 steals per game in 2022-23 season.
- First Team All-State Honors.
- Led HS team to state championship in 2021-22 season.

Texas recruiting class rankings under head coach Vic Schaefer

2024: No. 5

2023: No. 10

2022: No. 15

2021: No. 4

BOOKER EFFICIENCY

Madison Booker is averaging 16.0 points in 24.6 minutes per game this season.

- Shooting 52.2 percent from the field
- Shooting 70 percent from 3-point range
- Shooting 82.6 percent from the free-throw line

NEWCOMER KYLA OLDACRE

Transfer Kyla Oldacre (Miami) has made a significant impact already for Texas.

- Averaging 10.7 points and 7.1 rebounds per game
 Scored 21 points and grabbed 14 rebounds in her first game with Texas

WINNING THE GULF COAST SHOWCASE

The Longhorns won the Gulf Coast Showcase Nov. 29-Dec. 1 in Estero, Florida with wins over New Mexico State, Butler and then No. 10 West Virginia

- · Rori Harmon was named the tournament MVP
- · Madison Booker was also selected to the All-Tournament Team.
- · Freshman Justice Carlton scored 30 points in the Texas win over Butler.

CARLTON NATIONAL FRESHMAN OF THE WEEK

Justice Carlton was named the USBWA National Freshman of the Week on Dec. 3. Carlton helped the Longhorns go 3-0 to win the Gulf Coast Showcase.

· Against Butler Carlton scored 30 points on 12-15 shooting from the field. In the championship game of the tournament Carlton scored 10 points and had a key steal in the final seconds to secure the victory for Texas.

TEXAS BASKETBALL GAME NOTES | NOTEBOOK

STARTING LINEUPS

vs. SEMO	Harmon	Booker	Holle	Moore	Jones
vs. Lamar	Harmon	Lee	Holle	Moore	Jones
vs. DePaul	Harmon	Booker	Holle	Moore	Jones
vs. Tarleton State	Harmon	Booker	Holle	Moore	Jones
vs. NMSU	Harmon	Booker	Holle	Moore	Jones
vs. WVU	Harmon	Booker	Holle	Moore	Jones

ASSOCIATED PRESS POLL

ASSC	ICIATED PRESS POLL
Wee	ek 5
RK	TEAM
1	UCLA
2	UConn
2 3 4 5 6 7	South Carolina
4	Texas
5	LSU
6	USC
7	Maryland
8	Duke
9 10	TCU
10	Notre Dame
11	Oklahoma
12	Ohio State
13	Kansas State
14	Kentucky
15	West Virginia
16	North Carolina
17	lowa
18	Ole Miss
19	Alabama
20	Iowa State
21	Illinois
22	Louisville
23	Michigan
24	Michigan State
25	Nebraska

TEXAS BASKETBALL GAME NOTES | ROSTERS & STAFF

#	NAME	POS.	HT.	CLASS	HOMETOWN	HIGH SCHOOL/PREVIOUS SCHOOL
00	Kyla Oldacre	F	6-6	Jr.	Mason, Ohio	William Mason/Miami
1	Bryanna Preston	G	5-9	Fr.	Jonesboro, Ga.	Wesleyan
3	Rori Harmon	G	5-6	Sr.	Houston, Texas	Cypress Creek
5	Laila Phelia	G	6-0	Sr.	Cincinnati, Ohio	Mount Notre Dame/Michigan
7	Jordan Lee	G	6-0	Fr.	Stockton, Calif.	Saint Mary's
10	Shay Holle	G	6-0	Sr.	Austin, Texas	Westlake
11_	Justice Carlton	F	6-1	Fr.	Katy, Texas	Seven Lakes

	Jordan Lee	G	0-0	ГІ	Stockton, Calii.	Saint Mary's
10	Shay Holle	G	6-0	Sr.	Austin, Texas	Westlake
11	Justice Carlton	F	6-1	Fr.	Katy, Texas	Seven Lakes
13	Jordana Codio	G	6-1	Jr.	Winter Garden, Fla.	Montverde Academy
23	Aaliyah Moore	F	6-1	Sr.	Moore, Okla.	Moore
25	Sarah Graves	G	5-9	Jr.	Keller, Texas	Keller
32	Ndjakalenga Mwenentanda	F	6-2	Jr.	Sioux Falls, S.D.	Washington
35	Madison Booker	F	6-1	So.	Ridgeland, Miss.	Germantown
44	Taylor Jones	F	6-4	Sr	Forney Texas	Dallas Christian School/Oregon State

Flower Mound, Texas

So.

ALPHARETICAL

50 Abbie Boutilier

NUMERICAL

7161	IIADEIIOAE					
35	Madison Booker	F	6-1	So.	Ridgeland, Miss.	Germantown
50	Abbie Boutilier	С	6-9	So.	Flower Mound, Texas	Flower Mound
11	Justice Carlton	F	6-1	Fr.	Katy, Texas	Seven Lakes
13	Jordana Codio	G	6-1	Jr.	Winter Garden, Fla.	Montverde Academy
25	Sarah Graves	G	5-9	Jr.	Keller, Texas	Keller
3	Rori Harmon	G	5-6	Sr.	Houston, Texas	Cypress Creek
10	Shay Holle	G	6-0	Sr.	Austin, Texas	Westlake
44	Taylor Jones	F	6-4	Sr.	Forney, Texas	Dallas Christian School/Oregon State
22	Jordan Lee	G	6-0	Fr.	Stockton, Calif.	Saint Mary's
23	Aaliyah Moore	F	6-1	Sr.	Moore, Okla.	Moore
32	Ndjakalenga Mwenentanda	F	6-2	Jr.	Sioux Falls, S.D.	Washington
00	Kyla Oldacre	F	6-6	Jr.	Mason, Ohio	William Mason/Miami
5	Laila Phelia	G	6-0	Sr.	Cincinnati, Ohio	Mount Notre Dame/Michigan
1_	Bryanna Preston	G	5-9	Fr.	Jonesboro, Ga.	Wesleyan

COACHING STAFF

Head Coach: Vic Schaefer, 5th Season [Texas A&M, '84]

Record at Texas: 116-32 [fifth season]
Record at Mississipi State: 221-62 [eight seasons]

Career Record: 417-204 [20th season]

Associate Head Coach: Elena Lovato, 3rd Season, [Missouri Southern State '05]

Assistant Coach: Lindsay Wisdom-Hylton, 3rd Season [Purdue, 09]
Assistant Coach: Blair Schaefer, 3rd, 5th overall [Mississippi State, '18]

SUPPORT STAFF

Director of Basketball Operations: Tory Teykl Director of Player Development: Sydney Carter Sports Performance Coach: Zack Zillner Assistant Athletic Trainer: Cheyanne Goyen Administrative Associate: Dennis Colwell Communications Director: Jeremy Rosenthal

PRONUNCIATION GUIDE

Shay Holle	Holly
Aaliyah Moore	
Ndjakalenga Mwenentanda	JACK-EL-ENGA, MWEN-EN-TANDA
Bryanna Preston	BRY-ONN-AH
Laila Phelia	LAY-LUH FEEL-YUH
Kyla Oldacra	OLD-ACRE (as in plot of land)

Flower Mound

2024-25 TEXAS WOMEN'S BASKETBALL



00 KYLA **OLDACRE** 6-6 • JR • F MASON, OHIO



BRYANNA PRESTON 5-9 • FR • G JONESBORO, GA.



RORI HARMON 5-6 • SR • G HOUSTON, TEXAS



LAILA **PHELIA** 6-0 • SR • G CINCINNATI, OHIO



JORDAN LEE 6-0 • FR • G STOCKTON, CALIF.



SHAY HOLLE 5-10 • SR • G AUSTIN, TEXAS



JUSTICE CARLTON 6-1 • FR • F KATY, TEXAS



CODIO 6-1 • JR • G WINTER GARDEN, FLA.



23 AALIYAH **MOORE** 6-1 • SR • F MOORE, OKLA.



SARAH 25 GRAVES 5-9 • JR • G KELLER, TEXAS



NDJAKALENGA 35 MADISON MWENENTANDA 6-2 • JR • G SIOUX FALLS, S.D.



BOOKER 6-1 • SO • F RIDGELAND, MISS.



TAYLOR **IONES** 6-4 • SR • F FORNEY, TEXAS



50 ABBIE BOUTILIER 6-9 • SO • C FLOWER MOUND, TEXAS



VIC **SCHAEFER** HEAD COACH



ELENA LOVATO ASSOCIATE HEAD COACH



LINDSAY WISDOM-HYLTON ASSISTANT COACH



BLAIR SCHAEFER ASSISTANT COACH



CARTER DIRECTOR OF **PLAYER** DEVELOPMENT



TORY TEYKL DIRECTOR OF **OPERATIONS**







TEXAS BASKETBALL GAME NOTES | 2024-25 SEASON STATISTICS

ALL GAMES

Record Overall Home Away Neutral ALL GAMES 7-0 3-0 1-0 3-0 CONFERENCE 0-0 0-0 0-0 0-0 NON-CONFERENCE 7-0 3-0 1-0 3-0

_	Score by Periods						
I	Team	1st	2nd	3rd	4th	ОТ	TOT
	Texas	172	165	154	159	0	650
	Opponents	82	94	105	108	0	389

Team Box Score

NIa	Diavas				Tota	ı	3-Poi	nt	F-Thr	ow		Rebo	unds	;								
NO.	Player	GP-GS	MIN	AVG	FG-FGA	FG%	3FG-3FGA	3FG%	FT-FTA	FT%	OFF	DEF	тот	AVG	PF	DQ	Α	то	BLK	STL	PTS	AVG
35	BOOKER, Madison	6-6	147:39	24.6	35-67	.522	7-10	.700	19-23	.826	11	23	34	5.7	15	0	13	11	4	5	96	16.0
44	JONES, Taylor	7-7	112:17	16.0	34-45	.756	0-0	.000	12-19	.632	22	13	35	5.0	19	1	1	9	7	11	80	11.4
00	OLDACRE, Kyla	7-0	134:44	19.2	24-39	.615	0-0	.000	27-36	.750	25	25	50	7.1	21	2	2	10	5	4	75	10.7
11	CARLTON, Justice	7-0	121:07	17.3	29-50	.580	0-3	.000	17-22	.773	13	16	29	4.1	12	0	0	4	5	8	75	10.7
3	HARMON, Rori	7-7	166:51	23.8	26-62	.419	2-11	.182	12-15	.800	6	18	24	3.4	5	0	46	15	1	19	66	9.4
23	MOORE, Aaliyah	7-7	118:33	16.9	22-36	.611	0-3	.000	16-24	.667	12	14	26	3.7	21	2	8	11	0	7	60	8.6
10	HOLLE, Shay	7-7	138:35	19.8	18-43	.419	6-21	.286	12-16	.750	1	12	13	1.9	13	0	11	2	2	5	54	7.7
5	PHELIA, Laila	5-0	108:26	21.7	12-24	.500	1-8	.125	11-11	1.000	6	6	12	2.4	11	0	6	9	0	7	36	7.2
1	PRESTON, Bryanna	7-0	109:13	15.6	18-37	.486	1-4	.250	13-20	.650	5	6	11	1.6	11	0	13	7	1	11	50	7.1
7	LEE, Jordan	7-1	103:60	14.9	10-32	.313	2-13	.154	6-8	.750	4	6	10	1.4	8	0	7	5	0	3	28	4.0
32	MWENENTANDA, Ndjakalenga	6-0	98:14	16.4	9-20	.450	0-0	.000	3-6	.500	5	9	14	2.3	11	0	5	10	3	11	21	3.5
13	CODIO, Jordana	6-0	28:06	4.7	3-7	.429	1-3	.333	0-0	.000	0	2	2	0.3	4	0	2	3	0	1	7	1.2
25	GRAVES, Sarah	4-0	12:16	3.1	0-5	.000	0-1	.000	2-2	1.000	1	0	1	0.3	1	0	2	0	0	1	2	0.5
Tea	m										13	10	23					3				
Tot	al	7	1400		240-467	.514	20-77	.260	150-202	.743	124	160	284	40.6	152	5	116	99	28	93	650	92.9
Ор	ponents	7	1400		135-330	.409	23-79	.291	96-141	.681	50	126	176	25.1	179	3	62	189	13	44	389	55.6

Team Statistics

	TX	OPF
Scoring	650	389
Points per game	92.9	55.6
Scoring margin	+37.3	-
Field goals-att	240-467	135-330
Field goal pct	.514	.409
3 point fg-att	20-77	23-79
3-point FG pct	.260	.291
3-pt FG made per game	2.9	3.3
Free throws-att	150-202	96-141
Free throw pct	.743	.681
F-Throws made per game	21.4	13.7
Rebounds	284	176
Rebounds per game	40.6	25.1
Rebounding margin	+15.4	-
Assists	116	62
Assists per game	16.6	8.9
Turnovers	99	189
Turnovers per game	14.1	27.0
Turnover margin	+12.9	-
Assist/turnover ratio	1.2	0.3
Steals	93	44
Steals per game	13.3	6.3
Blocks	28	13
Blocks per game	4.0	1.9
Winning streak	7	
Home win streak	3	
Attendance	19294	1725
Home games-Avg/Game	3-6431	1-1725
Neutral site-Avg/Game	-	3-400

Team Results

Date	Opponent		Score	Att.
11/10/2024	Southeast Mo. St.	W	119-47	6878
11/13/2024	Lamar University	W	95-58	6243
11/17/2024	at DePaul	W	91-61	1725
11/20/2024	Tarleton St.	W	83-41	6173
11/29/2024	vs New Mexico St.	W	90-50	332
11/30/2024	vs Butler	W	94-59	412
12/01/2024	vs West Virginia	W	78-73	457

TEXAS BASKETBALL GAME NOTES | 2024-25 SEASON STATISTICS

GAME BY GAME

				Tota	I	3-Pointe	ers	Free throws			Rebo	unds								
Opponent	Date	Score		FG-FGA	PCT	3FG-3FGA	PCT	FT-FTA	PCT	OFF	DEF	TOT	AVG	PF	Α	то	BLK	STL	PTS	AVG
Southeast Mo. St.	11/10/2024	119-47	W	48-82	.585	2-9	.222	21-30	.700	19	40	59	59.0	18	27	16	6	19	119	119.0
Lamar University	11/13/2024	95-58	W	32-62	.516	5-12	.417	26-33	.788	14	13	27	43.0	21	20	10	2	17	95	107.0
at DePaul	11/17/2024	91-61	W	39-76	.513	0-7	.000	13-22	.591	23	22	45	43.7	24	18	15	5	11	91	101.7
Tarleton St.	11/20/2024	83-41	W	30-62	.484	3-11	.273	20-23	.870	14	23	37	42.0	14	13	14	8	16	83	97.0
vs New Mexico St.	11/29/2024	90-50	W	32-60	.533	4-17	.235	22-31	.710	16	22	38	41.2	25	12	15	3	11	90	95.6
vs Butler	11/30/2024	94-59	W	34-67	.507	4-12	.333	22-30	.733	20	21	41	41.2	24	16	14	3	14	94	95.3
vs West Virginia	12/01/2024	78-73	W	25-58	.431	2-9	.222	26-33	.788	18	19	37	40.6	26	10	15	1	5	78	92.9
Total		650		240-467	.514	20-77	.260	150-202	.743	124	160	284	40.6	152	116	99	28	93	650	92.9
Opponents		389		135-330	.409	23-79	.291	96-141	.681	50	126	176	25.1	179	62	189	13	44	389	55.6

Texas Averages

Games Played	Points/ game	FG Pct	3FG Pct	FT Pct	Rebounds/ game	Assists/ game	Turnovers/ game	Assist/Turnover ratio	Steals/ game	Blocks/ game
7	92.9	51.4	26.0	74.3	40.6	16.6	14.1	1.2	13.3	4.0

NCAA TEAM RANKINGS

Statistic	National Rank	Conference Rank	Value	National Leader	Value	Conference Leader	Value
Assist/Turnover Ratio (353 ranked)	35	7	1.17	TCU	1.91	Kentucky	1.59
Assists Per Game (353 ranked)	56	8	16.6	Oklahoma	24.6	Oklahoma	24.6
Bench Points Per Game (353 ranked)	3	2	40.3	McNeese	40.7	South Carolina	40.6
Blocks Per Game (353 ranked)	85	11	4.0	Kentucky	10.3	Kentucky	10.3
Field Goal Percentage (353 ranked)	2	1	51.4	Northern Colo.	51.5	Texas	51.4
Field Goal Percentage Defense (353 ranked)	225	15	40.9	Mississippi St.	28.3	Mississippi St.	28.3
Fouls Per Game (353 ranked)	335	16	21.7	NC State	11.0	Arkansas	13.1
Free Throw Attempts Per Game (353 ranked)	3	1	28.86	Michigan St.	29.50	Texas	28.86
Free Throw Percentage (353 ranked)	72	6	74.3	Saint Louis	84.3	Arkansas	77.6
Free Throws Made Per Game (352 ranked)	1	1	21.43	Texas	21.43	Texas	21.43
Rebound Margin (353 ranked)	5	3	15.4	Oklahoma	19.7	Oklahoma	19.7
Rebounds (Defensive) Per Game (353 ranked)	290	15	22.9	Oklahoma	38.0	Oklahoma	38.0
Rebounds (Offensive) Per Game (353 ranked)	9	5	17.7	Tennessee	23.6	Tennessee	23.6
Rebounds Per Game (349 ranked)	76	12	40.57	Oklahoma	52.71	Oklahoma	52.71
Scoring Defense (353 ranked)	48	9	55.6	Mississippi St.	45.9	Mississippi St.	45.9
Scoring Margin (349 ranked)	3	2	37.3	Michigan St.	39.6	LSU	39.1
Scoring Offense (353 ranked)	4	3	92.9	Tennessee	98.2	Tennessee	98.2
Steals Per Game (353 ranked)	20	3	13.3	Tennessee	18.4	Tennessee	18.4
Three Point Attempts Per Game (353 ranked)	347	16	11.0	Tennessee	38.8	Tennessee	38.8
Three Point Percentage (353 ranked)	293	15	26.0	Stanford	44.0	Auburn	41.5
Three Point Percentage Defense (353 ranked)	146	8	29.1	Bradley	16.8	Ole Miss	20.0
Three Pointers Per Game (353 ranked)	344	16	2.9	Tennessee	11.6	Tennessee	11.6
Turnover Margin (353 ranked)	4	2	12.86	Col. of Charleston	16.50	Tennessee	15.00
Turnovers Forced Per Game (353 ranked)	5	2	27.00	Col. of Charleston	31.00	Tennessee	30.40
Turnovers Per Game (353 ranked)	50	5	14.1	Minnesota	9.3	South Carolina	11.6
Winning Percentage (341 ranked)	1	1	100.0	23 teams tied	100.0	6 teams tied	100.0



TROPHY CASE

- 2023 Big 12 Coach of the Year
- 2022 Texas Association of Basketball Coaches Division I Coach of the Year
- 2019 espnW National Coach of the Year
- 2019 SEC Coach of the Year [Associated Press & SEC Coaches]
- 2018 Naismith National Coach of the Year
- 2018 WBCA National Coach of the Year
- 2018 USBWA National Coach of the Year
- 2018 College Sports Madness National Coach of the Year
- 2018 SEC Coach of the Year [Associated Press & SEC Coaches]
- 2017 WBCA Region Coach of the Year
- 2017 Naismith National Coach of the Year Finalist
- 2017 ESPY [Best Upset]
- 2015 Associated Press SEC Coach of the Year & SEC Coaches' Co-Coach of the Year
- 2015 Naismith National Coach of the Year Semifinalist
- 2009 BasketballScoop.com Assistant Coach of the Year
- 1996 Southland Conference Coach of the Year

VIC SCHAEFER

Two-Time National Coach of the Year Vic Schaefer is 116-32 in four seasons as the head coach of the Texas Longhorns. The 2024-25 season will mark his 20th season as a head coach and 40th season in coaching.

Schaefer, a Texas native who has spent 25 of his 39 years in coaching within the state of Texas and 29 years in the Southwest, is the fifth head coach in program history.

In 19 seasons as a collegiate head coach, which also includes eights seasons at Mississippi State and seven seasons at Sam Houston State, Schaefer now owns a career record of 417-204.

In the 2023-24 season Texas won 33 games, their most in a season since the 1985-86 season. The Longhorns won the Big 12 Tournament Championship, marking their third straight conference championship. Texas advanced to the Elite Eight for the third time in the last four seasons. Madison Booker earned WBCA All-America honors and was named the Cheryl Miller Small Forward of the Year. Booker was also selected Big 12 Player of the Year and Big 12 Freshman of the Year.

In the 2022-23 season the Longhorns went 26-10 and captured the Big 12 regular season title, their first regular season crown since the 2003-04 season. Schaefer earned Big 12 Coach of the Year honors. Rori Harmon earned All-America honorable mentions honors and was selected the Big 12 Defensive Player of the Year and an All-Big 12 First Team honoree. Joining Harmon the All-Big 12 First Team was DeYona Gastona. Shaylee Gonzales earned Big 12 Newcomer of the Year and a spot on the All-Big 12 Second Team. Amina Muhammad earned selection to the Big 12 All Freshman Team.

The Longhorns put together a historic 2021-22 campaign during Schaefer's second year on the Forty Acres, culminating in the program claiming its first Big 12 Championship Title since 2003 and making a second-consecutive run to the Elite Eight round of the NCAA Tournament.

UT finished the season 29-7 overall, which marked its highest win total since the 2015-16 season, and finished as the No. 6-ranked team in the county in the final Associated Press Top-25 poll, its highest finish since the 2003-04 season.

Entering the Phillips 66 Big 12 Championship in Kansas City as the No. 3 seed, the Longhorns earned victories over Kansas State, No. 2-seeded lowa State and top-seeded Baylor to capture the crown. The Longhorns' victory over the Lady Bears snapped a 13-game losing streak dating back to Feb. 20, 2017.

With its automatic bid, Texas earned a No. 2 seed in the NCAA Tournament and the right to host the regional rounds. The Longhorns took down No. 15 seed Fairfield in the opening round before defeating No. 7 seed Utah in the Round of 32, in what was the final game played inside the historic Frank Erwin Center.

Securing a trip the Sweet Sixteen in Spokane, Wash., the Longhorns earned a wire-to-wire victory over No. 5 seed Ohio State to punch a ticket to their second-straight Elite Eight, where they fell just short of the Final Four with a narrow 59-50 loss to No. 1 seed Stanford. UT's back-to-back appearances in the regional final was their first repeat appearance since the Longhorns made five-straight Elite 8 appearances from 1986-90.

As a head or assistant coach, Schaefer has now been a part of one NCAA Championship, three NCAA Championship Games, four Final Fours, Eight Elite Eights and 11 Sweet 16s. Schaefer has led his teams to an astounding five-straight Elite Eight appearances and has made the Sweet Sixteen in six-straight years dating back to the 2015-16 season.

Four Longhorns received All-Big 12 recognition in 2021-22 under Schaefer's watch, highlighted my freshman phenom point guard Rori Harmon, who was tabbed the Big 12 Freshman of the Year and named to the All-Big 12 Second Team, All-Defensive Team and All-Freshman Team. Senior guard Joanne Allen-Taylor earned a spot on the All-Big 12 Second Team while senior center Lauren Ebo and junior guard Aliyah Matharu received All-Big 12 Honorable Mention.

Harmon also garnered plenty of national attention as she put together one of the best seasons by a freshman in school history. The Houston native received All-America Honorable Mention honors from the Associated Press and the Women's Basketball Coaches Association, becoming the first freshman in school history to earn All-American status from either organization.

Harmon finished the 2021-22 season with 180 total assists which ranked No. 17 in the NCAA and broke the school record for single-season assists by a freshman. She also led the Big 12, ranked No.17 nationally with 86 steals on the year which placed her at the No. 2 spot in program history for single-season steals by a freshman.

Schaefer made quite an impression during his initial campaign on the Forty Acres by leading the Longhorns to

TEXAS BASKETBALL GAME NOTES | VIC SCHAEFER FILE

21 wins in 2020-21 as well as to the program's 10th all-time NCAA Elite Eight (first since 2016). With a magical run through the NCAA Tournament, that included victories over No. 2-seed Maryland, No. 3-seed UCLA and No. 11-seed Bradley, Schaefer became just the ninth coach in Division I history to lead two different programs to the Elite Eight.

During the 2020-21 season, Schaefer helped mentor No. 1 WNBA Draft pick (Dallas Wings – first Texas player to be the top selection) and 2021 USBWA and WBCA (honorable mention) All-America center Charli Collier. The Mont Belvieu, Texas, native averaged 19.0 points and 11.3 rebounds per game, making her just the second Longhorn to average a double-double in multiple years (Retha Swindell; 1976-77 & 1977-78). She recorded 19 double-doubles, the second-most of any Division I player, and ranked in the top-15 nationally in field goals made (211), final points (590), free throws made (153), minutes played (1010:31), offensive rebounds per game (4.4) and rebounds (35). Collier also scored at least 20 points on 17 occasions, the second-most of any Big 12 player.

Schaefer also boasted four All-Big 12 Conference selections as Collier received unanimous first-team recognition, while guards Joanne Allen-Taylor, Celeste Taylor and Kyra Lambert all reaped honorable mention All-Big 12 accolades.

Before coming to Texas, Schaefer spent eight seasons as the head coach at Mississippi State (2011-20), where he led the Bulldogs to a 221-62 [.781] record and five NCAA Tournament berths, including two NCAA Championship Game appearances. Under his direction, Mississippi State won the program's first SEC regular-season championship and SEC Tournament championship and made five consecutive appearances in the SEC Tournament Championship Game, tying the University of Tennessee's record for consecutive tournament final appearances.

As a head or assistant coach, Schaefer has now been a part of one NCAA Championship, three NCAA Championship Games, four Final Fours, seven Elite Eights and 10 Sweet 16s.

Schaefer's last seven teams at Mississippi State won 20 or more games, including 30-win campaigns in three of the last four years. Under his leadership, the Bulldogs posted a school record for victories each season from 2014-18, capped by a nation-best 37-2 mark during the 2017-18 run to the NCAA Championship Game.

In 2019, Schaefer was the SEC Coach of the Year and the espnW National Coach of the Year. In 2018, he was named the Naismith National Coach of the Year and earned the same accolade from the USBWA, WBCA and College Sports Madness, in addition to being selected as the SEC Coach of the Year.

During his time in Starkville, Schaefer mentored a pair of All-Americans in Teaira McCowan and Victoria Vivians, who finished their careers as two of the most decorated players in program history. McCowan was the 2019 SEC Player of the Year and a two-time WBCA All-American. Vivians was a 2018 Associated Press All-American and won the Ann Meyers Drysdale Award as the nation's top shooting guard that same year.

Schaefer's success quickly translated to the stands, as Mississippi State was one of the national leaders in attendance in each of his final seven seasons. The top-20 largest crowds in school history occurred during his time at the helm. In 2018-19, Mississippi State set program records for total attendance [143,578] and average attendance [8,446], which ranked fourth and fifth in the country, respectively. The Bulldogs were 118-17 [.874] inside Humphrey Coliseum during his tenure.

During the summer of 2019, he was tabbed an assistant coach for the USA Basketball women's team at the Pan American Games in Lima, Peru, helping the team win the silver medal. That same summer, his Mississippi State squad represented Team USA at the World University Games in Naples, Italy, earning a silver medal at that event, as well. In 2007, he became the first associate head coach to be named head coach of the United States William Jones Cup Team, guiding the team to a bronze medal in Taipei, Taiwan.

Schaefer spent nine years as associate head coach to Gary Blair at Texas A&M. Nicknamed the "Secretary of Defense," Schaefer's teams consistently placed atop the Big 12 rankings in turnovers forced, steals and turnover margin. In 2011, the Aggies won the National Championship in the program's first trip to the Final Four.

Schaefer was also part of Texas A&M squads that won two Big 12 Tournament titles [2010 & 2008] and the conference regular-season title in 2007.

Schaefer accompanied Blair to Texas A&M following a six-year stint as associate head coach at Arkansas from 1997-2003. During that run, he helped the Razorbacks to four NCAA Tournament appearances, including a Final Four berth in his inaugural season.

Schaefer went to Arkansas after serving as head women's coach at Sam Houston State from 1990-97. In 1996, he was tabbed the Southland Conference Coach of the Year after leading the Bearkats to their most wins in a decade [18]. During his first year with the program, he coached Sierena Autman to Southland Conference Player of the Year accolades.

A native of Austin, Texas, Schaefer served as a men's assistant coach at Sam Houston State [1987-89] between stints as the assistant boys' basketball coach and head tennis coach at Houston's Milby High School. As a player, Schaefer was an all-state performer in basketball, football and baseball at Houston Lutheran High School before going on to play two seasons of collegiate basketball at Alvin Community College. He graduated from Texas A&M in 1984.

Schaefer and his wife, Holly, who played basketball at Arkansas State and later served as an assistant coach at UT Arlington, have twin children, Blair and Logan, both of whom graduated from Mississippi State during the 2017-18 year. Blair Schaefer currently serves as Texas' Assistant Coach.

Coaching history for Vic Schaefer

2020-present	Texas	Head Coach
2011-20	Mississippi State	Head Coach
2003-11	Texas A&M	Associate Head Coach
1997-03	Arkansas	Associate Head Coach
1990-97	Sam Houston State	Head Coach
1989-90	Milby HS (Houston)	Assistant Boys Coach
1987-89	Sam Houston State	Assistant Men's Coach
1985-87	Milby HS (Houston)	Assistant Boys Coach



#00 · KYLA OLDACRE

Jr. • F • 6-6
Mason, Ohio • William Mason
Major: Human Dimensions of Organizations

NOTES ON OLDACRE

- Played her freshman season at Miami
- Season high six blocked shots vs. Wake Forest
- Scored 11 points and grabbed 6 rebounds against Baylor
- 2022 McDonald's All-American

#00 OLDACRE Kyla

• Scored 21 points and grabbed 14 rebounds in her first game for Texas.

GAME AND CAREER HIGHS

2024-25 GAME-BY-GAME

2024-25 Game Highs	
Points21 (SEMO, 11/10/24	4)
Rebounds14 (SEMO, 11/10/2	24)
Assists1 (DePaul, 11/17/2	24)
Steals1 (SEMO, 11/10/24)	
Blocks1 (SEMO, 11/10/24))
Field Goals8 (SEMO, 11/10/24	4)
3-Point FG	
Free Throws7 (WVU, 12/1/24)

	oo oldaca, kylu																			
				Total		3-Point	ers	Free ti	nrows		Rebo	und	s							
Opponent	Date	GS	MIN	FG-FGA	PCT	3FG-3FGA	PCT	FT-FTA	PCT	OFF	DEF	тот	AVG	PF	Α	то	BLK	STL	PTS	AVG
Southeast Mo. St.	11/10/2024		16:48	8-12	.667	0-0	.000	5-6	.833	6	8	14	14.0	2	0	2	1	1	21	21.0
Lamar University	11/13/2024		22:01	2-4	.500	0-0	.000	3-3	1.000	2	5	7	10.5	1	0	0	0	1	7	14.0
at DePaul	11/17/2024		17:20	3-4	.750	0-0	.000	3-6	.500	4	3	7	9.3	5	1	2	1	1	9	12.3
Tarleton St.	11/20/2024		21:26	3-3	1.000	0-0	.000	3-4	.750	3	7	10	9.5	1	1	2	1	0	9	11.5
vs New Mexico St.	11/29/2024		12:16	2-2	1.000	0-0	.000	2-3	.667	1	1	2	8.0	5	0	2	1	1	6	10.4
vs Butler	11/30/2024		14:29	3-7	.429	0-0	.000	4-4	1.000	3	0	3	7.2	4	0	1	0	0	10	10.3
vs West Virginia	12/01/2024		30:23	3-7	.429	0-0	.000	7-10	.700	6	1	7	7.1	3	0	1	1	0	13	10.7
Totals		0	134:44	24-39	.615	0-0	.000	27-36	.750	25	25	50	7.1	21	2	10	5	4	75	10.7

Career Highs
Points21 (SEMO, 11/10/24)
Rebounds14 (SEMO 11/10/24)
Assists2 (Jacksonville 11/9/23)
Steals3 (North Carolina
1/5/23)
Blocks6 (Wake Forest 1/7/24)
Field Goals9 (Virginia 2/6/23)
Free Throws7 (WVU 12/1/24)

CAREER STATISTICS

OLDACRE, Kyla

		<u>-</u>		Field G	nals	3-Poi	nt	F-Thre	ows		Rebo	unds							Sco	rina
SEASON	TEAM	GP-GS	MIN/AVG			3FG-3FGA								PF-FO	Α	то	BLK	STL		
2022-23	UM	23-0	263/11.5	36-79	.456	0-0	.000	19-27	.704	26	45	71	3.1	35-0	4	23	9	13	91	4.0
2023-24	UM	31-21	501/16.2	65-114	.570	0-0	.000	26-45	.578	60	77	137	4.4	56-1	15	34	27	15	156	5.0
2024-25	TX	7-0	135/19.2	24-39	.615	0-0	.000	27-36	.750	25	25	50	7.1	21-2	2	10	5	4	75	10.7
TOTAL F	OR TX	7-0	135/19.2	24-39	.615	0-0	.000	27-36	.750	25	25	50	7.1	21-2	2	10	5	4	75	10.7
тот	AL	61-21	899/14.7	125-232	.539	0-0	.000	72-108	.667	111	147	258	4.2	112-3	21	67	41	32	322	5.3



#1 · BRYANNA PRESTON

Fr. • G • 5-9
Jonesboro, Ga. • Wesleyan
Major: Kinesiology

NOTES ON PRESTON

- No. 38 ranked player in 2024 class by ESPN
- Helped high school team to 2021-22 state championship
- Earned Class 6A First Team All-State and 6A Best Passer Award

2024-25 GAME-BY-GAME

2024-25 Game Highs

Points	11 (SEMO, 11/10/24)
Rebounds	3 (SEMO, 11/10/24)
Assists	4 (Lamar, 11/13/24)
Steals	2 (Lamar, 11/13/24)
Blocks	•••••
Field Goals.	5 (SEMO, 11/10/24)
3-Point Fiel	d Goals

Free Throws......3 (Lamar, 11/13/24)

Career Highs

Points11 (SEMO, 11/10/24)
Rebounds3 (SEMO, 11/10/24)
Assists4 (Lamar, 11/13/24)
Steals2 (Lamar, 11/13/24)
Blocks
Field Goals5 (SEMO, 11/10/24)
3-Point Field Goals
Free Throws3 (Lamar, 11/13/24)

#1 PRESTON, Bryanna

				Tota	al	3-Point	ers	Free ti	nrows	ı	Rebo	unds	5							
Opponent	Date	GS	MIN	FG-FGA	PCT	3FG-3FGA	PCT	FT-FTA	PCT	OFF	DEF	тот	AVG	PF	Α	тοі	BLK	STL I	PTS	AVG
Southeast Mo. St.	11/10/2024		19:18	5-10	.500	0-0	.000	1-2	.500	1	2	3	3.0	1	3	2	0	1	11	11.0
Lamar University	11/13/2024		21:50	3-6	.500	0-0	.000	3-4	.750	1	0	1	2.0	1	4	0	0	2	9	10.0
at DePaul	11/17/2024		11:07	2-3	.667	0-0	.000	1-1	1.000	0	0	0	1.3	2	1	2	0	0	5	8.3
Tarleton St.	11/20/2024		20:27	3-5	.600	0-0	.000	1-2	.500	1	1	2	1.5	1	0	1	1	3	7	8.0
vs New Mexico St.	11/29/2024		14:56	2-7	.286	0-3	.000	4-7	.571	2	1	3	1.8	4	1	0	0	1	8	8.0
vs Butler	11/30/2024		15:35	3-5	.600	1-1	1.000	3-4	.750	0	2	2	1.8	0	4	1	0	3	10	8.3
vs West Virginia	12/01/2024		06:01	0-1	.000	0-0	.000	0-0	.000	0	0	0	1.6	2	0	1	0	1	0	7.1
Totals		0	109:13	18-37	.486	1-4	.250	13-20	.650	5	6	11	1.6	11	13	7	1	11	50	7.1

CAREER STATISTICS

PRESTON, Bryanna

	EASON TEAM GP-GS MIN/A			ioals	3-Poii	nt	F-Thr	ows	R	ebound	S					Sco	ring
SEASON TEAM	GP-GS	MIN/AVG	FG-FGA	FG%	3FG-3FGA	3FG%	FT-FTA	FT%	OFF [DEF TOT	AVG	PF-FO	Α	то в	LK STL	PTS	AVG
2024-25 TX	7-0	109/15.6	18-37	.486	1-4	.250	13-20	.650	5	6 11	1.6	11-0	13	7	1 11	50	7.1
TOTAL	7-0	109/15.6	18-37	.486	1-4	.250	13-20	.650	5	6 11	1.6	11-0	13	7	1 11	50	7.1



2024-25 Game Highs

Points	13 (Butler 11/30/24)
Rebounds	6 (Butler 11/30/24)
Assists	9 (DePaul 11/17/24)
Steals	.5 (Lamar 11/13/24)
Blocks	1 (SEMO 11/10/24)
Field Goals	6 (Butler 11/30/24)
3-Point Field	Goals1 (Butler 11/30/24)
Free Throws.	3 (WVU 12/1/24)

Career Highs

Points......30 (Iowa St. 3/12/22)

Rebounds	11 (Oklahoma (1/29/22)
Assists13 (2	X last ORU, 11/29/23)
Steals	6 (3X last Long Beach St.
12/6/23)	
Blocks	1 (West Virginia 2/20/22)
Field Goals	9 (Iowa St. 2/16/22)
3FG	5 (Iowa St. 3/12/22)
Free Throws	10 (WVII 2/19/23)

#3 · RORI HARMON

Sr. • G • 5-6

Houston, Texas • Cypress Creek

Major: Eanred undergrad degree in Applied Movement Science in 3 years and working toward master's in sport management

NOTES ON HARMON

- 2023-24 Preseason AP Honorable Mention All-America
- 2023 Big 12 Defensive Player of the Year
- At time of ACL injury through 12 games of 23-24 season led the country in assist to turnover ratio with 93 assists and 14 turnovers (6.64 a/t)
- 2X All-American honorable mention
- Became fastest player in school history to reach 500 assists in 79 games.

2024-25 GAME-BY-GAME

#3 HARMON, Rori

				Tota	ıl	3-Pointe	ers	Free ti	irows	1	Rebo	unds	6							
Opponent	Date	GS	MIN	FG-FGA	PCT	3FG-3FGA	PCT	FT-FTA	PCT	OFF	DEF	тот	AVG	PF	Α	то	BLK	STL	PTS	AVG
Southeast Mo. St.	11/10/2024	*	20:42	5-10	.500	0-1	.000	0-2	.000	2	2	4	4.0	0	7	3	0	2	10	10.0
Lamar University	11/13/2024	*	18:10	3-6	.500	0-0	.000	2-2	1.000	0	2	2	3.0	1	8	3	0	5	8	9.0
at DePaul	11/17/2024	*	24:04	3-8	.375	0-1	.000	1-1	1.000	1	1	2	2.7	0	9	1	0	2	7	8.3
Tarleton St.	11/20/2024	*	20:32	4-10	.400	1-3	.333	2-2	1.000	1	3	4	3.0	0	2	3	1	4	11	9.0
vs New Mexico St.	11/29/2024	*	24:41	2-5	.400	0-2	.000	4-4	1.000	1	2	3	3.0	1	5	1	0	1	8	8.8
vs Butler	11/30/2024	*	24:25	6-13	.462	1-3	.333	0-0	.000	1	5	6	3.5	1	9	3	0	4	13	9.5
vs West Virginia	12/01/2024	*	34:16	3-10	.300	0-1	.000	3-4	.750	0	3	3	3.4	2	6	1	0	1	9	9.4
Totals		7	166:51	26-62	.419	2-11	.182	12-15	.800	6	18	24	3.4	5	46	15	1	19	66	9.4

CAREER STATISTICS

HARMON, Rori

				Field G	oals	3-Poi	nt	F-Thro	ws		Rebo	unds							Sco	ring
SEASON	TEAM	GP-GS	MIN/AVG	FG-FGA	FG%	3FG-3FGA	3FG%	FT-FTA	FT%	OFF	DEF	TOT	AVG	PF-FO	Α	то	BLK	STL	PTS	AVG
2021-22	TX	36-34	1081/30.0	144-363	.397	22-69	.319	99-135	.733	26	134	160	4.4	92-2	180	80	1	86	409	11.4
2022-23	TX	31-31	1117/36.0	140-380	.368	8-51	.157	59-105	.562	34	129	163	5.3	55-2	228	99	8	72	347	11.2
2023-24	TX	12-12	332/27.7	69-132	.523	7-22	.318	24-36	.667	16	51	67	5.6	12-0	93	14	2	37	169	14.1
2024-25	TX	7-7	167/23.8	26-62	.419	2-11	.182	12-15	.800	6	18	24	3.4	5-0	46	15	1	19	66	9.4
тот	AL	86-84	2697/31.4	379-937	.404	39-153	.255	194-291	.667	82	332	414	4.8	164-4	547	208	12	214	991	11.5



2024-25 Game Highs

Free Throws......3 (NMSU, 11/29/24)

Career Highs

Points30 (Indiana, 3/8/24)
Rebounds11 (UNLV, 3/17/23)
Assists7 (Northwestern, 2/24/24)
Steals4 (Toledo 12/8/22)
Blocks3 (Delaware St. 11/9/22)
Field Goals12 (Indiana, 3/8/24)
3-Point Field Goals4 (Delaware St. 11/9/22)
Free Throws11 (Ole Miss 11/20/23)

#5 · LAILA PHELIA

Sr. • G • 6-0
Cincinnati, Ohio • Mount Notre Dame
Major: Communications & Leadership
NOTES ON PHELIA

- Came to Texas after 3 seasons at Michigan
- 2023-24 All-Big Ten First Team selection
- WBCA All-Region
- Named to the 2024 Big Ten All-Tournament Team
- Became the 31st Michigan player to score 1,000 points with 1,243

2024-25 GAME-BY-GAME

#5 PHELIA, Laila

				Tota	al	3-Pointe	ers	Free t	hrows		Rebo	und	5							
Opponent	Date	GS	MIN	FG-FGA	PCT	3FG-3FGA	PCT	FT-FTA	PCT	OFF	DEF	TOT	AVG	PF	Α	то	BLK	STL	PTS	AVG
Lamar University	11/13/2024		21:15	3-6	.500	0-2	.000	2-2	1.000	0	0	0	0.0	2	0	1	0	1	8	8.0
at DePaul	11/17/2024		22:22	5-9	.556	0-1	.000	0-0	.000	2	2	4	2.0	3	3	1	0	1	10	9.0
vs New Mexico St.	11/29/2024		21:33	2-3	.667	0-1	.000	3-3	1.000	0	2	2	2.0	4	2	3	0	2	7	8.3
vs Butler	11/30/2024		20:14	2-5	.400	1-3	.333	4-4	1.000	2	1	3	2.3	0	1	1	0	2	9	8.5
vs West Virginia	12/01/2024		23:02	0-1	.000	0-1	.000	2-2	1.000	2	1	3	2.4	2	0	3	0	1	2	7.2
Totals		0	108:26	12-24	.500	1-8	.125	11-11	1.000	6	6	12	2.4	11	6	9	0	7	36	7.2

CAREER STATISTICS

PHELIA, Laila

, -																			
			Field Go	als	3-Poi	nt	F-Thre	ows		Rebo	unds							Sco	ring
TEAM	GP-GS	MIN/AVG	FG-FGA	FG%	3FG-3FGA	3FG%	FT-FTA	FT%	OFF	DEF	TOT	AVG	PF-FO	Α	то	BLK	STL	PTS	AVG
Mich	29-14	664/22.9	90-240	.375	15-54	.278	60-76	.789	27	53	80	2.8	43-0	24	46	3	23	255	8.8
Mich	26-24	861/33.1	153-350	.437	35-84	.417	92-111	.829	43	65	108	4.2	49-1	37	59	14	37	433	16.7
Mich	33-33	1157/35.0	195-461	.423	36-112	.321	129-161	.801	39	80	119	3.6	53-0	66	69	9	41	555	16.8
TX	5-0	108/21.7	12-24	.500	1-8	.125	11-11	1.000	6	6	12	2.4	11-0	6	9	0	7	36	7.2
OR TX	5-0	108/21.7	12-24	.500	1-8	.125	11-11	1.000	6	6	12	2.4	11-0	6	9	0	7	36	7.2
ΔL	93-71	2790/30.0	450-1075	.419	87-258	.337	292-359	.813	115	204	319	3.4	156-1	133	183	26	108	1279	13.8
-	Mich Mich Mich TX	Mich 29-14 Mich 26-24 Mich 33-33 TX 5-0 OR TX 5-0	Mich 29-14 664/22.9 Mich 26-24 861/33.1 Mich 33-33 1157/35.0 TX 5-0 108/21.7 OR TX 5-0 108/21.7	TEAM GP-GS MIN/AVG FG-FGA Mich 29-14 664/22.9 90-240 Mich 26-24 861/33.1 153-350 Mich 33-33 1157/35.0 195-461 TX 5-0 108/21.7 12-24 OR TX 5-0 108/21.7 12-24	Mich 29-14 664/22.9 90-240 .375 Mich 26-24 861/33.1 153-350 .437 Mich 33-33 1157/35.0 195-461 .423 TX 5-0 108/21.7 12-24 .500 OR TX 5-0 108/21.7 12-24 .500	TEAM GP-GS MIN/AVG FG-FGA FG% 3FG-3FGA Mich 29-14 664/22.9 90-240 .375 15-54 Mich 26-24 861/33.1 153-350 .437 35-84 Mich 33-33 1157/35.0 195-461 .423 36-112 TX 5-0 108/21.7 12-24 .500 1-8 OR TX 5-0 108/21.7 12-24 .500 1-8	TEAM GP-GS MIN/AVG FG-FGA FG% 3FG-3FGA 3FG% Mich 29-14 664/22.9 90-240 .375 15-54 .278 Mich 26-24 861/33.1 153-350 .437 35-84 .417 Mich 33-33 1157/35.0 195-461 .423 36-112 .321 TX 5-0 108/21.7 12-24 .500 1-8 .125 OR TX 5-0 108/21.7 12-24 .500 1-8 .125	TEAM GP-GS MIN/AVG FG-FGA FG% 3FG-3FGA 3FG% FT-FTA Mich 29-14 664/22.9 90-240 .375 15-54 .278 60-76 Mich 26-24 861/33.1 153-350 .437 35-84 .417 92-111 Mich 33-33 1157/35.0 195-461 .423 36-112 .321 129-161 TX 5-0 108/21.7 12-24 .500 1-8 .125 11-11 OR TX 5-0 108/21.7 12-24 .500 1-8 .125 11-11	TEAM GP-GS MIN/AVG FG-FGA FG% 3FG-3FGA 3FG% FT-FTA FT% Mich 29-14 664/22.9 90-240 .375 15-54 .278 60-76 .789 Mich 26-24 861/33.1 153-350 .437 35-84 .417 92-111 .829 Mich 33-33 1157/35.0 195-461 .423 36-112 .321 129-161 .801 TX 5-0 108/21.7 12-24 .500 1-8 .125 11-11 1.000 OR TX 5-0 108/21.7 12-24 .500 1-8 .125 11-11 1.000	TEAM GP-GS MIN/AVG FG-FGA FG% 3FG-3FGA 3FG% FT-FTA FT% OFF Mich 29-14 664/22.9 90-240 .375 15-54 .278 60-76 .789 27 Mich 26-24 861/33.1 153-350 .437 35-84 .417 92-111 .829 43 Mich 33-33 1157/35.0 195-461 .423 36-112 .321 129-161 .801 39 TX 5-0 108/21.7 12-24 .500 1-8 .125 11-11 1.000 6 OR TX 5-0 108/21.7 12-24 .500 1-8 .125 11-11 1.000 6	TEAM GP-GS MIN/AVG FG-FGA FG% 3FG-3FGA 3FG% FT-FTA FT% OFF DEF Mich 29-14 664/22.9 90-240 .375 15-54 .278 60-76 .789 27 53 Mich 26-24 861/33.1 153-350 .437 35-84 .417 92-111 .829 43 65 Mich 33-33 1157/35.0 195-461 .423 36-112 .321 129-161 .801 39 80 TX 5-0 108/21.7 12-24 .500 1-8 .125 11-11 1.000 6 6 OR TX 5-0 108/21.7 12-24 .500 1-8 .125 11-11 1.000 6 6	TEAM GP-GS MIN/AVG FG-FGA FG% 3FG-3FGA 3FG FT-FTA FT% OFF DEF TOT Mich 29-14 664/22.9 90-240 .375 15-54 .278 60-76 .789 27 53 80 Mich 26-24 861/33.1 153-350 .437 35-84 .417 92-111 .829 43 65 108 Mich 33-33 1157/35.0 195-461 .423 36-112 .321 129-161 .801 39 80 119 TX 5-0 108/21.7 12-24 .500 1-8 .125 11-11 1.000 6 6 12 OR TX 5-0 108/21.7 12-24 .500 1-8 .125 11-11 1.000 6 6 12	TEAM GP-GS MIN/AVG FG-FGA FG% 3FG-3FGA 3FG% FT-FTA FT% OFF DEF TOT AVG Mich 29-14 664/22.9 90-240 .375 15-54 .278 60-76 .789 27 53 80 2.8 Mich 26-24 861/33.1 153-350 .437 35-84 .417 92-111 .829 43 65 108 4.2 Mich 33-33 1157/35.0 195-461 .423 36-112 .321 129-161 .801 39 80 119 3.6 TX 5-0 108/21.7 12-24 .500 1-8 .125 11-11 1.000 6 6 12 2.4 OR TX 5-0 108/21.7 12-24 .500 1-8 .125 11-11 1.000 6 6 12 2.4	TEAM GP-GS MIN/AVG FG-FGA FG% 3FG-3FGA 3FG% FT-FTA FT% OFF DEF TOT AVG PF-FO Mich 29-14 664/22.9 90-240 .375 15-54 .278 60-76 .789 27 53 80 2.8 43-0 Mich 26-24 861/33.1 153-350 .437 35-84 .417 92-111 .829 43 65 108 4.2 49-1 Mich 33-33 1157/35.0 195-461 .423 36-112 .321 129-161 .801 39 80 119 3.6 53-0 TX 5-0 108/21.7 12-24 .500 1-8 .125 11-11 1.000 6 6 12 2.4 11-0 OR TX 5-0 108/21.7 12-24 .500 1-8 .125 11-11 1.000 6 6 12 2.4 11-0	TEAM GP-GS MIN/AVG FG-FGA FG% 3FG-3FGA 3FG% FT-FTA FT% OFF DEF TOT AVG PF-FO A Mich 29-14 664/22.9 90-240 .375 15-54 .278 60-76 .789 27 53 80 2.8 43-0 24 Mich 26-24 861/33.1 153-350 .437 35-84 .417 92-111 .829 43 65 108 4.2 49-1 37 Mich 33-33 1157/35.0 195-461 .423 36-112 .321 129-161 .801 39 80 119 3.6 53-0 66 TX 5-0 108/21.7 12-24 .500 1-8 .125 11-11 1.000 6 6 12 2.4 11-0 6 OR TX 5-0 108/21.7 12-24 .500 1-8 .125 11-11 1.000 6 6 12 2.4	TEAM GP-GS MIN/AVG FG-FGA FG% 3FG-3FGA 3FG% FT-FTA FT% OFF DEF TOT AVG PF-FO A TO Mich 29-14 664/22.9 90-240 .375 15-54 .278 60-76 .789 27 53 80 2.8 43-0 24 46 Mich 26-24 861/33.1 153-350 .437 35-84 .417 92-111 .829 43 65 108 4.2 49-1 37 59 Mich 33-33 1157/35.0 195-461 .423 36-112 .321 129-161 .801 39 80 119 3.6 53-0 66 69 TX 5-0 108/21.7 12-24 .500 1-8 .125 11-11 1.000 6 6 12 2.4 11-0 6 9 OR TX 5-0 108/21.7 12-24 .500 1-8 .125 11-11	TEAM GP-GS MIN/AVG FG-FGA FG% 3FG-3FGA 3FG% FT-FTA FT% OFF DEF TOT AVG PF-FO A TO BLK Mich 29-14 664/22.9 90-240 .375 15-54 .278 60-76 .789 27 53 80 2.8 43-0 24 46 3 Mich 26-24 861/33.1 153-350 .437 35-84 .417 92-111 .829 43 65 108 4.2 49-1 37 59 14 Mich 33-33 1157/35.0 195-461 .423 36-112 .321 129-161 .801 39 80 119 3.6 53-0 66 69 9 TX 5-0 108/21.7 12-24 .500 1-8 .125 11-11 1.000 6 6 12 2.4 11-0 6 9 0 OR TX 5-0 108/21.7 12-24 </td <td>TEAM GP-GS MIN/AVG FG-FGA FG% 3FG-3FGA 3FG FT-FTA FT% OFF DEF TOT AVG PF-FO A TO BLK STL Mich 29-14 664/22.9 90-240 .375 15-54 .278 60-76 .789 27 53 80 2.8 43-0 24 46 3 23 Mich 26-24 861/33.1 153-350 .437 35-84 .417 92-111 .829 43 65 108 4.2 49-1 37 59 14 37 Mich 33-33 1157/35.0 195-461 .423 36-112 .321 129-161 .801 39 80 119 3.6 53-0 66 69 9 41 TX 5-0 108/21.7 12-24 .500 1-8 .125 11-11 1.000 6 6 12 2.4 11-0 6 9 0 7</td> <td>TEAM GP-GS MIN/AVG FG-FGA FG% 3FG-3FGA 3FG% FT-FTA FT% OFF DEF TOT AVG PF-FO A TO BLK STL PTS Mich 29-14 664/22.9 90-240 .375 15-54 .278 60-76 .789 27 53 80 2.8 43-0 24 46 3 23 255 Mich 26-24 861/33.1 153-350 .437 35-84 .417 92-111 .829 43 65 108 4.2 49-1 37 59 14 37 433 Mich 33-33 1157/35.0 195-461 .423 36-112 .321 129-161 .801 39 80 119 3.6 53-0 66 69 9 41 555 TX 5-0 108/21.7 12-24 .500 1-8 .125 11-11 1.000 6 6 12 2.4 11-0</td>	TEAM GP-GS MIN/AVG FG-FGA FG% 3FG-3FGA 3FG FT-FTA FT% OFF DEF TOT AVG PF-FO A TO BLK STL Mich 29-14 664/22.9 90-240 .375 15-54 .278 60-76 .789 27 53 80 2.8 43-0 24 46 3 23 Mich 26-24 861/33.1 153-350 .437 35-84 .417 92-111 .829 43 65 108 4.2 49-1 37 59 14 37 Mich 33-33 1157/35.0 195-461 .423 36-112 .321 129-161 .801 39 80 119 3.6 53-0 66 69 9 41 TX 5-0 108/21.7 12-24 .500 1-8 .125 11-11 1.000 6 6 12 2.4 11-0 6 9 0 7	TEAM GP-GS MIN/AVG FG-FGA FG% 3FG-3FGA 3FG% FT-FTA FT% OFF DEF TOT AVG PF-FO A TO BLK STL PTS Mich 29-14 664/22.9 90-240 .375 15-54 .278 60-76 .789 27 53 80 2.8 43-0 24 46 3 23 255 Mich 26-24 861/33.1 153-350 .437 35-84 .417 92-111 .829 43 65 108 4.2 49-1 37 59 14 37 433 Mich 33-33 1157/35.0 195-461 .423 36-112 .321 129-161 .801 39 80 119 3.6 53-0 66 69 9 41 555 TX 5-0 108/21.7 12-24 .500 1-8 .125 11-11 1.000 6 6 12 2.4 11-0



#7 • JORDAN LEE

Fr. • G • 6-0

Stockton, Calif. • Saint Mary's Major: Sport Management/Human Biology

NOTES ON LEE

- Won gold medal with USA Basketball U18 team this summer at AmeriCup in Colombia
- 2024 McDonald's All-American
- No. 9 ranked player in the 2024 class by ESPN
- 1600-meter and 800-meter state champion in track & field

GAME AND CAREER HIGHS

2024-25 GAME-BY-GAME

2024-25 Game Highs

Career Highs

#7 LEE, Jordan

				Tota	al	3-Point	ers	Free th	irows	1	Rebo	unds	5							
Opponent	Date	GS	MIN	FG-FGA	PCT	3FG-3FGA	PCT	FT-FTA	PCT	OFF	DEF	тот	AVG	PF	Α	то	BLK S	STL	PTS	AVG
Southeast Mo. St.	11/10/2024		14:18	2-7	.286	0-2	.000	2-2	1.000	1	1	2	2.0	2	2	0	0	0	6	6.0
Lamar University	11/13/2024	*	20:18	4-7	.571	2-4	.500	2-2	1.000	0	0	0	1.0	1	3	1	0	1	12	9.0
at DePaul	11/17/2024		18:52	2-4	.500	0-0	.000	2-2	1.000	0	0	0	0.7	1	0	1	0	2	6	8.0
Tarleton St.	11/20/2024		14:33	0-4	.000	0-3	.000	0-0	.000	0	0	0	0.5	1	2	1	0	0	0	6.0
vs New Mexico St.	11/29/2024		13:12	2-6	.333	0-2	.000	0-0	.000	2	1	3	1.0	2	0	0	0	0	4	5.6
vs Butler	11/30/2024		17:01	0-3	.000	0-1	.000	0-2	.000	1	2	3	1.3	1	0	2	0	0	0	4.7
vs West Virginia	12/01/2024		05:46	0-1	.000	0-1	.000	0-0	.000	0	2	2	1.4	0	0	0	0	0	0	4.0
Totals		1	103:60	10-32	.313	2-13	.154	6-8	.750	4	6	10	1.4	8	7	5	0	3	28	4.0

CAREER STATISTICS

LEE, Jordan

				Field G	ioals	3-Poii	nt	F-Thr	ows	F	Rebo	unds							Scor	ring
SEASON	TEAM	GP-GS	MIN/AVG	FG-FGA	FG%	3FG-3FGA	3FG%	FT-FTA	FT%	OFF	DEF	TOT A	٩VG	PF-FO	Α	то	BLK	STL	PTS	AVG
2024-25	TX	7-1	104/14.9	10-32	.313	2-13	.154	6-8	.750	4	6	10	1.4	8-0	7	5	0	3	28	4.0
TOTA	AL	7-1	104/14.9	10-32	.313	2-13	.154	6-8	.750	4	6	10	1.4	8-0	7	5	0	3	28	4.0



#10 · SHAY HOLLE

Sr. • G • 6-0
Austin, Texas • Westlake
Major: Finance

NOTES ON HOLLE

- Graduated from McCombs Business school in 3 years. Now doing a masters in strategic communications.
- Father, Eric (who she shares a birthday with Sept. 5) played college football for Texas from 1980-83 and for the NFL's Kansas City Chiefs.
- Also competed in track and field at Westlake, where she holds several records in the sprints.
- 2024 Big 12 All Defensive Team and All Big 12 Honorable Mention.

2024-25 GAME-BY-GAME

2024-25 Game Highs

Career Highs

#10 HOLLE, Shay

				Tota	al	3-Point	ers	Free ti	nrows	ı	Rebo	unds	5							
Opponent	Date	GS	MIN	FG-FGA	PCT	3FG-3FGA	PCT	FT-FTA	PCT	OFF	DEF	тот	AVG	PF	A	то	BLK	STL	PTS	AVG
Southeast Mo. St.	11/10/2024	*	19:47	4-8	.500	2-4	.500	1-2	.500	0	2	2	2.0	1	6	0	1	1	11	11.0
Lamar University	11/13/2024	*	21:51	6-11	.545	3-5	.600	0-0	.000	1	1	2	2.0	2	2	0	0	1	15	13.0
at DePaul	11/17/2024	*	20:14	3-9	.333	0-4	.000	2-4	.500	0	1	1	1.7	2	0	0	0	1	8	11.3
Tarleton St.	11/20/2024	*	23:44	4-7	.571	0-2	.000	6-6	1.000	0	1	1	1.5	2	2	2	0	0	14	12.0
vs New Mexico St.	11/29/2024	*	18:27	0-2	.000	0-2	.000	0-0	.000	0	4	4	2.0	2	1	0	0	1	0	9.6
vs Butler	11/30/2024	*	17:51	1-4	.250	1-3	.333	2-2	1.000	0	3	3	2.2	1	0	0	1	1	5	8.8
vs West Virginia	12/01/2024	*	16:41	0-2	.000	0-1	.000	1-2	.500	0	0	0	1.9	3	0	0	0	0	1	7.7
Totals		7	138:35	18-43	.419	6-21	.286	12-16	.750	1	12	13	1.9	13	11	2	2	5	54	7.7

CAREER STATISTICS

HOLLE, Shay

,	,	,																		
				Field G	oals	3-Poii	nt	F-Thre	ows		Rebo	unds							Scor	ring
SEASON	TEAM	GP-GS	MIN/AVG	FG-FGA	FG%	3FG-3FGA	3FG%	FT-FTA	FT%	OFF	DEF	TOT	AVG	PF-FO	Α	то	BLK	STL	PTS	AVG
2020-21	TX	23-0	172/7.5	10-32	.313	3-14	.214	3-7	.429	10	23	33	1.4	22-0	12	14	5	10	26	1.1
2021-22	TX	35-14	565/16.1	55-134	.410	9-33	.273	12-26	.462	30	37	67	1.9	36-0	17	31	13	13	131	3.7
2022-23	TX	36-14	914/25.4	80-195	.410	35-90	.389	19-31	.613	22	48	70	1.9	75-2	57	54	19	35	214	5.9
2023-24	TX	38-26	1242/32.7	115-240	.479	35-93	.376	24-41	.585	41	67	108	2.8	77-0	77	48	25	41	289	7.6
2024-25	TX	7-7	139/19.8	18-43	.419	6-21	.286	12-16	.750	1	12	13	1.9	13-0	11	2	2	5	54	7.7
TOTA	AL	139-61	3032/21.8	278-644	.432	88-251	.351	70-121	.579	104	187	291	2.1	223-2	174	149	64	104	714	5.1



#11 · JUSTICE CARLTON

Fr. • F • 6-1
Katy, Texas • Seven Lakes
Major: Nursing

NOTES ON CARLTON

- 2024 McDonald's All-American
- No. 12 ranked player in 2024 class by ESPN
- Averaged 25 points and 10 rebounds per game in the 2022-23 season
- Holds seven high school records including points in a game (46)

2024-25 GAME-BY-GAME

2024-25 Game Highs

Points	30 (Butler 11/30/24)
Rebounds	6 (SEMO 11/10/24)
Assists	••••
Steals	3 (Lamar 11/13/24)
Blocks	2 (SEMO 11/10/24)
Field Goals	12 (Butler 11/30/24)
3-Point Field	Goals
Free Throws.	7 (Lamar 11/13/24)

Career Highs

Points30 (Butler 11/30/24)
Rebounds6 (SEMO 11/10/24)
Assists
Steals3 (Lamar 11/13/24)
Blocks2 (SEMO 11/10/24)
Field Goals12 (Butler 11/30/24)
3-Point Field Goals
Free Throws7 (Lamar 11/13/24)


#11 CARLTON, Justice

				Tot	al	3-Pointe	ers	Free t	hrows		Rebo	und	5							
Opponent	Date	GS	MIN	FG-FGA	PCT	3FG-3FGA	PCT	FT-FTA	PCT	OFF	DEF	тот	AVG	PF	A	то	BLK	STL	PTS	AVG
Southeast Mo. St.	11/10/2024		16:15	3-4	.750	0-0	.000	2-2	1.000	0	6	6	6.0	1	0	0	2	0	8	8.0
Lamar University	11/13/2024		19:14	4-9	.444	0-0	.000	7-9	.778	2	0	2	4.0	1	0	0	1	3	15	11.5
at DePaul	11/17/2024		12:24	2-2	1.000	0-0	.000	0-0	.000	0	3	3	3.7	2	0	1	0	0	4	9.0
Tarleton St.	11/20/2024		13:47	1-4	.250	0-0	.000	0-0	.000	2	1	3	3.5	2	0	0	1	1	2	7.3
vs New Mexico St.	11/29/2024		21:41	3-7	.429	0-1	.000	0-2	.000	2	2	4	3.6	0	0	1	1	2	6	7.0
vs Butler	11/30/2024		23:29	12-15	.800	0-1	.000	6-7	.857	3	2	5	3.8	3	0	0	0	0	30	10.8
vs West Virginia	12/01/2024		14:17	4-9	.444	0-1	.000	2-2	1.000	4	2	6	4.1	3	0	2	0	2	10	10.7
Totals		0	121:07	29-50	.580	0-3	.000	17-22	.773	13	16	29	4.1	12	0	4	5	8	75	10.7

CAREER STATISTICS

CARLTON, Justice

					Field G	ioals	3-Poii	nt	F-Thr	ows	R	Reboun	ds				Sc	oring
SEAS	ON	TEAM	GP-GS	MIN/AVG	FG-FGA	FG%	3FG-3FGA	3FG%	FT-FTA	FT%	OFF I	DEF TO	T AVG	PF-FO	A TO	BLK S	L PTS	AVG
2024	-25	TX	7-0	121/17.3	29-50	.580	0-3	.000	17-22	.773	13	16 2	4.1	12-0	0 4	5	8 75	10.7
Т	ОТА	۱L	7-0	121/17.3	29-50	.580	0-3	.000	17-22	.773	13	16 29	4.1	12-0	0 4	5	8 75	10.7



#13 · JORDANA CODIO

Jr. • G • 6-1 Winter Garden, Fla. • Montverde Academy **Major: Business**

NOTES ON CODIO

- Came back from knee injury from high school after missing all of freshman season.
- No. 67 recruit in 2022 class.
- Daughter of two college basketball coaches.

04:19

02:26

0 28:06

2-3

0-0

3-7

Nickname is Jordy

11/30/2024

#13 CODIO, Jordana

vs Butler

Totals

2024-25 GAME-BY-GAME

2024-25 Game Highs

Points...5 (NMSU 11/29/24) Rebounds..1 (SEMO 11/10/24) Assists......1 (Lamar 11/13/24) Steals..... Blocks.... Field Goals......2 (NMSU 11/29/24)

3-Point FG......1 (NMSU 11/29/24) Free Throws.....

Career Highs

Points...8 (LA Tech, 1/19/23) Rebounds..3 (UT Arlington, 11/14/23) Assists......1 (Lamar 11/13/24) Steals......1 (Liberty, 11/12/23) Blocks....1 (UT Arlington, 11/14/23) Field Goals......2 (UT Arlington, 11/14/23) 3-Point FG..... Free Throws......

Total 3-Pointers Free throws Rebounds Opponent Date GS MIN FG-FGA PCT 3FG-3FGA PCT FT-FTA PCT OFF DEF TOT AVG PF A TO BLK STL PTS AVG Southeast Mo. St. 11/10/2024 08:35 1.000 1 1.0 2 0 1 0 1-1 0-0 .000 0-0 .000 0 1 Lamar University 11/13/2024 06:21 0-2 000 0-1 000 0-0 000 Λ 0 0 0.5 1 1 1 0 at DePaul 11/17/2024 03:37 0-0 .000 0-0 .000 0-0 .000 1 0.7 0 0 0 0 0 0 0.7 Tarleton St. 11/20/2024 02:48 .000 0 0.5 1 0 0 0 0 0 0.5 0-1 .000 0-0 vs New Mexico St. 11/29/2024

1-2

0-0

1-3

.500 0-0

.000 0-0

.333

.000 0 0

.000

0-0 .000

0

0 0.4 0 1 1

0 0.3 0 0 0 0 0

0 2 2 0.3 4 2 3 0 1 7 1.2

0

1

5 1.4

.667

.000

.429

CAREER STATISTICS

CODIO, Iordana

				Field G	ioals	3-Poir	nt	F-Thr	ows	R	lebo	unds	5						Sco	ring
SEASON	TEAM	GP-GS	MIN/AVG	FG-FGA	FG%	3FG-3FGA	3FG%	FT-FTA	FT%	OFF I	DEF	тот	AVG	PF-FO	Α	ΤО	BLK	STL	PTS	AVG
2023-24	TX	15-0	60/4.0	10-16	.625	5-8	.625	1-2	.500	3	5	8	0.5	9-0	0	3	1	2	26	1.7
2024-25	TX	6-0	28/4.7	3-7	.429	1-3	.333	0-0	.000	0	2	2	0.3	4-0	2	3	0	1	7	1.2
тот	AL	21-0	88/4.2	13-23	.565	6-11	.545	1-2	.500	3	7	10	0.5	13-0	2	6	1	3	33	1.6



#23 · AALIYAH MOORE

Sr. • F • 6-1 Moore, Okla. • Moore

Major: Earned undergradate degree in Communication & Leadership and pursuing master's in Strategic Communications

NOTES ON MOORE

- Nickname is AMO
- Played 9 games in 2022-23 season before tearing her ACL.
- 2X Oklahoma Gatorade Player of the Year
- Participated in USA Basketball U23 3X3 Nations League Final in Romania
- 2024 All Big 12 Second Team

2024-25 GAME-BY-GAME

2024-25 Game Highs

Points...20 (WVU 12/1/24) Rebounds...5 (Lamar 11/13/24) Assists.......3 (WVU 12/1/24) Steals.......3 (Tarleton State 11/20/24)

Blocks....

Field Goals......3 (SEMO 11/10/24)

3-Point FG.....

Free Throws......4 (WVU 12/1/24)

Career Highs

Points21 (2X last Lo	ouisville 11/20/22)
Rebounds1	5 (UTRGV 1/9/22)
Assists6	(Gonzaga 3/29/24)
Steals	3 (KSU,
1/13/24)	
Blocks2 (2X las	t Ohio St. 3/25/22)
Field Goals	9 (Utah 3/20/22)
3-Point Field Goals	NA
Free Throws10	(Fairfield 3/18/22)

#23 MOORE, Aaliyah

				Tota	al .	3-Point	ers	Free th	irows	I	Rebo	unds	5							
Opponent	Date	GS	MIN	FG-FGA	PCT	3FG-3FGA	PCT	FT-FTA	PCT	OFF	DEF	тот	AVG	PF	Α	то	BLK	STL	PTS	AVG
Southeast Mo. St.	11/10/2024	*	16:46	3-4	.750	0-1	.000	2-3	.667	0	4	4	4.0	5	1	3	0	0	8	8.0
Lamar University	11/13/2024	*	16:30	3-4	.750	0-0	.000	2-3	.667	3	2	5	4.5	3	0	2	0	2	8	8.0
at DePaul	11/17/2024	*	10:52	2-6	.333	0-0	.000	1-2	.500	2	1	3	4.0	3	2	1	0	0	5	7.0
Tarleton St.	11/20/2024	*	22:13	1-3	.333	0-1	.000	3-4	.750	1	2	3	3.8	1	2	0	0	3	5	6.5
vs New Mexico St.	11/29/2024	*	15:01	1-3	.333	0-1	.000	2-2	1.000	1	2	3	3.6	1	0	1	0	1	4	6.0
vs Butler	11/30/2024	*	11:28	4-5	.800	0-0	.000	2-5	.400	2	1	3	3.5	3	0	2	0	1	10	6.7
vs West Virginia	12/01/2024	*	25:43	8-11	.727	0-0	.000	4-5	.800	3	2	5	3.7	5	3	2	0	0	20	8.6
Totals		7	118:33	22-36	.611	0-3	.000	16-24	.667	12	14	26	3.7	21	8	11	0	7	60	8.6

CAREER STATISTICS

MOORE, Aaliyah

		_		Field G	oals	3-Poir	nt	F-Thro	ws		Rebo	unds							Sco	ring
SEASON	TEAM	GP-GS	MIN/AVG	FG-FGA	FG%	3FG-3FGA	3FG%	FT-FTA	FT%	OFF	DEF	TOT	AVG	PF-FO	Α	то	BLK	STL	PTS	AVG
2021-22	TX	28-9	362/12.9	58-113	.513	0-4	.000	52-70	.743	41	46	87	3.1	62-2	7	30	6	14	168	6.0
2022-23	TX	9-9	186/20.7	34-61	.557	0-1	.000	33-46	.717	16	27	43	4.8	23-1	16	27	3	4	101	11.2
2023-24	TX	33-19	727/22.0	138-261	.529	4-14	.286	92-139	.662	70	131	201	6.1	69-2	38	56	6	24	372	11.3
2024-25	TX	7-7	119/16.9	22-36	.611	0-3	.000	16-24	.667	12	14	26	3.7	21-2	8	11	0	7	60	8.6
тот	AL	77-44	1394/18.1	252-471	.535	4-22	.182	193-279	.692	139	218	357	4.6	175-7	69	124	15	49	701	9.1



#25 · SARAH GRAVES

Jr. • G • 5-9 Keller, Texas • Keller Major: Finance

NOTES ON GRAVES

- Walk on, was put on scholarship prior to 2023-24 season.
- HS record holder for charges taken.
- Came into gym at 5AM to shoot in the summer with Rori Harmon prior to 2023-24 season
- Hit back-to-back 3-pointers in win over UTRGV on 12-20-23

2024-25 GAME-BY-GAME

2024-25 Game Highs

Points...2 (Lamar 11/13/24) Rebounds..1 (Lamar 11/13/24) Assists.................1 (SEMO 11/10/24) Steals..................1 (SEMO 11/10/24) Blocks....

Field Goals.......
3-Point FG......
Free Throws......

#25 GRAVES, Sarah

				Tota	al	3-Point	ers	Free t	hrows		Rebo	und	5						
Opponent	Date	GS	MIN	FG-FGA	PCT	3FG-3FGA	PCT	FT-FTA	PCT	OFF	DEF	тот	AVG	PF	A T) BLK	STL	PTS	AVG
Southeast Mo. St.	11/10/2024		06:15	0-3	.000	0-1	.000	0-0	.000	0	0	0	0.0	0	1 (0	1	0	0.0
Lamar University	11/13/2024		02:59	0-2	.000	0-0	.000	2-2	1.000	1	0	1	0.5	1	0 (0	0	2	1.0
at DePaul	11/17/2024		01:07	0-0	.000	0-0	.000	0-0	.000	0	0	0	0.3	0	0 (0	0	0	0.7
vs Butler	11/30/2024		01:55	0-0	.000	0-0	.000	0-0	.000	0	0	0	0.3	0	1 (0	0	0	0.5
Totals		0	12:16	0-5	.000	0-1	.000	2-2	1.000	1	0	1	0.3	1	2 () 0	1	2	0.5

Career Highs

CAREER STATISTICS

GRAVES. Sarah

	-,																			
				Field 6	oals	3-Poii	nt	F-Thi	ows	R	ebo	unds	5						Sco	ring
SEASON	TEAM	GP-GS	MIN/AVG	FG-FGA	FG%	3FG-3FGA	3FG%	FT-FTA	FT%	OFF D)EF	тот	AVG	PF-FO	Α	то	BLK	STL	PTS	AVG
2022-23	TX	1-0	1/1.1	0-0	.000	0-0	.000	0-0	.000	0	0	0	0.0	0-0	0	0	0	0	0	0.0
2023-24	TX	2-0	9/4.6	2-3	.667	2-3	.667	0-0	.000	1	0	1	0.5	1-0	1	0	0	0	6	3.0
2024-25	TX	4-0	12/3.1	0-5	.000	0-1	.000	2-2	1.000	1	0	1	0.3	1-0	2	0	0	1	2	0.5
тот	AL	7-0	23/3.2	2-8	.250	2-4	.500	2-2	1.000	2	0	2	0.3	2-0	3	0	0	1	8	1.1



2024-25 Game Highs

Points...6 (SEMO 11/10/24) Rebounds..5 (SEMO 11/10/24) Assists.......2 (Lamar 11/13/24) Steals...............................6 (SEMO 11/10/24) Blocks....1 (DePaul, 11/17/24) Field Goals............3 (SEMO 11/10/24)

Free Throws......1 (Lamar 11/13/24)

3-Point FG.....

Career Highs

#32 · NDJAKALENGA MWENENTANDA

Jr. • G • 6-2

Sioux Falls, S.D. • Washinton HS
Major: Health Promotion and Behavioral Science

NOTES ON MWENENTANDA

- Mother Mamissa played at Old Dominion and represented Congo in 1996 Olympics.
- 2022 South Dakota Gatorade Player of the Year

2024-25 GAME-BY-GAME

#32 MWENENTANDA, Ndjakalenga

,, oe ::::::::::::::::::::::::::::::::::		,-																		
				Tot	al	3-Point	ers	Free th	rows		Rebo	unds								
Opponent	Date	GS	MIN	FG-FGA	PCT	3FG-3FGA	PCT	FT-FTA	PCT	OFF	DEF	TOT.	AVG	PF	Α	то	BLK	STL	PTS	AVG
Southeast Mo. St.	11/10/2024		17:27	3-5	.600	0-0	.000	0-0	.000	2	3	5	5.0	1	0	3	0	6	6	6.0
Lamar University	11/13/2024		11:32	2-2	1.000	0-0	.000	1-2	.500	0	0	0	2.5	3	2	1	0	1	5	5.5
at DePaul	11/17/2024		21:33	2-5	.400	0-0	.000	1-2	.500	1	2	3	2.7	1	0	1	1	1	5	5.3
Tarleton St.	11/20/2024		17:47	2-5	.400	0-0	.000	0-0	.000	1	1	2	2.5	2	1	3	2	2	4	5.0
vs New Mexico St.	11/29/2024		15:23	0-1	.000	0-0	.000	1-2	.500	0	1	1	2.2	0	1	0	0	1	1	4.2
vs Butler	11/30/2024		14:33	0-2	.000	0-0	.000	0-0	.000	1	2	3	2.3	4	1	2	0	0	0	3.5
Totals		0	98:14	9-20	.450	0-0	.000	3-6	.500	5	9	14	2.3	11	5	10	3	11	21	3.5

CAREER STATISTICS

MWENENTANDA, Ndjakalenga

				Field G	oals	3-Poir	nt	F-Thro	ows		Rebo	unds	;						Sco	ring
SEASON	TEAM	GP-GS	MIN/AVG	FG-FGA	FG%	3FG-3FGA	3FG%	FT-FTA	FT%	OFF	DEF	TOT	AVG	PF-FO	Α	то	BLK	STL	PTS	AVG
2022-23	TX	31-3	373/12.0	44-131	.336	3-17	.176	44-63	.698	36	33	69	2.2	52-2	18	29	4	15	135	4.4
2023-24	TX	35-0	372/10.6	52-116	.448	3-10	.300	21-34	.618	22	36	58	1.7	41-0	23	33	9	11	128	3.7
2024-25	TX	6-0	98/16.4	9-20	.450	0-0	.000	3-6	.500	5	9	14	2.3	11-0	5	10	3	11	21	3.5
тот	AL	72-3	844/11.7	105-267	.393	6-27	.222	68-103	.660	63	78	141	2.0	104-2	46	72	16	37	284	3.9



#35 · MADISON BOOKER

So. • G/F • 6-1
Riddeland, Miss • Germantown HS
Major: Mechanical Engineering

NOTES ON BOOKER

- 3X Gold Medalist with USA Basketball.
- Father Carlos is 6-10 and played at USM.
- 2024 WBCA First Team All-American
- 2024 Big 12 Player of the Year and Freshman of the Year
- Cheryl Miller Small Forward of the Year

2024-25 GAME-BY-GAME

2024-25 Game Highs

Career Highs

Points..29 (OU, 1/24/24)
Rebounds......12 (WVU, 1/6/24)
Assists...........14 (Drexel, 3/22/24)
Steals............5 (OSU, 1/20/24)
Blocks..........2 (ORU, 11/29/23)
Field Goals.......10 (OU, 1/24/24)
3-Point FG..........2 (KU, 1/16/24)
Free Throws.......10 (TTU, 2/21/24)

#35 BOOKER, Madison

				Tota	al	3-Point	Free t													
Opponent	Date	GS	MIN	FG-FGA	PCT	3FG-3FGA	PCT	FT-FTA	PCT	OFF	DEF	тот	AVG	PF	Α	то	BLK	STL	PTS	AVG
Southeast Mo. St.	11/10/2024	*	24:58	6-10	.600	0-0	.000	6-7	.857	4	7	11	11.0	3	6	2	1	2	18	18.0
at DePaul	11/17/2024	*	17:25	5-13	.385	0-1	.000	0-1	.000	1	3	4	7.5	4	2	2	1	2	10	14.0
Tarleton St.	11/20/2024	*	24:09	10-14	.714	2-2	1.000	3-3	1.000	1	1	2	5.7	1	3	0	0	0	25	17.7
vs New Mexico St.	11/29/2024	*	22:52	8-10	.800	3-3	1.000	2-2	1.000	1	3	4	5.3	2	1	3	1	0	21	18.5
vs Butler	11/30/2024	*	23:55	1-6	.167	0-0	.000	1-2	.500	3	2	5	5.2	2	0	1	1	1	3	15.4
vs West Virginia	12/01/2024	*	34:20	5-14	.357	2-4	.500	7-8	.875	1	7	8	5.7	3	1	3	0	0	19	16.0
Totals		6	147:39	35-67	.522	7-10	.700	19-23	.826	11	23	34	5.7	15	13	11	4	5	96	16.0

CAREER STATISTICS

BOOKER, Madison

				Field G	oals	3-Poi	nt	F-Thro		Rebo	unds								Scoring		
SEASOI	N TEAM	GP-GS	MIN/AVG	FG-FGA	FG%	3FG-3FGA	3FG%	FT-FTA	FT%	OFF	DEF	TOT	AVG	PF-FO	Α	то	BLK	STL	PTS	AVG	
2023-24	1 TX	37-37	1140/30.8	229-501	.457	19-62	.306	134-153	.876	30	154	184	5.0	90-0	185	109	13	54	611	16.5	
2024-25	5 TX	6-6	148/24.6	35-67	.522	7-10	.700	19-23	.826	11	23	34	5.7	15-0	13	11	4	5	96	16.0	
тот	ΓAL	43-43	1288/29.9	264-568	.465	26-72	.361	153-176	.869	41	177	218	5.1	105-0	198	120	17	59	707	16.4	



GAME AND CAREER HIGHS

2024-25 Game Highs

Career Highs

Points.......27 (ORU, 11/29/23))
Rebounds.......16 (ORU, 11/29/23)
Assists.......3 (Northern Az. 12/18/19)
Steals......5 (SEMO 11/10/24)
Blocks...7 (UC, 1/27/24)
Field Goals...12 (2X last LA Tech, 1/19/23)
3-Point Field Goals......NA

Free Throws...9 (San Francisco 12/3/20)

#44 • TAYLOR JONES

Sr. • F • 6-4

Forney, Texas • Dallas Christian School/Oregon State
Major: Earned undergradate degree in Human Dimensions of
Organizations and pursing master's in Sport Management

NOTES ON JONES

- Scored her 1,000th career point in the 2022-23 season.
- Father played Rugby at Texas A&M and growing up Jones never considered going to Texas.
- 62 blocks in 22-23 season to help Texas set single season blocks record with 214.
- Tied school record with 11 makes without a miss against Oral Roberts in 23-24 season

2024-25 GAME-BY-GAME

#44 JONES, Taylor

				Tot	al	3-Pointe	ers	Free th	Rebounds											
Opponent	Date	GS	MIN	FG-FGA	PCT	3FG-3FGA	PCT	FT-FTA	PCT	OFF	DEF	тот	AVG	PF	Α	то	BLK	STL	PTS	AVG
Southeast Mo. St.	11/10/2024	*	18:51	8-8	1.000	0-0	.000	2-4	.500	3	3	6	6.0	0	1	0	1	5	18	18.0
Lamar University	11/13/2024	*	17:59	2-3	.667	0-0	.000	2-4	.500	1	0	1	3.5	4	0	1	1	0	6	12.0
at DePaul	11/17/2024	*	19:03	10-13	.769	0-0	.000	2-3	.667	9	3	12	6.3	1	0	3	2	1	22	15.3
Tarleton St.	11/20/2024	*	18:34	2-6	.333	0-0	.000	2-2	1.000	2	4	6	6.3	2	0	2	2	3	6	13.0
vs New Mexico St.	11/29/2024	*	15:39	8-11	.727	0-0	.000	4-6	.667	5	1	6	6.2	4	0	2	0	0	20	14.4
vs Butler	11/30/2024	*	12:39	2-2	1.000	0-0	.000	0-0	.000	2	1	3	5.7	5	0	1	1	2	4	12.7
vs West Virginia	12/01/2024	*	09:31	2-2	1.000	0-0	.000	0-0	.000	0	1	1	5.0	3	0	0	0	0	4	11.4
Totals		7	112:17	34-45	.756	0-0	.000	12-19	.632	22	13	35	5.0	19	1	9	7	11	80	11.4

CAREER STATISTICS

IONES. Taylor

joites,	iuyi	OI .																		
				Field Go	als	3-Poir	F-Thro	Rebounds									Scoring			
SEASON	TEAM	GP-GS	MIN/AVG	FG-FGA	FG%	3FG-3FGA	3FG%	FT-FTA	FT%	OFF	DEF	TOT	AVG	PF-FO	Α	то	BLK	STL	PTS	AVG
2019-20	OSU	32-32	749/23.4	165-283	.583	0-0	.000	63-94	.670	79	155	234	7.3	86-4	15	57	60	9	393	12.3
2020-21	OSU	20-20	479/23.9	99-178	.556	0-0	.000	47-72	.653	46	130	176	8.8	57-2	14	28	36	10	245	12.3
2021-22	OSU	9-9	182/20.2	48-74	.649	0-0	.000	16-27	.593	14	48	62	6.9	15-0	3	13	10	0	112	12.4
2022-23	TX	27-4	532/19.7	102-180	.567	0-0	.000	53-79	.671	57	97	154	5.7	66-2	4	32	62	11	257	9.5
2023-24	TX	33-27	667/20.2	153-255	.600	0-1	.000	101-146	.692	69	140	209	6.3	83-1	11	45	60	30	407	12.3
2024-25	TX	7-7	112/16.0	34-45	.756	0-0	.000	12-19	.632	22	13	35	5.0	19-1	1	9	7	11	80	11.4
TOTAL F	OR TX	67-38	1312/19.6	289-480	.602	0-1	.000	166-244	.680	148	250	398	5.9	168-4	16	86	129	52	744	11.1
TOTA	AL	128-99	2722/21.3	601-1015	.592	0-1	.000	292-437	.668	287	583	870	6.8	326-10	48	184	235	71	1494	11.7



2024-25 Game Highs

Points... Rebounds..

Career Highs

Points
Rebounds
Assists
Steals
Blocks
Field Goals
3-Point FG
Free Throws

#50 · ABBIE BOUTILIER

So. • C • 6-9

Flower Mound, Texas • Flower Mound HS Major: Human Dimensions of Organizations

NOTES ON BOUTILIER

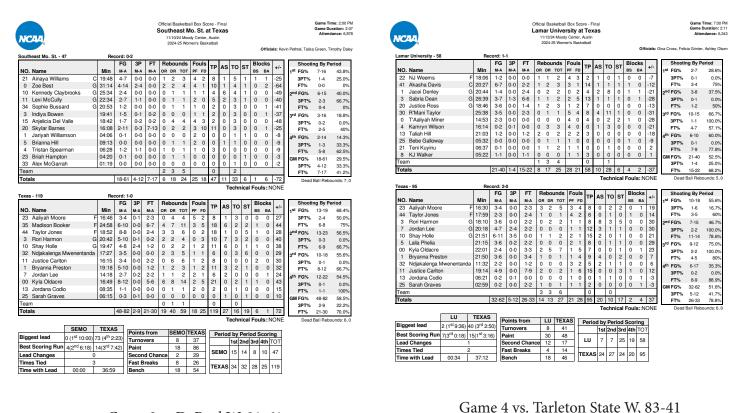
- 6-9 center and wears size 18 shoes.
- Averaged 7.5 points, 4.5 rebounds and 1.6 blocks per game in the 2021-22 season, whie shooting 54 percent from the field.
- Her most notable game came against Denton Guyer, when she poured in 24 points to go along with six rebounds and two blocked shots.

2024-25 GAME-BY-GAME

CAREER STATISTICS

Game 1 vs. SEMO W, 119-47

Game 2 vs. Lamar W, 95-58



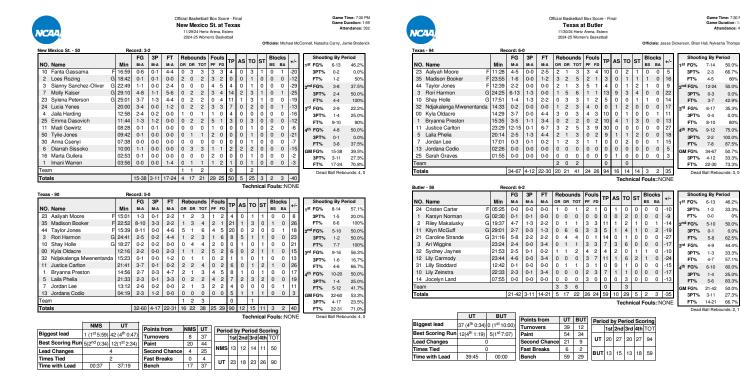
Game 3 at DePaul W, 91-61

Kaz Beverley 52.9% 25.0% 100% 52.9% 25.0% 100% 36.4% 0.0% 75% 33.3% 100% 48.4% 27.3% 87.0%

NCAA	Official Baskerball Box Score - Final Texas at DePaul 11/1724 Winturd Aren, Chicago 2004-25 Winners Baskerbal						Game Time: 6:30 PM Game Duration: 2:02 Attendance: 1,725						Official Basketball Box Score - Final Tarleton St. at Texas 11/00/24 Monoly Center, Austin 2004-25 Women's Basketball										Game Tin Game Di Attend	urati				
									Offic	ials: Fatou C	ssoko-Stephens	Lisa Jon	es, Rod Creech												Officials	Melissa Barlow,	Karen Preato,	Kaz F
Texas - 91	Reco	rd: 3-0													Tarleton St 41	Re	cord: 2-											
		FG 3F		Rebou			TP AS	то	ST BI	ocks		ing By F					FG			ebound			AS TO	ST	Blocks		ting By Pe	
NO. Name	Min	M-A M-		OR DR					BS		1st FG%	9-20	45.0%		NO. Name	Min	M-A			R DR TO	T PF F			E	BS BA	1 st FG%		33
	10:52	2-6 0-		2 1	3 3		5 2		0 0	1 9	3PT%	0-2	0.0%		23 Alani Fluker	F 20:45	1-3		0-0 0		1 (0 0		0 1 -2			20
		5-13 0-		1 3	4 4		10 2		2 1	0 16	FT%	5-9	55.6%		24 Elise Turrubiates	F 21:31	2-8		1-2 4		3 2		0 4			3 FT%	1-2	
		10-13 0-		9 3	12 1		22 0		1 2	0 17	2 nd FG%	9-21	42.9%		5 Arieona Rosborough	G 32:25			5-8 2		4 5		2 5			3 2nd FG%	5-9	55
	24:04	3-8 0-		1 1	2 0	3	, ,		2 0	0 22	3PT%	0-1	0.0%		11 Jakoriah Long	G 14:34	0-4		0-0 1	0 1	1 (0 4			8 3PT		50
	20:14	3-9 0-		0 1	1 2		8 0		1 0	0 19	FT%	2-2	100%		15 Karyn Sanford	G 25:02			2-2 1	2 3	3 3		1 1		0 0 -2		2-4	
32 Ndjakalenga Mwenentanda		2-5 0-		1 2	3 1		5 0		1 1	0 11	3rd FG%	10-19	52.6%		 Mar'Cyah Willis 	08:17	0-1		0-0		3 1	0	0 2			0 3rd FG%	4-15	26
00 Kyla Oldacre	17:20	3-4 0-		4 3	7 5		9 1		1 1	0 18	3PT%	0-2	0.0%		22 Tyler Jackson	02:00			0-0		1 (0 1		0 0 -		6 0-3	0
	18:52	2-4 0-1		0 0	0 1		6 0		2 0	0 16	FT%	6-11	54.5%		10 Miannah Little	26:22			0-0 1	3 4	1 2		0 3			9 FT%	5-6	83
Bryanna Preston	11:07	2-3 0-		0 0	0 2		5 1		0 0	0 10	4th FG%	11-16	68.8%		6 Andjela Bigovic	11:43			0-0		1 (, , ,	1 2			7 4th FG%	2-14	14
	22:22	5-9 0-		2 2	4 3		10 3		1 0	0 14	3PT%	0-2	0.0%		55 Faith Acker	19:15			0-0 1	2 3			0 1			6 3PT	6 1-5	20
11 Justice Carlton	12:24	2-2 0-		0 3	3 2	0 4	4 0		0 0	0 8	FT%	0-0	0%		3 Niki Van Wyk	03:27	0-1		0-0		0 (0 0		0 0 -		0-0	
	03:37	0-0 0-		0 1	1 0		0 0		0 0		GM FG%	39-76	51.3%		12 Grace Booth	11:55	1-1		0-0 1	4 5		1 2	0 2		0 0 -		15-50	30
25 Sarah Graves	01:07	0-0 0-	0-0	0 0	0 0		0 0		0 0	0 -5	3PT%	0-7	0.0%		4 Kyriana Jones	02:04	0-1		0-0		0 (0 0		0 0 -		6 3-15	20
Team				3 2	5	- 0	0	0			FT%	13-22	59.1%		Mylasia Smith	00:40	0-0	0-0	0-0	1 1	0 (0	0 1	0	0 0	FT%	8-12	66
Totals		39-76 0-	13-22	23 22	45 24	24 9	91 18	15	11 5	1 30	Dead	Ball Ret	oounds: 4, 0		Team				1	2 3		0	3				d Ball Rebo	unds
							Т	echnic	cal Fou	ıls::NONE					Totals		15-50	3-15	8-12 12	2 20 32	19 1	4 41	4 29	9 :	2 8 -4	2		
DePaul - 61	Reco	ord: 2-2																					Tech	nical F	ouls::NO	١E		
		FG 3I	FT	Rebou					1																			
				Rebou	ınds Fo	uis I			Blo	ocks ,	Shoot	ing By F	Period		Texas - 83	Re	cord: 4-	0										
NO. Name	Min	M-A M-					TP AS	то	ST BIG		1 st FG%	3-16	Period 18.8%		Texas - 83	Re	FG	0 3P	FT	Rebound	ds Fou	ls			Blocks	Shor	ting By Per	iod
			M-A				TP AS	TO 5							NO. Name	Min				Rebound		ls FD TP	AS T		Blocks BS BA	/- Short		riod 60
9 Meg Newman F	19:05	M-A M-	M-A 1-2	OR DR	TOT PF	FD T	TP AS 1 1 23 3	2	BS	BA +/- 0 -20	1st FG%	3-16	18.8%		NO. Name		FG M-A	3P M-A		R DR T	OT PF			USI		1st FG%	12-20	
9 Meg Newman F 33 Jorie Allen F	19:05 28:43	M-A M-	M-A 1-2 1 7-8	OR DR	тот PF 5 4	FD T	1 1	2	1 0	BA +/-	1 st FG% 3PT%	3-16 0-1	18.8% 0.0%			Min F 22:13	FG M-A	3P M-A 0-1	M-A	R DR T	OT PF	3 5		3	BS BA 1	1st FG%	12-20	60
9 Meg Newman F 33 Jorie Allen F 0 Taylor Johnson-MatthewsG	19:05 28:43 37:53	M-A M- 0-4 0- 8-17 0- 3-8 0-	M-A 1-2 1 7-8 1 7-8	OR DR 2 3 2 1	TOT PF 5 4 3 3	FD T	1 1	2 1 5	1 0 0 1	0 -20 1 -22	1 st FG% 3PT% FT% 2 nd FG%	3-16 0-1 6-8 5-12	18.8% 0.0% 75% 41.7%		NO. Name 23 Aaliyah Moore 35 Madison Booker	Min F 22:13	FG M-A 1-3	3P M-A 0-1 2-2	M-A 0	DR DR T	OT PF 3 1 2 1	3 5 2 25	2 (3 0 0	0 1 2 0 0 3	7 1st FG% 7 3PT%	12-20 6 1-3 6-6	60 33
9 Meg Newman F 33 Jorie Allen F 0 Taylor Johnson-MatthewsG 11 Sumer Lee G	19:05 28:43 37:53 22:26	M-A M- 0-4 0- 8-17 0- 3-8 0- 0-3 0-	M-A 1-2 1 7-8 1 7-8 2 1-2	OR DR 2 3 2 1 0 2	TOT PF 5 4 3 3 2 1	3 6 2 7 1 5	1 1	2 1 5 4	1 0 0 1 1 0	0 -20 1 -22 0 -30	1 st FG% 3PT% FT%	3-16 0-1 6-8	18.8% 0.0% 75%		NO. Name 23 Aaliyah Moore	Min F 22:13 F 24:09 F 18:34	FG M-A 1-3 10-14 2-6	3P M-A 0-1 2-2 0-0	M-A 0 3-4 3-3 2-2	0R DR T	OT PF 3 1 2 1 6 2	3 5 2 25	2 0 3 0 0 2	3 0 0	0 1 2 0 0 3 2 1 2	7 1st FG% 7 3PT% 6 FT% 1 2 nd FG%	12-20 6 1-3 6-6 9-17	60 33 1 52
9 Meg Newman F 33 Jorie Allen F 0 Taylor Johnson-MatthewsG 11 Sumer Lee G 30 Angelina Smith G	19:05 28:43 37:53 22:26 31:35	M-A M- 0-4 0- 8-17 0- 3-8 0- 0-3 0- 2-5 1-	M-A M-A 1-2 1 7-8 1 7-8 2 1-2 1 1-2	OR DR 2 3 2 1 0 2 0 3	TOT PF 5 4 3 3 2 1 3 3	3 6 2 7 1 5	1 1	2 1 5 4 6	1 0 0 1 1 0 1 0	BA +/- 0 -20 1 -22 0 -30 0 -19	1st FG% 3PT% FT% 2 nd FG% 3PT% FT%	3-16 0-1 6-8 5-12 2-3 4-4	18.8% 0.0% 75% 41.7% 66.7% 100%		NO. Name 23 Aaliyah Moore 35 Madison Booker 44 Taylor Jones	Min F 22:13 F 24:09	FG M-A 1-3 10-14 2-6	3P M-A 0-1 2-2 0-0	M-A 0	1 2 : 1 1 : 2 4	OT PF 3 1 2 1 6 2 4 0	3 5 2 25 2 6	2 (3 0 0 2 3 8 4	0 1 2 0 0 3 2 1 2	7 1st FG% 7 3PT% 6 FT% 1 2nd FG% 9 3PT%	12-20 6 1-3 6-6 9-17	60 33
9 Meg Newman F 33 Jorie Allen F 0 Taylor Johnson-MatthewsG 11 Sumer Lee G 30 Angelina Smith G 20 Shakara McCline	19:05 28:43 37:53 22:26 31:35 16:15	M-A M- 0-4 0- 8-17 0- 3-8 0- 0-3 0- 2-5 1-	M-A M-A 1-2 1 7-8 1 7-8 2 1-2 1 1-2 2 0-0	OR DR 2 3 2 1 0 2 0 3 0 0	TOT PF 5 4 3 3 2 1 3 3 0 2	3 6 2 7 1 5 3 6 0 2	1 1	2 1 5 4 6 3	1 0 0 1 1 0 1 0 1 0	BA +/- 0 -20 1 -22 0 -30 0 -19 3 -22	1st FG% 3PT% FT% 2 nd FG% 3PT% FT% 3rd FG%	3-16 0-1 6-8 5-12 2-3 4-4 5-11	18.8% 0.0% 75% 41.7% 66.7% 100% 45.5%		NO. Name 23 Aaliyah Moore 35 Madison Booker 44 Taylor Jones 3 Rori Harmon 10 Shay Holle	Min F 22:13 F 24:09 F 18:34 G 20:32	FG M-A 1-3 10-14 2-6 4-10 4-7	3P M-A 0-1 2-2 0-0 1-3 0-2	M-A 0 3-4 3-3 2-2 2-2 6-6	0R DR T	OT PF 3 1 2 1 6 2 4 0 1 2	3 5 2 25 2 6 2 11	2 0 3 0 0 2 2 3 2 2	3 0 0 2 3 8 4 2 0	BS BA 1 0 1 2 0 0 0 2 1 2 1 0 0 0 3 0 0 0 3	7 1st FG% 7 3PT' 6 FT% 1 2 nd FG% 9 3PT' 1 FT%	12-20 6 1-3 6-6 9-17 6 1-4 3-3	60 33 10 52 25
9 Meg Newman F 33 Jorie Allen F 0 Taylor Johnson-MatthewsG 11 Sumer Lee G 30 Angelina Smith G 20 Shakara McCline 35 Emory Klatt	19:05 28:43 37:53 22:26 31:35 16:15 15:04	M-A M- 0-4 0- 8-17 0- 3-8 0- 0-3 0- 2-5 1- 1-5 0- 0-1 0-	M-A M-A 1-2 1 7-8 1 7-8 2 1-2 1 1-2 0-0 0-0	OR DR 2 3 2 1 0 2 0 3 0 0 2 1	TOT PF 5 4 3 3 2 1 3 3 0 2 3 4	3 6 2 7 1 5 3 6 0 2 0 0 1	1 1 23 3 13 2 1 1 6 1 2 1	2 1 5 4 6 3 0	1 0 0 1 1 0 1 0 1 0 0 0 0	BA +/- 0 -20 1 -22 0 -30 0 -19 3 -22 0 -19	1st FG% 3PT% FT% 2nd FG% 3PT% FT% 3rd FG% 3PT%	3-16 0-1 6-8 5-12 2-3 4-4 5-11 1-3	18.8% 0.0% 75% 41.7% 66.7% 100% 45.5% 33.3%		NO. Name 23 Aaliyah Moore 35 Madison Booker 44 Taylor Jones 3 Rori Harmon	Min F 22:13 F 24:09 F 18:34 G 20:32 G 23:44	FG M-A 1-3 10-14 2-6 4-10 4-7	3P M-A 0-1 2-2 0-0 1-3 0-2	M-A 0 3-4 3-3 2-2 2-2 6-6 3-4	0R DR T	OT PF 3 1 2 1 6 2 4 0 1 2 0 1	3 5 2 25 2 6 2 11 3 14	2 0 3 0 0 2 2 3	0 3 0 0 2 3 3 4 2 0	BS BA 1 0 1 2 0 0 0 2 1 2 1 0 0 0 3 0 0 0 3	7 1st FG% 7 3PT' 6 FT% 1 2nd FG% 9 3PT' 1 FT% 1 3rd FG%	12-20 6 1-3 6-6 9-17 6 1-4 3-3	60 33 10 52 25 11 36
9 Meg Newman F 33 Jorie Allen 0 Taylor Johnson-MatthewsG 11 Sumer Lee G 30 Angelina Smith G 20 Shakara McCline 35 Emory Klat 3 Charleco Chiaeri	19:05 28:43 37:53 22:26 31:35 16:15 15:04 09:11	M-A M- 0-4 0- 8-17 0- 3-8 0- 0-3 0- 2-5 1- 1-5 0- 0-1 0- 2-4 2-	M-A 1-2 1 7-8 1 7-8 2 1-2 1 1-2 2 0-0 0 0-0 3 0-0	OR DR 2 3 2 1 0 2 0 3 0 0 2 1 1 2	TOT PF 5 4 3 3 2 1 3 3 0 2 3 4 3 4	3 6 2 7 1 5 3 6 0 2 0 0 1	1 1 1 23 3 13 2 1 1 1 6 1 2 1 0 0 6 0	2 1 5 4 6 3 0	1 0 0 1 1 0 1 0 0 0 0 1 0 1 0	BA +/- 0 -20 1 -22 0 -30 0 -19 3 -22 0 -19 1 -7	1st FG% 3PT% FT% 2nd FG% 3PT% FT% 3rd FG% 3PT% FT%	3-16 0-1 6-8 5-12 2-3 4-4 5-11 1-3 2-4	18.8% 0.0% 75% 41.7% 66.7% 100% 45.5% 33.3% 50%		NO. Name 23 Aailyah Moore 35 Madison Booker 44 Taylor Jones 3 Rori Harmon 10 Shay Holle 00 Kyla Oldacre 7 Jordan Lee	Min F 22:13 F 24:09 F 18:34 G 20:32 G 23:44 21:26 14:33	FG M-A 1-3 10-14 2-6 4-10 4-7 3-3 0-4	3P M-A 0-1 2-2 0-0 1-3 0-2 0-0 0-3	M-A 0 3-4 3-3 2-2 2-2 6-6 3-4	0R DR T	3 1 2 1 6 2 4 0 1 2 0 1	3 5 2 25 2 6 2 11 3 14 4 9	2 (3 (0 2 2 3 2 2 1 2 2	0 3 0 0 2 3 3 4 2 0	BS BA 1 0 1 2 0 0 0 3 1 0 2 0 0 0 1 0 2 0 0 0 0 0 0 0 0 0 0 0	7 1st FG% 7 3PT* 6 FT% 1 2nd FG% 9 3PT* 1 3rd FG% 3 3PT*	12-20 16 1-3 6-6 9-17 16 1-4 3-3 4-11 16 0-1	60 33 10 52 25
9 Meg Newman F 33 Jorie Allen F 10 Taylor Johnson-MatthewsG 11 Sumer Lee G 30 Angelina Smith G 20 Shakara McCline 35 Emory Klatt 3 Charlece Ohiaeri 2 Grace Carstensen	19:05 28:43 37:53 22:26 31:35 16:15 15:04 09:11 10:01	M-A M- 0-4 0- 8-17 0- 3-8 0- 0-3 0- 2-5 1- 1-5 0- 0-1 0- 2-4 2- 1-2 1-	M-A M-A 7-8 1 7-8 1 7-8 2 1-2 1 1-2 2 0-0 0 0-0 3 0-0 2 0-0	OR DR 2 3 2 1 0 2 0 3 0 0 2 1 1 2 0 2	TOT PF 5 4 3 3 2 1 3 3 0 2 3 4 3 4 2 2	3 6 2 7 1 5 3 6 0 1 0 1 0 0 1 0 0 1 0 1 0 1 0 1 0 1 0	1 1 1 23 3 13 2 1 1 1 6 1 2 1 0 0 6 0	2 1 5 4 6 3 0 1	1 0 0 1 1 0 1 0 0 0 1 0 0 0 1 0 0 1 0 0 0 1 0 0 0 1 0 0 0 1 0 0 0 1 0 0 0 0 1 0 0 0 0 1 0	BA +/- 0 -20 1 -22 0 -30 0 -19 3 -22 0 -19 1 -7 0 -5	1st FG% 3PT% FT% 2nd FG% 3PT% FT% 3PT% FT% 4th FG%	3-16 0-1 6-8 5-12 2-3 4-4 5-11 1-3 2-4 6-12	18.8% 0.0% 75% 41.7% 66.7% 100% 45.5% 33.3% 50% 50.0%		NO. Name 23 Aaliyah Moore 35 Madison Booker 44 Taylor Jones 3 Rori Harmon 10 Shay Holle 00 Kyla Oldacre 7 Jordan Lee 1 Bryanna Preston	Min F 22:13 F 24:09 F 18:34 G 20:32 G 23:44 21:26 14:33 20:27	FG M-A 1-3 10-14 2-6 4-10 4-7 3-3	3P M-A 0-1 2-2 0-0 1-3 0-2 0-0 0-3 0-0	M-A 0 3-4 3-3 2-2 2-2 6-6 3-4 0-0	0R DR T	OT PF	3 5 2 25 2 6 2 11 3 14 4 9 0 0	2 0 3 0 0 2 2 3 2 2 1 2 2 1	0 3 0 0 2 3 8 4 2 0 2 0	BS BA 1 0 1 2 0 0 0 3 1 0 2 1 0 0 0 1 0 1 0 1 0 1 0 1 0 1 0 1	7 1st FG% 7 3PT* 6 FT% 1 2nd FG% 9 3PT* 1 1 3rd FG% 3PT* 5 3PT* 6 3PT*	12-20 13-6-6 1-3 6-6 9-17 1-4 3-3 4-11 16 0-1 9-12	60 33 10 52 25 10 36
9 Meg Newman F 33 Jorie Allen 10 Taylor Johnson-MatthewsG 11 Sumer Lee G 30 Angelina Smith G 20 Shakara McCline 35 Emory Klatt 3 Charlece Chiaeri 2 Grace Carstensen 10 Haley Walker	19:05 28:43 37:53 22:26 31:35 16:15 15:04 09:11 10:01 02:59	M-A M- 0-4 0- 8-17 0- 3-8 0- 0-3 0- 2-5 1- 1-5 0- 0-1 0- 2-4 2- 1-2 1- 0-0 0-	M-A M-A 1-2 1 7-8 1 7-8 1 7-8 2 1-2 1 1-2 2 0-0 0 0-0 3 0-0 0-0 0-0	OR DR 2 3 2 1 0 2 0 3 0 0 2 1 1 2 0 2 0 1	TOT PF 5 4 3 3 2 1 3 3 0 2 3 4 3 4 2 2 1 0	3 6 2 7 1 5 3 0 0 0 0 0 0 0 0 0 0 0 0 0 0 0 0 0 0	1 1 1 23 3 13 2 1 1 1 6 1 2 1 0 0 6 0 3 2	2 1 5 4 6 3 0 1 0	1 0 0 1 1 0 1 0 0 0 1 0 0 0 1 0 0 0 0 0	BA +/- 0 -20 1 -22 0 -30 0 -19 3 -22 0 -19 1 -7 0 -5 0 0	1st FG% 3PT% FT% 2nd FG% 3PT% FT% 3rd FG% 3PT% FT% 4th FG% 3PT%	3-16 0-1 6-8 5-12 2-3 4-4 5-11 1-3 2-4 6-12 3-7	18.8% 0.0% 75% 41.7% 66.7% 100% 45.5% 33.3% 50% 50.0% 42.9%		NO. Name 23 Aailyah Moore 35 Madison Booker 44 Taylor Jones 3 Rori Harmon 10 Shay Holle 00 Kyla Oldacre 7 Jordan Lee	Min F 22:13 F 24:09 F 18:34 G 20:32 G 23:44 21:26 14:33 20:27 anda 17:47	FG M-A 1-3 10-14 2-6 4-10 4-7 3-3 0-4 3-5 2-5	3P M-A 0-1 2-2 0-0 1-3 0-2 0-0 0-3 0-0 0-0	M-A 0 3-4 3-3 2-2 2-2 6-6 3-4 0-0 1-2 0-0	DR DR T	OT PF 33 1 2 1 6 2 4 0 1 2 0 1 1 2 1 2 2 2 2	3 5 2 25 2 6 2 11 3 14 4 9 0 0 0 2 7 0 4	2 (0 0 2 2 3 2 2 1 2 2 1 0 1 1 3	0 3 0 0 0 2 3 3 4 2 0 0 0 1 3 3 3 2	BS BA 1 0 1 2 0 0 0 1 0 1 0 1 0 1 0 1 0 1 0 1	7 1st FG% 7 3PT' 6 FT% 1 2nd FG% 9 3PT' 1 1 57% 1 3rd FG% 3 3PT' 3 5 4th FG%	12-20 13-3 6-6 9-17 1-4 3-3 4-11 10-1 9-12 5-14	60 33 10 52 25 11 36 0
9 Meg Newman F 33 Jorie Allen F 10 Taylor Johnson-MatthewsG 11 Sumer Lee 30 Angelina Smith G 20 Shakara McCline 35 Emory Natt 3 Charlece Ohlaer 10 Haley Walker 11 Natiah Nelson	19:05 28:43 37:53 22:26 31:35 16:15 15:04 09:11 10:01 02:59 03:02	M-A M- 0-4 0- 8-17 0- 3-8 0- 0-3 0- 2-5 1- 1-5 0- 0-1 0- 2-4 2- 1-2 1-	M-A M-A 1-2 1 7-8 1 7-8 1 7-8 2 1-2 1 1-2 2 0-0 0 0-0 3 0-0 0 0-0 0 0 0-0 0 0 0-0 0 0 0-0 0 0-0 0 0-0 0 0-0 0-0 0 0-0	OR DR 2 3 2 1 0 2 0 3 0 0 2 1 1 2 0 2 0 1 0 0	TOT PF 5 4 3 3 2 1 3 3 0 2 3 4 3 4 2 2 1 0 0 0 0 1	5 0 1 0 0 0 0 0 0 0 0 0 0 0 0 0 0 0 0 0	1 1 23 3 13 2 1 1 6 1 2 1 0 0 6 0 3 2 0 0	2 1 5 4 6 3 0 1 0 0	1 0 0 1 1 0 1 0 0 0 1 0 0 0 1 0 0 0 0 0	BA +/- 0 -20 1 -22 0 -30 0 -19 3 -22 0 -19 1 -7 0 -5 0 0 0 -1	1st FG% 3PT% FT% 2nd FG% 3PT% FT% 3rd FG% 3PT% FT% 4th FG% 3PT% FT%	3-16 0-1 6-8 5-12 2-3 4-4 5-11 1-3 2-4 6-12 3-7 5-6	18.8% 0.0% 75% 41.7% 66.7% 100% 45.5% 33.3% 50% 50.0% 42.9% 83.3%		NO. Name 23 Aaliyah Moore 35 Madison Booker 44 Taylor Jones 3 Rofi Harmon 10 Shay Holle 00 Kyla Oldacre 7 Jordan Lee 1 Bryanna Preston 32 Ndjakalenga Mwenent 11 Justice Carlton	Min F 22:13 F 24:09 F 18:34 G 20:32 G 23:44 21:26 14:33 20:27	FG M-A 1-3 10-14 2-6 4-10 4-7 3-3 0-4 3-5 2-5 1-4	3P M-A 0-1 2-2 0-0 1-3 0-2 0-0 0-3 0-0 0-0 0-0	M-A 0 3-4 3-3 2-2 2-2 6-6 3-4 0-0 1-2 0-0	DR DR T	OT PF 33 1 2 1 6 2 4 0 1 2 0 1 1 2 1 2 2 2 3 2	3 5 2 25 2 6 2 11 3 14 4 9 0 0 2 7	2 (0 0 2 2 3 2 2 1 2 1 0 1 1 3	0 3 0 0 2 3 8 4 2 0 0 0 0 1 3 3 2 1	BS BA 1 0 1 2 0 0 0 1 0 1 0 1 0 1 0 1 0 1 0 1	7 1st FG% 7 3PT' 6 FT% 1 2nd FG% 9 3PT' 1 1 3rd FG% 3 3PT' 3 FT% 5 4th FG% 3 3PT'	12-20 6 1-3 6-6 9-17 6 1-4 3-3 4-11 6 0-1 9-12 5-14 6 1-3	600 333 111 522 255 111 366 0 0 ::
9 Meg Newman F 33 Jorie Allen F 10 Taylor Johnson-MatthewsG 11 Sumer Lee 30 Angelina Smith G 20 Shakara McCline 35 Emory Natt 3 Charlece Ohlaer 10 Haley Walker 11 Natiah Nelson	19:05 28:43 37:53 22:26 31:35 16:15 15:04 09:11 10:01 02:59 03:02	M-A M- 0-4 0- 8-17 0- 3-8 0- 0-3 0- 2-5 1- 1-5 0- 0-1 0- 2-4 2- 1-2 1- 0-0 0- 0-0 0-	M-A M-A 1-2 1 7-8 1 7-8 1 7-8 2 1-2 1 1-2 2 0-0 0 0-0 3 0-0 0 0-0 0 0 0-0 0 0 0-0 0 0 0-0 0 0-0 0 0-0 0 0-0 0-0 0 0-0	OR DR 2 3 2 1 0 2 0 3 0 0 2 1 1 2 0 2 0 1 0 0 0 0 0 0	TOT PF 5 4 3 3 2 1 3 3 0 2 3 4 3 4 2 2 1 0 0 0 0 1	5 3 6 2 7 1 5 3 6 0 6 0 6 0 6 0 6 0 6 0 6 0 6 0 6 0 6	1 1 1 23 3 13 2 1 1 1 6 1 2 1 0 0 6 0 3 2 0 0 0 1	2 1 5 4 6 3 0 1 0 0	SI BS 1 0 0 1 1 0 1 0 1 0 1 0 0 0 1 0 0 0 1 0 0 0 0	BA +/- 0 -20 1 -22 0 -30 0 -19 3 -22 0 -19 1 -7 0 -5 0 0 0 -1 0 -3	1st FG% 3PT% FT% 2nd FG% 3PT% FT% 3rd FG% 3PT% FT% 4th FG% 3PT% FT% GM FG%	3-16 0-1 6-8 5-12 2-3 4-4 5-11 1-3 2-4 6-12 3-7 5-6 19-51	18.8% 0.0% 75% 41.7% 66.7% 100% 45.5% 33.3% 50% 50.0% 42.9% 83.3% 37.3%		NO. Name 23 Aaliyah Moore 35 Madison Booker 41 Taylor Jones 3 Rori Harmon 10 Shay Holle 00 Kyla Oldacre 7 Jordan Lee 1 Bryama Preston 2 Ndjakalenga Mwenent	Min F 22:13 F 24:09 F 18:34 G 20:32 G 23:44 21:26 14:33 20:27 anda 17:47 13:47	FG M-A 1-3 10-14 2-6 4-10 4-7 3-3 0-4 3-5 2-5 1-4	3P M-A 0-1 2-2 0-0 1-3 0-2 0-0 0-3 0-0 0-0 0-0	M-A 0 3-4 3-3 2-2 2-2 6-6 3-4 0-0 1-2 0-0 0-0	OR DR TO 1 2 : 1 1 : 2 4 : 1 3 . 0 1 : 3 7 1 0 0 0 : 1 1 : 2 1 : 1 1 : 2 1 : 3 7 1	OT PF	3 5 2 25 2 6 2 11 3 14 4 9 0 0 2 7 0 4 1 2	2 0 3 0 0 2 2 3 2 2 1 2 2 1 0 1 1 3 0 0	0 3 0 0 2 3 3 4 2 0 2 0 2 0 1 3 3 2 1 0 0	BS BA 1 0 1 2 0 0 0 1 0 1 0 1 0 1 0 1 0 1 0 1	1st FG% 3PT* 6 FT% 1 2nd FG% 3PT* 1 2nd FG% 3PT* 1 3rd FG% 3PT* 3 FT% 3 FT% 4th FG% 3 3PT*	12-20 6 1-3 6-6 9-17 6 1-4 3-3 4-11 6 0-1 9-12 5-14 6 1-3 2-2	600 333 10 522 255 11 366 0 35 333 10
9 Meg Newman F 3 Jorie Alten F 0 Taylor Johnson-MatthewsG 11 Sumer Lee G 30 Angelina Smith G 20 Shakara McCline 35 Emory Rothater 1 Charlece Chater 1 Grace Carstensen 10 Haley Walker 11 Natlan Nelson 12 Ellery Minch Team	19:05 28:43 37:53 22:26 31:35 16:15 15:04 09:11 10:01 02:59 03:02 03:46	M-A M- 0-4 0- 8-17 0- 3-8 0- 0-3 0- 2-5 1- 1-5 0- 0-1 0- 2-4 2- 1-2 1- 0-0 0- 0-0 0- 2-2 2-	M-A	OR DR 2 3 2 1 0 2 0 3 0 0 2 1 1 2 0 2 0 1 0 0 0 0 0 0 3 4	TOT PF 5 4 3 3 2 1 3 3 0 2 3 4 2 2 1 0 0 0 0 1 0 0 7	FD T 3 6 2 7 1 5 5 6 0 1 0 0 1 0 0 1 0 0 1 0 1 0 1 0 1 0 1	1 1 23 3 13 2 1 1 1 6 1 2 1 0 0 6 0 3 2 0 0 0 1 6 0 0	2 1 5 4 6 3 0 1 0 0 0 0 0 0 3	SI BS 1 0 0 1 1 0 1 0 1 0 1 0 0 0 1 0 0 0 0 0	BA +/- 0 -20 1 -22 0 -30 0 -19 3 -22 0 -19 1 -7 0 -5 0 0 0 0 -1 0 -3 0 -2	1st FG% 3PT% FT% 2nd FG% 3PT% FT% 3PT% FT% 4th FG% 3PT% FT% GM FG% 3PT%	3-16 0-1 6-8 5-12 2-3 4-4 5-11 1-3 2-4 6-12 3-7 5-6 19-51 6-14	18.8% 0.0% 75% 41.7% 66.7% 100% 45.5% 33.3% 50% 50.0% 42.9% 83.3% 42.9%		NO. Name 23 Aaliyah Moore 35 Madison Booker 44 Taylor Jones 3 Roir Harmon 10 Shay Holle 00 Kyla Oldacre 7 Jordan Lee 1 Bryanna Preston 22 Ndjakalenga Mwenent 11 Justice Cartion 13 Jordana Codio	Min F 22:13 F 24:09 F 18:34 G 20:32 G 23:44 21:26 14:33 20:27 anda 17:47 13:47	FG M-A 1-3 10-14 2-6 4-10 4-7 3-3 0-4 3-5 2-5 1-4 0-1	3P M-A 0-1 2-2 0-0 1-3 0-2 0-0 0-3 0-0 0-0 0-0 0-0	M-A 0 3-4 3-3 2-2 2-2 6-6 3-4 0-0 1-2 0-0 0-0	0R DR TO 1 2 :: 11	or PF 3	FD IP 3 5 2 25 2 6 2 11 3 14 4 9 0 0 0 2 7 0 4 1 2 0 0 0 0 0 0 0	2 0 0 2 2 3 2 2 1 2 1 3 0 0 0 0	0 3 0 0 2 3 3 4 2 0 0 0 1 3 3 2 0 1	BS BA 1 0 1 2 0 0 0 3 1 0 0 0 1 0 1 0 1 0 0 0 0 0 0 0	7 1st FG% 7 3PT* 6 FT% 9 2nd FG% 9 1 FT% 1 5 3rd FG% 3PT* 5 3PT* 5 4th FG% 3 3PT* 6 3PT* 6 3PT* 6 3PT* 6 4th FG% 6 3PT* 7 FT% 6 GM FG%	12-20 6 1-3 6-6 9-17 6 1-4 3-3 4-11 6 0-1 9-12 5 1-4 6 1-3 2-2 30-62	600 333 110 522 255 111 366 00 357 337 110 488
9 Meg Newman F 33 Jorie Allen F 10 Taylor Johnson-MatthewsG 11 Sumer Lee G 30 Angelina Smith G 20 Shakara McCline 35 Emory Klatt 3 Charlece Ohlaeri 2 Grace Carstensen 10 Haley Walker 21 Natlath Nelson 12 Ellery Minch	19:05 28:43 37:53 22:26 31:35 16:15 15:04 09:11 10:01 02:59 03:02 03:46	M-A M- 0-4 0- 8-17 0- 3-8 0- 0-3 0- 2-5 1- 1-5 0- 0-1 0- 2-4 2- 1-2 1- 0-0 0- 0-0 0- 2-2 2-	M-A	OR DR 2 3 2 1 0 2 0 3 0 0 2 1 1 2 0 2 0 1 0 0 0 0 0 0 3 4	TOT PF 5 4 3 3 2 1 3 3 0 2 3 4 3 4 2 2 1 0 0 0 0 1	FD T 3 6 2 7 1 5 5 6 0 1 0 0 1 0 0 1 0 0 1 0 1 0 1 0 1 0 1	1 1 1 223 3 3 13 2 1 1 1 6 1 2 1 0 0 0 6 0 0 0 1 6 0 0 0 0 1 6 0 0 0 0	2 1 5 4 6 3 0 1 0 0 0 0 0 3	1 0 0 1 1 0 1 0 0 0 0 1 0 0 0 0 0 0 0 0	BA +/- 0 -20 1 -22 0 -30 0 -19 3 -22 0 -19 1 -7 0 -5 0 0 0 -1 0 -3 0 -2	1st FG% 3PT% FT% 2nd FG% 3PT% FT% 3rd FG% 3PT% FT% 4th FG% 3PT% FT% GM FG% 3PT% FT%	3-16 0-1 6-8 5-12 2-3 4-4 5-11 1-3 2-4 6-12 3-7 5-6 19-51 6-14 17-22	18.8% 0.0% 75% 41.7% 66.7% 100% 45.5% 33.3% 50% 50.0% 42.9% 83.3% 42.9% 77.3%		NO. Name 23 Aaliyah Moore 35 Madison Booker 41 Taylor Jones 3 Rori Harmon 10 Shay Holle 00 Kyla Oldacre 7 Jordan Lee 1 Bryanna Preston 32 Ndjakalenga Mwenent 11 Justice Carlton 13 Jordana Codio	Min F 22:13 F 24:09 F 18:34 G 20:32 G 23:44 21:26 14:33 20:27 anda 17:47 13:47	FG M-A 1-3 10-14 2-6 4-10 4-7 3-3 0-4 3-5 2-5 1-4 0-1	3P M-A 0-1 2-2 0-0 1-3 0-2 0-0 0-3 0-0 0-0 0-0 0-0	M-A 0 3-4 3-3 2-2 2-2 6-6 3-4 0-0 1-2 0-0 0-0	0R DR TO 1 2 : 1 1 1 2 : 1 1 1 2 : 1 1 1 3 : 0 1 1 3 7 1 1 1 1 1 1 1 1 1 1 1 1 1 1 1 1	or PF 3	FD IP 3 5 2 25 2 6 2 11 3 14 4 9 0 0 0 2 7 0 4 1 2 0 0 0 0 0 0 0	2 0 3 0 0 2 2 3 2 2 1 2 1 0 1 1 3 0 0 0 0	0 3 0 0 2 3 3 4 2 0 2 0 0 1 3 3 3 2 1 0 0 0 0	BS BA 1 2 0 1 2 0 0 0 3 2 1 2 1 0 0 0 1 1 0 0 0 1 1 0 0 0 0 1 1 0 0 0 0 0 1 0	7 1st FG% 3PT* 6 FT% 1 2nd FG% 3PT* 1 FT% 3 3rd FG% 3PT* 5 5 4th FG% 3PT* 5 6 3PT* 5 6 3PT* 6 6 3PT* 6 6 3PT* 6 6 3PT* 6 7 7 7 7 7 7 7 7 7 7 7 7 7 7 7 7 7 7	12-20 6 1-3 6-6 9-17 6 1-4 3-3 4-11 9-12 5 5-14 6 1-3 2-2 30-62 3-31	60 33 11 52 25 11 36 0 35 33 11 48 27
9 Meg Newman F 3 Jorie Alsen F 10 Taylor Johnson-MatthewsG 11 Sumer Lee 30 Angelina Smith G 30 Angelina Smith G 30 Shakara McCline 35 Emory Klatt 3 Charlece Ohlaeri 2 Grace Carstensen 10 Haley Walker 21 Natiath Nelson 12 Ellery Minch Team	19:05 28:43 37:53 22:26 31:35 16:15 15:04 09:11 10:01 02:59 03:02 03:46	M-A M- 0-4 0- 8-17 0- 3-8 0- 0-3 0- 2-5 1- 1-5 0- 0-1 0- 2-4 2- 1-2 1- 0-0 0- 0-0 0- 2-2 2-	M-A	OR DR 2 3 2 1 0 2 0 3 0 0 2 1 1 2 0 2 0 1 0 0 0 0 0 0 3 4	TOT PF 5 4 3 3 2 1 3 3 0 2 3 4 2 2 1 0 0 0 0 1 0 0 7	FD T 3 6 2 7 1 5 5 6 0 1 0 0 1 0 0 1 0 0 1 0 1 0 1 0 1 0 1	1 1 1 223 3 3 13 2 1 1 1 6 1 2 1 0 0 0 6 0 0 0 1 6 0 0 0 0 1 6 0 0 0 0	2 1 5 4 6 3 0 1 0 0 0 0 0 3	1 0 0 1 1 0 1 0 0 0 0 1 0 0 0 0 0 0 0 0	BA +/- 0 -20 1 -22 0 -30 0 -19 3 -22 0 -19 1 -7 0 -5 0 0 0 0 -1 0 -3 0 -2	1st FG% 3PT% FT% 2nd FG% 3PT% FT% 3rd FG% 3PT% FT% 4th FG% 3PT% FT% GM FG% 3PT% FT%	3-16 0-1 6-8 5-12 2-3 4-4 5-11 1-3 2-4 6-12 3-7 5-6 19-51 6-14 17-22	18.8% 0.0% 75% 41.7% 66.7% 100% 45.5% 33.3% 50% 50.0% 42.9% 83.3% 42.9%		NO. Name 23 Aaliyah Moore 35 Madison Booker 44 Taylor Jones 3 Roir Harmon 10 Shay Holle 00 Kyla Oldacre 7 Jordan Lee 1 Bryanna Preston 22 Ndjakalenga Mwenent 11 Justice Cartion 13 Jordana Codio	Min F 22:13 F 24:09 F 18:34 G 20:32 G 23:44 21:26 14:33 20:27 anda 17:47 13:47	FG M-A 1-3 10-14 2-6 4-10 4-7 3-3 0-4 3-5 2-5 1-4 0-1	3P M-A 0-1 2-2 0-0 1-3 0-2 0-0 0-3 0-0 0-0 0-0 0-0	M-A 0 3-4 3-3 2-2 2-2 6-6 3-4 0-0 1-2 0-0 0-0	0R DR TO 1 2 :: 11	or PF 3	FD IP 3 5 2 25 2 6 2 11 3 14 4 9 0 0 0 2 7 0 4 1 2 0 0 0 0 0 0 0	2 0 3 0 0 2 2 3 2 2 1 2 1 0 1 1 3 0 0 0 0	0 3 0 0 2 3 3 4 2 0 2 0 0 1 3 3 3 2 1 0 0 0 0	BS BA 1 0 1 2 0 0 0 3 1 0 0 0 1 0 1 0 1 0 0 0 0 0 0 0	7 1st FG% 7 3PT* 6 1 2nd FG% 9 3PT* 1 5T% 1 3rd FG% 3 3PT* 5 4th FG% 3 3PT* FT% 6 GM FG% 2 GM FG% 2 SPT*	12-20 1-3 6-6 9-17 5-14 5-14 6-13 9-12 5-14 1-3 2-2 30-62 3-3 3-11 20-23	600 333 10 522 255 11 366 00 355 333 10 488 277 87
9 Meg Newman F 3 Jorie Alten F 0 Taylor Johnson-MatthewsG 11 Sumer Lee G 20 Shakaran McCline 35 Emory Natt 3 Charlece Ohlaer 10 Haley Walker 11 Haley Walker 12 Ellery Minch Team Totals	19:05 28:43 37:53 22:26 31:35 16:15 15:04 09:11 10:01 02:59 03:02 03:46	M-A M-O-4 0-B-17 0-3-8 0-0-3 0-2-5 1-1-5 0-0-1 0-2-4 2-1-2 1-0-0-0 0-0 0-2-2 2-2 2-2 Po-51 6-1	M-A	OR DR 2 3 2 1 0 2 0 3 0 0 0 2 1 1 2 0 2 0 1 0 0 0 0 0 0 0 3 4 1 10 19	TOT PF 5 4 3 3 2 1 3 3 0 2 3 4 2 2 1 0 0 0 0 1 0 0 7	FD T 3 3 6 2 7 1 5 3 6 0 1 0 1 0 1 0 1 0 1 0 1 0 1 0 1 0 1 0	1 1 23 3 13 2 1 1 1 6 1 2 1 0 0 6 0 0 0 1 6 0 0 0 6 1 12 T	2 1 5 4 6 3 0 1 0 0 0 0 0 0 0 0 0 0 0 0 0 0 0 0 0	1 0 0 1 1 0 0 0 1 0 0 0 0 0 0 0 0 0 0 0	BA +/- 0 -20 1 -22 0 -30 0 -19 3 -22 0 -19 1 -7 0 -5 0 0 0 -1 0 -3 0 -2 5 -30 JIS::NONE	1st FG% 3PT% FT% 2nd FG% 3PT% FT% 3rd FG% 3PT% FT% 4th FG% 3PT% FT% GM FG% 3PT% FT%	3-16 0-1 6-8 5-12 2-3 4-4 5-11 1-3 2-4 6-12 3-7 5-6 19-51 6-14 17-22	18.8% 0.0% 75% 41.7% 66.7% 100% 45.5% 33.3% 50% 50.0% 42.9% 83.3% 42.9% 77.3%		NO. Name 23 Asilyah Moore 23 Asilyah Moore 24 Taylor Jones 3 Rosh Harmon 00 Kyla Oldacre 7 Jordan Les 1 Bryamra Preston 22 Nojka-lenga Mwenent 11 Justice Cartion 13 Jordana Codio Team Totals	Min F 22:109 F 18:34 G 20:32 G 23:44 21:26 14:33 20:27 anda 17:47 13:47 02:48	FG M-A 1-3 10-14 2-6 4-10 4-7 3-3 0-4 3-5 2-5 1-4 0-1	3P M-A 0-1 2-2 0-0 1-3 0-2 0-0 0-3 0-0 0-0 0-0 0-0	M-A (3-4) 3-3 2-2 2-2 6-6 3-4 0-0 1-2 0-0 0-0 0-0	0R DR TH 1 2 1 1 1 1 2 4 1 1 3 1 0 0 1 1 1 1 1 1 1 1 1 1 1 1 1 1	OT PF 3	FD IP 3 5 2 25 2 6 2 11 3 14 4 9 0 0 0 2 7 0 4 1 2 0 0 0 0 0 0 0	2 0 3 0 0 2 2 3 2 2 1 2 1 0 1 1 3 0 0 0 0	0 3 0 0 2 3 3 4 2 0 2 0 0 1 3 3 3 2 1 0 0 0 0	BS BA 1 2 0 1 2 0 0 0 3 2 1 2 1 0 0 0 1 1 0 0 0 1 1 0 0 0 0 1 1 0 0 0 0 0 1 0	7 1st FG% 7 3PT* 6 1 2nd FG% 9 3PT* 1 5T% 1 3rd FG% 3 3PT* 5 4th FG% 3 3PT* FT% 6 GM FG% 2 GM FG% 2 SPT*	12-20 6 1-3 6-6 9-17 6 1-4 3-3 4-11 9-12 5 5-14 6 1-3 2-2 30-62 3-31	600 333 10 522 255 11 366 00 355 333 10 488 277 87
9 Meg Newman F 3 Jorie Alten F 0 Taylor Johnson-MatthewsG 11 Sumer Lee G 20 Shakaran McCline 35 Emory Natt 3 Charlece Ohlaer 10 Haley Walker 11 Haley Walker 12 Ellery Minch Team Totals	19:05 28:43 37:53 22:26 31:35 16:15 15:04 09:11 10:01 02:59 03:02 03:46	M-A M-O-4 0-8-17 0-3-8 0-0-3 0-2-5 1-1-5 0-0-1 0-2-4 2-1-2 1-0-0 0-0-2-2 2-	M-A	OR DR 2 3 2 1 0 2 0 3 0 0 0 2 1 1 2 0 2 0 1 0 0 0 0 0 0 3 4 1 10 19	TOT PF 5 4 3 3 2 1 3 3 0 2 3 4 3 4 2 2 1 0 0 0 1 0 0 7 29 24	FD T 3 3 6 2 7 1 5 3 6 0 1 0 1 0 1 0 1 0 1 0 1 0 1 0 1 0 1 0	1 1 1 23 3 3 13 2 1 1 1 6 1 2 1 0 0 0 0 1 6 0 0 0 1 6 0 0 0 1 1 2 T T T T T T T T T T T T T T T T T	2 1 5 4 6 3 0 1 0 0 0 0 0 0 0 0 0 0 0 0 0 0 0 0 0	1 0 0 1 1 0 0 0 1 0 0 0 0 0 0 0 0 0 0 0	BA +/- 0 -20 1 -22 0 -30 0 -19 3 -22 0 -19 1 -7 0 -5 0 0 0 0 -1 0 -3 0 -2 style="border-color: blue;"> 1 -7 0 -5 0 0 0 -1 0 -3 0 -2	1st FG% 3PT% FT% 2nd FG% 3PT% FT% 3rd FG% 3PT% FT% 4th FG% 3PT% FT% GM FG% 3PT% FT%	3-16 0-1 6-8 5-12 2-3 4-4 5-11 1-3 2-4 6-12 3-7 5-6 19-51 6-14 17-22	18.8% 0.0% 75% 41.7% 66.7% 100% 45.5% 33.3% 50% 50.0% 42.9% 83.3% 42.9% 77.3%		NO. Name 23 Aallyah Moore 35 Madison Booker 44 Taylor Jones 3 Roif Harmon 10 Shay Holle 00 Kyla Oldacre 7 Jordan Lee 1 Bryanna Preston 22 Ndjakalenga Mwenent 11 Justice Carlton 13 Jordana Codio Team Totals	Min F 22:109 F 18:34 G 20:32 G 23:44 21:26 14:33 20:27 anda 17:47 13:47 02:48	FG M-A 1-3 10-14 2-6 4-10 4-7 3-3 0-4 3-5 2-5 1-4 0-1	3P M-A 0-1 2-2 0-0 1-3 0-2 0-0 0-3 0-0 0-0 0-0 0-0 0-0	M-A (3-4 3-3 2-2 2-2 6-6 3-4 0-0 1-2 0-0 0-0 0-0 20-23	0R DR TH 1 2 1 1 1 1 2 4 1 1 3 0 0 1 1 1 1 1 1 1 1 1 1 1 1 1 1 1	OT PF 3	3 5 2 25 2 6 2 11 3 14 4 9 0 0 2 7 0 4 1 2 0 0 0 19 83	2 (0 0 2 2 3 2 2 1 2 2 1 0 1 1 3 0 (0 0 (0 13 1.	0 3 0 0 0 2 3 3 4 2 0 0 2 0 0 1 3 3 2 1 1 0 0 0 0 0 0 0 0 0 0 0 0 0 0 0 0 0	BS BA 1 2 0 1 2 0 0 0 3 2 1 2 1 0 0 0 1 1 0 0 0 1 1 0 0 0 0 1 1 0 0 0 0 0 1 0	7 1st FG% 7 3PT* 6 1 2nd FG% 9 3PT* 1 5T% 1 3rd FG% 3 3PT* 5 4th FG% 3 3PT* FT% 6 GM FG% 2 GM FG% 2 SPT*	12-20 1-3 6-6 9-17 5-14 5-14 6-13 9-12 5-14 1-3 2-2 30-62 3-3 3-11 20-23	600 333 10 522 255 11 366 00 355 333 10 488 277 87
9 Meg Newman F 33 Jorie Allen F 10 Taylor Johnson-MatthewsG 11 Sumer Lee G 30 Angelina Smith G 20 Shakaran McCline 35 Emory Notat 3 Charlece Ohiaeri 2 Grace Carstensen 10 Haley Walker 21 Natiah Nelson 12 Ellery Minch Team Totals UT Biggest lead 35 (4 th 3.58) 0 35 (4 th 3.58) 0	19:05 28:43 37:53 22:26 31:35 16:15 15:04 09:11 10:01 02:59 03:02 03:46	M-A M- 0-4 0- 8-17 0- 3-8 0- 0-3 0- 2-5 1- 1-5 0- 0-1 0- 2-4 2- 1-2 1- 0-0 0- 2-2 2- 9-51 6-1	M-A	OR DR 2 3 2 1 0 2 0 3 0 0 2 1 1 2 0 2 0 1 0 0 0 0 0 1 0 1 0 1 0 1 0 1 0 1 0 1	TOT PF 5 4 3 3 2 1 3 3 0 2 3 4 3 4 2 2 1 0 0 0 1 0 0 7 29 24	3 6 2 7 1 5 3 6 0 2 6 0 6 0 6 0 6 0 6 0 6 0 6 0 6 0 6	1 1 1 23 3 13 2 1 1 1 6 1 1 2 1 0 0 0 0 1 6 0 0 0 0 0 0 0 0 0 0 0 0 0	2 1 5 4 6 3 0 1 0 0 0 0 0 0 0 0 3 2 5 eecchoic	1 0 0 1 1 0 0 0 0 0 0 0 0 0 0 0 0 0 0 0	BA +/- 0 -20 1 -22 0 -30 0 -30 0 -19 3 -22 0 -19 1 -7 0 -5 0 0 0 0 -1 0 0 -3 0 -2 5 -30 dis::NONE	1st FG% 3PT% FT% 2nd FG% 3PT% FT% 3rd FG% 3PT% FT% 4th FG% 3PT% FT% GM FG% 3PT% FT%	3-16 0-1 6-8 5-12 2-3 4-4 5-11 1-3 2-4 6-12 3-7 5-6 19-51 6-14 17-22	18.8% 0.0% 75% 41.7% 66.7% 100% 45.5% 33.3% 50% 50.0% 42.9% 83.3% 42.9% 77.3%		NO. Name 23 Aaliyah Moore 35 Madison Booker 44 Taylor Jones 3 Roif Harmon 10 Shay Holle 10 Shay	Min F 22:13 F 24:09 F 18:34 G 20:32 G 23:44 21:26 14:33 20:27 17:47 13:47 02:48 TEXA	FG M-A 1-3 10-14 2-6 4-10 4-7 3-3 0-4 3-5 2-5 1-4 0-1 30-62	3P M-A 0-1 2-2 0-0 1-3 0-2 0-0 0-3 0-0 0-0 0-0 0-0 3-11	M-A (3-4 3-3 2-2 2-2 6-6 3-4 0-0 1-2 0-0 0-0 0-0 20-23	0R DR TH 1 2 1 1 1 1 2 1 1 1 1 2 1 1 1 1 1 1 1	OT PF 3	3 5 2 25 2 6 2 11 3 14 4 9 0 0 2 7 0 4 1 2 0 0 0 19 83	2 (0 3 (0 0 2 2 3 2 2 1 2 2 1 1 3 0 (0 0 0 0 1 1 3 1 1 1 1 1 1 1 1 1 1 1 1 1	0 3 0 0 0 2 3 3 4 2 0 0 2 0 0 1 3 3 2 1 1 0 0 0 0 0 0 0 0 0 0 0 0 0 0 0 0 0	BS BA 1 2 0 1 2 0 0 0 5 2 1 2 0 1 1 0 0 0 1 1 0 0 0 0 1 1 0 0 0 0	7 1st FG% 7 3PT* 6 1 2nd FG% 9 3PT* 1 5T% 1 3rd FG% 3 3PT* 5 4th FG% 3 3PT* FT% 6 GM FG% 2 GM FG% 2 SPT*	12-20 1-3 6-6 9-17 5-14 5-14 6-13 9-12 5-14 1-3 2-2 30-62 3-3 3-11 20-23	600 333 10 522 255 11 366 00 355 333 10 488 277 87
9 Meg Newman F 3 Jorie Alsen F 0 Taylor Johnson-MatthewsG 11 Sumer Lee 30 Angelina Smith G 20 Shakara McCline 35 Ennory Klatt 3 Charlose Ohiaseri 2 Grace Carstensen 10 Haley Walker 21 Natiah Nelson 12 Ellery Minch Team Totats UT Biggest leed 35 (4 th 3.58) 0 Best Scoring Run 9 (3 rd 0.51) 2	19:05 28:43 37:53 22:26 31:35 16:15 15:04 09:11 10:01 02:59 03:02 03:46	M-A M-O-4 0-98-17 0-33-8 0-0-3 0-2-5 1-1-5 0-0-1 0-2-2-4 2-2-1-2 1-2 1-0-0 0-0-2-2 2-9-51 6-1	M-A	OR DR 2 3 2 1 0 2 0 3 0 0 2 1 1 2 0 2 0 1 0 0 0 0 0 1 1 2 1 1 2 1 1 2 0 1 0 0 0 0 0 0 0 0 0 0 0 0 0 0 0 0 0 0	TOT PF 5 4 3 3 2 1 3 3 0 2 3 4 3 4 2 2 1 0 0 0 0 1 0 0 7 29 24	FD T 3 3 6 2 7 1 5 3 6 0 1 0 1 0 1 0 1 0 1 0 1 0 1 0 1 0 1 0	1 1 1 23 3 13 2 1 1 1 6 1 1 2 1 0 0 0 0 1 6 0 0 0 0 0 0 0 0 0 0 0 0 0	2 1 5 4 6 3 0 1 0 0 0 0 0 0 0 0 0 0 0 0 0 0 0 0 0	1 0 0 1 1 0 0 0 0 0 0 0 0 0 0 0 0 0 0 0	BA +/- 0 -20 1 -22 0 -30 0 -30 0 -19 3 -22 0 -19 1 -7 0 -5 0 0 0 0 -1 0 0 -3 0 -2 5 -30 dis::NONE	1st FG% 3PT% FT% 2nd FG% 3PT% FT% 3rd FG% 3PT% FT% 4th FG% 3PT% FT% GM FG% 3PT% FT%	3-16 0-1 6-8 5-12 2-3 4-4 5-11 1-3 2-4 6-12 3-7 5-6 19-51 6-14 17-22	18.8% 0.0% 75% 41.7% 66.7% 100% 45.5% 33.3% 50% 50.0% 42.9% 83.3% 42.9% 77.3%		NO. Name 23 Aallyah Moore 23 Aallyah Moore 34 Taylor Jones 3 Roft Harmon 35 Roft Harmon 36 Roft Harmon 36 Roft Harmon 37 Mogkalenga Mwenent 11 Justice Cartion 31 Jordana Codio 3 Totals 3 Totals	Min F 22:13 F 24:09 F 18:34 G 20:32 G 23:44 21:26 11:33 20:27 02:48 TEXA (00) 42 (4 th 1 28) 10(1 st 4 28)	FG M-A 1-3 10-14 2-6 4-10 3-3 0-4 3-5 2-5 1-4 0-1 30-62	3P MA 0-1 2-2 0-0 1-3 0-2 0-0 0-0 0-0 0-0 0-0 0-0 0-0 0-0 0-0	M-A 0 3-4 3-3 2-2 2-2 6-6 3-4 0-0 1-2 0-0 0-0 0-0 20-23	PR DR TH	OT PF 33 1 1 2 1 1 6 2 4 4 0 1 1 2 2 0 1 1 2 2 2 3 3 2 0 0 1 4 4 1 37 14 1 4 1 5 7 1 4 1 1 5 7 1 4 1 1 5 7 1 4 1 1 1 1 1 1 1 1 1 1 1 1 1 1 1 1 1	FD IP 3 5 2 25 2 6 2 11 3 14 4 9 0 0 7 2 7 0 4 1 2 0 0 0 19 83	2 0 0 2 2 3 2 2 1 2 1 0 1 1 3 0 0 0 0 0 0 1 13 1 Tech	0 3 0 0 0 2 3 3 4 4 0 0 0 0 0 0 0 0 0 0 0 0 0 0 0 0	BS BA 1 0 1 2 0 0 0 0 0 0 0 0 0 0 0 0 0 0 0 0	7 1st FG% 7 3PT* 6 1 2nd FG% 9 3PT* 1 5T% 1 3rd FG% 3 3PT* 5 4th FG% 3 3PT* FT% 6 GM FG% 2 GM FG% 2 SPT*	12-20 1-3 6-6 9-17 5-14 5-14 6-13 9-12 5-14 1-3 2-2 30-62 3-3 3-11 20-23	600 333 10 522 255 11 366 00 355 333 10 488 277 87
9 Meg Newman F 33 Jorie Allen F 10 Taylor Johnson-Matthews G 11 Sumer Lee G 30 Angelina Smith G 20 Shakaran McCline 35 Emory Natt 3 Charlece Ohlaeri 2 Grace Canstensen 10 Haley Walker 21 Natiah Nelson 12 Ellery Minch Team Totals UT Biggest lead 35 (4th 3.58) 0 Best Scoring Run 9(3rd 0.51) 2 Lead Changes	19:05 28:43 37:53 22:26 31:35 16:15 15:04 09:11 10:01 02:59 03:02 03:46	M-A M-O-4 0-98-17 0-98	M-A O 1-2 1-7-8 1-7-8 1-7-8 1-2 1-2 1-2 2-0-0 0-0 0-0 0-0 0	OR DR 2 3 2 1 0 2 0 3 0 0 2 1 1 2 0 2 0 1 0 0 0 0 0 0 0 0 0 0 0 0 0 0 0 0 0 0	TOT PF 5 4 3 3 2 1 3 3 0 2 3 4 2 2 1 0 0 0 0 1 0 0 7 29 24 DPU 22 24 5	3 3 6 2 7 1 5 3 6 0 2 6 0 6 0 6 0 6 0 6 0 6 0 6 0 6 0 6	1 1 1 223 3 3 2 1 1 1 6 6 1 1 2 2 1 0 0 0 0 0 0 0 0 0 0 0 0 0 0 0	2 1 1 5 4 6 6 3 0 1 1 0 0 0 0 3 3 25 echnical did 3rd 0 26	S	BA */- 0 -20 1 -22 0 -30 0 -30 0 -19 3 -22 0 -19 1 -7 0 -5 0 0 -1 0 -3 0 -2 5 -30 uls::NONE	1st FG% 3PT% FT% 2nd FG% 3PT% FT% 3rd FG% 3PT% FT% 4th FG% 3PT% FT% GM FG% 3PT% FT%	3-16 0-1 6-8 5-12 2-3 4-4 5-11 1-3 2-4 6-12 3-7 5-6 19-51 6-14 17-22	18.8% 0.0% 75% 41.7% 66.7% 100% 45.5% 33.3% 50% 50.0% 42.9% 83.3% 42.9% 77.3%		NO. Name 23 Aaliyah Moore 35 Madison Booker 44 Taylor Jones 3 Roif Harmon 10 Shay Holle 10 Shay	Min F 22:13 F 24:09 F 18:34 G 20:32 G 23:44 21:26 14:33 20:27 17:47 13:47 02:48 TEXA	FG M-A 1-3 10-14 2-6 4-10 3-3 0-4 3-5 2-5 1-4 0-1 30-62	3P MA 0-1 2-2 0-0 1-3 0-2 0-0 0-0 0-0 0-0 0-0 0-0 0-0 0-0 0-0	M-A (3-4 3-3 2-2 2-2 6-6 3-4 0-0 1-2 0-0 0-0 0-0 20-23	PR DR TH	OT PF 3	3 5 2 25 2 6 2 11 3 14 4 9 0 0 2 7 0 4 1 2 0 0 0 19 83	2 0 0 2 2 3 2 2 1 2 1 0 1 1 3 0 0 0 0 0 0 1 13 1 Tech	0 3 0 0 0 2 3 3 4 4 0 0 0 0 0 0 0 0 0 0 0 0 0 0 0 0	BS BA 1 2 0 1 2 0 0 0 2 1 1 0 0 0 1 1 0 0 0 0	7 1st FG% 7 3PT* 6 1 2nd FG% 9 3PT* 1 5T% 1 3rd FG% 3 3PT* 5 4th FG% 3 3PT* FT% 6 GM FG% 2 GM FG% 2 SPT*	12-20 1-3 6-6 9-17 5-14 5-14 6-13 9-12 5-14 1-3 2-2 30-62 3-3 3-11 20-23	600 333 10 522 255 11 366 00 355 333 10 488 277 87
9 Meg Newman F 3 Jorie Alsen F 0 Taylor Johnson-MatthewsG 11 Sumer Lee 30 Angelina Smith G 20 Shakara McCine 35 Ennory Klatt 2 Grace Carstensen 10 Haley Walker 21 Natiah Nelson 12 Ellery Minch Team Totals UT Biggest lead 35 (4 th 3.58) 0 Best Scoring Run 9(3 th 0.51) 1 Lead Changes 0 Times Tied	19:05 28:43 37:53 22:26 16:15 15:04 09:11 10:01 02:59 03:02 03:46	M-A M-O-4 0-8-17 0-3-8-0-0-3 0-2-5 1-1-5 0-0-1 0-0-2-4 2-1-2 1-0-0 0-0-2-2 2-1-2 1-2 1-0-0 0-0-0 0-0-0-1-1 0-1 0-1 0-1 0-1 0	M-A	OR DR 2 3 2 1 0 2 0 3 0 0 0 2 1 1 2 0 2 0 1 0 0 0 0 0 0 0 3 4 1 10 19 UT 29 nce 22 14	TOT PF 5 4 3 3 2 1 3 3 0 2 3 4 2 2 1 0 0 0 0 1 0 0 7 29 24 DPU 22 24 5 6	3 3 6 2 7 1 5 3 6 0 2 6 0 6 0 6 0 6 0 6 0 6 0 6 0 6 0 6	1 1 1 23 3 13 2 1 1 1 6 1 1 2 1 0 0 0 0 1 6 0 0 0 0 0 0 0 0 0 0 0 0 0	2 1 1 5 4 6 6 3 0 1 1 0 0 0 0 3 3 25 echnical did 3rd 0 26	S	BA */- 0 -20 1 -22 0 -30 0 -30 0 -19 3 -22 0 -19 1 -7 0 -5 0 0 -1 0 -3 0 -2 5 -30 uls::NONE	1st FG% 3PT% FT% 2nd FG% 3PT% FT% 3rd FG% 3PT% FT% 4th FG% 3PT% FT% GM FG% 3PT% FT%	3-16 0-1 6-8 5-12 2-3 4-4 5-11 1-3 2-4 6-12 3-7 5-6 19-51 6-14 17-22	18.8% 0.0% 75% 41.7% 66.7% 100% 45.5% 33.3% 50% 50.0% 42.9% 83.3% 42.9% 77.3%		NO. Name 23 Asilyah Moore 34 Asilyah Moore 34 Taylor Jones 3 Roft Harmon 35 Roft Harmon 36 Roft Harmon 36 Roft Harmon 37 Roft Harmon 37 Roft Harmon 38 Rof	Min F 22:13 F 24:09 F 18:34 6 20:32 G 23:44 21:26 14:33 17:47 13:47 02:48 TEXA 00) 42 (4 th 1 0 0	FG M-A 1-3 10-14 2-6 4-10 4-7 3-3 0-4 3-5 1-4 0-1 30-62 SS F F F F F F F F F F F F F F F F F F	3P MA 0-1 2-2 0-0 1-3 0-2 0-0 0-0 0-0 0-0 0-0 0-0 0-0 0-0 0-0	M-A 0 3-4 3-3 2-2 2-2 2-2 6-6 3-4 0-0 1-2 0-0 0-0 0-0 0-0 20-23 1	DR DR TO	OT PF 3 1 2 1 6 2 4 0 1 2 6 1 7 1 7 1 7 1 7 1 7 1 7 1 7 1 7 1 7 1 7	7 Per Per TSL	2 0 0 0 2 2 3 2 2 2 1 2 2 1 1 3 0 0 0 0 0 0 0 0 0 0 0 0 0 0 0 0 0	0 S1 0 3 0 0 2 3 8 4 2 0 2 0 0 0 1 3 8 2 0 0 0 0 1 3 8 2 1 0 0 0 1 13 1 13	BS BA 1 0 1 2 0 0 0 3 1 0 2 0 0 1 1 0 0 0 0 1 1 0 0 0 0 1 1 0 0 0 0 1 1 0 0 0 0 0 0 1 0	7 1st FG% 7 3PT* 6 1 2nd FG% 9 3PT* 1 5T% 1 3rd FG% 3 3PT* 5 4th FG% 3 3PT* FT% 6 GM FG% 2 GM FG% 2 SPT*	12-20 1-3 6-6 9-17 5-14 5-14 6-13 9-12 5-14 1-3 2-2 30-62 3-3 3-11 20-23	600 333 10 522 255 11 366 00 355 333 10 488 277 87
9 Meg Newman F 33 Jorie Allen F 10 Taylor Johnson-Matthews G 11 Sumer Lee G 30 Angelina Smith G 20 Shakaran McCline 35 Emory Natt 3 Charlece Ohlaeri 2 Grace Canstensen 10 Haley Walker 21 Natiah Nelson 12 Ellery Minch Team Totals UT Biggest lead 35 (4th 3.58) 0 Best Scoring Run 9(3rd 0.51) 2 Lead Changes	19:05 28:43 37:53 22:26 31:35 16:15 15:04 09:11 10:01 02:59 03:02 03:46	M-A M-O-4 0-98-17 0-98	M-A	OR DR 2 3 2 1 0 2 0 3 0 0 2 1 1 2 0 2 0 1 0 0 0 0 0 0 0 0 0 0 0 0 0 0 0 0 0 0	TOT PF 5 4 3 3 2 1 3 3 0 2 3 4 2 2 1 0 0 0 0 1 0 0 7 29 24 DPU 22 24 5 6	3 3 6 2 7 1 5 3 6 0 2 6 0 6 0 6 0 6 0 6 0 6 0 6 0 6 0 6	1 1 1 223 3 3 2 1 1 1 6 6 1 1 2 2 1 0 0 0 0 0 0 0 0 0 0 0 0 0 0 0	2 1 1 5 4 6 6 3 0 1 1 0 0 0 0 3 3 25 echnical did 3rd 0 26	S	BA */- 0 -20 1 -22 0 -30 0 -30 0 -19 3 -22 0 -19 1 -7 0 -5 0 0 -1 0 -3 0 -2 5 -30 uls::NONE	1st FG% 3PT% FT% 2nd FG% 3PT% FT% 3rd FG% 3PT% FT% 4th FG% 3PT% FT% GM FG% 3PT% FT%	3-16 0-1 6-8 5-12 2-3 4-4 5-11 1-3 2-4 6-12 3-7 5-6 19-51 6-14 17-22	18.8% 0.0% 75% 41.7% 66.7% 100% 45.5% 33.3% 50% 50.0% 42.9% 83.3% 42.9% 77.3%		No. Name 23 Aaliyah Moore 35 Madison Booker 35 Madison Booker 36 Madison Booker 37 Madison Booker 38 Madison Booker 38 Madison Booker 38 Madison Booker 38 Madison Booker 39 Madison Booker 39 Madison Booker 39 Madison Booker 30 Madis	Min F 22:13 F 24:09 F 18:34 6 20:32 G 23:44 21:26 14:33 17:47 13:47 02:48 TEXA 00) 42 (4 th 1 0 0	FG M-A 1-3 10-14 2-6 4-10 4-7 3-3 0-4 3-5 1-4 0-1 30-62 SS F F F F F F F F F F F F F F F F F F	3P MA 0-1 2-2 0-0 1-3 0-0 0-0 0-0 0-0 3-11 :	M-A 0 3-4 3-3 2-2 2-2 2-2 6-6 3-4 0-0 1-2 0-0 0-0 0-0 0-0 20-23 1	PR DR TO	OT PF 33 1 2 1 6 2 4 0 1 2 2 2 3 2 2 3 2 7 14 57 14 57 14 57 14 57 14 57 14 57 14 57 14 57 14 57 57 57 57 57 57 57 5	7 Per Per TSL	2 0 0 0 2 2 3 2 2 2 1 2 2 1 1 3 0 0 0 0 0 0 0 0 0 0 0 0 0 0 0 0 0	0 S1 0 3 0 0 2 3 8 4 2 0 2 0 0 0 1 3 8 2 0 0 0 0 1 3 8 2 1 0 0 0 1 13 1 13	BS BA 1 0 1 2 0 0 0 0 0 0 0 0 0 0 0 0 0 0 0 0	7 1st FG% 7 3PT* 6 1 2nd FG% 9 3PT* 1 5T% 1 3rd FG% 3 3PT* 5 4th FG% 3 3PT* FT% 6 GM FG% 2 GM FG% 2 SPT*	12-20 1-3 6-6 9-17 5-14 5-14 6-13 9-12 5-14 1-3 2-2 30-62 3-3 3-11 20-23	60 33 10 52 25 10 36 0 7 35 33 10 48 27 87

Game 5 vs. New Mexico State W, 90-50

Game 6 vs. Butler W, 94-59



Game 7 vs. West Virginia W, 78-73

