

- NOTRE DAME IN CAPITAL ONE ORANGE BOWL

 OPENING KICK: No. 6 seed Penn State faces No. 7 seed Notre Dame in a College Football Playoff semifinal
- game in the Capital One Orange Bowl at Hard Rock Stadium in Miami, Fla. on Thursday, January 9. Kickoff is set for 7:30 p.m. on ESPN.
- SERIES HISTORY: Penn State meets Notre Dame for the 20th time in program history. The series is even at 9-9-1. The Nittany Lions and the Fighting Irish meet in a bowl game for the second time. The two teams previously played in the 1976 Gator Bowl, a 20-9 win by Notre Dame. In the last matchup in 2007, Penn State won 31-10. PSU held Notre Dame to 0 rushing yards on 26 attempts and 144 total yards, while Derrick Williams scored on a 78-yard punt return.
- SINGLETON, ALLEN REACH 1,000 RUSHING YARDS: In Penn State's 31-14 win over Boise State, Kaytron Allen (1,026 yards) and Nicholas Singleton (1,015) both went over 1,000 rushing yards on the season. They became the first Penn State duo to rush for 1,000 yards in the same season. Allen and Singleton is the first Big Ten duo since Iowa's Akrum Wadley (1,081) and Leshun Daniels Jr. (1,058) in 2016 and the ninth Big Ten running back duo to run for 1,000 yards in the same season. Allen and Singleton is the only running back duo with 1,000 rushing yards in the FBS this season.
- TAKEAWAYS: After recording three interceptions against SMU in its CFP first round game, Penn State followed up with four takeaways against Boise State. In the first quarter, Kobe King forced a fumble along the sideline, which was recovered by Zakee Wheatley. The fourth quarter featured three interceptions, starting with a pick by Wheatley, who returned it 28 yards to help him earn Fiesta Bowl Defensive Player of the Game honors. CB Zion Tracy secured an interception with 3:44 left in the game and S Tyrece Mills tallied an interception in the end zone to stop Boise State's final drive of the game. Mills' interception was one of PSU's three red-zone stops in the fourth quarter.
- THE OPPOSITION: Notre Dame is the No. 7 seed in the College Football Playoff and earned a quarterfinal win, 23-10 over No. 2 seed Georgia, in the Allstate Sugar Bowl. The Fighting Irish are 13-1 overall this season. Riley Leonard threw for 90 yards and a touchdown, while rushing for 80 yards. Jayden Harrison returned a kickoff 98 yards for a touchdown. On defense, Notre Dame held Georgia to 62 rushing yards and collected nine tackles for loss.

TABLE OF CONTENTS

	/National Polls/This Day in History
Page 3 Opponent T	racker/B1G Standings/Media Info
Page 4-7	Head Coach James Franklin
Page 8Notre Dan	ne Scouting Report/Series History
Page 9	Bowl Notes/Bowl History
Page 10-15	Team Notes
Page 16-29	Position Notes
16	Tyler Warren
18-19	Drew Allar
20-22	Nicholas Singleton/Kaytron Allen

	Dani Dennis-Sutton
27	Abdul Carter/Kobe King
28	Jaylen Reed
29	Riley Thompson
Page 30-33	. Numerical Roster/Alphabetical Roster
Page 34-37	Records Watch
Page 38-42	Game Recaps
Page 43	Bowl Opponents/Bowl Destinations/
-	Bowls in NFL Stadiums
Page 44	

RUSHING	Penn State: #13		201 for 1,026 yds (68.4 ypg; 5.1 ypc), 8 TD
	Notre Dame: #4	Jeremiyah Love	148 for 1,076 yds (76.9 ypg; 7.3 ypc), 16 TD
PASSING	Penn State: #15	Drew Allar 250-	of-371 (67.4 %), 3,192 yds (212.8 ypg), 24 TD/7 INT, 78.1 QBR
FASSING	Notre Dame: #13	Riley Leonard	232-of-349 (66.5 %), 2,383 yds (170.2 ypg), 18 TD/6 INT, 77.5 QBR
RECEIVING	Penn State: #44	Tyler Warren	98 for 1,158 yds (77.2 ypg; 11.8 ypc), 8 TD
RECEIVING	Notre Dame: #5	Beaux Collins	37 for 458 yds (32.7 ypg; 12.4 ypc), 3 TD
TACKLES	Penn State: #1	Jaylen Reed	92 TT, 6.0 TFL, 2.5 SK, 3 INT (1 TD), 1 FF, 1 FR, 3 PBU, 1 QBH
IACKLES	Notre Dame: #24	Jack Kiser	75 TT, 4.0 TFL, 2 SK, 2 FF, 2 FR, 1 PBU, 3 QBH
SACKS	Penn State: #11	Abdul Carter	63 TT, 21.5 TFL, 11 SK, 2 FF
SACKS	Notre Dame: #99	Rylie Mills	37 TT, 8.5 TFL, 7.5 SK

RANKINGS COMPARISON

PSU	FBS	B1G	Stat	IND	FBS	ND
47.0	15	3	3rd Down Offense Pct.	3	80	39.0
34.8	30	4	3rd Down Defense Pct.	2	5	29.9
67.6	9	5	Completion Pct.	1	15	66.2
187.9	27	7	Passing Defense	1	5	167.4
234.1	58	8	Passing Offense	4	108	189.1
78.1	15	4	Starting Quarterback QBR	1	17	77.5
21.2	46	7	Kičk Return Avg.	2	23	23.9
6.2	89	15	Punt Return Avg.	4	104	5.5
68.4	4	2	Red Zone Defense	1	5	68.6
88.7	30	5	Red Zone Offense	4	87	81.8
100.9	8	5	Rushing Defense	1	34	127.9
202.2	18	1	Rushing Offense	1	11	217.5
15.8	7	3	Scoring Defense	1	2	13.6
33.7	24	4	Scoring Offense	1	4	37.7
2.60	33	5	Defensive Sacks Per Game	1	28	2.64
1.27	23	4	Sacks Allowed Per Game	2	24	1.29
30:24	54	9	Time of Possession	3	57	30:22
288.8	6	4	Total Defense	1	8	295.4
436.3	25	3	Total Offense	2	49	406.6
+10	21	4	Turnover Margin Explosive Play Offense Pct.	1	3	+18
16.92	6	2	Explosive Play Offense Pct.	1	76	12.81
11.43	30	7	Explosive Play Defense Pct.	1	6	9.80

PROGRAM NOTES

RECENT SUCCESS

Since 2016, Penn State holds a .748 winning percentage, with a record of 87-29, the eighth-best winning percentage among Power Four programs. Penn State has won at least nine games in six of the last eight seasons and has 10 wins in each of the last three seasons.

ACADEMIC EXCELLENCE

A total of 650 of Penn State football student-athletes have earned Academic All-Big Ten honors since 1993 for owning at least a 3.0 grade point average and being a letterwinner.

ONE OF NATION'S TOUGHEST HOME VENUES

Penn State owns a superlative 323-82 (.798) record inside Beaver Stadium, the nation's second-largest facility, which opened in 1960 and has a capacity of 106,572. The Nittany Lions are 52-10 in Beaver Stadium since 2016, an .839 winning percentage, the eighth-best home record among Power Four teams.

QUICK FACTS

UNIVERSITY

NAME	The Pennsylvania State University
LOCATION	University Park, Pa.
FOUNDED	
ENROLLMENT	
NICKNAME	Nittany Lions
COLORS	Blue & White
CONFERENCE	Big Ten
DIVISION	NCAA Division I
STADIUM	Beaver Stadium (106,572)
STADIUM SURFACE	Natural Grass
PRESIDENT	Dr. Neeli Bendapudi
V.P. FOR INTERCOLLEGIATE A	THLETICSDr. Patrick Kraft
HEAD COACH	James Franklin (11th Season)
FOOTBALL OFFICE	
TICKET OFFICE	1-800-NITTANY

FOOTBALL HISTORY

FIRST YEAR	
ALL-TIME RECORD (135th Season)	
	7th in victories
ALL-TIME BIG TEN RECORD (29th Season)	
ALL-TIME BOWL/CFP RECORD	
	h in bowl/CFP victories
BOWL/CFP GAME APPEARANCES	
	bowl/CFP appearances
BEAVER STADIUM RECORD	

ASSISTANT COACHES

TERRY M. SMITH Penn State; 1991
Associate Head Coach/
Defensive Recruiting Coordinator/Cornerbacks (11th Season)
JA'JUAN SEIDER
Assistant Head Coach/
Co-Offensive Coordinator/Running Backs (7th Season)
TOM ALLEN
ANDY KOTELNICKI
JUSTIN LUSTIGBucknell; 2000
Special Teams Coordinator/Outside Linebackers/Nickels (2nd Season)
TY HOWLE
ANTHONY POINDEXTER
Co-Defensive Coordinator/Safeties (4th Season)
DEION BARNES Penn State; 2014
Defensive Line (2nd Season)
MARQUES HAGANS
Offensive Recruiting Coordinator/Wide Receivers (2nd Season)
PHIL TRAUTWEIN Florida; 2007
Offensive Line (5th Season)
CHUCK LOSEYVanderbilt; 2002
Assistant AD for Football Performance Enhancement (11th Season)

NATIONAL POLLS

PENN STATE IN THE POLLS CFP AP COACHES Date Preseason 8 9 Week 2 (9/3) 8 8 Week 3 (9/8) 8 7 Week 4 (9/15) 10 8 Week 5 (9/22) 9 8 Week 6 (9/29) 7 7 Week 7 (10/6) 4 5 Week 8 (10/13) 3 3 Week 9 (10/20) 3 3 Week 10 (10/27) _ 3 3 Week 11 (11/3, 5) 6 6 7 Week 12 (11/10, 12) 4 4 5 Week 13 (11/17, 19) 4 4 4 Week 14 (11/24, 26) 4 4 4 Week 15 (12/1, 3) 3 3 3 Week 16 (12/8) 5 4 5 **COLLEGE FOOTBALL PLAYOFF (FINAL)** 1. Oregon 13-0 2. Georgia 11-2 3. Texas 11-2 PENN STATE 4. 11-2

		11-2
5.	Notre Dame	11-1
6.	Ohio State	10-2
7.	Tennessee	10-2
8.	Indiana	11-1
9.	Boise State	12-1
10.	SMU	11-2
11.	Alabama	9-3
12.	Arizona State	11-2
13.	Miami	10-2
14.	Ole Miss	9-3
15.	South Carolina	9-3
16.	Clemson	10-3
17.	BYU	10-2
18.	lowa State	10-3
19.	Missouri	9-3
20.	Illinois	9-3
21.	Syracuse	9-3
22.	Ármy	11-1
23.	Colorado	9-3
24.	UNLV	10-3
25.	Memphis	10-2

		PRESS (12/8)	
1.	Oregon (62)	13-0	1550
2.	Georgia	11-2	1474
3.	Notre Dame	11-1	1398
4.	Texas	11-2	1346
5.	PENN STATE	11-2	1258
6.	Ohio State	10-2	1233
7.	Tennessee	10-2	1224
8.	Boise State	12-1	1108
9.	Indiana	11-1	1052
10.	Arizona State	11-2	1001
11.	Alabama	9-3	838
12.	SMU	11-2	837
13.	Clemson	10-3	827
14.	South Carolina	9-3	770
15.	Miami	10-2	697
16.	Ole Miss	9-3	680
17.	BYU	10-2	531
18.	lowa State	10-3	401
19.	Army	11-1	363
20.	Colorado	9-3	329
21.	Illinois	9-3	274
22.	Syracuse	9-3	234
23.	Missouri	9-3	228
24.	UNLV	10-3	144
25.	Memphis	10-2	132
Other	rs receiving votes: Tex	as A&M 75, Louisville 37, Duk	e 29, Kansa
Ctata	0 Marchall 0 ICII	0 Flavida F Ohia 2 Tulana	D Daulas D

State 9, Marshall 8, LSU 8, Florida 5, Ohio 2, Tulane 2, Baylor 2, Louisiana 1.

USA TODAY/AFCA COACHES (12/8)

1.	Oregon (54)	13-0	1	350
2.	Georgia	11-2	1	281
3.	Notre Dame	11-1	1	214
4.	Texas	11-2	1	178
5.	PENN STATE	11-2	1	080
6.	Tennessee	10-2	1	1069
7.	Ohio State	10-2	1	037
8.	Boise State	12-1		929
9.	Indiana	11-1		925
10.	Arizona State	11-2		856
11.	Alabama	9-3		749
12.	SMU	11-2		741
13.	Clemson	10-3		707
14.	South Carolina	9-3		668
15.	Ole Miss	9-3		631
16.	Miami	10-2		611
17.	BYU	10-2		423
18.	Army	11-1		361
19.	Iowa State	10-3		355
20.	Missouri	9-3		282
21.	Illinois	9-3		275
22.	Colorado	9-3		228
23.	Memphis	10-2		166
24.	UNLV	10-3		140
25.	Syracuse	9-3		129
Othor	rocaiving votos: Toxas A.R.M 50	Duko 40	Louisvillo 17	Kanca

Others receiving votes: Texas A&M 50, Duke 40, Louisville 17, Kansas State 16, Marshall 14, Ohio 8, Tulane 6, Louisiana 6, Jacksonville State 3, Georgia Tech 3, LSU 1, **Iowa 1**.

Big Ten teams in bold Penn State opponents in bold italics

Record: 4-3 Streak: W, 1 FTER 1/1 Date Bowl Result 1/2/1986 Fiesta No. 2 Penn State 14, No. 1 Miami 10 1/2/1995 Rose No. 2 Penn State 38, No. 12 Oregon 20 1/3/2006 Orange No. 3 Penn State 26, No. 22 Florida State 23 (3 OT) 1/2/2012 TicketCity No. 20 Houston 30, No. 24 Penn State 14 1/2/2016 TaxSlaver Georgia 24, Penn State 17 1/2/2017 Rose No. 9 USC 52, No. 5 Penn State 49 1/2/2023 Rose No. 9 Penn State 35, No. 10 Utah 21

THIS DAY IN HISTORY



RB Nicholas Singleton scored on an 87-yard run in Penn State's 35-21 win over Utah in the 2022 Rose Bowl Game.

2024

Rankings: CFP

OPPONENT TRACKER			BIG ST	B1G STANDINGS						
West Virginia (AUG. 31)	BOWLING GREEN (SEPT. 7)	KENT STATE (SEPT. 21)		BIG	TEN	1	OVERALL			
Vest Virginia (AUG. 31) Overall: 6-7 Big 12: 5-4 Frisco Bowl: L, 37-42, vs. No. 25 Memphis (11-2) WVUSports.com	Overall: 7-6 MAC: 6-2 68 Ventures Bowl: L, 31-38, vs. Arkansas State (8-5) BGSUFalcons.com	MAC: 0-8 Bowl/Playoffs: Idle KentStateSports.com	Oregon PENN STATE Indiana Ohio State	W-L 9-0 8-1 8-1 7-2	% 1.000 .889 .889 .778	W-L 13-1 13-2 11-2 12-2	% .929 .867 .846 .857	3-1 3-2 0-2 4-1	USA 3-1 3-2 1-2 4-1	
No. 20 ILLINOIS (SEPT. 28) Overall: 10-3 Big Ten: 6-3 Citrus Bowl: W, 21-17, vs. No. 15 South Carolina (9-4) FightingIllini.com	UCLA (OCT. 5) Overall: 5-7 Big Ten: 3-6 Bowl/Playoffs: Idle UCLABruins.com	USC (OCT. 12) Overall: 7-6 Big Ten: 4-5 Las Vegas Bowl: W, 35-31. Texas A&M (8-5) USCTrojans.com	Illinois Iowa Michigan Minnesota Rutgers USC Washington	6-3 6-3 5-4 5-4 4-5 4-5 4-5	.667 .545 .545 .444 .444 .444	10-3 8-5 8-5 7-6 7-6 6-7	.769 .615 .615 .615 .538 .538 .462	4-2 0-2 3-4 2-2 0-1 1-3 1-3	4-2 0-2 3-4 2-2 0-0 0-3 1-3	
Wisconsin (OCT. 26) Overall: 5-7 Big Ten: 3-6 Bowl/Playoffs: Idle UWBadgers.com	No. 6 OHIO STATE (NOV. 2) Overall: 12-2 Big Ten: 7-2 CFP Semifinal (Cotton): vs. No. 3 Texas (13-2) CFP Quarterfinal (Rose): W, 41-21, vs. No. 1 Oregon (13-1) Ohio State Buckeyes.com	WASHINGTON (NOV. 9) Overall: 6-7 Big Ten: 4-5 Sun Bowl: L, 34-35, vs. Louisville (9-4) GoHuskies.com	Nebraska Michigan State Wisconsin UCLA Northwestern Maryland	3-6 3-6 2-7 1-8	.333 .333 .333 .333 .222 .111	7-6 5-7 5-7 4-8 4-8	.538 .417 .417 .417 .250 .250	0-3 0-3 0-4 0-3 0-3 0-2	0-2 0-3 0-4 0-3 0-3 0-2	
Purdue (NOV. 16) Overall: 1-11 Big Ten: 0-9 Bowl/Playoffs: Idle PurdueSports.com	Minnesota (NOV. 23) Overall: 8-5 Big Ten: 5-4 Duke's Mayo Bowl: W, 24-10, vs. Virginia Tech (6-7) Gopher Sports.com	MARYLAND (NOV. 30) Overall: 4-8 Big Ten: 1-8 Bowl/Playoffs: Idle UMTerps.com	Purdue 0-9 .000 1 -11 .083 0-6 0-6 BIG TEN BOWL/CFP SCHEDULE (All Times Easter #5 Notre Dame 27, #8 Indiana 17 (CFP First Round) #4 Penn State 38, #10 SMU 10 (CFP First Round) #6 Ohio State 42, #7 Tennessee 17 (CFP First Round) Kansas State 44, Rutgers 41 (Rate Bowl)							
No. 1 Oregon (DEC. 7) Overall: 13-1 Big Ten: 9-0 GP Quarterfinal (Rose): L, 21-41, vs. No. 6 Ohio State (12-2) Oregon Sports.com	No. 10 SMU (DEC. 21) Overall: 11-3 ACC: 8-0 CFP First Round: L, 10-38, at No. 4 Penn State (12-2) SMUMustangs.com	No. 9 Boise State (DEC. 31) Overall: 12-2 MWC: 7-0 CFP Quarterfinal: L, 14-31, vs. No.4 Penn State (13-2) CFP First Round: Idle BroncoSports.com	USC 35, Texas A&M 31 (Las Vegas Bowl) Nebraska 20, Boston College 15 (Pinstripe Bowl) Missouri 27, Iowa 24 (Music City Bowl) Michigan 19, #11 Alabama 13 (ReliaQuest Bowl) Louisville 35, Washington 34 (Sun Bowl) #20 Illinois 21, #15 South Carolina 17 (Citrus Bowl) #4 Penn State 31, #3 Boise State 14 (CFP/Fiesta) #6 Ohio State 41, #1 Oregon 21 (CFP/Rose)							
No. 5 Notre Dame (JAN. 9) Overall: 13-1 CFP Semifinal (Orange): vs. No. 4 Penn State (13-2) CFP Quarterfinal (Sugar): W, 23-10, vs. No. 2 Georgia (11-3) Fighting Irish.com			Minnesota 24, Virginia Tech 10 (Duke's Mayo Bowl) Thursday, January 9 #4 Penn State vs. #5 Notre Dame (CFP/Orange), 7:30 p.m. (ESPN Friday, January 10 #6 Ohio State vs. #3 Texas (CFP/Cotton), 7:30 p.m. (ESPN)				n. (ESPN)			

Rankings: College Football Playoff

SERVICES			
	Senior Assoc. AD for	Strategic Communications:	Kris Petersen
nail: grk5016@psu.edu	Asst. AD for Footbal	l Communications:	Greg Kincaid
Twitter: @GoPSUGreg	Associate Directors:	John Hanna, Che	elsea Vielhauer
- mail: kap18@psu.edu Twitter: @GoPSUKris	Assistant Directors:	Julia Berett Aaron Gaberman, Matt Jackso	ta, Pat Donghia, n, Matt Jensen,
ail: prm5118@psu.edu		Paul Marboe, Matt Rudisi	ill, Nick Whitley
Twitter: @pmarboe33	Admin. Assistant:		Cristin Guiher
ail: mpr5529@psu.edu Twitter: @mrudy26	Strategic Communic Website:		814-865-1757 PSUsports.com
	Address: 101D I	Bryce Jordan Center, University Pa	ark, Pa., 16802
	nail: grk5016@psu.edu Twitter: @GoPSUGreg -mail: kap18@psu.edu Twitter: @GoPSUKris ail: prm5118@psu.edu Twitter: @pmarboe33 ail: mpr5529@psu.edu	Senior Assoc. AD for Asst. AD for Footbal Associate Directors: Assistant Directors: ail: prm5118@psu.edu Twitter: @pmarboe33 ail: mpr5529@psu.edu Twitter: @mrudy26	Senior Assoc. AD for Strategic Communications: nail: grk5016@psu.edu Twitter: @GoPSUGreg -mail: kap18@psu.edu Twitter: @GoPSUKris ail: prm5118@psu.edu Twitter: @pmarboe33 ail: mpr5529@psu.edu Twitter: @mrudy26 Senior Assoc. AD for Strategic Communications: Associate Directors: John Hanna, Che Assistant Directors: Julia Bereti Aaron Gaberman, Matt Jackso Paul Marboe, Matt Rudisi Admin. Assistant: Strategic Communications Office: Website: Gol

PENN STATE MEDIA CENTRAL

Notes, Flip Cards, Press Conference Video/Audio, etc. can be found by going to gopsusports.com/fbmedia.

For more stats/info, follow @PennStFBComms on Twitter.

COLLEGEPRESSBOX.COM

collegepressbox is the official media website for Division I football. Access and download game notes, quotes, statistics, media guides, headshots, logos and more for all FBS schools, conferences, postseason games, awards and the College Football Playoff. For access, please register for an account at collegepressbox.com/register.

SATURDAY	SUNDAY	MONDAY	TUESDAY	WEDNESDAY	THURSDAY	FRIDAY
James Franklin Press Conference noon	Defensive Player Press Conferences	No Availability	Coordinator, Player Press Conferences	Head Coaches Press Conference	vs. Notre Dame 7:30 p.m.	Updated Statistics Available 9 a.m.
Offensive Player Press Conferences	Practice Availability				ESPN/ Penn State Sports Network	GoPSUsports.com
	Game Notes Available on GoPSUsports.com				Hard Rock Stadium	

2024



FRANKLIN FILE

Born: February 2, 1972 Hometown: Langhorne, Pa. Wife: Fumi Daughters: Shola & Addison

Education:

Neshaminy High School, 1990 East Stroudsburg, 1995; B.S. in Psychology Washington State, 1999; M.A. in Educational Leadership

Playing Career:

East Stroudsburg; Quarterback, 1991-94

Coaching Experience

2014-pres.	Head Coach	Penn State
2011-13	Head Coach	Vanderbilt
2008-10	Asst HC/Off. Coord./QBs	Maryland
2006-07	Off. Coord./QBs	Kansas State
2005	Wide Receivers	Green Bay Packers
2000-04	Recruiting Coord./WRs	Maryland
1999	Wide Receivers	Idaho State
1998	Grad. Asst./Tight Ends	Washington State
1997	Wide Receivers	James Madison
1996	Grad. Asst./Secondary	East Stroudsburg
1995	Wide Receivers	Kutztown

CAREER RECORD

VANDERBILT

Year	Overall	Conf.	Final AP; Notes
2011	6-7	2-6	Liberty Bowl (L)
2012	9-4	4-4	No. 23; Music City Bowl (W)
2013	9-4	5-3	No. 20; BBVA Compass Bowl (W)
3 vrs	24-15	11-13	

PENN STATE

Year	Overall	Conf.	Final AP; Notes
2014	7-6	2-6	Pinstripe Bowl (W, OT)
2015	7-6	4-4	TaxSlayer Bowl (L)
2016	11-3	8-1	No. 7; Big Ten Champs, Rose Bowl (L)
2017	11-2	7-2	No. 8; Fiesta Bowl (W)
2018	9-4	6-3	No. 17; Citrus Bowl (L)
2019	11-2	7-2	No. 9; Cotton Bowl (W)
2020	4-5	4-5	
2021	7-6	4-5	Outback Bowl (L)
2022	11-2	7-2	No. 7; Rose Bowl (W)
2023	10-3	7-2	No. 13; Peach Bowl (L)
2024	13-2	8-1	CFP 1R (W), Fiesta Bowl, CFP QF (W)
10 yrs	101-41	64-33	

Bowls/CFP

10 yrs 101-41

CAREER		
Overall	Conf.	

13 yrs 125-56 75-46 Won 8, Lost 6

HEAD COACH JAMES FRANKLIN

CAREER AT A GLANCE

- Franklin was named the 16th head football coach in the storied history of the Nittany Lion program on January 11, 2014.
- He reached the 100 win milestone at Penn State in the Nittany Lions' CFP First Round game against SMU. Franklin reached 100 wins at Penn
 State in 141 games. He is one of seven FBS coaches with 100+ wins at their current school (Kirk Ferentz, Iowa; Dabo Swinney, Clemson; Mike
 Gundy, Oklahoma State; Kyle Whittingham, Utah; Troy Calhoun, Air Force; Kirby Smart, Georgia). Among current FBS coaches with 100+ wins
 at their current school, Franklin was the third-fastest to 100 wins behind only Smart (117) and Swinney (129).
- He is one of four current FBS head coaches (Dabo Swinney, Clemson; Bronco Mendenhall, Utah State; Kirby Smart, Georgia) to lead his teams
 to a bowl game in each of his first nine seasons as a head coach and one of four (Swinney; Mendenhall; Mike Gundy, Oklahoma State) to do
 so in 13 of their first 14 seasons.
- Franklin is one of three current Big Ten coaches (Ryan Day, Kirk Ferentz) to have won a Big Ten Championship and became the first African
 American head coach to win a Big Ten title after Penn State's 2016 victory.
- He joins Kirby Smart (Georgia) and Dabo Swinney (Clemson) as the only active coaches in college football to have won at least three New Year's Six or College Football Playoff games in their career.
- Franklin has led his teams to five Top 10 finishes (5 at Penn State) and nine Top 25 finishes (2 at Vanderbilt; 7 at Penn State).
- In the last nine seasons under Franklin, Penn State is one of four teams to rank in the top 12 of the CFP final rankings at least seven times, joining Alabama, Georgia and Ohio State.
- From 2016-19, Franklin led the Nittany Lions to three New Year's Six bowls 2016 (Rose), 2017 (Fiesta) and 2019 (Cotton), making Penn State one of eight teams to accomplish the feat during the four-year span. Penn State last went to three New Year's Six bowls in four years in 1980-83 (1980 Fiesta, 1982 Fiesta, 1983 Sugar).
- Franklin guided Penn State to back-to-back New Year's Six bowls in 2016 (Rose) and 2017 (Fiesta) for the first time since 1985 (Orange) and 1986 (Fiesta).
- From 2016-19, Franklin led Penn State to 42 wins, the most in program history for the Big Ten era, and 28 league wins, a program record.
- Franklin has 29 years of coaching experience at the collegiate and NFL level.
- In his first 13 years as a head coach, Franklin mentored 107 players who have gone on to the NFL ranks.
- Franklin is first all-time in total wins and winning percentage by an FBS African American head coach (minimum 80 wins).

NITTANY LIONS ON THE FIELD

- In 2023, Penn State posted a 10-win season for the second-straight year and reached the Chick-fil-A Peach Bowl after finishing 10th in the College Football Playoff Rankings. PSU put together one of its top defensive performances in school history, leading the country in sacks (49) and rushing defense (75.5), while finishing second in total defense (246.7), tackles for loss (111) and fewest first downs allowed (13.9) and third in scoring defense (13.5). The 49 sacks were a school record.
- Penn State defeated No. 8/7/10 Utah, 35-21, in the 109th Rose Bowl Game to cap off the 2022 season. The Nittany Lions reached the 11-win plateau for the 19th time in program history.
- Penn State earned a New Year's Day bowl berth against Arkansas in the Outback Bowl in 2021. With wins over No. 12/15 Wisconsin and No. 22/20 Auburn, Penn State tallied two wins over ranked teams within the first three games of the season for the first time in program history.
- In 2020, with the emergence of young skill players on offense, true freshmen accounted for 1,486 of Penn State's 3,873 total yards (38 percent), marking a school record for most combined scrimmage yards by true freshmen in a single season.
- Penn State earned its third 11-win season in four years with an 11-2 record in 2019, including a win over No. 17 Memphis in the Goodyear
 Cotton Bowl Classic. The Nittany Lions posted their fourth-straight top 12 finish in the final CFP rankings, coming in 10th, and were ranked
 ninth in the final Associated Press and Amway Coaches polls to earn their 25th AP Top 10 finish. Franklin was a finalist for the Paul "Bear"
 Bryant National Coach of the Year award for the second time at Penn State (2016) and third time in his head coaching career.
- In 2018, the Nittany Lions posted their third-straight season with at least nine wins with a 9-4 overall record, earning a berth in the VRBO Citrus Bowl. Penn State finished No. 12 in the final CFP rankings and No. 17 in the Associated Press and Amway Coaches polls.
- Penn State climbed as high as No. 2 in the rankings in 2017 and appeared in a second-straight New Year's Six bowl, earning a 35-28 win
 over No. 11 Washington in the PlayStation Fiesta Bowl. At 11-2, the Nittany Lions earned back-to-back 11-win seasons for the fifth time in
 program history and first time since 2008 and 2009. Penn State finished the season No. 8 in the Associated Press and Amway Coaches polls
 and No. 9 in the final CFP rankings.
- Penn State surged in 2016, winning nine consecutive games en route to the Big Ten Championship, a Rose Bowl berth and an 11-3 overall
 record. Penn State finished the season ranked No. 5 in the College Football Playoff rankings and No. 7 in the Associated Press and Amway
 Coaches polls. It was Penn State's highest finish in the polls since 2005. The Lions claimed their fourth overall Big Ten Championship and first
 outright title since 1994 with a thrilling, 38-31 comeback win over Wisconsin in the Big Ten Championship Game. Franklin was honored as
 Sporting News National Coach of the Year and the Woody Hayes National Coach of the Year, as well as the Dave McLain Big Ten Coach of the
 Year and Associated Press Big Ten Coach of the Year.
- Franklin guided the Nittany Lions to a 7-6 record in 2015 and a berth in the TaxSlayer Bowl.
- Franklin's first season in 2014 was bookended with a pair of thrilling victories for the Nittany Lions. It began with a final-play 26-24 victory
 over UCF in Dublin, Ireland, in Penn State's first-ever international game and ended with a comeback, a 31-30 overtime win over Boston
 College in the New Era Pinstripe Bowl in Yankee Stadium. Franklin became just the third Penn State coach to lead the team to at least seven
 wins in his first season, joining Dick Harlow (1915) and Bill O'Brien (2012), and he guided the Nittany Lions to a 4-0 start, joining Harlow as
 the only first-year Penn State coaches to win their initial four games.

NITTANY LIONS IN THE CLASSROOM

- The Nittany Lions posted their first 1,000 single-year APR in program history in 2018-19, topping the previous high of 993 in 2014-15.
- Olumuyiwa Fashanu (2023), Sean Clifford (2021) and Trace McSorley (2018) were selected as a National Football Foundation (NFF) Scholar-Athletes and finalists for the Campbell Trophy, known as the "Academic Heisman." They are the 18th, 19th and 20th Nittany Lions to be selected as an NFF Scholar-Athlete.
- In 2019, punter Blake Gillikin took home CoSIDA Academic All-America® first-team honors for the second-straight year to become the 12th two-time first-team selection in Penn State history. He graduated with a perfect 4.0 grade-point average in May.
- Gillikin's two first-team CoSIDA Academic All-America honors increase Penn State football's total to 67 honorees, which ranks second in Division I football history (FBS and FCS).
- Tyler Yazujian collected a berth on the CoSIDA Academic All-America® first team in 2016 after an appearance on the second team in 2015.
- A program-record 10 Nittany Lions were named 2020-21 Big Ten Distinguished Scholars, besting the previous mark of nine set a year earlier.

NITTANY LIONS IN THE COMMUNITY

- The Nittany Lions are active in the community, participating in activities such as Uplifting Athletes, THON, Pennsylvania Special Olympics Summer Games, State College Area Food Bank and Penn State Hershey Children's Hospital visits.
- In 2023 and 2024, Penn State Football partnered with Soles4Souls, whose mission is to turn unwanted shoes and clothing into opportunities, keeping them from going to waste and providing reliefs, creating jobs and empowering people to break the cycle of poverty.
- On June 15, 2020, Franklin was named to the Big Ten Anti-Hate and Anti-Racism Coalition.
- As part of the Cotton Bowl festivities in 2019, Franklin and his family made a \$10,000 financial commitment to the Dallas Children's Hospital.



BOWL/POSTSEASON GAMES AS A COACH

As a Head Coach:

2024 CFP - Semifinal (Orange Bowl)	PSU		vs. Notre Dame
2024 CFP - Quarterfinal (Fiesta Bowl)			
2024 CFP - First Round	PSU	W	
2023 Peach Bowl			
2023 Rose Bowl	PSU	W	
2022 Outback Bowl	PSU	L	
2019 Cotton Bowl	PSU	W	53-39
2019 Citrus Bowl			
2017 Fiesta Bowl	PSU	W	
2017 Rose Bowl	PSU	L	
2016 TaxSlayer Bowl	PSU	L	
2014 Pinstripe Bowl	PSU	W	31-30 (OT)
2014 BBVA Compass Bowl	VU	W	
2012 Music City Bowl			
2011 Liberty Bowl	VU	L	
As an Assistant Coach:			
2010 Military Bowl			
2008 Humanitarian Bowl	UMD	W	42-35
2006 Texas Bowl	KSU	L	37-10
2004 Gator Bowl			
2002 Orange Bowl	UMD	L	56-23
2002 Peach Bowl	UMD	W	30-3

COACHING HONORS

2019 Paul "Bear" Bryant Coach of the Year Finalist
2016 Sporting News National Coach of the Year
Maxwell Club Tri-State Coach of the Year
College Sports Madness National Coach of the Year
Eddie Robinson Coach of the Year Finalist
Paul "Bear" Bryant Coach of the Year Finalist
Associated Press Coach of the Year Finalist
George Munger College Coach of the Year Semifinalist
Big Ten Dave McClain Coach of the Year (media vote)
Associated Press Big Ten Coach of the Year
Athlon Sports Big Ten Coach of the Year
ECAC Division I FBS Coach of the Year
The Dodd Trophy Coach of the Week. (Oct. 24)
2012 Paul "Bear" Bryant Coach of the Year Finalist
,

ALL-AMERICANS AS A HEAD COACH

2024 Abdul Carter	. 1st Team (Unanimous Consensus)
Tyler Warren	1st Team
2023 Olumuyiwa Fashanu	
Chop Robinson	
2022 Olumuyiwa Fashanu	2nd Team
Kalen King	
Joey Porter Jr	2nd Team
2021 Jaquan Brisker	2nd Team
Arnold Ebiketie	2nd Team
Jordan Stout	2nd Team
Jahan Dotson	3rd Team
2019 Micah Parsons	1st Team (Consensus)
Pat Freiermuth	2nd Team
2017 Saquon Barkley	. 1st Team (Unanimous Consensus)
Mike Gesicki	2nd Team
2016 Saquon Barkley	3rd Team
2015 Carl Nassib	. 1st Team (Unanimous Consensus)
2014 Mike Hull	2nd Team
2013 Jordan Matthews	1st Team
2012 Jordan Matthews	
2011 Casey Hayward	2nd Team

AWARD WINNERS AS A HEAD COACH

2024		agurski-Woodson Big Ten Defensive Player of the Year .Smith-Brown Big Ten Defensive Lineman of the Year
	Nick Dawkins.	
2023	Olumuyiwa FashanuF	Rimington-Pace Big Ten Offensive Lineman of the Year
		National Football Foundation Scholar-Athlete
2022	Nicholas Singleton	Thompson-Randle El Big Ten Freshman of the Year
		Patrick Mannelly Award Winner
2021		Eddleman-Fields Big Ten Punter of the Year
	Sean Clifford	National Football Foundation Scholar-Athlete
		Allstate AFCA Good Works Team
2020		
2019	Micah Parsons	Butkus-Fitzgerald Big Ten Linebacker of the Year
2018		National Football Foundation Scholar-Athlete
2017	Saguon Barkley	Paul Hornung Award Winner
	· · · · · · · · · · · · · · · · · · ·	. Graham-George Big Ten Offensive Player of the Year
		Ameche-Dayne Big Ten Running Back of the Year
		Rodgers-Dwight Big Ten Return Specialist of the Year
		Chicago Tribune Silver Football Award
		Allstate AFCA Good Works Team
2016		. Graham-George Big Ten Offensive Player of the Year
		Ameche-Dayne Big Ten Running Back of the Year
2015	,	
2015		
		CBS Sports National Defensive Player of the Year
		agurski-Woodson Big Ten Defensive Player of the Year
	Ren Kline	Allstate AFCA Good Works Teams
2014		Butkus-Fitzgerald Big Ten Linebacker of the Year
2017	MIRC 11011	Dutter integerate Dig fell Ellebacker of the feat

FRANKLIN RECORDS VS. OPPONENTS

Akron	2	0	Idaho	1	0	Purdue	4	0
Alabama	0	1	Illinois	5	2	Rutgers	10	0
Appalachian State	1	0	Indiana	9	1	San Diego State	1	0
Arkansas	0	2	lowa	5	2	SMU	1	0
Army	2	0	Kent State	3	0	South Carolina	0	3
Auburn	3	0	Kentucky	3	1	Temple	2	1
Austin Peay	1	0	Maryland	9	2	Tennessee	2	1
Ball State	1	0	Memphis	1	0	Texas A&M	0	1
Boise State	1	0	Michigan	3	7	UAB	1	0
Boston College	1	0	Michigan State	5	5	UCF	1	0
Bowling Green	1	0	Minnesota	3	1	UCLA	1	0
Buffalo	2	0	Mississippi	2	2	UMass	4	0
Central Michigan	1	0	Missouri	1	1	USC	1	1
Cincinnati	0	1	NC State	1	0	Villanova	1	0
Connecticut	1	0	Nebraska	1	1	Wake Forest	3	0
Delaware	1	0	Northwestern	3	3	Washington	2	0
Elon	1	0	Ohio	1	0	West Virginia	2	0
Florida	1	2	Ohio State	1	10	Wisconsin	4	0
Georgia	1	3	Oregon	0	1	Total	125	56
Georgia State	1	0	Pittsburgh	3	1			
Houston	1	0	Presbyterian	1	0			



NFL DRAFT PICKS

As a Head Coach: 2024

2	024	
~		

2027	
Olumuyiwa Fashanu 1	11 Jets
Chop Robinson 1	21 Dolphins
Caedan Wallace 3	68 Patriots
Adisa Isaac 3	93 Ravens
Theo Johnson4	107 Giants
Hunter Nourzad 5	159 Chiefs
Daequan Hardy6	219Bills
Kalen King 7	255 Packers
2023	
Joey Porter Jr2	32 Steelers
Brenton Strange2	61 Jaguars
Juice Scruggs 2	62 Texans
Ji'Ayir Brown 3	87 49ers
Sean Clifford5	149 Packers
Parker Washington 6	185 Jaguars

2022

Jahan Dotson1	16Commanders
Arnold Ebiketie 2	38 Falcons
Jaquan Brisker 2	48Bears
Brandon Smith 4	120 Panthers
Jordan Stout 4	130Ravens
Tariq Castro-Fields6	221 49ers
Rasheed Walker 7	249 Packers
Jesse Luketa7	256 Cardinals

2021

Micah Parsons1	12 Cowboys
Odafe Oweh 1	31 Ravens
Pat Freiermuth 2	55 Steelers
Shaka Toney7	246Commanders
Michal Menet7	247 Cardinals
Will Fries7	248Colts
2020	
Yetur Gross-Matos 2	38 Panthers
KJ Hamler 2	46Broncos
John Reid4	141Texans

Cam Brown 6 183..... Giants

Robert Windsor 6 193..... Colts

2019

Miles Sanders 2	53 Eagles
Connor McGovern 3	90Cowboys
Shareef Miller 4	138Eagles
Amani Oruwariye 5	146Lions
Trace McSorley 6	197 Ravens
Nick Scott 7	243Rams

2018

Saquon Barkley1	2 Giants
Mike Gesicki 2	42 Dolphins
Oren Burks (V) 3	88 Packers
Troy Apke 4	109Redskins
DaeSean Hamilton 4	113Broncos
Marcus Allen 5	148Steelers
Christian Campbell6	182Cardinals

2017

Zach Cunningham (V) . 2	57Texans
Chris Godwin3	84 Buccaneers
Will Holden (V)5	157Cardinals

2014	
2016 Austin Johnson2	42 Titang
Christian Hackenberg . 2	
Carl Nassib2	
Anthony Zettel 6	
Jordan Lucas	
Stephen Weatherly (V). 7	
2015	5
Donovan Smith 2	34 Ruccaneers
Adrian Amos 5	
Jesse James	
2014	42 Fasles
Jordan Matthews 2 Wesley Johnson 5	4Z Edgles
Andre Hal7	1/5Steelers
	210
2013	
Zac Stacy 5	
Ryan Seymour7	220Seahawks
2012	
Casey Hayward 2	62 Packers
Tim Fugger 7	
As an Assistant Coach:	
2011	
Torrey Smith 2	58 Ravens
Da'Rel Scott7	211 Giants
	2
2010	10C Delident
Bruce Campbell 4	106 Kaiders
2009	
2009 Darrius Heyward-Bey . 1	7Raiders
Darrius Heyward-Bey . 1	17 Buccaneers
Darrius Heyward-Bey . 1 Josh Freeman 1	17 Buccaneers
Darrius Heyward-Bey . 1 Josh Freeman 1 Jaimie Thomas 7	17Buccaneers 236 Colts
Darrius Heyward-Bey 1 Josh Freeman 1 Jaimie Thomas 7 Dan Gronkowski 7 2008	17Buccaneers 236 Colts 255Lions
Darrius Heyward-Bey 1 Josh Freeman 1 Jaimie Thomas 7 Dan Gronkowski 7 2008 Jordy Nelson 2	17Buccaneers 236 Colts 255Lions
Darrius Heyward-Bey 1 Josh Freeman 1 Jaimie Thomas 7 Dan Gronkowski 7 2008 Jordy Nelson 2 2007	17Buccaneers 236 Colts 255Lions 36Packers
Darrius Heyward-Bey 1 Josh Freeman 1 Jaimie Thomas 7 Dan Gronkowski 7 2008 Jordy Nelson 2 2007 Yamon Figurs 3	17Buccaneers 236Colts 255Lions 36Packers 74Ravens
Darrius Heyward-Bey 1 Josh Freeman 1 Jaimie Thomas 7 Dan Gronkowski 7 2008 Jordy Nelson 2 2007 Yamon Figurs 3 Thomas Clayton 6	17Buccaneers 236Colts 255Lions 36Packers 74Ravens 18649ers
Darrius Heyward-Bey 1 Josh Freeman 1 Jaimie Thomas 7 Dan Gronkowski 7 2008 Jordy Nelson 2 2007 Yamon Figurs 3 Thomas Clayton 6 (V) - Indicates Franklin coa	17Buccaneers 236Colts 255Lions 36Packers 74Ravens 18649ers
Darrius Heyward-Bey 1 Josh Freeman 1 Jaimie Thomas 7 Dan Gronkowski 7 2008 Jordy Nelson 2 2007 Yamon Figurs 3 Thomas Clayton 6	17Buccaneers 236Colts 255Lions 36Packers 74Ravens 18649ers
Darrius Heyward-Bey 1 Josh Freeman 1 Jaimie Thomas 7 Dan Gronkowski 7 2008 Jordy Nelson 2 2007 Yamon Figurs 3 Thomas Clayton 6 (V) - Indicates Franklin coa	17Buccaneers 236Colts 255Lions 36Packers 74Ravens 18649ers
Darrius Heyward-Bey 1 Josh Freeman 1 Jaimie Thomas 7 Dan Gronkowski 7 2008 Jordy Nelson 2 2007 Yamon Figurs 3 Thomas Clayton 6 (V) - Indicates Franklin coa	17Buccaneers 236Colts 255Lions 36Packers 74Ravens 18649ers
Darrius Heyward-Bey 1 Josh Freeman 1 Jaimie Thomas 7 Dan Gronkowski 7 2008 Jordy Nelson 2 2007 Yamon Figurs 3 Thomas Clayton 6 (V) - Indicates Franklin coa	17Buccaneers 236Colts 255Lions 36Packers 74Ravens 18649ers
Darrius Heyward-Bey 1 Josh Freeman 1 Jaimie Thomas 7 Dan Gronkowski 7 2008 Jordy Nelson 2 2007 Yamon Figurs 3 Thomas Clayton 6 (V) - Indicates Franklin coa	17Buccaneers 236Colts 255Lions 36Packers 74Ravens 18649ers
Darrius Heyward-Bey 1 Josh Freeman 1 Jaimie Thomas 7 Dan Gronkowski 7 2008 Jordy Nelson 2 2007 Yamon Figurs 3 Thomas Clayton 6 (V) - Indicates Franklin coa	17Buccaneers 236Colts 255Lions 36Packers 74Ravens 18649ers
Darrius Heyward-Bey 1 Josh Freeman 1 Jaimie Thomas 7 Dan Gronkowski 7 2008 Jordy Nelson 2 2007 Yamon Figurs 3 Thomas Clayton 6 (V) - Indicates Franklin coa	17Buccaneers 236Colts 255Lions 36Packers 74Ravens 18649ers
Darrius Heyward-Bey 1 Josh Freeman 1 Jaimie Thomas 7 Dan Gronkowski 7 2008 Jordy Nelson 2 2007 Yamon Figurs 3 Thomas Clayton 6 (V) - Indicates Franklin coa	17Buccaneers 236Colts 255Lions 36Packers 74Ravens 18649ers
Darrius Heyward-Bey 1 Josh Freeman 1 Jaimie Thomas 7 Dan Gronkowski 7 2008 Jordy Nelson 2 2007 Yamon Figurs 3 Thomas Clayton 6 (V) - Indicates Franklin coa	17Buccaneers 236Colts 255Lions 36Packers 74Ravens 18649ers
Darrius Heyward-Bey 1 Josh Freeman 1 Jaimie Thomas 7 Dan Gronkowski 7 2008 Jordy Nelson 2 2007 Yamon Figurs 3 Thomas Clayton 6 (V) - Indicates Franklin coa	17Buccaneers 236Colts 255Lions 36Packers 74Ravens 18649ers
Darrius Heyward-Bey 1 Josh Freeman 1 Jaimie Thomas 7 Dan Gronkowski 7 2008 Jordy Nelson 2 2007 Yamon Figurs 3 Thomas Clayton 6 (V) - Indicates Franklin coa	17Buccaneers 236Colts 255Lions 36Packers 74Ravens 18649ers
Darrius Heyward-Bey 1 Josh Freeman 1 Jaimie Thomas 7 Dan Gronkowski 7 2008 Jordy Nelson 2 2007 Yamon Figurs 3 Thomas Clayton 6 (V) - Indicates Franklin coa	17Buccaneers 236Colts 255Lions 36Packers 74Ravens 18649ers
Darrius Heyward-Bey 1 Josh Freeman 1 Jaimie Thomas 7 Dan Gronkowski 7 2008 Jordy Nelson 2 2007 Yamon Figurs 3 Thomas Clayton 6 (V) - Indicates Franklin coa	17Buccaneers 236Colts 255Lions 36Packers 74Ravens 18649ers
Darrius Heyward-Bey 1 Josh Freeman 1 Jaimie Thomas 7 Dan Gronkowski 7 2008 Jordy Nelson 2 2007 Yamon Figurs 3 Thomas Clayton 6 (V) - Indicates Franklin coa	17Buccaneers 236Colts 255Lions 36Packers 74Ravens 18649ers
Darrius Heyward-Bey 1 Josh Freeman 1 Jaimie Thomas 7 Dan Gronkowski 7 2008 Jordy Nelson 2 2007 Yamon Figurs 3 Thomas Clayton 6 (V) - Indicates Franklin coa	17Buccaneers 236Colts 255Lions 36Packers 74Ravens 18649ers
Darrius Heyward-Bey 1 Josh Freeman 1 Jaimie Thomas 7 Dan Gronkowski 7 2008 Jordy Nelson 2 2007 Yamon Figurs 3 Thomas Clayton 6 (V) - Indicates Franklin coa	17Buccaneers 236Colts 255Lions 36Packers 74Ravens 18649ers

A HEAD COACH CE S

2017

ALL-CONFE	REN
2024	
Abdul Carter	
Tyler Warren	1st
Olaivavega loane	
Kobe King	2nd
Jaylen Reed	2nd
Tyler Duzansky	
A.J. Harris	
Drew Allar	
Kaytron Allen	HM
Ryan Barker	HM
Nick Dawkins	HM
Dani Dennis-Sutton	
Anthony Donkoh	
Zane Durant	
Dvon J-Thomas	HM
Jalen Kimber	
Tony Rojas	
Drew Shelton	HM
Nicholas Singleton	
Harrison Wallace III Zakee Wheatley	ни
Zakee wheatley	П/M
2023	
Abdul Carter	
Olumuyiwa Fashanu	
Adisa Isaac	1st
Chop Robinson	
Kaytron Allen	2nd
Alex Felkins	
Daequan Hardy	2nd (RS)
Kalen King	3rd (DB)
Kalen King	2nd
Hunter Nourzad	2nd
Dani Dennis-Sutton	3rd
Johnny Dixon	3rd
Nicholas Singleton	3rd (RB)
	HM (RS)
Tyler Warren	
Drew Allar	
Zane Durant	
Dvon J-Thomas	
Olaivavega loane	
Curtis Jacobs	
Theo Johnson	
Kobe King	HM
KeAndre Lambert-Smi	unHM
JB Nelson	HM
Jaylen Reed	HM
Riley Thompson Caedan Wallace	HM
Caeudii WalldCe	ا∛ا⊟
Kevin Winston Jr Sal Wormley	HM
	n/N
2022	4.4
Joey Porter Jr Abdul Carter	
ADDUL CALLEL	2nd

Abdul Carter..... .. 2nd PJ Mustipher 2nd Olumuyiwa Fashanu 2nd Nicholas Singleton 2nd (RS) 3rd (RB) Ji'Ayir Brown3rd Adisa Isaac3rd Kalen King3rd Juice Scruggs3rd Brenton Strange..... .3rd Barney Amor..... ..HM Sean CliffordHM Johnny DixonHM Bryce EffnerHM Curtis JacobsHM Hunter NourzadHM Jake PinegarHM Chop Robinson..... ..HM Nick TarburtonHM Parker Washington..... ..HM Sal Wormley...

2024

..HM

E SELECTIO	NS AS
2021	
Jaguan Brisker	1st
Jahan Dotson	. 1st (WR)
	3rd (RS)
Arnold Ebiketie	
Jordan Stout	
Ellis Brooks	HM (K)
PJ Mustipher	
Ji'Ayir Brown	
Jesse Luketa	
Joey Porter Jr	3rd
Brandon Smith	
Rasheed Walker	3rd
Tariq Castro-Fields	
Sean Clifford Curtis Jacobs	
Juice Scruggs	
Mike Miranda	
Brenton Strange	
2020	
Pat Freiermuth	1st
Odafe Oweh	
Shaka Toney	
Will Fries	
Mike Miranda	
Jaquan Brisker	
Jahan Dotson	.3ra (WK) HM (RS)
Michal Menet	
Joey Porter Jr	3rd
Lamont Wade	
Rasheed Walker	3rd
Tariq Castro-Fields	НМ
PJ Mustipher	НМ
Antonio Shelton	
Brandon Smith	HM
2019	
Yetur Gross-Matos	
Micah Parsons Pat Freiermuth	
1 4 C I C C I II U U I	

Mic Pat Freiermuth 2nd Steven Gonzalez.....2nd KJ Hamler2nd (WR) HM (RS) Shaka Toney 2nd

Cam Brown 3rd Tariq Castro-Fields3rd Robert Windsor 3rd Journey Brown..... ..HM Sean CliffordHM Will Fries ΗМ Blake GillikinHM Michal Menet..... ..HM Jan JohnsonHM Jake PinegarHM John Reid ΗМ Garrett TaylorHM Lamont Wade.....HM

2018

Amani Oruwariye 1st Yetur Gross-Matos..... 1st Trace McSorley 2nd Miles Sanders......2nd Ryan Bates3rd Connor McGovern3rd Shareef Miller3rd Pat FreiermuthHM Steven Gonzalez.....HM KJ HamlerНМ (WR & RS) Micah Parsons.....HM .HM John Reid Nick Scott..... .HM Garrett TaylorHM Robert WindsorHM

2015

Carl Nassib	1st
Saquon Barkley	2nc
Chris Godwin	2nc
Austin Johnson	2nd
Anthony Zettel	3rc
Marcus Allen	HN
Jason Cabinda	HN
Grant Haley	HN
DaeSean Hamilton	HN
Trevor Williams	HN

Parker Cothren

Blake Gillikin

Brian Gaia

John Reid

..НМ

HM

.HM

.HM

2014

Mike Hull	1st
Anthony Zettel	1st
Sam Ficken	2nd
DaeSean Hamilton	2nd
Adrian Amos	HM
Deion Barnes	HM
Jesse James	HM
Austin Johnson	HM
Jordan Lucas	HM
Angelo Mangiro	HM
Trevor Williams	

2013

Kenny Ladler..... . 1st Jordan Matthews 1st Andre Hal..... .2nd Wesley Johnson 2nd

a .

2012 <u>r</u> nn Matth

Jordan Matthews	1st
Richard Kent	2nd
Zac Stacy	2nd
2011	
Tim Fugger	2nd
Casey Hayward	2nd
Zac Stacy	2nd

HM - honorable mention

STATISTICAL HIGHS & LOWS UNDER JAMES FRANKLIN

Total Offense Highs

Total offense mights	
718	Kent State, 2024
673	Idaho, 2019
643	Kent State, 2018
619	at Maryland, 2019
609	Nebraska, 2017
599	lowa, 2016
591	at Illinois, 2018
586	at Michigan State, 2023
580	Illinois, 2020
579	at lowa, 2017

Total Offense Lows

180	at Temple, 2015
186	at Michigan, 2018
191	at Michigan, 2016
207	Michigan, 2015
214	at Michigan, 2014
219	Maryland, 2014
227	at Ohio State, 2019
227	Illinois, 2021
233	Michigan State, 2014
238	Michigan, 2023

First Down Highs

40	. Kent State, 2024
35	Idaho, 2019
34	Delaware, 2023
32	Nebraska, 2017
32	Ball State, 2021
31	at Illinois, 2018
30	at Maryland, 2019
30	Maryland, 2020
30	at Nebraska, 2020
29	at lowa, 2017

First Down Lows

FILST DO	NILOWS
	at Temple, 2015
10	at Michigan, 2022
11	at Michigan, 2018
11	at Wisconsin, 2021
12	Army, 2015
12	at Michigan, 2016
13	Ohio State, 2016
14	Northwestern, 2014
14	at Ohio State, 2015
14	Michigan, 2015
14	Pittsburgh, 2017
14	Michigan State, 2018
	Buffalo, 2019
	Michigan, 2019
14	Illinois, 2021

Rushing Yardage Highs

200	wa Mammhia 2010
	vs. Memphis, 2019
387	at Illinois, 2018
372	Maryland, 2016
359	lowa, 2016
340	at Rutgers, 2016
331	Idaho, 2019
330	Rutgers, 2015
315	Delaware, 2023
310	Maryland, 2018
309	Kent State, 2024

Rushing Yardage Lows

Ohio State, 2014
at Ohio State, 2021
Michigan State, 2014
Indiana, 2017
Maryland, 2014
Ohio State, 2020
at Maryland, 2015
at Ohio State, 2023
Northwestern, 2014
at Wisconsin, 2021

PENN STATE

Rushing Attempts Highs	
62 Maryland, 20	16
60Delaware, 202	23
58Northwestern, 202	22
57 at Rutgers, 202	20
57lowa, 202	23
53lowa, 20	19
53vs. Memphis, 207	19
53Illinois, 202	20
52lowa, 20	16
52at Indiana, 202	20
52at Nebraska,202	

Rushing Attempts Lows

18	at Wisconsin, 2021
22	Michigan State, 2014
22	Michigan, 2015
22	at Michigan, 2022
	Pittsburgh, 2017
	Georgia State, 2017
	Buffalo, 2019
25	Northwestern, 2014
26	Michigan State, 2021
	at Ohio State, 2023

Passing Yardage Highs

454	vs. UCF, 2014
429	Villanova, 2021
421	at Maryland, 2019
409	Kent State, 2024
401	at Michigan State, 2017
400	at USC, 2024
394	at Ohio State, 2021
386	Michigan State, 2016
384	vs. Wisconsin, 2016
371	vs. Boston College, 2014
371	Ohio State, 2022

Passing Yardage Lows

i assing	laluaye Lows
74	Michigan, 2023
81	Rutgers, 2019
88	Rutgers, 2023
93	at Illinois, 2014
103	at Temple, 2015
112	Temple, 2014
118	at Michigan, 2018
120	at Ohio State, 2015
121	at Michigan, 2016
128	Buffalo, 2015
128	at Ohio State, 2019

Passing Attempt Highs

57 Maryland, 2020
52 at Ohio State, 2021
50 Ohio State, 2014
50vs. Boston College, 2014
48at lowa, 2017
48at Michigan State, 2017
47vs. UCF, 2014
47at Michigan State, 2015
47 at Maryland, 2021
47 Ohio State, 2022

Passing Attempt Lows

13	at Ohio State, 2015
14	Rutgers, 2023
15	Rutgers, 2019
16	at Illinois, 2014
17	at Michigan, 2018
18	lowa, 2016
18 a	t West Virginia, 2024
19	Rutgers, 2015
19	Army, 2015
19	Maryland, 2016

Passing Completion Highs

rassili	g completion righs
35	at Ohio State, 2021
34	vs. Boston College, 2014
32	vs. UCF, 2014
32	vs. Washington, 2014
32	Ohio State, 2022
31	Ohio State, 2014
31	at lowa, 2017
31	Ohio, 2022
31	at USC, 2024
29	at Northwestern, 2017
29	at Maryland, 2019
29	Auburn, 2021

Passing Completion Lows

r ussning c	ompiction Lows
7	at Ohio State, 2015
7	Rutgers, 2023
8	at Illinois, 2014
8	Ohio State, 2016
8	at Michigan, 2018
8	Rutgers, 2019
10	Rutgers, 2015
10	Army, 2015
10	Maryland, 2016
10	Northwestern, 2022

Scoring Highs

79	Idaho, 2019
66	at Maryland, 2017
63	Kent State, 2018
63	at Illinois, 2018
63	Delaware, 2023
63	UMass, 2023
62	Purdue, 2016
59	at Maryland, 2019
56	Georgia State, 2017
56	Nebraska, 2017
56	Illinois, 2020
	Kent State, 2024

Scoring Lows

Scoring	
6	Northwestern, 2014
7	at Michigan, 2018
10	. Michigan State, 2014
10	at Temple, 2015
10	at Ohio State, 2015
10	at Michigan, 2016
10	vs. Arkansas, 2021
12	at Ohio State, 2023
13	at Rutgers, 2014
13	at Michigan, 2014
13	at Indiana, 2014

Total Offence Highs

IUtar	vitelise iligiis
575	vs. USC, 2016
563	at Michigan, 2022
554	at Indiana, 2018
542	vs. Memphis, 2019
540	vs. Ole Miss, 2023
529	at Ohio State, 2017
526	Ohio State, 2020
515	at Michigan, 2016
474	at Michigan State, 2017
469	Minnesota, 2016

Total Offense Lows

53	at Michigan State, 2023
66	Kent State, 2024
76	lowa, 2023
87	at Rutgers, 2016
104	Purdue, 2019
109	UMass, 2023
128	at Maryland, 2019
134	Maryland, 2022
140	Delaware, 2023
145	Idaho, 2019

First Down Highs

33	vs. USC, 2016	
32	at Indiana, 2018	
31	Minnesota, 2016	
30	vs. Ole Miss, 2023	
29	at Wisconsin, 2021	
29	at Maryland, 2021	
28	at Michigan, 2022	
27	at Ohio State, 2017	
27	at Ohio State, 2019	
27	vs. Memphis, 2019	
First Down Lows		

First Down Lows 10

riist	DOMILIONS
4	lowa, 2023
5	at Rutgers, 2016
5	Idaho, 2019
5	Delaware, 2023
5	at Michigan State, 2023
	Kent State, 2024
6	
6	Kent State, 2024
6 8	Kent State, 2024 Temple, 2014
6 8 9	Kent State, 2024 Temple, 2014 Purdue, 2019

Rushing Yardage Highs

418	at Michigan, 2022
357	Illinois, 2021
353	vs. Arkansas, 2021
341	at Pitt, 2016
326	at Michigan, 2016
315	at Ohio State, 2015
285	vs. Boston College, 2014
261	Army, 2015
259	at Michigan, 2018
245	at Pittsburgh, 2018
245	at Illinois, 2018

Rushing Yardage Lows

-49	at Maryland, 2023
-35	at Michigan State, 2023
-19	Purdue, 2019
3	UMass, 2014
4	Idaho, 2019
20	lowa, 2023
24	vs. UCF, 2014
24	Pittsburgh, 2019
25	Michigan State, 2022
30	lowa, 2016

2024

OPPONENTS Duching Attomate Highe

Rushing Accempts Highs	
67 Illinois, 2021	
61 at Ohio State, 2019)
58 Buffalo, 2019)
58at Wisconsin, 2021	
58 vs. Arkansas, 2021	
57 Ohio State, 2014	ł
56at Pitt, 2016	,
55 Army, 2015	
55 at Rutgers, 2018	;
55at Michigan, 2022	

Rushing Attempts Lows

16	at Maryland, 2023
17	lowa, 2023
20	Temple, 2014
22	at Purdue, 2022
23	at lowa, 2017
23	Central Michigan, 2022
24	Indiana, 2021
24	Delaware, 2023
24	at USC, 2024
25	Akron, 2014
25	at Maryland, 2017
25	Pittsburgh, 2019
25	Michigan State, 2022

Passing Yardage Highs

479	vs. Memphis, 2019
453	vs. USC, 2016
400	at Michigan State, 2017
399	Nebraska, 2017
394	vs. Ole Miss, 2023
372	Pittsburgh, 2019
371	Indiana, 2019
371	at Maryland, 2021
365	at Purdue, 2022
354	Ohio State, 2022

Passing Yardage Lows

18	Kent State, 2024
32	Army, 2015
	Illinois, 2021
43	Rutgers, 2017
	UMass, 2023
46	at Rutgers, 2018
48	
55	at Pittsburgh, 2018
56	lowa, 2023
58	Delaware, 2023

Passing Attempt Highs

rassingrice	cinpenigns
60	at Purdue, 2022
58	at Maryland, 2021
	ichigan State, 2017
55	Purdue, 2016
55	at Indiana, 2018
54	vs. USC, 2016
53M	ichigan State, 2018
53	vs. Memphis, 2019
52Cent	tral Michigan, 2022
51	Pittsburgh, 2019

ccing Attomat Lour

Passing Attempt Lows	
1 Army, 2015	
8Michigan, 2023	
13 Kent State, 2024	
15at Pitt, 2016	
15 vs. Kentucky, 2018	
16 Maryland, 2016	
16 at Rutgers, 2018	
16lowa, 2023	
16 Rutgers, 2023	
17 at Rutgers, 2016	
17at Michigan, 2018	
17Delaware, 2023	

Passing Completion Highs 41..... at Maryland, 2021 36..... Purdue, 2016

JU.,	
35	at Indiana, 2018
35	Pittsburgh, 2019
33	vs. USC, 2016
33	at Ohio State, 2017
33	at Michigan State, 2017
33	vs. Memphis, 2019
31	Indiana, 2019
31	at Maryland, 2023

Passing Completion Lows

1	Army, 2015
2	Kent State, 2024
5	at Rutgers, 2018
6	Delaware, 2023
6	lowa, 2023
7	at Rutgers, 2016
7	Rutgers, 2017
	Michigan, 2023
8	Illinois, 2020
8	Illinois, 2021

Scoring Highs

55	at Michigan State, 2015
52	vs. USC, 2016
49	at Michigan, 2016
45	vs. Oregon, 2024
44	Nebraska, 2017
44	Ohio State, 2022
42	at Pitt, 2016
42	at Michigan, 2018
41	lowa, 2020
41	at Michigan, 2022

Scoring Lows

0Illinois, 2015
0 at Rutgers, 2016
0 Akron, 2017
0 Georgia State, 2017
0 at Maryland, 2019
0 Indiana, 2021
0 Rutgers, 2021
0 Maryland, 2022
0lowa, 2023
0 UMass, 2023
0at Michigan State, 2023
0 Kent State, 2024

SERIES NOTES

HEAD COACH MARCUS FREEMAN

- Marcus Freeman is in his third full season as head coach at Notre Dame.
- Freeman is 32-9 as head coach at Notre Dame, including 10 wins in 2023 and 13 wins in 2024.
- · He has led Notre Dame to a 4-1 mark in postseason games, including wins in the 2022 Gator Bowl (45-38 vs. South Carolina), 2023 Sun Bowl (40-8 vs. Oregon State), 2024 CFP First Round (27-17 vs. Indiana) and 2024 Sugar Bowl/CFP Quarterfinal (23-10 vs. Georgia).
- · Prior to becoming head coach, Freeman served as defensive coordinator/linebackers coach in 2021-22.
- He was also defensive coordinator/linebackers coach at Cincinnati from 2017-20 and co-defensive coordinator/linebackers coach at Purdue in 2016.
- · Freeman was a four-year letterman at Ohio State, helping the Buckeyes to two national championship appearances, and played in the NFL for the Buffalo Bills, Chicago Bears and Houston Texans.

SCOUTING THE FIGHTING IRISH

- Notre Dame is 13-1 this season, including 12-straight wins.
- The Fighting Irish entered the College Football Playoffs as the No. 7 seed and No. 5 in the CFP rankings.
- Notre Dame opened the playoffs with a 27-17 win over No. 10 seed Indiana in the CFP First Round and a 23-10 victory over No. 2 seed Georgia in the CFP Quarterfinal/AllState Sugar Bowl.
- Notre Dame ranks fourth in the nation in scoring offense (37.7), 49th in total offense (406.6), 11th in rushing offense (217.5) and 108th in passing offense (189.1).
- · Leonard has completed 66.5 percent of his passes for 2,383 yards and 18 touchdowns, while rushing for 831 yards and 15 scores.
- RB Jeremiyah Love ranks second in the nation in yards per carry (7.27) and 14th in rushing touchdowns (16).
- The Fighting Irish sits second in the nation in scoring defense (13.6), eighth in total defense (295.4), fifth in passing defense (167.4) and 34th in rushing defense (127.9).
- S Xavier Watts is second in the country with six interceptions, while totaling 66 tackles and nine pass breakups.
- LB Jack Kiser leads the squad with 75 tackles, while DE Rylie Mills paces the team with 8.5 tackles for loss and 7.5 sacks.

TOP ORANGE BOWL PERFORMANCES -PENN STATE

Bob Campbell 18 for 101 yds, 1 TD ('69) Charlie Pittman 14 for 58 yds ('69) Charlie Pittman 21 for 83 yds ('70)
Charlie Pittman 21 for 83 yds ('70)
John Cappelletti 26 for 50 yds, 1 TD ('74)
Austin Scott 26 for 110 yds, 2 TD ('06)
Passing
Chuck Burkhart 12-of-23, 154 yds ('69)
Chuck Burkhart 11-of-26, 187 yds, 1 TD ('70)
Tom Shuman 6-of-17, 157 yds, 1 TD ('74)
Michael Robinson 21-of-39, 253 yds, 1TD ('06)
Receiving
Ted Kwalick 6 for 74 yds ('69)
Bob Campbell 2 for 55 yds ('69)
Lydell Mitchell 5 for 81 yds, 1 TD ('70)
Paul Johnson 1 for 56 yds ('70)
Chuck Herd 1 for 72 yds, 1 TD ('74)
Dean DiMidio 6 for 50 yds ('86)
010150 Jus (00)
Jordan Norwood 6 for 110 yds ('06)

TOP ORANGE BOWL PERFORMANCES -OPPONENTS

9 for 69 yds ('70)
19 for 62 yds ('70)
19 for 70 yds ('74)
10 for 58 yds ('74)
19 for 148 yds, 1 TD ('86)

Passing	
Bobby Douglass, Kansas	9-of-17, 165 yds ('69)
Drew Weatherford, Florida State	24-of-43, 258 yds, 1 TD ('06)
Receiving	
John Mosier, Kansas	5 for 77 yds ('69)
Keith Jackson, Oklahoma	2 for 83 yds, 1 TD ('86)
Willie Reid, Florida State	4 for 55 vds ('06)

ORANGE BOWL RECORD

The Nittany Lions will make their sixth appearance and own a 4-1 record in the Orange Bowl, including a 26-23 overtime win over Florida State in the 2006 Orange Bowl.

Year	Opponent	Result
1969	Kansas	Penn State 15, Kansas 14
1970	Missouri	Penn State 10, Missouri 3
1974	LSU	Penn State 16, LSU 9
1986	Oklahoma	Oklahoma 25, Penn State 10
2006	Florida State	Penn State 26, Florida State 23 (3 OT)

Penn State and Notre Dame first met in 1913 and have played 19 times with the series even at 9-9-1. The teams played in the 1976 Gator Bowl, with Notre Dame winning, 20-9. Penn State won the last matchup, 31-10, in 2007.

Year	Site	Result
1913	Home	Notre Dame 14, Penn State 7
1925	Home	Penn State 0, Notre Dame 0
1926	Away	Notre Dame 28, Penn State 0
1928	Neutral	Notre Dame 9, Penn State 0
1976	Neutral (Gator Bowl)	Notre Dame 20, Penn State 9
1981	Home	Penn State 24, Notre Dame 21
1982	Away	Penn State 24, Notre Dame 14
1983	Home	Penn State 34, Notre Dame 30
1984	Away	Notre Dame 44, Penn State 7
1985	Home	Penn State 36, Notre Dame 6
1986	Away	Penn State 24, Notre Dame 19
1987	Home	Penn State 21, Notre Dame 20
1988	Away	Notre Dame 21, Penn State 3
1989	Home	Notre Dame 34, Penn State 23
1990	Away	Penn State 24, Notre Dame 21
1991	Home	Penn State 35, Notre Dame 13
1992	Away	Notre Dame 17, Penn State 16
2006	Away	Notre Dame 41, Penn State 17
2007	Home	Penn State 31, Notre Dame 10

LAST ORANGE BOWL PENN STATE WINS OVERTIME THRILLER OVER FLORIDA STATE

Lorenzo Booker, Florida State

Chris Davis, Florida State

MIAMI, Fla. - Kevin Kelly's 29-yard field goal in the third overtime lifted Penn State to a thrilling 26-23 victory over Florida State in the Orange Bowl.

Austin Scott carried five times for 57 yards on Penn State's second drive and scored from 2 yards out for a 7-0 lead. Scott gained 110 yards on 26 carries and two TDs, replacing an injured Tony Hunt. Two of the nation's premier defenses then kept

each side in check until a wild final 4:09 of the second quarter. Florida State tied the game at 7-7 on Willie Reid's 87-yard punt return. Then Drew Weatherford hit Lorenzo Booker on a 57-yard TD pass, but the PAT kick was missed

The Lions quickly responded, as Big Ten MVP Michael Robinson lofted a 25-yard pass to Ethan Kilmer, who made a leaping catch over a defender for the TD with just :06 left in the half. Kelly's PAT made it 14-13 at the half.

The Nittany Lion defense did not allow any points in the third period despite great field position for Florida State throughout the quarter.

Jeremy Kapinos pinned Florida State deep as the fourth quarter began. Jim Shaw pressured Weatherford in the end zone, he threw the ball away and was called for intentional grounding, giving Penn State a safety and a 16-13 lead with 13:36 to play.

Florida State later advanced to the Lions' 29, but Penn State stiffened and Gary

3 for 69 yds, 1 TD ('06)

3 for 55 yds ('06)

Cismesia hit a 48-yard field goal with 4:08 to play. A 38-yard completion from Robinson to Jordan Norwood took the ball to the Seminoles' 11. With :32 left in regulation, Kelly's 29-yard field goal attempt was

wide, but he would later emerge as the hero. Robinson was 21-of-39 for 253 yards, accounting for 28 touchdowns during the season. The Lions held No. 22 Florida State to 26 yards rushing, 12 first downs and 3-of-17 on third down.

Linebacker Dan Connor made seven tackles (two TFL) and defensive tackle Scott Paxson had six stops (1.5 TFL). Jay Alford made four hits, with 2.5 TFL, and forced a fumble deep to win a spot on ESPN.com's All-Bowl team. All-America cornerback Alan Zemaitis grabbed his Big Ten-leading sixth interception of the season.

ed on yardage




TEAM S	TATIS	FICS	GAME LEADERS	* Top performers from	each school base
	PSU	FSU	PENN STATE		FLORI
First Downs	23	12	Dessing		Dessing
Total Offense	391	284	Passing	21 (20 252 1	Passing
Rushing Yards	138	26	Michael Robinson	21-of-39, 253 yds,	Drew Weat
Passing Yards	253	258		1 TD/1 INT	
Passing (C-A-Int)	21-39-1	24-43-1	Rushing		Rushing
Punts-Average	11-44.3	9-39.2	Austin Scott	26 for 110 yds, 2 TD	Leon Washi
Fumbles (#-Lost)	1-1	1-0	Michael Robinson	17 for 21 yds	Lorenzo Bo
Penalties (#-Yards)	8-43	13-129	Receiving		Receivi
			Jordan Norwood	6 for 110 yds	Lorenzo Bo

Ethan Kilmer

Dan Connor Calvin Lowry

Tackles (U-A-Total)

FLORIDA STATE	
Passing	
Drew Weatherford	24-of-43, 258 yds,
	1 TD/1 INT
Rushing	
Leon Washington	6 for 30 yds
Lorenzo Booker	7 for 2 yds
Receiving	
Lorenzo Booker	3 for 69 yds, 1 TD
Willie Reid	4 for 55 yds
Tackles (U-A-Total)	
Sam McGrew	3-8-11
Buster Davis	4-6-10
	Passing Drew Weatherford Rushing Leon Washington Lorenzo Booker Receiving Lorenzo Booker Willie Reid Tackles (U-A-Total) Sam McGrew



Location	Miami, Fla.
Stadium	Dolphins Stadium
Attendance	77,912
Penn State	10-1
Florida State	8-4



BOWL HISTORY

Below is a rundown of Penn State's complete bowl history, listing the date, bowl game and score, with opponent for all 56 of its bowl/playoff competitions.

Jan. 1. 1923 - Rose Bowl Jan. 1. 1948 - Cotton Bowl Dec. 19. 1959 - Liberty Bowl Dec. 17, 1960 - Liberty Bowl Dec. 30, 1961 - Gator Bowl Dec. 29, 1962 - Gator Bowl Dec. 30, 1967 - Gator Bowl Jan. 1, 1969 - Orange Bowl Jan. 1, 1970 - Orange Bowl Jan. 1, 1972 - Cotton Bowl Dec. 31, 1972 - Sugar Bowl Jan. 1, 1974 - Orange Bowl Jan. 1, 1975 - Cotton Bowl Dec. 31, 1975 - Sugar Bowl Dec. 27, 1976 - Gator Bowl Dec. 25, 1977 - Fiesta Bowl Jan. 1. 1979 - Sugar Bowl Dec. 22, 1979 - Liberty Bowl Dec. 26. 1980 - Fiesta Bowl Jan. 1, 1982 - Fiesta Bowl Jan. 1, 1983 - Sugar Bowl Dec. 26, 1983 - Aloha Bowl Jan. 1. 1986 - Orange Bowl Jan. 2. 1987 - Fiesta Bowl Jan. 1. 1988 - Citrus Bowl Dec. 29, 1989 - Holiday Bowl Dec. 28, 1990 - Blockbuster Bowl Jan. 1. 1992 - Fiesta Bowl Jan. 1. 1993 - Blockbuster Bowl Jan. 1. 1994 - Citrus Bowl Jan. 2. 1995 - Rose Bow Jan. 1, 1996 - Outback Bowl Jan. 1, 1997 - Fiesta Bowl Jan. 1. 1998 - Citrus Bowl Jan. 1, 1999 - Outback Bowl Dec. 28, 1999 - Alamo Bowl Jan. 1, 2003 - Capital One Citrus Bowl Jan. 3, 2006 - Orange Bowl Penn State 26, Florida State 23 (3 OT) Jan. 1, 2007 - Outback Bowl Dec. 29. 2007 - Alamo Bowl Jan. 1, 2009 - Rose Bowl Jan. 1, 2010 - Capital One Citrus Bowl Jan. 1, 2011 - Outback Bowl Jan. 2, 2012 - TicketCity Bowl Dec. 27. 2014 - New Era Pinstripe Bowl Jan. 2, 2016 - TaxSlayer Gator Bowl Jan. 2, 2017 - Rose Bowl Dec. 30, 2017 - Fiesta Bowl Jan. 1, 2019 - VRBO Citrus Bowl Dec. 28, 2019 - Goodyear Cotton Bowl Jan. 1. 2022 - Outback Bowl Jan. 2. 2023 - Rose Bowl Dec. 30, 2023 - Peach Bowl Dec. 21, 2024 - CFP First Round Dec. 31, 2024 - Vrbo Fiesta Bowl Jan. 9, 2025 - Capital One Orange Bowl

USC 14, Penn State 3 Penn State 13 SMU 13 Penn State 7, Alabama 0 Penn State 41, Oregon 12 Penn State 30, Georgia Tech 15 Florida 17. Penn State 7 Penn State 17, Florida State 17 Penn State 15. Kansas 14 Penn State 10, Missouri 3 Penn State 30. Texas 6 Oklahoma 14, Penn State 0 Penn State 16, LSU 9 Penn State 41, Baylor 20 Alabama 13 Penn State 6 Notre Dame 20, Penn State 9 Penn State 42. Arizona State 30 Alabama 14. Penn State 7 Penn State 9. Tulane 6 Penn State 31. Ohio State 19 Penn State 26, USC 10 Penn State 27, Georgia 23 Penn State 13, Washington 10 Oklahoma 25. Penn State 10 Penn State 14, Miami (Fla.) 10 Clemson 35, Penn State 10 Penn State 50, BYU 39 Florida State 24, Penn State 17 Penn State 42. Tennessee 17 Stanford 24. Penn State 3 Penn State 31, Tennessee 13 Penn State 38, Oregon 20 Penn State 43, Auburn 14 Penn State 38, Texas 15 Florida 21. Penn State 6 Penn State 26, Kentucky 14 Penn State 24, Texas A&M 0 Auburn 13, Penn State 9 Penn State 20, Tennessee 10 Penn State 24. Texas A&M 17 USC 38, Penn State 24 Penn State 19. LSU 17 Florida 37, Penn State 24 Houston 30, Penn State 14 Penn State 31. Boston College 30 Georgia 24, Penn State 17 USC 52, Penn State 49 Penn State 35, Washington 28 Kentucky 27, Penn State 24 Penn State 53, Memphis 39 Arkansas 24, Penn State 10 Penn State 35. Utah 21 Ole Miss 38, Penn State 25 Penn State 38. SMU 10 Penn State 31, Boise State 14

vs. Notre Dame

BOWL NOTES

PENN STATE EARNS 56TH POSTSEASON APPEARANCE

- Penn State is making its 56th postseason appearance, including bowl and CFP appearances, tied for eighth all-time.
- Head Coach James Franklin has guided his teams to a postseason appearance 13 times (3 at Vanderbilt; 10 at Penn State)
- Penn State's 33 postseason victories (bowl and CFP) are fourth nationally and lead all Big Ten schools.
- The Nittany Lions' 61.8 winning percentage in postseason games (bowl and CFP, 33-20-2 record) is No. 7 nationally among teams with at least 20 bowl appearances.
- Penn State has played in 16 different bowl games and has played in each of the New Year's Six bowls.
- Penn State made its first postseason appearance in 1923 when it traveled across the country to face USC in the Rose Bowl Game to cap off the 1922 season.

PENN STATE IN THE ORANGE BOWL

- Penn State has a 4-1 record in five previous appearances in the Orange Bowl.
- Penn State participated in the 1969 (Kansas), 1970 (Missouri), 1974 (LSU), 1986 (Oklahoma) and 2006 (Florida State) editions of the prestigious game.
- Penn State's six appearances in the Orange Bowl tied with the Citrus/Capital One Bowl for PSU's second-most frequent bowl game, behind only the Fiesta Bowl (eight appearances).
- Penn State (4-1) and Georgia (4-1) are tied for the best win percentage among teams who have made at least five appearances in the Orange Bowl.
- In 1969, Penn State earned a 15-14 win over Kansas in dramatic fashion. Trailing 14-7, Neal Smith partially blocked a punt to give PSU the ball at the 50 yard-line with 1:16 left. Chuck Burhart hit Bob Campbell on a 47-yard completion and three plays later, Burkhart scored with eight seconds left. On the two-point conversion attempt, a pass by Burkhart was knocked away, but Kansas was flagged for 12 men on the field. With another chance, Campbell took a sweep into the end zone.
- In 1970, Penn State claimed a 10-3 win over Missouri. PSU forced nine takeaways, including seven interceptions and two fumbles. The Nittany Lions completed back-to-back undefeated seasons.
- In 1974, PSU won 16-9 over LSU, highlighted by a 72-yard touchdown from Tom Shuman to Chuck Herd. The Nittany Lions finished off a 12-0 season.
- In 2006, Kevin Kelly knocked through a 29-yard field goal to cap off a three-overtime thriller, 26-23, over Florida State. Ethan Kilmer caught a 24-yard touchdown. PSU took a 16-13 lead in the fourth quarter on a safety on an intentional grounding in the end zone, but Florida State answered with a field goal to tie the game. After trading touchdowns in the second overtime, Kelly converted the game-winner.

NOTRE DAME CONNECTIONS

- · Penn State freshman TE Luke Reynolds and Notre Dame freshman WR Matt Jeffery both played at Cheshire Academy in Connecticut.
- Penn State junior RB Kavtron Allen and Notre Dame freshman WR Xavier Southall both played at IMG Academy in Florida.
- Penn State freshman CB Antoine Belgrave-Shorter and freshman CB Jon Mitchell and Notre Dame graduate student WR Kris Mitchell all played at Mandarin High School in Florida. Jon and Kris Mitchell are brothers.
- Penn State senior DE Amin Vanover and redshirt senior+ DE Smith Vilbert and Notre Dame graduate student DL Howard Cross III all played at St. Joseph's Regional High School in New Jersev.
- Penn State redshirt freshman S Karson Kiesewetter and Notre Dame senior TE Andrew Yanoshak both played at Bishop Guilfoyle High School in Pennsylvania.
- Penn State freshman OL Liam Horan and redshirt freshman DE Bobby Mears and Notre Dame freshman OL Peter Jones all played at Malvern Prep in Pennsylvania.

- · Penn State freshman WR Peter Gonzalez and freshman LB Anthony Speca and Notre Dame redshirt sophomore DL Donovan Hinish all played at Pittsburgh Central Catholic High School in Pennsylvania.
- Penn State freshman OL Caleb Brewer and redshirt freshman OL J'ven Williams and Notre Dame graduate student CB Max Hurleman all played at Wyomissing High School in Pennsylvania.
- Penn State redshirt senior OL Addison Penn and Notre Dame senior QB Riley Leonard and graduate student DL RJ Oben all played at Duke
- Notre Dame graduate student RB Devyn Ford played at Penn State from 2019-22.
- Notre Dame defensive coordinator Al Golden played at Penn State as a tight end from 1988-91 and served as linebackers coach in 2000. Golden and Penn State associate head coach/ defensive recruiting coordinator/cornerbacks coach Terry Smith were teammates at Penn State.
- While serving as defensive coordinator at Virginia (2002-05), Golden coached, Penn State offensive recruiting coordinator/ wide receivers coach Marques Hagans was a receiver at UVA and co-defensive coordinator/safeties Anthony Poindexter was a graduate assistant (2002-03) and running backs coach (2004-05).
- Golden served as a graduate assistant coach at Virginia (1994-96) while Poindexter was a safety at UVA (1994-98).
- Poindexter and Notre Dame special teams coordinator/assistant defensive backs coach Marty Biagi coached together at Purdue in 2020. Poindexter was the co-defensive coordinator/safeties coach, while Biagi was special teams coordinator/defensive assistant
- Penn State defensive coordinator/linebackers coach Tom Allen and Notre Dame running backs coach/run game coordinator Deland McCullough coached together at Indiana in 2016 and 2021. In 2016, Allen was associate head coach/defense and McCullough was running backs coach. In 2021, Allen was head coach and McCullough was associate head coach/running backs

TOP 5 MATCHUPS

- Penn State is 4-9 all-time in regular season matchups where both teams are ranked in the Top 5 of the AP Poll.
- · The Nittany Lions have played in six more matchups in bowl games and Penn State is 2-3-1 in those games.
- Penn State is 17-62-1 all-time against Top 5 teams, including a 15-56 record in regular season matchups.
- · When ranked among the Top 5, Penn State has an all-time record of 108-25-1.

Date	PSU Rank	Opponent	Score
11/4/78	No. 2	No. 5 Maryland	W, 27-3
11/28/80	No. 5	No. 4 Pittsburgh	L, 14-9
10/9/82	No. 3	at No. 4 Alabama	L, 42-21
11/26/82	No. 2	No. 5 Pittsburgh	W, 19-10
8/29/83	No. 4	vs. No. 1 Nebraska	L, 44-6
9/29/84	No. 4	vs. No. 2 Texas	L, 28-3
10/15/94	No. 3	at No. 5 Michigan	W, 31-24
10/5/96	No. 4	at No. 3 Ohio State	L, 38-7
11/8/97	No. 2	No. 4 Michigan	L, 34-8
8/28/99	No. 3	No. 4 Arizona	W, 41-7
10/9/21	No. 4	at No. 3 Iowa	L, 20-23
11/2/24	No. 3	No. 4 Ohio State	L, 13-20
12/7/24	No. 3	No. 1 Oregon	L, 37-45
1/9/25	No. 5	No. 3 Notre Dame	



PENN STATE VS. BIG TEN

PENN STATE VS. BIG TEN

- Penn State is 58-23 in the Big Ten since 2016.
- PSU won 13 consecutive games against Big Ten opponents from 2016-17, breaking its record of 12 from 1993-94.
- Penn State owns a 264-132-3 mark against Big Ten Conference teams since the Nittany Lions first opposed Ohio State in 1912.
- The Nittany Lions began play as a member of the Big Ten Conference in 1993 and have a 168-96 mark.
- Penn State played 132 games vs. the current Big Ten alignment when either or both Penn State itself (prior to 1993) or the opponent (Nebraska prior to 2011; Maryland and Rutgers prior to 2014; Oregon, UCLA, USC and Washington prior to 2024) was not yet a member of the Big Ten. The Nittany Lions went 92-37-3 in those games.

Record	1st	Last
	Meeting	Meeting
22-6	1954	2024
25-2	1993	2023
18-14	1930	2023
44-3-1	1917	2024
10-17	1993	2023
19-18-1	1914	2023
11-6	1993	2024
8-10	1920	2020
16-5	1993	2023
14-26	1912	2024
3-2	1960	2024
17-3-1	1951	2024
32-2	1918	2023
3-4	1963	2024
5-6	1922	2024
4-0	1921	2024
12-9	1953	2024
	22-6 25-2 18-14 44-3-1 10-17 19-18-1 11-6 8-10 16-5 14-26 3-2 17-3-1 32-2 3-4 5-6 4-0	Meeting 22-6 1954 25-2 1993 18-14 1930 44-3-1 1917 10-17 1993 19-18-1 1914 11-6 1993 8-10 1920 16-5 1993 14-26 1912 3-2 1960 17-3-1 1951 32-2 1918 3-4 1963 5-6 1922 4-0 1921

Bold indicates 2024 opponent

BIG TEN'S NEW TEAMS

- The Big Ten welcomed four former Pac-12 schools ahead of the 2024 season.
- Oregon, UCLA, USC and Washington joined the conference to expand the league to 18 teams. The Nittany Lions meet UCLA (10/5), USC (10/12), Washington (11/9) and Oregon (12/7) in 2024.
- Penn State's all-time names against the former Pac-12 schools:

I CIIII States all	-unite games against the former rac-	12 2010013
Date	Opponent	Score
12/3/1921	at Washington	W, 21-7
1/1/1923	vs. USC (Rose Bowl)	L, 3-14
12/17/1960	vs. No. 16 Oregon (Liberty Bowl)	W, 41-12
9/21/1963	at Oregon	Ŵ, 17-7
9/28/1963	UCLA	W, 17-14
9/26/1964	at UCLA	L, 14-21
10/3/1964	Oregon	L, 14-22
10/2/1965	UCLA	L, 22-24
10/15/1966	at No. 4 UCLA	L, 11-49
10/7/1967	No. 3 UCLA	Ľ, 15-17
10/12/1968	at UCLA	Ŵ, 21-6
1/1/1982	vs. No. 8 USC (Fiesta Bowl)	W, 26-10
12/26/1983	vs. Washington (Aloha Bowl)	W, 13-10
9/15/1990	at No. 6 USC	L, 14-19
9/14/1991	at USC	Ľ, 10-21
9/11/1993	USC	W, 21-20
9/10/1994	No. 14 USC	W, 38-14
1/2/1994	vs. No. 12 Oregon (Rose Bowl)	W, 38-20
8/25/1996	vs. No. 7 USC (Giants Stadium)	W, 24-7
8/27/2000	vs. No. 15 USC (Giants Stadium)	L, 5-29
1/1/2009	vs. No. 5 USC (Rose Bowl)	L, 24-38
1/2/2017	vs. No. 9 USC (Rose Bowl)	L, 49-52
12/30/2017	vs. No. 12 Washington (Fiesta Bowl)	
10/5/2024	UCLA	W, 27-11
10/12/2024		3-30 (OT)
11/9/2024	Washington	W, 35-6
12/7/2024	vs. No. 1 Oregon (Big Ten Championship)	L, 37-45
12/1/2024	vs. no. r oregon (big fell championship)	L, J/-4J

MILESTONE WATCH

- Drew Allar is 290 yards shy of 7,000 career total offense yards.
- Kaytron Allen is 205 yards shy of 3,000 career rushing yards.
- Abdul Carter is 2.5 tackles for loss shy of 40 career tackles for loss.
- Dominic DeLuca is 4 tackles shy of 100 career tackles.
- Zane Durant is 3.5 tackles for loss shy of 20 career tackles for loss.
- Tyler Elsdon is 1 tackle shy of 100 career tackles.
- Dvon J-Thomas is 7 tackles shy of 100 career tackles.
- Kobe King is 1.5 tackles for loss shy of 20 career tackles for loss.
- King is 9 tackles shy of 200 career tackles.
- Nicholas Singleton is 172 yards shy of 3,000 career rushing yards.

TEAM NOTES

STORIED PROGRAMS MEET

- Penn State and Notre Dame both rank among the top-10 programs in winning percentage and total victories in NCAA history.
- · Four of the top-10 winningest programs, by total wins and winning percentage, in NCAA history are from the Big Ten.
- Penn State sits No. 7 in all-time victories (943) and No. 9 in winning percentage (.691).
- Notre Dame sits tied-fourth with 960 all-time victories and No. 4 with an all-time winning percentage of .732.
- The Nittany Lions and the Fighting Irish are also among the most ranked teams in NCAA history according to the AP poll.
- Notre Dame has spent 98 weeks ranked No. 1 in the AP Poll (fourth all-time) and Penn State has earned the No. 1 ranking by the AP on 21 occasions (T-17th all-time). (Not including preseason rankings).
- Penn State's 711 weeks ranked among the AP Top 25 ranks ninth all-time, while Notre Dame's 889 weeks are the fourth-most in NCAA history.

ALL-AMERICAN HONORS

- Junior DE Abdul Carter and senior TE Tyler Warren became the 103rd and 104th first-team All-Americans, selected by NCAA-recognized outlets, in program history.
- With first team selections by the AFCA, Associated Press, FWAA, The Sporting News and Walter Camp Football Foundation, Carter has gualified to be Penn State's 15th Unanimous Consensus All-American and 45th consensus All-American
- Warren earned first-team honors from the FWAA and The Sporting News and second-team accolades from the AFCA, Associated Press and Walter Camp Football Foundation.
- Under head coach James Franklin, Penn State has earned 18 All-American selections by 16 players, chosen by NCAA-recognized outlets, and has multiple All-Americans in each of the last four seasons.

WARREN EARNS MACKEY AWARD, **HEISMAN VOTES**

- Penn State senior tight end Tyler Warren became the Nittany Lions' first ever recipient of the John Mackey Award, given to the nation's top tight end.
- He also finished seventh in the Heisman Trophy voting, the highest finish by any FBS tight end since Notre Dame's Ken MacAfee in 1977.
- Since 1942, Warren is one of seven tight ends to finish among the Heisman Top 7, joining UCLA's Burr Baldwin (7th; 1946), Stanford's Bill McColl (4th; 1951), Navy's Ron Beagle (7th; 1955), Michigan's Ron Kramer (6th; 1956), Wisconsin's Pat Richter (6th; 1962), Penn State's Ted Kwalick (4th; 1968) and Notre Dame's Ken MacAfee (3rd; 1977).
- · Among FBS tight ends in 2024, Warren is first in total touchdowns (12; 1st in Power Four) and ranks second in receiving yards (1,158; 1st), and yards per reception (11.8; 1st, min. 75 catches), second in receptions (98; 1st) and third in 100yard receiving games (4; 2nd), receiving yards per game (77.2; 1st) and tied for third in receiving touchdowns (8; 1st).
- He ranks second among FBS tight ends with 32 receptions of 15+ yards this season and ranks first in percentage of catches for first downs (63%) among FBS tight ends with 70+ catches.
- Warren ranks first among FBS tight ends with 16 red zone receptions, while ranking second in 10+ yard receptions (52; 1st in P4) and third in 25+ yard receptions (9; t-1st).
- Warren has set Penn State career tight end records for receptions (147), receiving yards (1,764), receiving touchdowns (19) and 100-yard receiving games (5).
- He owns Penn State and Big Ten season tight end records for receptions (98) and receiving yards (1,158), while setting the PSU single-season record in receptions.

DAWKINS COLLECTS WUERFFEL TROPHY

- · Penn State redshirt senior offensive lineman Nick Dawkins garnered the AllState Wuerffel Trophy.
- The Allstate Wuerffel Trophy, named after Danny Wuerffel, 1996 Heisman Trophy-winning quarterback at Florida, is considered college football's premier award for community service.
- Dawkins became the first Nittany Lion in program history to earn the Wuerffel Trophy.
- He founded the Dawkins Family Foundation, a 501(c)(3) organization dedicated to empowering communities through youth engagement. The foundation has awarded three scholarships to high school seniors and collaborates with the Lehigh Valley YMCA and Big Brothers Big Sisters to provide book bags for children and teens in need.
- Dawkins has interned with the YMCA of Centre County, where he developed a multi-sports camp and an Olympic Games camp as part of the YMCA's summer youth programming. Additionally, he volunteers at Parkland sports camps.
- He is the president of Penn State's chapter of Uplifting Athletes, which raises funds for rare disease research, notably through its "Lift for Life" workout competition each June.
- Dawkins also serves on the board of Devon Still's "Still Strong Foundation", which supports childhood cancer initiatives.
- Last year, Dawkins chaired the diversity, equity, and inclusion committee for Penn State's student-athlete advisory committee.

FRANKLIN EARNS 100TH WIN AT PSU

- · Head Coach James Franklin earned his 100th win at Penn State in the victory over SMU.
- Franklin reached 100 wins in 141 games at Penn State.
- He is one of seven current FBS coaches with 100+ wins at their current school, joining Iowa's Kirk Ferentz (204), Clemson's Dabo Swinney (179), Oklahoma State's Mike Gundy (169), Utah's Kyle Whittingham (167), Air Force's Troy Calhoun (135) and Georgia's Kirby Smart (104).
- Among current FBS coaches with 100+ wins at their current school, Franklin was the third-fastest to 100 wins behind only Smart (117) and Swinney (129).

IN THE CFP RANKINGS

- Penn State opened the 2024 College Football Playoff rankings at No. 6 and was ranked No. 4 in the December 8 poll.
- · Penn State is one of six FBS teams who have appeared in each of the last 18 CFP rankings.
- With appearances in the last 18 CFP rankings, Penn State is tied for the fifth-longest active streak among FBS teams.
- The Nittany Lions have appeared in the CFP rankings 42 times since the College Football Playoff was introduced in 2014.
- Penn State has ranked among the CFP Top 10 on 26 occasions.
- Penn State has finished in the CFP Top 12 seven times, ranking fourth-most among FBS teams and second among Big Ten teams.

THREE-STRAIGHT 10 WIN SEASONS

- With their win over Boise State, the Nittany Lions reached 13 wins in a season for the first time in program history.
- In 2024, Penn State tallied 12 wins in a season for the fourth time in program history, joining 1973, 1986 and 1994.
- The Nittany Lions won 12 games in a season for the first time under James Franklin.
- In 2024. Penn State reached 11 wins in a season for the 20th time in program history and 11 regular season wins for the seventh time.
- The Nittany Lions won 11 games in a season for the fifth time under Franklin (2016, 2017, 2019, 2022, 2024).
- PSU is one of six FBS programs with 11 wins in at least five of the last nine seasons, joining Alabama, Clemson, Georgia, Ohio State and Oklahoma.
- · Penn State won eight Big Ten games in a season for the third time in program history.



TEAM NOTES

- PSU has won 34 games over the last three seasons (2022, 2023, 2024). It marks the most wins in any three-year span, bettering 1971-73 (33 wins).
- Penn State joins Georgia (39), Michigan (36), Ohio State (34) and Oregon (35) among FBS teams with 34+ wins over the last three seasons.
- In 2024, PSU earned 10 wins and five road wins in a season for the ninth time in program history.
- The Nittany Lions won at least 10 games in back-to-back seasons for the 13th time in program history and won at least 10 games in three-straight seasons for the fourth time in program history, first time as a Big Ten member, and first time since 1980-82.
- Penn State joins Georgia, Ohio, Ohio State and Oregon as the only FBS teams who posted 10+ win seasons in 2022, 2023 and 2024.
- The Nittany Lions reached 10 wins for the sixth time since 2016.
- Penn State is one of nine FBS teams with at least 10 wins in at least six of the last nine seasons, joining Alabama (8), Boise State (6), Clemson (8), Georgia (7), Michigan (6), Notre Dame (7), Ohio State (8) and Oklahoma (6).

CARTER, WARREN EARNS BIG TEN POSTSEASON AWARDS

- Penn State DE Abdul Carter was named the Nagurski-Woodson Big Ten Defensive Player of the Year and Smith-Brown Big Ten Defensive Lineman of the Year.
- TE Tyler Warren was voted Kwalick-Clark Big Ten Tight End of the Year.
- Carter and Warren became Penn State's 39th and 40th major award winners of a conference award and the 13th and 14th in the James Franklin era.
- Carter is the seventh Nittany Lion to win the conference's Defensive Player of the Year Award, joining LB LaVar Arrington (1998), DE Courtney Brown (1999), DE Michael Haynes (2002), DT Jared Odrick (2009), DT Devon Still (2011) and DE Carl Nassib (2015).
- He is also the sixth Nittany Lion to win the Defensive Lineman of the Year honor, joining Brown (1999), DT Jimmy Kennedy (2002), DE Tamba Hali (2005), Odrick and Still.
- Warren is second Nittany Lion to earn the Big Ten Tight End of the Year award, joining Pat Freiermuth (2020).

B1G HONORS

- Penn State had 23 All-Big Ten selections across offense, defense and special teams.
- On offense, TE Tyler Warren was named first team by the coaches and media.
- OL Olaivavega loane was selected second team by the coaches and media.
- OL Sal Wormley was voted third team by the media and honorable mention by coaches.
- QB Drew Allar, OL Anthony Donkoh, OL Drew Shelton and RB Nicholas Singleton were tabbed honorable mention by the coaches and media.
- RB Kaytron Allen, OL Nick Dawkins and WR Harrison Wallace III were selected honorable mention by the media.
- On defense, DE Abdul Carter led the way as a first team selection by the coaches and media.

- LB Kobe King was tabbed second team by the coaches and media.
- S Jaylen Reed earned second team honors by the coaches and media.
- CB A.J. Harris garnered third team accolades by the coaches and media.
- DT Zane Durant was voted honorable mention by the coaches and media.
- LB Tony Rojas was tabbed honorable mention by the coaches.
- DE Dani Dennis-Sutton, DT Dvon J-Thomas, CB Jalen Kimber and S Zakee Wheatley were named honorable mention by the media.
- On special teams, LS Tyler Duzansky was voted third team by the media and honorable mention by the coaches.
- K Ryan Barker was tabbed honorable mention by the coaches and media.
- KR Nicholas Singleton were selected honorable mention by the media.

AWARD FINALISTS/SEMIFINALISTS

- On Nov. 5, senior TE Tyler Warren was named a finalist for the Mackey Award, given to the nation's top tight end, on Nov. 26.
- Warren was also a finalist for the Paul Hornung Award, for the most versatile player in college football.
- Junior DE Abdul Carter was a finalist for the Lombardi Award, presented to an outstanding lineman, and the Ted Hendricks Award, given to the nation's best defensive end.
- He was also a finalist for the Bednarik Award and Bronko Nagurski Trophy, both presented to an outstanding defensive player.
- Carter and Warren are also semifinalists for Walter Camp Player of the Year.
- Redshirt senior OL Nick Dawkins was a finalist for the Allstate Wuerffel Trophy.
- Redshirt freshman OL Anthony Donkoh is a semifinalist for the Shaun Alexander Freshman of the Year award.

BOISE STATE NOTES

- Penn State won its first ever meeting against Boise State.
- The Nittany Lions are now 8-0 in Fiesta Bowl appearances.
- The Nittany Lions have played 15 games in a season for the first time in program history.
- Penn State reached 13 wins in a season for the first time in program history.
- With the victory, Penn State has won 34 games over the last three seasons (2022, 2023, 2024). It marks the first time in program history that Penn State has won at least 34 games over a three-year span.
- TE Tyler Warren's two touchdown receptions are tied for Penn State's bowl/CFP record with Bobby Engram (2; 1996 Outback Bowl), Chris Godwin (2; 2017 Rose Bowl) and DaeSean Hamilton (2; 2017 Fiesta Bowl). Warren was named the game's offensive MVP
- RB Kaytron Allen (1,026 yards) and RB Nicholas Singleton (1,015 yards) became the first Penn State duo to rush for 1,000 yards in a season.

RECORD BREAKDOWN

2024 PENN STATE FOOTBALL 11

Overall Record
Day Games .9-1 Night Games (6 p.m. or later) .4-1
TV Games
BTN
CBS
ESPN
NBC
Peacock1-0
TNT1-0
Scoring First
Opponent Scoring First5-1
Leading at the Half
Trailing at the Half
Leading after Third Qtr
Trailing after Third Qtr
Tied after Third Qtr0-0
Overtime Games1-0
Scoring less than 20 pts0-1
Scoring 20-29 points
Scoring 30-39 Points
Scoring 40+ Points
Allowing 10 points or less
Allowing 21-30 points
Allowing 31+ points
Rushing for less than 100 yds1-0
Rushing for 100-199 yds
Rushing for 200-299 yds
Rushing for 300+ yds1-0
Passing for less than 200 yds
Passing for 200-299 yds
Passing for 400+ yds
Totaling less than 300 yds total offense0-1
300-399 yds of total offense
400-499 yds of total offense5-0
500+ yds of total offense
Allowing less than 100 yds rushing
Allowing more than 100 yds rushing
Allowing less than 300 yds total offense 9-0 Allowing 300+ yds total offense 4-2
Having a 100-yd rusher
Having a roo ya rasher
Not having a 100-yd rusher
Opp. having a 100-yd rusher
No turnovers
1-3 turnovers
4+ turnovers
No takeaways
1 or 2 takeaways
3 or more takeaways4-0
More than 30:00 of possession
Less than 30:00 of possession

AT THE START

Opponent	Coin Toss	Choice	PSU 1st Drive	Opponent 1st Drive	Game Captains		
at West Virginia	West Virginia	Receive	Fumble	Punt	Dominic DeLuca, Riley Thompson, Tyler Warren, Kevin Winston Jr.		
BOWLING GREEN	Penn State	Defer	Touchdown	Touchdown	Dominic DeLuća, Zane Durant, Kobe King, Riley Thompson		
KENT STATE	Penn State	Defer	Interception	Punt	Dominic DeLuca, Kobe King, Elliot Washington II		
ILLINOIS* UCLA* at USC*	Penn State	Defer	Touchdown	Touchdown	Dominic DeLuca, Kobe King, Javlen Reed, Tyler Warren		
UCLA*	UCLA	Defer	Punt	Turnover on Downs	Nick Dawkins, Dominic DeLuca, Dani Dennis-Sutton		
at USC*	USC	Receive	Field Goal	Punt	Dominic DeLuca, Olaivavega Ioane, DaKaari Nelson, Jaylen Reed		
at Wisconsin* OHIO STATE* WASHINGTON*	Penn State	Defer	Fumble	Field Goal	Dominic DeLuca, Dominic Rulli, Drew Shelton, Riley Thompson		
OHIO STATE*	Ohio State	Defer	Field Goal	Interception	Dominic DeLuca, Tyler Elsdon, Olaívavega Ioane, Keviń Winstón Jr.		
WASHINGTON*	Penn State	Defer	Touchdown	Missed Field Goal	Dominić DeLuca, Kobe King, DaKaari Nelson, Tyler Warren		
at Purdue*	Purdue	Defer	Touchdown	Punt	Nick Dawkins, Dominic DeLuca, Zane Durant, Kobe King		
at Minnesota*	Minnesota	Defer	Punt	Touchdown	Nick Dawkins, Domínic DeLuca, Kobe King, Nicholas Singleton		
MARYLAND*	Maryland	Defer	Fumble	Touchdown	Dominic DeLuca, Cam Miller, Jaylen Reed, Tyler Warren		
vs. Oregon	Penń State	Defer	Field Goal	Touchdown	Abdul Carter, Dominic DeLuca, Jaylen Reed, Tyler Warren		
SMU	SMU	Defer	Punt	Turnover on Downs	Dominic DeLuca, Vega Ioane, Kobe King, Jaylen Reed		
vs. Boise State	Penn State	Defer	Touchdown	Missed Field Goal	Abdul Carter, Dominic DeLuca, Kobe King, Nicholas Singleton		

* Big Ten Conference Game



HISTORIC SERIES

- The Nittany Lions have played 23 teams 20 or more times in the 137-year history of the program.
- Penn State owns a winning record against 18 of the 23 teams that it has met 20 or more times.
- Six of the 23 teams are on the 2024 schedule, including West Virginia (61), Illinois (28), Wisconsin (21), Ohio State (40), Purdue (21) and Maryland (48).
- Eighteen of the 23 programs are currently members of NCAA Division I FBS.

Team	Meetings	Record
Pittsburgh	100	53-43-4
Syracuse	71	43-23-5
West Virginia	61	50-9-2
Maryland *	48	44-3-1
Penn ^	47	18-25-4
Temple	45	40-4-1
Ohio State *	40	14-26
Bucknell ^	38	28-10
Michigan State *	38	19-18-1
Navy	38	19-17-2
Rutgers *	34	32-2
lowa *	32	18-14
Gettysburg ^	28	27-0-1
Illinois *	28	22-6
Indiana *	27	25-2
Michigan *	27	10-17
Army	26	14-10-2
Boston College	24	20-4
Lehigh ^	23	16-6-1
Northwestern*	21	16-5
Purdue*	21	17-3-1
Wisconsin*	21	12-9
Lebanon Valley ^	20	20-0

* - Current Big Ten team | ^ - Current Non-FBS university

Bold indicates 2024 opponent

HOME SWEET HOME

- With a 323-82 all-time record in Beaver Stadium, Penn State is tied for the sixth-best record in its venue amongst current FBS schools and tied for first in the Big Ten.
- The Nittany Lions welcomed 111,030 fans against Ohio State on Nov. 2, a Beaver Stadium record, and 110,233 fans against Washington for the Penn State White Out Game, which ranks ninth in stadium history.
- Penn State averaged 108,409 fans in seven home games in 2023, which is the second-highest single-season average attendance in Beaver Stadium history and is the highest since record 108,917 average in 2007.
- Only Alabama (.844) and Oklahoma (.816) have higher winning percentages in facilities older than Beaver Stadium.

School	Stadium Name (Opened)	Rec	<u> Win %</u>
1. Alabama	Bryant-Denny Stadium (1929)	304-55-3	.844
2. Boise State	Albertsons Stadium (1970)	293-61	.828
3. Marshall	Joan C. Edwards Stadium (1991)	189-42	.818
4. Oklahoma	Gaylord Family-Oklahoma Memorial Stad.	(1923) 428-91-15	.816
5. Ga. Southern	Paulson Stadium (1984)	218-51	.810
6. Penn State	Beaver Stadium (1960)	323-82	.798
7. Ohio State	Ohio Stadium (1922)	479-115-20	.796
8. Georgia	Sanford Stadium (1929)	386-107-9	.778
9. Auburn	Jordan-Hare Stadium (1939)	349-99-7	.775
10. Tennessee	Neyland Stadium (1921)	499-142-17	.771

TOP 10 BEAVER STADIUM CROWDS

Date	Result	Attendance
11/2/24	Ohio State 20, Penn State 13	111,030
9/29/18	Ohio State 27, Penn State 26	110,889
11/11/23	Michigan 24, Penn State 15	110,856
9/23/23	Penn State 31, Iowa 0	110,830
10/21/17	Penn State 42, Michigan 13	110,823
9/14/02	Penn State 40, Nebraska 7	110,753
9/2/23	Penn State 38, West Virginia 15	110,747
10/19/19	Penn State 28, Michigan 21	110,669
11/9/24	Penn State 35, Washington 6	110,233
10/27/07	Ohio State 37, Penn State 17	110,134

TEAM NOTES

- Allen and Singleton is the first Big Ten duo since Iowa's Akrum Wadley (1,081) and Leshun Daniels Jr. (1,058) in 2016 and the ninth Big Ten RB duo to run for 1,000 yards in a season.
- Allen and Singleton is the only RB duo in the FBS this season with 1,000 rushing yards.
- On a 23-yard run in the third quarter, Allen hit the 1,000-rushing yard mark for the season. He is the 18th Penn State player (28th occasion) to reach 1,000 rushing yards in a season.
- On a 58-yard touchdown run, Singleton went over 1,000 rushing yards on the season.
- Singleton went over 1,000 rushing yards in a season for the second time in his career, joining John Cappelletti (1972, 1973), Blair Thomas (1987, 1989), Curtis Enis (1996, 1997), Evan Royster (2008, 2009) and Saquon Barkley (2015, 2016, 2017) as Nittany Lions with multiple 1,000-yard rushing seasons.
- On the 13-yard touchdown reception, Warren hauled in his 98th reception of the season, breaking the Penn State season record held by Allen Robinson (97; 2013).
- Penn State forced four takeaways, including three interceptions and a fumble recovery.
- PSU held Boise State to 108 rushing yards on 40 carries (2.7 per rush). Boise State entered the game ranked fifth in the FBS, averaging 250.5 rushing yards per game.
- The Nittany Lions forced one fourth-down stop and held Boise State to 1-of-4 in the red zone, including stops on all three red zone possessions in the fourth quarter.
- S Zakee Wheatley posted three tackles (2 solo), an interception, and a fumble recovery. He was named Defensive Player of the Game for his efforts.

SMU NOTES

- Penn State is now 2-0-1 all-time against SMU.
- The Nittany Lions are 11-6 in full-stadium Penn State White Out games, including six-straight wins.
- Penn State is 6-2 when wearing its Generations of Greatness uniforms.
- Penn State earned its first win in a College Football Playoff game and improved to 32-20-2 all-time in postseason games (bowls + CFP).
- Head Coach James Franklin earned his 100th win at Penn State.
- Penn State reached 12 wins in a season for the fourth time in program history, joining the 1973, 1986 and 1994 seasons.
- The Nittany Lions won 11 games in a season for the first time under Franklin.
- LB Dominic DeLuca picked off a pass and returned it 23 yards for a touchdown in the first quarter. He added another interception in the second quarter.
- LB **Tony Rojas** intercepted a pass and returned it 59 yards for a touchdown in the second quarter. Rojas' 59-yard return for a touchdown is Penn State's longest interception return for a touchdown in a bowl/CFP game.
- Penn State returned two interceptions for touchdowns in the same game for the first time since 1998 vs. Michigan State (David Macklin, 55 yards; Anthony King, 25 yards).
- Penn State has returned four interceptions for touchdowns this season.

 The last time Penn State returned four interceptions for touchdowns in a season was 1998 (LaVar Arrington, 16 yards vs. Bowling Green; Joe Dawkins, 30 yards; David Macklin, 55 yards vs. Michigan State; Anthony King, 25 yards vs. Michigan State).

OREGON NOTES

- Penn State is now 3-2 all-time against Oregon.
- Penn State is 1-1 in Big Ten Championship Games.
- The Nittany Lions are 4-13 all-time against opponents ranked No. 1 in the AP Poll.
- In the first half, Penn State and Oregon broke the Big Ten Championship game record with a combined 55 points, bettering the 52 points by Nebraska and Wisconsin in 2012.
- Penn State's 6 play, 97-yard touchdown drive in the fourth quarter is the longest scoring drive in Big Ten Championship game history based on yards.
- The 82 combined points for Penn State and Oregon are the second-most in a Big Ten Championship game behind the 101 points by Wisconsin and Nebraska in 2012.
- The Nittany Lions gained 518 total yards. Oregon entered the game allowing 283.8 total yards per game.
- The Nittany Lions rushed for 292 yards. Oregon entered the game allowing 112.3 rushing yards per game.
- RB Kaytron Allen (124) and RB Nicholas Singleton (105) both rushed for over 100 yards in the same game for the third time in their career.
- On a 7-yard catch in the first quarter, TE Tyler Warren broke the Big Ten record for season receiving yards by a tight end, topping Wisconsin's Travis Beckum's 982 receiving yards in in 2007.
- On a 28-yard reception in the first quarter, Warren became the fifth Nittany Lion (seventh occasion) to go over 1,000 receiving yards in a season.

MARYLAND NOTES

- With Penn State's 44-7 win over Maryland and Michigan's 13-10 win over Ohio State, the Nittany Lions clinched a spot in the 2024 Discover Big Ten Championship Game.
- Penn State reached 11 wins in a season for the 20th time in program history and 11 regular season wins for the seventh time.
- The Nittany Lions won 11 games in a season for the fifth time under James Franklin (2016, 2017, 2019, 2022, 2024).
- On the 7-yard touchdown catch, TE **Tyler Warren** broke a tie with Pat Freiermuth (16; 2018-20) for the Penn State tight end career touchdown receptions record.
- On a 9-yard catch in the third quarter, Warren set the Penn State tight end career receptions record, previously held by Mike Gesicki (129; 2014-17).
- On a 20-yard catch in the first quarter, Warren broke a tie with Wisconsin's Travis Beckum (75; 2007) for the most receptions by a Big Ten tight end in a season.
- Penn State limited Maryland to 10 rushing yards in the first half and 35 passing yards in the second half.
- The Nittany Lions forced three takeaways, all interceptions.
- The Nittany Lions gave up 27 total yards and 16 rushing yards in the third quarter.
- PSU limited Maryland to 97 yards on 27 plays in the second half.



TEAM NOTES

MINNESOTA NOTES

- The Nittany Lions have won their five road games in a season for the first time since 1994 and went 4-0 on the road in Big Ten games for the third time in program history, joining the 1994 and 2009. In 1994, PSU had a road win at Temple that was played at Franklin Field on the campus of Penn.
- PSU won five true road games in a season for the first time since 1985
- · Penn State reached 10 wins in a season for the 27th time in program history and 10 regular season wins for the 21st time.
- · The Nittany Lions have won at least 10 games in back-to-back seasons for the 13th time in program history.
- · Penn State won 10 games in three-straight seasons for the fourth time in program history and the first time since 1980-82 (10 wins in 1980; 10 in 1981; 11 in 1982).
- On an 8-yard catch in the third quarter, TE Tyler Warren broke the Penn State tight end career receiving yards record. He surpassed Mike Gesicki (1,481; 2014-17).
- Warren has 75 receptions this season, tying the Big Ten season tight end receptions record, matching Wisconsin's Travis Beckum (75 receptions in 2007).
- The Nittany Lions gave up 22 rushing yards on 15 attempts in the second half.
- TE Luke Reynolds gained 32 rushing yards on a fake punt in the fourth quarter.

PURDUE NOTES

- · Between four scoring drives against Washington and two against Purdue, the Nittany Lions scored on six-straight first half drives before a punt in the second quarter.
- The Nittany Lions tallied 539 total yards, including 305 through the air.
- TE Tyler Warren earned his fourth career 100-yard receiving game, tying Ted Kwalick (4; 1966-68) for the Penn State tight end record.
- · The senior hauled in a 15-yard touchdown grab in the first quarter. It was his 16th career touchdown reception, tying Pat Freiermuth (16; 2018-20) for the Penn State tight end career record.
- Warren scored on a career-long 48-yard run in the third quarter.
- · Since 1956, Warren is the seventh FBS true tight end with four rushing touchdowns in a season.
- Since 1956, Warren is the only Big Ten tight end with four rushing touchdowns in a season.
- · Penn State held Purdue without a point in the third quarter and limited the Boilermakers to seven second-half points.
- · The Nittany Lions held Purdue to 35 yards on 10 plays and three rushing yards on five attempts in the third quarter.

WASHINGTON NOTES

- Penn State is now 4-0 all-time against Washington.
- · Penn State welcomed 110,233 fans. It is the ninth-largest attendance in Beaver Stadium history.
- · It marks the sixth full-stadium Penn State White Out game with 110.000+ fans.
- On a catch in the fourth quarter, TE Tyler Warren broke the Penn State tight end season receptions record, previously held by Mike Gesicki (57; 2017).
- Later in the fourth quarter, Warren broke the Penn State tight end season receiving yards record, held by Gesicki (679; 2017).
- S Jaylen Reed intercepted a pass in the second quarter. He had interceptions in three games among a four-game span (at USC, at Wisconsin, Washington).
- DE Abdul Carter collected six tackles, four tackles for loss, two sacks and a forced fumble.

OHIO STATE NOTES

- Penn State is now 14-26 all-time against Ohio State and 6-11 in home games in the series.
- · The Nittany Lions are 4-8 all-time in regular-season matchups where both teams are ranked in the Top 5 of the AP Poll.

- Penn State welcomed 111,030 fans, a Beaver Stadium record. The previous record was 110,889 against Ohio State on Sept. 29, 2018.
- · Penn State snapped a streak of scoring 20 or more points in 10-straight games.
- The Nittany Lions snapped a streak of tallying 300 or more total yards in 10-straight games.
- · CB Zion Tracy intercepted a pass on Ohio State's opening drive and returned it 31 yards for a touchdown. It was his first career interception.
- · Penn State had interception returns for touchdowns in backto-back games (Tracy; Jaylen Reed, 19 yards at Wisconsin) for the first time since 2003 (Yaacov Yisrael, 83 yards at Iowa; Alan Zemaitis, 78 yards vs. Ohio State).
- · S Zakee Wheatley forced a fumble on the 2-yard line that went into the end zone for a touchback in the second quarter.
- DE Abdul Carter recorded two sacks, with solo sacks in both the second and third guarters.

WISCONSIN NOTES

- This marks the 20th time Penn State has started a season 7-0 and the third time under James Franklin (2017, 2019).
- Penn State is 4-0 to start Big Ten play for the eighth time and the third time under Franklin (2017, 2019).
- · Penn State S Jaylen Reed recorded an interception and returned it 19 yards for a touchdown in the third quarter.
- · It was Penn State's first interception return for a touchdown since Dominic DeLuca's 26-yard return against Delaware in 2023 and PSU's first interception return for a touchdown against a Big Ten opponent since Curtis Jacobs' 47-yard return at Michigan in 2022.
- Penn State limited Wisconsin to 81 rushing yards, including just 10 rushing yards in the second half.

USC NOTES

- · The Nittany Lions earned their first win over USC at the LA Memorial Coliseum.
- Penn State improved to 6-0 for the second-straight year. PSU is the only FBS team to start 6-0 in each of the last two seasons.
- · Penn State earned its first win in an overtime game since September 1, 2018 against Appalachian State (45-28) and its first win in an overtime game against a Big Ten opponent since October 2, 2016 vs. Minnesota (29-26).
- Penn State won on a game-winning field goal (36-yard kick by Ryan Barker) for the first time since August 30, 2014 against UCF when Sam Ficken hit a 36-yarder.
- · Penn State snapped a streak holding four-straight Big Ten opponents to less than 100 rushing yards. USC finished the game with 189 rushing yards.
- PSU broke a streak of five-straight games not allowing a point in the third quarter. USC hit a 39-yard field goal with 28 seconds left in the third quarter.
- TE Tyler Warren set a Penn State and Big Ten tight end record with 224 receiving yards (on 17 catches).
- · Warren joined Northwestern's Jon Harvey (208 yards vs. Michigan, 1982) as the only Big Ten tight ends to go over 200 receiving vards in a game.
- · Warren's 17 receptions are a Penn State record and tie Harvey for most by a Big Ten tight end. His 17 receptions also tied an FBS tight end record, set by New Mexico's Emilio Vallez in 1967 and equaled by Harvey in 1982.
- · Warren is the first FBS tight end to go over 200 receiving yards in a game since Utah's Dalton Kincaid had 234 receiving yards against USC on Oct. 15, 2022.
- · Warren's 224 receiving yards are second-most by a Penn State player, behind only Jahan Dotson's 242 yards at Maryland in 2021).
- His 17 receptions are the most by an opponent in USC's 137-year football history.
- · QB Drew Allar threw for 391 passing yards, sixth-most in a game by a PSU guarterback and PSU's most in a game since Sean Clifford's 401 yards vs. Villanova in 2021.

2024

NATIONAL NITS

Below is a list of Penn State players that rank among the top-100 individuals and top-50 teams in the most recent season statistical rankings

2024 PENN STATE FOOTBALL 13

Rankings listed NCAA/Big Ten; Statistics are from January 4, 2024

QB Drew Allar

- Passing Efficiency 157.2 (10/4)
- Completion Percentage 67.4 (12/5) Yards Per Pass Attempt - 8.60 (13/4)
- Passing Yards 3,192 (19/3)
- Passing Touchdowns 24 (26/4)
- Points Responsible For 180 (27/4)
- Yards Per Completion 12.77 (36/4)
- Points Responsible For Per Game 12.0 (60/5)
- Total Offense Per Game 231.8 (60/6)
- Passing Yards Per Game 212.8 (62/9) Completions Per Game - 16.67 (65/9)
- **RB Kaytron Allen**
- - Rushing Yards 1,026 (42/6) Rushing Yards Per Game - 68.4 (74/10)
 - Yards Per Carry 5.10 (78/9)
 - Total Touchdowns 10 (78/15)
 - Rushing Touchdowns 8 (84/16)

K Ryan Barker

- Field Goal Percentage 82.4 (39/7)
- Field Goals Per Game 1.08 (74/9) Points Per Game - 6.7 (90/10)
- **DE Abdul Carter**
- Tackles For Loss Per Game 1.4 (5/1)
- Sacks Per Game 0.73 (15/4)
- LB Dominic DeLuca Total Interceptions - 3 (53/6)
- S Jaylen Reed
- Total Interceptions 3 (53/6) LB Tony Rojas
- Total Interceptions 3 (53/6)
- **RB Nicholas Singleton** Yards Per Carry - 6.46 (10/1)
 - All-Purpose Yards Per Game 119.07 (20/3)

 - Total Touchdowns 14 (31/4) Rushing Yards 1,015 (45/7) Rushing Yards Per Game 72.5 (64/9)
 - Rushing Touchdowns 9 (66/14)
 - Combined Kick Return Yards 310 (77/7)
- WR Harrison Wallace III
- Yards Per Reception 15.72 (81/11)
- TE Tyler Warren

S Zakee Wheatley

• TEAM

Receiving Yards - 1,158 (11/2) Receptions Per Game - 6.5 (17/4)

Fumbles Recovered - 2 (18/2)

Interceptions - 18 (4/1)

First Downs Offense - 347 (2/1)

Red Zone Defense - 68.4 (4/2)

Total Defense - 288.8 (6/4)

Scoring Defense - 15.8 (7/3)

Defensive Touchdowns - 4 (5/1)

Passing Efficiency - 158.44 (8/4)

Tackles For Loss Per Game - 7.4 (9/1)

Completion Percentage - 67.6 (9/5)

Fourth Down Conversions - 69.6 (13/4)

Tackles For Loss Allowed - 3.93 (14/3)

Third Down Conversions - 47.0 (15/3)

Passing Efficiency Defense - 117.32 (25/6)

Third Down Conversions Defense - 34.8 (30/4)

Rushing Offense - 202.2 (18/1)

Sacks Allowed - 1.27 (23/4)

Scoring Offense - 33.7 (24/4)

Total Offense - 436.3 (25/3)

Turnovers Lost - 14 (29/7)

Passing Defense - 187.9 (27/7)

Red Zone Offense - 88.7 (30/5)

Interceptions Thrown - 9 (42/8)

Yards Per Completion - 12.54 (44/5)

Kick Return Defense - 19.08 (45/7)

Kick Return Average - 21.2 (46/7)

Sacks Per Game - 2.60 (33/5)

Fumbles Lost - 5 (24/5)

Turnover Margin - Plus-10 (21/4)

Rushing Defense - 100.9 (8/5)

Takeaways - 24 (16/1)

Receiving Yards Per Game - 77.2 (33/4) Receiving Touchdowns - 8 (36/8) Total Touchdowns - 12 (46/6)

All-Purpose Yards Per Game - 90.33 (90/12)

TEAM NOTES

UCLA NOTES

- The Nittany Lions are 6-3 in Penn State Stripe Out games.
- · Penn State improved to 5-0 for the fourth-straight year. The Nittany Lions are the only FBS team to start 5-0 in each of the last four seasons.
- It is the first time in program history Penn State has started 5-0 in four-straight seasons.
- This marks the 35th time Penn State has started a season 5-0 and the sixth time under James Franklin.
- Penn State scored on a 16-play, 82-yard drive, covering 8:36 in the second quarter. It was Penn State's longest drive by plays since a 17-play drive against lowa in 2023 and its longest drive by time since a 9:04 drive against Indiana in 2019.
- TE Tyler Warren recorded his 17th total touchdown (14 receiving; 3 rushing) at Penn State, breaking a tie with Pat Freiermuth (16 receiving; 2018-20) for the most all-time by a PSU tight end
- WR Liam Clifford had his first career 100-yard receiving game with 107 yards on three catches.
- In the third quarter, Penn State held UCLA to (-9) yards (5 passing, -14 rushing) on 11 plays.
- Penn State allowed 106 yards on 34 offensive plays to UCLA in the second half.

ILLINOIS NOTES

- · Penn State is 17-15 all-time in Big Ten openers, including wins in its last four and seven of the last eight.
- Penn State is 75-24-5 in Homecoming games.
- · From the 1:41 mark of the second guarter (when Illinois had the ball at the Penn State 2-yard line) until the end of the game, the Nittany Lions held Illinois to 39 total vards.
- A missed field goal in the red zone by the Illini in the second quarter snapped a streak of 36-straight red zone scores, which was the longest in the country.
- Penn State had a season-high 13 tackles for loss, the most since recording 14 in 2023 vs. UMass, and most in a Big Ten game since 2022 at Rutgers (15).
- · The Nittany Lions recorded a season-high seven sacks, their most since notching seven in 2023 at Michigan State.
- DE Abdul Carter was the first Nittany Lion with four tackles for loss in a game since Yetur Gross-Matos against lowa in 2018.

KENT STATE NOTES

- · Penn State posted 718 yards of total offense and allowed 66 total yards on defense, a difference of 652 yards. The difference is the most for a Penn State team since 1947 and according to ESPN Stats & Info, the highest yard differential in the FBS in the last 20 years.
- · Penn State had a school-record 718 vards of offense. The previous record was 711 yards vs. Susquehanna in 1926.
- · The Nittany Lions had a school-record 40 first downs. The previous record was 38 vs. West Virginia in 1962.
- PSU had eight different players score a touchdown in a game for the first time since eight scored against Georgia State in 2017.
- Penn State's 409 passing yards are the fifth-highest in school history and the most since the Nittany Lions had 429 passing yards vs. Villanova in 2021.
- · Between the second and third quarters, Penn State scored four touchdowns in a 7:36 span, while covering 319 yards.
- Penn State had three different players (QB Drew Allar, QB Beau Pribula, TE Tyler Warren) throw a passing touchdown in the same game since 2008 in a 55-13 win over Syracuse (QB Daryll Clark, QB Pat Devlin, QB Paul Cianciolo).
- Warren threw a 17-yard touchdown pass to Nicholas Singleton in the second quarter. It was Warren's first career touchdown pass
- · Warren is the first non-PSU guarterback with a passing and receiving touchdown in the same game since WR KeAndre Lambert-Smith against Michigan State in 2022.

- Penn State held Kent State to 66 yards of offense (48 rushing, 18 passing), tied for the seventh-fewest since 1947. It is the fewest yards allowed by the Nittany Lions since holding Michigan State to 53 vards of total offense in 2023.
- The Nittany Lions held Kent State to 20 total yards in the first quarter (0 pass, 20 rush) and 40 total yards in the first half (18 pass, 22 rush). Penn State held Kent State to 26 yards in the second half (0 pass, 26 rush).
- The 18 passing yards allowed are the fewest allowed by Penn State under James Franklin.
- · Penn State only allowed six first downs, the fewest since allowing five at Michigan State in 2023.
- · The two passing completions allowed are the second-fewest allowed under Franklin and the lowest number of completions allowed since Army had one completion in 2015.

BOWLING GREEN NOTES

- · Penn State snapped a streak of 28 games not allowing a firstdrive touchdown, dating back to the Michigan State game in 2021. It was the nation's longest active streak.
- The Nittany Lions snapped a streak of 15-straight regularseason non-conference matchups without allowing more than 20 points in a game.
- · Penn State is 123-13-1 all-time in home openers and 55-10 in Beaver Stadium home openers, including wins in 21 of the last 23 home openers.
- On Bowling Green's opening drive, Penn State snapped a streak of 28-straight games not allowing a first-drive touchdown, dating back to the Michigan State game in 2021. It was the nation's longest active streak.
- The Nittany Lions snapped a streak of 15-straight regular season non-conference games not allowing more than 20 points.
- RB Nicholas Singleton and RB Kaytron Allen each rushed for 100 yards in the same game for the second time in their careers.
- TE Tyler Warren's 146 receiving yards were a then-Penn State tight end record in a game, topping Matt Kranchick's 136 yards against Wisconsin in 2003.
- Penn State held Bowling Green to six total yards in the third quarter (1 rushing, 5 passing).

WEST VIRGINIA NOTES

- · The Nittany Lions have won six-straight matchups in the series and 34 of the last 36 contests.
- Penn State is now 114-22-2 all-time in season openers and has won 20 of its last 23 season-opening contests.
- · Due to lightning in the area, the start of the second half was delayed by 2 hours and 19 minutes.
- QB Drew Allar threw three touchdown passes in the second quarter, becoming the first Penn State quarterback to throw three touchdown passes in a quarter since Trace McSorley against Michigan State in 2016 (third guarter - Chris Godwin 34 yards, Mike Gesicki 45 yards, Godwin 59 yards).
- · Penn State forced three turnovers, including two fumbles and an interception.
- S Kevin Winston Jr. tied a career high with 12 tackles (7 solo), earning his third career double-digit tackle game.
- Winston claimed Big Ten Defensive Player of the Week honors.
- in the fourth guarter, DE Dani Dennis-Sutton recovered a fumble and CB Elliot Washington II picked off a pass.

STREAKING

- · Penn State has not allowed a special teams touchdown in 76-straight games, dating back to the start of the 2019 season.
- Penn State has won 21 consecutive games against teams that are not members of a Power Four conference.
- Penn State has won 22 consecutive games over non-conference opponents during the regular season, dating back to a win over Temple in 2016.
- Penn State has won 28-straight non-conference home games, dating back to a win over Kent State in 2013.

SEASON HONORS

DREW ALLAR, QUARTERBACK

All-Big Ten Honorable Mention Davey O'Brien Award Semifinalist (11/12) Johnny Unitas Golden Arm Award Top 10 Davey O'Brien Award Great 8 (9/3) Maxwell Award Watch List Reese's Senior Bowl Watch List

KAYTRON ALLEN, RUNNING BACK All-Big Ten Honorable Mention (Media) Doak Walker Award Watch List Reese's Senior Bowl Watch List

TOM ALLEN, DEFENSIVE COORDINATOR/LB Broyles Award Nominee

RYAN BARKER, KICKER Academic All-Big Ten All-Big Ten Honorable Mention Big Ten Freshman of the Week (10/14)

ALEX BIRCHMEIER, OFFENSIVE LINE Academic All-Big Ter

HENRY BOEHME, OFFENSIVE LINE Academic All-Big Ten

Acdeninc Air-big ten **ACDUL CARTER, DEFENSIVE END** AFCA All-America First Team Associated Press All-America First Team FWAA All-America First Team The Sporting News All-America First Team Walter Camp All-America First Team Associated Press Big Ten Defensive Player of the Year Associated Press Big Ten Defensive Player of the Year Associated Press All-Big Ten Defensive Player of the Year Associated Press All-Big Ten Defensive Player of the Year Associated Press All-Big Ten Defensive Player of the Year Associated Press All-Big Ten Defensive Player of the Year Magurski-Woodson Big Ten Defensive Lineman of the Year All-Big Ten First Team Ted Hendricks Award Finalist (11/26) Bednarik Award Semifinalist (11/22) Lombardi Award Finalist (11/20) Walter Camp Defensive Player of the Week (11/12) Bednarik Award Semifinalist (11/12) Bednarik Award Semifinalist (11/12) Bednarik Award Semifinalist (11/12) Bednarik Award Player of the Week (10/1) Bronko Nagurski Player of the Week (10/1) Bronko Nagurski Player of the Week (9/30) Senior Bowl Co-Defensive Player of the Week (9/30) Senior Bowl Co-Defensive Player of the Week (9/30) Butkus Award Watch List Preseason Walter Camp All-America Preseason ESPN All-America (Second Team) Preseason ESPN All-America (Second Team) Preseason ESPN All-America (Second Team) Preseason The Athletic All-America (Second Team) Pre ABDUL CARTER, DEFENSIVE END

BEN CHIZMAR, LINEBACKER Academic All-Big Ten

LIAM CLIFFORD, WIDE RECEIVER Academic All-Big Ten

COOPER COUSINS, OFFENSIVE LINE Shaun Alexander Freshman of the Year Award Watch List Preseason 247Sports True Freshman All-America Preseason ESPN Irue Freshman All-America Preseason On3 True Freshman All-America

AMIEL DAVIS, RUNNING BACK Academic All-Big Ten

NICK DAWKINS, OFFENSIVE LINE

Wuerffel Trophy Winner (12/12) Academic All-Big Ten All-Big Ten Honorable Mention (Media) Wuerffel Trophy Finalist (11/26) Allstate AFCA Good Works Team Wuerffel Trophy Semifinalist

DOMINIC DELUCA, LINEBACKER Burlsworth Trophy Nominee

DANI DENNIS-SUTTON, DEFENSIVE END

Academic All-Big Ten All-Big Ten Honorable Mention (Media) Lott IMPACT Trophy Watch List Reese's Senior Bowl Watch List

MATT DETISCH, OFFENSIVE LINE Academic All-Big Ten

ANTHONY DONKOH, OFFENSIVE LINE

All-Big Ten Honorable Mention Shaun Alexander Freshman of the Year Award Semifinalist

ZANE DURANT, DEFENSIVE TACKLE All-Big Ten Honorable Mention

TYLER DUZANSKY, LONG SNAPPER

Academic All-Big Ten All-Big Ten Third Team (Media), Honorable Mention (Coaches) Patrick Mannelly Award Watch List



TEAM NOTES

DAWKINS ON GOOD WORKS TEAM

- · Redshirt senior OL Nick Dawkins was named to the Allstate AFCA Good Works Team on Sept. 17 and by winning the Wuerffel Trophy earned the honor of "captain" of the Allstate AFCA Good Works Team.
- Dawkins is one of 22 student-athletes on the Allstate AFCA Good Works Team, which recognizes exemplary community service.
- He was one of 11 FBS players selected to the Good Works Team, to qualify as a semifinalist for the Allstate Wuerffel Trophy and was named a finalist on Nov. 26.

ON TV

- Penn State has had 374 of its last 376 games televised, including 268 consecutive games.
- Over the last 15 seasons, every Penn State game has aired on ABC, BTN, CBS, NBC, Peacock or an ESPN or FOX channel.
- · Penn State has made 352 regular season TV appearances since 1995.
- The Penn State-Ohio State game on FOX had 9.94 million viewers, the highest-watched Big Ten game this season and the fourth-largest in college football this year.
- The Nittany Lions' first eight games this season totaled 27.79 million viewers for an average of 3.47 million per game.

LIONS UNDER THE LIGHTS

- · With the Nittany Lions battling Illinois and Wisconsin on NBC Saturday night and Washington on Peacock, the 2024 season marks the 24th-straight with at least one regular-season night game on the schedule.
- PSU also battled Oregon in a night game in the Big Ten Championship game, took on Boise State in a night game in the Vrbo Fiesta Bowl and are set for a 7:30 p.m. kickoff against Notre Dame in the Capital One Orange Bowl.
- · Penn State is 66-34 at night all-time. The figure breaks down to 23-11 at home, 30-15 on the road and 13-8 in neutral site games. Penn State is 1-1 at regular season neutral sites, 11-6 in bowl games and 1-1 in conference championship games.
- In 2019, Penn State played its most regular season night games in program history with four primetime tilts.
- On Oct. 12, 2013, the Lions claimed the then-longest game in . Big Ten history when they edged Michigan under the lights, 43-40, in four overtimes in front of a sellout Beaver Stadium crowd of 107,844 on Homecoming.

FAMILY AFFAIR

· Penn Staters know that it is very common for generations of families to all attend Penn State. For a fortunate few, immediate family members are also able to follow in a brother, father or grandfather's footsteps on the Penn State football team.

 Three sons of Penn State lett 	ermen are on the 2024 team.
Father (Letters)	Son (Class)
Brian Chizmar (1986-89)	Ben Chizmar (R-Jr.)
Ed Pryts (1978-82)	Jackson Pryts (R-So.)
Todd Rucci (1990-92)	Nolan Rucci (R-Jr.)
• Five pairs of brothers are sur	rently represented

•	rive pairs of biothers are currently re	Jiesenileu.
	Older (Years/Class)	Younger (Class)
	Max Chizmar (2017-21)	Ben Chizmar (R-Jr.)
	Sean Clifford (2018-22)	Liam Clifford (R-Jr.)
	Khalil Dinkins (2020-pres.; R-Jr.)	Kolin Dinkins (R-So.)
	Kalen King (2021-23) (Twins)	Kobe King (R-Jr.)
	Michal Menet (2017-21)	Joey Schlaffer (R-Fr.)

PENN STATE WHITE OUT

- · A tradition stretching back to a student section White Out in 2004, Penn State White Outs have created an unrivaled atmosphere inside Beaver Stadium.
- Penn State's CFP First Round game vs. SMU marked the 17th time the Nittany Lions hosted a full-stadium Penn State White Out.
- Penn State holds an 11-6 record when the full stadium wears white.
- · Five of Penn State's Top 10 most-attended games have been White Outs, including 110,223 fans against Washington in 2018, which ranks ninth all-time.

•	Penn State's first Dame in 2007.	full-stadium	White Out was a	gainst Notre
	Date	Opponent	Result	Attend.
	Oct. 9, 2004*	#9 Purdue	L, 13-20	108,183
	Oct. 8, 2005*	#6 Ohio State	W, 17-10	109,839
	Oct. 14, 2006*	#4 Michigan	L, 10-17	110,007
	Sept. 8, 2007	Notre Dame	W, 31-10	110,078
	Sept. 27, 2008	#22 Illinois	W, 38-24	109,626
	Sept. 26, 2009	lowa	L, 10-21	109,316
	Oct. 30, 2010*	Michigan	W, 41-31	108,539
	Sept. 10, 2011	#3 Alabama	L, 11-27	107,846

Oct. 30, 2010*	Michigan	W, 41-31	108,539
Sept. 10, 2011	#3 Alabama	L, 11-27	107,846
Oct. 27, 2012	#9 Ohio State	L, 23-35	107,818
Oct. 12, 2013	#18 Michigan	W, 43-40 (40T)	107,884
Oct. 25, 2014	#13 Ohio State	L, 24-31 (20T)	107,895
Nov. 21, 2015	#13 Michigan	L, 16-28	107,418
Oct. 22, 2016	#2 Ohio State	W, 24-21	107,280
Oct. 21, 2017	#19 Michigan	W, 42-13	110,823
Sept. 29, 2018	#4 Ohio State	L, 26-27	110,889
Oct. 19, 2019	#16 Michigan	W, 28-21	110,669
Sept. 18, 2021	#22 Auburn	W, 28-20	109,958
Oct. 22, 2022	Minnesota	W, 45-17	109,813
Sept. 23, 2023	#24 lowa	W, 31-0	110,830
Nov. 9, 2024	Washington	W, 35-6	110,233
Dec. 21, 2024	#12 SMU^	W, 38-10	106,013

* Student section only ^ CFP First Round

OVERTIME OVER TIME

- College football introduced overtime during the bowl season in 1995 and adopted it for regular season games in 1996. Since then, Penn State has played 16 overtime games, including six over the 2012-14 seasons.
- Ten of the 16 overtime tilts have come at home, four in true road games, one in the 2006 Orange Bowl and one in the 2014 Pinstripe Bowl.
- Penn State is 9-7 all-time in overtime games, with a 5-5 record at Beaver Stadium, 2-2 mark in true road games and 2-0 in contests at a neutral site.
- Penn State's first two overtime contests came vs. Iowa in 2000 and 2002 at home. The Nittany Lions dropped their first three contests that went to the extra period, but won five straight overtime contests before falling to Nebraska on Nov. 23, 2013.

Penn State's all-time overtime games

Date	Opponent	Score
11/4/00	IOWA (20T)	L, 23-26
9/28/02	IOWA	L, 35-42
10/12/02	at Michigan	L, 24-27
1/3/06	vs. Florida State (30T) ¹	W, 26-23
10/7/06	at Minnesota	W, 28-27
11/24/12	WISCONSIN	W, 24-21
10/12/13	MICHIGAN (40T)	W, 43-40
11/2/13	ILLINOIS	W, 24-17
11/23/13	NEBRASKA	L, 20-23
10/25/14	OHIO STATE (20T)	L, 24-31
12/27/14	vs. Boston College ²	W, 31-30
10/2/16	MINNESOTA	W, 29-26
9/1/18	APPALACHIAN STATE	W, 45-38
10/24/20	at Indiana	L, 35-36
10/23/21	Illinois (90T)	L, 18-20
10/12/24	at USC	W, 33-30
1 - Orange Bo	owl, 2 - Pinstripe Bowl	

FUTURE BIG TEN SCHEDULES

- On October 4, 2023, the Big Ten released Penn State's home and away opponents for the 2024-28 seasons.
- · 2025: home: Indiana, Nebraska, Northwestern, Oregon; away: Iowa, Michigan State, Ohio State, Rutgers, UCLA.
- · 2026: home: Minnesota, Purdue, Rutgers, USC, Wisconsin; away: Maryland, Michigan, Northwestern, Washington.
- 2027: home: Maryland, Michigan, Michigan State, Washington; away: Illinois, Indiana, Oregon, Purdue, Wisconsin.
- 2028: home: Indiana, Iowa, Ohio State, Oregon, UCLA; away: Michigan State, Nebraska, Rutgers, USC

2024 PENN STATE FOOTBALL 15

SEASON HONORS

TYLER ELSDON, LINEBACKER Academic All-Big Ten

OMARI EVANS, WIDE RECEIVER Earl Campbell Tyler Rose Award Watch List

JULIAN FLEMING, WIDE RECEIVER Reese's Senior Bowl Watch List

JAMES FRANKLIN, HEAD COACH Bear Bryant Award Watch List Dodd Trophy Watch List

FINN FURMANEK, TIGHT END Academic All-Big Ten

MITCHELL GROH, PUNTER Academic All-Big Ten

A.J. HARRIS, CORNERBACK All-Big Ten Third Team

TYLER HOLZWORTH, RUNNING BACK Academic All-Big Ten

OLAIVAVEGA IOANE, OFFENSIVE LINE

Academic All-Big Ten Associated Press All-Big Ten Second Team All-Big Ten Second Team Polyneisan Player of the Year Award Watch List

DVON J-THOMAS, DEFENSIVE TACKLE All-Big Ten Honorable Mention (Media) Polyneisan Player of the Year Award Watch List

KARSON KIESEWETTER, SAFETY Academic All-Big Ten

JALEN KIMBER, CORNERBACK All-Big Ten Honorable Mention (Media)

KOBE KING, LINEBACKER Associated Press All-Big Ten Second Team All-Big Ten Second Team Butkus Award Watch List Reese's Senior Bowl Watch List

JACK LAMBERT, QUARTERBACK Academic All-Big Ten

BOBBY MEARS, DEFENSIVE END Academic All-Big Ten

CHASE MEYER, KICKER Academic All-Big Ten Lou Groza Award Watch List

CAM MILLER, CORNERBACK Academic All-Big Ten

JB NELSON, OFFENSIVE LINE Reese's Senior Bowl Watch List

GABRIEL NWOSU, PUNTER Academic All-Big Ten

WILL PATTON, LONG SNAPPER Academic All-Big Ten

ADDISON PENN, OFFENSIVE LINE Academic All-Big Ten

JAYLEN REED, SAFETY Associated Press All-Big Ten Second Team All-Big Ten Second Team Associated Press Midseason All-America (2nd team) Reese's Senior Bowl Midseason All-American Reese's Senior Bowl Watch List

TONY ROJAS, LINEBACKER All-Big Ten Honorable Mention (Coaches)

NOLAN RUCCI, OFFENSIVE LINE Academic All-Big Ten Reese's Senior Bowl Watch List

DOMINIC RULLI, OFFENSIVE LINE Academic All-Big Ten

KADEN SAUNDERS, WIDE RECEIVER Academic All-Big Ten

DREW SHELTON, OFFENSIVE LINE Academic All-Big Ten

SAM SIAFA, DEFENSIVE TACKLE Academic All-Big Ten

NICHOLAS SINGLETON, RUNNING BACK

NICHOLAS SINGLETON, RUNNING BACK Academic All-Big Ten All-Big Ten Honorable Mention (Running Back, Return Specialist) Reese's Senior Bowl Midseason All-American Paul Hornung Award Honor Roll (9/4) Doak Walker Award Watch List Maxwell Award Watch List Paul Hornung Award Watch List Walter Camp Player of the Year Award Watch List Reese's Senior Bowl Watch List

BEST TE IN COLLEGE FOOTBALL



TYLER WARREN'S PENN STATE RECORDS/STATS CAREER CAREER RECEIVING

CAREER RECEPTIONS

147

Warren owns 147 career receptions, first all-time among PSU tight ends. He ranks ninth all-time among all PSU players and fifth all-time among Big Ten tight ends.

CAREER RECEIVING TOUCHDOWNS



Warren owns 19 career touchdown catches, ranking fifth alltime at Penn State and first among PSU tight ends.

CAREER 20+ YARD RECEPTIONS



Warren has 23 career receptions of 20 or more yards as a Nittany Lion, including 16 this season.





Warren has tallied 25 career total touchdowns (19 receiving; 6 rushing), most all-time among PSU tight ends.

CAREER 100-YARD

RECEIVING GAMES

YARDS

1.764

Warren has 1,764 career receiving yards, first all-time among

PSU tight ends, 16th among all PSU players and seventh all-

time among Big Ten tight ends.



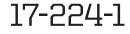
Warren has five career 100-yard receiving games, most among Penn State tight ends.

CAREER YARDS PER RECEPTIONS



Warren is averaging 12.0 yards per reception (1,764 yards on 147 catches) in his PSU career.

STATS AGAINST USC



Warren tied an FBS tight end record with 17 receptions against USC, while setting Penn State and Big Ten records with 224 receiving yards. He had five catches of 20+ yards, including a 32-yard touchdown.

WARREN'S RANKINGS AMONG POWER 4 TIGHT ENDS

SEASON RECEPTIONS

1ST cond among FBS tight ends, fir

Warren ranks second among FBS tight ends, first among Power Four tight ends and first among Big Ten tight ends with 98 receptions this season. The 98 receptions are the most in a season by a PSU player and a Big Ten tight end.

SEASON RECEIVING YARDS PER GAME

1ST

Warren holds third among FBS tight ends, first among Power Four tight ends and leads Big Ten tight ends averaging 77.2 receiving yards per game.

season yards per reception 1ST

Warren holds second among FBS tight ends, first among Power Four tight ends and leads Big Ten tight ends averaging 11.8 yards per reception (min. 75 catches).

SEASON TOTAL TOUCHDOWNS

1ST

Warren is first among FBS tight ends with 12 total touchdowns this season.

SEASON RECEIVING YARDS

1ST

Warren sits second among FBS tight ends, first among Power Four tight ends and first among Big Ten tight ends with 1,158 receiving yards this year. The 1,158 receiving yards are most in a season by a PSU tight end and a Big Ten tight end.

SEASON RECEIVING TOUCHDOWNS



Warren is tied-third among FBS tight ends, first among Power Four tight ends and ranks first among Big Ten tight ends with eight receiving touchdowns this year.

SEASON 100-YARD RECEIVING GAMES



Warren is third among FBS tight ends and second among Power Four tight ends with four 100-yard receiving games this season and is the only Big Ten tight end with multiple 100-yard receiving games this year.

SEASON RUSHING TOUCHDOWNS



Warren ranks first among FBS tight ends with four rushing touchdowns this season. Since 1956, his four rushing touchdowns are most in a season by a Big Ten tight end.



SEASON HONORS

BLAISE SOKACH-MINNICK, LONG SNAPPER Academic All-Big Ten

JAKE SPENCER, WIDE RECEIVER Academic All-Big Ten

RILEY THOMPSON, PUNTER

Academic All-Big Ten Ray Guy Award Punter of the Week (9/10) Ray Guy Award Watch List

HARRISON WALLACE III, WIDE RECEIVER All-Big Ten Honorable Mention (Media)

TYLER WARREN, TIGHT END

TYLER WARREN, TIGHT END Mackey Award Winner (12/12) FWAA All-America First Team The Sporting News All-America First Team AFCA All-America First Team Associated Press All-America Second Team Walter Camp All-America Second Team Associated Press All-Big Ten First Team Associated Press All-Big Ten First Team Kwalick-Cark Big Ten Tight End of the Year All-Big Ten First Team Mackey Award Finalist (11/26) Big Ten Offensive Player of the Week (11/18) Walter Camp Player of the Year Semifinalist (11/13) Paul Hornung Award Finalist (11/26) Big Ten Offensive Player of the Week (11/18) Walter Camp Player of the Year Semifinalist (11/13) Paul Hornung Award Finalist (11/16) Mackey Award Semifinalist (11/16) Mackey Award Semifinalist (11/17) Associated Press Midseason All-America (1st team) CBS Sports Midseason All-America (1st team) The Athletic Midseason All-America (1st team) Maxwell Award National Player of the Week (10/15) Mackey Award National Player of the Week (10/15) Associated Press Midseason All-America Confensive Player of the Week (10/15) Associated Press Midseason All-America Campbell Trophy Award Semifinalist John Mackey Award Semifinalist Reese's Senior Bowl Watch List Reese Reese's Senior Bowl Watch List

ZAKEE WHEATLEY, SAFETY All-Big Ten Honorable Mention (Media)

KEVIN WINSTON JR., SAFETY Bednarik Award National Player of the Week (9/3) Big Ten Defensive Player of the Week (9/2) Bednarik Award Watch List

SAL WORMLEY, OFFENSIVE LINE

All-Big Ten Third Team (Media), Honorable Mention (Coaches) Outland Irophy Watch List Preseason Action Network All-America (Second Team) Reses's Senior Bowl Watch List

WELCOME TO THE GAME

Collegiate Debut (30)

- at West Virginia (8/31): OL Alex Birchmeier, OL Cooper Cousins, WR Tyler Johnson, S Dejuan Lane, DE Jordan Mayer, TE Luke Reynolds, TE Joey Schlaffer, RB Cam Wallace
- Kent State (9/21): K Ryan Barker, CB Antoine Belgrave-Shorter, OL Eagan Boyer, LB Ben Chizmar, RB Amiel Davis, WR Tyseer Denmark, DT Kavier Gilliam, DE Max Granville, DJ Sydien Harvey, KB Quinton Martin Jr., CB Jon Mitchell, DJ Joseph Mupoyi, LB Jackson Pryst, LB Anthony Speca, S Vaboue Toure, CB Kenny Woseley Jr., ES Winston Yates
- Washington (11/9): WR Ethan Black, RB Corey Smith
- at Purdue (11/16): TE Finn Furmanek Maryland (11/30): DT De'Andre Cook
- SMU (12/21): OB Ethan Grunkemever

State Debut (36):

- at West Virginia (8/31): Birchmeier, Cousins, WR Julian Fleming, DT Alonzo Ford Jir, CB AJ. Harris, Johnson, CB Jalen Kimber, Lane, Mayer, Reynolds, OL Nolan Rucci, Schlaffer, WR Jake Spencer, Wallace
- Kent State (9/21): Barker, Belgrave-Shorter, Boyer, Chizmar, Davis, Denmark, Gilliam, Granville, Harvey, Martin Jr., Mitchell, Mupoyi, Pryts, Speca, Toure, Woseley Jr., Yates
- Washington (11/9): Black, Smith at Purdue (11/16): Furmanek
- Maryland (11/30): Cook
- SMU (12/21): Grunkemeyer
- True Freshmen (17):
- Teamer (17): at West Virginia (8/31): Cousins, Lane, Reynolds Kent State (9/21): Belgrave-Shorter, Boyer, Denmark, Gilliam, Granville, Harvey, Martin Jr., Mitchell, Speca, Toure, Woseley Jr. Washington (11/9): Smith
- Maryland (11/30): Cook SMU (12/21): Grunkemeyer
- First Collegiate Start (15):
- art West Virginia (8/31): OL Nick Dawkins, OL Anthony Donkoh, CB A.J. Harris, TE Andrew Rappleyea, LB Tony Rojas, S Zakee Wheatley Bowling Green (9/7): WR Omari Evans, TE Luke Reynolds
- Kent State (9/21): WR Julian Fleming, CB Elliot Washington II
- Illinois (9/21): LB DaKaari Nelson
- UCLA (10/5): LB Dominic DeLuca, TE Khalil Dinkins Ohio State (11/2): OL Nolan Rucci, DE Amin Vanover
- at Purdue (11/16): CB Zion Tracy
- First Start at Penn State (17):
- at West Virginia (8/31): Dawkins, Donkoh, Harris, CB Jalen Kimber, Rappleyea, Rojas, Wheatley
- Bowling Green (9/7): Evans, Reynolds
- Kent State (9/21): Fleming, Washington
- Illinois (9/21): Nelson UCLA (10/5): DeLuca, Dinkins
- Ohio State (11/2): Rucci, Vanover
- at Purdue (11/16): Tracy

OFFENSIVE NOTES

- Since the start of the 2016 season, Penn State's offense is third in the Big Ten in red zone touchdown percentage (67.48; 11th nationally) and scoring offense (34.30; 12th), fourth in total offense (422.7; 26th), fifth in touchdown percentage (32.52; 14th) and sixth in points per possession (2.23; 14th), scoring percentage (41.75; 16th), yards per pass attempt (7.84; 27th) and yards per play (6.07; 29th).
- Since 2016, Penn State's offense leads the Big Ten in 80-plus yard play percentage (0.16; 2nd nationally) and 70-plus (0.33; 10th) and holds fourth in 40-plus (1.82; 26th) and 50-plus (0.90: 43rd), fifth in 20-plus (7.41; 27th) and 60-plus (0.47; 50th) and sixth in 30-plus (3.30; 43rd).
- The Nittany Lions have tallied at least 55 offensive plays of 20 or more yards in eight of the last 10 seasons (72 in 2024; 67 in 2022; 57 in 2021; 63 in 2019; 73 in 2018; 85 in 2017; 91 in 2016; 67 in 2015)
- Penn State is fifth in the Big Ten and 17th nationally in 15+ yard pass play percentage since 2016 (19.32 percent).
- The Nittany Lions have scored 40 points on 34 occasions and 50 points on 17 occasions since 2016.
- TE Tyler Warren won the Mackey Award and was named Kwalick-Clark Big Ten Tight End of the Year, while finishing seventh in Heisman Trophy voting. He was named a secondteam All-American by the AFCA, AP and Walter Camp.
- Warren was selected All-Big Ten first team, while OL Olaivavega loane was tabbed second team and OL Sal Wormley was voted third team by the media.
- QB Drew Allar, RB Kaytron Allen, OL Nick Dawkins, OL Anthony Donkoh, OL Drew Shelton, RB Nicholas Singleton and WR Harrison Wallace III were all named All-Big Ten honorable mention.
- · Penn State has surpassed 200 yards rushing 52 times in the James Franklin era. PSU is 46-6 in those games.
- Since 2014, Penn State has recorded 200 passing yards on 92 occasions. Penn State is 70-22 in those games.
- Since 2014, Penn State has tallied 400 total yards on 78 occasions. Penn State is 64-14 in those games.
- Since 2014, Penn State is 53-1 when leading by 10+ points at halftime.
- Since the start of the 2022 season, Penn State is first in the nation in turnover margin, averaging a +0.93 margin (1.80 gained per game; 0.88 lost per game).
- In 2024, PSU has 72 plays of 20+ yards (50 passes, 22 rushes).
- Penn State has four players with 100-vard receiving games this season (Wallace 117 vs. West Virginia; Warren, 146 vs. Bowling Green/224 vs. USC/127 at Purdue/102 at Minnesota; Omari Evans, 116 vs. Kent State; Liam Clifford, 107 vs. UCLA), marking the first season with at least four players with 100yard receiving games since 2017 (Saguon Barkley, DaeSean Hamilton, Juwan Johnson, DeAndre Thompkins).
- Penn State's +652 yard differential in the Kent State game (718 gained, 66 allowed) is a school record and, according to ESPN Stats & Info, is the highest in any game in the last decade and the highest against an FBS opponent in the last 20 seasons.
- Penn State had school records with 718 total yards and 40 first downs vs. Kent State, while its 409 passing yards are the fifthhighest total in school history. PSU had eight different players score a touchdown in a game for the first time since eight scored against Georgia State in 2017.

2024

- · Warren set a Penn State and Big Ten tight end record with 224 receiving vards (on 17 catches) at USC.
- Warren's 17 receptions are a Penn State record, tied an FBS tight end record, set by New Mexico's Emilio Vallez in1967 and matched by Harvey in 1982, and tied Harvey for fourth-most in a game by a Big Ten player.
- The Nittany Lions gained 486 total yards against Washington, including 266 yards and four touchdowns on the ground.
- Penn State tallied 539 total yards at Purdue.
- Against Maryland, PSU scored six touchdowns in the red zone.
 - Penn State had eight plays of 20+ yards against Oregon, while gaining 518 total yards.
 - The Nittany Lions rushed for 292 yards, averaging 8.3 yards per carry, after Oregon entered the game allowing 112.3 rushing yards per game.
- · PSU scored on three rushing touchdowns vs. SMU.
- Against Boise State, Allen (1,026 yards) and Singleton (1,015 yards) became the first Penn State duo to rush for 1,000 yards in a season. Allen and Singleton is the only RB duo in the FBS this season with 1,000 rushing yards.
- Allen and Singleton is the first Big Ten duo since Iowa's Akrum Wadley (1,081) and Leshun Daniels Jr. (1,058) in 2016 and the ninth Big Ten RB duo to run for 1,000 vards in a season.
- In 2024, Penn State ranks second in the nation in first downs gained (347; 1st in B1G), eighth in pass efficiency (158.44; 4th) and ninth in completion percentage (67.6; 5th).
- One of the most explosive offenses in the country, PSU ranks fourth in percentage of 15+ yard pass plays (23.19) and sixth in big play percentage (16.92).
- Allar ranks 10th in the country in pass efficiency (157.2; 4th in B1G), 12th in completion percentage (67.4; 5th), 13th in yards per pass attempt (8.60; 4th) and 19th in total passing yards (3.192: 3rd)
- Singleton is averaging 6.9 yards per carry on first down this season, good for third in the FBS (min. 100 first down carries).
- Among FBS tight ends in 2024, Warren is first in total touchdowns (12; 1st in Power Four) and ranks second in receiving yards (1,158; 1st), and yards per reception (11.8; 1st, min. 75 catches), second in receptions (98; 1st) and third in 100yard receiving games (4; 2nd), receiving yards per game (77.2; 1st) and tied for third in receiving touchdowns (8; 1st).
- Andy Kotelnicki is in his first season as Penn State's offensive coordinator
- Over the last 10 seasons as an offensive coordinator, Kotelnicki's offenses lead the nation in lowest sack percentage (3.90) and lowest tackle for loss percentage (7.83).
- Kotelnicki's offenses are second in the nation in rushing touchdowns per game (2.19) and third in yards per rush (4.79), rushing yards per game (188.94), rushing yards per season (2,286.0) and rushing touchdowns per season (25.9) over that span
- Over the last 10 seasons as an OC, Kotelnicki's offenses are second in yards per play (6.11), third down conversion percentage (42.56) and points per play (0.46) and third in touchdown percentage (30.45), red zone touchdown percentage (66.12) and 40+ yard play percentage (1.87).



Drew Allar & Kaytron Allen

2024 PENN STATE FOOTBALL 17

DREW ALLAR



PENN STATE RECORDS/STATS

CAREER PASSING YARDS

6,167

Allar has thrown for 6,167 passing yards in his Penn State career, ranking sixth all-time at PSU. He is 223 yards behind Matt McGloin (6,390; 2009-12) for fifth.

CAREER COMPLETION PCT.



Allar has completed 518-of-820 pass attempts in his career for a 63.2 completion percentage. He holds the all-time lead at Penn State.

CAREER PASSING EFFICIENCY



Allar has a 145.5 passing efficiency rating in his Nittany Lion career, ranking second all-time at Penn State.

CAREER RUSHING YARDS

543

Allar ranks 10th all-time among quarterbacks at Penn State with 543 career rushing yards. He sits 28 yards behind Beau Pribula (571; 2023-24) for ninth.

52

CAREER PASSING

TDS

Allar is third all-time at Penn State with 53 career passing touchdowns. He is 24 touchdowns behind Trace McSorley (77; 2015-18) for second.

CAREER YARDS PER PASS ATTEMPT



Allar ranks ninth all-time at Penn State averaging 7.5 yards per attempt (6,167 yards on 820 attempts).

CAREER 200-YARD PASSING GAMES

16

Allar is tied for fifth all-time at Penn State with 16 career 200-yard passing games. He is tied with Kerry Collins (16; 1991-94) and Zack Mills (16; 2001-04) for fifth at PSU.

CAREER RUSHING TDS



Allar has rushed for 11 career touchdowns. Among Penn State quarterbacks, he is tied for sixth all-time, with Zack Mills (11; 2001-04).

CAREER PASSING COMPLETIONS

518 pleted 518 passes in his Nittany Li

Allar has completed 518 passes in his Nittany Lion career. He is fifth all-time at Penn State. He is 88 completions behind Zack Mills (606; 2001-04) for fourth.

CAREER TOUCHDOWN PCT.

6.46

Allar holds a 6.46 touchdown percentage in his career (53 touchdowns on 820 attempts), ranking seventh in Penn State history.

CAREER 300-YARD PASSING GAMES

Allar has three career 300-yard passing games, one behind Kerry Collins (4; 1991-94) for fifth all-time at PSU.

career total offense 6,710

Allar has accumulated 6,710 total yards (6,167 passing, 543 rushing) in his Nittany Lion career. He ranks fifth all-time at Penn State. He is 1,086 yards behind Zack Mills (7,796; 2001-04) for fourth.

CAREER PASSING ATTEMPTS

850

Allar has attempted 820 passes in his Penn State career, good for eighth in program history. He is one pass attempt behind Anthony Morelli (821; 2004-07) for seventh.





Allar owns a 1.10 interception percentage in his career (9 interceptions on 820 attempts), ranking first all-time at Penn State.

CAREER WIN PERCENTAGE



Allar has a 23-5 record as Penn State's starting quarterback, good for an 82.1 win percentage, ranking eighth all-time at Penn State.

career tds responsible for 64

Allar is responsible for 64 touchdowns at Penn State (53 passing, 11 rushing), good for fourth all-time. He is one touchdown behind Daryll Clark (65; 2006-09) for fourth.



QUARTERBACK NOTES

- Junior quarterback **Drew Allar** is a semifinalist for the Davey O'Brien Award semifinalist and was selected honorable mention All-Big Ten by the coaches and media in 2023 and 2024.
- In his career, the Ohio native has completed 63.2 percent of his passes (518-of-820) for 6,167 yards and 53 touchdowns (nine interceptions) and owns 543 rushing yards and 11 rushing touchdowns.
- He ranks first in school history in career interception percentage (1.10) and completion percentage (63.2), second in pass efficiency (145.5), third with career touchdown passes (53), fourth with 64 career touchdowns responsible for and fifth with 6,710 career total yards and 505 completions.
- He's sixth with 6,167 career passing yards and sixth in rushing touchdowns by a QB (11), seventh in touchdown pass percentage (6.46), eighth with 820 career pass attempts, ninth in yards per pass attempt (7.5) and 10th in rushing yards by a QB (543).
- Since 1956, Allar is the only FBS quarterback with 700+ pass attempts, 50+ passing touchdowns and 9 or less interceptions in their career.
- Allar has 17 career games with multiple touchdown passes, 10 games with three or more touchdown passes and two games with four touchdown passes.
- He has 16 career 200-yard passing games, tied for fifth all-time at PSU, and three 300-yard passing games.
- The Ohio native owns 10 career games with both a passing and rushing touchdown.
- Before an interception on his 29th pass attempt of the Indiana game in 2023, Allar tallied 311 passing attempts without an interception to start his career. Allar's 311 pass attempts without an interception to start his career is an FBS record, bettering Baylor's Robert Griffin III's 209 attempts in 2008.
- In 2024, Allar has completed 67.4 percent of his passes for 3,192 yards and 24 touchdowns, while rushing for six scores.
- Allar ranks first in a season at PSU with a 67.4 completion percentage, fourth with 3,192 passing yards and tied for fourth with 24 passing touchdowns.
- He has completed 47 passes of 20+ yards this season.
- Allar ranks 15th in the nation and fourth in the Big Ten with a 78.1 quarterback rating (QBR).
- He ranks 10th in the country in pass efficiency (157.2; 4th in B1G), 12th in completion percentage (67.4; 5th), 13th in yards per pass attempt (8.60; 4th) and 19th in total passing yards (3,192; 3rd).
- Against West Virginia, Allar completed 11-of-17 passes for 216 yards and three touchdowns. All three of Allar's touchdown passes came in the second quarter. He tallied six completions over 15 yards on the day.
- Allar became the first Penn State quarterback to throw for three touchdowns in a quarter since Trace McSorley in 2016 against Michigan State (third quarter).

- In the first quarter at WVU, Allar went over the 3,000 career passing yards mark.
- Allar added six carries for 44 yards (7.3 ypc), including one run of 15 yards and two 10-yard runs. Allar was tabbed to the Davey O'Brien Award Great 8.
- Against Bowling Green, Allar threw for 204 yards on 13 completions.
- He scored on a 5-yard rush in the first quarter and connected with Evans (29 yards) and Nicholas Singleton (14 yards) on touchdown passes.
- Against Kent State, Allar threw for 309 yards, his second career 300-yard game, and three touchdowns, while rushing for a 5-yard score.
- It was his fourth career game with 200+ passing yards and 3+ passing touchdowns.
- Against Illinois, Allar completed 15-of-21 passes for 135 yards.
- Allar threw for 237 yards and a touchdown, while adding a 1-yard touchdown rush vs. UCLA.
- He became the 13th PSU quarterback to reach 4,000 career passing yards.
- At USC, Allar completed 30-of-43 passes for 391 yards and two touchdowns, while adding 32 rushing yards on four carries. He had six completions of 20+ yards, including a 32-yard touchdown pass to Warren.
- Allar's 391 passing yards were sixth-most in a game by a Penn State quarterback and PSU's most in a game since Sean Clifford's 401 against Villanova in 2021.
- At Wisconsin, Allar completed 14-of-18 passes for 148 yards and a touchdown, all in the first half. He threw a 6-yard touchdown pass to Nicholas Singleton.
- Allar became the 12th Nittany Lion to reach 5,000 career yards of total offense.
- Against Ohio State, completed 12 passes for 146 yards.
- Allar completed 20-of-28 passes for 220 yards and a touchdown against Washington, including four passes of 20+ yards.
- The junior completed 17-of-19 passes for 247 yards and three touchdowns at Purdue. On the day, he became the 11th Nittany Lion to reach 5,000 career passing yards.
- He completed 21-of-28 passes for 244 yards and a touchdown, while adding a rushing score, at Minnesota.
- Allar threw for 171 yards and a touchdown, while adding a rushing score, against Maryland.
- He completed 20 passes for 226 yards and three touchdowns, while adding a 7-yard touchdown run, against Oregon.
- Allar completed 13 passes for 127 yards against SMU.
- He posted 13 completions, including three touchdown passes, against Boise State.
- Freshman **Ethan Grunkemeyer** made his collegiate debut against SMU, completing one pass for 9 yards.

2024



Drew Allar

DREW ALLAR



ALLAR STATS

passing yards 3,192

Allar has thrown for 3,192 yards in 2024, good for 19th in the country.

completion percentage 67.4

Allar has a 67.4 completion percentage (250-of-371) this season, ranking 12th in the nation.

PASSING TOUCHDOWNS



Allar has thrown 24 passing touchdowns this season.

YARDS PER COMPLETION



Allar is averaging 12.77 yards per completion this season, ranking fourth in the Big Ten.

QUARTERBACK RATING



Allar ranks 15th in the nation with a 78.1 QB rating this season.

NICHOLAS SINGLETON/KAYTRON ALLEN



SINGLETON'S PENN STATE RECORDS/STATS

CAREER RUSHING YARDS

2,828

CAREER RUSHING YARDS PER GAME

70.7

Singleton is averaging 70.7 rushing yards per game in his

Penn State career.

Singleton has rushed for 2,828 career yards, ranking 11th in program history. He is one yard behind Ki-Jana Carter (2,829; 1992-94) for 10th.

CAREER RUSHING TOUCHDOWNS



Singleton owns 29 career rushing touchdowns, tying for seventh all-time at PSU with John Cappelletti (29; 1972-73), Richie Anderson (29; 1989-92) and Evan Royster (29; 2007-10).

CAREER ALL-PURPOSE YARDS



Singleton has 4,535 career all-purpose yards, ranking fourth all-time at Penn State. He is 447 yards behind Curt Warner (4,982; 1979-82) for third.

CAREER RECEIVING TOUCHDOWNS



Singleton has eight career receiving touchdowns.

CAREER 100-YARD RUSHING GAMES



Singleton has eight career 100-yard rushing games, tied 15th at Penn State with Matt Suhey (1976-79), Richie Anderson (1989-92) and Larry Johnson (1999-02).

CAREER RECEIVING YARDS



Singleton owns 735 career receiving yards on 76 career receptions.

CAREER TOTAL TOUCHDOWNS



Singleton has tallied 38 total touchdowns (29 rushing; 8 receiving; 1 kick return) in his career, tied for third all-time at PSU with Curtis Enis (38; 1995-97).

ALLEN'S PENN STATE RECORDS/STATS

CAREER RUSHING YARDS

2,795

Allen has rushed for 2,795 career yards, ranking 13th in program history. He is 23 yards behind Matt Suhey (2,818; 1976-79) for 12th place.

CAREER RUSHING TOUCHDOWNS



Allen owns 24 career rushing touchdowns. He is tied with Franco Harris (24; 1969-71) and Curt Warner (24; 1979-82) for 15th all-time at Penn State.

CAREER ALL-PURPOSE YARDS

3,252

Allen has 3,252 career all-purpose yards, including 2,795 rushing yards, 416 receiving yards and 41 kick return yards.





CAREER RUSHING YARDS PER GAME

68.2

Allen is averaging 68.2 rushing yards per game in his Penn State career.

CAREER 100-YARD RUSHING GAMES



Allen has seven career 100-yard rushing games.

CAREER RECEIVING YARDS



Allen owns 416 career receiving yards on 51 career receptions.

CAREER MULTI-TD GAMES



In his time at Penn State, Allen has four career games with multiple touchdowns.

2024

RUNNING BACKS NOTES

- Co-offensive coordinator/running backs coach Ja'Juan Seider has 16 years of college coaching experience, including 13 at the Power Four level.
- As a player at Florida A&M, Seider won the Doug Williams Award for National Offensive Player of the Year, Jake Gaither Award (considered the Heisman Trophy of Historically Black Colleges) and earned All-America honors after throwing for 2,622 yards and 27 touchdowns and rushing for 740 yards and 14 touchdowns in 1999.
- A loaded running back room is led by dynamic juniors Kaytron Allen and Nicholas Singleton.
- Singleton started the year on watch lists for the Doak Walker Award, Maxwell Award, Paul Hornung Award and Walter Camp Player of the Year Award.
- Allen was tabbed to the Doak Walker Award watch list.
- In 2024, Allen and Singleton were both tabbed All-Big Ten honorable mention, while Singleton was also honorable mention as a return specialist.
- Allen (1,026 yards) and Singleton (1,015 yards) became the first Penn State duo to rush for 1,000 yards in a season.
- Allen and Singleton is the first Big Ten duo since Iowa's Akrum Wadley (1,081) and Leshun Daniels Jr. (1,058) in 2016 and the ninth Big Ten RB duo to run for 1,000 yards in a season.
- Allen and Singleton is the only RB duo in the FBS this season with 1,000 rushing yards.
- Singleton went over 1,000 rushing yards in a season for the second time in his career, joining John Cappelletti (1972, 1973), Blair Thomas (1987, 1989), Curtis Enis (1996, 1997), Evan Royster (2008, 2009) and Saquon Barkley (2015, 2016, 2017) as Nittany Lions with multiple 1,000-yard rushing seasons.
- Allen (2,795) and Singleton (2,828) are the second set of Penn State teammates to each have 2,000 career rushing yards, joining Lydell Mitchell (1969-71; 2,934 yds) and Franco Harris (1969-71; 2,002 yds).
- Penn State is one of two FBS teams with at least two career 2,790-yard rushers on its roster.
- Penn State is the only FBS team with two career 2,790-yard rushers who have played their whole career at one school.
- Allen and Singleton are two of six Big Ten players with at least 2,790 career rushing yards.
- Singleton is one of 17 FBS players with 2,820+ career rushing yards and 29+ career rushing touchdowns.
- Singleton's 5.8 career rushing average is ninth among active FBS players (2nd in Big Ten) with 480+ rushing attempts.
- Singleton's (5.8) and Allen's (5.2) career rushing averages are second and fourth, respectively, among Big Ten players with 480+ rushing attempts.
- With 4,535 career all-purpose yards, Singleton ranks ninth among active FBS players and second among Big Ten players.
- Against Oregon, Allen (124) and Singleton (105) each had over 100 rushing yards, marking the third time in their career that both have gone over 100 rushing yards in the same game.
- Singleton owns 2,828 career rushing yards, ranking 11th alltime at PSU, and 29 career rushing touchdowns, tied-seventh at PSU.
- His 4,535 career all-purpose yards are good for fourth at Penn State and his 38 total touchdowns (29 rushing, 8 receiving, 1 kick return) are tied for third.
- Singleton owns 22 career runs of 20+ yards, including 14 runs of 30+ yards, 12 runs of 40+ yards, five runs of 50+ yards, two runs of 60+ yards, two runs of 70+ yards and one run of 80+ yards.
- He also has 76 career receptions for 735 yards and eight touchdowns.
- The PA native has eight career 100-yard rushing games and seven career games with multiple rushing touchdowns.
- Singleton began his 2024 campaign by rushing for 114 yards and a touchdown at West Virginia. He averaged 8.8 yards per carry. He scored on a 40-yard run in the third quarter and added another 40-yard run in the fourth quarter. He added a 13-yard reception and 56 kick return yards to total 183 allpurpose yards.

- He surpassed the 3,000 career all-purpose yards mark, becoming the 21st Penn State player to reach that milestone.
- In the Bowling Green game, Singleton ran for 119 yards, averaging 9.2 yards per rush. He had two rushes of 20+ yards. including a 24-yard rush in the second quarter and a 41-yard touchdown run in the fourth quarter. Singleton added a 14yard touchdown catch in the third quarter.
- · Singleton had a 14-yard touchdown catch at USC.
- Singleton tallied 139 all-purpose yards against Illinois, including 94 on the ground. He scored on a 4-yard run.
- At Wisconsin, Singleton collected 119 all-purpose yards, including a 6-yard touchdown reception in the second quarter and a 27-yard grab in the first quarter.
- He had 135 all-purpose yards against Ohio State and tied a career high with six receptions for a team-high 54 yards.
- Singleton had a 10-yard touchdown rush in the second quarter at Purdue and scored on a 12-yard run at Minnesota.
- He scored on runs of 2 and 18 yards against Maryland.
- Singleton rushed for 105 yards on 10 carries, while adding a 22-yard touchdown catch, vs. Oregon. He added a 41-yard run.
- He ran for 90 yards, including a 1-yard score, vs. SMU.
- The junior averaged 7.2 yards per rush against Boise State, while totaling 87 yards and a touchdown. He had a 58-yard touchdown run and went over 1,000 rushing yards this season.
- Singleton ranks 10th in the nation in yards per carry (6.46; 1st in B1G) and 20th in all-purpose yards per game (119.1; 3rd).
- Singleton is averaging 6.9 yards per carry on first down this season, good for third in the FBS (min. 100 first down carries).
- In his third season at PSU, Allen has 2,795 career rushing yards, ranking 13th all-time at Penn State, 24 career rushing touchdowns, tied 15th, and 3,252 career all-purpose yards.
- He also owns 51 career receptions for 416 yards and four scores.
- He has four career games with multiple rushing touchdowns and eight career 100-yard rushing games.
- Allen hauled in a 20-yard touchdown reception at WVU.
- He finished the Bowling Green game with 101 yards. He had a pair of 26-yard runs.
- Allen gained 102 yards against Illinois. He scored on a 5-yard run late in the fourth quarter to seal the victory.
- He scored on a 1-yard runs against UCLA and USC.
- Allen scored on a 24-yard rush at Wisconsin.
- He gained 98 yards and scored on a 1-yard run vs. Washington.
- At Purdue, Allen had a 2-yard touchdown reception.
- He rushed for 124 yards on 14 carries and a 1-yard touchdown against Oregon. He had rushes of 24, 26 and 32 yards.
- Allen scored on runs of 25 and 4 yards against SMU, while tallying 70 yards on 11 carries.
- He rushed for 134 yards and averaged 7.9 yards per rush, while adding a pair of 23-yard runs.
- Redshirt freshman **Cam Wallace** owns 63 yards and one touchdown on 18 carries.
- True freshman **Quinton Martin Jr.** has 11 carries for 32 yards and three catches for 18 yards this season.
- **Corey Smith**, a true freshman, made his collegiate debut against Washington. He rushed for 95 yards on five carries.
- Smith had a 78-yard rush in the fourth quarter. It is Penn State's longest offensive play this season.



Nicholas Singleton & Kaytron Allen

2024

NICHOLAS SINGLETON



SINGLETON STATS

rushing yards 1,015

Singleton has rushed for 1,015 yards this season, ranking sixth in the Big Ten.

RUSHING YARDS PER GAME

72.5

Singleton is averaging 72.5 rushing yards per game this season, ranking ninth in the Big Ten.

RUSHING TOUCHDOWNS



Singleton has nine rushing touchdowns this season.

yards per carry 6.46

Singleton is averaging 6.46 yards per carry this season, good for 10th in the FBS.

ALL-PURPOSE YARDS PER GAME



Singleton ranks 20th in the country averaging 119.1 all-purpose yards per game this season.

KAYTRON ALLEN



ALLEN STATS

rushing yards 1,026

Allen has rushed for 1,026 yards this season, ranking sixth in the Big Ten.

rushing yards per game 68.4

Allen is averaging 68.4 rushing yards per game this season, sitting 10th in the Big Ten.

RUSHING TOUCHDOWNS

U

Allen has eight rushing touchdowns this season.

yards per carry 5.1

Allen is averaging 5.1 yards per carry this year, good for ninth in the Big Ten.

100-YARD RUSHING GAMES



Allen has four 100-yard rushing games this season, including 101 vs. Bowling Green, 102 vs. Illinois, 124 vs. Oregon and 134 vs. Boise State.

OFFENSIVE LINE NOTES

- Offensive line coach **Phil Trautwein** is in his fifth season at Penn State.
- He was named to the American Football Coaches Association (AFCA) Class of 2021 "35 Under 35" list, recognizing the top-35 football coaches under the age of 35. He was the only Big Ten coach and the only offensive line coach on the 2021 list.
- In his five seasons at Penn State, Trautwein has helped 23 offensive linemen earn All-Big Ten honors, including five in 2024.
- Last season, Olumuyiwa Fashanu was named a first-team All-American by the Associated Press, AFCA, Sporting News and the Walter Camp Football Foundation, becoming Penn State's first offensive lineman to be named a consensus All-American since Jeff Hartings in 1995.
- Fashanu (11th overall), Caedan Wallace (third round) and Hunter Nourzad (fifth round) each heard their name called in the 2024 NFL Draft, marking the first time since 1996 the Nittany Lions had three linemen drafted.
- Redshirt sophomore Olaivavega loane has made 20 career starts in 32 appearances and was a second-team All-Big Ten selection in 2024.
- Redshirt senior Sal Wormley, who has started 41 games in 45 appearances, was a third-team All-Big Ten selection by the media in 2024.
- Junior Drew Shelton has appeared in 35 games and made 21 starts. He was voted All-Big Ten honorable mention in 2024.
- Redshirt senior Nick Dawkins is on the Allstate AFCA Good Works Team and is a finalist for the Wuerffel Trophy. He has played in 41 career games, including 15 starts. Dawkins was an All-Big Ten honorable mention select by the media in 2024.
- Redshirt freshman Anthony Donkoh has made 10 starts and is a semifinalist for the Shaun Alexander Freshman of the Year award. He was voted All-Big Ten honorable mention in 2024.
- Redshirt senior **JB Nelson** has appeared in 29 games, making 11 starts.
- Redshirt junior Nolan Rucci made his first career start against Ohio State and has played in 21 collegiate games with five starts.
- Penn State did not allow a sack against West Virginia, USC, Washington, Purdue or Maryland.
- Behind the Penn State offensive line, RB Kaytron Allen (1,026 yards) and RB Nicholas Singleton (1,015 yards) became the first Penn State duo to rush for 1,000 yards in a season.
- Allen and Singleton is the only RB duo in the FBS this season with 1,000 rushing yards.
- PSU is 14th in the nation this season allowing 3.93 tackles for loss per game.
- The Nittany Lions have 72 plays of 20+ yards this season, including 50 passing and 22 rushing.
- The offensive line helped PSU to set school records with 718 total yards and 40 first downs against Kent State, including 409 passing yards and 309 rushing yards.
- Penn State had 239 rushing yards and averaged 5.4 yards per carry vs. Illinois, while scoring three rushing touchdowns.
- PSU tallied 518 total yards against USC, including 400 passing yards, and allowed just one tackle for loss.
- At Wisconsin, PSU collected 419 total yards and Allen scored on a 24-yard run.
- The Nittany Lions tallied 486 yards against Washington, while rushing for 266 yards and four touchdowns.
- PSU gained 539 total yards and scored on three rushing touchdowns at Purdue.
- The Nittany Lions scored six touchdowns in the red zone against Maryland.
- PSU tallied 518 total yards, including 292 rushing yards, against Oregon and had eight plays of 20+ yards.
- The Nittany Lions tallied five plays of 20+ yards and rushed for 216 yards against Boise State.

WINNINGEST PROGRAMS

In its 138th season of varsity football, Penn State has posted 943 victories to rank No. 7 in the nation. The Lions' success is not solely due to longevity though, as Penn State also ranks in the top 10 in all-time winning percentage.

As of January 4, 2024

то	TAL VICTORIES	;	
1.	Michigan (145)	Big Ten	1,012
2.	Ohio State (135)	Big Ten	976
3.	Alabama (131)	SEC	974
4.	Notre Dame (136)	Independent	961
	Texas (132)	SEC	961
6.	Oklahoma (128)	SEC	950
7.	PENN STATE (138)	Big Ten	943
8.	Nebraska (135)	Big Ten	924
9.	Georgia (129)	SEC	892
10.	Tennessee (128)	SEC	886

WINNING PERCENTAGE (YEARS - MIN. 25 IN D1)

1.	Ohio State (135)	Big Ten	.735
2.	Alabama (131)	SEC	.733
	Michigan (145)	Big Ten	.733
4.	Notre Dame (136)	Independent	.732
5.	Boise State (57)	Mountain West	.727
6.	Oklahoma (128)	SEC	.723
7.	Texas (132)	SEC	.704
8.	USC (135)	Big Ten	.694
9.	PENN STATE (138)	Big Ten	.691
10.	Nebraska (135)	Big Ten	.677

ALL-TIME AP POLL RANKINGS (Weeks Ranked)

1.	Ohio State	Big Ten	998
2.	Michigan	Big Ten	927
3.	Oklahoma	ŠEC	905
4.	Alabama	SEC	889
	Notre Dame	Independent	889
6.	USC	Big Ten	819
7.	Texas	ŠEC	789
8.	Nebraska	Big Ten	732
9.	PENN STATE	Big Ten	711
10.	LSU	ŠEC	677

WINNING WAYS

- Penn State is 87-29 over the past nine seasons (2016-24), ranking eighth in FBS and third-best among Big Ten members (Ohio State, 101-15; Michigan, 87-27).
- Dating back to 2015, Penn State has won 58 of its last 69 home games.
- Penn State's 183-73 record over the last 20 seasons (2005-24) ranks ninth in FBS and third in the Big Ten (Ohio State, 223-37; Oregon, 196-63).
- Head coach James Franklin guided his teams to a winning record each of his first eight seasons (2 at Vanderbilt, 6 at Penn State).
- Since 2016, Franklin's 75.0 percent (86-29) winning percentage ranks third among current FBS coaches.



Vega loane

2024

ACADEMIC SUCCESS

- The Nittany Lions had 34 players selected as Academic All-Big Ten in Fall 2024
- Olumuyiwa Fashanu was a finalist for the Campbell Trophy, known as the "Academic Heisman", and an National Football Foundation (NFF) Scholar-Athlete. He was the 20th Nittany Lion to be selected as an NFF Scholar-Athlete.
- In 2024, Penn State posted a program-record 93% graduation success rate. The 93% mark tops the previous high GSR of 91% set in 2005 and is just the second time in program history topping 90%. PSU's 89% in 2024 is the 15th consecutive year the football team has surpassed the national average GSR for its sport.
- In 2019, punter Blake Gillikin took home CoSIDA Academic All-America® first-team honors for the second-straight year to become the 12th two-time first-team selection in Penn State history. Gillikin's two first-team CoSIDA Academic All-America honors increased Penn State football's total to 67 honorees, which ranks second in Division I football history (FBS and FCS).

DEGREES ON THE WALL

- Following December 2024 graduation, 14 Nittany Lions have earned 15 Penn State degrees.
- · Julian Fleming earned his degree in human development and family studies from Ohio State in December 2023.

Player	Bachelor's Degree	Graduation
Liam Clifford	Advertising/Public Relations	Dec. 2024
Nick Dawkins	Recreation, Parks & Tourism Mgm	t. Dec. 2023
Dominic DeLuca	Agribusiness Management	Dec. 2024
Tyler Elsdon	BioBehavioral Health	Aug. 2024
Alonzo Ford Jr.	Criminology	Dec. 2024
Mitchell Groh	Corporate Innovation & Entrepreneurshi	p Aug. 2024
Dvon J-Thomas	Telecommunications	May 2023
Gabriel Nwosu	Supply Chain & Information System:	s Aug. 2024
Addison Penn	Political Science	Dec. 2024
Riley Thompson	Labor & Human Resources	Dec. 2024
Smith Vilbert	Telecommunications/Media Studie	s Aug. 2023
Harrison Wallace III	Criminology	Dec. 2024
Tyler Warren	Advertising/Public Relations	Dec. 2023
Tyler Warren	Telecommunications	Dec. 2024
Sal Wormley	Journalism	Dec. 2023

PRONUNICATIONS

Kaleb Artis. Alex Birchmeier Henry Boehme Audavion Collins. Amiel Davis Tyseer Denmark Dani Dennis-Sutton Matt Detisch Andrew Dufault. Khalil Dinkins. Anthony Donkoh Mehki Flowers. Finn Furmanek Jashaun Green Ethan Grunkemeyer. Olaivavega Ioane Coziah Izzard Dvon J-Thomas. Dejuan Lane Diakaari Nelson Dakaari Nelson Gabriel Nwosu Chimdy Onoh Jackson Pryts Andrew Rappleyea. Ta'Mere Robinson Nolan Rucci. Dominic Rulli. Sander Sahaydak Jacy Shlaffer Sam Siafa. Jaxon Smolik. Blaise Sokach-Minnick.	Drew AL-ler Kaleb ar-TISS Alex BURTCH-myer Henry BAME ah-DAY-vee-on Collins ah-MEEL Davis TJ-SEAR Denmark deh-NYE Dennis-Sutton Matt DETT-ish Andrew Dew-fault .kuh-LEEL Dinkins Anthony DON-coe muh-KYE Flowers in fir-muh-NECK ja-SEAN Green than Grunk-a-meyer .O-LIE-vuh-VENG-uh Yo-wahn-ay Co-ZIGH-uh IZZ-ard duh-VON Jay-Thomas Day-Zhon Lane Joseph moo-POY dah-KARR-ee Nelson Gabriel WO-Sue CHIM-dee OH-no Jackson PRITS .Andrew RAPPLE-yay Andrew RAPPLE-yay Nolan Roo-chi Dominic RULE-ee Sander suh-HAY-dak Joey sh-LAHF-er Sam see-AH-fa Jackson SMOLE-ick Blaze SO-katch-min-ick Va-Boo Tore-A ahEFN Vanover
Vaboue Toure Amin Vanover Zakee Wheatley J'Ven Williams Mylachi Williams	Va-Boo Tore-A
Keon Wylie	Keon WHY-lee

WIDE RECEIVER NOTES

Offensive recruiting coordinator/wide receivers coach Marques Hagans is in his second season on the Penn State staff.

- Hagans was a four-year letterman at Virginia from 2002-05 and currently sits No. 10 all-time in passing yards with 4,877. He also ranks seventh in total offense with 5,779 yards.
- He was selected, as a receiver, in the fifth round (144th overall) of the 2006 NFL Draft by the St. Louis Rams. He spent three seasons with the Rams before being picked up by the Kansas City Chiefs and Indianapolis Colts in 2008. Hagans spent the 2009 and 2010 campaigns with Washington.
- Redshirt junior Harrison Wallace III has appeared in 38 career games, making 20 starts, as a Nittany Lion, owning 84 catches for 1,224 yards (14.6 average) and six touchdowns with a long reception of 50 yards. He was voted All-Big Ten honorable mention by the media in 2024.
- Wallace registered his first career 100-yard receiving game in the win at West Virginia, hauling in five catches for 117 yards and a career-best two touchdown receptions.
- He had a 50-yard touchdown in the second quarter and added an 18-yard touchdown reception right before halftime.
- Wallace had a 20-yard reception vs. Illinois, 25-yard grabs vs. UCLA and USC and made catches of 21 and 24 yards vs. Ohio State.
- The Alabama native had five catches for 84 yards vs. Washington, including catches of 20 and 28 yards.
- At Purdue, Wallace made a 46-yard touchdown catch in the third quarter and became the 40th Nittany Lion to go over the 1,000 career receiving yards mark.
- Wallace hauled in a 14-yard touchdown vs. Oregon, a 25-yard reception vs. SMU and a 20-yard catch vs. Boise State.
- Redshirt junior Liam Clifford has appeared in 40 career games, including 12 starts, with 39 receptions for 505 yards, one touchdown and a long reception of 57 yards.
- He caught a 14-yard touchdown in the second quarter against Kent State and added a 38-yard reception in the second quarter.
- Clifford earned his first career 100-yard receiving game vs. UCLA, making catches of 26, 24 and 57 yards.
- Senior Julian Fleming, who transferred to Penn State from Ohio State, has appeared in 54 games, including 26 starts, in his college career. Fleming has collected 93 receptions for 1,139 yards (12.2 average) and eight touchdowns in his career.
- The Pennsylvania native had two key catches on fourth-down conversions (16 and 17 yards) late in the fourth quarter at USC.
- Fleming caught his first PSU touchdown, an 8-yard reception, against Washington.
- Junior Omari Evans has 30 receptions for 564 yards and seven touchdowns in 39 career games.
- · He had a 55-yard reception to setup a touchdown at WVU.
- Evans hauled in a 29-yard touchdown reception in the second quarter against Bowling Green.
- Evans earned his first career 100-vard receiving game with four catches for 116 yards and a 59-yard touchdown against Kent State. He had a 38-yard reception in the second guarter.
- He had two catches for 51 yards, including a 45-yard touchdown reception, at Minnesota.
- Evans caught a 22-yard touchdown against Oregon.
- He hauled in a 38-yard touchdown grab against Boise State among two catches for 55 yards.



Harrison Wallace III

2024

2024 PENN STATE FOOTBALL 23

COACHING STAFF POTW

The Penn State coaching staff chooses players of the week in all three
The Penn State coaching staff chooses players of the week in all three phases. Here are their selections:
AUG 31 - WEST VIRGINIA
Offensive:
Special Teams:
D-Squad Offensive:Will Patton/Donnie Harbour
Defensive:
SEPT. 7 - BOWLING GREEN • Offensive:
Defensive:
Defensive: Zane Durant Special Teams: Sander Sahaydak D-Squad Offensive: Garrett Sexton/Ethan Grunkemeyer D-Squad Defensive: Kaleb Artis/Xavier Gilliam D-Squad Special Teams: Tyler Armstead
D-Squad Offensive:Garrett Sexton/Etnan Grunkemeyer D-Squad Defensive: Kaleh Artis/Xavier Gilliam
D-Squad Special Teams:
SEPT. 21 - KENT STATE • Offensive:
Offensive: Drew Allar/Omari Evans
Defensive:
Drensive:Abdul Carter Special Teams:DAkaari Nelson D-Squad Offensive:Addison Penn/Aaron Enterline D-Squad Defensive:Abby Mears/Jaylen Harvey/Tyler Armstead D-Squad Special Teams:Winston Yates
 D-Squad Defensive: Bobby Mears/Jaylen Harvey/Tyler Armstead
D-Squad Special learns: Winston Yates SEDT 28 - II LINOIS
SEPT. 28 - ILLINOIS Offensive: Kaytron Allen/Nicholas Singleton Defensive: Abdul Carter/Zane Durant Special Teams: DaKaari Nelson D-Squad Offensive: Joey Schlaffer/Logan Bahn D-Squad Offensive: Kaleb Artis/Mylachi Williams D-Squad Special Teams: Amiel Davis
Defensive:
Special Teams:DaKaari Nelson
D-Squad Offensive:Joey Schlaffer/Logan Bahn D Squad Defensive:Kaleb Artis/MulachiWilliams
D-Squad Defensive
OCT. 5 - UCLA
OCT. 5 - UCLA Liam Clifford Defensive: Dani Dennis-Sutton/Zakee Wheatley Special Teams: Garrett Sexton/Logan Cunningham D-Squad Offensive: Xavier Gilliam/Jackson Pryts D-Squad Special Teams: Karson Kiesewetter
Defensive:
D-Squad Offensive:
D-Squad Defensive:Xavier Gilliam/Jackson Pryts
D-Squad Special Teams:Karson Kiesewetter
OCT. 12 - USC
 Uπensive:
Special Teams:
D-Squad Offensive: Donnie Harbour/Ethan Grúnkemeyer
OCT. 12 - USC Offensive:Drew Allar/Tyler Warren Defensive:Jaylen Reed Special Teams:Ryan Barker D-Squad Offensive:Donnie Harbour/Ethan Grunkemeyer D-Squad Special Teams:Tyler Armstead/Beckham Dee D-Squad Special Teams:Beckham Dee
OCT 26 - WISCONSIN
OCT. 26 - WISCONSIN Defensive: Cooper Cousins/Luke Reynolds/Dominic Rulli D-Squad Offensive: Aidan Probst/Jon Mitchell D-Squad Defensive: Aidan Probst/Jon Mitchell D-Squad Special Teams: Antoine Belgrave-Shorter
Special Teams: Cooper Cousins/Luke Reynolds/Dominic Rulli
D-Squad Offensive:
D-Squad Special Teams:
NOV 2 - OHIO STATE
D-Squad Offensive: Donnie Harbour/Aaron Enterline
D-Squad Offensive: Donnie Harbour/Aaron Enterline D-Squad Defensive: Joseph Mupoyi/Kolin Dinkins D-Squad Special Teams:Karson Kiesewetter
Offensive Kavtron Allen
Defensive:Abdul Carter
Defensive: Abdul Carter Special Teams: Zion Tracy Scaud Offonciae: Ethan Grunkomourc(Addicon Dana
Defensive:
DOY. 9 - WASHINGTON Kaytron Allen • Offensive: Kaytron Allen • Defensive: Kaytron Allen • Defensive: Kaytron Allen • D-Squad Offensive: Tracy • D-Squad Offensive: Kaleb Artis/Karson Kiesewetter • D-Squad Special Teams: Tyler Armstead
Offensive: Descrive: Descrive:
Offensive: Descrive: Descrive:
Ordensive:
D-Squad Special reams
NoV. 16 - PURDUE Offensive:
NoV. 16 - PURDUE Offensive:
NoV. 16 - PURDUE Offensive:
• D-Squad Special Teams: Tyler Armstead NOV. 16 - PURDUE Offensive: Drew Allar/Tyler Warren • Defensive: Abdul Carter • Special Teams: Zion Tracy • D-Squad Offensive: Defansive: Defansive: • D-Squad Offensive: Defandre Cook • D-Squad Special Teams: Meint Davis NOV. 23 - MINNESOTA Tyler Warren • Offensive: Kobe King/Zane Duran • Defensive: Kobe King/Zane Duran • D-Squad Defensive: Tyler Armstead/Mylachi Williams • D-Squad Special Teams: Will Patton • D-Squad Special Teams: Will Patton • D-Squad Special Teams: Will Patton • Offensive: Tyler Warren/Nicholas Singleton • D-Squad Defensive: Mylachi Williams/Karson Kiesewetter • Special Teams: Nicholas Singleton • D-Squad Defensive: Han Grunkemeyer/Donnie Harbour • Special Teams: Nicholas Singleton • D-Squad Defensive: Han Grunkemeyer/Nonnie Harbour • Special Teams: Nicholas Singleton • D-Squad Defensive: Han Grunkemeyer/Donnie Harbour • D-Squad Defen
• D-Squad Special Teams: Itel Artifisteau • NOV. 16 - PURDUE Offensive: Drew Allar/Tyler Warren • Defensive: Abdul Carter • Special Teams: Zion Tracy • D-Squad Offensive: Defansive: Defansive: • D-Squad Offensive: Defandre Cook • D-Squad Special Teams: Meint Davis NOV. 23 - MINNESOTA Tyler Warren • Offensive: Kobe King/Zane Durant • Defensive: Kobe King/Zane Durant • D-Squad Defensive: Ethan Grunkemeyer/Monie Harbour • D-Squad Special Teams: Dominic Rulli/Ryan Barker • D-Squad Defensive: Tyler Armstead/Mylachi Williams • D-Squad Special Teams: Will Patton NOV. 30 - MARYLAND Offensive: • Offensive: Tyler Warren/Nicholas Singleton • D-Squad Defensive: Mylachi Williams/Karson Kiesewetter • D-Squad Defensive: Mylachi Williams/Karson Kiesewetter • D-Squad Defensive: Tyler Armstead • D-Squad Defensive: Tyler Armstead/Malchi Williams/Karson Kiesewetter • D-Squad Defensive: Tyler Armstead • D-Squad Defensive: Tyler Armstead/Aidan Probs
• D-Squad Special Teams: Itel Artifisteau • NOV. 16 - PURDUE Offensive: Drew Allar/Tyler Warren • Defensive: Abdul Carter • Special Teams: Zion Tracy • D-Squad Offensive: Defansive: Defansive: • D-Squad Offensive: Defandre Cook • D-Squad Special Teams: Meint Davis NOV. 23 - MINNESOTA Tyler Warren • Offensive: Kobe King/Zane Durant • Defensive: Kobe King/Zane Durant • D-Squad Defensive: Ethan Grunkemeyer/Monie Harbour • D-Squad Special Teams: Dominic Rulli/Ryan Barker • D-Squad Defensive: Tyler Armstead/Mylachi Williams • D-Squad Special Teams: Will Patton NOV. 30 - MARYLAND Offensive: • Offensive: Tyler Warren/Nicholas Singleton • D-Squad Defensive: Mylachi Williams/Karson Kiesewetter • D-Squad Defensive: Mylachi Williams/Karson Kiesewetter • D-Squad Defensive: Tyler Armstead • D-Squad Defensive: Tyler Armstead/Malchi Williams/Karson Kiesewetter • D-Squad Defensive: Tyler Armstead • D-Squad Defensive: Tyler Armstead/Aidan Probs
• D-Squad Special Teams: Itel Artifisteau • NOV. 16 - PURDUE Offensive: Drew Allar/Tyler Warren • Defensive: Abdul Carter • Special Teams: Zion Tracy • D-Squad Offensive: Defansive: Defansive: • D-Squad Offensive: Defandre Cook • D-Squad Special Teams: Meint Davis NOV. 23 - MINNESOTA Tyler Warren • Offensive: Kobe King/Zane Durant • Defensive: Kobe King/Zane Durant • D-Squad Defensive: Ethan Grunkemeyer/Monie Harbour • D-Squad Special Teams: Dominic Rulli/Ryan Barker • D-Squad Defensive: Tyler Armstead/Mylachi Williams • D-Squad Special Teams: Will Patton NOV. 30 - MARYLAND Offensive: • Offensive: Tyler Warren/Nicholas Singleton • D-Squad Defensive: Mylachi Williams/Karson Kiesewetter • D-Squad Defensive: Mylachi Williams/Karson Kiesewetter • D-Squad Defensive: Tyler Armstead • D-Squad Defensive: Tyler Armstead/Malchi Williams/Karson Kiesewetter • D-Squad Defensive: Tyler Armstead • D-Squad Defensive: Tyler Armstead/Aidan Probs
• D-Squad Special Teams: Itel Artifisteau • NOV. 16 - PURDUE Offensive: Drew Allar/Tyler Warren • Defensive: Abdul Carter • Special Teams: Zion Tracy • D-Squad Offensive: Defansive: Defansive: • D-Squad Offensive: Defandre Cook • D-Squad Special Teams: Meint Davis NOV. 23 - MINNESOTA Tyler Warren • Offensive: Kobe King/Zane Durant • Defensive: Kobe King/Zane Durant • D-Squad Defensive: Ethan Grunkemeyer/Monie Harbour • D-Squad Special Teams: Dominic Rulli/Ryan Barker • D-Squad Defensive: Tyler Armstead/Mylachi Williams • D-Squad Special Teams: Will Patton NOV. 30 - MARYLAND Offensive: • Offensive: Tyler Warren/Nicholas Singleton • D-Squad Defensive: Mylachi Williams/Karson Kiesewetter • D-Squad Defensive: Mylachi Williams/Karson Kiesewetter • D-Squad Defensive: Tyler Armstead • D-Squad Defensive: Tyler Armstead/Malchi Williams/Karson Kiesewetter • D-Squad Defensive: Tyler Armstead • D-Squad Defensive: Tyler Armstead/Aidan Probs
• D-Squad Special Teams: Itel Artifisteau • NOV. 16 - PURDUE Offensive: Drew Allar/Tyler Warren • Defensive: Abdul Carter • Special Teams: Zion Tracy • D-Squad Offensive: Defansive: Defansive: • D-Squad Offensive: Defandre Cook • D-Squad Special Teams: Meint Davis NOV. 23 - MINNESOTA Tyler Warren • Offensive: Kobe King/Zane Durant • Defensive: Kobe King/Zane Durant • D-Squad Defensive: Ethan Grunkemeyer/Monie Harbour • D-Squad Special Teams: Dominic Rulli/Ryan Barker • D-Squad Defensive: Tyler Armstead/Mylachi Williams • D-Squad Special Teams: Will Patton NOV. 30 - MARYLAND Offensive: • Offensive: Tyler Warren/Nicholas Singleton • D-Squad Defensive: Mylachi Williams/Karson Kiesewetter • D-Squad Defensive: Mylachi Williams/Karson Kiesewetter • D-Squad Defensive: Tyler Armstead • D-Squad Defensive: Tyler Armstead/Malchi Williams/Karson Kiesewetter • D-Squad Defensive: Tyler Armstead • D-Squad Defensive: Tyler Armstead/Aidan Probs
• D-Squad Special Teams: Itel Artifisteau • NOV. 16 - PURDUE Offensive: Drew Allar/Tyler Warren • Defensive: Abdul Carter • Special Teams: Zion Tracy • D-Squad Offensive: Defansive: Defansive: • D-Squad Offensive: Defandre Cook • D-Squad Special Teams: Meint Davis NOV. 23 - MINNESOTA Tyler Warren • Offensive: Kobe King/Zane Durant • Defensive: Kobe King/Zane Durant • D-Squad Defensive: Ethan Grunkemeyer/Monie Harbour • D-Squad Special Teams: Dominic Rulli/Ryan Barker • D-Squad Defensive: Tyler Armstead/Mylachi Williams • D-Squad Special Teams: Will Patton NOV. 30 - MARYLAND Offensive: • Offensive: Tyler Warren/Nicholas Singleton • D-Squad Defensive: Mylachi Williams/Karson Kiesewetter • D-Squad Defensive: Mylachi Williams/Karson Kiesewetter • D-Squad Defensive: Tyler Armstead • D-Squad Defensive: Tyler Armstead/Malchi Williams/Karson Kiesewetter • D-Squad Defensive: Tyler Armstead • D-Squad Defensive: Tyler Armstead/Aidan Probs
• D-Squad Special Teams: Itel Artifisteau • NOV. 16 - PURDUE Offensive: Drew Allar/Tyler Warren • Defensive: Abdul Carter • Special Teams: Zion Tracy • D-Squad Offensive: Defansive: Defansive: • D-Squad Offensive: Defandre Cook • D-Squad Special Teams: Meint Davis NOV. 23 - MINNESOTA Tyler Warren • Offensive: Kobe King/Zane Durant • Defensive: Kobe King/Zane Durant • D-Squad Defensive: Ethan Grunkemeyer/Monie Harbour • D-Squad Special Teams: Dominic Rulli/Ryan Barker • D-Squad Defensive: Tyler Armstead/Mylachi Williams • D-Squad Special Teams: Will Patton NOV. 30 - MARYLAND Offensive: • Offensive: Tyler Warren/Nicholas Singleton • D-Squad Defensive: Mylachi Williams/Karson Kiesewetter • D-Squad Defensive: Mylachi Williams/Karson Kiesewetter • D-Squad Defensive: Tyler Armstead • D-Squad Defensive: Tyler Armstead/Malchi Williams/Karson Kiesewetter • D-Squad Defensive: Tyler Armstead • D-Squad Defensive: Tyler Armstead/Aidan Probs
• D-Squad Special Reams. Tyler Amisteau • Offensive: Drew Allar/Tyler Warren • Defensive: Abdul Carter • Special Reams: Zion Tracy • D-Squad Defensive: Ethan Grunkemeyer/Aaron Enterline • D-Squad Defensive: De'Andre Cook • D-Squad Special Reams: Amiel Davis NOV. 23 - MINNESOTA Tyler Warren • Offensive: Kobe King/Zane Durant • Special Teams: Dominic Ruffi/Ryan Barker • D-Squad Defensive: Kobe King/Zane Durant • Special Teams: Dominic Ruffi/Ryan Barker • D-Squad Defensive: Tyler Armstead/Mylachi Williams • D-Squad Defensive: Tyler Armstead/Mylachi Williams • D-Squad Special Teams: Will Patton NOV. 30 - MARYLAND Offensive: • Defensive: Tyler Warren/Nicholas Singleton • Defensive: Mylachi Williams/Karson Kiesewetter • D-Squad Defensive: Mylachi Williams/Karson Kiesewetter • D-Squad Defensive: Garrett Sexton/Aaron Enterline • D-Squad Defensive: Garrett Sexton/Aaron Enterline • D-Squad Defensive: Finn Furmanek DEC. 7 - OREGON
 D-Squad Special reams: Drew Allar/Tyler Warren Defensive: Drew Allar/Tyler Warren Defensive: Defensive: Defansive: Defensive: Dominic Rulli/Ryan Barker D-Squad Defensive: Tyler Warren Defensive: Dominic Rulli/Ryan Barker D-Squad Defensive: Tyler Armstead/Mylachi Williams D-Squad Defensive: Tyler Armstead/Mylachi Williams D-Squad Offensive: Tyler Marren/Nicholas Singleton Defensive: Mylachi Williams/Karson Kiesewetter D-Squad Offensive: Ethan Grunkemeyer/Donnie Harbour D-Squad Offensive: Ethan Grunkemeyer/Donnie Harbour D-Squad Offensive: Ethan Grunkemeyer/Donnie Harbour D-Squad Offensive: Tyler Armstead/Milan Probst D-Squad Special Teams: Tyler Armstead/Aidan Probst D-Squad Special Teams: Jond Mitchell D-Squad Special Teams: Mylachi Williams/Karson Kiesewetter D-Squad Special Teams: Mylachi Williams/Marson Kiesewetter D-Squad Special Teams: Mylachi Williams: D-Squad Special Teams: Mylachi Williams Starson Kiesewetter D-Squad Special Teams: Mylachi Williams Starson Kiesewetter D-Squad Special Teams: Mylachi Williams Starson Kiesewetter D-Squad Speci
 D-Squad Special reams: Drew Allar/Tyler Warren Defensive: Drew Allar/Tyler Warren Defensive: Defensive: Defansive: Defensive: Dominic Rulli/Ryan Barker D-Squad Defensive: Tyler Warren Defensive: Dominic Rulli/Ryan Barker D-Squad Defensive: Tyler Armstead/Mylachi Williams D-Squad Defensive: Tyler Armstead/Mylachi Williams D-Squad Offensive: Tyler Marren/Nicholas Singleton Defensive: Mylachi Williams/Karson Kiesewetter D-Squad Offensive: Ethan Grunkemeyer/Donnie Harbour D-Squad Offensive: Ethan Grunkemeyer/Donnie Harbour D-Squad Offensive: Ethan Grunkemeyer/Donnie Harbour D-Squad Offensive: Tyler Armstead/Milan Probst D-Squad Special Teams: Tyler Armstead/Aidan Probst D-Squad Special Teams: Jond Mitchell D-Squad Special Teams: Mylachi Williams/Karson Kiesewetter D-Squad Special Teams: Mylachi Williams/Marson Kiesewetter D-Squad Special Teams: Mylachi Williams: D-Squad Special Teams: Mylachi Williams Starson Kiesewetter D-Squad Special Teams: Mylachi Williams Starson Kiesewetter D-Squad Special Teams: Mylachi Williams Starson Kiesewetter D-Squad Speci
 D-Squad Special reams: Drew Allar/Tyler Warren Defensive: Drew Allar/Tyler Warren Defensive: Defensive: Defansive: Defensive: Dominic Rulli/Ryan Barker D-Squad Defensive: Tyler Warren Defensive: Dominic Rulli/Ryan Barker D-Squad Defensive: Tyler Armstead/Mylachi Williams D-Squad Defensive: Tyler Armstead/Mylachi Williams D-Squad Offensive: Tyler Marren/Nicholas Singleton Defensive: Mylachi Williams/Karson Kiesewetter D-Squad Offensive: Ethan Grunkemeyer/Donnie Harbour D-Squad Offensive: Ethan Grunkemeyer/Donnie Harbour D-Squad Offensive: Ethan Grunkemeyer/Donnie Harbour D-Squad Offensive: Tyler Armstead/Milan Probst D-Squad Special Teams: Tyler Armstead/Aidan Probst D-Squad Special Teams: Jond Mitchell D-Squad Special Teams: Mylachi Williams/Karson Kiesewetter D-Squad Special Teams: Mylachi Williams/Marson Kiesewetter D-Squad Special Teams: Mylachi Williams: D-Squad Special Teams: Mylachi Williams Starson Kiesewetter D-Squad Special Teams: Mylachi Williams Starson Kiesewetter D-Squad Special Teams: Mylachi Williams Starson Kiesewetter D-Squad Speci
• D-Squad Special Reams. Tyler Amisteau • Offensive: Drew Allar/Tyler Warren • Defensive: Abdul Carter • Special Reams: Zion Tracy • D-Squad Defensive: Ethan Grunkemeyer/Aaron Enterline • D-Squad Defensive: De'Andre Cook • D-Squad Special Reams: Amiel Davis NOV. 23 - MINNESOTA Tyler Warren • Offensive: Kobe King/Zane Durant • Special Teams: Dominic Ruffi/Ryan Barker • D-Squad Defensive: Kobe King/Zane Durant • Special Teams: Dominic Ruffi/Ryan Barker • D-Squad Defensive: Tyler Armstead/Mylachi Williams • D-Squad Defensive: Tyler Armstead/Mylachi Williams • D-Squad Special Teams: Will Patton NOV. 30 - MARYLAND Offensive: • Defensive: Tyler Warren/Nicholas Singleton • Defensive: Mylachi Williams/Karson Kiesewetter • D-Squad Defensive: Mylachi Williams/Karson Kiesewetter • D-Squad Defensive: Garrett Sexton/Aaron Enterline • D-Squad Defensive: Garrett Sexton/Aaron Enterline • D-Squad Defensive: Finn Furmanek DEC. 7 - OREGON

TIGHT ENDS NOTES

- Co-offensive coordinator and tight ends coach **Ty Howle** is in his fourth season coaching the Penn State tight ends and his fifth season overall on the staff.
- He was a four-year letterman on the PSU offensive line, starting at center and left guard, from 2009-13. He was a four-time Academic All-Big Ten selection and was a team captain in 2013.
- Theo Johnson, selected by the New York Giants in the fourth round of the 2024 NFL Draft, was Penn State's fifth tight end drafted since 2015, tied for the third-most in the FBS.
- Senior Tyler Warren, winner of the Mackey Award and seventh in Heisman Trophy voting, owns 147 receptions for 1,764 yards and 19 touchdowns, while adding six rushing scores and a passing touchdown, in his career. Warren has 23 career receptions of 20+ yards and five career 100-yard games.
- Warren was named Kwalick-Clark Big Ten Tight End of the Year and was voted first-team All-Big Ten, while earning first-team All-American honors by the FWAA and The Sporting News and second-team All-American accolades from the AFCA, Associated Press and Walter Camp Football Foundation.
- Against UCLA, Warren tallied his 17th total touchdown to pass Freiermuth for the most total touchdowns (16) among Penn State tight ends. He has 25 career total touchdowns (19 receiving, 6 rushing).
- Against Washington, Warren set Penn State tight end season records for receptions and receiving yards, bettering Mike Gesicki's 57 receptions for 679 yards in 2017. Warren has 98 catches for 1,158 yards this season.
- Against Minnesota, Warren broke the PSU tight end career receiving yards record, bettering Gesicki's 1,481 yards. Warren has 1,764 career receiving yards, good for 16th all-time at PSU and seventh all-time among Big Ten tight ends.
- On a 20-yard catch in the first quarter against Maryland, Warren broke a tie with Wisconsin's Travis Beckum (75: 2007) for the Big Ten tight end season receptions record. Warren has 98 receptions this season.
- Against Maryland, on a 7-yard touchdown reception, Warren broke a tie with Pat Freiermuth (16; 2018-20) for the Penn State tight end career receiving touchdowns record. Warren has 19 career receiving touchdowns, good for fifth all-time at PSU.
- On a 9-yard catch in the third quarter against Maryland, Warren set the Penn State tight ends career receptions record, previously held by Mike Gesicki (129; 2014-17). Warren has 147 career receptions, sitting ninth all-time at PSU and fifth all-time among Big Ten tight ends.
- On a 7-yard catch in the first quarter vs. Oregon, Warren broke the Big Ten record for season receiving yards by a tight end, topping Wisconsin's Travis Beckum's 982 receiving yards in in 2007. Warren has 1,158 receiving yards this season.
- On a 13-yard touchdown reception against Boise State, Warren hauled in his 98th reception of the season, breaking the Penn State season record held by Allen Robinson (97; 2013). He has 98 receptions this season, tied for fifth all-time among Big Ten players and fourth all-time among FBS tight ends.
- With five career 100-yard receiving games, Warren has the most by a Penn State tight end, breaking a tie with Ted Kwalick (4; 1966-68).
- Warren is one of three FBS tight ends (only Big Ten) with 145+ receptions, 1,750+ receiving yards and 19+ touchdown receptions in his career.
- Among active FBS tight ends, Warren holds third in career touchdown receptions (19; 1st B1G), while sitting fifth among FBS tight ends in career receptions (147; 1st) and fourth in career receiving yards (1,764; 1st). He's also fourth among active FBS tight ends, averaging 12.0 yards per reception (minimum 140 receptions) and second in total touchdowns (25).
- Warren is one of three Big Ten players with 19+ receiving touchdowns and 6+ rushing touchdowns in their career.
- He currently has a 31-game reception streak and has at least one 14-yard catch in each of his last 21 games.
- He has 98 receptions for 1,158 yards and eight touchdowns in 2024, while adding four rushing touchdowns and a passing touchdown. He has 16 catches of 20+ yards and three 20+ yard rushes, while gaining 15 first downs on 24 rush attempts.

- He is the only FBS player with 1,150+ receiving yards and 190+ rushing yards this season.
- Warren has four 100-yard receiving games this season, most by a PSU tight end, and most by any PSU player since Jahan Dotson's five in 2021.
- His 1,158 receiving yards are third in a season at Penn State and sixth all-time in a season among FBS tight ends.
- Since 1956, Warren is one of seven FBS true tight ends (only Big Ten tight end) with four rushing touchdowns in a season.
- Since 1956, Warren is one of three FBS tight ends and the only Big Ten player with 8+ touchdown receptions and 4+ rushing touchdowns in a season.
- He's one of two FBS tight ends with a passing, rushing and receiving touchdown this season.
- Among FBS tight ends in 2024, Warren is first in total touchdowns (12; 1st in Power Four) and ranks second in receiving yards (1,158; 1st), and yards per reception (11.8; 1st, min. 75 catches), second in receptions (98; 1st) and third in 100-yard receiving games (4; 2nd), receiving yards per game (77.2; 1st) and tied for third in receiving touchdowns (8; 1st).
- He ranks second among FBS tight ends with 32 receptions of 15+ yards this season and ranks first in percentage of catches for first downs (63%) among FBS tight ends with 70+ catches.
- Warren ranks first among FBS tight ends with 16 red zone receptions, while ranking second in 10+ yard receptions (52; 1st in P4) and third in 25+ yard receptions (9; t-1st).
- Warren's 65 receptions in Big Ten play are most by an FBS tight end in conference games and tied-fifth among all FBS players.
- Against Bowling Green, Warren posted eight receptions for 146 yards, setting a then-Penn State tight end record in a game, topping Matt Kranchick's 136 yards against Wisconsin in 2003.
- Warren was named Big Ten Co-Offensive Player of the Week on Oct. 14 after setting career highs with 17 receptions for 224 yards at USC. He also earned National Player of the Week honors from the Associated Press, Mackey Award, Maxwell Award and Paul Hornung Award.
- Warren set a Penn State and Big Ten tight end record with 224 receiving yards, while joining Northwestern's Jon Harvey (208 vs. Michigan, 1982) as the only Big Ten tight ends to go over 200 receiving yards in a game.
- His 17 receptions are a Penn State record and tied New Mexico's Emilio Valley (1967) and Northwestern's Harvey for the FBS tight end record.
- Warren's 17 receptions are tied with Harvey for fourth-most in a game by a Big Ten player, while he was also the first FBS tight end to go over 200 receiving yards in a game since Utah's Dalton Kincaid (234 vs. USC, 2022).
- Warren's 224 yards are the second-most by a Penn State player, trailing only Jahan Dotson's 242 yards at Maryland in 2021.
- He had 136 yards after the catch against USC, while making five grabs of 20+ yards including a 32-yard touchdown reception.
- Against Ohio State, Warren had including a 31-yard grab and a 33-yard rush in the fourth quarter.
- Warren caught eight passes for 75 yards against Washington. He added a pair of 2-yard rushing touchdowns.
- He tallied eight receptions for 127 yards and a 15-yard touchdown, while adding three rushes for 63 yards and a 48yard score at Purdue, to earn B1G Offensive Player of the Week.
- Warren had eight receptions for 102 yards at Minnesota.
- Against Maryland, Warren caught six passes for 68 yards, including a 7-yard touchdown, while adding a 29-yard rush and a 9-yard completion to Nicholas Singleton.
- He made seven catches for 84 yards, including a 28-yard grab, against Oregon.
- Warren had two touchdown catches against Boise State, hauling in 11 and 13-yard scores.
- Redshirt junior Khalil Dinkins has played in 34 career games, making 21 catches for 211 yards and five touchdowns.
- Dinkins caught a 13-yard touchdown pass against Kent State and a 1-yard touchdown at Wisconsin.
- True freshman Luke Reynolds had three receptions for 53 yards and a 24-yard touchdown catch at Purdue.

NITTANY LIONS IN THE NFL

- A total of 47 Penn State football alumni are populating the rosters of 25 National Football League teams.
- The Nittany Lions annually are among the top 20 programs nationally in producing players in the NFL. In addition, four former Nittany Lions are members of NFL coaching staffs.
- Nine players from PSU's 2023 squad are on NFL teams.

NITTANY LIONS ON NFL ROSTERS

(Pro Experience in Parantheses)

Atlanta Falcons (1): Arnold Ebiketie (3) Arizona Cardinals (3): Blake Gillikin ^{IR} (5), Jesse Luketa ^{IR} (3), *PJ* Mustioher (1)

Baltimore Ravens (3): Adisa Isaac (R), Odafe Oweh (4), Jordan Stout (3)

Buffalo Bills (5): KJ Hamler (4), Daequan Hardy (R), Austin Johnson (8), DaQuan Jones (11), Connor McGovern (6) Carolina Panthers (3): Dan Chisena (4), Miles Sanders ^{III}(6), Nick Scott (6)

Chicago Bears (2): Ryan Bates ^{IR}(6), Jaquan Brisker ^{IR}(3)

Cincinnati Bengals (1): Mike Gesicki (7)

Dallas Cowboys (2): Amani Oruwariye (5), Micah Parsons (4) Detroit Lions (1): Allen Robinson II (11)

Green Bay Packers (3): Sean Clifford (2), Kalen King (R),

Rasheed Walker (3)

Houston Texans (1): Juice Scruggs (2)

Indianapolis Colts (1): Will Fries ^{IR} (4) Jacksonville Jaguars (2): Brenton Strange (2), Parker Washington (2)

Kansas City Chiefs (1): Hunter Nourzad (R)

Las Vegas Raiders (1): Brandon Smith (2)

Miami Dolphins (2): Cam Brown ^{IR}(5), Chop Robinson (R)

New England Patriots (2): Curtis Jacobs ^{IR} (R), Caedan Wallace ^{IR} (R) New York Giants (1): Theo Johnson ^{IR} (R)

New York Jets (1): Olumuyiwa Fashanu ^{IR} (R)

Philadelphia Eagles (3): Saquon Barkley (7), *Tariq Castro-Fields (3)*, Jahan Dotson (3)

Pittsburgh Steelers (2): Pat Freiermuth (4), Joey Porter Jr. (2) San Francisco 49ers (3): Ji'Ayir Brown (2), Kevin Givens R (5), Yetur Gross-Matos (5)

Seattle Seahawks (1): Chris Stoll (2)

Tampa Bay Buccaneers (1): Chris Godwin ^{IR} (8)

Washington Commanders (1): Mitchell Tinsley (2)

Italics indicates practice squad | ^cTeam Captain | ^R Injured Reserve *As of January 2, 2024

FOUR FORMER LIONS ON NFL COACHING STAFFS

Four former Nittany Lions are patrolling the sidelines as part of NFL coaching staffs in 2024.

NaVorro Bowman (Los Angeles Chargers, Linebackers) Jeff Carpenter (Los Angeles Chargers, Offensive Quality Control/WRs) Bobby Engram (Washington, wide receivers) Christian Daboll (New York Giants, offensive assistant)



DEFENSIVE NOTES

- Tom Allen, a Broyles Award semifinalist, is in first season as defensive coordinator and linebackers coach at Penn State.
- Allen, the 2020 AFCA National Coach of the Year and Big Ten Coach of the Year, brings 32 years of coaching experience to Happy Valley after spending the last eight years at Indiana, including seven as head coach.
- Allen has coached four defensive All-Americans and 45 All-Big Ten honorees in his time in the Big Ten.
- DE Abdul Carter was voted Nagurski-Woodson Big Ten Defensive Player of the Year and Smith-Brown Big Ten Defensive Lineman of the Year in 2024. He was selected first-team All-Big Ten, while earning first-team All-American honors from the AFCA, AP, FWAA, The Sporting News and Walter Camp Football Foundation to become PSU's 15th Unanimous Consensus All-American and 45th Consensus All-American.
- LB Kobe King and S Jaylen Reed were tabbed second-team All-Big Ten, while CB A.J. Harris was selected third team.
- DE Dani Dennis-Sutton, DT Zane Durant, DT Dvon J-Thomas, CB Jalen Kimber, LB Tony Rojas and S Zakee Wheatley were voted honorable-mention All-Big Ten.
- Carter is a finalist for the Bednarik Award, Bronko Nagurski Trophy and Lombardi Award.
- Since the start of the 2022 season, Penn State has held 28 opponents under 100 rushing yards, most in the FBS.
- Over the last three seasons, Penn State has held opponents to under a 50 completion percentage in 11 games, tied for the nation's 17th-most in that span, and have allowed under 10 completions in seven games, tied 11th-most in the nation.
- Since the start of the 2022 season, Penn State has forced 74 turnovers (44 interceptions, 30 fumbles), third in the nation and second among Power Four teams. PSU's 30 fumbles recovered over the last three seasons are tied ninth-most in the nation and are most in the Big Ten.
- Penn State has recorded three or more takeaways in 14 games over the last three seasons, most among FBS teams.
- Over the last three seasons, Penn State is 20-1 when forcing multiple takeaways in a game.
- Since the start of the 2022 season, Penn State is first in the nation in turnover margin, averaging a +0.93 margin (1.80 gained per game; 0.88 lost per game).
- Against West Virginia, the Nittany Lions forced three takeaways, including two fumbles and an interception.
- Reed recovered a fumble in the first quarter.
- In the fourth-quarter, Dennis-Sutton recovered a fumble and CB **Elliot Washington II** recorded his first career interception.
- PSU grabbed two interceptions in the fourth quarter vs. BGSU on picks by Rojas and Wheatley
- Penn State held Kent State to 66 yards of offense (48 rushing, 18 passing), tied for the seventh-fewest since 1947.
- Penn State's +652 yard differential in the Kent State game (718 gained, 66 allowed) is a school record and, according to ESPN Stats & Info, is the highest in any game in the last decade and the highest against an FBS opponent in the last 20 seasons.
- The 18 passing yards allowed are the fewest allowed by Penn State under James Franklin.
- The two passing completions allowed against Kent State are the second-fewest allowed under Franklin and the lowest number of completions allowed since Army had one in 2015.
- In the Illinois game, from the 1:41 mark of the second quarter (when Illinois had the ball at the Penn State 2 yard-line) until the end of the game, the Nittany Lions held Illinois to 39 total yards.
- A missed field goal in the red zone by the Illini in the second quarter snapped a streak of 36-straight red zone scores, which was the longest in the country.
- PSU had a season-high 13 tackles for loss against Illinois, most in a Big Ten game since 2022 at Rutgers (15).
- The Nittany Lions recorded a season-high seven sacks, which are the most since notching seven in 2023 at Michigan State.
- Harris intercepted a pass and a strip-sack by Carter was recovered by Vilbert. Both takeaways came in the fourth quarter.

- The Nittany Lions limited UCLA to -9 total yards (5 passing, -14 rushing) on 11 plays in the third quarter.
- At USC, Reed intercepted a pass to stop a potential gamewinning drive in the fourth quarter.
- Reed recorded an interception and returned it 19 yards for a touchdown in the third quarter at Wisconsin.
- The Nittany Lions limited Wisconsin to 81 rushing yards, including 10 in the second half.
- CB Zion Tracy intercepted a pass on Ohio State's opening drive and returned it 31 yards for a touchdown. It was his first career interception.
- Penn State had interception returns for touchdowns in backto-back games (Tracy; Reed, 19 yards at Wisconsin) for the first time since 2003 (Yaacov Yisrael, 83 yards at Iowa; Alan Zemaitis, 78 yards vs. Ohio State).
- PSU stopped Ohio State's only red-zone trip on a forced fumble by Wheatley at the 2 yard-line.
- The Nittany Lions limited Washington to six points and held the Huskies without a touchdown.
- PSU limited UW to a loss or no gain on 12 of 33 carries, while notching nine tackles for loss and five sacks.
- The Nittany Lions held Purdue without a point in the third quarter and allowed just seven second-half points.
- PSU gave up 35 yards on 10 plays in the third quarter, including three yards on five rushes.
- Penn State limited Purdue to 85 rushing yards.
- The Nittany Lions recorded two takeaways at Minnesota and held the Gophers to 22 rushing yards on 15 attempts in the second half.
- Penn State tallied three interceptions against Maryland with picks by CB Audavion Collins, S Dejuan Lane and Rojas.
- PSU limited Maryland to 10 rushing yards in the first half and 35 passing yards in the second half.
- Against SMU, LB Dominic DeLuca picked off a pass and returned it 23 yards for a touchdown in the first quarter. DeLuca added an interception in the second quarter to become PSU's first player with two interceptions in a game since Ji'Ayir Brown against Arkansas in the 2022 Outback Bowl.
- Rojas intercepted a pass and returned it 59 yards for a touchdown in the second quarter. Rojas'59-yard return is Penn State's longest interception return for a touchdown in a bowl/ CFP game.
- With the two interception returns for touchdowns, Penn State is the first team in the CFP to have two interception returns for a touchdown since Bud Clark and Dee Winters each had interception returns for TCU against Michigan in the CFP Semifinals on Dec. 31, 2022.
- Penn State returned two interceptions for touchdowns in the same game for the first time since 1998 vs. Michigan State (David Macklin, 55 yards; Anthony King, 25 yards).
- Penn State forced four takeaways, including three interceptions and a fumble recovery, against Boise State.
- PSU held Boise State to 108 rushing yards on 40 carries (2.7 per rush). Boise State entered the game ranked fifth in the FBS, averaging 250.5 rushing yards per game.
- King forced a fumble in the first quarter, which was recovered by Wheatley.
- Wheatley, Tracy and S **Tyrece Mills** each intercepted a pass in the fourth quarter.
- Penn State has returned four interceptions for touchdowns this season (DeLuca, 23 yards vs. SMU; Rojas, 59 vs. SMU; Reed, 19 at Wisconsin; Tracy 31 vs. Ohio State).
- The last time Penn State returned four interceptions for touchdowns in a season was 1998 (LaVar Arrington, 16 yards vs. Bowling Green; Joe Dawkins, 30 yards; David Macklin, 55 yards vs. Michigan State; Anthony King, 25 yards vs. Michigan State)
- Penn State has allowed just 32 points in the third quarter this season and only 86 points in the second half, ranking third in the nation in second half scoring defense (5.73).
- Penn State has 12 red-zone stops and 12 fourth-down stops this season and has forced 24 takeaways (six fumbles, 18 interceptions).

- The Nittany Lions have allowed 207 rushing yards on 98 attempts (2.11 per rush) in the third quarter and 590 rushing yards on 229 attempts (2.58 per rush) in the second half this season.
- Penn State has held Big Ten opponents to less than 100 rushing yards in 19 of the last 23 contests.
- Through 15 games, Penn State ranks fourth in the nation in red zone defense (68.4; 2nd in B1G) and total interceptions (18; 1st), fifth in defensive touchdowns (4; 1st), sixth in total defense (288.8; 4th), seventh in scoring defense (15.8; 3rd), eighth in rushing defense (100.9; 5th) and and ninth in tackles for loss per game (7.4; 1st).
- Carter sits second in the FBS (1st in Power Four) with 21.5 tackles for loss this season, and is fifth nationally (1st in B1G) with 11 sacks, while his 40 solo tackles are most among FBS DL.
- In 2024, Durant is fifth among FBS defensive tackles (1st in B1G) with 10 tackles for loss and is tied for first among Big Ten defensive tackles with three sacks.
- Over the last 10 seasons, PSU is second nationally in fewest passing TDs allowed per game (1.05) and sits third in sacks per game (3.06) and tackles for loss percentage (11.15), fourth in fewest rushing yards per attempt (3.40) and sixth in fewest passing yards per attempt (6.27).
- Penn State's 395 sacks over the last 10 seasons (2015-24) are fourth behind Clemson (442), Alabama (414) and Pitt (404).
- Over the last 10 years, Penn State has accumulated a 8.80 percent sack percentage (395 sacks on 4,519 pass plays), which ranks second in the FBS.
- Since 2014, Penn State has held opponents to seven or less points 34 times, fourth-most among FBS teams. Twenty-five of those 34 games have been against Big Ten opponents, most among FBS teams against conference foes.
- Since 2015, Penn State has recorded 12 shutouts, second-most among FBS teams behind Alabama. PSU also has the secondmost shutouts (17) in the FBS since 2007.
- The Nittany Lions lead the FBS with eight shutouts against conference opponents since 2015.
- Penn State joins Tennessee and Fresno State as the only FBS teams with shutouts in each of the last four seasons.
- Since 2014, Penn State has held opponents without a touchdown in 21 games, sixth-most among FBS teams.
- Since 2014, PSU has held an opponent under 300 total yards 68 times, seventh-most among FBS teams.
- Since 2014, the Nittany Lions have allowed less than 200
 passing yards in 81 games, tied fifth-most among FBS teams,
 and have held opponents under 100 passing yards in 23 games
 in that span, seventh-most among FBS teams.
- Since 2014, Penn State has held opponents under 100 rushing yards on 67 occasions, fifth-most among FBS teams, and have held opponents under 50 rushing yards in 24 games, seventhmost among FBS teams.
- Penn State has registered 10 or more tackles for loss 35 times since 2014, second-most among FBS teams.
- Since 2014, Penn State has collected six or more sacks in a game 20 times, most among FBS teams.
- The Nittany Lions have forced multiple takeaways in a game on 63 occasions since 2014, including eight in 2024.



Zane Durant



DEFENSIVE LINE NOTES

- · Deion Barnes is in his second season heading the Nittany Lion defensive line corps. Barnes spent the previous three years on the Penn State staff as a graduate assistant working with the defensive line.
- · Barnes was a three-year letterwinner at defensive end for Penn State from 2012-14 and was named Big Ten Freshman of the Year in 2012.
- · He has helped coach 20 All-Big Ten defensive linemen, including six first-team selections, and two All-Americans in his first six seasons working with the Penn State defensive line.
- Junior DE Abdul Carter earned Nagurski-Woodson Big Ten Defensive Player of the Year, Smith-Brown Big Ten Defensive Lineman of the Year and AP Big Ten Defensive Player of the Year honors, while earning an All-Big Ten first team selection for the second-straight year.
- Carter was a finalist for the Bednarik Award, Bronko Nagurski Trophy, Lombardi Award and Ted Hendricks Award and was named a first-team All-American honors by the AFCA, Associated Press, FWAA, The Sporting News and Walter Camp Football Foundation to qualify as PSU's 15th Unanimous Consensus All-American and 45th Consensus All-American.
- Carter owns 167 tackles (101 solo), 37.5 tackles for loss, 22 sacks, five forced fumbles, an interception and 12 pass breakups in his third season in Happy Valley.
- His 37.5 tackles for loss are 11th all-time at PSU, while his 22.0 sacks are tied for sixth all-time at Penn State.
- He has nine career games with 2+ tackles for loss, six this season, and six games with 2+ sacks.
- Carter's 21.5 tackles for loss are sixth in a season at PSU, while his 11 sacks are tied for 10th. He is the first Nittany Lion with 10+ sacks in a season since Carl Nassib's 15.5 in 2015.
- Carter sits second in the FBS (1st in Power Four) with 21.5 tackles for loss this season, and is fifth nationally (1st in B1G) with 11 sacks, while his 40 solo tackles are most among FBS DL.
- · After a career-high four tackles for loss and two sacks, including a strip-sack, against Illinois, Carter was tabbed Senior Bowl Co-Defensive Player of the Week, Bednarik Award Player of the Week and Bronko Nagurski Trophy Player of the Week.
- · He became the first Nittany Lion with four tackles for loss in a game since Yetur Gross-Matos against Iowa in 2018.
- Carter had two tackles for loss in the first half against Illinois and recorded a solo sack among 1.5 tackles for loss at USC.
- He collected two sacks and four tackles vs. Ohio State.
- The junior notched four tackles for loss, two sacks and a forced fumble against Washington.
- · He earned Bednarik Award Player of the Week and Walter Camp Defensive Player of the Week honors.
- · Carter collected two tackles for loss at Purdue and recorded two sacks against Maryland.
- He made two tackles for loss and a solo sack vs. SMU.
- Junior DE Dani Dennis-Sutton, All-Big Ten honorable mention honoree in 2024, has tallied 79 tackles (48 solo), 20.5 tackles for loss, 13 sacks, three forced fumbles, two fumble recoveries, an interception and five pass breakups as a Nittany Lion.
- · He owns five career games with multiple tackles for loss and one game with multiple sacks.

- Dennis-Sutton recovered a fumble at West Virginia.
- He notched a strip-sack in the first guarter against Kent State.
- Dennis-Sutton registered a solo sack against Illinois and collected two tackles for loss at USC.
- He tallied two tackles for loss and a solo sack at Purdue.
- Dennis-Sutton registered a solo sack against Maryland.
- He had four tackles, including 1.5 sacks, and a QB hurry vs. SMU
- Dennis-Sutton tied a career high with six tackles against Boise State, while collecting 2.5 tackles for loss and a sack.
- Junior DT Zane Durant, voted All-Big Ten honorable mention in 2023 and 2024, has recorded 61 tackles (33 solo), 16.5 tackles for loss, six sacks and one fumble recovery in his career.
- The Florida native has three career games with multiple tackles for loss.
- In 2024, Durant is fifth among FBS defensive tackles (1st in B1G) with 10 tackles for loss and is tied for first among Big Ten defensive tackles with three sacks.
- He collected two tackles for loss and a solo sack against Illinois for his second career game with multiple TFLs.
- The junior matched a career high with five tackles and tallied 2.5 tackles for loss at Minnesota.
- He had a solo tackle for loss against SMU.
- Redshirt senior+ DT Dvon J-Thomas, selected All-Big Ten honorable mention by the media in 2023 and 2024, has made 28 career starts in 59 appearances, with 93 tackles (44 solo), 13.5 tackles for loss, 2.5 sacks, one forced fumble, one fumble recovery and one pass breakup in his career.
- He owns one career game with multiple tackles for loss with a career-high 2.5 vs. UMass in 2023.
- J-Thomas recorded one tackle for loss against Bowling Green.
- · He matched his career high with five tackles and added a halftackle for loss vs. Oregon, while recording a solo tackle for loss against Boise State.
- Redshirt senior DT Alonzo Ford Jr. has played in 34 collegiate games, registering 86 tackles, 11.0 tackles for loss, four sacks, one forced fumble and one fumble recovery.
- He has three games with multiple tackles for loss (one at PSU) and one game with multiple sacks.
- Ford had two tackles for loss on the same drive in the third quarter at Wisconsin and had one tackle for loss vs. Washington.
- Redshirt senior+ Smith Vilbert has played in 34 games at Penn State, notching 7.5 tackles for loss, 4.5 sacks, two forced fumbles, one fumble recovery and one pass breakup.
- He notched a tackle for loss and forced fumble vs. Oregon.
- Senior DE Amin Vanover has made 44 appearances as a Nittany Lion, owning 49 tackles, 11.5 tackles for loss, six sacks and two forced fumbles. He has two games with 2+ tackles for loss.
- He made a career-high six tackles, while adding two tackles for • loss, one sack and a forced fumble, against Boise State.
- Senior DT **Coziah Izzard** has made 49 appearances at PSU, including seven starts. He has recorded 72 tackles, 16.5 tackles for loss, eight sacks and two forced fumbles in his career.
- He owns two career games with multiple tackles for loss and one game with multiple sacks.

DANI DENNIS-SUTTON



DENNIS-SUTTON STA CAREER TACKLES

Dennis-Sutton owns 79 career tackles

CAREER SOLO TACKLES 48

48 of Dennis-Sutton's 79 career tackles are solo stops.

CAREER TFL 20.5

Dennis-Sutton has recorded 20.5 career tackles for loss, including 11 tackles for loss this season.

CAREER SACKS 13.0

Dennis-Sutton has notched 13.0 career sacks, including 6.5 sacks this season.

FORCED FUMBLES

Dennis-Sutton has three forced fumbles as a Nittany Lion.

ASSISTANT COACHES



Tom Allen Defensive Coord./ Linebackers Booth



Andv Kotelnicki Justin Lustia Offensive Special Teams Coordinator Coord./Outside LB/ Booth



Deion Barnes Wide Receivers Defensive Line Field





Ja'Juan Seider

Co-Offensive Coord./

Running Backs

Field

JAY-juan cider





Terry M. Smith Assoc. Head Coach Cornerbacks

Field

Phil trout-wine

2024

Field Marcus HAY-ginns Tv Howl



Anthony Poindexter

Co-Defensive Coordinator/Safeties

Booth



ABDUL CARTER



CARTER STATS

career tackles 167

Carter has 167 tackles in his Penn State career, including 63 this season.

CAREER SOLO TACKLES

101 of Carter's 167 career tackles are solo stops, including 40 this season, most among FBS defensive linemen.

career tfl 37.5

Carter owns 37.5 career tackles for loss. He has 21.5 tackles for loss this season, ranking second in the FBS and first in the Power Four.

CAREER SACKS

22.0 Carter has 22.0 career sacks. He has 11 sacks this season, good for fifth in the FBS and ranking first in the Big Ten.

CAREER FORCED FUMBLES



MULTI-TFL GAMES

Carter has nine career games with 2+ tackles for loss, including six this season.

CORNERBACKS NOTES

- Terry M. Smith is in his 11th season as Penn State's cornerbacks coach. He is also the program's associate head coach and defensive recruiting coordinator.
- Smith has tutored a secondary which has seen 14 defensive backs taken in the NFL Draft since 2015, tied with LSU for the second-most in the nation, behind only Alabama (18).
- Daequan Hardy (sixth round, Buffalo Bills) and Kalen King (seventh round, Green Bay Packers) were selected in the 2024 NFL Draft, marking the third-straight year PSU had multiple defensive backs drafted.
- Smith was a four-year letterwinner (1988-91) and three-year starter at wide receiver at Penn State. He ranks among PSU's Top 18 all-time in career receiving touchdowns (15; 12th), career receiving yardage (1,825; 15th) and career receptions (108; 18th).
- Sophomore AJ Harris, voted All-Big Ten third team in 2024, transferred to Penn State from Georgia. He has 53 tackles, including 29 solo, four tackles for loss, one interception and four pass breakups in his career.
- Harris recorded his first career interception against Illinois.
- He notched his first career tackle for loss at USC among three stops.
- Against Washington, he had a tackle for loss and a pass breakup.
- The Alabama native recorded a solo tackle for loss against Minnesota and Oregon, while adding a career-best seven tackles vs. Oregon.
- Redshirt senior Jalen Kimber, an All-Big Ten honorable mention honoree by the media, transferred to Penn State from Florida. He has appeared in 40 career games, making 25 starts, owning 73 tackles (52 solo), one tackle for loss, one fumble recovery, one interception and nine pass breakups in his career.
- He notched a career-high six tackles against Oregon and matched that performance with six tackles, including a tackle for loss, vs. Boise State.
- According to PFF, Kimber is allowing a 48.9 completion percentage when targeted this season (47 targets).
- Junior **Cam Miller** has totaled 55 tackles, eight tackles for loss, four sacks, an interception and seven pass breakups in 39 games at PSU.
- He had a sack against Illinois and a PBU at USC.
- Miller notched a solo tackle for loss at Minnesota and collected two tackles for loss vs. SMU.
- Redshirt sophomore Audavion Collins has played in 20 games at Penn State and recorded his first career interception against Maryland.
- Collins recorded a solo tackle for loss against SMU.
- Sophomore Zion Tracy has played in 28 games, making 46 tackles, including 39 solo, two tackles for loss, one sack, two interceptions (one touchdown) and one pass breakup.
- Against Ohio State, Tracy intercepted a pass on the opening drive and returned it 31 yards for a touchdown. It was his first career pick.
- He had a solo sack in the first quarter against Maryland.
- Tracy collected a solo tackle for loss against Oregon.
- He had an interception in the fourth quarter against Boise State.
- Sophomore Elliot Washington II has appeared in 23 games, registering 32 tackles (22 solo), 1.5 tackle for loss, one interception and six pass breakups.
- Washington recorded his first career interception in the fourth quarter against West Virginia.
- According to PFF, Washington is allowing a 46.4 completion percentage when targeted this season (28 targets).



KOBE KING



KING STATS





King owns 191 career tackles, including 88 this season.

CAREER SOLO TACKLES

109 of King's 191 career tackles are solo stops.

career tfl 18.5

King has notched 18.5 career tackles for loss.

CAREER SACKS

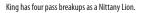
4.5 King has tallied 4.5 career sacks.

FORCED RECOVERIES



King has two fumble recoveries as a Nittany Lion.





A.J. Harris

LINEBACKERS NOTES

- Redshirt junior Kobe King, voted All-Big Ten second team by the coaches and media in 2024, leads the linebacker unit. He has played in 45 games and started 26 at Penn State. He was voted a captain for the 2024 season.
- He owns 191 tackles (109 solo), 18.5 tackles for loss, 4.5 sacks, one forced fumble, two fumble recoveries and four pass breakups as a Nittany Lion.
- He has two career games with 10+ tackles and two games with 2+ tackles for loss.
- The Detroit native notched 1.5 tackles for loss and a solo sack against Illinois.
- He collected a team-high seven tackles (5 solo) and one tackle for loss at USC.
- King notched seven tackles and a solo sack vs. Ohio State and matched that performance against Washington.
- He tallied nine tackles, including 1.5 for loss, at Minnesota.
- King matched his career high with 10 tackles and had a solo tackle for loss against Oregon.
- He collected eight tackles and forced a fumble against Boise State.
- Redshirt junior **Dominic DeLuca** has appeared in 43 career games. He joined the team as a run-on in Spring 2021 and earned a scholarship at the conclusion of the 2022 season.
- DeLuca has tallied 96 tackles (55 solo), 10.5 tackles for loss, 2.5 sacks, two forced fumbles, five interceptions (two TD returns), five pass breakups and two blocked punts in his career.
- He tallied 1.5 tackles for loss against Ohio State.
- DeLuca picked off a pass in the second quarter and returned it 32 yards at Minnesota.
- Against SMU, DeLuca picked off a pass and returned it 23 yards for a touchdown in the first quarter. It was DeLuca's second career interception return for a touchdown.
- DeLuca added an interception in the second quarter. He became PSU's first player with two interceptions in a game since Ji'Ayir Brown against Arkansas in the 2022 Outback Bowl.
- He made five tackles and a solo tackle for loss vs. Boise State.
- Sophomore Tony Rojas, voted All-Big Ten honorable mention by the coaches, has made 15 career starts and has appeared in all 28 games in his first two years in Happy Valley.
- As a Nittany Lion, he has tallied 78 tackles (42 solo), 9.5 tackles for loss, a sack, a forced fumble, four interceptions (one TD return) and four pass breakups.
- Rojas notched 1.5 tackles for loss at WVU, tying his career high.
- The sophomore made his second career interception in the fourth quarter against Bowling Green.
- Against Illinois, he collected a career high-tying 1.5 tackles for loss, and a half-sack.
- Rojas tallied a career-best eight tackles and a solo tackle for loss vs. UCLA and collected his first career sack at Minnesota.
- Rojas intercepted a pass in the second quarter vs. Maryland.
- He picked off a pass and returned it 59 yards for a touchdown in the second quarter against SMU. He added a solo tackle for loss.
- Rojas' 59-yard return is Penn State's longest interception return for a touchdown in a bowl/CFP game.
- Senior Tyler Elsdon has played in 55 career games, owning 99 tackles (60 solo), four tackles for loss, one sack, two fumble recoveries and five pass breakups.
- Elsdon recorded five tackles against UCLA.



Tony Rojas

SAFETIES NOTES

- Co-Defensive coordinator/safeties coach **Anthony Poindexter** is in his fourth season on the Nittany Lion coaching staff.
- Poindexter has 20 years of collegiate coaching experience, including seven as a defensive or co-defensive coordinator.
- As a player, Poindexter, a two-time consensus All-American at Virginia and was chosen as the 1998 ACC Defensive Player of the Year.
- Poindexter was inducted into the College Football Hall of Fame in 2020.
- Senior Jaylen Reed, an All-Big Ten second team selection in 2024, has played in 49 contests and started 28 games. He has tallied 175 tackles (106 solo), 12 tackles for loss, 3.5 sacks, one forced fumble, one fumble recovery, five interceptions (one touchdown) and seven pass breakups at PSU.
- Reed was a Midseason All-American selection by the Associated Press (2nd team) and the Reese's Senior Bowl.
- At WVU, Reed collected a solo tackle for loss, his first career fumble recovery and two pass breakups.
- He made a career-high 10 tackles (4 solo) against BGSU.
- He recorded a strip-sack in the third quarter against UCLA, notching his first career forced fumble.
- Reed picked off a pass in the fourth quarter on a potential game-winning drive by USC.
- At Wisconsin, Reed intercepted a pass and returned it 19 yards for a touchdown in the third quarter.
- He tallied six tackles and a half-tackle for loss vs. OSU.
- Reed picked off a pass in the second quarter against Washington and had a team-high seven tackles (5 solo).
- He tied a career high with 10 tackles at Minnesota.
- Reed had five tackles and a half-tackle for loss vs. SMU.
- He collected eight tackles, including a solo sack, vs. Boise State.
- Redshirt junior Zakee Wheatley, voted All-Big Ten honorable mention by the media, has played in 55 career games, making 15 starts, collecting 133 tackles (85 solo), two tackles for loss, four interceptions, two forced fumbles, two fumble recoveries, and five pass breakups.
- He tallied four tackles (3 solo) and a half-tackle for loss at WVU.
- Wheatley picked off a pass in the fourth quarter against BGSU.
- He made seven stops (3 solo) and added a solo tackle for loss against UCLA.
- The Maryland native recorded a career-high 10 tackles (8 solo) at Wisconsin.
- He notched nine tackles (8 solo), a forced fumble and a pass breakup vs. OSU.
- He collected his first career fumble recovery at Minnesota.
- Wheatley made nine tackles (4 solo) vs. Oregon.
- He had seven tackles and a pass breakup vs. SMU.
- Wheatley was named Defensive Player of the Game in the Fiesta Bowl vs. Boise State after posting three tackles, an interception and a fumble recovery.
- Junior Kevin Winston Jr. has played in 27 games as a Nittany Lion and was voted a captain for the 2024 season. He has 90 tackles (53 solo), 3.5 tackles for loss, one forced fumble, two fumble recoveries, one interception and five pass breakups.
- Freshman Dejuan Lane tallied his first career interception in the fourth quarter against Maryland, returning it 54 yards.
- Redshirt senior **Tyrece Mills** recorded his first career interception in the fourth quarter against Boise State.



JAYLEN REED



REED STATS

career tackles 175

Reed has recorded 175 tackles as a Nittany Lion, including 92 stops in 2024.

career solo tackles

106 of Reed's 175 tackles are solo stops.

CAREER TACKLES FOR LOSS

12.0

Reed has collected 12.0 tackles for loss in his career.

CAREER FUMBLE RECOVERIES

Reed recorded one career fumble recovery.

CAREER INTERCEPTIONS



Reed has registered five interceptions in his PSU career, including a 19-yard pick-six at Wisconsin and three interceptions in 2024.

Zakee Wheatley

2024

LETTERMEN MAKING THEIR RETURN

- Sixteen members of the Penn State coaching staff, support staff and athletic department played at Penn State.
- Associate head coach/cornerbacks coach Terry M. Smith was a three-year starter at wide receiver from 1989-91.
- Co-offensive coordinator and tight Ends Coach **Ty Howle** was a four-year letterwinner on the Penn State offensive line from 2009-13. He played in 47 career games, making 13 starts.
- Defensive line coach **Deion Barnes** made 31 starts as a Nittany Lion from 2012-14. In 2014, Barnes tallied 12.5 tackles for loss and six sacks. He led PSU with 10 tackles for loss and six sacks in 2012 to earn consensus freshman All-American honors.
- Defensive graduate assistant **Torrence Brown** was a threeyear letterman on the defensive line for the Nittany Lions (2015-17). He appeared in 30 career games, making seven starts.
- Defensive graduate assistant Jordan Lucas was a reliable member of the defensive backfield during his Penn State career, appearing in 46 games (2012-15).
- Defensive analyst **Dan Connor** was a two-time first-team All-America linebacker for Penn State in 2006 and 2007, the 14th Nittany Lion to be named a two-time first-team All-American. He finished his career as Penn State's all-time leader with 419 tackles.
- Director of performance science Andrew Nelson was a four-year letterwinner on the offensive line for Penn State (2014-17) and appeared in 33 games, making 28 starts.
- Assistant director of performance enhancement Tyrone Smith was a defensive tackle for Penn State and lettered during the 2014 season.
- Director of life skills Jordan Hill lettered at Penn State from 2009-12 and finished his Penn State career with 171 total tackles, including 9.5 sacks. He posted a 64-tackle, 4.5-sack season his senior year and was named first-team All-Big Ten for his efforts in 2012.
- Recruiting coordinator Alan Zemaitis was a three-time All-Big Ten selection for the blue and white from 2002-05.
 Zemaitis sits tied fifth all-time at Penn State with 12 career interceptions. He also holds fifth all-time at Penn State with 46 passes defended. Zemaitis helped the Nittany Lions to a Big Ten Championship in 2005.
- Director of Football Academic Services Todd Kulka lettered as a linebacker and graduated in 1995. He helped Penn State to a 9-3 record and an Outback Bowl victory in 1995.
- Director of the Football Letterman's Club Wally Richardson was a four-year letterman as a quarterback in 1992 and 1994-96. Richardson ranks 12th all-time at Penn State with 4,419 career passing yards. He also sits eighth all-time with 378 completions and 12th all-time with 27 touchdown passes.
- Assistant athletic director for the brand academy Omar Easy lettered for the Nittany Lions from 1999 to 2001 and spent time in the NFL with the Kansas City Chiefs and Oakland Raiders.
- Associate director of development Michael Mauti was a four-year letterwinner fo the Nittany Lions and the Big Ten Linebacker of the Year and a first-team All-American in 2012.
- Assistant AD for Premium Seating **Bobby White** was Co-Captain of the 1986 National Championship Penn State Football team.
- Assistant director of high performance **Dan Vasey** was a defensive end with the Nittany Lions (2017-21).

SPECIAL TEAMS NOTES

- Justin Lustig is in his first season as Penn State's special teams coordinator/outside linebackers/nickels coach.
- Lustig served the last three seasons at Vanderbilt. In 2023, Vanderbilt was one of 20 programs in the country to block multiple punts and finished 11th nationally in net punting.
- According to Coaches By The Numbers, since 2019, Penn State's kick return defense ranks sixth in the nation in percentage of kickoffs returned (19.7; 1st in B1G) and touchback percentage (69.6; 1st), seventh in percentage of kickoffs returned inside the 25 (71.0; 3rd), and 13th in average opponent field position (25.4; 5th).
- Since 2019, Penn State's punt return defense is ranked eighth in the country in punts inside the 10 (15.8 percent; 6th in B1G), seventh in punts inside the 20 (41.0; 4th) and ninth in net punting (41.3; 3rd).
- Since 2017, Penn State has scored nine special teams touchdowns (four kick return, five punt return), ranking second in the Big Ten, and is one of two FBS schools that has not allowed a special teams touchdown since the start of the 2019 season (76-straight games).
- Redshirt freshman K Ryan Barker, tabbed All-Big Ten honorable mention in 2024, converted a 25-yard field goal, a 40-yard field goal and three extra-point attempts vs. UCLA.
- Barker converted four field goals at USC, knocking in kicks of 34, 33, 20 and 36 yards. The 36-yarder was a game-winner in overtime and he was named Big Ten Freshman of the Week.
- Against USC, Penn State won on a game-winning field goal for the first time since August 30, 2014 against UCF when Sam Ficken hit a 36-yarder.
- Barker became the first Nittany Lion to hit four field goals in a game since Tyler Davis at Rutgers in 2016.
- He knocked in a 44 yard field goal against Ohio State and a 45-yard kick at Minnesota.
- Barker hit a career-long 49-yard field goal vs. Maryland and converted all six extra-point attempts.
- The redshirt freshman connected on 40-yard field goals and against SMU and Boise State.
- He is 14-of-17 on field goals and 45-of-46 on PATs this season.
- Junior P Riley Thompson has placed 59 career punts inside the 20 and 20 punts inside the 10, while blasting 36 punts of 50+ yards in his career. His 44.41 punt average at PSU is second all-time.
- Thompson averaged 44.0 yards per punt on four boots against WVU. He landed a 46-yard punt at the WVU 11 in the third quarter.
- Against Bowling Green, Thompson blasted a 56-yard punt and landed two punts inside the 20. He was named Ray Guy Award Punter of the Week following the BGSU game.
- Thompson hit a 48-yard punt to the Illinois 10 in the second quarter and landed two punts inside the 20 at USC.
- At Wisconsin, he blasted a 51-yard punt and placed two kicks inside the 20.
- Thompson hit a 50-yard punt and landed one inside the 20 against Ohio State.
- He landed two punts inside the 20, one inside the 10, at Purdue and landed a punt at the Maryland 7.
- Thompson blasted a 49-yard punt to the Oregon 9.
- He booted three punts of 50+ yards, including a 63-yarder, and landed two punts inside the 20 (one inside the 10) vs. Boise State.
- KR Nicholas Singleton, selected All-Big Ten honorable mention in 2023 and 2024, has one career kick return touchdown and had a 66-yard kick return vs. Maryland.
- TE Luke Reynolds had a 32-yard run on a fake punt at Minnesota.
- Redshirt junior SN Tyler Duzansky, voted All-Big Ten third team by the media in 2024, has appeared in 35 career games.
- Redshirt junior P **Gabriel Nwosu** has landed 57 touchbacks on kickoffs this season.
- LB Dominic DeLuca was voted as a captain for the secondstraight year and was awarded No. 0 as the team's special teams leader.

RILEY THOMPSON



THOMPSON STATS

punt average 44.8

Thompson has a 44.8 career punt average, totaling 7,033 yards on 157 punts.

INSIDE THE 20 59

Thompson has dropped 59 career punts inside the 20.

INSIDE THE 10

Thompson has landed 20 career punts inside the 10.

50+ YARD PUNTS

Thompson has blasted 36 punts of 50+ yards in his career.



NU	MERICAL ROSTER	(0-47)					
N0.	NAME	POS.	EL.	HT.	WT.	HIGH SCHOOL/COACH	HOMETOWN
0	DeLuca, Dominic **	LB	R-Jr.	6-1	230	Wyoming Area/Randy Spencer	West Pittston, Pa.
1	Reed, Jaylen ***	S	Sr.	6-0	212	Martin Luther King Jr./Tyrone Spencer	Detroit, Mich.
2	Clifford, Liam **	WR	R-Jr.	6-1	208	St. Xavier/Steve Specht	Maineville, Ohio
2	Winston Jr., Kevin ** Fleming, Julian	S WR	Jr. Sr.	6-2	208	DeMatha Catholic/Bill McGregor Southern Columba/Jim Roth/Ohio State	Columbia, Md. Catawissa, Pa.
3	Kimber, Jalen	CB	R-Sr.	6-0	184	Mansfield Timberview/James Brown/Florida/Georgia	Merrillville, Ind.
4	Denmark, Tyseer	WR	Fr.	5-10	187	Imhotep Charter/Devon Johnson	Philadelphia, Pa.
4	Harris, A.J.	CB	So.	6-1	193	Central/Patrick Nix/Georgia	Phenix City, Ala.
5	Evans, Omari **	WR	Jr.	6-0	188	Shoemaker/Toby Foreman	Killeen, Texas
5	Miller, Cam **	CB	Jr.	6-0	184	Trinity Christian Academy/Verlon Dorminey	Fernandina Beach, Fla.
6	Wallace III, Harrison **	WR	R-Jr.	6-1	198	Pike Road/Patrick Browning	Montgomery, Ala.
<u> </u>	Wheatley, Zakee ** Saunders, Kaden *	S WR	R-Jr. R-So.	6-2 5-10	200	Archbishop Spalding/Kyle Schmitt Westerville South/Matthew Christ	Crofton, Md. Columbus, Ohio
7	Tracy, Zion *	CB	So.	5-10	182	St. Thomas More (Conn.)/Ernest Anderson	Hempstead, N.Y.
8	Nelson, DaKaari	LB	R-Fr.	6-3	222	Selma/Willie Gandy	Livingston, Ala.
9	Washington II, Elliot *	СВ	So.	5-11	194	Venice/John Peacock	Venice, Fla.
10	Lane, Dejuan	S	Fr.	6-2	211	Gilman School/Scott Van Zile	Jessup, Md.
10	Singleton, Nicholas **	RB	Jr.	6-0	226	Governor Mifflin/Jeff Lang	Shillington, Pa.
11	Carter, Abdul **	DE	Jr.	6-3	252	La Salle College High School/John Steinmetz	Philadelphia, Pa.
11	Johnson, Tyler	WR	R-So.	6-0	188	Magna Vista/Joe Favero	Martinsville, Va.
<u>12</u> 12	lvey, Anthony Mitchell, Jon	CB	R-So. Fr.	5-11	187 195	Manheim Township/Mark Evans Mandarin/Toby Bullock	Lancaster, Pa. Jacksonville, Fla.
13	Allen, Kaytron **	RB	Jr.	5-11	220	IMG Academy (Fla.)/Pepper Johnson	Norfolk, Va.
13	Rojas, Tony *	LB	So.	6-2	236	Fairfax/Trey Taylor	Fairfax, Va.
14	Mills, Tyrece	S	R-Sr.	6-1	203	Northeast/Troy Gore/Lackawanna College	Philadelphia, Pa.
14	Smolik, Jaxon	QB	R-Fr.	6-1	201	Dowling Catholic/Tom Wilson	Van Meter, Iowa
15	Allar, Drew **	QB	Jr.	6-5	235	Medina/Larry Laird	Medina, Ohio
15	Vanover, Amin **	DE	Sr.	6-4	258	St. Joseph's/Augie Hoffman	Newark, N.J.
16 17	Dinkins, Khalil *	TE QB	R-Jr. Fr.	6-4	252 203	North Allegheny/Art Walker	Wexford, Pa.
17	Grunkemeyer, Ethan Woseley Jr., Kenny	CB	Fr.	5-10	176	Olentangy/Wade Bartholomew Imhotep Charter/Devon Johnson	Lewis Center, Ohio Philadelphia, Pa.
18	Granville, Max	DE	Fr.	6-3	229	Fort Bend Christian Academy/Jordan Black	Sugar Land, Texas
18	Schlaffer, Joey	TE	R-Fr.	6-5	240	Exeter Township/Matt Bauer	Reading, Pa.
19	Brown, Josiah	WR	Fr.	5-11	176	Malverne/Kito Lockwood	Malverne, N.Y.
19	Lambert, Jack	QB	R-Fr.	6-3	208	Topsail/Jack Teachey	Hampstead, N.C.
20	Williams, Mylachi	DE	Fr.	6-3	243	Monsignor Bonner & Archbishop Prendergast Catholic/Jack Muldoon	Philadelphia, Pa.
21	Toure, Vaboue	S	Fr.	6-1	212	Irvington/Smoke Pierre	Pleasantville, N.J.
23	Belgrave-Shorter, Antoine Robinson, Ta'Mere	CB LB	Fr. R-Fr.	6-0	195 223	Mandarin/Toby Bullock Brashear/Andrew Moore	Jacksonville, Fla. Pittsburgh, Pa.
24	Smith, Corey	RB	Fr.	5-10	189	Catholic Memorial/Bill Young	Milwaukee, Wis.
25	Martin Jr., Quinton	RB	Fr.	6-1	205	Belle Vernon/Matt Humbert	Belle Vernon, Pa.
26	Wallace, Cam	RB	R-Fr.	5-9	200	Montgomery County/Don Vandygriff	Mount Vernon, Ga.
27	Payne Jr., Lamont	S	R-Fr.	6-0	192	Chartiers Valley/Aaron Fitzpatrick	Carnegie, Pa.
28	Durant, Zane **	DT	Jr.	6-1	288	Lake Nona/Anthony Paradiso	Lake Nona, Fla.
28	Kiesewetter, Karson	S	R-Fr.	5-10	198	Bishop Guilfoyle/Justin Wheeler	Altoona, Pa.
29	Collins, Audavion	CB	R-So.	5-11	180	Newton/Camiel Grant/Mississippi State	Covington, Ga.
30	Davis, Amiel Jackson, Kari	RB LB	R-Jr. Fr.	6-0 6-1	214 238	Eastern Regional/John Doherty/Marist College West Bloomfield/Zach Hilbers	Voorhees, N.J. West Bloomfield, Mich.
31	Cunningham, Logan	WR	R-So.	5-8	189	Belle Vernon/Matt Humbert/Marietta College	Belle Vernon, Pa.
31	Dinkins, Kolin *	S	R-So.	6-2	203	North Allegheny/Art Walker	Wexford, Pa.
32	Wylie, Keon *	LB	R-So.	6-2	225	Imhotep Charter/Devon Johnson	Philadelphia, Pa.
33	Dennis-Sutton, Dani **	DE	Jr.	6-5	266	McDonogh School (Md.)/Hakeem Sule	Millsboro, Del.
34	Holzworth, Tyler	RB	R-Jr.	6-0	219	Delaware Valley Regional/Keith Olsommer/Delaware Valley	Milford, N.J.
35	Armstead, Tyler	СВ	Fr.	6-1	167	Canon-McMillan/Mike Evans	Canonsburg, Pa.
35	Sokach-Minnick, Blaise	LS	R-So.	6-3	220	Wyoming Area/Randy Spencer	West Pittston, Pa.
36	Fisher, Zuriah ** Dee, Beckham	DE LB	R-Sr. Fr.	6-3 6-1	258 229	Aliquippa/ Mike Warfield Mount Lebanon/Mike Collodi	Aliquippa, Pa. Pittsburgh, Pa.
38	Yates, Winston	LB	R-Fr.	6-2	225	Paul VI/Steve Scuderi	Moorestown, N.J.
39	Blanding, Ty	DT	R-Fr.	6-1	292	Christ the King/Jason Brown	Bronx, N.Y.
39	Green, Jashaun	S	R-So.	6-1	186	State College Area/Matt Lintal	State College, Pa.
40	Speca, Anthony	LB	Fr.	6-1	226	Pittsburgh Central Catholic/Ryan Lehmeier	Bridgeville, Pa.
41	King, Kobe **	LB	R-Jr.	6-1	248	Cass Tech/Thomas Wilcher	Detroit, Mich.
42	Robinson, Mason	DE	R-Fr.	6-3	252	McDonogh School/Hakeem Sule	Randallstown, Md.
43	Elsdon, Tyler ***	LB	Sr.	6-2	230	North Schuylkill/Wally Hall	Frackville, Pa.
44	Harvey, Jaylen Warren, Tyler ***	DE TE	Fr. Sr.	6-2 6-6	250 261	Quince Orchard/John Kelley Atlee/Matt Gray	Gaithersburg, Md. Mechanicsville, Va.
44	Pryts, Jackson	LB	R-So.	6-3	201	Hickory/William Dungee	Hermitage, Pa.
47	Patton, Will	ATH	R-So.	6-4	233	Shenango/James Graham	New Castle, Pa.
	· *						



NUI	MERICAL ROSTER (47	'-99)					
NO.	NAME	POS.	EL.	HT.	WT.	HIGH SCHOOL/COACH	HOMETOWN
47	Probst, Aidan	DE	Fr.	6-2	230	McDowell/ Brad Orlando	Erie, Pa.
48	Duzansky, Tyler *	LS	R-Jr.	6-4	216	St. Francis Prep/Bob McMillen	Glen Ellyn, III.
49	Chizmar, Ben	LB	R-Jr.	6-0	210	Mars Area/Scott Heinauer	Gibsonia, Pa.
50	Cousins, Cooper	OL	Fr.	6-6	316	McDowell/Brad Orlando	Erie, Pa.
50	Ford Jr., Alonzo	DT	R-Sr.	6-2	319	Varina/Marcus Lewis/Old Dominion	Richmond, Va.
52	Rulli, Dominic*	OL	R-So.	6-3	295	The Taft School (Conn.)/Tyler Whitley	Burlington, Ky.
53	Dawkins, Nick **	OL	R-Sr.	6-4	298	Parkland/Tim Moncman	Allentown, Pa.
54	Gilliam, Xavier	DT	Fr.	6-2	302	Quince Orchard/John Kelley	Montgomery Village, Md.
54	Harvie, Ian	OL	R-So.	6-2	273	Spring-Ford/Chad Brubaker	Royersford, Pa.
55	Onoh, Chimdy	0L	R-Fr.	6-5	320	Dundalk/Thomas Abel	Baltimore, Md.
56	Mupoyi, Joseph	DT	R-Fr.	6-5	261	St. Thomas More (Conn.)/Ernest Anderson	Kinshasa, DR of the Congo
56	Nelson, JB **	0L	R-Sr.	6-5	326	Mount Lebanon/Bob Palko/Lackawanna College	Pittsburgh, Pa.
57	Harbour, Donnie	0L	Fr.	6-3	323	Catholic Memorial/Bill Young	Milwaukee, Wis.
58	Artis, Kaleb *	DT	R-So.	6-4	325	St. Francis Prep/Rich Carroll	Westbury, N.Y.
60	Bahn, Logan	0L	Fr.	6-4	300	Ramsey/Adam Baeira	Ramsey, N.J.
61	Horan, Liam	0L	Fr.	6-2	288	Malvern Prep/Dave Gueriera	Malvern, Pa.
63	Birchmeier, Alex	0L	R-Fr.	6-5	300	Broad Run/Myron Curtis	Ashburn, Va.
64	Boyer, Eagan	0L	Fr.	6-8	280	Hough/DeShawn Baker	Cornelius, N.C.
65	Fitzgerald, Jim	0L	R-So.	6-7	317	Archbishop Spalding/Kyle Schmitt	Severna Park, Md.
66	Shelton, Drew **	0L	Jr.	6-5	307	Downingtown West/Mike Milano	Downingtown, Pa.
67	Boehme, Henry	0L	R-Fr.	6-5	282	Mountain Brook/Chris Yeager	Birmingham, Ala.
68	Donkoh, Anthony *	0L	R-Fr.	6-5	330	Lightridge/Bobby Eavenson	Aldie, Va.
70	Sexton, Garrett	0L	Fr.	6-6	290	Arrowhead Union/Matt Harris	Hartland, Wis.
71	loane, Olaivavega *	0L	R-So.	6-4	348	Graham-Kapowsin/Eric Kurle	Graham, Wash.
72	Rucci, Nolan	0L	R-Jr.	6-8	308	Warwick/Bob Locker/Wisconsin	Lititz, Pa.
73	Brewer, Caleb	0L	Fr.	6-4	288	Wyomissing/Bob Wolfram	Reading, Pa.
74	Williams, J'ven	0L	R-Fr.	6-5	310	Wyomissing/Bob Wolfrum	Reading, Pa.
75	Detisch, Matt	0L	R-So.	6-6	280	Mars Area/Scott Heinauer	Mars, Pa.
76	Carlan, Mason	0L	Sr.	6-2	298	North Little Rock/Jamie Mitchell/Air Force	North Little Rock, Ark.
77	Wormley, Sal **	0L	R-Sr.+	6-3	327	Smyrna (Del.)/Mike Judy	Newark, N.J.
79	Penn, Addison	0L	R-Sr.	6-2	290	Carroll/Riley Dodge/Duke	Southlake, Texas
80	Flowers, Mehki	WR	R-So.	6-0	194	Central Dauphin East/Lance Dean	Harrisburg, Pa.
81	Nastasi, Donte	WR	R-Fr.	5-10	160	State College Area/Matt Lintal	State College, Pa.
82	Black, Ethan	WR	R-Fr.	5-9	177	Conemaugh Township/Tony Penna	Davidsville, Pa.
83	Spencer, Jake	WR	R-Sr.	5-10	220	Haverford School/Michael Murphy/Colgate	Gladwyne, Pa.
84	Gonzalez, Peter	WR	Fr.	6-2	206	Pittsburgh Central Catholic/Ryan Lehmeier	Mars, Pa.
85	Reynolds, Luke	TE	Fr.	6-4	248	Cheshire Academy (Conn.)/Bill Mella	Westford, Mass.
86	Enterline, Aaron	WR	Fr.	6-2	185	Manheim Central/Dave Hahn	Manheim, Pa.
87	Rappleyea, Andrew	TE	R-Fr.	6-4	250	Milton Academy (Mass.)/Kevin MacDonald	Millbrook, N.Y.
88	Siafa, Sam	DT	R-So.	6-4	292	Downingtown West/Mike Milano	Downingtown, Pa.
89	Furmanek, Finn	TE	R-Fr.	6-3	242	State College Area/Matt Lintal	State College, Pa.
90	Andrews, Liam	DT	Fr.	6-4	275	Dexter School/Casey Day	Brookline, Mass.
91	J-Thomas, Dvon ***	DT	R-Sr.+	6-1	305	McDonogh School/Hakeem Sule	Burtonsville, Md.
91	Meyer, Chase	К	Jr.	5-10	181	Mater Dei/Bruce Rollinson/Tulsa/Penn	Los Angeles, Calif.
92	Dufault, Andrew	LS	Fr.	6-1	238	Xaverian Brothers/Al Fornaro	Westwood, Mass.
92	Vilbert, Smith *	DE	R-Sr.+	6-6	282	St Joseph's Regional (N.J.)/Augie Hoffman	Monsey, N.Y.
93	Mears, Bobby	DE	R-Fr.	6-4	250	Malvern Prep/Dave Gueriera	West Chester, Pa.
93	Sahaydak, Sander	К	R-Jr.	6-0	185	Liberty/John Truby	Bethlehem, Pa.
94	Barker, Ryan	К	R-Fr.	6-2	192	Kennett/Lance Fraizer	Landenberg, Pa.
94	Cook, De'Andre	DT	Fr.	6-4	282	Friendship Collegiate Academy/Michael Hunter	Washington, D.C.
95	Mayer, Jordan	DE	R-Fr.	6-4	242	Thomas Jefferson/Kevin Culjat/Wisconsin	Jefferson Hills, Pa.
95	Thompson, Riley *	Р	Jr.	6-1	224	Haileybury/-/Deakin/Florida Atlantic	Melbourne, Australia
96	Groh, Mitchell	Р	R-Jr.	6-1	195	Dallastown Area/Ron Miller	Dallastown, Pa.
99	Izzard, Coziah ***	DT	Sr.	6-3	305	DeMatha Catholic/Bill McGregor	Columbia, Md.
99	Nwosu, Gabriel *	Р	R-Jr.	6-6	285	The Bullis School/Patrick Cilento	Derwood, Md.

* - Letters won

As of December 16, 2024

Note: As a result of eligibility not counting for the 2020 season, extra years of eligibility are marked on the back end of student-athletes' career (a "+" symbol will be added on the end of "Sr." to indicate the extra year of eligibility being used).

2024

Holl Holl HT. HT. </th <th>ALI</th> <th>PHABETICAL ROSTER</th> <th>(A-L)</th> <th></th> <th></th> <th></th> <th></th> <th></th>	ALI	PHABETICAL ROSTER	(A-L)					
1 Mick, Sapton '' B8 L 5-11 220 Mick Angelon, Mick Sapton Morth Science 35 Andres, Linam H K 6-44 725 Denert Science Linary B.V. Biolity, Marc 36 Arrik, Linam H K-6 6-44 725 Sin fauro, Trophol Grantil Biolity, Marc <					HT.		HIGH SCHOOL/COACH	HOMETOWN
9 Monices, Lim 07 Fr. 6 - 4 725 Denote Should Carey Day Bookine, Mrs. 5 Monices, Lim 07 6 6 7 Careas-Mithan Nike Youn Careas-Mithan Nike Youn Careas-Mithan Nike Youn Nethan Nike 6 Monices, Lim 7 6 6 7 Nethan Nike			-				· · · · · · · · · · · · · · · · · · ·	,
32 Mentod, Her GB Fr. G-1 107 Canno Multino Mile from Connoburg N. 68 Mett, Ruho ⁺ 01 6.5. 44 32. Strant Prophic Cornel Wetter Nature 68 Mett, Ruho ⁺ 01 6.5. 44 32. Restruct, Method Restruct, Method 73 Metter, Method 01 7.4. 6.4 30. Restruct, Method Restruct, Method 74 Bartino 01 7.4. 6.4 193. Method Ruho Restruct, Method Ruho Restruct							,,,,,,,,,,,,,,,,,,,,,,,,,,,,,,,,,,,,,,,	
39. Arris, Lalo ¹ Df F-Sa. 6-4 30. Starter hyphich (and) Meetary, NL. 50. Bahr, Lagan K. F. 6-4 30. Restry, F.M. Ladderborg, NL. 51. Beige-Schert, Antan G. F. 6-6 312. Restry, F.M. Ladderborg, NL. 62. Beck-Spin K. F.F. 6-6 313. Book, Multich Ladderborg, NL. 63. Beck-Risk G. F.F. 6-6 310. Construct, Hong/Locin Hong. Book, NL. Abbern, Abbern, Abbern, NL. Abbern, Ab								,
94 Burker, Kymin K B. Hr. 6.2 192 Internet/Line: Priser Landensing, PL. 25 Bolgare, Marine Fundie D1 H-Fr. 6-9 The Marine Ma								5.
21 Belgane-Morte, Maine G Ir. 6-0 195 Mundari/Solg Julich Julich Julich 12 Billendig, Jo D R.F. 5-5 177 Contensugh Howship From Superson Durkshille, PA 12 Billendig, Jo D R.F. 6-1 222 Christ The Margin Science Room Brancing, AA 67 Behrme, Henry O R.F. 6-1 222 Christ The Margin Science Room Brancing, AA 67 Behrme, Henry O R.F. 6-3 220 Christ Margin Science Room Brancing, AA 73 Grante, Maduh O R.F. 6-1 220 Liszlich Colonitist Mitter Margin Room Brancing, AA 73 Grante, Maduh O S. 6-2 220 Liszlich Colonitist Mitter Margin Room Brancing, Margin Room <td< td=""><td></td><td></td><td></td><td></td><td></td><td></td><td>,</td><td>1</td></td<>							,	1
61 Exclusion NH Fef. 53 Book function Addams Vs. 28 Back, Brain WH Fef. 5-1 220 Construct Englasse Boom Boots, N. 39 Barding, Fir OT 8-Fr. 6-1 220 Mustain Book/Tow Sugar Biningham, Adu. 64 Boys, Eggin OT Fr. 6-1 220 Mustain Book/Tow Sugar Biningham, Adu. 75 Rever, Clabh OT Fr. 6-1 220 Mustain Book/Tow Sugar Biningham, Adu. 76 Cartan, Madint ** OE 5-2 220 Mustain Book/Tow Sugar Biningham, Adu. Biniiiiiiiiiiiiiiiiiiiiiiiiiiiiiiiiiii		· · ·						
B2 Bits, Efan WF 8-Fr. 5-0 172 Consensult Standsom Datation, Fr. B3 Bandar, fyn D1 8-Fr. 6-1 Solver, feery Bandar, Fr. 6-3 220 HotyphChenn Baler Carnelis, A. 73 Boren, Kash WT Fr. 6-4 228 HotyphChenn Baler Carnelis, A. Rober, Kash	-	5					•	,
39 Bundra, Jy Df $8/t.$ $6/1$ $2/22$ (Unit be long), and long of the long) Bern, M. 67 Borm, Henry 0.1 $8/t.$ $6/s$ $2/22$ Moutal tool/Unit Negar Berninghan, N. 68 Born, Jaiah WR $6/t.$,
64 Boye, Eggan OI. Fr. 64 200 Hugh/Pel-Nam Riar Correluc, R.L. 73 Brown, Josin WR Fr. 6-511 776 Mahmm/Ton Lockood Mahmmer, N.L. 74 Brown, Josin WR Fr. 6-511 776 Mahmmer/Ton Lockood Mahmmer							3 1 <i>7</i>	
72 Derver, Caleb 0.1 Fr. 6-4 288 Wyminiang/Eab Wolfkam Seading, FA 75 Born, Noch 0.1 51. 6-21. 298 North Little Rokk, Alman Multime Rokk, Alman 76 Cafon, Made*** 0.8 7.8 6-33. 221. L Safie College Righ Schooling Seight Schooling Schooling Schooling Seight Schooling S	67	Boehme, Henry		R-Fr.	6-5		5	Birmingham, Ala.
19 Bown, Josinh WR Fr. S-11 T/5 Mahemark/Ris Losonad Mahemark/Ris 10 Grante, Mohal** DE k. 6-32 222 Mark Netter Philadelphia, Pr. 40 Oltamure, Polia 8. k. 6-43 222 Mark Ascont (Honeyee Philadelphia, Ps. 40 Oltamure, Pen 1.8 R. K. 6-10 208 Mark Ascont (Honeyee Philadelphia) 20 Gillins, Audorion 6.8 R-55, 5-11 108 Market Scope Phila Maineellin, Chiladelphia, Ps. 31 Gonish, Cope Philane D1 Fr. 6-64 222 Freedrigh Colleging Ascalary Millitaal Harree Wahning Millitaal Harree 31 Gonish, Cope Philane D1 Fr. 6-64 228 Mark Harbort Millitaal Harree Wahning Millitaa Malletanon							2	
76 Carlon, Maxon 01. Sc. 6-2 29 North Little Rock, Aht. 11 Carter, Modit ** DE <i>h</i> . 6-0 222 La State College rights Struct Picer Spect N Minister Net State College rights Struct Picer Spect N 21 Clifford, Libm ** WR P-16 6-10 228 Minister Net State College rights Struct Picer Spect N 21 Clifford, Libm ** WR P-16 6-10 220 State College rights State College rights Struct Picer Spect N 21 Clifford, Libm ** WR P-55 5-81 318 Belle Wronn VAst Humbert/Matert College Weinton, Pice N 23 Darix, Minit RB P-16 6-0 214 Extern Regional/bitm Dobertr/Matert College Woohnes, M. 23 Darix, Minit RB P-16 6-10 229 Moart Leasen Nills Collegi Woohnes, M. 24 Destas, Mater Mater Milan RB P-16 6-10 229 Moart Leasen Nills Collegi Woohnes, M. 25 Device, Mater Mater Milan RB P-16 6-10	-							÷
11 Carter, Madi ** DF <i>k</i> 6-3 252 La Sale College High School/John Senestre Philodephia, Pa. 2 Ottroat, Ean Market Market Colles, Lian ** WR Paile 6-1 288 St. Nater Strees Specifit Malancelle, Other 2 Glins, Market Glins Market Glins, Market Market Glins, Market Market 3 Gunninghan, Logan WR P. 50 5 11 Monovellited default Market Washington, D. 60 3 Gunninghan, Logan WR P. 50 5 8 119 Relef Vernon/Market Galade Hutter Washington, D. 60 3 Dask, Mark 18 P. 4 210 Relef Vernon/Market Galade Werts Market Galage Werts Market Ga								-
49 Charna, Esn LB F-Jc 6-10 228 Man Ava/Soch Heinser Edbouil, P. 2 Clifford, Lidan** WR F-Jc								
29 Collins, Audavion (G) R-Su. 5-11 180 Newton/Chilles (Chilling)	-						5 5	
94 Cock, DcNade DT Fr. 6.4 212 Friendahl Collegate Addemy/Michael Hutter Washingan, D.G. 31 Cominghum, Logan WR R-So. 18 Belle Vernom/Mart Humbert/Mutter Collega Belle Vernom, Pr. 30 Dark, Andel R R 0.1 R-Satter Seguinal/Michael Hutter Wenthers, N.J. 31 Darkins, Nick ** OL R.Sr. 6.4 228 Patient Time More Table Debry/Martin Collega Wenthers, N.J. 32 Dee, Besham (B Fr. 6.1 220 Mount Lebaron/Mich Colledi Pretodag, Pr. 4 Demank, Tyseer WR Fr. 5.10 187 Inhatego Durter/Deon Johnson Philadelphi, Pr. 30 Demiss, Kolin * DE R.S. 6.6 200 Mars Reso/Sott Heinauer Mars, Pr. 31 Demiss, Kolin * S R.S. 6.2 203 North Allegleony/Art Walker Wechtor, Pr. 32 Datalit, Andew UL R.F. 6.5 300 Liphindrps Bobby Farenon <		Clifford, Liam **					•	,
59 Cousing, Goger OI. Fr. 6-6 316 McDowel/Relat Glando The Pa. 30 Davis, Annel R8 R-Su 5.8 189 Belle Vernon, Anne Illumert/Materia Callege Wolthers, KJ. 31 Davis, Kik &* OU. R-Su 6.4 298 Parkina/Tim Minetrott/Materia Callege Wolthers, KJ. 37 De Ep. Schham B Fr. 6-1 229 Mount Leason/Mile Collod Pritsburghy Pa. 30 Dertura, Domini ** B Br. 6-1 220 Mount Leason/Mile Collod Pritsburghy Pa. 41 Dertura, Distritution, Dault ** B Br. 6-1 220 Mount Leason/Mile Collod Pritsburghy Pa. 31 Dentish, Kolin * DE B. 6-1 220 Munt Allegeprox/Tim Vallar Multa Allegeprox/Tim Vallar <td>-</td> <td></td> <td></td> <td></td> <td></td> <td></td> <td></td> <td></td>	-							
31 Contingham, Logan WR 8-5.a. 5-58 Bell, Vernon, Matt Humber/Mutica College Belle Vernon, Matt 30 Darkin, Nick ** 01, 8-5, 6-4 239 Parkland/Tim Macroma Allestown, Parkland, Parkland								
30 Derix, Aniel BB B-k 6-0 214 Extern Reginal/Into DierryMark College Worthers, NL 31 Decking, Nutk** OL B-5r, 6-4 229 Moint Lehanon/Mite Colledi Pritabard/In Morcman 37 Dec, Bechham LB Fr. 6-1 229 Moint Lehanon/Mite Colledi Pritabard/In Morcman 30 Derinis-Status, Dani** LB R-1r. 6-1 220 Moint Lehanon/Mite Colledi Pritabard/Into Anies 31 Derinis-Status, Dani** DE R. 6-5 266 McDonagh School (Ma, J1Maers Mithar, PA 32 Derinis-Kihall** TE R-K 6-4 252 North Allegheey/Art Walker Weedord, PA 33 Derinis-Kihall** TE R-K 6-4 252 North Allegheey/Art Walker Weedord, PA 34 Darinis-Kihall** TE R-K 6-4 252 North Allegheey/Art Walker Weedord, PA 35 Light/Lindey North Allegheey/Art Walker Weedord, PA 264								,
53 Dewkins, Nick** OL 8.7. 6.4 298 ParticularyTim Nancran Mettorown, Particulary, Partev, Part, Part, Parti, Part, Part, Particulary, Particulary, Pa	-						5	
D Deluca, Dominic *** 18 P-It. 6-1 230 Wyoming Area/Bandy Speerer West Pristion P. P. 3 Demins A, Tysser Will Fr. 5-10 167 Imbate Optimization Data *** DE <i>I.</i> . 6-5 266 McDonogh School (Md.)/Hakeen Sule Millidon, Del. 15 Derisch, Matt OL F-Sa. 6-6 280 Mara Area/Scott Henauer Mara Fraz 16 Dinkins, Kalini ** E R-Sa. 6-6 280 North Alleghery/At Waller Weerford, Pa. 16 Dinkins, Kalini ** E R-Sa. 6-2 203 North Alleghery/At Waller Weerford, Pa. 17 Dufault, Andrew L5 Fr. 6-1 238 Laykerian Chabraro Meetford, Pa. 18 Durants, Anthony The 6-1 238 Laykerian Chabraro Meetford, Pa. 14 Bladon, Tyle **** IS Pa. 6-4 216 St. Francis Prey/Bob Mallen Gladon Tyle **** 15 Para Gradon ***							, ,	
4 Demark Tyser WR Fr. 5-10 187 Immore Dataret/Perion Datanon Philadelphia P. 33 Demis Satton, Dati ** DE <i>k</i> . 6-5 266 McDongh School (Md)/Makem Sule Millsborn, Del. 16 Dinkins, Naili ** DE <i>k</i> . 6-6 280 McDangh School (Md)/Maker Millsborn, Del. 16 Dinkins, Naili ** TE <i>R</i> ./. 6-4 252 North Allegheny/Art Walker Weednot, Pa. 10 Dinkins, Naili ** TE <i>R</i> ./. 6-4 230 North Allegheny/Art Walker Weednot, Pa. 20 Dufault, Andrew L5 Fr. 6-1 238 Javaria Denthery/Al Fornaro Weednot, Pa. 20 Dufault, Andrew L5 Fr. 6-1 238 Javaria Denthery/Al Fornaro Weednot, Pa. 21 Dufault, Andrew L5 Fr. 6-1 238 Javaria	37				6-1		Mount Lebanon/Mike Collodi	÷
33 Demis-Sution, Dail** DE Jr. 6-5 266 McOmogh Sodin (Mult) Hielem Sule Million, Del. 75 Detisch, Matt OL R-So. 6-6 280 Mars Area/Sott Heinauer Mars, Pa. 16 Dinkins, Kalil ** IE R-So. 6-2 203 North Alleyheny/Art Waler Weeford, Pa. 30 Dinkins, Kalil ** S R-So. 6-2 203 North Alleyheny/Art Waler Weeford, Pa. 48 Datauti, Anthony ** OL R-Fr. 6-1 288 Like North Nater Weetwood, Mass. 29 Dufault, Andrew * LS R-fr. 6-1 288 Like North Nater Meetwood, Mass. 28 Duzansky, Iyler ** LS R-fr. 6-1 288 Standard Mathien Geneticity, III. 48 Duzansky, Iyler ** LB Sr. 6-2 210 Morth Schuylkill/Waler Macheine, Pa. 49 Fr. 6-1 Res 6-3 250 Mathien/ Catauirsa, Pa.							, , , ,	
75 Detich, Mutt 01 B-So. 6-6 280 Mars Ara/Sott Heinauer Mars P. 16 Dinkin, Khalil * TE R-Jr. 6-4 252 North Alleghery/Art Walker Wedford, Pa. 16 Dinkin, Khalil * TE R-Jr. 6-2 203 North Alleghery/Art Walker Wedford, Pa. 17 Dinkin, Khalil * TE R-Jr. 6-5 330 Lightridge/Bobby Zenession Aldie, Va. 20 Dufault, Andrew US Fr. 6-1 238 Kaverian Borthers/Al Formano Wetwood, Mass. 28 Durant, Zane ** DT <i>Ir.</i> 6-1 238 Kaverian Borthers/Al Formano Lieke Nona, Alla Lieke Nona, A							•	
16 Dinkins, Khall* TE R-Jr. 6-Jr. 252 North Allegheny/Art Walker Weeford, R. 31 Dinkins, Kolin ** S R 50. 6-2 203 North Allegheny/Art Walker Weeford, R. 34 Dinkins, Kolin ** OL R-Fr. 6-5 330 Lightridge/Boby Exeroon Alle, Va. 32 Durant, Zane ** DT Ir. 6-1 238 Lake Nona, Alfonano Weetwood, Mas. 34 Durants, Yiper ** LS R-hr. 6-2 200 North Schwidkille Alfonano Lake Nona, Fla. 36 Estrelline, Aaron WR Fr. 6-2 185 Manheim Central/Dave Hahn Manheim, Ra. 36 Estrelline, Aaron WR Fr. 6-3 258 Allequippa/Mike Warfield Allequippa, Fa. 37 Frister, Zunth ** WR Fr. 6-2 319 North Nallegheng/Art Walker Stereana 36 Frister, Zunth ** WR Fr. 6-2 319 North Nallegheng/Art Walker		-						
11 Dinkins, Kolin ** S F-5. 6-2 203 North AlleghoryA Mulker Wechord, Pa. 66 Donkoh, Anthony * 0.L R-Fr. 6-5 330 Lightridge/Bobby Excesson Aldie, Va. 20 Dufaul, Andrew LS Fr. 6-1 228 Kaverian Bother:/Al Fonaro Westwood, Mass. 28 Durant, Zane ** DT Jr. 6-1 228 Kaverian Bother:/Al Fonaro Ukestwood, Mass. 48 Duransky, Fjetr* LS R-Jr. 6-2 230 North SchuyHill/Wolly Hall Frackelle, Pa. 48 Esterline, Aaron WR Fr. 6-2 186 Manheim Central/Dave Haln Manheim, Pa. 56 Fatzgeradi, Jim O.L R-5.6 6-7 237 Archbabps Sadding/Kyle Schmitt Severan Park, Md. 37 Febre, Zuriah ** DE R-5.6 6-2 208 Southern Glumba/Jim Roth/Ohio State Clarian Sate, Sate								
92. Dufault, Andrew L5 Fr. 6-1 238 Xavefan Brohan Westwood, Mass. 28. Durant, Zane ** DT Jr. 6-1 288 Lake Nona/Intropy Paradisio Lake Nona, Fila. 48. Durants, Tyler ** L5 R.Jr. 6-4 216 St. Francis Prep7bol McMillen Gelleny, III. 43. Estdon, Tyler *** L8 St. 6-2 230 North Schughl(Wally Hall Fract-Rave 46. firsten, Aznon WR Fr. 6-0 188 Sthoenaler/Toby Forenan Killeen, Texas 56. Firstegatal, Jim OL R-56. 6-3 258 Aliquippa Mile Warled Aliquippa, Aliquipa, Ali								,
28 Durant, Zane ** DT Jr. 6-1 288 Lake Nona, Anthony Paradiso Lake Nona, Fla. 48 Duzansky, Tyler ** LS R-Jr. 6-4 216 St. Franck Prychob McMillen Glen Ellyn, Ill. 48 Eiston, Tyler *** LB St. 6-2 220 North Schuylkill/Vally Hall Franck Parabolic 56 Enterline, Aaron WR Fr. 6-2 185 Manheim cerlar/Dave Hahn Manheim, Fra. 5 Evans, Omari ** WR Jr. 6-0 188 Shoenader/Toly/Devenan Killeen, Texas 65 Fitzgreald, Jim OL R-5.0 6-7 317 Archbalong Salding/Kyle Schmitt Severena Park, MA 80 Flowers, Mehki WR R-5.0 6-0 194 Central Dauphin East/Lance Dean Harrisburg, Pa. 50 Fordir, J. Alonzo DT R-5.6 208 Southern Schull/Don Nelley Montgomery Vilage, MA. 46 Gillan, Xavier DT F.6 220 Quince Orchan/Lohn Kelley Ma	68	Donkoh, Anthony *		R-Fr.	6-5			
48 Duzansky, Tyler* LS R-Jr. 6-4 216 St. Francis Prey/Bob McMillen Glen Ellyn, III. 43 Elsdon, Tyler *** LB Sr. 6-2 230 North Schullin/Bill/Mally Hall Fractville, Pa. 46 Enterline, Aaron WR Fr. 6-2 185 Manheim Central/Dave Hahn Manheim, Pa. 5 Evans, Omari ** WR Jr. 6-0 188 SheemacriPoly Foreman Killeen, Jezas 36 Fisher, Zuriah ** DE R.Sz. 6-3 258 Allquippa/ Milke Varfeld Allquippa, Pa. 36 Fisher, Zuriah ** DE R.Sz. 6-2 208 Southern Columba/Jim Roth/Ohio State Catawiss, Pa. 30 Fours, Mehki WR R.So. 6-0 194 Central Dauphin East/Lance Dean Harrisburg, Pa. 40 Fours, Mehkin WR R.So. 6-2 302 Quince Orthord/John Kelley Mortinsburg/Wilage, Milk 41 Garaviss, Pa. Sa 242 State College Area/Matt Lintal <t< td=""><td></td><td>,</td><td></td><td></td><td></td><td></td><td></td><td></td></t<>		,						
43 Elsdon, Tyler *** I.B. Sr. 6-2 230 North Schuykil/Wally Hall Frackville, Pa. 86 Enterline, Aaron WR Ir. 6-2 185 Manheim Cental/Dave Hahn Manheim, Pa. 36 Fisher, Zurah ** DE R.Sr. 6-3 258 Allquippa, Vilke Warfield Allquippa, Pa. 36 Fisher, Zurah ** DE R.Sr. 6-3 258 Allquippa, Vilke Warfield Allquippa, Pa. 36 Fisher, Zurah ** DE R.Sr. 6-2 208 Southern Columba/Jinn Roth/Dhio State Catawiss, Ra. 37 Perning, Julian WR Sr. 6-2 208 Southern Columba/Jinn Roth/Dhio State Catawiss, Ra. 30 Ford Jr., Alozo DT R.Sr. 6-3 242 State College Area/Mat Lintal State College, Area 34 Gillan, Xaver DT Fr. 6-3 229 Fort Bend Christian Academ/Jordan Black Sugar Land, Texas 39 Green, Jachaun S R.So. 6-1 186	-							
86 Enterline, Aaron WR Fr. 6-2 185 Manheim Central/Dave Hahn Manheim, Pa. 5 Evans, Omart ** WR Jr. 6-0 188 Shoemaar/Toby Foreman Killeen, Texas 36 Fishez, Curish ** DE R-Sr. 6-3 258 Altiquippa / Mike Warfeld Altiquippa, Ja. 36 Fishez, Curish ** DE R-So. 6-7 317 Archbishop Spalding/Kyle Schmitt Severna Park, Md. 3 Fleming, Julian WR R-So. 6-0 194 Central Dauphin East/Lance Dean Harrisburg, Pa. 50 Ford Jr., Alonzo DT R-Sr. 6-2 308 State College, Ara/Marcus Lewis/Old Dominion Richmond, Va. 89 Furmanek, Finn TE R-Fr. 6-2 206 Pittsburgh derts Janze Dean Martisburg, Pa. 84 Gonzalez, Peter WR Fr. 6-2 206 Pittsburgh derts Janze Dean Martisburg, Md. 84 Granville, Max DE Fr. 6-2 206 <td< td=""><td></td><td></td><td></td><td></td><td></td><td></td><td>•</td><td></td></td<>							•	
5 Evans, Omari ** WR Jr. 6-0 188 Shoemaker/Toby Foreman Killeen, Texas 36 Fisher, Zuriah ** DE R-Sr. 6-3 258 Aliquippa/ Mike Warfield Aliquippa, Pa. 65 Fitzgreid, Jim OL R-So. 6-7 317 Archbistop Spalding/Kyle Schmitt Sevena Park, Md. 3 Fleming, Julian WR Sr. 6-2 208 Southern Columba/Jim Roth/Ohio State Catawissa, Pa. 80 Flowers, Mehki WR R-So. 6-0 194 Central Dauphin East/Lance Dean Harrisburg, Pa. 51 Ford Jr., Alonzo DT R-Sr. 6-2 319 Varina/Marcus tewir/old Dominion Richmond, Va. 84 Gonzalez, Peter DT R-Sr. 6-2 206 Pittsburgh Central Catholic/Ryan Lehmeier Mars, Pa. 84 Gonzalez, Peter WR Fr. 6-3 229 Fort Bend Christian Academy/Jordan Back Sugar Lanck Sugar Lanck Sugar Lanck Sugar Lanck Sugar Lanck Sugar Lanck <								
65 Fitzgerald, Jim OL R-So. 6-7 317 Archbishop Spalling/Kyle Schmitt Severna Park, Md. 3 Fleming, Julian WR Sr. 6-2 208 Southern Columba/Jim Roth/Ohio State Catawissa, Pa. 80 Flowers, Mehki WR R-So. 6-0 194 Central Duphin East/Lance De Den Harrisburg, Pa. 50 Ford Jr., Alonzo DT R-Sr. 6-2 319 Varina/Marcus Lewis/Old Dominion Richmond, Va. 89 Furmanek, Finn TE R-Fr. 6-3 242 State College Area/Matt Lintal State College, Pa. 44 Gilliam, Xavier DT Fr. 6-2 206 Pittsburgh Central Catholic/Ryan Lehmeier Mars, Pa. 18 Granville, Max DE Fr. 6-2 206 Pittsburgh Central Catholic/Ryan Lehmeier Mars, Pa. 19 Granville, Max DE Fr. 6-2 203 Olernator/Notan Black Sugar Land, Jecas 39 Green, Jashaun S R-50. 6-1 <td< td=""><td></td><td></td><td>WR</td><td>Jr.</td><td></td><td></td><td>Shoemaker/Toby Foreman</td><td>Killeen, Texas</td></td<>			WR	Jr.			Shoemaker/Toby Foreman	Killeen, Texas
3 Fleming, Julian WR Sr. 6-2 208 Southern Columba/Jim Roth/Ohio State Catawissa, Pa. 80 Flowers, Mehki WR R-Sc. 6-0 194 Central Dauphin East/Lance Dean Harrisburg, Pa. 50 Ford Jr., Alonzo DT R-Sr. 6-2 319 Varina/Marcus Lewis/Old Dominion Richmond, Va. 84 Gilliam, Xavier DT Fr. 6-3 242 State College Ara/Matt Lintal State College, Ara/								
80 Flowers, Mehki WR R-So. 6-0 194 Central Dauphin East/Lance Dean Harrisburg, Pa. 50 Ford Jr., Alonzo DT R-Sr. 6-2 319 Varina/Marcus Lewis/Old Dominion Richmond, Va. 80 Furmanek, Finn TE R-Fr. 6-3 242 State College, Area/Matt Lintal State College, Area/Matt Lintal State College, Area/Matt Lintal 84 Gonzalez, Peter WR Fr. 6-2 200 Prot Bend Christian Academy/Jordan Black Sugar Land, Texas 85 Genaville, Max DE Fr. 6-3 229 Fort Bend Christian Academy/Jordan Black Sugar Land, Texas 96 Groh, Mitchell P R-Jr. 6-1 195 Dallastown Area/Ron Miller Dallastown, Pa. 70 Grunkemeyer, Sthan QB Fr. 6-3 323 Catholic Memoria/Bill Young Milwaukee, Wis. 71 Grunkemeyer, Sthan QB Fr. 6-3 323 Catholic Memoria/Bill Young Milwaukee, Wis. 74 Habrour, Donnie								
50 Ford Jr., Alonzo DT R-Sr. 6-2 319 Varina/Marcus Lewis/Old Dominion Richmond, Va. 89 Furmanek, Finn TE R-Fr. 6-3 242 State College, Pa. 54 Gillian, Xavier DT Fr. 6-2 302 Quince Orchard/John Kelley Montgomery Village, Md. 84 Gonzalez, Peter WR Fr. 6-2 206 Pittsburgh Central Catholic/Ryan Lehmeier Marx, Pa. 18 Granville, Max DE Fr. 6-3 229 Fort Bend Christian Academy/Jordan Black Sugar Land, Texas 39 Green, Jashaun S R-So. 6-1 186 State College, Ara/Matt Lintal State College, Pa. 16 Grunkemeyer, Ethan 08 Fr. 6-2 203 Olentangy/Wade Bartholomew Lewis Centre, Ohio 57 Harbour, Donnie 01 Fr. 6-3 323 Catholic Memorial/Bill Young Milwaukee, Wis. 4 Harris, A.J. CB So. 6-1 193 Central/Patrick Nix/G		5.			-			
89 Furmanek, Finn TE R-Fr. 6-3 242 State College Area/Matt Lintal State College, Pa. 54 Gilliam, Xavier DT Fr. 6-2 302 Quince Orchard/John Kelley Montgomery Village, Md. 84 Gonzalez, Peter WR Fr. 6-2 206 Pittsburgh Central Catholic/Ryan Lehmeier Mars, Pa. 85 Gravnille, Max DE Fr. 6-3 229 Fort Bend Christian Academy/Jordan Black Sugart And, Fexas 39 Green, Jashaun S R-50. 6-1 186 State College Area/Matt Lintal State College, Pa. 6 Gröh, Mitchell P R-Jr. 6-1 195 Dallastown Area/Ron Miller Dallastown, Pa. 7 Harbour, Donnie OL Fr. 6-2 203 Olentangy/Wade Bartholomew Lewis Central, Markee, Wis. 4 Harris, A.J. CB So. 6-1 193 Central/Partick Nix/Georgia Phenix City, Ala. 44 Harvey, Jaylen DE Fr. 6-2 <								-
54 Gilliam, Xavier DT Fr. 6-2 302 Quince Orchard/John Kelley Montgomery Village, Md. 84 Gonzalez, Peter WR Fr. 6-2 206 Pittsburgh Central Catholic/Ryan Lehmeier Mars, Pa. 18 Granville, Max DE Fr. 6-3 229 Fort Bend Christian Academy/Jordan Black Sugar Land, Texas 39 Green, Jashaun S R-So. 6-1 195 Dallastown Area/Ron Miller Dallastown, Pa. 96 Groh, Mitchell P R-Jr. 6-2 203 Olentangy/Wade Bartholomew Lewis Center, Ohio 57 Harbour, Donnie OL Fr. 6-3 323 Catholic Memorial/Bil Young Miliwakee, Wis. 4 Harvis, J.J. CB So. 6-1 193 Central/Partick Nix/Georgia Phenix Ry, Ala. 4 Harvis, Jan CB So. 6-2 273 Spring-Ford/Chad Brubaker Rojersford, Pa. 44 Harvis, Jan OL R-So. 6-2 278 Malver								
18 Granville, Max DE Fr. 6-3 229 Fort Bend Christian Academy/Jordan Black Sugar Land, Texas 39 Green, Jashaun S R-So. 6-1 186 State College Area/Matt Lintal State College, Pa. 96 Groh, Mitchell P R-Jr. 6-1 195 Dallastown Area/Non Miller Dallastown, Pa. 17 Grunkemeyer, Ethan QB Fr. 6-2 203 Olentangy/Wade Bartholomew Lewis Centre, Noiso 57 Harbour, Donnie OL Fr. 6-3 323 Catholic Memorial/Bill Young Milwakee, Wis. 4 Harvey, Jaylen DE Fr. 6-2 250 Quince Orchard/John Kelley Gaithersburg, Md. 54 Harvie, Ian OL Fr. 6-2 273 Spring-Ford/Chad Brubaker Royersford, Pa. 34 Holzworth, Tyler RB R-Jr. 6-0 219 Delaware Valley Regional/Keith Olsommer/Delaware Valley Milford, N.J. 10 Horan, Liam OL Fr. 6-2 2	54	Gilliam, Xavier		Fr.	6-2	302	Quince Orchard/John Kelley	
39Green, JashaunSR-So.6-1186State College Area/Matt LintalState College, Pa.96Groh, MitchellPR-Jr.6-1195Dallastown Area/Ron MillerDallastown, Pa.17Grunkemeyer, EthanQBFr.6-2203Olentangy/Wade BartholomewLewis Center, Ohio57Harbour, DonnieOLFr.6-3323Catholic Memorial/Bill YoungMilwaukee, Wis.4Harris, A.J.CBSo.6-1193Central/Patrick Nix/GeorgiaPhenix City, Ali44Harvey, JaylenDEFr.6-2250Quince Orchard/John KelleyGaithersburg, Md.54Harvie, IanOLR-So.6-2273Spring-Ford/Chad BrubakerRoyersford, Pa.34Holzworth, TylerRBR-Jr.6-0219Delaware Valley Regional/Keith Olsommer/Delaware ValleyMilford, N.J.61Horan, LiamOLFr.6-2288Malvern Prep/Dave GuerieraMalvern, Pa.71Ioane, Olaivaega*OLR-So.5-11187Manhemi Township/Mark EvansLancaster, Pa.12Ivey, AnthonyWRR-So.5-11187Manhemi Township/Mark EvansLancaster, Pa.30Jackson, KariLBFr.6-1238West Bloomfield/Zach HilbersWest Bloomfield, Mich.11Johnson, TylerWRR-So.6-1238Maga Vista/Joe FaveroMartinsville, Va.31Jackson, KariLB							· · ·	,
96Groh, MitchellPR-Jr.6-1195Dallastown Area/Ron MillerDallastown, Pa.17Grunkemeyer, EthanQBFr.6-2203Olentangy/Wade BartholomewLewis Center, Ohio57Harbour, DonnieOLFr.6-3323Catholic Memorial/Bill YoungMilwaukee, Wis.4Harris, A.J.CBSo.6-1193Central/Patrick Nix/GeorgiaPhenix City, Ala.44Harvey, JaylenDEFr.6-2250Quince Orchard/John KelleyGaithersburg, Md.54Harvie, IanOLR-So.6-2273Spring-Ford/Chad BrubakerRoyersford, Pa.34Holzworth, TylerRBR-Jr.6-0219Delaware Valley Regional/Keith Olsommer/Delaware ValleyMilford, N.J.61Horan, LiamOLFr.6-2288Malvern Prep/Dave GuerieraMalvern, Pa.71Ioane, Olaivavega*OLR-So.5-11187Manheim Township/Mark EvansLancaster, Pa.99Izzard, Coziah ***DTSr.6-3305DeMatha Catholic/Bill McGregorColumbia, Md.30Jackson, KariLBFr.6-1238West Bloomfield/Zach HilbersWest Bloomfield, Mich.11Johnson, TylerWRR-So.6-1188Magna Vista/Joe FaveroMartinsville, Va.91J-Thomas, Dvon ***DTSr.6-3305DeMatha Catholic/Bill McGregorColumbia, Md.30Jackson, Kari<		-					,	5
17Grunkemeyer, EthanQBFr.6-2203Olentangy/Wade BartholomewLewis Center, Ohio57Harbour, DonnieOLFr.6-3323Catholic Memorial/Bill YoungMilwaukee, Wis.4Harris, A.J.CBSo.6-1193Central/Patrick Nix/GeorgiaPhenix City, Ala.44Harvey, JaylenDEFr.6-2250Quince Orchard/John KelleyGaithersburg, Md.54Harvie, IanOLR-So.6-2273Spring-Ford/Chad BrubakerRoyersford, Pa.34Holzworth, TylerRBR-Jr.6-0219Delaware Valley Regional/Keith Olsommer/Delaware ValleyMilford, N.J.61Horan, LiamOLFr.6-2288Malvern Prep/Dave GuerieraMalvern, Pa.71Ioane, Olaivaega *OLR-So.6-4348Graham-Kapowsin/Eric KurleGraham, Wash.12Ivey, AnthonyWRR-So.6-1238West Bloomfield/Zach HilbersLancaster, Pa.99Izzard, Coziah ***DTSr.6-3305DeMatha Catholic/Bill McGregorColumbia, Md.30Jackson, KariLBFr.6-1238West Bloomfield/Zach HilbersWest Bloomfield, Mich.11Johnson, TylerWRR-So.6-0188Magna Vista/Joe FaveroMartinsville, Va.91J-Thomas, Dvon ***DTR-Sr.6-0188Magna Vista/Joe FaveroMartinsville, Va.28Kiesewetter, Karson <td></td> <td></td> <td></td> <td></td> <td></td> <td></td> <td>-</td> <td></td>							-	
57Harbour, DonnieOLFr.6-3323Catholic Memorial/Bill YoungMilwaukee, Wis.4Harris, A.J.CBSo.6-1193Central/Patrick Nix/GeorgiaPhenix City, Ala.44Harvey, JaylenDEFr.6-2250Quince Orchard/John KelleyGaithersburg, Md.54Harvie, IanOLR-So.6-2273Spring-Ford/Chad BrubakerRoyersford, Pa.34Holzworth, TylerRBR-Jr.6-0219Delaware Valley Regional/Keith Olsommer/Delaware ValleyMilford, N.J.61Horan, LiamOLFr.6-2288Malvern Prep/Dave GuerieraMalvern, Pa.71Ioane, Olaivavega *OLR-So.6-4348Graham-Kapowsin/Eric KurleGraham, Wash.12Ivey, AnthonyWRR-So.5-11187Manheim Township/Mark EvansLancaster, Pa.99Izzard, Coziah ***DTSr.6-3305DeMatha Catholic/Bill McGregorColumbia, Md.30Jackson, KariLBFr.6-1238West Bloomfield/Zach HilbersWest Bloomfield, Mich.11Johnson, TylerWRR-So.6-0188Magna Vista/Joe FaveroMartinsville, Va.28Kiesewetter, KarsonSR-Fr.6-1305McDonogh School/Hakeem SuleBurtonsville, Md.28Kiesewetter, KarsonSR-Fr.6-1305McDonogh School/Hakeem SuleBurtonsville, Ind.28Kiesewetter, K								
44Harvey, JaylenDEFr.6-2250Quince Orchard/John KelleyGaithersburg, Md.54Harvie, IanOLR-So.6-2273Spring-Ford/Chad BrubakerRoyersford, Pa.34Holzworth, TylerRBR-Jr.6-0219Delaware Valley Regional/Keith Olsommer/Delaware ValleyMilford, N.J.61Horan, LiamOLFr.6-2288Malvern Prep/Dave GuerieraMalvern, Pa.71Ioane, Olaivavega *OLR-So.6-4348Graham-Kapowsin/Eric KurleGraham, Wash.12Ivey, AnthonyWRR-So.5-11187Manheim Township/Mark EvansLancaster, Pa.99Izzard, Coziah ***DTSr.6-3305DeMatha Catholic/Bill McGregorColumbia, Md.30Jackson, KariLBFr.6-1238West Bloomfield/Zach HilbersWest Bloomfield, Mich.11Johnson, TylerWRR-So.6-0188Magna Vista/Joe FaveroMartinsville, Va.91J-Thomas, Dvon ***DTR-Sr.+6-1305McDonogh School/Hakeem SuleBurtonsville, Md.28Kiesewetter, KarsonSR-Fr.5-10198Bishop Guilfoyle/Justin WheelerAltoona, Pa.3Kimber, JalenCBR-Sr.6-0184Mansfield Timberview/James Brown/Florida/GeorgiaMerrillville, Ind.41King, Kobe **LBR-Jr.6-1248Cass Tech/Thomas WilcherDetroit, Mich.19 <td></td> <td></td> <td></td> <td></td> <td></td> <td></td> <td>57</td> <td>-</td>							57	-
54Harvie, IanOLR-So.6-2273Spring-Ford/Chad BrubakerRoyersford, Pa.34Holzworth, TylerRBR-Jr.6-0219Delaware Valley Regional/Keith Olsommer/Delaware ValleyMilford, N.J.61Horan, LiamOLFr.6-2288Malvern Prep/Dave GuerieraMalvern, Pa.71Ioane, Olaivavega *OLR-So.6-4348Graham-Kapowsin/Eric KurleGraham, Wash.12Ivey, AnthonyWRR-So.5-11187Manheim Township/Mark EvansLancaster, Pa.99Izzard, Coziah ***DTSr.6-3305DeMatha Catholic/Bill McGregorColumbia, Md.30Jackson, KariLBFr.6-1238West Bloomfield/Zach HilbersWest Bloomfield, Mich.11Johnson, TylerWRR-So.6-0188Magna Vista/Joe FaveroMartinsville, Va.91J-Thomas, Dvon ***DTR-Sr.+6-1305McDonogh School/Hakeem SuleBurtonsville, Md.28Kiesewetter, KarsonSR-Fr.5-10198Bishop Guilfoyle/Justin WheelerAltoona, Pa.3Kimber, JalenCBR-Sr.6-0184Mansfield Timberview/James Brown/Florida/GeorgiaMerrillville, Ind.41King, Kobe **LBR-Jr.6-1248Cass Tech/Thomas WilcherDetroit, Mich.19Lambert, JackQBR-Fr.6-3208Topsail/Jack TeacheyHampstead, N.C.	4	Harris, A.J.	СВ	So.	6-1	193	Central/Patrick Nix/Georgia	Phenix City, Ala.
34Holzworth, TylerRBR-Jr.6-0219Delaware Valley Regional/Keith Olsommer/Delaware ValleyMilford, N.J.61Horan, LiamOLFr.6-2288Malvern Prep/Dave GuerieraMalvern, Pa.71Ioane, Olaivavega *OLR-So.6-4348Graham-Kapowsin/Eric KurleGraham, Wash.12Ivey, AnthonyWRR-So.5-11187Manheim Township/Mark EvansLancaster, Pa.99Izzard, Coziah ***DTSr.6-3305DeMatha Catholic/Bill McGregorColumbia, Md.30Jackson, KariLBFr.6-1238West Bloomfield/Zach HilbersWest Bloomfield, Mich.11Johnson, TylerWRR-So.6-0188Magna Vista/Joe FaveroMartinsville, Va.91J-Thomas, Dvon ***DTR-Sr.+6-1305McDonogh School/Hakeem SuleBurtonsville, Md.28Kiesewetter, KarsonSR-Fr.5-10198Bishop Guilfoyle/Justin WheelerAltoona, Pa.3Kimber, JalenCBR-Sr.6-0184Mansfield Timberview/James Brown/Florida/GeorgiaMerrillville, Ind.41King, Kobe **LBR-Jr.6-1248Cass Tech/Thomas WilcherDetroit, Mich.19Lambert, JackQBR-Fr.6-3208Topsail/Jack TeacheyHampstead, N.C.							,	5
61Horan, LiamOLFr.6-2288Malvern Prep/Dave GuerieraMalvern, Pa.71Ioane, Olaivavega *OLR-So.6-4348Graham-Kapowsin/Eric KurleGraham, Wash.12Ivey, AnthonyWRR-So.5-11187Manheim Township/Mark EvansLancaster, Pa.99Izzard, Coziah ***DTSr.6-3305DeMatha Catholic/Bill McGregorColumbia, Md.30Jackson, KariLBFr.6-1238West Bloomfield/Zach HilbersWest Bloomfield, Mich.11Johnson, TylerWRR-So.6-0188Magna Vista/Joe FaveroMartinsville, Va.91J-Thomas, Dvon ***DTR-Sr.+6-1305McDonogh School/Hakeem SuleBurtonsville, Md.28Kiesewetter, KarsonSR-Fr.5-10198Bishop Guilfoyle/Justin WheelerAltoona, Pa.3Kimber, JalenCBR-Sr.6-0184Mansfield Timberview/James Brown/Florida/GeorgiaMerrillville, Ind.41King, Kobe **LBR-Jr.6-1248Cass Tech/Thomas WilcherDetroit, Mich.19Lambert, JackQBR-Fr.6-3208Topsail/Jack TeacheyHampstead, N.C.								, ,
71loane, Olaivavega *OLR-So.6-4348Graham-Kapowsin/Eric KurleGraham, Wash.12Ivey, AnthonyWRR-So.5-11187Manheim Township/Mark EvansLancaster, Pa.99Izzard, Coziah ***DTSr.6-3305DeMatha Catholic/Bill McGregorColumbia, Md.30Jackson, KariLBFr.6-1238West Bloomfield/Zach HilbersWest Bloomfield, Mich.11Johnson, TylerWRR-So.6-0188Magna Vista/Joe FaveroMartinsville, Va.91J-Thomas, Dvon ***DTR-Sr.+6-1305McDonogh School/Hakeem SuleBurtonsville, Md.28Kiesewetter, KarsonSR-Fr.5-10198Bishop Guilfoyle/Justin WheelerAltoona, Pa.3Kimber, JalenCBR-Sr.6-0184Mansfield Timberview/James Brown/Florida/GeorgiaMerrillville, Ind.41King, Kobe **LBR-Jr.6-1248Cass Tech/Thomas WilcherDetroit, Mich.19Lambert, JackQBR-Fr.6-3208Topsail/Jack TeacheyHampstead, N.C.		· ·						
12Ivey, AnthonyWRR-So.5-11187Manheim Township/Mark EvansLancaster, Pa.99Izzard, Coziah ***DTSr.6-3305DeMatha Catholic/Bill McGregorColumbia, Md.30Jackson, KariLBFr.6-1238West Bloomfield/Zach HilbersWest Bloomfield, Mich.11Johnson, TylerWRR-So.6-0188Magna Vista/Joe FaveroMartinsville, Va.91J-Thomas, Dvon ***DTR-Sr.+6-1305McDonogh School/Hakeem SuleBurtonsville, Md.28Kiesewetter, KarsonSR-Fr.5-10198Bishop Guilfoyle/Justin WheelerAltoona, Pa.3Kimber, JalenCBR-Sr.6-0184Mansfield Timberview/James Brown/Florida/GeorgiaMerrillville, Ind.41King, Kobe **LBR-Jr.6-1248Cass Tech/Thomas WilcherDetroit, Mich.19Lambert, JackQBR-Fr.6-3208Topsail/Jack TeacheyHampstead, N.C.		-						
99Izzard, Coziah ***DTSr.6-3305DeMatha Catholic/Bill McGregorColumbia, Md.30Jackson, KariLBFr.6-1238West Bloomfield/Zach HilbersWest Bloomfield, Mich.11Johnson, TylerWRR-So.6-0188Magna Vista/Joe FaveroMartinsville, Va.91J-Thomas, Dvon ***DTR-Sr.+6-1305McDonogh School/Hakeem SuleBurtonsville, Md.28Kiesewetter, KarsonSR-Fr.5-10198Bishop Guilfoyle/Justin WheelerAltoona, Pa.3Kimber, JalenCBR-Sr.6-0184Mansfield Timberview/James Brown/Florida/GeorgiaMerrillville, Ind.41King, Kobe **LBR-Jr.6-1248Cass Tech/Thomas WilcherDetroit, Mich.19Lambert, JackQBR-Fr.6-3208Topsail/Jack TeacheyHampstead, N.C.								
11Johnson, TylerWRR-So.6-0188Magna Vista/Joe FaveroMartinsville, Va.91J-Thomas, Dvon ***DTR-Sr.+6-1305McDonogh School/Hakeem SuleBurtonsville, Md.28Kiesewetter, KarsonSR-Fr.5-10198Bishop Guilfoyle/Justin WheelerAltoona, Pa.3Kimber, JalenCBR-Sr.6-0184Mansfield Timberview/James Brown/Florida/GeorgiaMerrillville, Ind.41King, Kobe **LBR-Jr.6-1248Cass Tech/Thomas WilcherDetroit, Mich.19Lambert, JackQBR-Fr.6-3208Topsail/Jack TeacheyHampstead, N.C.		Izzard, Coziah ***	DT	Sr.		305	DeMatha Catholic/Bill McGregor	
91J-Thomas, Dvon ***DTR-Sr.+6-1305McDonogh School/Hakeem SuleBurtonsville, Md.28Kiesewetter, KarsonSR-Fr.5-10198Bishop Guilfoyle/Justin WheelerAltoona, Pa.3Kimber, JalenCBR-Sr.6-0184Mansfield Timberview/James Brown/Florida/GeorgiaMerrillville, Ind.41King, Kobe **LBR-Jr.6-1248Cass Tech/Thomas WilcherDetroit, Mich.19Lambert, JackQBR-Fr.6-3208Topsail/Jack TeacheyHampstead, N.C.								
28Kiesewetter, KarsonSR-Fr.5-10198Bishop Guilfoyle/Justin WheelerAltoona, Pa.3Kimber, JalenCBR-Sr.6-0184Mansfield Timberview/James Brown/Florida/GeorgiaMerrillville, Ind.41King, Kobe **LBR-Jr.6-1248Cass Tech/Thomas WilcherDetroit, Mich.19Lambert, JackQBR-Fr.6-3208Topsail/Jack TeacheyHampstead, N.C.	-	· ·						
3Kimber, JalenCBR-Sr.6-0184Mansfield Timberview/James Brown/Florida/GeorgiaMerrillville, Ind.41King, Kobe **LBR-Jr.6-1248Cass Tech/Thomas WilcherDetroit, Mich.19Lambert, JackQBR-Fr.6-3208Topsail/Jack TeacheyHampstead, N.C.							5	
41King, Kobe **LBR-Jr.6-1248Cass Tech/Thomas WilcherDetroit, Mich.19Lambert, JackQBR-Fr.6-3208Topsail/Jack TeacheyHampstead, N.C.								
19 Lambert, Jack QB R-Fr. 6-3 208 Topsail/Jack Teachey Hampstead, N.C.		-						
10 Lane, Dejuan S Fr. 6-2 211 Gilman School/Scott Van Zile Jessup, Md.								
	10	Lane, Dejuan	S	Fr.	6-2	211	Gilman School/Scott Van Zile	Jessup, Md.



ALPHABETICAL ROSTER (M-Y)

NO.	NAME	POS.	EL.	HT.	WT.	HIGH SCHOOL/COACH	HOMETOWN
25	Martin Jr., Quinton	RB	Fr.	6-1	205	Belle Vernon/Matt Humbert	Belle Vernon, Pa.
95	Mayer, Jordan	DE	R-Fr.	6-4	242	Thomas Jefferson/Kevin Culjat/Wisconsin	Jefferson Hills, Pa.
93	Mears, Bobby	DE	R-Fr.	6-4	250	Malvern Prep/Dave Gueriera	West Chester, Pa.
91	Meyer, Chase	К	Jr.	5-10	181	Mater Dei/Bruce Rollinson/Tulsa/Penn	Los Angeles, Calif.
5	Miller, Cam **	CB	Jr.	6-0	184	Trinity Christian Academy/Verlon Dorminey	Fernandina Beach, Fla.
14	Mills, Tyrece	S	R-Sr.	6-1	203	Northeast/Troy Gore/Lackawanna College	Philadelphia, Pa.
12	Mitchell, Jon	CB	Fr.	5-11	195	Mandarin/Toby Bullock	Jacksonville, Fla.
56	Mupoyi, Joseph	DT	R-Fr.	6-5	261		Kinshasa, DR of the Congo
81	Nastasi, Donte	WR	R-Fr.	5-10	160	State College Area/Matt Lintal	State College, Pa.
8	Nelson, DaKaari	LB	R-Fr.	6-3	222	Selma/Willie Gandy	Livingston, Ala.
56	Nelson, JB **	OL	R-Sr.	6-5	326	Mount Lebanon/Bob Palko/Lackawanna College	Pittsburgh, Pa.
99	Nwosu, Gabriel *	P	R-Jr.	6-6	285	The Bullis School/Patrick Cilento	Derwood, Md.
55	Onoh, Chimdy	0L	R-Fr.	6-5	320	Dundalk/Thomas Abel	Baltimore, Md.
47	Patton, Will	ATH	R-FI. R-So.	6-4	233	Shenango/James Graham	New Castle, Pa.
						5	
27	Payne Jr., Lamont	S OL	R-Fr. R-Sr.	6-0	192	Chartiers Valley/Aaron Fitzpatrick	Carnegie, Pa.
79	Penn, Addison			6-2	290	Carroll/Riley Dodge/Duke	Southlake, Texas
47	Probst, Aidan	DE	Fr.	6-2	230	McDowell/ Brad Orlando	Erie, Pa.
45	Pryts, Jackson	LB	R-So.	6-3	220	Hickory/William Dungee	Hermitage, Pa.
87	Rappleyea, Andrew	TE	R-Fr.	6-4	250	Milton Academy (Mass.)/Kevin MacDonald	Millbrook, N.Y.
1	Reed, Jaylen ***	S	Sr.	6-0	212	Martin Luther King Jr./Tyrone Spencer	Detroit, Mich.
85	Reynolds, Luke	TE	Fr.	6-4	248	Cheshire Academy (Conn.)/Bill Mella	Westford, Mass.
42	Robinson, Mason	DE	R-Fr.	6-3	252	McDonogh School/Hakeem Sule	Randallstown, Md.
24	Robinson, Ta'Mere	LB	R-Fr.	6-3	223	Brashear/Andrew Moore	Pittsburgh, Pa.
13	Rojas, Tony *	LB	So.	6-2	236	Fairfax/Trey Taylor	Fairfax, Va.
72	Rucci, Nolan	0L	R-Jr.	6-8	308	Warwick/Bob Locker/Wisconsin	Lititz, Pa.
52	Rulli, Dominic *	0L	R-So.	6-3	295	The Taft School (Conn.)/Tyler Whitley	Burlington, Ky.
93	Sahaydak, Sander	К	R-Jr.	6-0	185	Liberty/John Truby	Bethlehem, Pa.
7	Saunders, Kaden *	WR	R-So.	5-10	182	Westerville South/Matthew Christ	Columbus, Ohio
18	Schlaffer, Joey	TE	R-Fr.	6-5	240	Exeter Township/Matt Bauer	Reading, Pa.
70	Sexton, Garrett	0L	Fr.	6-6	290	Arrowhead Union/Matt Harris	Hartland, Wis.
66	Shelton, Drew **	OL	Jr.	6-5	307	Downingtown West/Mike Milano	Downingtown, Pa.
88	Siafa, Sam	DT	R-So.	6-4	292	Downingtown West/Mike Milano	Downingtown, Pa.
10	Singleton, Nicholas **	RB	Jr.	6-0	226	Governor Mifflin/Jeff Lang	Shillington, Pa.
24	Smith, Corey	RB	Fr.	5-10	189	Catholic Memorial/Bill Young	Milwaukee, Wis.
14	Smolik, Jaxon	QB	R-Fr.	6-1	201	Dowling Catholic/Tom Wilson	Van Meter, Iowa
35	Sokach-Minnick, Blaise	LS	R-So.	6-3	201	Wyoming Area/Randy Spencer	West Pittston, Pa.
40		LB	Fr.	6-1	220	Pittsburgh Central Catholic/Ryan Lehmeier	
	Speca, Anthony					· · ·	Bridgeville, Pa.
83	Spencer, Jake	WR	R-Sr.	5-10	220	Haverford School/Michael Murphy/Colgate	Gladwyne, Pa.
95	Thompson, Riley *	P	Jr.	6-1	224	Haileybury/-/Deakin/Florida Atlantic	Melbourne, Australia
21	Toure, Vaboue	S	Fr.	6-1	212	Irvington/Smoke Pierre	Pleasantville, N.J.
7	Tracy, Zion *	СВ	So.	5-11	181	St. Thomas More (Conn.)/Ernest Anderson	Hempstead, N.Y.
15	Vanover, Amin **	DE	Sr.	6-4	258	St. Joseph's/Augie Hoffman	Newark, N.J.
92	Vilbert, Smith *	DE	R-Sr.+	6-6	282	St Joseph's Regional (N.J.)/Augie Hoffman	Monsey, N.Y.
26	Wallace, Cam	RB	R-Fr.	5-9	200	Montgomery County/Don Vandygriff	Mount Vernon, Ga.
6	Wallace III, Harrison **	WR	R-Jr.	6-1	198	Pike Road/Patrick Browning	Montgomery, Ala.
44	Warren, Tyler ***	TE	Sr.	6-6	261	Atlee/Matt Gray	Mechanicsville, Va.
9	Washington II, Elliot *	СВ	So.	5-11	194	Venice/John Peacock	Venice, Fla.
6	Wheatley, Zakee **	S	R-Jr.	6-2	200	Archbishop Spalding/Kyle Schmitt	Crofton, Md.
74	Williams, J'ven	0L	R-Fr.	6-5	310	Wyomissing/Bob Wolfrum	Reading, Pa.
20	Williams, Mylachi	DE	Fr.	6-3	243	Monsignor Bonner & Archbishop Prendergast Catholic/Jack Muldoon	Philadelphia, Pa.
2	Winston Jr., Kevin **	S	Jr.	6-2	208	DeMatha Catholic/Bill McGregor	Columbia, Md.
77	Wormley, Sal **	OL	R-Sr.+	6-3	327	Smyrna (Del.)/Mike Judy	Newark, N.J.
17	Woseley Jr., Kenny	CB	Fr.	5-10	176	Imhotep Charter/Devon Johnson	Philadelphia, Pa.
32	Wylie, Keon *	LB	R-So.	6-2	225	Imhotep Charter/Devon Johnson	Philadelphia, Pa.
38	Yates, Winston	LB	R-Fr.	6-2	225	Paul VI/Steve Scuderi	Moorestown, N.J.
		LU	N-11.	0-2	220		10010300001, 10.3.

* - Letters won

As of December 16, 2024

Note: As a result of eligibility not counting for the 2020 season, extra years of eligibility are marked on the back end of student-athletes' career (a "+" symbol will be added on the end of "Sr." to indicate the extra year of eligibility being used).



RECORD WATCH

REU	וחטי	U VVAICH	
RU	[SH]	ING	
		R RUSHING YARDA	GF
1.	3,932		007-10
2.	3,843		015-17
3.	3,398	· /	979-82
4.	3,320		003-06
5. 6.	3,301 3,256		-87, 89 995-97
7.	3,227		983-86
8.	2,953	Larry Johnson 1	999-02
9.	2,934	,	969-71
10. 11.	2,829 2,828	Ki-Jana Carter 1 Nicholas Singleton 202	992-94 2-pros
12.	2,818		976-79
13.	2,795	Kaytron Allen 2022	2-pres.
14.	2,639		972-73
15. 16.	2,518 2,380		998-01 953-55
17.	2,236		967-69
18.	2,108		011-14
19.	2,072		977-80
20. 21.	2,042 2,002		980-83 969-71
21.	2,002	Tranco Transon T	,,,,,,,,,,,,,,,,,,,,,,,,,,,,,,,,,,,,,,,
SI	EASON	I RUSHING YARDA	GE
1.	2,087	Larry Johnson	2002
2.	1,567	Lydell Mitchell	1971
3. 4.	1,539 1,522	Ki-Jana Carter John Cappelletti	1994 1973
т. 5.	1,496	Saquon Barkley	2016
б.	1,414	Blair Thomas	1987
7.	1,386	Tony Hunt	2006
8. 9.	1,363 1,341	Curtis Enis Blair Thomas	1997 1989
10.	1,329	Rodney Kinlaw	2007
11.	1,274	Miles Sanders	2018
12.	1,271	Saquon Barkley	2017
13. 14.	1,241 1,236	Silas Redd Evan Royster	2011 2008
14.	1,210	Curtis Enis	1996
16.	1,169	Evan Royster	2009
17.	1,117	John Cappelletti	1972
18. 19.	1,082 1,076	Lenny Moore Saguon Barkley	1954 2015
20.	1,061	Nicholas Singleton	2022
21.	1,026	Kaytron Allen	2024
22.	1,015	Nicholas Singleton	2024
G	GAME	RUSHING YARDAG	E
1.	327	Larry Johnson at Indiana	2002
2.	279	Larry Johnson vs. Illinois	2002
4.	279 257	Larry Johnson vs. Michigan Stat Larry Johnson vs. Northwester	
т. 5.	256	Curt Warner at Syracuse	1981
6.	250	Shorty Miller vs. Carnegie Tec	h 1913
7.	243	Bob Pollard at Rutgers	1951
8. 9.	241 239	Curtis Enis vs. USC	1996 e 1968
10.		DOD CONDUCTION AND AND AND AND AND AND AND AND AND AN	
11	239	Bob Campbell vs. Syracus Curt Warner at Nebraska	1981
11.	238 227	Curt Warner at Nebraska Ki-Jana Carter vs. Michigan Sta	1981 ate 1994
12.	238 227 225	Curt Warner at Nebraska Ki-Jana Cartervs. Michigan Sta Matt Suhey vs. Army	1981 nte 1994 1979
12. 13.	238 227 225 220	Curt Warner at Nebraska Ki-Jana Cartervs. Michigan Sta Matt Suhey vs. Army John Cappelletti vs. NC State	1981 ate 1994 1979 : 1973
12.	238 227 225	Curt Warner at Nebraska Ki-Jana Cartervs. Michigan Sta Matt Suhey vs. Army	1981 ate 1994 1979 : 1973
12. 13. 14.	238 227 225 220 214 211 211	Curt Warner at Nebraska Ki-Jana Cartervs. Michigan Sta Matt Suhey vs. Army John Cappelletti vs. NC State Blair Thomas vs. Notre Damu Lydell Mitchell at Iowa Curtis Enis vs. Ohio State	1981 1994 1979 1973 1973 1987 1971 1997
12. 13. 14.	238 227 225 220 214 211 211 211	Curt Warner at Nebraska Ki-Jana Cartervs. Michigan Sta Matt Suhey vs. Army John Cappelletti vs. NC State Blair Thomas vs. Notre Damv Lydell Mitchell at Iowa Curtis Enis vs. Ohio State Eric McCoo vs. Ohio State	1981 tte 1994 1979 1973 1987 1987 1997 1999
12. 13. 14. 15.	238 227 225 220 214 211 211 211 211	Curt Warner at Nebraska Ki-Jana Cartervs. Michigan Sta Matt Suhey vs. Army John Cappelletti vs. NC State Blair Thomas vs. Notre Damu Lydell Mitchell at Iowa Curtis Enis vs. Ohio State Eric McCoo vs. Ohio State Saquon Barkley at Iowa	1981 tte 1994 1979 1973 1987 1987 1997 1999 2017
12. 13. 14.	238 227 225 220 214 211 211 211	Curt Warner at Nebraska Ki-Jana Cartervs. Michigan Sta Matt Suhey vs. Army John Cappelletti vs. NC State Blair Thomas vs. Notre Damv Lydell Mitchell at Iowa Curtis Enis vs. Ohio State Eric McCoo vs. Ohio State	1981 1994 1979 1973 1973 1987 1997 1999 2017 1994
12. 13. 14. 15. 19. 20. 21.	238 227 225 220 214 211 211 211 211 210 209 208	Curt Warner at Nebraska Ki-Jana Cartervs. Michigan Sta Matt Suhey vs. Army John Cappelletti vs. NC State Blair Thomas vs. Notre Dam Lydell Mitchell at Iowa Curtis Enis vs. Ohio State Eric McCoo vs. Ohio State Saquon Barkley at Iowa Ki-Jana Carter at Minnesoti Lydell Mitchell vs. Marylan Shelly Hammonds at Boston Colle	1981 1979 1979 1973 1987 1987 1997 1999 2017 1994 1971 1994 1971 1990
12. 13. 14. 15. 19. 20. 21. 22.	238 227 225 220 214 211 211 211 211 210 209 208 207	Curt Warner at Nebraska Ki-Jana Cartervs. Michigan Sta Matt Suhey vs. Army John Cappelletti vs. NC State Blair Thomas vs. Notre Damu Lydell Mitchell at Iowa Curtis Enis vs. Ohio State Eric McCoo vs. Ohio State Saquon Barkley at Iowa Ki-Jana Carter at Minnesott Lydell Mitchell vs. Marylan Shelly Hammonds at Boston Colk Saquon Barkley at Purdue	1981 tte 1994 1979 1973 1987 1987 1997 2017 a 1994 d 1971 ge 1990 2 2016
12. 13. 14. 15. 19. 20. 21. 22. 23.	238 227 225 220 214 211 211 211 211 210 209 208 207 206	Curt Warner at Nebraska Ki-Jana Cartervs. Michigan Sta Matt Suhey vs. Army John Cappelletti vs. NC State Blair Thomas vs. Notre Damu Lydell Mitchell at Iowa Curtis Enis vs. Ohio State Fric McCoo vs. Ohio State Saquon Barkley at Iowa Ki-Jana Carter at Minnesoti Lydell Mitchell vs. Marylan ShellyHammonds at Boston Colls Saquon Barkley at Purdue Eric McCoo vs. Michigan State	1981 tte 1994 1979 1973 1973 1987 1971 1997 2017 2017 1999 2017 1994 1991 2016 2016 2016 2016
12. 13. 14. 15. 19. 20. 21. 22.	238 227 225 220 214 211 211 211 211 210 209 208 207	Curt Warner at Nebraska Ki-Jana Cartervs. Michigan Sta Matt Suhey vs. Army John Cappelletti vs. NC State Blair Thomas vs. Notre Damu Lydell Mitchell at Iowa Curtis Enis vs. Ohio State Eric McCoo vs. Ohio State Saquon Barkley at Iowa Ki-Jana Carter at Minnesott Lydell Mitchell vs. Marylan Shelly Hammonds at Boston Colk Saquon Barkley at Purdue	1981 tte 1994 1979 1973 1973 1987 1997 1997 2017 a 1994 d 1971 ge 1990 2016 2016 1998 1998
12. 13. 14. 15. 19. 20. 21. 22. 23. 24.	238 227 225 220 214 211 211 211 211 210 209 208 207 206 204 202 202	Curt Warner at Nebraska Ki-Jana Cartervs. Michigan Sta Matt Suhey vs. Army John Cappelletti vs. NC State Blair Thomas vs. Notre Dam Lydell Mitchell at Iowa Curtis Enis vs. Ohio State Eric McCoo vs. Ohio State Saquon Barkley at Iowa Ki-Jana Carter at Minnesot. Lydell Mitchell vs. Marylan Shelly Hammonds at Boston Colk Saquon Barkley at Purduc Eric McCoo vs. Michigan Statk John Cappelletti at Marylan Saquon Barkley vs. Marylan	1981 1979 1979 1973 1977 1997 1997 2017 1999 2017 1999 2016 2016 21994 1971 ge 1990 2016 21973 d 1973 d 1973 d 2016
12. 13. 14. 15. 20. 21. 22. 23. 24. 25.	238 227 225 220 214 211 211 211 211 210 209 208 207 206 204 202 202 202	Curt Warner at Nebraska Ki-Jana Carter vs. Michigan Sta Matt Suhey vs. Army John Cappelletti vs. NC State Blair Thomas vs. Notre Damu Lydell Mitchell at Iowa Curtis Enis vs. Ohio State Eric McCoo vs. Ohio State Saquon Barkley at Iowa Ki-Jana Carter at Minnesot. Lydell Mitchell vs. Marylan ShellyHammonds at Boston Colk Saquon Barkley at Purduu Eric McCoo vs. Michigan State John Cappelletti vs. Ohio John Cappelletti at Marylan Journey Brown vs. Memph	1981 1979 1979 2 1973 2 1987 1997 1999 2017 1999 2017 1999 2016 2 1998 1971 ge 1990 2 2016 2 1998 1973 d 1973 d 2016 is 2019
12. 13. 14. 15. 19. 20. 21. 22. 23. 24.	238 227 225 220 214 211 211 211 211 210 209 208 207 206 204 202 202	Curt Warner at Nebraska Ki-Jana Cartervs. Michigan Sta Matt Suhey vs. Army John Cappelletti vs. NC State Blair Thomas vs. Notre Dam Lydell Mitchell at Iowa Curtis Enis vs. Ohio State Eric McCoo vs. Ohio State Saquon Barkley at Iowa Ki-Jana Carter at Minnesot. Lydell Mitchell vs. Marylan Shelly Hammonds at Boston Colk Saquon Barkley at Purduc Eric McCoo vs. Michigan Statk John Cappelletti at Marylan Saquon Barkley vs. Marylan	1981 1979 1979 1973 1977 1997 1997 2017 1999 2017 1999 2016 2016 21994 1971 ge 1990 2016 21973 d 1973 d 1973 d 2016

		LONGEST RUN	S
1.	92*	Blair Thomas vs. S	
	92 92	Bill Belton at India Saquon Barkley vs. V	
4.	90	Bill Suter at Navy	1894
5.	87	Bob Campbell vs.	
7.	87 86	Nicholas Singletor Bob Riggle at Wes	
	85	Journey Brown vs	. Pitt 2019
9.	84 84	Chafie Fields vs. Te Larry Johnson vs.	
	*noi	n-scoring play	
CAF	REER	RUSHING TOU	CHDOWNS
1.	43	Saquon Barkley	2015-17
2. 3.	38 36	Lydell Mitchell	1969-71
3. 4.	30 34	Curtis Enis Ki-Jana Carter	1995-97 1992-94
5.	30	Charlie Pittman	1967-69
-	30	Trace McSorley	2015-18
7.	29 29	John Cappelletti Richie Anderson	1972-73 1989-92
	29	Evan Royster	2007-10
11	29	Nicholas Singleto	
11.	26 26	Matt Suhey Larry Johnson	1976-79 1999-02
13.	25	D.J. Dozier	1983-86
15	25	Tony Hunt	2003-06
15.	24 24	Franco Harris Curt Warner	1969-71 1979-82
	24 24	Kaytron Allen	2022-pres.
18.	23	Lenny Moore	1953-55
19. 20.	22 21	Daryll Clark Blair Thomas	2005-09 1985-87, 89
20.	21	Zach Zwinak	2011-14
0			
		RUSHING TOU	
1. 2.	26 23	Lydell Mitchell Ki-Jana Carter	1971 1994
3.	20	Larry Johnson	2002
4.	19	Curtis Enis	1997
5.	18 18	Richie Anderson Saquon Barkley	1992 2016
	18	Saquon Barkley	2010
8.	17	John Cappelletti	1973
9. 10.	14 13	Charlie Pittman Bill McCleary	1968 1907
10.	13	Harry Robb	1907
	13	Curtis Enis	1996
13.	12	John Cappelletti	1972
	12 12	Evan Royster Zach Zwinak	2008 2013
	12	Trace McSorley	2013
	12	Journey Brown	2019
	12 9	Nicholas Singlet Nicholas Singlet	
	8	Kaytron Allen	2024
	6 4	Drew Allar Tyler Warren	2024 2024
	-	•	
		100-YARD RUSHI	
1. 2.		urt Warner Iair Thomas	1979-82 1985-87, 89
2.		i-Jana Carter	1992-94
-	17 C	urtis Enis	1995-97
5.		ydell Mitchell	1969-71 2003-06
	· _	ony Hunt van Royster	2003-06 2007-10
	15 S	aquon Barkley	2015-17
9. 10		ohn Cappelletti	1972-73
10.		enny Moore C aytron Allen	1953-55 2022-pres.
		licholas Singleton	2022-pres. 2022-pres.

6

2024

Drew Allar

2024

GE	עכעו		סוזק הקולע-ר	HING GAMES
	10		na Carter	
1. 2.	9		ll Mitchell	1994 1971
	9		Thomas	1989
4.	8		Cappelletti	1973
	8		s Enis	1997
	8 8		/ Johnson Hunt	2002 2006
8.	7		y Moore	1954
	7		Warner	1981
	7		Thomas	1987
	7 4		na Carter	1993 2024
	3		ron Allen olas Singleton	2024
	Gź	AME	RUSHING	YARDS
	H	BY A	QUARTER	BACK
1.	250	Euger	ne "Shorty" Miller	Carnegie Tech, 1913
2.	175		McSorley	Ohio State, 2018
3. 4.	156 138		k Peters Mills	Syracuse, 1938 Ohio State, 2001
4. 5.			ael Robinson	Wisconsin, 2005
6.			e Rollins	Syracuse, 1938
7.	119		Clifford	Indiana, 2020
8.	113 113		Sacca	Pittsburgh, 1990 Maryland, 2017
10.	112		my Stevens ael Robinson	Minnesota, 2005
	CA	REE	R RUSHIN	G YARDS
	I	BY A	QUARTER	BACK
1.		697	Trace McSorley	
2.	,	637	Michael Robins	
3. 4.		.073 70	Sean Clifford Rashard Casey	2018-22 1997-00
5.		57	John Hufnagel	1970-72
6.			Richie Lucas	1957-59
7.		19	Daryll Clark	2006-09
8.		34	Zack Mills	2001-04
9. 10 .		71 43	Beau Pribula Drew Allar	2023-24 2022-pres.
11.		45 06	Tommy Steven	
12.			Will Levis	2019-20
			N RUSHIN	
			QUARTER	
1.		06	Michael Robins	
2. 3.		98 21	Trace McSorley Trace McSorley	2018 2017
4.)2	Sean Clifford	2017
5.		96	Michael Robins	
6.		55	Trace McSorley	2016
7.		46	John Hufnagel	1971
8. 9.		35 29	Sean Clifford Beau Pribula	2020 2023
9. 10.		25	Richie Lucas	1959
		85	Drew Allar	2024
CA	REE	R RI	JSHING TO	UCHDOWNS
			QUARTER	
1.)	Trace McSorley	2015-18
2.			Daryll Clark	2007-09
3. 4.		-	Michael Robins	
4. 5.			Sean Clifford John Hufnagel	2018-22 1970-72
5. 6.			Zack Mills	2001-04
	1		Drew Allar	2022-pres.
8.	10 10		Todd Blackledg Beau Pribula	e 1980-82 2023-24
SE				UCHDOWNS
			QUARTER	
1. 2.			Trace McSorley	
Ζ.	1' 1'		Michael Robins Trace McSorley	
4.			Daryll Clark	2008
5.			Daryll Clark	2009
-	7		Trace McSorley	
7.	6		Six Tied, Last	:

PASSING CAREER PASSING YARDAGE 10,661 Sean Clifford 1. 2018-22 2. 9,899 Trace McSorley 2015-18 3. 8,457 Christian Hackenberg 2013-15 7,212 Zack Mills 2001-04 4. Matt McGloin 2009-12 6.390 5. 6,167 Drew Allar 2022-pres. 6. 1988-91 Tony Sacca 7. 5,869 8. 5,742 Darvll Clark 2006-09 9 5,382 Chuck Fusina 1975-78 5,304 Kerry Collins 1991-94 10. 5,275 Anthony Morelli 2004-07 11. Todd Blackledge 1980-82 12 4,812 1992, 94-96 Wally Richardson 13. 4,419 14. 3,710 Kevin Thompson 1996-99 15. 3,545 John Hufnagel 1970-72 SEASON PASSING YARDAGE 3,614 Trace McSorley 2016 1. 3,570 Trace McSorley 2. 2017 3. 3,271 Matt McGloin 2012 4. 3,192 Drew Allar 2024 5. 3,107 Sean Clifford 2021 Daryll Clark 6. 3,003 2009 7. 2,977 Christian Hackenberg 2014 8. 2,955 Christian Hackenberg 2013 9. 2,679 Kerry Collins 1994 10. 2,654 Sean Clifford 2019 GAME PASSING YARDAGE 1. 454 Christian Hackenberg vs. UCF 2014 2. 401 Sean Clifford vs. Villanova 2021 399 Zack Mills vs. Iowa 3. 2002 4. 398 Sean Clifford at Maryland 2019 5. 395 Matt McGloin vs. Indiana 2012 6. 391 Drew Allar at USC 2024 384 Trace McSorley vs. Wisconsin 2016 7. 8. 381 Trace McSorley at Michigan St. 2017 379 Michael Robinson vs. Wisconsin 2003 9. 10. 376 Trace McSorley vs. Michigan St. 2016 11. 371 C. Hackenberg vs. Boston Coll. 2014 371 Sean Clifford vs. Ohio State 2022 13. 366 Mike McQueary vs. Pittsburgh 1997 14. 363 Sean Clifford at Maryland 2021 15. 361 Sean Clifford at Ohio State 2021 16. 358 Todd Blackledge at Miami (Fla.) 1981 17. 353 Daryll Clark vs. Akron 2009 18. 352 Kerry Collins at Michigan State 1993 19. 342 Trace McSorley vs. Washington 2017 20. 341 Daryll Clark vs. Michigan State 2008 LONGEST PASS PLAYS 1. 95 Sean Clifford to Daniel George vs. Kent St., 2018 93 Trace McSorley to KJ Hamler vs. Ohio State, 2018 2. 3. 92 Bill Hess to Bob Higgins at Pittsburgh, 1919 4. 88 Sean Clifford to KeAndre Lambert-Smith vs. Utah, 20222 5. 86 Steve Joachim to Jim Scott at Navy, 1971 86 Sean Clifford to Jahan Dotson at Maryland, 2021 7. 85 Trace McSorley to Saquon Barkley vs. Georgia State, 2017 8. 83 Sean Clifford to KeAndre Lambert-Smith vs. Villanova, 2021 9. 82 Matt Knizner at Eric Hamilton vs. Pittsburgh, 1986 82 Kerry Collins to Freddie Scott vs. Rutgers, 1994 11. 80 Tom Sherman to Paul Johnson at Maryland, 1967 80 Doug Strang to Dean DiMidio vs. Alabama, 1983 vs. Michigan, 2008 80 Pat Devlin to Stephfon Green 80 Rob Bolden to Derek Moye vs. Illinois, 2010 80 Trace McSorley to Irvin Charles vs. Minnesota, 2016 16. 79 Lance Longeran to John Greene vs. Maryland, 1988 79 Kevin Thompson to Chafie Fields at Miami (Fla.), 1999 79 Daryll Clark to Chaz Powell vs. lowa, 2009 79 Christian Hackenberg to Geno Lewis vs. UCF, 2014 20. 78 Kevin Thompson to Chafie Fields at Purdue, 1999 21. 76 Chuck Burkhart to Tom Cherry at UCLA, 1968 76 John Hufnagel to Jimmy Scott at Boston Coll., 1972 76 Tom Shuman to Chuck Herd vs. West Virginia, 1973 24 75* John Andress to Dick Barvinchak at lowa, 1975 75 Tom Bill to David Daniels vs. Temple, 1989 75 Sean Clifford to Jahan Dotson vs. Illinois, 2020 75 Drew Allar to Tyler Warren vs. Ole Miss, 2023 *non-scoring play

RECORD WATCH

		U WAICH	
	G.	AME TD PASSES	
1.		Sacca vs. Georgia Tech	1991 2000
3.		iard Casey vs. La. Tech imes, Last:	2000
		w Allar at Maryland	2023
SE	ASON	TOUCHDOWN PA	SSES
1.	29	Trace McSorley	2016
2.	28	Trace McSorley	2017
3. 4.	25	Drew Allar Daryll Clark	2023 2009
4.	24 24	Matt McGloin	2009
	24	Sean Clifford	2022
8.	24 23	Drew Allar Sean Clifford	2024 2019
o. 9.	23	Todd Blackledge	1982
10.	21	Tony Sacca	1991
	21 21	Kerry Collins Sean Clifford	1994 2021
13.	20	Christian Hackenberg	2021
14.	19	Doug Strang	1983
	19 19	Anthony Morelli Daryll Clark	2007 2008
17.	18	Wally Richardson	1995
	18	Trace McSorley	2018
19.	17 17	Mike McQueary Zack Mills	1997 2002
	17	Michael Robinson	2002
		TOUCHDOWN PA	SSES
1.	86	Sean Clifford	2018-22
2. 3.	77 53	Trace McSorley Drew Allar 20	2015-18)22-pres.
4.	48	Christian Hackenberg	2013-15
5.	46	Matt McGloin	2009-12
6. 7.	43 41	Daryll Clark Todd Blackledge	2006-09 1980-82
	41	Tony Sacca	1988-91
10	41	Zack Mills	2001-04
10.	39	Kerry Collins	1991-94
	GAI	ME COMPLETIONS	5
1.	35	Matt McGloin vs. Northwe	
2	35	Sean Clifford at Ohio St	
3. 4.	34 33	Christian Hackenberg vs Wally Richardson vs. Wisc	
5.	32	Christian Hackenberg vs.	UCF 2014
	32 32	Trace McSorley vs. Washin Sean Clifford vs. Ohio S	
8.	31	Christian Hackenberg vs. Ohi	
	31	Trace McSorley at Iowa	
10.	30 30	Christian Hackenberg at Inc Drew Allar at USC	tiana 2013 2024
	SEAS	SON COMPLETION	IS
1.	284	Trace McSorley	2017
2.	270 270	Matt McGloin Christian Hackenberg	2012 2014
4.	261	Sean Clifford	2021
5.	250	Drew Allar	2024
6. 7.	234 233	Anthony Morelli Drew Allar	2007 2023
8.	232	Daryll Clark	2009
9. 10	231	Christian Hackenberg	2013
10. 11.	226 224	Sean Clifford Trace McSorley	2022 2016
12.	208	Anthony Morelli	2006
13.	193	Wally Richardson	1995
14.	192 192	Daryll Clark Christian Hackenberg	2008 2015
	192	Trace McSorley	2013
	070	EER COMPLETION	JC
1. 2.	833 720	Sean Clifford Trace McSorley	2018-22 2015-18
2. 3.	693	Christian Hackenberg	2013-18
4.	606	Zack Mills	2001-04
5. 6.	518 513	Drew Allar 20 Matt McGloin)23-pres. 2009-12
0. 7.	460	Anthony Morelli	2009-12
8.	444	Daryll Clark	2006-09
9. 10.	401 378	Tony Sacca Wally Richardson 19	1988-91 92, 94-96
10.	510	many menuruson 19	,

G	AME I	PASSING ATTEMPTS	SEA
1.	57	Sean Clifford vs. Maryland 2020	
2.	55	Christian Hackenberg at Indiana 2013	1.
3.	54	Kerry Collins at BYU 1992	2.
4.	52	Sean Clifford at Ohio State 2021	3.
5.	51	Rashard Casey vs. Iowa 2000	4.
-	51	Matt McGloin vs. Northwestern 2012	5.
7.	50	Christian Hackenberg vs. BC 2014	7
8.	49 49	Zack Mills vs. Purdue 2004 Christian Hackenberg vs. Ohio State 2014	7. 8.
10.	48	Wally Richardson vs. Wisconsin 1995	0.
	48	Matt McGloin vs. Ohio 2012	10.
	48	Trace McSorley at Iowa 2017	
SF		PASSING ATTEMPTS	CA
1. 2.	484 446	Christian Hackenberg 2014 Matt McGloin 2012	1.
2. 3.	440	Sean Clifford 2021	2.
4.	427	Trace McSorley 2017	3.
5.	402	Anthony Morelli 2007	
6.	392	Christian Hackenberg 2013	6.
7.	389	Drew Allar 2023	0.
8.	387	Trace McSorley 2016	8.
9. 10.	386 381	Anthony Morelli 2006 Daryll Clark 2009	9.
11.	371	Drew Allar 2024	
12.	361	Trace McSorley 2018	
13.	359	Christian Hackenberg 2015	0.7.7
14.	351	Sean Clifford 2022	SEAS
15.	335	Wally Richardson 1995	
			1.
CA	REER	PASSING ATTEMPTS	2.
1.	1,356	Sean Clifford 2018-22	3. 4.
2.	1,235	Christian Hackenberg 2013-15	4. 5.
3.	1,215	Trace McSorley 2015-18	5. 6.
4.	1,082	Zack Mills 2001-04	7.
5. 6.	894 824	Matt McGloin 2009-12 Tony Sacca 1988-91	
7.	821	Anthony Morelli 2004-07	9.
8.	820	Drew Allar 2022-pres.	
9.	738	Daryll Clark 2006-09	0 7 11
10.	692	Wally Richardson 1992, 94-96	CAR
11.	664	Chuck Fusina 1975-78	
12. 13.	658 657	Todd Blackledge 1980-82	1.
15. 14.	547	Kerry Collins 1991-94 John Shaffer 1983-86	2.
15.	505	Michael Robinson 2002-05	3. 4.
			4. 5.
S	EASO	N COMPLETION PCT.	6.
		(Min. 100 attempts)	7.
1.	.674 (2	250-371) Drew Allar 2024	8.
2.	.667 (1	76-264) Kerry Collins 1994	9. 10
3.	.665 (2	224-387) Trace McSorley 2017	10.
4.		26-351) Sean Clifford 2022	SEA
5.		36-136) John Hufnagel 1971	JLA
6. 7.		192-321) Daryll Clark 2009 61-429) Sean Clifford 2021	
8.		61-429) Sean Clifford 2021 52-251) Sean Clifford 2020	1.
9.		270-446) Matt McGloin 2012	2. 3.
10.	.599 (2	233-389) Drew Allar 2023	J. 4.
11.		192-321) Daryll Clark 2008	5.
12.		192-361) Trace McSorley 2018	6.
13. 14.		89-319) Sean Clifford 2019 231-392) C. Hackenberg 2013	7.
14.		234-402) Anthony Morelli 2007	8.
16.		112-193) Rob Bolden 2010	9. 10.
17.		224–387) Trace McSorley 2016	
18.	.579 (1	169-292) Tony Sacca 1991	
19.		155-268) Zack Mills 2004	CAR
20.	.577 (1	142-246) Chuck Fusina 1977	1.
	πρττ	ם רחאסו בידוחאז הריד	1. 2.
L		R COMPLETION PCT. (Min. 200 attempts)	3.
			4.
1.		518-820) Drew Allar 2022-pres.	-
2. 3.		33-1356) Sean Clifford 2018-22 144-738) Daryll Clark 2006-09	6.
э. 4.		720-1215)Trace McSorley 2015-18	7. 8.
5.		513-894) Matt McGloin 2009-12	o. 9.
6.		870-657) Kerry Collins 1991-94	10.
7.		693-1235)C. Hackenberg 2013-14	
8.		506-1082)Zack Mills 2001-04	
9. 10.		460-821) Anthony Morelli 2004-07 871-664) Chuck Fusina 1975-78	
10.	נ) דנו.		

SE/	ISUN	YARDS PER A	TTEMPT	SE	ASON	PASSING EFFI	CIENCY
		(Min. 100 attempts)				(Min. 100 attempts)	
1.	10.1	Kerry Collins	1994	1.	172.9		1994
2.	9.4	John Hufnagel	1972	2.	157.2		2024
3.	9.3	Trace McSorley	2016	3.	156.9		2016
4.	9.0	Chuck Fusina	1977	4.	153.7		2017
5.	8.7	John Hufnagel	1971	5.	151.8		1971
_	8.7	Mike McQueary	1997	6.	150.5		2022
7.	8.6	Drew Allar	2024	7.	149.8		1991
8.	8.5	Tom Shuman	1973	8.	148.5		2019
	8.5	Tony Sacca	1991	9.	148.0		1972
0.	8.4	Trace McSorley	2017	10.	146.4	Chuck Fusina	1977
CAI		YARDS PER A (Min. 200 attempts)	TTEMPT	CA	REER	PASSING EFFI (Min. 200 attempts)	CIENCY
1.	8.9	Mike McQueary	1995-97	1.	145.6	Mike McQueary	1994-97
2.	8.7	John Hufnagel	1970-72	2.	145.5	5 Drew Allar	2022-pres.
3.	8.1	Chuck Fusina	1975-78	3.	144.5	Trace McSorley	2015-18
	8.1	Kerry Collins	1991-94	4.	143.8	Sean Clifford	2018-22
	8.1	Trace McSorley	2015-18	5.	140.8	John Hufnagel	1970-72
6.	7.9	Tom Shuman	1972-74	6.	140.4	Daryll Clark	2006-09
	7.9	Sean Clifford	2018-22	7.	137.3	Kerry Collins	1991-94
8.	7.8	Daryll Clark	2005-09	8.	132.7	Chuck Fusina	1975-78
9.	7.5	Tom Sherman	1965-67	9.	128.3	Matt McGloin	2009-12
	7.5	Kevin Thompson	1996-98	10.	128.0	Tom Shuman	1972-74
	7.5	Drew Allar	2022-pres.				
EAS		ARDS PER CON	MPLETION	SE	ASU	N INTERCEPTIC (Min. 100 attempts)	JN PCT.
		(Min. 100 attempts)		1.	0.26	Drew Allar	2023
1.	17.7	John Hufnagel	1972	2.	1.12	Matt McGloin	2012
2.	16.6	Tom Shuman	1973	3.	1.46	Kerry Collins	1992
3.	16.1	Trace McSorley	2016	4.	1.67	Christian Hackenbe	
J. 4.	15.6	Chuck Fusina	1977	т. 5.	1.71	Tony Sacca	19 2013
5.	15.5	Tom Sherman	1967	5. 6.	1.79	Wally Richardson	1995
5. 6.	15.3	Tony Sacca	1907	0. 7.	1.86	Daryll Clark	2008
o. 7.				7. 8.	1.00 1.89	Drew Allar	2008 2024
1.	15.2	Kerry Collins	1994				
~	15.2	Tony Sacca	1988	9.	1.94	John Sacca	1992
9. 	15.1 12.8	Mike McQueary Drew Allar	1997 2024		1.94	Trace McSorley	2018
					BEEF	R INTERCEPTIC	
T D I	FR V	ARDS PER CON	IDI ETTON		11 (나나)	(Min. 200 attempts)	JN F 61.
лц							
		(Min. 200 attempts)	VIFLETION	1.	1.10		2022-pres.
1		(Min. 200 attempts)		1.	1.10	Drew Allar	2022-pres. 1992-94-96
1. 2	16.0	(Min. 200 attempts) Mike McQueary	1995-97	2.	2.02	Drew Allar Wally Richardson	1992, 94-96
2.	16.0 15.9	<i>(Min. 200 attempts)</i> Mike McQueary Tom Sherman	1995-97 1965-67	2. 3.	2.02 2.06	Drew Allar Wally Richardson Trace McSorley	1992, 94-96 2015-18
2. 3.	16.0 15.9 15.8	(Min. 200 attempts) Mike McQueary Tom Sherman John Hufnagel	1995-97 1965-67 1970-72	2. 3. 4.	2.02 2.06 2.10	Drew Allar Wally Richardson Trace McSorley Matt McGloin	1992, 94-96 2015-18 2009-12
2. 3. 4.	16.0 15.9 15.8 15.4	(Min. 200 attempts) Mike McQueary Tom Sherman John Hufnagel Tom Shuman	1995-97 1965-67 1970-72 1972-74	2. 3. 4. 5.	2.02 2.06 2.10 2.14	Drew Allar Wally Richardson Trace McSorley Matt McGloin Anthony Morelli	1992, 94-96 2015-18 2009-12 2004-07
2. 3. 4. 5.	16.0 15.9 15.8 15.4 14.7	(Min. 200 attempts) Mike McQueary Tom Sherman John Hufnagel Tom Shuman Doug Strang	1995-97 1965-67 1970-72 1972-74 1981-84	2. 3. 4. 5. 6.	2.02 2.06 2.10 2.14 2.17	Drew Allar Wally Richardson Trace McSorley Matt McGloin Anthony Morelli Daryll Clark	1992, 94-96 2015-18 2009-12 2004-07 2006-09
2. 3. 4. 5. 6.	16.0 15.9 15.8 15.4 14.7 14.6	(Min. 200 attempts) Mike McQueary Tom Sherman John Hufnagel Tom Shuman Doug Strang Tony Sacca	1995-97 1965-67 1970-72 1972-74 1981-84 1988-91	2. 3. 4. 5. 6. 7.	2.02 2.06 2.10 2.14 2.17 2.29	Drew Allar Wally Richardson Trace McSorley Matt McGloin Anthony Morelli Daryll Clark Sean Clifford	1992, 94-96 2015-18 2009-12 2004-07 2006-09 2018-22
2. 3. 4. 5. 6. 7.	16.0 15.9 15.8 15.4 14.7 14.6 14.5	(Min. 200 attempts) Mike McQueary Tom Sherman John Hufnagel Tom Shuman Doug Strang Tony Sacca Chuck Fusina	1995-97 1965-67 1970-72 1972-74 1981-84 1988-91 1975-78	2. 3. 4. 5. 6.	2.02 2.06 2.10 2.14 2.17 2.29 2.31	Drew Allar Wally Richardson Trace McSorley Matt McGloin Anthony Morelli Daryll Clark Sean Clifford John Sacca	1992, 94-96 2015-18 2009-12 2004-07 2006-09 2018-22 1992-93
2. 3. 4. 5. 6. 7. 8.	16.0 15.9 15.8 15.4 14.7 14.6 14.5 14.3	(Min. 200 attempts) Mike McQueary Tom Sherman John Hufnagel Tom Shuman Doug Strang Tony Sacca Chuck Fusina Kerry Collins	1995-97 1965-67 1970-72 1972-74 1981-84 1988-91 1975-78 1991-94	2. 3. 4. 5. 6. 7. 8.	2.02 2.06 2.10 2.14 2.17 2.29 2.31 2.31	Drew Allar Wally Richardson Trace McSorley Matt McGloin Anthony Morelli Daryll Clark Sean Clifford John Sacca Anthony Morelli	1992, 94-96 2015-18 2009-12 2004-07 2006-09 2018-22 1992-93 2004-07
2. 3. 4. 5. 6. 7. 8. 9.	16.0 15.9 15.8 15.4 14.7 14.6 14.5 14.3 14.2	(Min. 200 attempts) Mike McQueary Tom Sherman John Hufnagel Tom Shuman Doug Strang Tony Sacca Chuck Fusina Kerry Collins Michael Robinson	1995-97 1965-67 1970-72 1972-74 1981-84 1988-91 1975-78 1991-94 2002-05	2. 3. 4. 5. 6. 7.	2.02 2.06 2.10 2.14 2.17 2.29 2.31	Drew Allar Wally Richardson Trace McSorley Matt McGloin Anthony Morelli Daryll Clark Sean Clifford John Sacca	1992, 94-96 2015-18 2009-12 2004-07 2006-09 2018-22 1992-93 2004-07
2. 3. 4. 5. 6. 7. 8.	16.0 15.9 15.8 15.4 14.7 14.6 14.5 14.3	(Min. 200 attempts) Mike McQueary Tom Sherman John Hufnagel Tom Shuman Doug Strang Tony Sacca Chuck Fusina Kerry Collins	1995-97 1965-67 1970-72 1972-74 1981-84 1988-91 1975-78 1991-94	2. 3. 4. 5. 6. 7. 8. 10.	2.02 2.06 2.10 2.14 2.17 2.29 2.31 2.31 2.51	Drew Allar Wally Richardson Trace McSorley Matt McGloin Anthony Morelli Daryll Clark Sean Clifford John Sacca Anthony Morelli Christian Hackenbe	1992, 94-96 2015-18 2009-12 2004-07 2006-09 2018-22 1992-93 2004-07 rg 2013-15
2. 3. 4. 5. 6. 7. 8. 9. 0.	16.0 15.9 15.8 15.4 14.7 14.6 14.5 14.3 14.2 14.2	(Min. 200 attempts) Mike McQueary Tom Sherman John Hufnagel Tom Shuman Doug Strang Tony Sacca Chuck Fusina Kerry Collins Michael Robinson Tom Bill	1995-97 1965-67 1970-72 1972-74 1981-84 1988-91 1975-78 1991-94 2002-05 1987-90	2. 3. 4. 5. 6. 7. 8. 10.	2.02 2.06 2.10 2.14 2.17 2.29 2.31 2.31 2.51	Drew Allar Wally Richardson Trace McSorley Matt McGloin Anthony Morelli Daryll Clark Sean Clifford John Sacca Anthony Morelli Christian Hackenbe WINNING PERC	1992, 94-96 2015-18 2009-12 2004-07 2006-09 2018-22 1992-93 2004-07 rg 2013-15 EENTAGE
2. 3. 4. 5. 6. 7. 8. 9. 0.	16.0 15.9 15.8 15.4 14.7 14.6 14.5 14.3 14.2 14.2 50N T	(Min. 200 attempts) Mike McQueary Tom Sherman John Hufnagel Tom Shuman Doug Strang Tony Sacca Chuck Fusina Kerry Collins Michael Robinson	1995-97 1965-67 1970-72 1972-74 1981-84 1988-91 1975-78 1991-94 2002-05 1987-90	2. 3. 4. 5. 6. 7. 8. 10.	2.02 2.06 2.10 2.14 2.17 2.29 2.31 2.31 2.51	Drew Allar Wally Richardson Trace McSorley Matt McGloin Anthony Morelli Daryll Clark Sean Clifford John Sacca Anthony Morelli Christian Hackenbe	1992, 94-96 2015-18 2009-12 2004-07 2006-09 2018-22 1992-93 2004-07 rg 2013-15 EENTAGE
2. 3. 4. 5. 6. 7. 8. 9. 0.	16.0 15.9 15.8 15.4 14.7 14.6 14.5 14.3 14.2 14.2 50N T	(Min. 200 attempts) Mike McQueary Tom Sherman John Hufnagel Tom Shuman Doug Strang Tony Sacca Chuck Fusina Kerry Collins Michael Robinson Tom Bill	1995-97 1965-67 1970-72 1972-74 1981-84 1988-91 1975-78 1991-94 2002-05 1987-90	2. 3. 4. 5. 6. 7. 8. 10.	2.02 2.06 2.10 2.14 2.17 2.29 2.31 2.31 2.51 REER 1 AS	Drew Allar Wally Richardson Trace McSorley Matt McGloin Anthony Morelli Daryll Clark Sean Clifford John Sacca Anthony Morelli Christian Hackenbe WINNING PERCE A STARTING C	1992, 94-96 2015-18 2009-12 2004-07 2006-09 2018-22 1992-93 2004-07 rg 2013-15 EENTAGE 2B
2. 3. 4. 5. 6. 7. 8. 9. 0. EA	16.0 15.9 15.8 15.4 14.7 14.6 14.5 14.3 14.2 14.2 SON T	(Min. 200 attempts) Mike McQueary Tom Sherman John Hufnagel Tom Shuman Doug Strang Tony Sacca Chuck Fusina Kerry Collins Michael Robinson Tom Bill CUICHDOWN F (Min. 100 attempts)	1995-97 1965-67 1970-72 1972-74 1981-84 1988-91 1975-78 1991-94 2002-05 1987-90 PASS PCT.	2. 3. 4. 5. 6. 7. 8. 10. CAF	2.02 2.06 2.10 2.14 2.17 2.29 2.31 2.31 2.51 REER 1 AS	Drew Allar Wally Richardson Trace McSorley Matt McGloin Anthony Morelli Daryll Clark Sean Clifford John Sacca Anthony Morelli Christian Hackenbe WINNING PERC A STARTING C (minimum 10 starts) 22-0-0 Chuck Burkha	1992, 94-96 2015-18 2009-12 2004-07 2006-09 2018-22 1992-93 2004-07 rg 2013-15 CENTAGE 20 20 20 20 20 20 20 20 20 20 20 20 20
2. 3. 4. 5. 6. 7. 8. 9. 0. EA	16.0 15.9 15.8 15.4 14.7 14.6 14.5 14.3 14.2 14.2 SON T 8.08 7.95	(Min. 200 attempts) Mike McQueary Tom Sherman John Hufnagel Tom Shuman Doug Strang Tony Sacca Chuck Fusina Kerry Collins Michael Robinson Tom Bill CUUCHDOWN F (Min. 100 attempts) Tom Shuman Kerry Collins	1995-97 1965-67 1970-72 1972-74 1981-84 1988-91 1975-78 1991-94 2002-05 1987-90 PASS PCT. 1973 1994	2. 3. 4. 5. 6. 7. 8. 10. CAF	2.02 2.06 2.10 2.14 2.17 2.29 2.31 2.31 2.51 REER 1 AS 1.000 .962	Drew Allar Wally Richardson Trace McSorley Matt McGloin Anthony Morelli Daryll Clark Sean Clifford John Sacca Anthony Morelli Christian Hackenbe WINNING PERC A STARTING C (minimum 10 starts) 22-00 Chuck Burkha 25-1-0 John Shaffer	1992, 94-96 2015-18 2009-12 2004-07 2006-09 2018-22 1992-93 2004-07 rg 2013-15 CENTAGE 20 20 2013-15 CENTAGE 20 20 20 20 20 20 20 20 20 20 20 20 20
2. 3. 4. 5. 6. 7. 8. 9. 0. EA: 1. 2.	16.0 15.9 15.8 15.4 14.7 14.6 14.5 14.3 14.2 14.2 SON T 8.08 7.95 7.85	(Min. 200 attempts) Mike McQueary Tom Sherman John Hufnagel Tom Shuman Doug Strang Tony Sacca Chuck Fusina Kerry Collins Michael Robinson Tom Bill CUJCHDOWN F (Min. 100 attempts) Tom Shuman Kerry Collins Kervin Thompson	1995-97 1965-67 1970-72 1972-74 1981-84 1988-91 1975-78 1991-94 2002-05 1987-90 PASS PCT. 1973 1994 1999	2. 3. 4. 5. 6. 7. 8. 10. CAF 1. 2. 3.	2.02 2.06 2.10 2.14 2.17 2.29 2.31 2.31 2.51 REER 1 AS 1.000 .962 .917	Drew Allar Wally Richardson Trace McSorley Matt McGloin Anthony Morelli Daryll Clark Sean Clifford John Sacca Anthony Morelli Christian Hackenbe WINNING PERC A STARTING C (minimum 10 starts) 22-0-0 Chuck Burkha 25-1-0 John Shaffer 22-2-0 Tom Shuman	1992, 94-96 2015-18 2009-12 2004-07 2006-09 2018-22 1992-93 2004-07 rg 2013-15 EENTAGE 2B art 1968-69 1984-86 1972-74
2. 3. 4. 5. 6. 7. 8. 9. 0. EA: 1. 2. 3. 4.	16.0 15.9 15.8 15.4 14.7 14.6 14.5 14.3 14.2 14.2 SON T 8.08 7.95 7.85 7.53	(Min. 200 attempts) Mike McQueary Tom Sherman John Hufnagel Tom Shuman Doug Strang Tony Sacca Chuck Fusina Kerry Collins Michael Robinson Tom Bill CULCHIDOWN E (Min. 100 attempts) Tom Shuman Kerry Collins Kevin Thompson Todd Blackledge	1995-97 1965-67 1970-72 1972-74 1981-84 1988-91 1975-78 1991-94 2002-05 1987-90 PASS PCT. 1973 1994 1999 1982	2. 3. 4. 5. 6. 7. 8. 10. CAF 1. 2. 3. 4.	2.02 2.06 2.10 2.14 2.17 2.29 2.31 2.31 2.51 REER 1 AS 1.000 .962 .917 .897	Drew Allar Wally Richardson Trace McSorley Matt McGloin Anthony Morelli Daryll Clark Sean Clifford John Sacca Anthony Morelli Christian Hackenbe WINNING PERC A STARTING C (minimum 10 starts) 22-00 Chuck Burkha 25-1-0 John Shaffer 22-20 Tom Shuman	1992, 94-96 2015-18 2009-12 2004-07 2006-09 2018-22 1992-93 2004-07 rg 2013-15 EENTAGE 2B art 1968-69 1984-86 1972-74 el 1970-72
2. 3. 4. 5. 6. 7. 8. 9. 0. EA 1. 2. 3. 4. 5.	16.0 15.9 15.8 15.4 14.7 14.6 14.5 14.3 14.2 14.2 SON T 8.08 7.95 7.85 7.53 7.49	(Min. 200 attempts) Mike McQueary Tom Sherman John Hufnagel Tom Shuman Doug Strang Tony Sacca Chuck Fusina Kerry Collins Michael Robinson Tom Bill CULCHDOWN F (Min. 100 attempts) Tom Shuman Kerry Collins Kevin Thompson Todd Blackledge Trace McSorley	1995-97 1965-67 1970-72 1972-74 1981-84 1988-91 1975-78 1991-94 2002-05 1987-90 PASS PCT. 1973 1994 1999 1982 2016	2. 3. 4. 5. 6. 7. 8. 10. CAF 1. 2. 3. 4. 5.	2.02 2.06 2.10 2.14 2.17 2.29 2.31 2.31 2.51 REER 1 AS 1.000 .962 .917 .897 .879	Drew Allar Wally Richardson Trace McSorley Matt McGloin Anthony Morelli Daryll Clark Sean Clifford John Sacca Anthony Morelli Christian Hackenbe WINNING PERC A STARTING C (minimum 10 starts) 22-0-0 Chuck Burkha 25-1-0 John Shaffer 22-2-0 Tom Shaffer 22-2-0 John Hufnagg 26-3-0 John Hufnagg 29-4-0 Todd Blacklec	1992, 94-96 2015-18 2009-12 2004-07 2006-09 2018-22 1992-93 2004-07 g 2013-15 EENTAGE 2013-15 EENTAGE 2013-15 EENTAGE 2014 1984-86 1984-86 1984-86 1984-86 1984-82
2. 3. 4. 5. 6. 7. 8. 9. 0. EA 5. 6.	16.0 15.9 15.8 15.4 14.7 14.6 14.5 14.3 14.2 14.2 SON T 8.08 7.95 7.85 7.53 7.49 7.41	(Min. 200 attempts) Mike McQueary Tom Sherman John Hufnagel Tom Shuman Doug Strang Tony Sacca Chuck Fusina Kerry Collins Michael Robinson Tom Bill CUUCHDOWN F (Min. 100 attempts) Tom Shuman Kery Collins Kevin Thompson Tode Blackledge Trace McSorley Pete Liske	1995-97 1965-67 1970-72 1972-74 1981-84 1988-91 1975-78 1991-94 2002-05 1987-90 PASS PCT. 1973 1994 1999 1982 2016 1962	2. 3. 4. 5. 6. 7. 8. 10. CAF 1. 2. 3. 4. 5. 6.	2.02 2.06 2.10 2.14 2.17 2.29 2.31 2.31 2.51 REER 1 	Drew Allar Wally Richardson Trace McSorley Matt McGloin Anthony Morelli Daryll Clark Sean Clifford John Sacca Anthony Morelli Christian Hackenbe WINNING PERC S A STARTING C (minimum 10 starts) 22-0-0 Chuck Burkha 25-1-0 John Shaffer 22-2-0 Tom Shuman 26-3-0 John Hufmage 29-4-0 Todd Blacklee 27-4-0 Chuck Fusina	1992, 94-96 2015-18 2009-12 2004-07 2006-09 2018-22 1992-93 2004-07 rg 2013-15 CENTAGE 20 DENTAGE 20 DENTAGE 1984-86 1972-74 el 1970-72 ige 1980-82 1976-78
2. 3. 4. 5. 6. 7. 8. 9. 0. EA: 1. 2. 3. 4. 5. 6. 7.	16.0 15.9 15.8 15.4 14.7 14.5 14.3 14.2 14.2 14.2 14.2 14.2 50N T 8.08 7.95 7.85 7.53 7.49 7.41 7.35	(Min. 200 attempts) Mike McQueary Tom Sherman John Hufnagel Tom Shuman Doug Strang Tony Sacca Chuck Fusina Kerry Collins Michael Robinson Tom Bill CUUCHDOWN F (Min. 100 attempts) Tom Shuman Kerry Collins Kevin Thompson Tod Blackledge Trace McSorley John Hufnagel	1995-97 1965-67 1970-72 1972-74 1981-84 1988-91 1975-78 1991-94 2002-05 1987-90 PASS PCT. 1973 1994 1999 1982 2016 1962 1971	2. 3. 4. 5. 6. 7. 8. 10. CAF 1. 2. 3. 4. 5. 6. 7.	2.02 2.06 2.10 2.14 2.29 2.31 2.51 EEER 1.000 .962 .917 .879 .871 .846	Drew Allar Wally Richardson Trace McSorley Matt McGloin Anthony Morelli Daryll Clark Sean Clifford John Sacca Anthony Morelli Christian Hackenbe WINNING PERC A STARTING C (minimum 10 starts) 22-0-0 Chuck Burkha 25-1-0 John Shaffer 22-2-0 Tom Shuman 26-3-0 John Hufnagy 29-4-0 Todd Blacklec 27-4-0 Chuck Fusina 22-4-0 Daryll Clark	1992, 94-96 2015-18 2009-12 2004-07 2006-09 2018-22 1992-93 2004-07 rg 2013-15 CENTAGE 2013-15 CENTAGE 2013-15 CENTAGE 2013-15 CENTAGE 2013-15 CENTAGE 2014-07 1984-86 1972-74 el 1970-72 2016-09
2. 3. 4. 5. 6. 7. 8. 9. 0. EA 1. 2. 3. 4. 5. 6. 7. 8. 9. 0. EA	16.0 15.9 15.8 15.4 14.7 14.6 14.3 14.2 14.2 14.2 14.2 50N T 8.08 7.95 7.35 7.39 7.41 7.35 7.34	(Min. 200 attempts) Mike McQueary Tom Sherman John Hufnagel Tom Shuman Doug Strang Tony Sacca Chuck Fusina Kerry Collins Michael Robinson Tom Bill COUCHDOWN I (Min. 100 attempts) Tom Shuman Kerry Collins Kevin Thompson Todd Blackledge Trace McSorley Pete Liske John Hufnagel Doug Strang	1995-97 1965-67 1970-72 1972-74 1981-84 1988-91 1975-78 1991-94 2002-05 1987-90 PASS PCT. 1973 1994 1999 1982 2016 1962 1971 1983	2. 3. 4. 5. 6. 7. 8. 10. CAF 1. 2. 3. 4. 5. 6. 7. 8.	2.02 2.06 2.10 2.14 2.17 2.29 2.31 2.31 2.51 EEER 1 .000 .962 .917 .879 .879 .879 .871 .846 .821	Drew Allar Wally Richardson Trace McSorley Matt McGloin Anthony Morelli Daryll Clark Sean Clifford John Sacca Anthony Morelli Christian Hackenbe WINNING PERC 5 A STARTING C (minimum 10 starts) 22-00 Chuck Burkha 25-10 John Shaffer 22-20 Tom Shuman 26-30 John Hufnagg 29-4-0 Todd Blacklec 27-4-0 Chuck Fusina 22-40 Daryll Clark 23-50 Drew Allar	1992, 94-96 2015-18 2009-12 2004-07 2006-09 2018-22 1992-93 2004-07 rg 2013-15 EENTAGE 2013-15 EENTAGE 1984-86 1972-74 el 1970-72 ige 1980-82 1976-78 2006-09 2022-pres.
2. 3. 4. 5. 6. 7. 8. 9. 0. EA 1. 2. 3. 4. 5. 6. 7. 8. 9. 0. EA	16.0 15.9 15.8 15.4 14.7 14.6 14.5 14.3 14.2 14.2 14.2 50N T 8.08 7.95 7.53 7.49 7.41 7.34 7.34 7.21	(Min. 200 attempts) Mike McQueary Tom Sherman John Hufnagel Tom Shuman Doug Strang Tony Sacca Chuck Fusina Kerry Collins Michael Robinson Tom Bill CULCHDOWN F (Min. 100 attempts) Tom Shuman Kerry Collins Kevin Thompson Todd Blackledge Trace McSorley Pete Liske John Hufnagel Doug Strang Sean Clifford	1995-97 1965-67 1970-72 1972-74 1981-84 1988-91 1975-78 1991-94 2002-05 1987-90 PASS PCT. 1973 1994 1999 1982 2016 1962 1971 1983 2019	2. 3. 4. 5. 6. 7. 8. 10. CAF 1. 2. 3. 4. 5. 6. 7.	2.02 2.06 2.10 2.14 2.29 2.31 2.51 2.51 2.51 2.51 4.52 4.52 4.53 4.54 4.54 4.54 4.54 4.54 4.54 4.54	Drew Allar Wally Richardson Trace McSorley Matt McGloin Anthony Morelli Daryll Clark Sean Clifford John Sacca Anthony Morelli Christian Hackenbe WINNING PERC A STARTING C (minimum 10 starts) 22-0-0 Chuck Burkha 25-1-0 John Shaffer 22-2-0 Tom Shuman 26-3-0 John Hufnag 26-3-0 John Hufnag 29-4-0 Todd Blacklec 27-4-0 Chuck Fusina 22-5-0 Drew Allar 21-5-0 Kerry Collins	1992, 94-96 2015-18 2009-12 2004-07 2006-09 2018-22 1992-93 2004-07 g 2013-15 EENTAGE 2004-07 g 2013-15 EENTAGE 2004-07 g 2013-15 EENTAGE 2004-07 1988-86 1972-74 el 1970-72 dge 1980-82 1976-78 2006-09 2022-pres. 1994-97
2. 3. 4. 5. 6. 7. 8. 9. 0. EA 1. 2. 3. 4. 5. 6. 7. 8. 9. 0. EA	16.0 15.9 15.8 15.4 14.7 14.6 14.3 14.2 14.2 14.2 14.2 50N T 8.08 7.95 7.35 7.39 7.41 7.35 7.34	(Min. 200 attempts) Mike McQueary Tom Sherman John Hufnagel Tom Shuman Doug Strang Tony Sacca Chuck Fusina Kerry Collins Michael Robinson Tom Bill COUCHDOWN I (Min. 100 attempts) Tom Shuman Kerry Collins Kevin Thompson Todd Blackledge Trace McSorley Pete Liske John Hufnagel Doug Strang	1995-97 1965-67 1970-72 1972-74 1981-84 1988-91 1975-78 1991-94 2002-05 1987-90 PASS PCT. 1973 1994 1999 1982 2016 1962 1971 1983	2. 3. 4. 5. 6. 7. 8. 10. CAF 1. 2. 3. 4. 5. 6. 7. 8.	2.02 2.06 2.10 2.14 2.17 2.29 2.31 2.31 2.51 EEER 1 .000 .962 .917 .879 .879 .879 .871 .846 .821	Drew Allar Wally Richardson Trace McSorley Matt McGloin Anthony Morelli Daryll Clark Sean Clifford John Sacca Anthony Morelli Christian Hackenbe WINNING PERC A STARTING C (minimum 10 starts) 22-0-0 Chuck Burkha 25-1-0 John Shaffer 22-2-0 Tom Shuman 26-3-0 John Hufnag 26-3-0 John Hufnag 29-4-0 Todd Blacklec 27-4-0 Chuck Fusina 22-5-0 Drew Allar 21-5-0 Kerry Collins	1992, 94-96 2015-18 2009-12 2004-07 2006-09 2018-22 1992-93 2004-07 rg 2013-15 EENTAGE 2013-15 EENTAGE 1984-86 1972-74 el 1970-72 ige 1980-82 1976-78 2006-09 2022-pres.
2. 3. 4. 5. 6. 7. 8. 9. 0. EA : 5. 6. 7. 8. 9. 0. : 5. 6. 7. 8. 9. 0. : 5. 6. 7. 8. 9. 0. : 5. 6. 7. 8. 9. 0. 7. 8. 9. 0. 7. 8. 9. 0. 7. 8. 9. 0. 7. 8. 9. 0. 7. 8. 9. 0. 7. 8. 9. 0. 7. 8. 9. 0. 7. 8. 9. 0. 7. 8. 9. 0. 7. 8. 9. 0. 7. 8. 9. 0. 7. 8. 9. 0. 7. 8. 9. 0. 7. 8. 9. 0. 7. 8. 9. 9. 7. 8. 9. 9. 7. 7. 8. 9. 9. 7. 8. 9. 9. 7. 8. 9. 9. 7. 8. 9. 9. 7. 7. 8. 9. 9. 7. 8. 9. 9. 7. 8. 9. 9. 7. 7. 8. 9. 7. 7. 8. 9. 9. 7. 7. 7. 7. 7. 8. 9. 9. 7. 7. 7. 7. 7. 7. 7. 7. 7. 7. 7. 7. 7.	16.0 15.9 15.8 15.4 14.7 14.6 14.5 14.3 14.2 14.2 14.2 50N T 8.08 7.95 7.85 7.33 7.49 7.41 7.35 7.34 7.21 7.19 6.47	(Min. 200 attempts) Mike McQueary Tom Sherman John Hufnagel Tom Shuman Doug Strang Tony Sacca Chuck Fusina Kerry Collins Michael Robinson Tom Bill CULCHDOWN F (Min. 100 attempts) Tom Shuman Kerry Collins Kevin Thompson Tod Blackledge Trace McSorley Pete Liske John Hufnagel Doug Strang Sean Clifford Tony Sacca Drew Allar	1995-97 1965-67 1970-72 1972-74 1981-84 1988-91 1975-78 1991-94 2002-05 1987-90 PASS PCT. 1973 1994 1999 1982 2016 1962 1971 1983 2019 1991 2024	2. 3. 4. 5. 6. 7. 8. 10. CAF 1. 2. 3. 4. 5. 6. 7. 8. 9.	2.02 2.06 2.10 2.14 2.17 2.29 2.31 2.31 2.31 2.51 HEER 1 AS 1.000 .962 .917 .897 .879 .871 .846 .821 8.808 .808	Drew Allar Wally Richardson Trace McSorley Matt McGloin Anthony Morelli Daryll Clark Sean Clifford John Sacca Anthony Morelli Christian Hackenbe WINNING PERC A STARTING C (minimum 10 starts) 22-0-0 Chuck Burkha 25-1-0 John Shaffer 22-2-0 Tom Shuman 26-3-0 John Hufnag 26-3-0 John Hufnag 29-4-0 Todd Blacklec 27-4-0 Chuck Fusina 22-5-0 Drew Allar 21-5-0 Kerry Collins	1992, 94-96 2015-18 2009-12 2004-07 2006-09 2018-22 1992-93 2004-07 rg 2013-15 EENTAGE 20 2013-15 EENTAGE 20 1984-86 1972-74 el 1970-72 1972-78 2006-09 2022-pres. 1994-97 on 1992, 94-96
2. 3. 4. 5. 6. 7. 8. 9. 0. EA 1. 2. 3. 4. 5. 6. 7. 8. 9. 0. AR	16.0 15.9 15.8 15.4 14.7 14.6 14.5 14.3 14.2 14.2 50N T 8.08 7.85 7.85 7.34 7.53 7.34 7.51 7.34 7.21 7.19 6.47	(Min. 200 attempts) Mike McQueary Tom Sherman John Hufnagel Tom Shuman Doug Strang Tony Sacca Chuck Fusina Kerry Collins Michael Robinson Tom Bill COUCHDOWN F (Min. 100 attempts) Tom Shuman Keryi Ollins Kevin Thompson Tod Blackledge Trace McSorley Pete Liske John Hufnagel Doug Strang Sean Clifford Tony Sacca Drew Allar COUCHDOWN F	1995-97 1965-67 1970-72 1972-74 1981-84 1988-91 1975-78 1991-94 2002-05 1987-90 PASS PCT. 1973 1994 1999 1982 2016 1962 1971 1983 2019 1991 2024 PASS PCT.	2. 3. 4. 5. 6. 7. 8. 10. CAF 1. 2. 3. 4. 5. 6. 7. 8. 9.	2.02 2.06 2.10 2.14 2.17 2.29 2.31 2.31 2.31 2.31 2.31 2.31 2.51 HEER 1 AS 808 .879 .871 .846 .808 .808 .808 5	Drew Allar Wally Richardson Trace McSorley Matt McGloin Anthony Morelli Daryll Clark Sean Clifford John Sacca Anthony Morelli Christian Hackenbe WINNING PERC S A STARTING C (minimum 10 starts) 22-0-0 Chuck Burkha 25-1-0 John Shaffer 22-2-0 Tom Shuman 26-3-0 John Hufmage 29-4-0 Todd Blacklee 27-4-0 Chuck Fusina 29-4-0 Todd Blacklee 27-4-0 Chuck Fusina 29-4-0 Todd Blacklee 27-4-0 Chuck Fusina 21-5-0 Kerry Collins 21-5-0 Wally Richards 200-YD. PASSIN Trace McSorley	1992, 94-96 2015-18 2009-12 2004-07 2006-09 2018-22 1992-93 2004-07 rg 2013-15 EENTAGE 2013-15 EENTAGE 2014 1984-86 1984-86 1984-86 1984-86 1984-87 1972-74 el 1970-72 1976-78 2006-09 2022-pres. 1994-97 on 1992, 94-96 G GAMES 2016
2. 3. 4. 5. 6. 7. 8. 9. 0. EA 1. 2. 3. 4. 5. 6. 7. 8. 9. 0. AR 1.	16.0 15.9 15.8 15.4 14.7 14.6 14.5 14.3 14.2 14.2 14.2 14.2 14.2 14.2 14.2 14.2	(Min. 200 attempts) Mike McQueary Tom Sherman John Hufnagel Tom Shuman Doug Strang Tony Sacca Chuck Fusina Kerry Collins Michael Robinson Tom Bill CUUCHDOWN IF (Min. 100 attempts) Tom Shuman Kerry Collins Kerny Collins Kerny Collins Kerny Collins Kerny Collins Kerny Collins Kerny Collins Michael Blackledge Trace McSorley Pete Liske John Hufnagel Doug Strang Sean Clifford Tony Sacca Drew Allar Elwood Petchel	1995-97 1965-67 1970-72 1972-74 1981-84 1988-91 1975-78 1991-94 2002-05 1987-90 PASS PCT. 1973 1994 1999 1982 2016 1962 1971 1983 2019 1991 2024 PASS PCT. 1946-48	2. 3. 4. 5. 6. 7. 8. 10. CAF 1. 2. 3. 4. 5. 6. 7. 8. 9. SEAS 1.	2.02 2.06 2.10 2.14 2.17 2.29 2.31 2.31 2.51 1.000 .962 .917 .897 .871 .846 .821 .808 .808 .808	Drew Allar Wally Richardson Trace McSorley Matt McGloin Anthony Morelli Daryll Clark Sean Clifford John Sacca Anthony Morelli Christian Hackenbe WINNING PERC S A STARTING C (minimum 10 starts) 22-0-0 Chuck Burkha 25-1-0 John Shaffer 22-2-0 Tom Shuman 26-3-0 John Hufnagy 29-4-0 Todd Blacklec 27-4-0 Chuck Fusina 29-4-0 Todd Blacklec 27-4-0 Chuck Fusina 21-5-0 Kerry Collins 21-5-0 Wally Richards	1992, 94-96 2015-18 2009-12 2004-07 2006-09 2018-22 1992-93 2004-07 rg 2013-15 ENTAGE 2013-15 ENTAGE 2013-15 ENTAGE 1980-82 1976-78 2006-09 2022-pres. 1994-97 on 1992, 94-96 G GAMES 2016 2017
2. 3. 4. 5. 6. 7. 8. 9. 0. EA 1. 2. 3. 4. 5. 6. 7. 8. 9. 0. AR 1. 2. 3. 4. 5. 6. 7. 8. 9. 0. A. 5. 6. 7. 8. 9. 0. 7. 8. 9. 0. 7. 8. 9. 0. 7. 8. 9. 0. 7. 8. 9. 0. 7. 8. 9. 0. 7. 8. 9. 0. 7. 8. 9. 0. 7. 8. 9. 0. 7. 8. 9. 0. 7. 8. 9. 0. 7. 8. 9. 0. 7. 8. 9. 0. 7. 8. 9. 9. 0. 7. 8. 9. 9. 0. 7. 8. 9. 9. 0. 7. 8. 9. 9. 7. 8. 9. 9. 7. 7. 8. 9. 9. 7. 7. 8. 9. 9. 7. 7. 7. 8. 9. 9. 7. 7. 7. 7. 7. 8. 9. 9. 7. 7. 7. 7. 7. 7. 7. 7. 7. 7. 7. 7. 7.	16.0 15.9 15.8 15.4 14.7 14.6 14.5 14.3 14.2 14.2 14.2 50N T 8.08 7.95 7.85 7.85 7.85 7.85 7.85 7.85 7.34 7.21 7.39 6.47 EEER T 9.14 7.67	(Min. 200 attempts) Mike McQueary Tom Sherman John Hufnagel Tom Shuman Doug Strang Tony Sacca Chuck Fusina Kerry Collins Michael Robinson Tom Bill COUCHDOWN F (Min. 100 attempts) Tom Shuman Kerry Collins Kevin Thompson Todd Blackledge Trace McSorley Pete Liske John Hufnagel Doug Strang Sean Clifford Tony Sacca Drew Allar COUCHDOWN F Elwood Petchel Tom Shuman	1995-97 1965-67 1970-72 1972-74 1981-84 1988-91 1975-78 1991-94 2002-05 1987-90 PASS PCT. 1973 1994 1999 1982 2016 1962 1971 1983 2019 1991 2024 PASS PCT. 1946-48 1972-74	2. 3. 4. 5. 6. 7. 8. 10. CAF 1. 2. 3. 4. 5. 6. 7. 8. 9. SEAS	2.02 2.06 2.10 2.14 2.27 2.31 2.51 1.000 .962 .917 .879 .871 .879 .874 .878 .878 .878 .879 .871 .8846 .888 .808 .808 5 5 4	Drew Allar Wally Richardson Trace McSorley Matt McGloin Anthony Morelli Daryll Clark Sean Clifford John Sacca Anthony Morelli Christian Hackenbe WINNING PERC A STARTING C (minimum 10 starts) 22-00 Chuck Burkha 25-10 John Shaffer 22-20 Tom Shuman 26-30 John Shaffer 22-20 Tom Shuman 26-30 John Hufnagy 29-40 Todd Blacklec 27-40 Chuck Fusina 22-40 Daryll Clark 23-50 Drew Allar 21-5-0 Kerry Collins 21-5-0 Wally Richards CO-YD. PASSIN Trace McSorley Trace McSorley Matt McGloin	1992, 94-96 2015-18 2009-12 2004-07 2006-09 2018-22 1992-93 2004-07 rg 2013-15 EENTAGE 2004-07 rg 2013-15 EENTAGE 2014 1972-74 el 1970-72 1980-82 1976-78 2006-09 2022 pres. 1994-97 on 1992, 94-96 G GAMES 2016 2017 2012
2. 3. 4. 5. 6. 7. 8. 9. 0. EA 1. 2. 3. 4. 5. 6. 7. 8. 9. 0. AR 1. 2. 3. 4. 5. 6. 7. 8. 9. 0. AR 9. 0. AR 9. 0. 7. 8. 9. 0. 7. 8. 9. 0. 7. 8. 9. 0. 7. 8. 9. 0. 7. 8. 9. 0. 7. 8. 9. 0. 7. 8. 9. 0. 7. 8. 9. 0. 7. 8. 9. 0. 7. 8. 9. 0. 7. 8. 9. 0. 7. 8. 9. 0. 7. 8. 9. 9. 0. 7. 8. 9. 9. 0. 7. 8. 9. 9. 1. 2. 3. 4. 5. 7. 8. 9. 9. 1. 2. 7. 8. 9. 9. 7. 7. 8. 9. 9. 7. 7. 7. 8. 9. 9. 7. 7. 7. 7. 8. 9. 9. 7. 7. 7. 7. 7. 7. 7. 7. 7. 7. 7. 7. 7.	16.0 15.9 15.8 15.4 14.7 14.6 14.5 14.3 14.2 14.2 14.2 50N T 8.08 7.95 7.85 7.85 7.83 7.89 7.41 7.33 7.34 7.21 7.34 7.21 7.34 7.21 7.34 7.21 7.34 7.34 7.34 7.34 7.34 7.34 7.34 7.34	(Min. 200 attempts) Mike McQueary Tom Sherman John Hufnagel Tom Shuman Doug Strang Tony Sacca Chuck Fusina Kerry Collins Michael Robinson Tom Bill CUCHDOWN E (Min. 100 attempts) Tom Shuman Kerry Collins Kevin Thompson Todd Blackledge Trace McSorley Pete Liske John Hufnagel Doug Strang Sean Clifford Tony Sacca Drew Allar CUCHDOWN E Elwood Petchel Tom Shuman Mike McQueary	1995-97 1965-67 1970-72 1972-74 1981-84 1988-91 1975-78 1991-94 2002-05 1987-90 PASS PCT. 1973 1994 1999 1982 2016 1962 1971 1983 2019 1991 2024 PASS PCT. 1946-48 1972-74 1994-97	2. 3. 4. 5. 6. 7. 8. 10. CAF 1. 2. 3. 4. 5. 6. 7. 8. 9. SEAS 1.	2.02 2.06 2.10 2.17 2.29 2.31 2.31 2.51 1.000 .962 .917 .897 .879 .879 .871 .846 .808 .808 .808 5 5 5 4 4	Drew Allar Wally Richardson Trace McSorley Matt McGloin Anthony Morelli Daryll Clark Sean Clifford John Sacca Anthony Morelli Christian Hackenbe WINNING PERC A STARTING C (minimum 10 starts) 22-0-0 Chuck Burkha 25-1-0 John Shaffer 22-2-0 Tom Shuman 26-3-0 John Hufnag 22-4-0 Todd Blacklec 27-4-0 Chuck Fusina 22-4-0 Daryll Clark 23-5-0 Drew Allar 21-5-0 Kerry Collins 21-5-0 Wally Richards 100-YD. PASSIN Trace McSorley Trace McSorley Trace McSorley Matt McGloin Christian Hackenbe	1992, 94-96 2015-18 2009-12 2004-07 2006-09 2018-22 1992-93 2004-07 g 2013-15 EENTAGE 2004-07 g 2013-15 EENTAGE 2014 1984-86 1972-74 el 1970-72 dge 1980-82 1976-78 2006-09 2022-pres. 1994-97 on 1992, 94-96 G GAMES 2016 G GAMES 2017 2012 rg 2013
2. 3. 4. 5. 6. 7. 8. 9. 0. EA 1. 2. 3. 4. 5. 6. 7. 8. 9. 0. AR 1. 2. 3. 4. 5. 6. 7. 8. 9. 0. A. 5. 6. 7. 8. 9. 0. 7. 8. 9. 0. 7. 8. 9. 0. 7. 8. 9. 0. 7. 8. 9. 0. 7. 8. 9. 0. 7. 8. 9. 0. 7. 8. 9. 0. 7. 8. 9. 0. 7. 8. 9. 0. 7. 8. 9. 0. 7. 8. 9. 0. 7. 8. 9. 0. 7. 8. 9. 1. 7. 8. 9. 9. 0. 7. 8. 9. 9. 1. 7. 8. 9. 9. 1. 7. 7. 8. 9. 9. 7. 7. 8. 9. 9. 7. 7. 7. 8. 9. 9. 7. 7. 7. 7. 7. 8. 9. 9. 7. 7. 7. 8. 9. 9. 7. 7. 7. 7. 7. 7. 7. 7. 7. 7. 7. 7. 7.	16.0 15.9 15.8 15.4 14.7 14.6 14.5 14.3 14.2 14.2 14.2 50N T 8.08 7.85 7.35 7.34 7.53 7.34 7.21 7.19 6.47 EER T 9.14 7.67 7.77 6.76	(Min. 200 attempts) Mike McQueary Tom Sherman John Hufnagel Tom Shuman Doug Strang Tony Sacca Chuck Fusina Kerry Collins Michael Robinson Tom Bill COUCHDOWN F (Min. 100 attempts) Tom Shuman Kery Collins Kevin Thompson Todd Blackledge Trace McSorley Pete Liske John Hufnagel Doug Strang Sean Clifford Tony Sacca Drew Allar COUCHDOWN F Elwood Petchel Tom Shuman Mike McQueary Galen Hall	1995-97 1965-67 1970-72 1972-74 1981-84 1988-91 1975-78 1991-94 2002-05 1987-90 PASS PCT. 1973 1994 1999 1982 2016 1962 1971 1983 2019 1991 2024 PASS PCT. 1946-48 1972-74 1994-97 1959-61	2. 3. 4. 5. 6. 7. 8. 10. CAF 1. 2. 3. 4. 5. 6. 7. 8. 9. SEAS 1.	2.02 2.06 2.10 2.14 2.17 2.29 2.31 2.31 2.51 EEER \ AS 802 .917 .897 .879 .879 .871 .846 .821 .808 .808 5 5 5 4 4 4	Drew Allar Wally Richardson Trace McSorley Matt McGloin Anthony Morelli Daryll Clark Sean Clifford John Sacca Anthony Morelli Christian Hackenbe WINNING PERC A STARTING C (minimum 10 starts) 22-00 Chuck Burkha 25-10 John Shaffer 22-20 Tom Shuman 26-30 John Shaffer 22-20 Tom Shuman 26-30 John Hufnagy 29-40 Todd Blacklec 27-40 Chuck Fusina 22-40 Daryll Clark 23-50 Drew Allar 21-5-0 Kerry Collins 21-5-0 Wally Richards CO-YD. PASSIN Trace McSorley Trace McSorley Matt McGloin	1992, 94-96 2015-18 2009-12 2004-07 2006-09 2018-22 1992-93 2004-07 g 2013-15 EENTAGE 2004-07 g 2013-15 EENTAGE 2014 1984-86 1972-74 el 1970-72 dge 1980-82 1976-78 2006-09 2022-pres. 1994-97 on 1992, 94-96 G GAMES 2016 G GAMES 2017 2012 rg 2013
2. 3. 4. 5. 6. 7. 8. 9. 0. EA 1. 2. 3. 4. 5. 6. 7. 8. 9. 0. A R 1. 2. 3. 4. 5. 6. 7. 8. 9. 0. - 7. 8. 9. 0. - 7. 8. 9. 0. - 7. 8. 9. 0. - 7. 8. 9. 0. - 7. 8. 9. 0. - 7. 8. 9. 0. - 7. 8. 9. 0. - 7. 8. 9. 0. - 7. 8. 9. 0. - 7. 8. 9. 0. - 7. 8. 9. 0. - 7. 8. 9. 0. - 7. 8. 9. 0. - 7. 8. 9. 0. - 7. 8. 9. 0. 7. 7. 8. 9. 9. 0. 7. 7. 7. 8. 9. 9. 7. 7. 7. 7. 7. 8. 9. 9. 7. 7. 7. 7. 7. 7. 7. 7. 7. 7. 7. 7. 7.	16.0 15.9 15.8 15.4 14.7 14.6 14.5 14.3 14.2 14.2 14.2 14.2 14.2 14.2 14.2 14.2	(Min. 200 attempts) Mike McQueary Tom Sherman John Hufnagel Tom Shuman Doug Strang Tony Sacca Chuck Fusina Kerry Collins Michael Robinson Tom Bill COUCHDOWN F (Min. 100 attempts) Tom Shuman Keryin Thompson Tod Blackledge Trace McSorley Pete Liske John Hufnagel Doug Strang Sean Clifford Tony Sacca Drew Allar COUCHDOWN F Elwood Petchel Tom Shuman Mike McQueary Galen Hall Pete Liske	1995-97 1965-67 1970-72 1972-74 1981-84 1988-91 1975-78 1991-94 2002-05 1987-90 PASS PCT. 1973 1994 1999 1982 2016 1962 1971 1983 2019 1991 2024 PASS PCT. 1946-48 1972-74 1995-61 1961-63	2. 3. 4. 5. 6. 7. 8. 10. CAF 1. 2. 3. 4. 5. 6. 7. 8. 9. SEAS 1.	2.02 2.06 2.10 2.17 2.29 2.31 2.31 2.51 1.000 .962 .917 .897 .879 .879 .871 .846 .808 .808 .808 5 5 5 4 4	Drew Allar Wally Richardson Trace McSorley Matt McGloin Anthony Morelli Daryll Clark Sean Clifford John Sacca Anthony Morelli Christian Hackenbe WINNING PERC S A STARTING C (minimum 10 starts) 22-0-0 Chuck Burkha 25-1-0 John Shaffer 22-2-0 Tom Shuman 26-3-0 John Hufmagy 29-4-0 Todd Blacklee 27-4-0 Chuck Fusina 20-3-0 John Hufmagy 29-4-0 Todd Blacklee 27-4-0 Chuck Fusina 21-5-0 Kerry Collins 21-5-0 Wally Richards 100-YD. PASSIN Trace McSorley Trace McSorley Matt McGloin Christian Hackenbe Christian Hackenbe Christian Hackenbe	1992, 94-96 2015-18 2009-12 2004-07 2006-09 2018-22 1992-93 2004-07 g 2013-15 EENTAGE 2004-07 g 2013-15 EENTAGE 2014 1984-86 1972-74 el 1970-72 dge 1980-82 1976-78 2006-09 2022-pres. 1994-97 on 1992, 94-96 G GAMES 2016 G GAMES 2017 2012 rg 2013
2. 3. 4. 5. 6. 7. 8. 9. 0. EA 1. 2. 3. 4. 5. 6. 7. 8. 9. 0 AR 1. 2. 3. 4. 5. 6. 7. 8. 9. 0 AR 1. 2. 3. 4. 6.	16.0 15.9 15.8 15.4 14.7 14.6 14.5 14.3 14.2 14.2 14.2 50N T 8.08 7.95 7.85 7.95 7.85 7.95 7.85 7.95 7.35 7.49 7.41 7.19 6.47 EER T 9.14 7.77 6.76 6.76 6.76	(Min. 200 attempts) Mike McQueary Tom Sherman John Hufnagel Tom Shuman Doug Strang Tony Sacca Chuck Fusina Kerry Collins Michael Robinson Tom Bill COUCHDOWN F (Min. 100 attempts) Tom Shuman Kerry Collins Kevin Thompson Todd Blackledge Trace McSorley Pete Liske John Hufnagel Doug Strang Sean Clifford Tony Sacca Drew Allar COUCHDOWN F Elwood Petchel Tom Shuman Mike McQueary Galen Hall Pete Liske John Sacca	1995-97 1965-67 1970-72 1972-74 1981-84 1988-91 1975-78 1991-94 2002-05 1987-90 PASS PCT. 1973 1994 1999 1982 2016 1962 1971 1983 2019 1991 2024 PASS PCT. 1946-48 1972-74 1994-97 1959-61 1961-63 1992-93	2. 3. 4. 5. 6. 7. 8. 10. CAF 1. 2. 3. 4. 5. 6. 7. 8. 9. SEAS 1.	2.02 2.06 2.10 2.14 2.17 2.29 2.31 2.31 2.51 EEER \ AS 802 .917 .897 .879 .879 .871 .846 .821 .808 .808 5 5 5 4 4 4	Drew Allar Wally Richardson Trace McSorley Matt McGloin Anthony Morelli Daryll Clark Sean Clifford John Sacca Anthony Morelli Christian Hackenbe WINNING PERC A STARTING C (minimum 10 starts) 22-0-0 Chuck Burkha 25-1-0 John Shaffer 22-2-0 Tom Shaffer 22-2-0 Tom Shaffer 22-2-0 John Hufnage 29-4-0 Todd Blacklee 27-4-0 Chuck Fusina 22-4-0 Daryll Clark 23-5-0 Drew Allar 21-5-0 Kerry Collins 21-5-0 Wally Richards COC-YD. PASSIN Trace McSorley Trace McSorley Trace McSorley Matt McGloin Christian Hackenbe	1992, 94-96 2015-18 2009-12 2004-07 2006-09 2018-22 1992-93 2004-07 g 2013-15 EENTAGE 2013-15 EENTAGE 2013-15 EENTAGE 2014 1970-72 1984-86 1972-74 el 1970-72 1984-86 1976-78 2006-09 2022-pres. 1994-97 on 1992, 94-96 CG GAMES 2016 2017 2012 rg 2013 rg 2014
2. 3. 4. 5. 6. 7. 8. 9. 0. EA: 1. 2. 3. 4. 5. 6. 7. 8. 9. 0. EA: 1. 2. 3. 4. 5. 6. 7. 8. 9. 0 AR 1. 2. 3. 4. 6. 7. 8. 9. 0 7. 8. 9. 0 7. 8. 9. 0 7. 7. 7. 7. 7. 7. 7. 7. 7. 7. 7. 7. 7. 7.	16.0 15.9 15.8 15.4 14.7 14.6 14.5 14.3 14.2 14.2 14.2 14.2 50N T 8.08 7.95 7.85 7.85 7.85 7.53 7.49 7.41 7.53 7.34 7.21 7.34 7.21 7.34 7.21 7.34 7.21 7.34 7.35 7.34 7.21 7.34 7.21 7.34 7.35 7.34 7.34 7.35 7.34 7.34 7.35 7.34 7.34 7.35 7.34 7.34 7.35 7.34 7.34 7.35 7.34 7.34 7.35 7.34 7.35 7.34 7.35 7.34 7.35 7.34 7.35 7.34 7.35 7.34 7.35 7.34 7.35 7.34 7.35 7.34 7.35 7.34 7.35 7.34 7.35 7.34 7.35 7.34 7.34 7.35 7.34 7.34 7.35 7.34 7.34 7.35 7.34 7.34 7.35 7.34 7.35 7.34 7.34 7.35 7.34 7.35 7.34 7.34 7.35 7.34 7.35 7.34 7.34 7.35 7.34 7.35 7.34 7.35 7.34 7.35 7.34 7.35 7.34 7.35 7.34 7.35 7.34 7.35 7.34 7.35 7.34 7.35 7.34 7.35 7.35 7.34 7.35 7.34 7.35 7.37 7.34 7.35 7.37 7.34 7.37 7.37 7.37 7.34 7.37 7.37	(Min. 200 attempts) Mike McQueary Tom Sherman John Hufnagel Tom Shuman Doug Strang Tony Sacca Chuck Fusina Kerry Collins Michael Robinson Tom Bill CULCHDOWN E (Min. 100 attempts) Tom Shuman Kerry Collins Kevin Thompson Todd Blackledge Trace McSorley Pete Liske John Hufnagel Doug Strang Sean Clifford Tony Sacca Drew Allar CULCHDOWN F Elwood Petchel Tom Shuman Mike McQueary Galen Hall Pete Liske John Sacca Drew Allar	1995-97 1965-67 1970-72 1972-74 1981-84 1988-91 1975-78 1991-94 2002-05 1987-90 PASS PCT. 1973 1994 1999 1982 2016 1962 1971 1983 2019 1991 2024 PASS PCT. 1946-48 1972-74 1994-97 1959-61 1959-61 1952-93 2022-pres.	2. 3. 4. 5. 6. 7. 8. 10. CAF 1. 2. 3. 4. 5. 6. 7. 8. 9. SEAS 1. 3.	2.02 2.06 2.10 2.14 2.17 2.29 2.31 2.31 2.31 2.51 EEER 1 AS 808 809 879 .879 .871 .846 .821 .808 5 5 5 4 4 4 4 4	Drew Allar Wally Richardson Trace McSorley Matt McGloin Anthony Morelli Daryll Clark Sean Clifford John Sacca Anthony Morelli Christian Hackenbe WINNING PERC S A STARTING C (minimum 10 starts) 22-0-0 Chuck Burkha 25-1-0 John Shaffer 22-2-0 Tom Shuman 26-3-0 John Hufmagy 29-4-0 Todd Blacklee 27-4-0 Chuck Fusina 20-3-0 John Hufmagy 29-4-0 Todd Blacklee 27-4-0 Chuck Fusina 21-5-0 Kerry Collins 21-5-0 Wally Richards 100-YD. PASSIN Trace McSorley Trace McSorley Matt McGloin Christian Hackenbe Christian Hackenbe Christian Hackenbe	1992, 94-96 2015-18 2009-12 2004-07 2006-09 2018-22 1992-93 2004-07 rg 2013-15 CENTAGE 2013-15 CENTAGE 2013-15 CENTAGE 2013-15 CENTAGE 2013-15 CENTAGE 2013-15 CENTAGE 2013-15 CENTAGE 2013-15 2004-07 1982-82 1976-78 2006-09 2022-pres. 1994-97 00 1992, 94-96 CG GAMES 2016 2017 2012 rg 2013 rg 2014 2014 2021
2. 3. 4. 5. 6. 7. 8. 9. 0. EA: 1. 2. 3. 4. 5. 6. 7. 8. 9. 0. EA: 1. 2. 3. 4. 5. 6. 7. 8. 9. 0 AR 1. 2. 3. 4. 6. 7. 8. 9. 0 8. 7. 8. 9. 0 8. 7. 8. 9. 0 8. 7. 8. 9. 0 8. 7. 8. 9. 0 8. 7. 8. 9. 0 8. 7. 8. 9. 0 8. 7. 8. 9. 0 8. 7. 8. 9. 0 8. 7. 8. 9. 0 8. 7. 8. 9. 0 8. 7. 8. 7. 8. 7. 8. 7. 8. 7. 8. 7. 8. 7. 8. 7. 8. 7. 7. 8. 7. 7. 7. 7. 7. 7. 7. 7. 7. 7. 7. 7. 7.	16.0 15.9 15.8 15.4 14.7 14.6 14.5 14.3 14.2 14.2 14.2 14.2 50N T 8.08 7.95 7.53 7.49 7.41 7.53 7.49 7.41 7.53 7.49 7.41 7.53 7.49 7.41 7.53 7.53 7.49 7.41 7.53 7.54 7.53 7.54 7.53 7.54 7.54 7.54 7.54 7.55 7.53 7.54 7.54 7.54 7.53 7.54 7.54 7.54 7.54 7.55 7.53 7.54 7.54 7.54 7.54 7.55 7.53 7.54 7.54 7.54 7.55 7.54 7.55 7.53 7.54 7.54 7.54 7.55 7.54 7.55 7.54 7.55 7.54 7.55 7.54 7.55 7.54 7.55 7.54 7.54	(Min. 200 attempts) Mike McQueary Tom Sherman John Hufnagel Tom Shuman Doug Strang Tony Sacca Chuck Fusina Kerry Collins Michael Robinson Tom Bill CULCHDOWN F (Min. 100 attempts) Tom Shuman Kery Collins Kevin Thompson Todd Blackledge Trace McSorley Pete Liske John Hufnagel CULCHDOWN F Elwood Petchel Tom Shuman Mike McQueary Galen Hall Pete Liske John Sacca Drew Allar John Hufnagel	1995-97 1965-67 1970-72 1972-74 1981-84 1988-91 1975-78 1991-94 2002-05 1987-90 PASS PCT. 1973 1994 1999 1982 2016 1962 1971 1983 2019 1991 2024 PASS PCT. 1946-48 1972-74 1961-63 1992-93 2022-pres. 1970-72	2. 3. 4. 5. 6. 7. 8. 10. CAF 1. 2. 3. 4. 5. 6. 7. 8. 9. SEAS 1. 3.	2.02 2.06 2.10 2.14 2.17 2.29 2.31 2.51 1.000 .962 .917 .897 .879 .871 .886 .808 .808 .808 .808 5 5 4 4 4 4 4 2	Drew Allar Wally Richardson Trace McSorley Matt McGloin Anthony Morelli Daryll Clark Sean Clifford John Sacca Anthony Morelli Christian Hackenbe WINNING PERC A STARTING C (minimum 10 starts) 22-00 Chuck Burkha 25-1-0 John Shaffer 22-20 Tom Shuman 26-3-0 John Hufnagy 29-4-0 Todd Blacklec 27-4-0 Chuck Fusina 22-4-0 Daryll Clark 23-5-0 Drew Allar 21-5-0 Kerry Collins 21-5-0 Wally Richards CO-YD. PASSIN Trace McSorley Trace McSorley Trace McSorley Matt McGloin Christian Hackenbe Christian Hackenbe Christian Hackenbe Christian Hackenbe Christian Hackenbe Christian Hackenbe Christian Hackenbe	1992, 94-96 2015-18 2009-12 2004-07 2006-09 2018-22 1992-93 2004-07 rg 2013-15 ENTAGE 2017 2013-15 ENTAGE 2018 1972-74 el 1970-72 1984-86 1972-74 el 1970-72 1984-86 1972-74 el 1970-72 1984-86 1972-74 el 1970-72 1984-86 1972-74 el 1970-72 1984-86 1972-74 el 1970-72 1984-86 1972-74 el 1970-72 1984-86 1972-74 el 1970-72 1984-86 2010-02 2022-pres. 1994-97 001 1992, 94-96 C GAMES 2016 2017 2012 rg 2013 rg 2014 2021 1994
2. 3. 4. 5. 6. 7. 8. 9. 0. EA: 1. 2. 3. 4. 5. 6. 7. 8. 9. 0. EA: 1. 2. 3. 4. 5. 6. 7. 8. 9. 0 AR 1. 2. 3. 4. 6. 7. 8. 9. 0 7. 8. 9. 0 7. 8. 9. 0 7. 7. 7. 7. 7. 7. 7. 7. 7. 7. 7. 7. 7. 7.	16.0 15.9 15.8 15.4 14.7 14.6 14.5 14.3 14.2 14.2 50N T 8.08 7.85 7.35 7.34 7.53 7.34 7.21 7.19 6.47 EER T 9.14 7.67 6.76 6.76 6.37 6.34	(Min. 200 attempts) Mike McQueary Tom Sherman John Hufnagel Tom Shuman Doug Strang Tony Sacca Chuck Fusina Kerry Collins Michael Robinson Tom Bill TOUCHDOWN F (Min. 100 attempts) Tom Shuman Kery Collins Kevin Thompson Todd Blackledge Trace McSorley Pete Liske John Hufnagel Doug Strang Sean Clifford Tony Sacca Drew Allar TOUCHDOWN F Elwood Petchel Tom Shuman Mike McQueary Galen Hall Pete Liske John Hufnagel Sean Clifford	1995-97 1965-67 1970-72 1972-74 1981-84 1988-91 1975-78 1991-94 2002-05 1987-90 PASS PCT. 1973 1994 1999 1982 2016 1962 1971 1983 2019 1991 2024 PASS PCT. 1946-48 1972-74 1994-97 1959-61 1959-61 1952-93 2022-pres.	2. 3. 4. 5. 6. 7. 8. 10. CAF 1. 2. 3. 4. 5. 6. 7. 8. 9. SEAS 1. 3.	2.02 2.06 2.10 2.14 2.37 2.31 2.31 2.51 1.000 .962 .917 .879 .871 .846 .808 .808 5 5 4 4 4 4 4 2 2	Drew Allar Wally Richardson Trace McSorley Matt McGloin Anthony Morelli Daryll Clark Sean Clifford John Sacca Anthony Morelli Christian Hackenbe WINNING PERC A STARTING C (minimum 10 starts) 22-0-0 Chuck Burkha 25-1-0 John Shaffer 22-2-0 Tom Shuman 26-3-0 John Hufnagy 29-4-0 Todd Blacklec 27-4-0 Daryll Clark 23-5-0 Drew Allar 21-5-0 Kerry Collins 21-5-0 Wally Richards 100-YD. PASSIN Trace McSorley Trace McSorley Trace McSorley Matt McGloin Christian Hackenbe Sean Clifford Kerry Collins Daryll Clark	1992, 94-96 2015-18 2009-12 2004-07 2006-09 2018-22 1992-93 2004-07 2013-15 EENTAGE 2004-07 2013-15 EENTAGE 2004-07 2013-15 EENTAGE 2014 1972-74 el 1970-72 ige 1980-82 1976-78 2006-09 2022-pres. 1994-97 on 1992, 94-96 G GAMES 2016 2017 2013 rg 2013 rg 2013 rg 2014 2021 1994 2009
2. 3. 4. 5. 6. 7. 8. 9. 0. EA: 1. 2. 3. 4. 5. 6. 7. 8. 9. 0. EA: 1. 2. 3. 4. 5. 6. 7. 8. 9. 0 AR 1. 2. 3. 4. 6. 7. 8. 9. 0 8. 7. 8. 9. 0 8. 7. 8. 9. 0 8. 7. 8. 9. 0 8. 7. 8. 9. 0 8. 7. 8. 9. 0 8. 7. 8. 9. 0 8. 7. 8. 9. 0 8. 7. 8. 9. 0 8. 7. 8. 9. 0 8. 7. 8. 9. 0 8. 7. 8. 7. 8. 7. 8. 7. 8. 7. 8. 7. 8. 7. 8. 7. 8. 7. 7. 8. 7. 7. 7. 7. 7. 7. 7. 7. 7. 7. 7. 7. 7.	16.0 15.9 15.8 15.4 14.7 14.6 14.5 14.3 14.2 14.2 14.2 14.2 50N T 8.08 7.95 7.53 7.49 7.41 7.53 7.49 7.41 7.53 7.49 7.41 7.53 7.49 7.41 7.53 7.53 7.49 7.41 7.53 7.54 7.53 7.54 7.53 7.54 7.54 7.54 7.54 7.55 7.53 7.54 7.54 7.54 7.53 7.54 7.54 7.54 7.54 7.55 7.53 7.54 7.54 7.54 7.54 7.55 7.53 7.54 7.54 7.54 7.55 7.54 7.55 7.53 7.54 7.54 7.54 7.55 7.54 7.55 7.54 7.55 7.54 7.55 7.54 7.55 7.54 7.55 7.54 7.54	(Min. 200 attempts) Mike McQueary Tom Sherman John Hufnagel Tom Shuman Doug Strang Tony Sacca Chuck Fusina Kerry Collins Michael Robinson Tom Bill CULCHDOWN F (Min. 100 attempts) Tom Shuman Kery Collins Kevin Thompson Todd Blackledge Trace McSorley Pete Liske John Hufnagel CULCHDOWN F Elwood Petchel Tom Shuman Mike McQueary Galen Hall Pete Liske John Sacca Drew Allar John Hufnagel	1995-97 1965-67 1970-72 1972-74 1981-84 1988-91 1975-78 1991-94 2002-05 1987-90 PASS PCT. 1973 1994 1999 1982 2016 1962 1971 1983 2019 1991 2024 PASS PCT. 1946-48 1972-74 1961-63 1992-93 2022-pres. 1970-72	2. 3. 4. 5. 6. 7. 8. 10. CAF 1. 2. 3. 4. 5. 6. 7. 8. 9. SEAS 1. 3.	2.02 2.06 2.10 2.14 2.17 2.29 2.31 2.31 2.51 EEER N 825 .917 .879 .879 .879 .879 .879 .879 .871 .846 .808 .808 .808 .808 .808 .808 .808 .80	Drew Allar Wally Richardson Trace McSorley Matt McGloin Anthony Morelli Daryll Clark Sean Clifford John Sacca Anthony Morelli Christian Hackenbe WINNING PERC A STARTING C (minimum 10 starts) 22-0-0 Chuck Burkha 25-1-0 John Shaffer 22-2-0 Tom Shaffer 22-2-0 Kerry Collins 21-5-0 Wally Richards COC-YD. PASSIN Trace McSorley Trace McSorley Matt McGloin Christian Hackenbe Sean Clifford Kerry Collins Daryll Clark Matt McGloin	1992, 94-96 2015-18 2009-12 2004-07 2006-09 2018-22 1992-93 2004-07 g 2013-15 EENTAGE 2004-07 g 2013-15 EENTAGE 2014 1984-86 1972-74 el 1970-72 ige 1980-82 1984-86 1977-74 el 1970-72 ige 1980-82 2006-09 2022-pres. 1994-97 on 1992, 94-96 G GAMES 2016 2017 2012 rg 2013 rg 2014 2021 2021 rg 2013 rg 2014 2029 2010

RECORD WATCH

Ī	CARE	EER 30	DO-YD. PASSING	GAMES	G	AME	RE
	1. 2. 3. 4. 5.	10 9 8 6 4	Trace McSorley Christian Hackenberg Sean Clifford Matt McGloin Kerry Collins	2015-18 2013-15 2018-22 2009-12 1991-94	1. 2. 3. 4. 5.	242 224 216 212 203	Ja Ty De O. Bo
	J. 	3	- '	2022-pres.	б.	200	Bo
ç	SEAS	SON 20	DO-YD. PASSING	GAMES		CARE	EEF
	1.	11 11 11	Matt McGloin Trace McSorley Trace McSorley	2012 2016 2017	1. 2.	31 25 25	Bo Ke Ja
	4.	10	Kerry Collins	1994	4.	22	De
	5.	9 9	Christian Hackenberg Drew Allar	2013 2024	5. 6.	19 18	Ty De
	7.	8	Daryll Clark	2009		18	Ch
		8 8	Sean Clifford Sean Clifford	2021 2022	9.	18 17	Da Al
	10.	7	Todd Blackledge	1982	10.	16	0.
		7 7	Michael Robinson Anthony Morelli	2005 2007	12.	16 15	Pa Te
		, 7	Drew Allar	2007 2023	12.	15	Jo
ī	זסאר	יכ סקי	DO-YD. PASSING	CAMES		15	М
-	- ARI 1.	28	Trace McSorley	2015-18		SEAS	SON
	2.	27	Sean Clifford	2018-22	1.	13	Bo
	3. 4.	21 18	Christian Hackenberg Matt McGloin	2013-15 2009-12	2. 3.	12 11	Ja Bo
	4. 5.	16	Kerry Collins	1991-94	51	11	Al
		16	Zack Mills Drew Allar	2001-04	6.	11 10	Cł Jo
	8.	16 14	Daryll Clark	2022-pres. 2006-09	7.	9	0.
	9.	11	Chuck Fusina	1975-78		9 9	Fr De
		11 11	Tony Sacca Anthony Morelli	1988-91 2004-07		9	M
	~ -		,		12.	9 8	Da Te
	КĘ	CEI	VING		12.	8	De
	CA	REER	RECEIVING YAI	RDAGE		8 8	Pa KJ
	1.	3,026		991, 93-95		8	Ja
	2. 3.	2,842 2,771	DaeSean Hamilton Deon Butler	2014-17 2005-08		8 5	Ty Oi
	4.	2,757	Jahan Dotson	2018-21		5	Ni
	5. 6.	2,479 2,421	Allen Robinson Chris Godwin	2011-13 2014-16		0.7.7	
	0. 7.	2,395	Derek Moye	2014-10		CAF	
	8.	2,015	Jordan Norwood	2005-08 1999-2002	1. 2.	214 183	Da Ja
	9. 10.	2,008 2,006	Bryant Johnson Kenny Jackson	1999-2002	3.	179	De
	11.	1,988	0.J. McDuffie	1988-92	4. 5.	177 167	Al Bo
	12. 13.	1,920 1,894	Parker Washington Joe Jurevicius	2020-22 1994-97	б.	161	De
	14.	1,837	Jack Curry	1965-67	7. 8.	158 154	Jo Cł
	15. 16.	1,825 1,764	Terry Smith Tyler Warren	1988-91 2020-pres.	o. 9.	134 147	Ty
	17.	1,743	Derrick Williams	2005-08	10.	146	Pa
	18. 19.	1,721 1,702	KeAndre Lambert-Smit Tony Johnson	h 2020-23 2000-03	11. 12.	144 129	De M
	20.	1,658	KJ Hamler	2018-19	13.	126	Ke
-	SE		RECEIVING YAR		14. 15.	125 117	0. Ja
-	1.	1,432	Allen Robinson	2013	16.	110	Br
	2.	1,182	Jahan Dotson	2013	17. 18.	109 108	Ke Te
	3. 4.	1,158	Tyler Warren Chris Godwin	2024 2015	19.	107	To
	4. 5.	1,101 1,084	Bobby Engram	1995	20.	102	Sa
	6.	1,029	Bobby Engram	1994		SEA	SO
	7. 8.	1,018 982	Allen Robinson Chris Godwin	2012 2016	1.	98	Ty
	9.	977	0.J. McDuffie	1992	2. 3.	97 91	Al Ja
	10. 11.	973 917	Freddie Scott Bryant Johnson	1994 2002	5. 4.	82	Da
	12.	904	KJ Hamler	2019	5.	77	Al
	13. 14.	899 885	DaeSean Hamilton Derek Moye	2014 2010	6. 7.	69 64	Ch Pa
	14.	884	Jahan Dotson	2010	8.	63	0.
					10.	63 59	Bo Ch
					11.	57	М
					12. 13.	56 55	KJ Te
					15.	55	De

242 Jahan Dotson at Maryland 2021 224 Tyler Warren at USC 2024 216 Deon Butler at Northwestem 2006 212 OJ.McDufflevs. Boston College 1992 203 Bobby Engram at Purdue 1995 200 Bobby Engram at Rutgers 1994 CAREER RECEIVING TDs 31 Bobby Engram 1991, 93-95 25 Kenny Jackson 1980-83 25 212 Deon Butler 2005-08 19 Tyler Warren, TE 2020-pres. 18 Derek Moye 2008-11 18 Chris Godwin 2014-16 18 DaeSean Hamilton 2014-17 17 Allen Robinson 2011-13 16 O.J. McDuffle 1988-91 15 Joe Jurevicius 1994-97 15 Joe Jurevicius 1994 215 Terry Smith 1988-91 15 Joe Jurevicius 1994 15 Joe Jurevicius 1994 15 Joe Jurevicius 1997 16 Patreiermuth, TE	
31 Bobby Engram 1991, 93-95 25 Kenny Jackson 1980-83 25 Jahan Dotson 2018-21 22 Deon Butler 2005-08 19 Tyler Warren, TE 2020-pres. 18 Derek Moye 2008-11 18 Chris Godwin 2014-16 18 DaeSean Hamilton 2014-17 17 Allen Robinson 2011-13 16 O.J. McDuffie 1988-92 16 Pat Freiermuth, TE 2018-20 15 Terry Smith 1988-91 15 Joe Jurevicius 1994-97 15 Joe Jurevicius 1991 12 Jahan Dotson 2021 11 Bobby Engram 1993 12 Jah	
25 Kenný Jačkson 1980-83 25 Jahan Dotson 2018-21 22 Deon Butler 2005-08 19 Tyler Warren, TE 2020-pres. 18 Derek Moye 2008-11 18 Chris Godwin 2014-16 18 DaeSean Hamilton 2014-16 18 DaeSean Hamilton 2014-17 17 Allen Robinson 2011-13 16 O.J. McDuffie 1988-92 16 Pat Freiermuth, TE 2018-20 15 Terry Smith 1988-91 15 Joe Jurevicius 1994-97 15 Joe Jurevicius 1994-97 15 Joe Jurevicius 1991 2 Jahan Dotson 2021 11 Bobby Engram 1993 12 Jahan Dotson 2012 11 Chris Godwin 2016 10 Joe Jurevicius 1997 9 O.J. McDuffie 1992 9 Freddie Scott	
SEASON RECEIVING TDs 13 Bobby Engram 1993 12 Jahan Dotson 2021 11 Bobby Engram 1993 12 Jahan Dotson 2021 11 Bobby Engram 1993 12 Jahan Dotson 2021 11 Bobby Engram 1995 11 Allen Robinson 2012 11 Chris Godwin 2016 10 Joe Jurevicius 1997 9 O.J. McDuffie 1992 9 Freddis Scott 1994 9 Deon Butler 2005 9 Mike Gesicki 2017 9 DaeSean Hamilton 2017 8 Terey Smith 1991 8 Derek Moye 2010 8 R Teriermuth 2018 8 KJ Hamler 2019 8 KJ Hamler 2024 5 Omari Evans 2024 5 Omari Evans 2024 <td></td>	
13 Bobby Engram 1993 12 Jahan Dotson 2021 11 Bobby Engram 1995 11 Allen Robinson 2012 11 Bobby Engram 1995 11 Allen Robinson 2016 11 Chris Godwin 2016 10 Joe Jurevicius 1997 9 O.J. McDuffie 1992 9 Freddie Scott 1994 9 Deon Butler 2005 9 Mike Gesicki 2017 9 DaeSean Hamilton 2017 9 DaeSean Hamilton 2017 8 Terry Smith 1991 8 Derek Moye 2010 8 K Hamler 2018 8 K Hamler 2020 8 Tyler Warren 2024 5 Omari Evans 2024 5 Micholas Singleton 2014-17 183 Jahan Dotson 2014-17 183 <	
214 DaeSean Hamilton 2014-17 183 Jahan Dotson 2018-21 179 Deon Butler 2005-08 177 Allen Robinson 2011-13 167 Bobby Engram 1991, 93-95 161 Derrick Williams 2005-08	
183 Jahan Dotson 2018-21 179 Deon Butler 2005-08 177 Allen Robinson 2011-13 167 Bobby Engram 1991, 93-95 161 Derrick Williams 2005-08	
Isia Jordan Howkodu 2001-416 154 Chrisi Godwin 2014-16 147 Tyler Warren 2020-pres. 146 Parker Washington 2020-22 144 Derek Moye 2008-11 129 Mike Gesicki, TE 2014-17 126 KeAndre Lambert-Smith 2020-22 125 O.J. McDuffie 1988-92 110 Bryant Johnson 1999-2002 109 Kenny Jackson 1980-83 108 Terry Smith 1988-91 107 Tony Johnson 2000-03 102 Saquon Barkley, RB 2015-17	
SEASON RECEPTIONS	
98 Tyler Warren, TE 2024 97 Allen Robinson 2013 91 Jahan Dotson 2021 82 DaeSean Hamilton 2014 77 Allen Robinson 2012 69 Chris Godwin 2015 64 Parker Washington 2021 63 O.J. McDuffie 1992 63 Bobby Engram 1995 59 Chris Godwin 2016 57 Mike Gesicki, TE 2017 56 KJ Hamler 2019 55 Derrick Williams 2007 55 Geno Lewis 2014 46 Harrison Wallace III 2024	

CAREER 100-YD. RECEIVING GAMES								CAREER TDs RESPONSIBLE FOR				
1.	16	В	obby	Engram 1	991.	93-95		1.	107	Trace McSorley	2015-18	
2.	11			Dotson		18-21		2.	101	Sean Clifford	2018-22	
3.	10			obinson		11-13		3.	65	Daryll Clark	2006-09	
4.	9			evicius		94-97		4.	64	Drew Allar	2022-pres.	
	9 9			odwin In Hamilton		14-16		5. 6.	55 54	Christian Hackenberg Saguon Barkley	2013-15 2015-17	
7.	8			Johnson		-2002		o. 7.	54 53	Zack Mills	2013-17 2001-04	
8.	7			Duffie		88-92		7.	53	Matt McGloin	2009-12	
9.	6			Jackson		80-83		9.	51	Todd Blackledge	1980-82	
	6			Scott	19	93-95		10.	47	Tony Sacca	1988-91	
	6		eon B			05-08		11.	46	Michael Robinson	2002-05	
	6		erek I			08-11		12.	43	Chuck Fusina	1975-78	
	5		·			pres.		13.	41	Lydell Mitchell	1969-71	
				RECEIVING	GA GA			SEA	SON	TDs RESPONSI	BLE FOR	
1. 2.	8 6			obinson Engram		2013 1993		1.	39	Trace McSorley	2017	
۷.	6			Engram		1995		2.	36	Trace McSorley	2016	
4.	5		J. Mcl			1992		3.	31	Daryll Clark	2009	
	5	F	reddie	Scott		1994		4.	30	Trace McSorley	2018	
	5		oe Jure			1996		~	30	Drew Allar	2024	
	5			Johnson		2001		6.	29 29	Lydell Mitchell Daryll Clark	1971 2008	
	5 5		hris Go ahan D			2015			29	Matt McGloin	2008	
	5 5		anan L ahan D			2020 2021			29	Sean Clifford	2012	
11.	4			ies, Most rece	ntlv l				29	Drew Allar	2023	
	•			larren	,	2024		11.	28	Michael Robinson	2005	
	1	L	íam C	lifford		2024			28	Sean Clifford	2019	
	1			Evans		2024		13.	25	Todd Blackledge	1982	
	1	H	larriso	on Wallace III		2024		15.	25 24	Tony Sacca	1991 2013	
me			О Т		_			15.	24	Christian Hackenberg Doug Strang	1983	
J.L.	J.T.F	۲T	UF	FENS	Ъ				24	Saquon Barkley	2017	
	CAR	EEF	TO'	TAL OFFE	NSE					, ,		
	Yards	Rush	Pass					S	EAS	ON TOTAL OFF	ENSE	
1.				Sean Clifford	2	2018-22			Y	ARDS PER PLA	Y	
2.				Trace McSorley		015-18		1.	9.64	Kerry Collins	1994	
3.	8,215			Christian Hacken	berg 2	2013-15		2.		Tom Shuman	1994	
4.	7,796			Zack Mills	2	2001-04		3.		Chuck Fusina	1975	
5.	6,710			Drew Allar		2-pres.		4.	7.77		1994	
6.	6,361			Daryll Clark		2006-09		5.	7.70	Larry Johnson	2002	
7.	6,325			Matt McGloin		2009-12		6.		Drew Allar	2024	
8. 9.	6,000 5,300	-4	5,869 5,304			1988-91 1991-94		7.	7.47	Trace McSorley	2016	
9. 10.				Michael Robinso		2002-05		8.	7.18	Daryll Clark	2008	
11.	5,162			Chuck Fusina		975-78		9.	7.13	Sean Clifford	2022	
12.				Anthony Morelli		2004-07		10.	7.12	John Hufnagel	1971	
13.	4,911			Todd Blackledge		980-82		πт	тт	ייייייייי		
14.	10 110 227 1 110 Welly Dishardson 1002 01 00 -								17_F	PURPOSE		
15. 4,182 -237 4,419 Wally Richardson 1992, 94-96								CAREER ALL-PURPOSE YARDAGE				
	SEA	SON	TO'	TAL OFFE	NSE			1.		Saquon Barkley	2015-17	
	Vauda	D						2.		Larry Johnson	1999-2002	
1.	Yards 4.061	KUSN 491		Trace McSorley		2017		3.		Curt Warner	1979-82	
2.	3,979		3,614	Trace McSorley		2017		4. 5.		5 Nicholas Singleton Blair Thomas	2022-pres. 1985-87, 89	
3.	3,477			Drew Allar		2024		5. 6.		Evan Royster	2007-10	
4.	3,328		2,530	Trace McSorley		2018		7.		Tony Hunt	2003-06	
5.	3,270	163	3,107	Sean Clifford		2021		8.		Derrick Williams	2005-08	
6.	3,220	-51	3,271	Matt McGloin		2012		9.	4,043	Bobby Engram	1991, 93-95	
7.	3,214	211	3,003	Daryll Clark		2009		10.		Curtis Enis	1995-97	
8. 9.	3,156		2,350	Michael Robinsor Sean Clifford	I	2005		11.		Lydell Mitchell	1969-71	
9. 10.	3,056 2,998		2,654 2,822			2019 2022		12.		D.J. Dozier	1983-86	
10. 11.	2,990	-68	2,022 2,955	Christian Hacken	bera	2022		13. 14.		O.J. McDuffie John Cappelletti	1988-92 1971-73	
12.	2,883	-94	2,977			2013		14. 15.		Matt Suhey	1971-75	
13.	2,874		2,592	Daryll Clark	oc.g	2008		15. 16.		Lenny Moore	1953-55	
14.	2,837	206	2,631	Drew Allar		2023		17.		Eric McCoo	1998-2001	
15.	2,660	-19	2,679	Kerry Collins		1994		0.7.7	,			
GAME TOTAL OFFENSE								<u>SEA</u> 1.		ALL-PURPOSE Y Larry Johnson	2002	
	Yards	Rush	Pass					2.		Saguon Barkley	2002	
1.	461	175	286	T. McSorley vs. Ohio	State	2018		3.		Saquon Barkley	2016	
2.	456	2	454	C. Hackenberg vs. UC		2014		4.	1,831	0.J. McDuffie	1992	
3.	452	54	398	S. Clifford at Marylar		2019		5.		Blair Thomas	1987	
4.	423	32	391	D. Allar at USC		2024		6.		Lydell Mitchell	1971	
5.	418	138	280	Z. Mills vs. Ohio Stat		2001		7.		Ki-Jana Carter	1994	
6.	408	73	335	T. McSorley vs. Minn		2016		8.		V Nicholas Singleton	2024	
7.	402	60 10	342	T. McSorley vs. Wash		2017		9. 10		Tony Hunt	2006	
8. 9.	398 393	19 -8	379 401	M. Robinson vs. Wise S. Clifford vs. Villano		2003 2021		10. 11.		John Cappelletti KJ Hamler	1973 2019	
9. 10.	393 389	-8 -10	401 399	Z.Mills vs. lowa	۷a	2021 2002		11.		Curtis Enis	1997	
IV.	389	-10	376	T. McSorley vs. Michi	oan St	2002		12.		Blair Thomas	1989	
	507	.,	510			2010		14.		Curtis Enis	1996	
										5 Tyler Warren	2024	
	and the second second	1.1111			1							

DSE YARDAGE 2015-17 1999-2002 1979-82 ey gleton 2022-pres. 1985-87, 89 2007-10 2003-06 2005-08 ns 1991, 93-95 1995-97 1969-71 1983-86 1988-92 tti 1971-73 1976-79 1953-55 1998-2001 OSE YARDAGE 2002 2017 y 2016 1992 1987 y 1971 1994

RECORD WATCH

1. 76 NewIn Kelly 2003-06 2. 54 Sam Ficken 2011-14 1 3. 50 Craig Fayak 1990-93 2 4. 49 Jake Pinegar 2018-22 5. 47 Travis Forney 1996-99 6. 45 Brett Conway 1993-96 5 7. 40 Massimo Manca 1982, 84-86 6 8. 39 Matt Bahr 1976-78 7 39 Robbie Gould 2001-04 8 39 79 Robbie Gould 2005-08 2 80 Craig Fayak 1990-93 3. 75 Sam Ficken 2011-14 1 1 4. 67 Jake Pinegar 2018-22 2 5 63 Crais Forney 1990-93 3 3. 75 Sam Ficken 2011-14 1 1 4 67 4. 67 Jake Pinegar 2018-22 2 5 63 Travis Forney 1999-96 3 5 5	GA	ME A	LL-PURPOSE	YARDAGE	18.
3. 327 Larry Johnson at Indiana 2002 4. 306 Saquon Barkley vs. USC 2016 5. 302 Harry Winson vs. Nay 1923 6. 297 Larry Johnson vs. Michigan State 2002 9. 9. 282 Gary Hayman vs. NC State 1973 282 Stephen Pitts vs. Iowa 1995 KIECKING CAREER FIELD GOALS 5 1. 78 Kevin Kelly 2005-08 2. 54 Sam Ficken 2011-14 1 3. Go Craig Fayak 1990-93 4. 49 Jake Pinegar 2018-22 5. 5. 47 Travis Formey 1996-99 4. 6. 45 Brett Conway 1993-96 5 7. 40 Massimo Manca 1982, 84-86 6 8. 39 Matt Bahr 1976-78 7 39 Robie Gould 2001-04 8 2. 80 Craig Fayak 1990-93 3 3. 75 Sam Ficken 2011-14 1 4. 67 Jake Pinegar 2018-27 2 5. Ga Travis Formey	1.		Saquon Barkley	at lowa 2017	
4. 306 Saqúon Barkley vs. USC 2016 5. 302 Harry Wilson vs. Navy 1923 6. 297 Larry Johnson vs. Illinois 2002 7. 295 Bob Campbell at Navy 1967 8. 289 Larry Johnson vs. Nichjaan State 2002 9. 9. 282 Gary Hayman vs. NC State 1973 282 Stephen Pitts vs. Iowa 1995 KIICKING CAREER FIELD GOALS 1. 78 Kevin Kelly 2005-08 2. 54 Sam Ficken 2011-14 3. 50 Craig Fayak 1990-93 4. 49 Jake Pinegar 2018-22 5. 47 Travis Formey 1996-59 6. 45 Brett Conway 1993-96 7. 40 Massimo Manca 1982, 84-86 8. 39 Matt Bahr 1976-78 39 Robbie Gould 2001-04 39 Tosis Forney 1990-93 2 63 Craig Fayak 1990-93 3. 75 Sam Ficken 2011-14 1 4. 67 Jake Pinegar 2018-22 5. 63					
5. 302 Harry Wilson vs. Navy 1923 6. 297 Larry Johnson vs. Illinois 2002 7. 295 Bob Campbell at Navy 1967 8. 289 Larry Johnson vs. MichiganState 2002 9. 282 Gary Hayman vs. NC State 1973 282 Stephen Pitts vs. Iowa 1995 KICKING CAREER FIELD GOALS 1. 78 Kevin Kelly 2005-08 2. 54 Sam Ficken 2011-14 1 3. 50 Craig Fayak 1990-93 2 4. 49 Jake Pinegar 2018-22 5. 5. 47 Travis Forney 1996-99 4. 6. 45 Brett Conway 1993-96 5. 7. 40 Massimo Manca 1982, 84-86 6 8. 39 Matt Bahr 1976-78 7 3 Robbie Gould 2001-04 8 3. 7.5 Sam Ficken 2011-14 1 4. 6.7 <					
6. 297 Lary Johnson vs. Michigan State 2002 9. 282 Gary Hayman vs. NC State 1973 282 Stephen Pitts vs. Iowa 1995 KIECKING CAREER FIELD GOALS 1. 78 Kevin Kelly 2005-08 2. 54 Sam Ficken 2011-14 1 3. 50 Craig Fayak 1990-93 2 4. 49 Jake Pinegar 2018-22 5. 4. 49 Jake Pinegar 2018-22 5. 5. 47 Travis Forney 1990-93 4. 4. 49 Jake Pinegar 2018-22 5. 5. 47 Travis Forney 1990-93 5. 7. 40 Massimo Manca 1982, 84-86 68 39 Robie Gould 2001-04 83 715 6 Travis Forney 1990-93 5 63 7. 5 Sam Ficken 2011-14 1 4. 67 Jake Pinegar 2018-22 5 6			Saquon Barkiey	VS. USC 2010 Navv 1973	
7. 295 Bob Campbell at Navy 1967 8. 289 Larry Johnson's, Michigan State 2002 9. 282 Gary Hayman vs. NC State 1973 282 Stephen Pitts vs. Iowa 1995 KIICKING CAREER FIELD GOALS 1. 78 Kevin Kelly 2005-08 2 2. 54 Sam Ficken 2011-14 1 3. 50 Craig Fayak 1990-93 2 4. 49 Jake Pinegar 2018-22 5 5. 47 Travis Forney 1996-99 4 6. 45 Brett Conway 1993-96 5 7. 40 Massimo Manca 1982, 84-86 6 8. 39 Matt Bahr 1976-78 7 9 Robbie Gould 2001-04 8 3 30 Toxis Forney 1990-93 3 75 Sam Ficken 2011-14 1 4. 67 Jake Pinegar 2013-22 2 5 63 Travis Forney <td></td> <td></td> <td></td> <td></td> <td></td>					
9. 282 Gary Hayman vs. NČ State 1973 282 Stephen Pitts vs. Iowa 1995 KIICKING CAREER FIELD GOALS 1. 78 Kevin Kelly 2005-08 2. 54 Sam Ficken 2011-14 1 3. 50 Craig Fayak 1990-93 2 4. 49 Jake Pinegar 2018-22 5. 47 Travis Forney 1995-96 7. 40 Massimo Manca 1982, 84-86 8. 39 Matt Bahr 1976-78 7. 40 Massimo Manca 1982, 84-86 8. 39 Nytler Davis 2015-17 90 CAREEER FIELD GOAL ATTEMPTS 10 CAREEER FIELD GOAL ATTEMPTS 10 1. 107 Kevin Kelly 2005-08 2. 80 Craig Fayak 1990-93 3. 7.5 Sam Ficken 2011-14 4. 67 Jake Pinegar 2018-22 5. 63 Craig Fayak 1990-93					
282 Stephen Pitts vs. Iowa 1995 KICKING CAREER FIELD GOALS					
KIICKING CAREER FIELD GOALS 1. 78 Kevin Kelly 2005-08 2 2. 54 Sam Ficken 2011-14 1 3. 50 Craig Fayak 1990-93 2 4. 49 Jake Pinegar 2018-22 5. 5. 47 Travis Forney 1996-99 4. 6. 45 Brett Conway 1993-96 5 7. 40 Massimo Manca 1982, 84-86 6 8. 39 Matt Bahr 1976-78 39 9 Robbie Gould 2001-04 8 39 Tyler Davis 2015-17 90 CAREER FIELD GOAL ATTEMPTS 1. 107 Kevin Kelly 2005-08 2 2. 80 Craig Fayak 1900-93 3 3. 75 Sam Ficken 2011-14 1 4. 67 Jake Pinegar 2018-22 2 5. 63 Chris Bahr 1973-75 3 63 Travis Forney 1996-99 7 61 7. 61 Matt Bahr 1976-78 4	9.				
CAREER FIELD GOALS Second State 1. 78 Kevin Kelly 2005-08 Second State 2. 54 Sam Ficken 2011-14 1 3. 50 Graig Fayak 1990-93 2 4. 49 Jake Pinegar 2018-22 5. 5. 47 Travis Forney 1996-99 4. 6. 45 Brett Conway 1993-96 5 7. 40 Massimo Manca 1982, 84-86 6 8. 39 Matt Bahr 1976-78 7 9 Robbie Gould 2001-04 8 39 Robbie Gould 2001-04 8 39 Robbie Gould 2005-08 C 2. 80 Craig Fayak 1900-93 3 3 75 Sam Ficken 2011-14 1 4. 67 Jake Pinegar 2018-22 2 5 63 63 Travis Forney 1996-99 7 61 Matt Bahr 1973-75 63 Travis Forney 1999-96 <t< td=""><td></td><td>282</td><td>Stephen Pitts v</td><td>s. Iowa 1995</td><td></td></t<>		282	Stephen Pitts v	s. Iowa 1995	
CAREER FIELD GOALS Second State 1. 78 Kevin Kelly 2005-08 Second State 2. 54 Sam Ficken 2011-14 1 3. 50 Graig Fayak 1990-93 2 4. 49 Jake Pinegar 2018-22 5. 5. 47 Travis Forney 1996-99 4. 6. 45 Brett Conway 1993-96 5 7. 40 Massimo Manca 1982, 84-86 6 8. 39 Matt Bahr 1976-78 7 9 Robbie Gould 2001-04 8 39 Robbie Gould 2001-04 8 39 Robbie Gould 2005-08 C 2. 80 Craig Fayak 1900-93 3 3 75 Sam Ficken 2011-14 1 4. 67 Jake Pinegar 2018-22 2 5 63 63 Travis Forney 1996-99 7 61 Matt Bahr 1973-75 63 Travis Forney 1999-96 <t< td=""><td>זא</td><td>CK</td><td>ING</td><td></td><td></td></t<>	זא	CK	ING		
1. 76 NewIn Kelly 2003-06 2. 54 Sam Ficken 2011-14 1 3. 50 Craig Fayak 1990-93 2 4. 49 Jake Pinegar 2018-22 5. 47 Travis Forney 1996-99 6. 45 Brett Conway 1993-96 5 7. 40 Massimo Manca 1982, 84-86 6 8. 39 Matt Bahr 1976-78 7 39 Robbie Gould 2001-04 8 39 79 Robbie Gould 2005-08 2 80 Craig Fayak 1990-93 3. 75 Sam Ficken 2011-14 1 1 4. 67 Jake Pinegar 2018-22 2 5 63 Crais Forney 1990-93 3 3. 75 Sam Ficken 2011-14 1 1 4 67 4. 67 Jake Pinegar 2018-22 2 5 63 Travis Forney 1999-96 3 5. 61 <td>111</td> <td></td> <td></td> <td>GOALS</td> <td></td>	111			GOALS	
3. 50 Craig Fayak 1990-93 2 4. 49 Jake Pinegar 2018-22 5. 47 Travis Forney 1996-99 6. 45 Brett Conway 1993-96 7. 40 Massimo Manca 1982, 84-86 8. 39 Matt Bahr 1976-78 7 39 Robbie Gould 2001-04 39 Tyler Davis 2015-17 9 7 61 Exercise Could 10 CAREEER FIELD GOAL ATTEMPTS - 1 107 Kevin Kelly 2005-08 2. 80 Craig Fayak 1990-93 . 3. 75 Sam Ficken 2011-14 1 4. 67 Jake Pinegar 2018-22 . 63 Travis Forney 1996-99 . . 7. 61 Matt Bahr 1976-78 . 61 Brott Conway 1993-96 . . 61 Brott Conway 1993-96 . . 91.7 Jake Pinegar 2019 . . . 18.3 Kevi	1.				S
4. 49 Jake Pinegar 2018-22 5. 47 Travis formey 1996-99 6. 45 Brett Conway 1993-96 7. 40 Massimo Manca 1982, 84-86 66 8. 39 Matt Bahr 1976-78 7 39 Robbie Gould 2001-04 88 39 Tyler Davis 2015-17 99 CAREEER FIELD GOAL ATTEMPTS 1. 107 Kevin Kelly 2005-08 2. 80 Craig Fayak 1990-93 3. 75 Sam Ficken 2011-14 1 4. 67 Jake Pinegar 2018-22 2 5. 63 Crais Forney 1996-99 3 7 61 Brett Conway 1993-96 5 61 Robbie Gould 2002-04 6 10. 59 Massimo Manca 1982, 84-86 7 7 11. 91.7 Tyler Davis 2016 9 7 10 12. 71.6 Ryae Pinegar 2019 </td <td></td> <td></td> <td>Sam Ficken</td> <td>2011-14</td> <td>1.</td>			Sam Ficken	2011-14	1.
5. 47 Travis Forney 1996-99 4 6. 45 Brett Conway 1993-96 5 7. 40 Massimo Manca 1982, 84-86 8 8. 39 Matt Bahr 1976-78 7 39 Robbie Gould 2001-04 8 39 Tyler Davis 2015-17 9 CAREER FIELD GOAL ATTEMPTS 1. 107 Kevin Kelly 2005-08 2. 80 Craig Fayak 1990-93 3. 75 Sam Ficken 2011-14 4. 67 Jake Pinegar 2018-22 5. 63 Chris Bahr 1973-75 63 Travis Forney 1996-99 3 7. 61 Matt Bahr 1976-78 4 61 Brett Conway 1993-96 55 61 Robbie Gould 2002-04 66 10. 59 Mastismo Manca 1982, 84-86 7 11. 91.7 Tyler Davis 2016 91 91.7 Ja					2.
6. 45 Brett Conway 1993-96 5 7. 40 Massimo Manca 1982, 84-86 6 8. 39 Matt Bahr 1976-78 7 39 Robbie Gould 2001-04 8 39 Tyler Davis 2015-17 9 CAREER FIELD GOAL ATTEMPTS 1. 107 Kevin Kelly 2005-08 2. 80 Craig Fayak 1990-93 3. 75 Sam Ficken 2011-14 4. 67 Jake Pinegar 2018-22 5. 63 Chris Bahr 1973-75 63 Travis Forney 1996-99 7. 61 Matt Bahr 1976-78 40 Brett Conway 1993-96 5 61 Brott Conway 1993-96 5 61 Robbie Gould 2002-04 60 10. 59 Massimo Manca 1982, 84-86 70 11. 91.7 Tyler Davis 2016 91 7 12. 71.6 Red Finegar					
7. 40 Massimo Manca 1982, 84-86 6 8. 39 Matt Bahr 1976-78 7 39 Robbie Gould 2001-04 8 39 Tyler Davis 2015-17 9 39 Tyler Davis 2015-17 9 CAREER FIELD GOAL ATTEMPTS - 10 CAREER FIELD GOAL ATTEMPTS - - 1. 107 Kevin Kelly 2005-08 2. 80 Craig Fayak 1990-93 3. 75 Sam Ficken 2011-14 4. 67 Jake Pinegar 2018-22 5. 63 Chris Bahr 1973-75 61 Brett Conway 1993-96 56 61 Bobie Gould 2002-04 60 10. 59 Massimo Manca 1982, 84-86 7 9 7 61 Matt Bahr 1976-78 88 SEASON FIELD GOAL PCT. 99 7 10 1. 91.7 Jake Pinegar 2019 3. 83.3 Kevin Kelly 2008 <td< td=""><td></td><td></td><td></td><td></td><td>4. 5.</td></td<>					4. 5.
8. 39 Matt Bahr 1976-78 7 39 Robbie Gould 2001-04 8 39 Tyler Davis 2015-17 90 CAREER FIELD GOAL ATTEMPTS 1. 107 Kevin Kelly 2005-08 C 2. 80 Craig Fayak 1990-93 C 3. 75 Sam Ficken 2011-14 1 4. 67 Jake Pinegar 2018-22 2 5. 63 Grins Bahr 1977-75 3 63 Travis Forney 1996-99 7. 61 Matt Bahr 1976-78 61 Brett Conway 1993-96 61 Robbie Gould 2002-04 60 10. 59 Massimo Manca 1982, 84-86 7 7 11. 91.7 Jake Pinegar 2016 9 9 7 11. 91.7 Jake Pinegar 2019 3 83.3 Kevin Kelly 2008 4 12. 91.7 Jake Pinegar 2014 5 6 8 16 8.8					5. 6.
39 Tyler Davis 2015-17 9 CAREER FIELD GOAL ATTEMPTS 10 CAREER FIELD GOAL ATTEMPTS 10 1. 107 Kevin Kelly 2005-08 2. 80 Craig fayak 1990-93 3. 75 Sam Ficken 2011-14 4. 67 Jake Pinegar 2018-22 5. 63 Chris Bahr 1973-75 63 Travis Forney 1996-99 7. 61 Matt Bahr 1976-78 61 Brett Conway 1993-96 5 61 Robbie Gould 2002-04 66 10. 59 Massimo Manca 1982, 84-86 7 91.7 Jake Pinegar 2019 3 83.3 Kevin Kelly 2008 4. 82.8 Sam Ficken 2014 5 8.2.6 Ray Tarasi 1989 1 6. 82.4 Anthony Fera 2011 81.0 Nick Gancitano 1983 5	8.	39		1976-78	7.
Image: Construct of the system of t					8.
CAREER FIELD GOAL ATTEMPTS - 1. 107 Kevin Kelly 2005-08 2. 80 Craig Fayak 1990-93 3. 75 Sam Ficken 2011-14 1 4. 67 Jake Pinegar 2018-22 2 5. 63 Chris Bahr 1973-75 3 61 Brett Conway 1993-96 5 61 Brett Conway 1993-96 5 61 Brett Conway 1993-96 5 61 Robbie Gould 2002-04 6 10. 59 Massimo Manca 1982, 84-86 7 7 14 10. 59 9 (Min. 10 Attempts) 10 1 91.7 1. 91.7 Jake Pinegar 2019 3 83.3 1. 91.7 Jake Pinegar 2014 5 10 1. 91.7 Jake Pinegar 2011 82.4 R24 Ryan Barker 2024		39	lyler Davis	2015-17	9.
1. 107 Kevin Kelly 2005-08 2. 80 Craig Fayak 1990-93 C 3. 75 Sam Ficken 2011-14 1 4. 67 Jake Pinegar 2018-22 2 5. 63 Chris Bahr 1973-75 3 61 Brett Conway 1993-96 6 61 Bretk Conway 1993-96 6 61 Bobie Gould 2002-04 6 91.7 Jake Pinegar 2019 3 3.83 Kevin Kelly 2008 4 8.23 Sam Ficken 2014 5 5.82.6 Ray Tarasi 1989 6 8.2.4 Ryan Barker	CAH	REER	FIELD GOAL	ATTEMPTS	10.
2. 80 Craig Fayak 1990-93 3. 75 Sam Ficken 2011-14 1 4. 67 Jake Pinegar 2018-22 2 5. 63 Chris Bahr 1973-75 3 63 Travis Forney 1996-99 3 7. 61 Matt Bahr 1976-78 4 61 Brett Conway 1993-96 5 61 Robbie Gould 2002-04 6 10. 59 Massimo Manca 1982, 84-86 7 70 (Min. 10 Attempts) 10 10 91/7 Jake Pinegar 2019 3. 83.3 Kevin Kelly 2008 4 82.8 Sam Ficken 2014 5. 82.4 Ryan Barker 2024 8 81.5 Matt Bahr 1978 4 9. 81.0 Nick Gancitano 1983 55 10 80.8 Travis Forney 1999 6 80.8 Massimo Manca 1985 7 9 10 7.7.6 Nick Gancitano					
4. 67 Jake Pinegar 2018-22 2 5. 63 Chris Bahr 1973-75 63 63 Travis Forney 1996-99 3 61 Matt Bahr 1976-78 4 61 Brett Conway 1993-96 55 61 Robbie Gould 2002-04 66 10. 59 Massimo Manca 1982, 84-86 7 (Min. 10 Attempts) 10 1. 91.7 Tyler Davis 2016 91.7 9. (Min. 10 Attempts) 10 10 9. 1. 91.7 Jake Pinegar 2019					C
5. 63 Chris Bahr 1973-75 63 63 Travis Forney 1996-99 7. 61 Matt Bahr 1976-78 4 61 Brett Conway 1993-96 55 61 Robbie Gould 2002-04 66 10. 59 Massimo Manca 1982, 84-86 7 (Min. 10 Attempts) 10 1. 91.7 Tyler Davis 2016 91.7 Jake Pinegar 2019 3. 3. 83.3 Kevin Kelly 2008 4. 82.8 Sam Ficken 2014 5. 82.6 Ray Tarasi 1989 1 6. 82.4 Anthony Fera 2011 82.4 81.5 Matt Bahr 1978 4 9. 81.0 Nick Gancitano 1983 55 10. 80.8 Travis Forney 1999 6 10. 81.0 Nick Gancitano 1983 57 7 10 7.7.6 Nick Gancitano 1983 57 10. 77.6 Nick Gancitano 1981.5					1.
63 Travis Forney 1996-99 7. 61 Matt Bahr 1976-78 61 61 Brett Conway 1993-96 53 61 Robbie Gould 2002-04 66 10. 59 Massimo Manca 1982, 84-86 7 01. 59 Massimo Manca 1982, 84-86 7 01. 59 Massimo Manca 1982, 84-86 7 01. 91.7 Jake Pinegar 2019 38 83.3 Kevin Kelly 2008 4 1. 91.7 Jake Pinegar 2019 3. 83.3 Kevin Kelly 2008 4 3. 82.4 Ryan Barker 2024 8 81.5 Matt Bahr 1978 4 9. 81.0 Nick Gancitano 1983 55 10 80.8 Travis Forney 1999 66 80.8 Massimo Manca 1985 7 7 9 10 7.0 61 Notk Gancitano 1981-84 3 <td< td=""><td></td><td></td><td></td><td></td><td>2.</td></td<>					2.
7. 61 Matt Bahr 1976-78 4 61 Brett Conway 1993-96 5 61 Robbie Gould 2002-04 60 10. 59 Massimo Manca 1982, 84-86 7 91.7 Jake Pinegar 2019 8 91.7 Jake Pinegar 2019 9 1. 91.7 Jake Pinegar 2019 3. 83.3 Kevin Kelly 2008 4 4. 82.8 Sam Ficken 2014 5. 82.4 Anthony Fera 2011 82.4 Ryan Barker 2024 8 8.1.5 Matt Bahr 1978 4 9. 81.0 Nick Gancitano 1983 5 10. 80.8 Travis Formey 1999 6 80.8 Massimo Manca 1985 7 9. 7.7.6 Nick Gancitano 1981 5 10. 80.8 Travis Forme, 1999 6 7 10. 79.6 Tyler Davis 2015-17 10 <td>5.</td> <td></td> <td></td> <td></td> <td>3.</td>	5.				3.
61 Brett Conway 1993-96 5 61 Robbie Gould 2002-04 6 10. 59 Massimo Manca 1982, 84-86 7 10. 59 Massimo Manca 1982, 84-86 7 10. 59 Massimo Manca 1982, 84-86 7 11. 91.7 Tyler Davis 2016 9 12. 91.7 Jake Pinegar 2019 9 3. 83.3 Kevin Kelly 2008 4 4. 82.8 Sam Ficken 2014 5 5. 82.6 Ray Tarasi 1989 1 6. 82.4 Anthony Fera 2011 8 2 8. 81.5 Matt Bahr 1978 4 9 81.0 Nick Gancitano 1983 5 10. 80.8 Travis Forney 1999 6 80.8 Massimo Manca 1985 7 11. 77.6 Nick Gancitano 1981-84 3<	7.				4.
10. 59 Massimo Manca 1982, 84-86 7 10. 59 Massimo Manca 1982, 84-86 7 8 SEASON FIELD GOAL PCT. 9 (Min. 10 Attempts) 10 1. 91.7 Jake Pinegar 2019 3. 83.3 Kevin Kelly 2008 4. 82.8 Sam Ficken 2014 5. 82.6 Ray Jarasi 1989 6. 82.4 Anthony Fera 2011 82.4 Ryan Barker 2024 8. 81.5 Matt Bahr 1978 9. 81.0 Nick Gancitano 1983 10. 80.8 Travis Forney 1999 80.8 Massimo Manca 1985 7 Samis Forney 1999 80.8 Massimo Manca 1985 7 Yick Gancitano 1981-84 3. 75.0 Collin Wagner 2006-10 4. 74.6 Travis Forne. 1996-99 5. 73.8 Brett Conway 1993-96 6. 73.1 Jake Pinegar 2018-22 7. 72.9 Kevin Kelly 2005-08 8. 72.0<					5.
SEASON FIELD GOAL PCT. 9 (Min. 10 Attempts) 10 1. 91.7 Tyler Davis 2016 91.7 Jake Pinegar 2019 3. 83.3 Kevin Kelly 2008 4. 82.8 Sam Ficken 2014 5. 82.6 Ray Tarasi 1989 6. 82.4 Anthony Fera 2011 82.4 Ryan Barker 2024 8. 81.5 Matt Bahr 1978 9. 81.0 Nick Gancitano 1983 10. 80.8 Travis Forney 1999 80.8 Massimo Manca 1985 7 7 1. 79.6 Tyler Davis 2015-17 10. 7.7.6 Nick Gancitano 1981-84 3. 75.0 Collin Wagner 2006-10 P 1. 79.6 Tyler Davis 2015-17 10 2. 77.6 Nick Gancitano 1981-84 3 3. 75.0 Collin Wagner 2006-10 P 5. 73.8 Brett Conway 1993-96 6 6. 73.1 Jake Pinegar 2018-22 7 7. 72.9 Kevin Kelly 2005-08 2 8. 72.0 Sam Ficken 2011-14 9 </td <td></td> <td></td> <td></td> <td></td> <td>6.</td>					6.
SEASON FIELD GOAL PCT. 9 (Min. 10 Attempts) 10 1. 91.7 Tyler Davis 2016 91.7 Jake Pinegar 2019 3. 83.3 Kevin Kelly 2008 4. 82.8 Sam Ficken 2014 5. 82.6 Ray Tarasi 1989 6. 82.4 Anthony Fera 2011 82.4 Ryan Barker 2024 8. 81.5 Matt Bahr 1978 9. 81.0 Nick Gancitano 1983 10. 80.8 Travis Forney 1999 80.8 Massimo Manca 1985 7 7.76 Nick Gancitano 1981 10. 79.6 Tyler Davis 2015-17 10. 2.77.6 Nick Gancitano 1981-84 3. 75.0 Collin Wagner 2006-10 P 1. 79.6 Tyler Davis 2015-17 10 2. 77.6 Nick Gancitano 1981-84 3 3. 75.0 Collin Wagner 2006-10 P 4. 74.6 Travis Forme. 1996-99 5 5. 73.8 Brett Conway 1993-96 6 6. 73.1 Jake Pinegar 2011-14 9 9. 69.0 Herb Menhard	10.	59	Massimo Manca	1982, 84-86	7.
(Min. 10 Attempts) 10 1. 91.7 Tyler Davis 2016 91.7 Jake Pinegar 2019 3. 83.3 Kevin Kelly 2008 4. 82.8 Sam Ficken 2014 5. 82.6 Ray Tarasi 1989 6. 82.4 Anthony Fera 2011 82.4 Anthony Fera 2011 82.4 Anthony Fera 2024 8. 81.5 Matt Bahr 1978 9. 81.0 Nick Gancitano 1983 10. 80.8 Travis Forney 1999 80.8 Massimo Manca 1985 7 7.7.6 Nick Gancitano 1981.7 10. 79.6 Tyler Davis 2015-17 10. 77.6 Nick Gancitano 1981-84 3. 75.0 Collin Wagner 2006-10 4. 74.6 Travis Forne. 1996-99 5. 73.8 Brett Conway 1993-96 6. 73.1 Jake Pinegar 2011-14 9. 69.0 Herb Menhardt 1976, 78-80 10. 67.8 Massimo Manca 1982, 84-86 5. LONGEST FIELD GOALS 7. 1. 57 Jordan Stout vs. Pitt 2019 2. 55 Chris Bahr at Temple 1975 <td></td> <td>CEVC</td> <td></td> <td></td> <td>8.</td>		CEVC			8.
1. 91.7 Tyler Davis 2016 91.7 Jake Pinegar 2019 3. 83.3 Kevin Kelly 2008 4. 82.8 Sam Ficken 2014 5. 82.6 Ray Tarasi 1989 1 6. 82.4 Anthony Fera 2011 82.4 Ryan Barker 2024 8. 81.5 Matt Bahr 1978 9. 81.0 Nick Gancitano 1983 5 10. 80.8 Travis Forney 1999 6 80.8 Massimo Manca 1985 7 11. 79.6 Tyler Davis 2015-17 10 2. 77.6 Nick Gancitano 1981-84 3 750 Collin Wagner 2006-10 P' 1. 79.6 Tyler Davis 2015-17 10 2 7.7.6 Nick Gancitano 1981-84 3. 750 Collin Wagner 2006-10 P' 4 4 2 7 7.2.9 Kevin Kelly 2005-08 1. 4 74.6		JLAC			9. 10.
3. 83.3 Kevin Kelly 2008 4. 82.8 Sam Ficken 2014 5. 82.6 Ray Tarasi 1989 6. 82.4 Anthony Fera 2011 82.4 Ryan Barker 2024 8. 81.5 Matt Bahr 1978 9. 81.0 Nick Gancitano 1983 10. 80.8 Travis Forney 1999 80.8 Massimo Manca 1985 7 CAREER FIELD GOAL PCT. 9 9 1 2. 77.6 Nick Gancitano 1981-84 3 75.0 Collin Wagner 2006-10 2. 77.6 Nick Gancitano 1981-84 3 75.0 Collin Wagner 2006-10 P 5. 73.8 Brett Conway 1993-96 6 6 73.1 Jake Pinegar 2018-22 7 72.9 Kevin Kelly 2005-08 1 8 10 67.8 Massimo Manca 1982, 84-86 5 5 10. 67.8 Massimo Manca 1982, 84-86 5	1.	91.7			10.
4. 82.8 Sam Ficken 2014 1 5. 82.6 Ray Tarasi 1989 1 6. 82.4 Anthony Fera 2011 82.4 Ryan Barker 2024 8. 81.5 Matt Bahr 1978 4 9. 81.0 Nick Gancitano 1983 55 10. 80.8 Travis Forney 1999 6 80.8 Massimo Manca 1985 7 7 CAREER FIELD GOAL PCT. 9 1. 79.6 Tyler Davis 2015-17 10 2. 77.6 Nick Gancitano 1981-84 3 3. 75.0 Golin Wagner 2006-10 P 2. 77.6 Nick Gancitano 1981-84 3 3. 75.0 Golin Wagner 2006-10 P 6. 73.1 Jake Pinegar 2018-22 7 7. 72.9 Kevin Kelly 2005-08 2 8. 72.0 Sam Ficken 2011-14 3 9. 6					
5. 82.6 Ray Tarasi 1989 1 6. 82.4 Anthony Fera 2011 82.4 Ryan Barker 2024 8. 81.5 Matt Bahr 1978 9. 81.0 Nick Gancitano 1983 10. 80.8 Travis Forney 1999 80.8 Massimo Manca 1985 7 CAREER FIELD GOAL PCT. 9 1. 79.6 Tyler Davis 2015-17 10 2. 77.6 Nick Gancitano 1981-84 3 75.0 Collin Wagner 2006-10 P' 1. 77.6 Nick Gancitano 1981-84 3 75.0 Collin Wagner 2006-10 P' 4. 74.6 Travis Forne. 1996-99 - - 73.1 Jake Pinegar 2018-22 - - 7. 7.2.9 Kevin Kelly 2005-08 1. - 8. 72.0 Sam Ficken 2011-14 2. 2. - - - - - - - - - -					
6. 82.4 Arthony Fera 2011 82.4 Ryan Barker 2024 8. 81.5 Matt Bahr 1978 9. 81.0 Nick Gancitano 1983 10. 80.8 Iravis Forney 1999 80.8 Massimo Manca 1985 7 10. 80.8 Iravis Forney 1999 60.3 Massimo Manca 1985 7 11. 79.6 Tyler Davis 2015-17 10 2. 77.6 Nick Gancitano 1981-84 3. 75.0 Collin Wagner 2006-10 P 12. 77.6 Nick Gancitano 1993-96 - - - - 14. 74.6 Travis Forne. 1996-99 - - - - P - - - - P - - - - P - - - - - - - - - - - - - - - - - - -					1.
82.4 Ryan Barker 2024 8. 81.5 Matt Bahr 1978 4 9. 81.0 Nick Gancitano 1983 5 10. 80.8 Travis Forney 1999 6 80.8 Travis Forney 1999 6 80.8 Massimo Manca 1985 7 CAREER FIELD GOAL PCT. 9 9 1 1. 79.6 Tyler Davis 2015-17 10 2. 77.6 Nick Gancitano 1981-84 3 75.0 Collin Wagner 2006-10 P' 4. 74.6 Travis Forne. 1996-99 5 73.8 Brett Conway 1993-96 6 6. 73.1 Jake Pinegar 2018-22 7 72.9 Kevin Kelly 2005-08 8 72.0 Sam Ficken 2011-14 2 9 69.0 Herb Menhardt 1976, 78-80 3 10. 67.8 Massimo Manca 1982, 84-86 5 5 5 5 5 <td></td> <td></td> <td></td> <td></td> <td></td>					
9. 81.0 Nick Gancitano 1983 55 10. 80.8 Travis Forney 1999 66 80.8 Massimo Manca 1985 77 80.8 Massimo Manca 1985 77 CAREER FIELD GOAL PCT. 88 1. 79.6 Tyler Davis 2015-17 10 2. 77.6 Nick Gancitano 1981-84 3 75.0 Collin Wagner 2006-10 P 4. 74.6 Travis Forne. 1996-99 5. 73.8 Brett Conway 1993-96 6. 6. 73.1 Jake Pinegar 2018-22 7. 72.9 Kevin Kelly 2005-08 2. 8. 72.0 Sam Ficken 2011-14 2. 60. Herb Menhardt 1976, 78-80 3. 10. 67.8 Massimo Manca 1982, 84-86 4. 5. 10. 67.8 Massimo Manca 1982, 84-86 5. 5. 5. 5. 5. 5. 5. 5. 5. 5. 5. 5. 5. 5. 5. 5. 5.					
10. 80.8 Travis Forney 1999 6 80.8 Massimo Manca 1985 7 CAREER FIELD GOAL PCT. 8 1. 79.6 Tyler Davis 2015-17 2. 77.6 Nick Gancitano 1981-84 3. 75.0 Collin Wagner 2006-10 4. 74.6 Travis Forne. 1996-99 5. 73.8 Brett Conway 1993-96 6. 73.1 Jake Pinegar 2018-22 7. 72.9 Kevin Kelly 2005-08 1. 8. 72.0 Sam Ficken 2011-14 2. 9. 60.0 Herb Menhardt 1976, 78-80 10. 10. 67.8 Massimo Manca 1982, 84-86 4. 10. 67.8 Massimo Manca 1982, 84-86 4. 10. 67.8 Massimo Manca 1982, 84-86 4. 10. 67.8 Herb Menhardt 1975 9. 5.5 Chris					4.
80.8 Massimo Manca 1985 0 CAREER FIELD GOAL PCT. 9 1. 79.6 Tyler Davis 2015-17 10 2. 77.6 Nick Gancitano 1981-84 3. 75.0 Collin Wagner 2006-10 P' 4. 74.6 Travis Forne. 1993-96 6. 73.1 Jake Pinegar 2018-22 7. 72.9 Kevin Kelly 2005-08 1. 7. 72.9 Kevin Kelly 2005-08 3. 10. 67.8 Massimo Manca 1982, 84-86 5. 5. 5. 5. 5. 5. 1. 7. 7. 9. 9. 9. 3. 10. 67.8 Massimo Manca 1982, 84-86 5.					5.
CAREER FIELD GOAL PCT. 9 1. 79.6 Tyler Davis 2015-17 10 2. 77.6 Nick Gancitano 1981-84 10 3. 75.0 Collin Wagner 2006-10 P 4. 74.6 Travis Forne. 1996-99 5 5. 73.8 Brett Conway 1993-96 6 6. 73.1 Jake Pinegar 2018-22 7 7. 72.9 Kevin Kelly 2005-08 1. 9. 69.0 Herb Menhardt 1976, 78-80 3. 10. 67.8 Massimo Manca 1982, 84-86 4. 10. 67.8 Massimo Manca 1982, 84-86 5. LONGEST FIELD GOALS 7. 1. 57 <jordan pitt<="" stout="" td="" vs.=""> 2019 2. 55< Chris Bahr at Temple</jordan>	10.				6.
CAREER FIELD GUAL PCT. 9 1. 79.6 Tyler Davis 2015-17 10 2. 77.6 Nick Gancitano 1981-84 10 3. 75.0 Collin Wagner 2006-10 P 4. 74.6 Travis Forne. 1993-96 10 6. 73.1 Jake Pinegar 2018-22 11. 7. 72.9 Kevin Kelly 2005-08 1. 9. 69.0 Herb Menhardt 1976, 78-80 3. 10. 67.8 Massimo Manca 1982, 84-86 5. LONGEST FIELD GOALS 7. 7. 1. 57 Jordan Stout vs. Pitt 2019 8. 2. 55 Chris Bahr at Temple 1975 9. 5. 54 Herb Menhardt at NC State 1979 54 Sam Ficken vs. Kent State 2013 7. 53 Massimo Manca vs. Notre Dame 1985 53 Kevin Kelly vs. Iowa 2007 54 Eric Etze at Notre Dame 1985 55 Chris Bahr vs. West Virginia 1975 5. 54 Herb Menhardt at NC State 2013 7. 53 Massimo Kanca vs. Notre Dame 188 52 Eric Etze at Notre Dame 1985 53 Brett Conway					7. 8.
2. 77.6 Nick Gancitano 1981-84 3. 75.0 Collin Wagner 2006-10 P 4. 74.6 Travis Forne. 1996-99 5. 73.8 Brett Conway 1993-96 6. 73.1 Jake Pinegar 2018-22 7. 72.9 Kevin Kelly 2005-08 1. 8. 72.0 Sam Ficken 2011-14 2. 9. 69.0 Herb Menhardt 1976, 78-80 3. 10. 67.8 Massimo Manca 1982, 84-86 4. 50. LONGEST FIELD GOALS 7. 6. 1. 57 Jordan Stout vs. Pitt 2019 8. 2. 55 Chris Bahr at Temple 1975 9. 55 Chris Bahr at Syracuse 1975 5. 54 Herb Menhardt at NC State 2013 7. 53 Massimo Manca vs. Notre Dame 1985 53 54 Sam Ficken vs. Kent State 2013 7. 53 Jordan Stout vs. Idaho 2019 3. <					9.
3. 75.0 Collin Wagner 2006-10 ₽ 4. 74.6 Travis Forne. 1996-99 . 5. 73.8 Brett Conway 1993-96 . 6. 73.1 Jake Pinegar 2018-22 . 7. 72.9 Kevin Kelly 2005-08 1. 8. 72.0 Sam Ficken 2011-14 2. 9. 69.0 Herb Menhardt 1976,78-80 3. 10. 67.8 Massimo Manca 1982,84-86 4. 10. 67.8 Massimo Manca 1982,84-86 6. 10. 67.8 Massimo Manca 1982,84-86 5. 10. 67.8 Massimo Manca 1982,84-86 4. 11. 57 Jordan Stout vs. Pitt 2019 8. 2. 55 Chris Bahr at Temple 1975 9. 55 Chris Bahr at Syracuse 107 53 Massimo Manca vs. Notre Dame 188 53 Kevin Kelly vs. Iowa 2007 1. 53 1. 53 54					10.
4. 74.6 Travis Forne. 1996-99 5. 73.8 Brett Conway 1993-96 6. 73.1 Jake Pinegar 2018-22 7. 72.9 Kevin Kelly 2005-08 1. 8. 72.0 Sam Ficken 2011-14 2. 9. 69.0 Herb Menhardt 1976, 78-80 3. 10. 67.8 Massimo Manca 1982, 84-86 5. LONGEST FIELD GOALS 6. 1. 57 Jordan Stout vs. Pitt 2019 8. 2. 55 Chris Bahr at Temple 1975 9. 5.5 54 Herb Menhardt at NC State 1975 5. 54 Herb Menhardt at NC State 1979 54 Sam Ficken vs. Kent State 2007 1. 7. 53 Massimo Manca vs. Notre Dame 1985 53 Kevin Kelly vs. Iowa 2007 1. 54 Lerb Menhardt tot. Vs. Idaho 2019 3. 55 Chris Bahr at Syracuse 10. 52 Chris Bahr vs. West Virginia					וס
5. 73.8 Brett Conway 1993-96 6. 73.1 Jake Pinegar 2018-22 7. 72.9 Kevin Kelly 2005-08 8. 72.0 Sam Ficken 2011-14 9. 69.0 Herb Menhardt 1976, 78-80 3. 10. 67.8 Massimo Manca 1982, 84-86 5. I. 57 Jordan Stout vs. Pitt 2019 8. 2. 55 Chris Bahr at Temple 1975 9. 55 Chris Bahr at Ohio State 1975 10. 55 Schris Bahr at Syracuse 1975 10. 55 Stasm Ficken vs. Notre Dame 1985 3. 53 Kevin Kelly vs. Iowa 2007 1. 54 Herb Menhardt at NC State 2017 1. 55 Sam Ficken vs. Notre Dame 1985 3. 54 Herb Menhardt at NC State 2017 1. 55 Sam Ficken vs. Notre Dame 1985 3. 54 Jordan Stout vs. Iodaho 2019 3. 55 Chris Ba					T (
6. 73.1 Jake Pinegar 2018-22 7. 72.9 Kevin Kelly 2005-08 8. 72.0 Sam Ficken 2011-14 9. 69.0 Herb Menhardt 1976, 78-80 10. 67.8 Massimo Manca 1982, 84-86 10. 67.8 Massimo Manca 1982, 84-86 10. 67.8 Massimo Manca 1982, 84-86 11. 57 Jordan Stout vs. Pitt 2019 2. 55 Chris Bahr at Temple 1975 5. 54 Herb Menhardt at NC State 1979 55 Chris Bahr at Syracuse 1975 5. 54 Herb Menhardt at NC State 2013 7. 53 Massimo Manca vs. Notre Dame 1985 53 Kevin Kelly vs. Iowa 2007 1. 52 Chris Bahr vs. West Virginia 1975 53 Jordan Stout vs. Idaho 2019 3. 10. 52 Chris Bahr vs. West Virginia 1975 54 Sam Ficken vs. Kent State 2013 7. 53		73.8			
7. 7.2.5 Sam Ficken 2011-14 2. 8. 72.0 Sam Ficken 2011-14 3. 9. 69.0 Herb Menhardt 1976, 78-80 3. 10. 67.8 Massimo Manca 1982, 84-86 5. I. 57 Jordan Stout vs. Pitt 2019 8. 2. 55 Chris Bahr at Temple 1975 9. 55 Chris Bahr at Ohio State 1975 10. 55 Schris Bahr at Syracuse 1975 10. 55 Sam Ficken vs. Kent State 2013 7. 7. 53 Massimo Manca vs. Notre Dame 1985 53 Kevin Kelly vs. Iowa 2007 1. 54 Sam Ficken vs. Kent State 2017 1. 53 Kevin Kelly vs. Iowa 2007 1. 54 Sam Ficken vs. West Virginia 1975 3. 55 Chris Bahr vs. West Virginia 1975 3. 54 See Kett Conway vs. Iowa 2007 1. 55 See Tict Etze at Notre Dame 1988 5. <td></td> <td></td> <td></td> <td></td> <td>1</td>					1
a. 72.0 Shiri Ricell 27.0 3. b. 67.8 Massimo Mancat 1976, 78.80 3. 10. 67.8 Massimo Manca 1982, 84.86 4. 10. 67.8 Massimo Manca 1982, 84.86 5. 10. 67.8 Massimo Manca 1982, 84.86 5. 11. 57 Jordan Stout vs. Pitt 2019 8. 2. 55 Chris Bahr at Temple 1975 9. 55 Chris Bahr at Ohio State 1975 10. 55 55 Chris Bahr at Syracuse 1975 10. 54 Sam Ficken vs. Kent State 2013 7. 53 Massimo Manca vs. Notre Dame 1985 53 Kevin Kelly vs. Iowa 2007 1. 50 Chris Bahr Stout vs. Idaho 2019 3. 1. 1. 1. 52 Chris Bahr Vs. West Virginia 1975 4. 1. 1. 53 Kevin Kelly vs. Iowa 2007 1. 1. 1. 52 Chris Bahr vs. West Virginia 1975 4.					
10. 67.8 Massimo Manca 1982, 84-86 4. 10. 67.8 Massimo Manca 1982, 84-86 5. LONGEST FIELD GOALS 7. 6. 6. 1. 57 Jordan Stout vs. Pitt 2019 8. 2. 55 Chris Bahr at Temple 1975 9. 55 Chris Bahr at Ohio State 1975 5. 54 Herb Menhardt at NC State 2013 7. 53 Kevin Kelly vs. Iowa 2007 1. 53 Jordan Stout vs. Idaho 2019 3. 10. 52 Chris Bahr at Syracuse 1975 54 Herb Menhardt at NC State 2013 7. 53 Massimo Manca vs. Notre Dame 1985 53 Kevin Kelly vs. Iowa 2007 1. 52 Chris Bahr vs. West Virginia 1975 4. 52 Ercic Etze at Notre Dame 1988 5. 52 Brett Conway vs. Temple 1996 5. 52					3.
LONGEST FIELD GOALS6.1. 57Jordan Stout vs. Pitt20192. 55Chris Bahr at Temple197555Chris Bahr at Ohio State197555Chris Bahr at Ohio State197555Chris Bahr at Nc State197555S4Herb Menhardt at NC State197954Sam Ficken vs. Kent State20137. 53Massimo Manca vs. Notre Dame198553Kevin Kelly vs. Iowa20072.54Sart Ficken vs. Kent State20193.7. 53Jordan Stout vs. Idaho20193.10. 52Chris Bahr vs. West Virginia19754.52Ercic Etze at Notre Dame19885.52Brett Conway vs. Temple19965.53Keyin Kelly va Stvarcuse20086.					4.
1. 57 Jordan Stout vs. Pitt 2019 2. 2. 55 Chris Bahr at Temple 1975 9. 55 Chris Bahr at Ohio State 1975 10. 55 Chris Bahr at Syracuse 1975 10. 55 Chris Bahr at Syracuse 1975 5. 54 Herb Menhardt at NC State 1979 54 53 Kasimo Manca vs. Notre Dame 1985 1. 53 Kevin Kelly vs. Iowa 2007 2. 53 Jordan Stout vs. Idaho 2019 3. 10. 52 Chris Bahr vs. West Virginia 1975 52 Eric Etze at Notre Dame 1988 4. 52 Brett Conway vs. Temple 1996 5. 53 Brett Conway vs. Temple 1996 6.		τον	ונדפיד דודו ח		5. 6.
2. 55 Chris Bahr at Temple 1975 9. 55 Chris Bahr at Ohio State 1975 10. 55 Chris Bahr at Syracuse 1975 10. 56 Herb Menhardt at NC State 1979 10. 54 Herb Menhardt at NC State 2013 10. 7. 53 Massimo Manca vs. Notre Dame 1985 53 Kevin Kelly vs. Iowa 2007 2. 53 Jordan Stutt vs. Idaho 2019 3. 52 Chris Bahr vs. West Virginia 1975 4. 52 Ercic Etze at Notre Dame 1988 5. 53 Bretit Conway vs. Temple 1996 5. 54 Evenit Kelly at Svracuse 2008 6.	1				7. 8
55Chris Bahr at Ohio State197510.55Chris Bahr at Syracuse19755.54Herb Menhardt at NC State197954Sam Ficken vs. Kent State20137.53Massimo Manca vs. Notre Dame198553Kevin Kelly vs. Iowa20072.53Jordan Stout vs. Idaho20193.10.52Chris Bahr vs. West Virginia19754.52Eric Etze at Notre Dame19885.53Brett Conway vs. Temple19966.					
55 Chris Bahr at Syracuse 1975 5. 54 Herb Menhardt at NC State 1979 54 Sam Ficken vs. Kent State 2013 7. 53 Massimo Manca vs. Notre Dame 1985 53 Kevin Kelly vs. Iowa 2007 1. 53 Jordan Stout vs. Iddaho 2019 3. 10. 52 Chris Bahr vs. West Virginia 1975 4. 52 Eric Etze at Notre Dame 1988 4. 52 Brett Conway vs. Temple 1996 5. 53 Kevin Kelly at Svracuse 2008 6.	۷.				
5. 54 Herb Menhardt at NC State 1979 54 Sam Ficken vs. Kent State 2013 7. 53 Massimo Manca vs. Notre Dame 1985 53 Kevin Kelly vs. Iowa 2007 2. 53 Jordan Stout vs. Idaho 2019 3. 10. 52 Chris Bahr vs. West Virginia 1975 52 Ercic Etze at Notre Dame 1988 4. 52 Brett Conway vs. Temple 1996 5. 52 Kevin Kelly vat Svraruse 2008 6.					
7. 53 Massimo Manca vs. Notre Dame 1985 1. 53 Kevin Kelly vs. Iowa 2007 2. 53 Jordan Stout vs. Idaho 2019 3. 10. 52 Chris Bahr vs. West Virginia 1975 4. 52 Eric Etze at Notre Dame 1988 5. 52 Fert Conway vs. Temple 1996 5. 52 Kevin Kelly at Suracruse 2008 6. 53 54	5.				
53 Kevin Kelly vs. lowa 2007 1. 53 Jordan Stout vs. ldaho 2019 3. 10. 52 Chris Bahr vs. West Virginia 1975 4. 52 Eric Etze at Notre Dame 1988 5. 52 Fert Conway vs. Temple 1996 5. 52 Kevin Kelly at Surgicise 2008 6. 5.	7				
53 Jordan Stout vs. Idaho 2019 2. 10. 52 Chris Bahr vs. West Virginia 1975 3. 52 Eric Etze at Notre Dame 1988 4. 52 Brett Conway vs. Temple 1996 5. 52 Kevin Kellv at Svracuse 2008 6.	7.				1.
10. 52 Chris Bahr vs. West Virginia 1975 5. 52 Eric Etze at Notre Dame 1988 4. 52 Brett Conway vs. Temple 1996 5. 52 Kevin Kelly at Svracuse 2008 6.					2.
52 Eric Etze at Notre Dame 1988 5. 52 Brett Conway vs. Temple 1996 6. 52 Kevin Kelly at Suracuse 2008 6.	10.				
52 Brett Conway vs. Tempte 1996 52 Kevin Kelly at Syracuse 2008 6.		52	Eric Etze at Notre I	Dame 1988	
57 Kevin Kelly at Syractise 7008					5. 6.
, , , , , , , , , , , , , , , , , , , ,					7.
52 JORGAN STOUT VS. MICHIGAN 2021 14 51 Pete Mauthe at Pittsburgh 1912 8.	14				8.
51 Brett Conway vs Michigan 1995	17.				9.
51 Ryan Primanti vs. Illinois 2000		51	Ryan Primanti vs.	Illinois 2000	10.
51 Robbie Gould at Wisconsin 2002		51	Robbie Gould at W	lisconsin 2002	

18.	EO	Chric Pahr at Suracuca	1072
10.	50	Chris Bahr at Syracuse	1973
	50 50	Chris Bahr at Pittsburgh Matt Bahr vs. Syracuse	1974 1978
	50	Massimo Manca vs. Alaba	
	50	Massimo Manca vs. Notre D	
	50	Craig Fayak at Alabama	1990
	50	Travis Forney at Minneso	
	50	Robbie Gould vs. Virginia	2002
	50	Kevin Kelly at Wisconsin	2002
	50	Sam Ficken vs. Temple	2000
	50	Jordan Stout vs. Ohio State	2020
	50	Jordan Stout vs. Indiana	2020
	50	Jake Pinegar at Indiana	2021
	50	Jake Pinegar vs. Maryland	2022
	50	Alex Felkins vs. Indiana	2022
	50	nick renalis vs. maiana	2025
SF		EXTRA POINTS I	
	11001		
1.	71	Tyler Davis	2017
2.	62	Brett Conway	1994
	62	Tyler Davis	2016
4.	60	Kevin Kelly	2008
5.	59	Al Vitiello	1971
6.	57	Jake Pinegar	2022
7.	56	Jake Pinegar	2019
8.	53	Jake Pinegar	2018
9.	49	Kevin Kelly	2005
10.	47	Alex Felkins	2023
	45	Ryan Barker	2024
CA	REEF	EXTRA POINTS I	ADE
1.	195	Jake Pinegar	2018-22
2.	183	Kevin Kelly	2005-08
3.	144	Tyler Davis	2015-17
4.	141	Brett Conway	1993-96
5.	132	Craig Fayak	1990-93
6.	117	Travis Forney	1996-99
o. 7.	115	Robbie Gould	2002-04
8.	109	Sam Ficken	2011-14
9.	98	Al Vitiello	1971-72
10.	86	Massimo Manca 19	82, 84-86
	С	AREER PAT PCT.	
		(Min. 50 Attempts)	
1.	100.0	(59-59) Herb Menhardt 1	976, 78-80
		(85-85) Collin Wagner	
		(144-144) Tyler Davis	
			2015-17
4.		141-142) Brett Conway	1993-96
5.		183-185) Kevin Kelly	2005-08
6.	98.9 (8	36-87) Massimo Manca '	1982, 84-86
7.	97.3 (*	109-112) Sam Ficken	2011-14
8.	96.7 (*	117-121) Travis Forney	1996-99
9.		95-202) Jake Pinegar	2018-22
10.	,	76-79) Nick Gancitand	
		,	
זי	INT	'ING	
-			
	PUN	T AVERAGE, CAREE	n
1	44.54	(Min. 50 punts)	2010 21
1.	44.54	Jordan Stout	2019-21
2.	44.41		23-pres.
3.	44.28	Barney Amor	2022
4.	43.13	Jeremy Boone	2007-09
5. 6	43.03	Blake Gillikin	2016-19
6. 7	43.00	George Reynolds	1980-83
7. o	41.84	Pat Pidgeon Palph Giacomarro	1996-99
8. a	41.79 41 74	Ralph Giacomarro	1979-82 2003-06
9. 0	41.74	Jeremy Kapinos	2003-06
0.	41.73	Anthony Fera	2008-11
	PUN	T AVERAGE, SEASO	IN
		(Min. 30 punts)	
1.	46.01	Jordan Stout	2021
2.	45.80	Riley Thompson	2023
3.	44.28	Barney Amor	2022
4.	43.95	Blake Gillikin	2018
5.	43.55	Ralph Giacomarro	1981
6.	43.32	Jeremy Boone	2009
7.	43.31	Ralph Giacomarro	1980
7. 8.	43.31 43.15	Blake Gillikin	2017
7. 8. 9.	43.31 43.15 43.03	Blake Gillikin Jeremy Boone	2017 2008
7. 8. 9. 0.	43.31 43.15 43.03 43.02	Blake Gillikin Jeremy Boone Jeremy Boone	2017 2008 2007
7. 8. 9.	43.31 43.15 43.03	Blake Gillikin Jeremy Boone Jeremy Boone	2017 2008

2024

RET	URNS
LO	NGEST PUNT RETURNS
1. 100	· · · · · · · · · · · · · · · · · · ·
2.92 3.90	Mark Robinson vs. Rutgers 1982 Bruce Branch vs. Indiana 1999
4.85	Wally Triplett vs. West Virginia 1948
85	Mike Guman at West Virginia 1978
6.84 7.83	O.J. McDuffie at Syracuse 1989 Gary Hayman vs. NC State 1973
8.81	Bryant Johnson vs. Michigan State 2002
81	Jahan Dotson vs. Michigan State 2020
LON	GEST KICKOFF RETURNS
1. 101	
	Fritz Barrett vs. Carnegie Tech 1910 Roger Kochman vs. Syracuse 1959
	 Roger Kochman vs. Syracuse 1959 Rich Mauti at Temple 1975
100	Chaz Powell vs. Youngstown State 2010
100 10 0	Lamont Wade vs. Illinois 2020 Xicholas Singleton at Rutgers 2022
8. 98	Nicholas Singleton at Rutgers 2022 Thomas Evans vs. Marshall 1930
98	Gary Hayman at Maryland 1973
98	Saquon Barkley vs. Indiana 2017
KICK	RETURN AVERAGE, CAREER
1. 29	<i>(Min. 15 returns)</i> 9.6 Larry Joe 1946-48
	3.8 Curt Warner 1979-82
	3.4Charlie Pittman1967-69
	7.8 Saquon Barkley 2015-17 5.9 Gary Hayman 1972-73
	5.3 Blair Thomas 1985-87, 89
	5.7 Roger Kochman 1959-62
	5.6 Chaz Powell 2008-11 4.6 Lydell Mitchell 1969-71
	1.4 Shelly Hammonds 1990-93
	4.3 Nicholas Singleton 2022-pres.
SCC	RING
	CAREER SCORING
Poir	
1. 42 2. 34	· · · · · · · · · · · · · · · · · · ·
3. 31	8 53 0 0 Saquon Barkley 2015-17
4. 28	
5. 27 6. 27	
7. 26	
8. 25	
9. 24 10. 23	· · · · · · · · · · · · · · · · · · ·
23	0 38 **2 0 Nicholas Singleton 2022-pres.
*2-pt conv	rersion run; **2-pt conversion reception
	SEASON SCORING
Poir	
1. 17 2. 14	
3. 13	8 23 0 0 Ki-Jana Carter 1994
13	
5. 13 6. 12	· · ·
7. 12	
8. 12	· · · · · · · · · · · · · · · · · · ·
9. 11 10. 11	
	AREER TOUCHDOWNS
1. 5 2. 4	
3. 3	
	8 Nicholas Singleton 2022-pres.
5. 3 6. 3	
7. 3	
8. 3	2 Charlie Pittman 1967-69
	2 Bobby Engram 1991, 93-95
3	, , ,

זת	PP	NSE	
		ER TACKLES FOR	LOSS
		(Since 1975)	
1.	70.0	Courtney Brown	1996-99
2.	51.0	Brandon Short	1996-99
3.	45.0	Larry Kubin	1977-80
4.	43.0	Bruce Clark	1976-79
_	43.0	Justin Kurpeikis	1997-00
6.	42.0	Michael Haynes	1999-02
7.	41.0	Shane Conlan	1983-86
8.	39.0 39.0	LaVar Arrington Jimmy Kennedy	1997-99 1999-02
10.	38.0	Anthony Zettel	2012-15
11.	37.5		2022-pres.
12.	37.0	Yetur Gross-Matos	2017-19
13.	36.0	Matt Millen	1976-79
	36.0	Tamba Hali	2002-05
15.	34.0	Paul Posluszny	2003-06
	34.0	Dan Connor	2004-07
			TOCC
	EASL	IN TACKLES FOR	LU22
	20.0	(Since 1975)	
1.	29.0	Courtney Brown	1999
2.	24.0	Terry Killens	1995
3.	23.0 23.0	Larry Kubin Courtney Brown	1979 1998
	23.0	Michael Haynes	2002
6.	21.5	Maurice Evans	2002
0.	21.5		2022-pres.
8.	21.0	Tyoka Jackson	1993
9.	20.0	Bruce Clark	1978
	20.0	Todd Atkins	1994
	20.0	LaVar Arrington	1999
	20.0	Aaron Maybin	2008
14	20.0	Yetur Gross-Matos	2018
14. 15.	19.5	Carl Nassib	2015
15.	18.0	Five Tied, Last: Justin Kurpeikis	2000
		Justin Ruipentis	2000
		CAREER SACKS	
		(Since 1975)	
1.	33.0	Courtney Brown	1996-99
2.	30.0	Larry Kubin	1977-80
3.	25.5	Shane Conlan	1983-86
	25.5	Michael Haynes	1999-02
5.	24.5	Tyoka Jackson	1990-93
6.	22.0	Matt Millen	1976-79
0	22.0		2022-pres.
8. 9.	21.0 20.5	Todd Atkin Shaka Toney	1992-95 2017-20
9. 10.	20.3	Rich McKenzie	1989-92
10.	20.0	Anthony Zettel	2012-15
		SEASON SACKS	
		(Since 1975)	
1.	15.5	Carl Nassib	2015
2.	15.0	Larry Kubin	1979
	15.0	Michael Haynes	2002
4.	13.5	Courtney Brown	1999
5.	12.5	Maurice Evans	2007
6.	12.0	Larry Kubin	1978
~	12.0	Aaron Maybin	2008
8.	11.5	Shane Conlan	1983
10.	11.5 11.0	Courtney Brown Mark D'Onofrio	1998
10.	11.0	Terry Killens	1989 1995
	11.0	Tamba Hali	2005
	11.0		2005 2022-pres.
		Brad Scioli	1998
14.	10.0	Diau Sciuli	1990
14.	10.0		1990
		INTERCEPTION R	
	IGEST	INTERCEPTION R	
LON	NGEST 99* Mi 98 Wi		ETURNS 2012 1958

- 3. 91Mark Robinson at Pittsburgh19814. 90*Alan Zemaitis at Purdue20035. 87Ji'Ayir Brown at Maryland20216. 85Tom Silvano vs. Gettysburg193485Scott Radecic at West Virginia19828. 83Vaacov Yisrael at Iowa20039. 82Coop French at Penn1929
- 9. 82 Coop French at Penn 1929 82* Pete Curkendall vs. Maryland 1986 **Non-Scoring Play*

GAME RECAPS



Game 1	
Penn State (1-0, 0-0) 34	
West Virginia (0-1, 0-0) 12	

August 31, 2024 • 62,084 Milan Puskar Stadium • Morgantown, W. Va.

PSU WVU	1 0 0	2 20 6	3 7 0	4 7 6	ОТ 0 0	Final 34 12	
				PSU		WVU	
First Do	owns			21		19	
Rushes	-Yards		42	-222		37-85	
Passing	y Yards			235		161	
Comp-	Att-Int		12-18-0			15-29-1	
Total O	ffense			457		246	
Plays				60		66	
Fumbles (#-Lost)				1-1		4-2	
Penalti	8-60		1-5				
Possession Time			30:25			29:35	
3rd Down Conv.				5-11		4-14	
Red Zo		3-3		3-4			

Passing (Comp-Att-TD-Int-Yds)

PSU: Allar 11-17-3-0-216; Pribula 1-1-1-0-19. WVU: Greene 15-28-0-0-161; Marchiol 0-1-0-1-0.

Rushing (Att-Yds-TD)

PSU: Singleton 13-114-1; Allar 6-44-0. WVU: Donaldson 12-42-1; White 8-33-0.

Receiving (Rec-Yds-TD)

PSU: Wallace III 5-117-2; Warren 3-30-1; Evans 2-55-0. WVU: Ray 4-37-0; Fox 2-41-0; Clement 2-34-0.

Scoring Summary

Quarter, Time	Play	Score
2Q, 14:53 PSU	Wallace 50 yd pass Allar	6-0
2Q, 9:46 PSU	Allen 20 yd pass Allar	13-0
2Q, 6:15 WVU	Hayes 38 yd field goal	13-3
2Q, 0:37 WVU	Hayes 39 yd field goal	13-6
2Q, 0:06 PSU	Wallace 18 yd pass Allar	20-6
3Q, 10:16 PSU	Singleton 40 yd rush	27-6
4Q, 12:49 WVU	Donaldson 1 yd rush	27-12
4Q, 9:00 PSU	Warren 19 yd pass Pribula	34-12



Game 2	
Penn State (2-0, 0-0)	34
Bowling Green (0-2, 0-0)	27

September 7, 2024 • 103,861 Beaver Stadium • University Park, Pa.

BGSU PSU	1 10 7	2 14 13	3 0 7	4 3 7	ОТ 0 0	Final 27 34
			B	GSU		PSU
First Do	owns			20		21
Rushes	-Yards		26-121			37-234
Passing	g Yards		254			204
Comp-	Comp-Att-Int					13-20-1
Total O	ffense			375		438
Plays		66		57		
Fumbles (#-Lost)				0-0		1-0
Penalties (#-Lost)				3-18		7-76
Possession Time			3	2:00		28:00
3rd Do	wn Co	nv.		7-14		2-9
Red Zo	ne			3-3		3-4

Passing (Comp-Att-TD-Int-Yds)

PSU: Allar 13-20-2-1-204. BGSU: Bazelak 25-39-2-2-254. **Rushing (Att-Yds-TD)** PSU: Singleton 13-119-1; Allen 14-101-0. BGSU: Patterson 16-57-0; Johnson 5-46-1.

Receiving (Rec-Yds-TD)

PSU: Warren 8-146-0; Evans 2-34-1; Singleton 1-14-1.

BGSU: Fannin 11-137-1; Johnson 8-81-1; Pegues 3-11-0.

Scoring Summary

Quarter, Time Play Score 1Q, 12:39 BGSU Fannin 6 yd pass Bazelak 0-7 1Q, 10:14 PSU Allar 5 yd rush 7-7 1Q, 4:50 BGSU Kleather 33 yd field goal 7-10 2Q, 12:48 BGSU Johnson 15 vd pass Bazelak 7-17 2Q, 11:48 PSU Evans 29 yd pass Allar 14-17 Sahaydak 43 yd field goal 17-17 2Q, 5:28 PSU Johnson 41 yd rush 2Q, 3:32 BGSU 17-24 2Q, 0:10 PSU Sahaydak 28 yd field goal 20-24 Singleton 14 yd pass Allar 27-24 30, 6:13 PSU 4Q, 4:09 PSU Singleton 41 yd rush 34-24 4Q, 0:47 BGSU Kleather 42 yd field goal 34-27



Game 3	
Penn State (3-0, 0-0)	56
Kent State (0-4, 0-0)	0

September 21, 2024 • 109,526 Beaver Stadium • University Park, Pa.

KENT PSU	1 0 7	2 0 21	3 0 14	4 0 14	ОТ 0 0	Final 0 56
			K	ENT		PSU
First Do	owns			6		40
Rushes	-Yards	5	30)-49		50-309
Passing	y Yards	5		18		409
Comp-	2-1	13-0		24-31-1		
Total O		67		718		
Plays				43		81
Fumbles (#-Lost)				1-0		1-0
Penalties (#-Lost)			-	2-20		7-65
Possession Time			2	4:19		35:41
3rd Down Conv.				1-11		8-10
Red Zo	ne			0-0		7-7

Passing (Comp-Att-TD-Int-Yds)

PSU: Allar 17-21-3-0-309; Pribula 6-9-1-1-83. KENT: Sherrod 2-6-0-0-18; Ulatowski 0-6-0-0-0. **Rushing (Att-Yds-TD)** PSU: Singleton 11-81-0; Allen 11-66-0. KENT: Harris 10-20-0; Thomas 4-16-0. **Receiving (Rec-Yds-TD)**

PSU: Warren 5-50-0; Evans 4-116-1; Clifford 3-64-1.

KENT: Banks 1-13; Floriea 1-5.

Scoring Summary

Quarter, Time	Play S	Score
1Q, 2:38 PSU	Warren 16 yd pass Allar	7-0
2Q, 5:49 PSU	Singleton 17 yd pass Warrer	า14-0
2Q, 1:29 PSU	Clifford 14 yd pass Allar	21-0
2Q, 0:15 PSU	Allar 5 yd rush	28-0
3Q, 13:13 PSU	Evans 59 yd pass Allar	35-0
3Q, 4:55 PSU	Dinkins 13 yd pass Pribula	42-0
4Q, 9:21 PSU	Wallace 1 yd rush	49-0
4Q, 1:25 PSU	Pribula 1 yd rush	56-0



GAME RECAPS



September 28, 2024 • 109,911 Beaver Stadium • University Park, Pa.

ILL PSU	1 7 7	2 0 0	3 0 7	4 0 7	ОТ 0 0	Final 7 21	
				ILL		PSU	
First Do	owns			17		24	
Rushes-Yards			3	2-34		44-239	
Passing Yards				185	135		
Comp-Att-Int			16-	25-1	15-21-0		
Total Offense				219	37		
Plays				57		65	
Fumble	es (#-L	ost)		2-1		0-0	
Penalties (#-Lost)				9-60		6-63	
Possession Time			2	6:11		33:49	
3rd Do	wn Co	nv.		4-13		6-11	
Red Zo	ne			1-2		3-4	

Passing (Comp-Att-TD-Int-Yds)

PSU: Allar 15-21-0-0-135. ILL: Altmyer 16-25-1-1-185. **Rushing (Att-Yds-TD)** PSU: Allen 18-102-1; Singleton 16-94-1. ILL: Feagin 13-64-0; McCray 3-(-2)-0. **Receiving (Rec-Yds-TD)** PSU: Warren 4-34-0; Wallace III 3-38-0. ILL: Franklin 4-49-0; Beatty 2-39-0.

Scoring Summary					
Quarter, Time	Play	Score			
1Q, 9:36 ILL	Goda 4 yd pass Altmyer	0-7			
1Q, 5:34 PSU	Warren 3 yd rush	7-7			
3Q, 8:38 PSU	Singleton 4 yd rush	14-7			
4Q, 1:55 PSU	Allen 5 yd rush	21-7			



Game 5	
Penn State (5-0, 2-0)	27
UCLA (1-4, 0-3)	11

October 5, 2024 • 110,047 Beaver Stadium • University Park, Pa.

	1	2	3	4	ΟΤ	Final
UCLA	0	3	0	8	0	11
PSU	0	14	10	3	0	27
			U	CLA		PSU
First Do	owns			14		18
Rushes-Yards			29	9-93		30-85
Passing Yards				167		237
Comp-Att-Int			22-	30-0		17-24-0
Total Offense				260		322
Plays				59		54
Fumbles (#-Lost)				1-0		0-0
Penalties (#-Lost)			5	5-45		2-20
Possession Time			32	2:57		27:03
3rd Do	wn Co	nv.	6	5-15		7-12
Red Zo	ne			2-3		4-4

Passing (Comp-Att-TD-Int-Yds)

PSU: Allar 17-24-1-0-237. UCLA: Martin 22-30-1-0-167. **Rushing (Att-Yds-TD)** PSU: Allen 21-78-1; Allar 4(-3)-1. UCLA: Berger 9-38-0; Jones 5-38-0. **Receiving (Rec-Yds-TD)** PSU: Clifford 3-107-0; Warren 3-29-1. UCLA: Loya 6-57-1; Harden 5-59-0.

Scoring Summary Quarter, Time Play Score 2Q, 6:40 PSU Allar 1 yd rush 7-0 2Q, 2:51 UCLA Bhaghani 25 yd field goal 7-3 2Q, 0:20 PSU Warren 5 yd pass Allar 14-3 3Q, 8:36 PSU Barker 25 yd field goal 17-3 3Q, 2:57 PSU Allen 1 yd rush 24-3 4Q, 8:17 PSU Barker 40 yd field goal 27-3 4Q, 0:16 UCLA Loya 1 yd pass Martin 17-11



Game 6	
Penn State (6-0, 3-0) 3	3
USC (3-3, 1-3)	0

October 12, 2024 • 75,250 L.A. Memorial Coliseum • Los Angeles, Calif.

	1	2	3	4	ΟΤ	Final
PSU	3	3	14	10	3	33
USC	7	13	3	7	0	30
				PSU		USC
First D	owns			28		16
Rushe	31	-118		24-189		
Passing Yards				400		220
Comp-Att-Int			31-	44-3		20-34-1
Total Offense				518		409
Plays				75		58
Fumbles (#-Lost)				0-0		0-0
Penalties (#-Lost)				3-25		5-60
Possession Time			3	2:22		27:38
3rd Do	wn Co	nv.		4-13		2-11
Red Zo	one			6-6		2-2

Passing (Comp-Att-TD-Int-Yds)


PSU: Allar 30-43-2-3-391; Warren 1-1-0-0-9. USC: Moss 20-34-2-1-220. **Rushing (Att-Yds-TD)** PSU: Allen 16-56-1; Allar 4-32-0. USC: Marks 20-111-0; Joyner 3-82-1. **Receiving (Rec-Yds-TD)** PSU: Warren 17-224-1; Singleton 4-39-1. USC: Lemon 6-73-0; Hudson 4-36-1.

Scoring Summary

Quarter, Time	Play	Score
1Q, 4:53 PSU	Barker 34 yd field goal	3-0
1Q, 4:38 USC	Joyner 75 yd rush	3-7
2Q, 13:33 USC	Joyner 9 yd pass Moss	3-14
2Q, 10:05 USC	Lantz 45 yd field goal	3-17
2Q, 2:46 PSU	Barker 33 yd field goal	6-17
2Q, 0:07 USC	Lantz 47 yd field goal	6-20
3Q, 12:52 PSU	Warren 32 yd pass Allar	13-20
3Q, 4:42 PSU	Allen 1 yd rush	20-20
3Q, 0:28 USC	Lantz 39 yd field goal	20-23
4Q, 10:50, PSU	Barker 20 yd field goal	23-23
4Q, 5:56 USC	Hudson 5 yd pass Moss	23-30
4Q, 2:53, PSU	Singleton 14 yd pass Alla	r 30-30
OT, PSU	Barker 36 yd field goal	33-30



GAME RECAPS



Game 7 Penn State (7-0, 4-0) 28 Wisconsin (5-3, 2-2) 13

October 26, 2024 • 76,403 Camp Randall Stadium • Madison, Wis.

PSU WISC	1 0 3	2 7 7	3 7 3	4 14 0	ОТ 0 0	Final 28 13	
				PSU		WISC	
First Do	wns			22		16	
Rushes-Yards			35	-173		27-81	
Passing Yards			246			217	
Comp-Att-Int			25	25-31-0 22-42-			
Total Offense			419 29			298	
Plays			66			69	
Fumbles (#-Lost)				2-1		0-0	
Penalties (#-Lost)				6-41		5-33	
Possession Time			34:31			25:29	
3rd Dov	wn Co	onv.		8-14		7-18	
Red Zor	ne			2-2		2-3	

Passing (Comp-Att-TD-Int-Yds)

PSU: Allar 14-18-1-0-148; Pribula 11-13-1-0-98. WISC: Locke 22-42-0-1-217.

Rushing (Att-Yds-TD)

PSU: Allen 11-86-1; Singleton 12-49-0. WISC: Walker 22-59-1; Dupree 3-3-0.

Receiving (Rec-Yds-TD)

PSU: Warren 7-46-0; Wallace III 5-67-0. WISC: Pauling 8-79-0; Anthony II 7-68-0.

Scoring Summary Quarter, Time Play

Quarter, Time	Play	Score
1Q, 11:05 WIS	Vakos 50 yd field goal	0-3
2Q, 14:37 PSU	Singleton 6 yd pass Allar	r 7-3
2Q, 1:23 WIS	Walker 1 yd rush	7-10
3Q, 6:29 PSU	Reed 19 yd INT return	14-10
3Q, 2:44 WIS	Vakos 32 yd field goal	14-13
4Q, 10:01 PSU	Dinkins 1 yd pass Pribula	21-13
4Q, 3:10 PSU	Allen 24 yd rush	28-13



Game 8	
Ohio State (7-1, 4-1)	20
Penn State (7-1, 4-1)	13

November 2, 2024 • 111,030 Beaver Stadium • University Park, Pa.

OSU PSU	1 7 10	2 7 0	3 3 3	4 3 0	ОТ 0 0	Final 20 13
			(OSU		PSU
First D	owns			21		15
Rushes-Yards			40-176			32-120
Passing Yards				182 15		150
Comp-Att-Int		16-	16-24-1 13-21		13-21-1	
Total C	al Offense			358		270
Plays				64		53
Fumbl	es (#-Lo	ost)		1-1		0-0
Penalties (#-Lost)				2-15		5-45
Posses	sion Ti	me	3	1:29		28:31
3rd Do	wn Co	nv.		6-13		3-11
Red Zo	one			0-1		1-3

Passing (Comp-Att-TD-Int-Yds)

PSU: Allar 12-20-0-1-146; Pribula 1-1-0-0-4. OSU: Howard 16-24-2-1-182. **Rushing (Att-Yds-TD)** PSU: Warren 3-47-0; Allar 10-31-0. OSU: Judkins 14-95-0; Henderson 10-54-0. **Receiving (Rec-Yds-TD)** PSU: Singleton 6-54-0; Warren 4-47-0.

OSU: Smith 4-55-0; Egbuka 3-31-1.

Scoring Summary Ouarter, Time Play

Quarter, Time	Play	Score
1Q, 6:54 PSU	Barker 29 yd field goal	3-0
1Q, 5:37 PSU	Tracy 31 yd INT return	10-0
1Q, 1:59 OSU	Egbuka 25 yd pass Howar	rd 10-7
2Q, 11:54 OSU	Inniss 21 yd pass Howard	l 10-14
3Q, 10:40, OSU	Fielding 46 yd field goal	10-17
3Q, 5:03, PSU	Barker 44 yd field goal	13-17
4Q, 10:13, OSU	Fielding 39 yd field goal	13-20



Game 9	
Penn State (8-1, 5-1)	35
Washington (5-5, 3-4)	6

November 9, 2024 • 110,233 Beaver Stadium • University Park, Pa.

	1	2	3	4	ΟΤ	Final
UW	0	0	3	3	0	6
PSU	7	21	0	7	0	35
				UW		PSU
First D	owns			14		24
Rushe	s-Yards	5		74		266
Passing Yards				119		220
Comp-Att-Int			16-	23-1		20-30-0
Total Offense				193		486
Plays				56		70
Fumbles (#-Lost)				1-0		1-1
Penalties (#-Lost)				4-24		5-54
Posses	sion Ti	me	2	8;52		31:08
3rd Do	wn Co	onv.		4-13		10-13
Red Zo	one			2-3		5-6

Passing (Comp-Att-TD-Int-Yds)

PSU: Allar 20-28-1-0-220; Warren 0-2-0-0-0. UW: Rogers 10-13-0-1-59; Williams 6-10-0-0-60. **Rushing (Att-Yds-TD)** PSU: Allen 20-98-1; Smith 5-95-0. UW: Williams 10-38-0; Coleman 11-24-0. **Receiving (Rec-Yds-TD)** PSU: Warren 8-75-0; Wallace III 5-84-0

UW: Jackson 5-23-0; Boston 2-35-0.

Scoring Summary

Quarter, Time	Play	Score
1Q, 3:48, PSU	Pribula 8 yd rush	7-0
2Q, 9:22, PSU	Warren 2 yd rush	14-0
2Q, 3:23, PSU	Warren 2 yd rush	21-0
2Q, 0:23, PSU	Fleming 8 yd pass Allar	28-0
3Q, 9:47, UW	Gross 24 yd field goal	28-3
4Q, 13:33, UW	Gross 35 yd field goal	28-6
4Q, 4:50, PSU	Allen 1 yd rush	35-6

2024

GAME RECAPS



Game 10	
Penn State (9-1, 6-1) 49	
Purdue (1-9, 0-7) 10	

November 16, 2024 • 58,346 Ross-Ade Stadium • West Lafayette, Ind.

PSU PUR	1 14 0	2 7 3	3 21 0	4 7 7	ОТ 0 0	Final 49 10
				PSU		PUR
First D	owns			23		16
Rushes-Yards			34	234		28-85
Passing Yards			305			217
Comp-Att-Int			22-	27-0		15-31-0
Total Offense				539		302
Plays				61		59
Fumbles (#-Lost)				0-0		0-0
Penalties (#-Lost)				3-26		4-34
Possession Time			3	1:20		28:40
3rd Down Conv.		9	9-14		5-14	
Red Zone			3-3		2-2	

Passing (Comp-Att-TD-Int-Yds)

PSU: Allar 17-19-3-0-247; Pribula 5-8-1-0-58. PUR: Card 11-20-0-0-151; Browne 3-7-1-0-40. **Rushing (Att-Yds-TD)** PSU: Warren 3-63-1; Pribula 5-56-1.

PUR: Mockobee 11-40-0; Merriweather 2-16-0.

Receiving (Rec-Yds-TD)

PSU: Warren 8-127-1; Wallace III 2-54-1. PUR: Klare 7-91-1; Edrine 2-48-0.

Scoring Summary Quarter, Time Play

Quarter, Time	Play	Score
1Q, 10:08, PSU	Allen 2 yd pass Allar	7-0
1Q, 2:31, PSU	Warren 15 yd pass Allar	14-0
2Q, 8:47, PUR	Freehill 22 yd field goal	14-3
2Q, 6:04, PSU	Singleton 10 yd rush	21-3
3Q, 11:26, PSU	Warren 48 yd rush	28-3
3Q, 4:42, PSU	Wallace 46 yd pass Allar	35-3
3Q, 0:32, PSU	Pribula 49 yd rush	42-3
4Q, 9:50, PUR	Klare 20 yd pass Browne	42-10
4Q, 1:51, PSU	Reynolds 24 yd pass Pribula	49-10



Game 11	
Penn State (10-1, 7-1)	26
Minnesota (6-5, 4-4)	25

November 23, 2024 • 44,266 Huntington Bank Stadium • Minneapolis, Minn.

PSU MINN	1 0 7	2 16 12	3 7 3	4 3 3	ОТ 0 0	Final 26 25
				PSU		MINN
First Do	wns			20		18
Rushes-Yards			33	-117		36-106
Passing Yards				244		175
Comp-Att-Int			21-	28-0		15-23-1
Total Offense				361		281
Plays				61		59
Fumbles (#-Lost)				0-0		1-1
Penalties (#-Lost)				2-10		1-15
Possession Time			2	5:49		34:11
3rd Down Conv.			1-11		6-12	
Red Zo	ne			4-5		2-2

Passing (Comp-Att-TD-Int-Yds)

PSU: Allar 21-28-1-0-244. MINN: Brosmer 15-23-1-1-175. **Rushing (Att-Yds-TD)** PSU: Singleton 13-63-1; Reynolds 1-32-0. MINN: Taylor 17-58-0; Major 10-37-1. **Receiving (Rec-Yds-TD)** PSU: Warren 8-102-0; Evans 2-51-1.

MINN: Jackson 6-90-0; Spencer 2-46-0.

Scoring Summary

Quarter, Time Play Score 1Q, 8:57, MINN Major 20 yd rush 0-7 0-10 2Q, 12:56, MINN Kesich 48 yd field goal 2Q, 10:48, PSU Evans 45 yd pass Allar 7-10 2Q, 7:50, PSU Barker 45 yd field goal 10-10 2Q, 1:03, MINN Geers 21 yd pass Brosmer 10-17 2Q, 0:19, PSU Allar 4 yd rush 16-17 2Q, 0:19, MINN Robinson 88 yd blocked PAT return 16-19 3Q, 9:49. MINN Kesich 42 yd field goal 16-22 3Q, 3:43, PSU Singleton 12 yd rush 23-22 4Q, 11:51, PSU Barker 32 yd field goal 26-22 4Q, 5:48, MINN Kesich 26 yd field goal 26-25



Game 12	
Penn State (11-1, 8-1)	44
Maryland (4-8, 1-8)	7

November 30, 2024 • 104,044 Beaver Stadium • University Park, Pa.

	1	2	3	4	ΟΤ	Final
UMD	7	0	0	0	0	7
PSU	3	28	0	13	0	44
			ι	JMD		PSU
First Do	owns			13		24
Rushes	-Yards		3	1-72		49-219
Passing Yards			sing Yards 122			193
Comp-Att-Int			15	-26-3		20-30-0
Total Offense				194		412
Plays				57		79
Fumbles (#-Lost)				0-0		4-1
Penalties (#-Lost)				2-8		5-47
Possession Time			2	27:20		32:40
3rd Do	wn Co	nv.		2-12		5-15
Red Zo	ne			0-0		6-7

Passing (Comp-Att-TD-Int-Yds)

PSU: Allar 17-26-1-0-171; Pribula 2-3-1-0-13. UMD: Morris 14-24-1-3-112; Long 1-2-0-0-10. **Rushing (Att-Yds-TD)** PSU: Singleton 13-87-2; Allen 13-34-0. UMD: Hemby 13-64-0; Ray 9-51-0. **Receiving (Rec-Yds-TD)** PSU: Warren 6-68-1; Evans 4-49-0. UMD: Felton 4-27-0; Hemby 3-20-0.

Scoring Summary

Quarter, Time	Play	Score
1Q, 14:46, UMD	Prather 25 yd pass Morris	s 0-7
1Q, 12:47, PSU	Barker 49 yd field goal	3-7
2Q, 12:53, PSU	Singleton 2 yd rush	10-7
2Q, 10:11, PSU	Allar 1 yd rush	17-7
2Q, 6:53, PSU	Pribula 1 yd rush	24-7
2Q, 1:46, PSU	Warren 7 yd pass Allar	31-7
4Q, 14:14, PSU	Singleton 18 yd rush	38-7
4Q, 0:00, PSU	Denmark 15 yd pass Pribul	a 45-7



GAME RECAPS



Game 13 - Big Ten Championship	
Oregon (13-0) 4	5
Penn State (11-2) 32	7

December 7, 2024 • 67,469 Lucas Oil Stadium • Indianapolis, Ind.

PSU UO	1 10 14	2 14 17	3 0 7	4 13 7	ОТ 0 0	Final 37 45	
				PSU		UO	
First D	owns			28		24	
Rushes-Yards			35-292			43-183	
Passing Yards				226	26 283		
Comp-Att-Int			20	-39-2		22-32-0	
Total Offense				518		466	
Plays				74		75	
Fumbl	es (#-Lo	ost)		1-0		1-0	
Penalt	ies (#-L	ost)		5-65		3-24	
Possession Time			2	27:24		32:36	
3rd Do	own Co	nv.		7-13		6-13	
Red Zo	one			4-4		5-5	

Passing (Comp-Att-TD-Int-Yds)

PSU: Allar 20-39-3-2-226. UO: Gabriel 22-32-4-0-283.

Rushing (Att-Yds-TD)

PSU: Allen 14-124-1; Singleton 10-105-0. UO: James 20-87-2; Whittington 15-82-0.

Receiving (Rec-Yds-TD)

PSU: Warren 7-84-0; Wallace III 4-59-1. UO: Johnson 11-181-1; Ferguson 3-30-1.

Scoring Summary

Quarter, Time	Play	Score
1Q, 10:40, UO	Sadiq 28 yd pass Gabriel	0-7
1Q, 7:30, PSU	Barker 33 yd field goal	3-7
1Q, 3:21, UO	Sadiq 2 yd pass Gabriel	3-14
1Q, 1:24, PSU	Singleton 22 yd pass Allar	10-14
2Q, 13:04, UO	Ferguson 4 yd pass Gabriel	10-21
2Q, 10:05, UO	James 1 yd rush	10-28
2Q, 6:49, PSU	Evans 22 yd pass Allar	17-28
2Q, 1:53, PSU	Allar 7 yd rush	24-28
2Q, 0:07, UO	Sappington 32 yd field goal	24-31
3Q, 7:35, UO	Johnson 48 yd pass Gabriel	24-38
4Q, 14:17, PSU	Allen 1 yd rush	30-38
4Q, 7:28, UO	James 3 yd rush	30-45
4Q, 3:41, PSU	Wallace 14 yd pass Allar	37-45



Game 14 - CFP First Round	
Penn State (12-2)	38
SMU (11-3)	10

December 21, 2024 • 106,013 Beaver Stadium • University Park, Pa.

SMU PSU	1 0 7	2 0 21	3 3 3	4 7 7	ОТ 0 0	Final 10 38
			5	MU		PSU
First D	owns			21		18
Rushes	s-Yards		3	6-58		40-189
Passin	g Yards	5		195		136
Comp	Att-In	t	20-	37-3		14-25-1
Total C)ffense	2		253		325
Plays				73		65
Fumbl	es (#-L	ost)		1-0		0-0
Penalt	ies (#-L	ost)		7-61		6-65
Posses	sion Ti	me	2	8:48		31:12
3rd Do	wn Co	nv.		3-14		6-13
Red Zo	one			1-4		2-2

Passing (Comp-Att-TD-Int-Yds)


PSU: Allar 13-22-0-0-127. SMU: Jennings 20-36-1-3-195. **Rushing (Att-Yds-TD)** PSU: Singleton 14-90-1; Allen 11-70-2. SMU: Smith 18-62-0; Johnson Jr. 6-26-0. **Receiving (Rec-Yds-TD)**

PSU: Wallace III 4-48-0; Warren 4-33-0. SMU: Daniels Jr. 4-64-1; Hudson 4-40-0.

Scoring Summary

Quarter, lime	Play	Score
1Q, 6:08, PSU	DeLuca 23 yd INT return	7-0
2Q, 13:09, PSU	Rojas 59 yd INT return	14-0
2Q, 5:00, PSU	Allen 25 yd rush	21-0
2Q, 1:03, PSU	Singleton 1 yd rush	28-0
3Q, 10:59, SML	Rogers 28 yd field goal	28-3
3Q, 8:13, PSU	Barker 40 yd field goal	31-3
4Q, 12:56, PSU	Allen 4 yd rush	38-3
4Q, 7:31, SMU	Daniels 28 yd pass Jennings	38-10

2024



Game 15 - Fiesta Bowl (CFP QF)	
Penn State (13-2)	31
Boise State (12-2)	14

December 31, 2024 • 63,854 State Farm Stadium • Glendale, Ariz.

		1	2	3	4	ΟΤ	Final
	PSU	14	3	7	7	0	31
	BSU	0	7	7	0	0	14
					PSU		BSU
	First D	owns			21		24
	Rushe	s-Yards		41-	216		40-108
	Passin	Passing Yards			171	304	
	Comp	-Att-Int		13-	25-0		23-35-3
	Total C	Offense			387		412
	Plays				66		75
	Fumb	les (#-L	ost)		1-1		2-1
Penalties (#-Lost)			10	0-98		13-90	
Possession Time			2	5:56		34:04	
	3rd Do	3rd Down Conv.			5-13 8-16		
	Red Zo	one			2-2		1-4

Passing (Comp-Att-TD-Int-Yds)

PSU: Allar 13-25-3-0-171. BSU: Madsen 23-35-1-3-304. **Rushing (Att-Yds-TD)** PSU: Allen 17-134-0; Singleton 12-87-1. BSU: Jeanty 30-104-0; Crowe 1-8-1. **Receiving (Rec-Yds-TD)** PSU: Warren 6-63-2; Evans 2-55-1. BSU: Lauter 4-96-1; Camper 3-66-0.

Scoring Summary

C.c.a.v.a

Quarter, Time	Play	Score
1Q, 6:40, PSU	Warren 11 yd pass Allar	7-0
1Q, 3:35, PSU	Evans 38 yd pass Allar	14-0
2Q, 8:41, BSU	Crowe 8 yd rush	14-7
2Q, 0:00, PSU	Barker 40 yd field goal	17-7
3Q, 11:38, BSU	Lauter 53 yd pass Madsen	17-14
3Q, 7:22, PSU	Warren 13 yd pass Allar	24-14
4Q, 4:54, PSU	Singleton 58 yd rush	31-14

BOWL/CFP OPPONENTS

Notre Dame is one of the 34 different opponents that Penn State has faced in a bowl or CFP game.

USC4
Alabama
Florida
Florida State
Tennessee
Auburn2
Georgia2
Kentucky2
LSU
Notre Dame 2
Oklahoma2
Oregon2
SMU
Texas
Texas A&M2
Washington 2
Arizona State1
Arkansas1
Baylor1
Boise State1
Boston College1
BYU1
Clemson1
Georgia Tech1
Houston1
Kansas1
Memphis1
Miami (Fla.)1
Missouri1
Ohio State1
Ole Miss1
Stanford1
Tulane1
Utah1
TOTAL 56

BOWL DESTINATIONS

Penn State has played in 16 different bowl games.

-enn State	nas playeu in	io unie	erent bowr games.
ŧ	Bowl		Last
3	Fiesta	De	c. 31, 2024 vs. Boise State
5	Orange	Jan	. 9, 2025 vs. Notre Dame
	Citrus/Capita	l One	Jan. 1, 2019 vs. Kentucky
5	TaxSlayer Gat	tor	Jan. 2, 2016 vs. Georgia
	Outback		Jan. 1, 2022 vs. Arkansas
	Rose		Jan. 2, 2023 vs. Utah
4	Cotton	[Dec. 28, 2019 vs. Memphis
	Sugar		Jan. 1, 1983 vs. Georgia
3	Liberty		Dec. 22, 1979 vs. Tulane
2	Alamo	De	c. 29, 2007 vs. Texas A&M
	Blockbuster		Jan. 1, 1993 vs. Stanford
l	Aloha	Dec	c. 26, 1983 vs. Washington
	Holiday		Dec. 29, 1989 vs. BYU
	Peach		Dec. 30, 2023 vs. Ole Miss
	Pinstripe	Dec. 2	7, 2014 vs. Boston College
	TicketCity		Jan. 1, 2012 vs. Houston

The Nittany Lions have played bowl games in 10 differ states

states.		
#	State	Last
25	Florida	Orange - Jan. 9, 2025
8	Arizona	Fiesta - Dec. 31, 2024
7	Texas	Cotton - Dec. 28, 2019
6	California	Rose - Jan. 2, 2022
4	Louisiana	Sugar - Jan. 1, 1983
2	Pennsylvania	Liberty - Dec. 17, 1960
1	Georgia	Peach - Dec. 30, 2023
	Hawaii	Aloha - Dec. 26, 1983
	New York	Pinstripe - Dec. 27, 2014
	Tennessee	Liberty - Dec. 22, 1979

	Date	Score	Bowl/Opponent	Site
.ast	Jan. 1, 1969	W, 15-14	Orange/Kansas	[1]
tate	Jan. 1, 1970	W, 10-3	Orange/Missouri	[1]
	Jan. 1, 1972	W, 30-6	Cotton/Texas	[2]
ame	Dec. 31, 1972	L, 0-14	Sugar/Oklahoma	[3]
ıcky	Jan. 1, 1974	W, 16-9	Orange/LSU	[1]
orgia	Dec. 31, 1975	L, 6-13	Sugar/Alabama	[4]
nsas	Jan. 1, 1979	L, 7-14	Sugar/Alabama	[4]
Jtah	Jan. 1, 1983	W, 27-23	Sugar/Georgia	[4]
phis	Jan. 1, 1986	L, 25-10	Orange/Oklahoma	[1]
	Dec. 29, 1989	W, 50-39	Holiday/BYU	[5]
rgia	Dec. 28, 1990	L, 24-17	Blockbuster/Florida St	
lane	Jan. 1, 1992 Jan. 1, 1993	W, 42-17 L, 3-24	Fiesta/Tennessee Blockbuster/Stanfor	[7]
A&M	Jan. 1, 1995	L, 3-24 W, 43-14	Outback/Auburn	[8]
ford	Jan. 1, 1990	W. 38-15	Fiesta/Texas	[7]
gton	Jan. 1, 1999	W, 26-14	Outback/Kentucky	[9]
BYU	Jan. 3, 2006	W. 26-23	Orange/Florida Stat	
	Jan. 1, 2007	W, 20-10	Outback/Tennessee	
Miss	Jan. 1, 2011	L, 24-37	Outback/Florida	[9]
ege	Jan. 1, 2016	L, 17-24	TaxSlayer/Georgia	[10]
ston	Dec. 30, 2017	W, 35-28	Fiesta/Washington	[11]
	Dec. 28, 2019	W, 53-39	Cotton/Memphis	[12]
erent	Jan. 1, 2022	L, 10-24	Outback/Arkansas	[9]
	Dec. 30, 2023	L, 25-38	Peach/Ole Miss	[13]
Last	Dec. 31, 2024	W, 31-14	Fiesta/Boise State	[11]
025	Jan. 9, 2025		Orange/Notre Dame	e [14]
024	[1] - Miami Orange B			
2019	[2] - Cotton Bowl; Da			
022	[3] - Tulane Stadium			
-	[4] - Louisiana/Merc [5] - Qualcomm Stac		erdome; New Orleans, L	d.
983			d Rock Stadium; Miami Ga	rdone Ela
960	[7] - Sun Devil Stadiu			ruens, riu.
023	[8] - Tampa Stadium			
983	[9] - Raymond Jame		ipa, Fla,	
2014	[10] - EverBank/TIA/			
979			rm Stadium; Glendale, A	vriz.
575	[12] - AT&T Stadium;	Arlington, Texa	IS	
	[13] - Mercedes-Benz	z Stadium; Atlar	nta, Ga.	
	[14] - Hard Rock Sta	dium; Miami, Fla	э.	



No. 2 Penn State knocked off No. 1 Georgia, 27-23, in the 1983 Sugar Bowl to earn its first National Championship.



Penn State outlasted Florida State in three overtimes for a thrilling 26-23 victory in the 2006 Orange Bowl.



The NIttany Lions earned a 31-14 win over Boise State in the 2024 Vrbo Fiesta Bowl and College Football Playoff Quarterfinal.



Micah Parsons posted 14 tackles, three tackles for loss, two sacks and two fumbles to guide Penn State to a 53-39 win over Memphis in the 2019 Cotton Bowl.



Sean Clifford (right) threw for 279 yards and two touchdowns, earning Rose Bowl Offensive MVP honors after leading Penn State to a 35-21 win over Utah.

2024



Penn State made its first appearance in the Chick-fil-A Peach Bowl in 2023 against Ole Miss.

2024 PENN STATE FOOTBALL 43 **NFL** STADIUMS (BOWLS)

BOWL HISTORY

BOWL/CFP APPEARANCES

SCHOOL	BOWLS/CFP
Alabama	78
Georgia	63
Texas	62
Ohio State	58
Oklahoma	58
Tennessee	57
USC	57
LSU	56
PENN STATE	56
Nebraska	54
Michigan	52
Clemson	51
Florida	50

Rose: Jan. 1, 1923

1978 L

BOWL APPEARANCES

1922 L

Alaban		USC 14, Penn State 3	
Libert Pen	1979 W	Cotton: Jan. 1, 1948 Penn State 13, SMU 13	1947 1
Fiest Penn Stat tstanding Off		Liberty: Dec. 19, 1959 Penn State 7, Alabama O ftwich Memorial Trophy: Jay Huffman	1959 V
utstanding De Sportsmanshi Fie		Liberty: Dec. 17, 1960 Penn State 41, Oregon 12 ftwich Memorial Trophy: Dick Hoak	1960 V
Pen Itstanding Off Itstanding Def.		Gator: Dec. 30, 1961 enn State 30, Georgia Tech 15 <i>Burkhalter Award:</i> Galen Hall	1961 V
Su Penn S Outstanding Pl	1982 W 0	Gator: Dec. 29, 1962 Florida 17, Penn State 7 <i>Miller Award:</i> Dave Robinson	1962 L
Aloh Penn State utstanding Def.	1983 W	Gator: Dec. 30, 1967 Penn State 17, Florida State 17 <i>urkhalter Award:</i> Tom Sherman	1967 1
Orar Oklahoma	1985 L	Orange: Jan. 1, 1969 Penn State 15, Kansas 14	1968 V
Fie Penn State ost Valuable C st Valuable De		Orange: Jan. 1, 1970 Penn State 10, Missouri 3 ost Valuable Back: Chuck Burkhart ost Valuable Lineman: Mike Reid	
Cit Clemsor Holida Pen	1987 L 1989 W	Cotton: Jan. 1, 1972 Penn State 30, Texas 6 standing Off. Player: Lydell Mitchell standing Def. Player: Bruce Bannon	
ayer of the G	Pla	Sugar: Dec. 31, 1972 Oklahoma 14, Penn State 0	1972 L
Blockbus Florida Stat Fie Penn Stat	1990 L F 1991 W	Orange: Jan. 1, 1974 Penn State 16, LSU 9 ost Valuable Back: Tom Shuman ost Valuable Lineman: Randy Crowder	
st Valuable Of it Valuable Def		Cotton: Jan. 1, 1975 Penn State 41, Baylor 20 <i>istanding Off. Player:</i> Tom Shuman	1974 V
Blockbu Stanfor	1992 L	Sugar: Dec. 31, 1975 Alabama 13, Penn State 6	1975 L
Cit Penn Sta t Valuable Off. t Valuable D		Gator: Dec. 27, 1976 Notre Dame 20, Penn State 9 tstanding PSU Player: Jimmy Cefalo	1976 L
Ro Penn St <i>MV</i> Dani	1994 W	Fiesta: Dec. 25, 1977 enn State 42, Arizona State 30 tstanding Def. Player: Matt Millen	

BOWL/CFP VICTORIES

SCHOOL	WINS
Alabama	45
Georgia	38
USC	36
PENN STATE	33
Texas	33
Oklahoma	31
Tennessee	31
LSU	31
Florida State	29
Ohio State	28
Clemson	27
Nebraska	27

BOWL/CFP WINNING PERCENTAGE

(Min. 20 Appearances)

SCHOOL	RECORD	PCT.
Utah	17-9-0	65.4
Marshall	13-7-0	65.0
Oklahoma State	22-12-0	64.7
Ole Miss	26-15-0	63.4
USC	36-21-0	63.2
Georgia	38-22-3	62.7
PENN STATE	33-20-2	61.8
Alabama	45-29-3	60.4
Florida State	28-18-2	60.4
Syracuse	17-11-1	60.3

Rose: Jan. 2, 2017 USC 52, Penn State 49	2016 L	W Outback: Jan. 1, 1996 Penn State 43, Auburn 14	Sugar: Jan. 1, 1979 Alabama 14, Penn State 7
Fiesta: Dec. 30, 2017 Penn State 35, Washington 28 Player of the Game: Trace McSorley f. Player of the Game: Marcus Allen Citrus: Jan. 1, 2019 Kentucky 27, Penn State 24 Cotton: Dec. 28, 2019 Penn State 53, Memphis 39 anding Off. Player: Journey Brown	Off. P. Def. 2018 L 2019 W	MVP: Bobby Engram W Fiesta: Jan. 1, 1997 Penn State 38, Texas 15 Off. Player of the Game: Curtis Enis Def. Player of the Game: Brandon Noble L Citrus: Jan. 1, 1998 Florida 21, Penn State 6 Team Offensive MVP: Chris Eberly Feam Defensive MVP: Brandon Short	Liberty: Dec. 22, 1979 Penn State 9, Tulane 6 Fiesta: Dec. 26, 1980 Penn State 31, Ohio State 19 Itstanding Off. Player: Curt Warner Utstanding Def. Player: Frank Case Sportsmanship Award: Frank Case Fiesta: Jan. 1, 1982 Penn State 26, USC 10
anding Def. Player: Micah Parsons Outback: Jan. 1, 2022 Arkansas 24, Penn State 10	2022 L	 W Outback: Jan. 1, 1999 Penn State 26, Kentucky 14 MVP: Courtney Brown W Alamo: Dec. 28, 1999 Penn State 24, Texas A&M 0 	utstanding Off. Player: Curt Warner Itstanding Def. Player: Leo Wisniewski Sugar: Jan. 1, 1983 Penn State 27, Georgia 23
Rose: Jan. 2, 2023 Penn State 35, Utah 21 Offensive MVP: Sean Clifford Defensive MVP: Ji'Ayir Brown Peach: Dec. 30, 2023	2023 W 2023	Offensive MVP: Rashard Casey Defensive MVP: LaVar Arrington 2 L Capital One: Jan. 1, 2003 Auburn 13, Penn State 9 Offensive MVP: Michael Robinson	Dutstanding Player: Todd Blackledge Aloha: Dec. 26, 1983 Penn State 13, Washington 10 Dutstanding Def. Player: George Reynolds Orange: Jan. 1, 1986
Ole Miss 38, Penn State 25 College Football Playoff Penn State 38, 11 seed SMU 10 Fiesta: Dec. 31, 2024	2024	Defensive MVP: Michael Robinson Defensive MVP: Anthony Adams W Orange: Jan. 3, 2006 Penn State 26, Florida State 23 (3 0T) SW Outback: Jan. 1, 2007	Oklahoma 25, Penn State 10 Fiesta: Jan. 2, 1987 Penn State 14, Miami (Fla.) 10 ost Valuable Off. Player: D.J. Dozier
Penn State 31, 3 seed Boise State 14 Offensive MVP: Tyler Warren efensive MVP: Zakee Wheatley Orange: Jan. 9, 2025 vs. 7 seed Notre Dame		Penn State 20, Tennessee 10 Most Valuable Player: Tony Hunt W Alamo: Dec. 29, 2007 Penn State 24, Texas A&M 17 Offensive MVP: Rodney Kinlaw Defensive MVP: Sean Lee B L Rose: Jan. 1, 2009	st Valuable Def. Player: Shane Conlan Citrus: Jan. 1, 1988 Clemson 35, Penn State 10 Holiday: Dec. 29, 1989 Penn State 50, BYU 39 ayer of the Game: Blair Thomas; Ty Detmer (BYU)
		USC 38, Penn State 24 W Capital One: Jan. 1, 2010 Penn State 19, LSU 17 Most Valuable Player: Daryll Clark L Outback: Jan. 1, 2011 Florida 37, Penn State 24	Blockbuster: Dec. 28, 1990 Florida State 24, Penn State 17 Fiesta: Jan. 1, 1992 Penn State 42, Tennessee 17 st Valuable Off. Player: O.J. McDuffie st Valuable Def. Player: Reggie Givens
		L TicketCity: Jan. 2, 2012 Houston 30, Penn State 14 W Pinstripe: Dec. 27, 2014 Penn State 31, Boston College 30 (OT) <i>MVP</i> : Christian Hackenberg	Blockbuster: Jan. 1, 1993 Stanford 24, Penn State 3 Citrus: Jan. 1, 1994 Penn State 31, Tennessee 13 St Valuable Off. Player: Bobby Engram st Valuable Def. Player: Lee Rubin
		L TaxSlayer Gator: Jan. 2, 2016 Georgia 24, Penn State 17 <i>PSU MVP:</i> Trace McSorley	Rose: Jan. 2, 1995 Penn State 38, Oregon 20 <i>MVPs</i> : Ki-Jana Carter, Danny O'Neil (Oregon)



INDIVIDUAL BOWL/CFP RECORDS

		RUSHIN	G
YAF	RDAG	E	
1.	202	Journey Brown	2019 Cotton
2.	194	Saquon Barkley	2017 Rose
3. 4.	186 158	Blair Thomas Tony Hunt	1989 Holiday 2007 Outback
	156	Ki-Jana Carter	1995 Rose
6.	155	Curt Warner	1980 Fiesta
7.	146	Lydell Mitchell	1972 Cotton
8.	145	Curt Warner	1982 Fiesta
9. 10.	143 137	Rodney Kinlaw	2007 Alamo 2017 Fiesta
10.	157	Saquon Barkley	2017 Flesta
	TEMP		
1. 2.	35 31	Blair Thomas	1989 Holiday 2007 Outback
z. 3.	27	Tony Hunt Lydell Mitchell	1972 Cotton
4.	26	John Cappelletti	1974 Orange
	26	Steve Geise	1977 Fiesta
	26	Curt Warner	1982 Fiesta
	26	Austin Scott	2006 Orange
8.	25	Saquon Barkley	2017 Rose
	25	Tom Donchez	1975 Cotton
	25	Frank Rogel	1948 Cotton
	ERAG		
(<i>Min</i>	12.6	10 Attempts) Journey Brown	2019 Cotton
2.	8.6	Curt Warner	1980 Fiesta
3.	7.9	Stephen Pitts	1996 Outback
0.	7.9	Kaytron Allen	2024 Fiesta
5.	7.8	Saguon Barkley	2017 Rose
6.	7.6	Booker Moore	1980 Fiesta
	7.6	Saquon Barkley	2017 Fiesta
8.	7.4	Ki-Jana Carter	1995 Rose
9.	7.2	Nicholas Singlet	
10.	6.8	Brian Milne	1996 Outback
	6.8	Rodney Kinlaw	2007 Alamo
TOU	JCHD	OWNS	
1.	3	Ki-Jana Carter	1995 Rose
2.	2	Dick Hoak	1960 Liberty
	2	Matt Suhey	1977 Fiesta
	2 2	Curt Warner	1982 Fiesta
	2	Curt Warner Leroy Thompsor	1983 Sugar 1989 Holiday
	2	Ki-Jana Carter	1994 Citrus
	2	Curtis Enis	1997 Fiesta
	2	Austin Scott	2006 Orange
	2	Saquon Barkley	2017 Rose
	2	Saquon Barkley	2017 Fiesta
	2	Journey Brown	2019 Cotton
	2	Noah Cain	2019 Cotton
	2	Nicholas Singlet Kaytron Allen 2	
1.01			
		F RUN	
1.	92	Saquon Barkley	2017 Fiesta
2. 3.	87 84	Nicholas Singlet Chafie Fields	1997 Fiesta
3. 4.	83	Ki-Jana Carter	1995 Rose
5.	79	Saquon Barkley	2017 Rose
6.	64	Curt Warner	1980 Fiesta
7.	58	Nicholas Singleto	
8.	56	Journey Brown	2019 Cotton
9.	44	Journey Brown	2019 Cotton
	44	Ricky Slade	2019 Cotton
LON	IGES	T TOUCHDOWN	RUN
1. 2.	92 87	Saquon Barkley Nicholas Singlet	2017 Fiesta
∠. 3.	87 83	Ki-Jana Carter	1995 Rose
з. 4.	85 79	Saquon Barkley	2017 Rose
	64	Curt Warner	1980 Fiesta
6.	58	Nicholas Singleto	
7.	56	Journey Brown	2019 Cotton
8.	38	Evan Royster	2007 Alamo
9.	37	Booker Moore	1980 Fiesta
10.	32	Journey Brown	2019 Cotton

		PASSING
YA	RDAG	E
1. 2.	371 342	Christian Hackenberg 2014 Pinstripe Trace McSorley 2017 Fiesta
Z. 3.	295	Drew Allar 2023 Peach
4.	279	Sean Clifford 2023 Rose
5.	273	Daryll Clark 2009 Rose
6. 7.	254 253	Trace McSorley 2017 Rose Michael Robinson 2006 Orange
7. 8.	233	Trace McSorley 2019 Citrus
9.	228	Todd Blackledge 1983 Sugar
10.	226	Tom Shuman 1975 Cotton
COI	MPLE	TIONS
1.	34	Christian Hackenberg 2014 Pinstripe
2.	32	Trace McSorley 2017 Fiesta
3.	21 21	Michael Robinson 2006 Orange Daryll Clark 2009 Rose
5.	19	Kerry Collins 1995 Rose
	19	Drew Allar 2023 Peach
7.	18	Daryll Clark 2010 Citrus
~	18	Trace McSorley 2017 Rose
9.	17 17	Matt McGloin 2011 Outback Trace McSorley 2019 Citrus
יידי א	TEMP	
1. 2.	50 41	Christian Hackenberg 2014 Pinstripe Matt McGloin 2011 Outback
۷.	41	Trace McSorley 2017 Fiesta
4.	39	Michael Robinson 2006 Orange
	39	Drew Allar 2023 Peach
6.	36	Daryll Clark 2009 Rose
7.	35	Daryll Clark 2010 Citrus Doug Strang 1983 Aloha
8. 9.	34 33	Doug Strang 1983 Aloha Chuck Fusina 1975 Sugar
5.	33	Trace McSorley 2019 Citrus
		TION PERCENTAGE
		10 Attempts)
1. 2.	78.0 76.2	Trace McSorley 2017 Fiesta Sean Clifford 2023 Rose
3.	72.7	Matt Knizner 1986 Orange
4.		Christian Hackenberg 2014 Pinstripe
5.	63.3	Kerry Collins 1995 Rose
6. 7.	62.5 62.0	Kerry Collins 1994 Citrus Trace McSorley 2017 Rose
8.		Wally Richardson 1997 Fiesta
9.	59.1	Matt Knizner 1988 Citrus
	59.1	Drew Allar 2024 CFP 1st Rd
		OWN PASSES
1.	4 4	Tony Sacca 1992 Fiesta Wally Richardson 1996 Outback
	4	Christian Hackenberg 2014 Pinstripe
	4	Trace McSorley 2017 Rose
5.	3	Galen Hall 1961 Gator
7.	3 2	Drew Allar2024 FiestaTom Sherman1967 Gator
7.	2	Tony Sacca 1989 Holiday
	2	Daryll Clark 2009 Rose
	2	Trace McSorley 2016 TaxSlayer
	2	Trace McSorley 2017 Fiesta
	2 2	Trace McSorley 2019 Citrus Sean Clifford 2023 Rose
	2	Drew Allar 2023 Peach
LOI	IGES	I COMPLETION
1.	88	Clifford to Lambert-Smith 2023 Rose
2.	75	Allar to Warren 2023 Peach
3.	72	Shuman to Herd 1974 Orange
	72 72	Hackenberg to Godwin 2014 Pinstripe McSorley to Godwin 2017 Rose
6.	72 69	McSorley to Godwin 2017 Rose Bolden to Brown 2012 TicketCity
7.	65	Hufnagel to Skarzynski 1972 Cotton
8.	56	Sacca to Daniels 1990 Blockbuster
10	56	Thompson to Nastasi 1999 Outback
10.	52 52	Blackledge to Garrity 1982 Fiesta Sacca to Daniels 1989 Holiday
	JZ	

2024

יח	JGEC'	T TOUCHDOWN PASS		TO	TAL OFFE	ENSE
			TOT	CAL Y	ARDAGE	
1. 2.	88 72	Clifford to Lambert-Smith 2023 Rose Shuman to Herd 1974 Orange	1.	402	Trace McSorley	2017 Fiesta
۷.	72	Hackenberg to Godwin 2014 Pinstripe	2.	371	Christian Hackenber	
	72	McSorley to Godwin 2017 Rose	3.	335	Drew Allar	2023 Peach
5.	69	Bolden to Brown 2012 TicketCity	4.	321	Trace McSorley	2019 Citrus
6.	65	Hufnagel to Skarzynski 1972 Cotton	5.	290	Daryll Clark	2009 Rose
7.	56	Sacca to Daniels 1990 Blockbuster	6.	278 274	Sean Clifford	2023 Rose
9.	56 52	Thompson to Nastasi 1999 Outback Blackledge to Garrity 1982 Fiesta	7. 8.	274 267	Michael Robinsor Trace McSorley	2006 Orange 2017 Rose
9.	52	Sacca to Daniels 1989 Holiday	9.	241	Sean Clifford	2022 Outback
0.	49	Shuman to Cefalo 1975 Cotton	10.		Tom Shuman	1975 Cotton
NT	EBCE	EPTIONS THROWN		ІСНП	OWNS RESPONS	SIBLE
1.	5	Matt McGloin 2011 Outback	1.	5	Trace McSorley	2017 Rose
2.	4	Chuck Fusina 1979 Sugar	2.	4	Tony Sacca	1992 Fiesta
3.	3	Harry "Light Horse" Wilson 1923 Rose		4	Wally Richardson	
	3	John Shaffer 1986 Orange	_	4	Christian Hackenber	
	3 3	Mike McQueary 1998 Citrus Rob Bolden 2012 TicketCity	5.	3 3	Dick Hoak Galen Hall	1960 Liberty 1961 Gator
	3 3	Trace McSorley 2017 Rose		3	Ki-Jana Carter	1995 Rose
	5			3	Daryll Clark	2009 Rose
		RECEIVING		3	Trace McSorley	2019 Citrus
A	RDAG	E		3	Drew Allar	2024 Fiesta
1.	187	Chris Godwin 2017 Rose	OFF	ENSI	VE PLAYS	
2.	154	David Daniels 1990 Blockbuster	1.			a 2014 Dinetrine
3.	140	Chris Godwin 2014 Pinstripe	1. 2.	58 56	Christian Hackenber Michael Robinsor	
4.	133	Chris Godwin 2016 TaxSlayer	3.	53	Trace McSorley	2017 Fiesta
5.	127	Tyler Warren 2023 Peach	4.	52	Trace McSorley	2019 Citrus
6. 7.	124 116	KeAndre Lambert-Smith 2023 Rose Gregg Garrity 1983 Sugar	5.	46	Daryll Clark	2010 Citrus
7. 8.	113	Bobby Engram 1983 Sugar	6.	44	Doug Strang	1983 Aloha
9.	111	O.J. McDuffie 1993 Blockbuster		44	Sean Clifford	2022 Outback
0.	110	Jordan Norwood 2006 Orange	9.	44 43	Drew Allar Daryll Clark	2023 Peach 2009 Rose
	110	DaeSean Hamilton 2017 Fiesta	9.	43	Matt McGloin	2009 Rose 2011 Outback
E	CEPT	IUNS		75	Hatt Heoloin	Zon outback
1.	9	Chris Godwin 2017 Rose			SCORIN	G
2.	8	Andrew Quarless 2010 Citrus		NTS		
3.	7	David Daniels 1990 Blockbuster			a .:. = :	1007 5: 1
	7	Bobby Engram 1994 Citrus	1.	20 18	Curtis Enis Ki-Jana Carter	1997 Fiesta 1995 Rose
	7 7	Tony Stewart 1999 Outback Chris Godwin 2014 Pinstripe	Ζ.	18	Saquon Barkley	2017 Rose
	7	DaeSean Hamilton 2014 Pinstripe	4.	14	Travis Forney	1999 Outback
	7	Geno Lewis 2014 Pinstripe	5.	13	Brett Conway	1996 Outback
	7	Saquon Barkley 2017 Fiesta		13	Collin Wagner	2010 Citrus
	7	Parker Washington 2022 Outback	7.	12	18 times; Last: Tyler Warren	2024 Fiesta
10	IGES'	T RECEPTION				2024 Flesid
1.	88	Lambert-Smith from Clifford 2023 Rose		JCHD	OWNS	
2.	75	Warren from Allar 2023 Peach	1.	3	Ki-Jana Carter	1995 Rose
3.	72	Herd from Shuman 1974 Orange		3		1997 Fiesta
	72	Godwin from Hackenberg 2014 Pinstripe		3	Saquon Barkley	2017 Rose
	72	Godwin from McSorley 2017 Rose	4.	2	18 times; Last: Tyler Warren	2024 Fiesta
		PER RECEPTION			_aou iyini munch	2027 i 163ta
Mir 1.		<i>3 Receptions)</i> KeAndre Lambert-Smith 2023 Rose				
	41.5 34.0	Jimmy Cefalo 1975 Cotton				
	29.0	Gregg Garrity 1983 Sugar				
4.	28.3	Bobby Engram 1996 Outback				
	25.4	Tyler Warren 2023 Peach				
	24.6	KeAndre Lambert-Smith 2022 Outback				
	24.3 24.2	Deon Butler 2007 Outback Deon Butler 2009 Rose				
	24.2 22.2	Chris Godwin 2016 Taxslayer				
	22.2	David Daniels 1990 Blockbuster				
		OWNS				
1.	2 2	Bobby Engram 1996 Outback				
	2	Chris Godwin 2017 Rose				
	2	DaeSean Hamilton 2017 Fiesta				
	2	Tyler Warren 2024 Fiesta				
			1			

INDIVIDUAL BOWL/CFP RECORDS

		VIDOUD	
KIC	KING	POINTS	
1.	14	Travis Forney	1999 Outback
2.	13	Brett Conway	1996 Outback
	13	Collin Wagner	2010 Citrus
4.	12	Alberto Vitiello	1972 Cotton
6.	12 10	Ray Tarasi Matt Bahr	1989 Holiday 1977 Fiesta
7.	9	Jake Pinegar	2019 Cotton
	9	Robbie Gould	2003 Citrus
	9	Nick Gancitano	1983 Sugar
	9	Herb Menhardt	1979 Liberty
EXT	'RA P	OINTS	
1.	7	Tyler Davis	2017 Rose
2.	6	Jake Pinegar	2017 Rose 2019 Cotton
2.	6	Craig Fayak	1992 Fiesta
4.	5	John Reihner	1975 Cotton
	5	Tyler Davis	2017 Fiesta
	5	Jake Pinegar	2023 Rose
8.	5 4		2024 CFP 1st Rd Inn 1960 Liberty
о.	4	Herb Mendhart	1980 Elberty
	4	Craig Fayak	1994 Citrus
	4	Brett Conway	1995 Rose
	4	Brett Conway	1996 Outback
	4	Sam Ficken	2014 Pinstripe
	4	Ryan Barker	2024 Fiesta
FIEI	D GC	JALS	
1.	4	Travis Forney	1999 Outback
	4	Collin Wagner	2010 Citrus
3.	3	Alberto Vitiello	1972 Cotton
	3	Herb Mendhart	1979 Liberty
	3	Ray Tarasi	1983 Aloha
	3	Brett Conway	1996 Outback
	3	Robbie Gould	2003 Citrus
FIEI	D GC	AL ATTEMPTS	6
1.	5	Travis Forney	1999 Outback
	5	Kevin Kelly	2007 Outback
3.	4	Herb Mendhart	1979 Liberty
	4	Brett Conway	1996 Outback
	4	Robbie Gould	2003 Citrus
	4	Collin Wagner	2010 Citrus
LON	GEST	FIELD GOAL	
1.	51	Ray Tarasi	1989 Holidav
2.	49	Nick Gancitano	1983 Aloha
3.	45	Nick Gancitano	1983 Sugar
	45	Sam Ficken	2014 Pinstripe
c	45 44	Jake Pinegar	2019 Cotton
6. 7.	44 43	Chris Bahr Brett Conway	1974 Orange 1995 Rose
7.	43	Travis Forney	1999 Outback
	43	Jake Pinegar	2022 Outback
9.	42	Chris Bahr	1975 Sugar
	42	Travis Forney 19	98 Florida Citrus
DEF	ENST	VE SCORE	
1.	102	Andre Collins	1989 Holiday
١.	102		return of pass for
			point conversion)
2.	88	Tony Davis	2007 Outback
3.	59	Tony Rojas	(fumble) 2024 CFP 1st Rd
э.	55	iony Rojas	(interception)
4.	53	Gary Brown	1989 Holiday
5.	34	Derek Fox	(fumble) 1999 Alamo
			(interception)
6.	23	Reggie Givens	1992 Fiesta (fumble)
	23	Dominic DeLuca	2024 CFP 1st Rd (interception)
8.	15	Garrett Taylor	2019 Cotton
			(interception)

CC	RDS	5
	PĽ	JNT RETURNS
RE.	FURN	S
1.	5	Kevin Baugh 1983 Sugar
2.	3 3	Rich Mauti 1975 Sugar Jim Coates 1986 Orange
	3	Jim Coates 1986 Orange
	3	Bobby Engram 1994 Citrus
	3	Mike Archie 1996 Outback
	3 3	Justin Brown 2010 Citrus DeAndre Thompkins 2017 Fiesta
A]	RDAG	E
1.	106	Kevin Baugh 1983 Sugar
2. 3.	71 67	O.J. McDuffie 1992 Fiesta Jimmy Cefalo 1977 Fiesta
4.	61	Gary Hayman 1974 Orange
5. 6.	53 52	Terry Smith 1990 Blockbuster Kenny Watson 1998 Citrus
_	ERAG	-
	nimum	3 Returns)
1.	21.2	Kevin Baugh 1983 Sugar
2. 3.	20.3 17.8	Gary Hayman 1974 Orange O.J. McDuffie 1992 Fiesta
4.	14.0	Bobby Engram 1994 Citrus
5.	10.0	Mike Archie 1996 Outback
10	IGES	I RETURN
1.	67	Jimmy Cefalo 1977 Fiesta
2.	52	Kenny Watson 1998 Citrus
3. 4.	42 39	Terry Smith 1990 Blockbuster O.J. McDuffie 1992 Fiesta
5.	36	Gary Hayman 1974 Orange
T	T C	KOFF RETURNS
	rurn	
1.	6	Leroy Thompson 1988 Citrus
2. 3.	5 4	O.J. McDuffie 1989 Holiday Chaz Powell 2010 Citrus
э.	4	Chaz Powell 2010 Citrus Silas Redd 2011 Outback
	4	Miles Sanders 2017 Fiesta
'Al	RDAG	E
1.	128	O.J. McDuffie 1989 Holiday
2.	127	Leroy Thompson 1988 Citrus
3. 4.	85 81	Ambrose Fletcher 1995 Rose Kenny Watson 1997 Fiesta
 5.	78	Chaz Powell 2010 Citrus
6.	74	Silas Redd 2011 Outback
	ERAG	E 3 Returns)
1.	25.6	O.J. McDuffie 1989 Holiday
2.	23.0	Curt Warner 1980 Fiesta
4.	23.0 21.3	Brandon Polk 2016 TaxSlayer Eddie Drummond 1999 Outback
4. 5.	21.3	Leroy Thompson 1988 Citrus
5.	20.3	Jim Coates 1986 Orange
10	IGES	I RETURN
1.	81	Kenny Watson 1997 Fiesta
2. 3.	72 50	Ambrose Fletcher 1995 Rose Joe Jackson 1975 Cotton
з. 4.	50 46	O.J. McDuffie 1989 Holiday
5.	42	D.J. Dozier 1983 Aloha
	42	Shelly Hammonds 1992 Fiesta
		PUNTING
U	NTS	Mike Dolm 1007 D
1	12	Mike Palm 1923 Rose Bob Parsons 1970 Orange
1.	12	BOD Parsons 1970 Uranna
1. 3.	12 11	Jeremy Kapinos 2006 Orange

2024

	ERAG					TA
(Min 1.	11100 nimum 51.4	3 Punts)	2007 Alamo	TAC	KLES	3
1. 2.	51.4 51.2	Jeremy Boone Blake Gillikin	2007 Alamo 2019 Citrus	1.	18	Matt M
3.	51.0	Chris Clauss	1988 Citrus	2.	17	Lance
4.	50.8	Ralph Giacomarro		3.	16	Kurt A
	50.8	Blake Gillikin	2017 Rose	4.	15	Keith G
ь. 7.	49.4 48.5	Riley Thompson Chris Bahr	2023 Peach 1975 Sugar	5.	14	Gary G
7.	40.J		1975 Sugai		14 14	Ron Co Randy
LON	IGES	T PUNT			14	Tom D
1.	71	Blake Gillikin	2019 Citrus		14	Scott F
2.	68	Bob Campbell	1967 Gator		14	Carmer
3.	63	Ralph Giacomarro	1982 Fiesta		14	Scott F
_	63	Riley Thompson	2024 Fiesta		14 14	LaVar / Sean L
5.	62 62	Pete Liske Ralph Giacomarro	1961 Gator 1983 Sugar		14	Micah
	62	George Reynolds	1983 Aloha		14	Micah
8.	60	Barney Amor	2023 Rose			
						5 FOR L
	IN	TERCEPTI	ONS	1.	5.0	NaVorr
1				2.	4.0 4.0	Courtn Justin
		PTIONS		4.	3.5	Devon
1.	2	Tim Montgomery	1967 Gator	5.	3.0	Bruce
		George Landis Dennis Onkotz	1970 Orange 1970 Orange		3.0	Frank (
			1970 Orange 1970 Orange		3.0 3.0	Gene G Leo Wi
		Mark Robinson	1983 Sugar		3.0 3.0	Trey Ba
		Shane Conlan	1987 Fiesta		3.0	Todd A
		Pete Giftopoulos	1987 Fiesta		3.0	Courtn
		Sherrod Rainge Reggie Givens	1989 Holiday 1992 Fiesta		3.0	Micah I Smith
		Chuck Penzenik	1992 Flesta 1995 Rose		3.0	ວກາເຕ
			996 Outback	TAC	KLES	5 FOR L
		, ,	999 Outback	1.	27	Micah
		Derek Fox	1999 Alamo	2.	27	Courtn
			022 Outback 024 CFP 1st Rd	3.	21	Justin
				_	21	NaVorr
RET	ſURN	YARDAGE		5.	20	Todd A
1.	102	Andre Collins	1989 Holiday	6. 7.	19 17	Abdul Phil Ye
2.	59	Tony Rojas 202	4 CFP 1st Rd	'.	17	Brad S
3.	58	Chuck Penzenik	1995 Rose		17	Smith
4. 5.	56 55	George Landis Rich Milot	1970 Orange 1979 Sugar	10.	14 14	Shane Curtis
			.oro ougui		14 14	Amin \
101	IGES:	I RETURN			NZO	
1.	102		1989 Holiday	SAC		
2. 3.	59 55	Tony Rojas 202 Rich Milot	4 CFP 1st Rd 1979 Sugar	1.	3.0	Smith
3. 4.	55 44	Chuck Penzenik	1979 Sugar 1995 Rose	2.	2.0 2.0	Todd E Todd A
5.	42	Tim Montgomery	1967 Gator		2.0	Phil Ye
					2.0	Terry K
101	IGES:	I RETURN FOR TI	J		2.0	Courtn
		Tony Rojas 20	24 CFP 1st Rd		2.0	Brad S
1.	59				2.0	Justin
2.	34	Derek Fox	1999 Alamo			Kevini
2. 3.	34 23	Derek Fox Dominic DeLuca 20	24 CFP 1st Rd		2.0 2.0	
2.	34	Derek Fox			2.0	Micah
2. 3.	34 23	Derek Fox Dominic DeLuca 20	24 CFP 1st Rd	SAC	2.0 2.0 2.0	Micah Curtis
2. 3.	34 23	Derek Fox Dominic DeLuca 20	24 CFP 1st Rd		2.0 2.0 2.0 2.0	Micah Curtis RDAGE
2. 3.	34 23	Derek Fox Dominic DeLuca 20	24 CFP 1st Rd	1.	2.0 2.0 2.0 2.0 2.0 2.1 2 19	Micah Curtis RDAGI Terry k
2. 3.	34 23	Derek Fox Dominic DeLuca 20	24 CFP 1st Rd		2.0 2.0 2.0 2.0	Micah Curtis RDAGI Terry K Justin
2. 3.	34 23	Derek Fox Dominic DeLuca 20	24 CFP 1st Rd	1.	2.0 2.0 2.0 2.0 2.0 2.0 2.0 2.0 2.0 2.0	Micah Curtis RDAGI Terry k Justin Abdul Todd A
2. 3.	34 23	Derek Fox Dominic DeLuca 20	24 CFP 1st Rd	1. 2.	2.0 2.0 2.0 2.0 2.0 2.0 2.0 2.0 2.0 2.0	Micah Curtis RDAGI Terry H Justin Abdul Todd A Phil Ye
2. 3.	34 23	Derek Fox Dominic DeLuca 20	24 CFP 1st Rd	1. 2.	2.0 2.0 2.0 2.0 2.0 2.0 19 18 18 17 17 17	Micah Curtis RDAGE Terry k Justin Abdul Todd A Phil Ye Brad S
2. 3.	34 23	Derek Fox Dominic DeLuca 20	24 CFP 1st Rd	1. 2.	2.0 2.0 2.0 2.0 2.0 2.0 19 18 18 17 17 17 17	Micah Curtis RDAGE Terry k Justin Abdul Todd A Phil Ye Brad S Micah
2. 3.	34 23	Derek Fox Dominic DeLuca 20	24 CFP 1st Rd	1. 2.	2.0 2.0 2.0 2.0 2.0 2.0 2.0 19 18 18 17 17 17 17 17 17 16	Revin (Micah Curtis . RDAGE Terry K Justin Abdul Todd A Phil Ye Brad S Micah Smith Courtn
2. 3.	34 23	Derek Fox Dominic DeLuca 20	24 CFP 1st Rd	1. 2. 4.	2.0 2.0 2.0 2.0 2.0 2.0 2.0 19 18 18 17 17 17 17 17 17	Micah Curtis RDAGE Terry & Justin Abdul Todd A Phil Ye Brad S Micah Smith Courtn
2. 3.	34 23	Derek Fox Dominic DeLuca 20	24 CFP 1st Rd	1. 2. 4.	2.0 2.0 2.0 2.0 2.0 2.0 2.0 19 18 18 17 17 17 17 17 17 16	Micah I Curtis . RDAGE Terry K Justin I Abdul Todd A Phil Ye Brad S Micah I Smith
2. 3.	34 23	Derek Fox Dominic DeLuca 20	24 CFP 1st Rd	1. 2. 4.	2.0 2.0 2.0 2.0 2.0 2.0 2.0 19 18 18 17 17 17 17 17 17 16	Micah I Curtis . RDAGE Terry K Justin I Abdul Todd A Phil Ye Brad S Micah I Smith Courtn
2. 3.	34 23	Derek Fox Dominic DeLuca 20	24 CFP 1st Rd	1. 2. 4.	2.0 2.0 2.0 2.0 2.0 2.0 2.0 19 18 18 17 17 17 17 17 17 16	Micah I Curtis . RDAGE Terry K Justin I Abdul Todd A Phil Ye Brad S Micah I Smith Courtn
2. 3.	34 23	Derek Fox Dominic DeLuca 20	24 CFP 1st Rd	1. 2. 4.	2.0 2.0 2.0 2.0 2.0 2.0 2.0 19 18 18 17 17 17 17 17 17 16	Micah I Curtis . RDAGE Terry K Justin I Abdul Todd A Phil Ye Brad S Micah I Smith Courtn
2. 3.	34 23	Derek Fox Dominic DeLuca 20	24 CFP 1st Rd	1. 2. 4.	2.0 2.0 2.0 2.0 2.0 2.0 2.0 19 18 18 17 17 17 17 17 17 16	Micah I Curtis . RDAGE Terry K Justin I Abdul Todd A Phil Ye Brad S Micah I Smith Courtn
2. 3.	34 23	Derek Fox Dominic DeLuca 20	24 CFP 1st Rd	1. 2. 4.	2.0 2.0 2.0 2.0 2.0 2.0 2.0 19 18 18 17 17 17 17 17 17 16	Micah I Curtis . RDAGE Terry K Justin I Abdul Todd A Phil Ye Brad S Micah I Smith Courtn
2. 3.	34 23	Derek Fox Dominic DeLuca 20	24 CFP 1st Rd	1. 2. 4.	2.0 2.0 2.0 2.0 2.0 2.0 2.0 19 18 18 17 17 17 17 17 17 16	Micah I Curtis . RDAGE Terry K Justin I Abdul Todd A Phil Ye Brad S Micah I Smith Courtn
2. 3.	34 23	Derek Fox Dominic DeLuca 20	24 CFP 1st Rd	1. 2. 4.	2.0 2.0 2.0 2.0 2.0 2.0 2.0 19 18 18 17 17 17 17 17 17 16	Micah I Curtis . RDAGE Terry K Justin I Abdul Todd A Phil Ye Brad S Micah I Smith Courtn

TACKLES

1.	18	Matt Millen	1977 Fiesta
2.	17	Lance Mehl	1979 Sugar
3.	16	Kurt Allerman	1976 Gator
4.	15	Keith Goganious	1992 Fiesta
5.	14	Gary Gray	1972 Cotton
	14	Ron Coder	1975 Sugar
	14	Randy Sidler	1976 Gator
	14	Tom DePaso	1977 Fiesta
	14	Scott Radecic	1983 Sugar
	14	Carmen Mascianto	
	14	Scott Radecic	1983 Aloha
	14	LaVar Arrington	1999 Alamo
	14	Sean Lee	2007 Alamo
	14	Micah Parsons	2019 Citrus
	14	Micah Parsons	2019 Cotton
гπс	יעד דינ	6 FOR LOSS	
IAL	NLE	D LOU TODD	
1.	5.0	NaVorro Bowman	2009 Rose
2.	4.0		1999 Outback
	4.0	Justin Kurpeikis	1999 Alamo
4.	3.5	Devon Still	2011 Outback
5.	3.0	Bruce Clark	1977 Fiesta
	3.0	Frank Case	1980 Fiesta
	3.0	Gene Gladys	1980 Fiesta
	3.0	Leo Wisniewski	1982 Fiesta
	3.0	Trey Bauer	1988 Citrus
	3.0	Todd Atkins	1995 Rose
	3.0	Courtney Brown	1999 Alamo
	3.0	Micah Parsons	2019 Cotton
	3.0	Smith Vilbert	2022 Outback
דאר	יעז בט	6 FOR LOSS YAR	ΠΛΟΈ
1.	27	Micah Parsons	2019 Cotton
2.	26	Courtney Brown	
3.	21	Justin Kurpeikis	1999 Alamo
	21	NaVorro Bowman	
5.	20	Todd Atkins	1995 Rose
6.	19	Abdul Carter 20	
7.	17	Phil Yeboah-Kodi	
7.	17 17		e 1995 Rose 1999 Outback
	17 17	Brad Scioli Smith Vilbert	1999 Outback 2022 Outback
7. 10.	17 17 14	Brad Scioli Smith Vilbert Shane Conlan	1999 Outback 2022 Outback 1986 Orange
	17 17 14 14	Brad Scioli Smith Vilbert Shane Conlan Curtis Jacobs	1999 Outback 2022 Outback 1986 Orange 2023 Rose
	17 17 14	Brad Scioli Smith Vilbert Shane Conlan	1999 Outback 2022 Outback 1986 Orange
10.	17 17 14 14 14	Brad Scioli Smith Vilbert Shane Conlan Curtis Jacobs	1999 Outback 2022 Outback 1986 Orange 2023 Rose
10. SAC	17 17 14 14 14 14 CKS	Brad Scioli Smith Vilbert Shane Conlan Curtis Jacobs Amin Vanover	1999 Outback 2022 Outback 1986 Orange 2023 Rose 2024 Fiesta
10. SAC 1.	17 17 14 14 14 14 CKS 3.0	Brad Scioli Smith Vilbert Shane Conlan Curtis Jacobs Amin Vanover Smith Vilbert	1999 Outback 2022 Outback 1986 Orange 2023 Rose 2024 Fiesta 2022 Outback
10. SAC	17 17 14 14 14 14 CKS 3.0 2.0	Brad Scioli Smith Vilbert Shane Conlan Curtis Jacobs Amin Vanover Smith Vilbert Todd Burger	1999 Outback 2022 Outback 1986 Orange 2023 Rose 2024 Fiesta 2022 Outback 1989 Holiday
10. SAC 1.	17 17 14 14 14 14 14 2.KS 2.0 2.0 2.0	Brad Scioli Smith Vilbert Shane Conlan Curtis Jacobs Amin Vanover Smith Vilbert Todd Burger Todd Atkins	1999 Outback 2022 Outback 1986 Orange 2023 Rose 2024 Fiesta 2022 Outback 1989 Holiday 1995 Rose
10. SAC 1.	17 17 14 14 14 14 2KS 2.0 2.0 2.0 2.0	Brad Scioli Smith Vilbert Shane Conlan Curtis Jacobs Amin Vanover Smith Vilbert Todd Burger Todd Atkins Phil Yeboah-Kodid	1999 Outback 2022 Outback 1986 Orange 2023 Rose 2024 Fiesta 2022 Outback 1989 Holiday 1995 Rose e 1995 Rose
10. SAC 1.	17 17 14 14 14 14 2.0 2.0 2.0 2.0 2.0 2.0	Brad Scioli Smith Vilbert Shane Conlan Curtis Jacobs Amin Vanover Smith Vilbert Todd Burger Todd Atkins Phil Yeboah-Kodia Terry Killens	1999 Outback 2022 Outback 1986 Orange 2023 Rose 2024 Fiesta 2022 Outback 1989 Holiday 1995 Rose = 1995 Rose 1996 Outback
10. SAC 1.	17 17 14 14 14 14 2.0 2.0 2.0 2.0 2.0 2.0 2.0	Brad Scioli Smith Vilbert Shane Conlan Curtis Jacobs Amin Vanover Smith Vilbert Todd Burger Todd Atkins Phil Yeboah-Kodid Terry Killens Courtney Brown	1999 Outback 2022 Outback 1986 Orange 2023 Rose 2024 Fiesta 2022 Outback 1989 Holiday 1995 Rose e 1995 Rose 1996 Outback 1999 Outback
10. SAC 1.	17 17 14 14 14 2KS 3.0 2.0 2.0 2.0 2.0 2.0 2.0 2.0 2.0	Brad Scioli Smith Vilbert Shane Conlan Curtis Jacobs Amin Vanover Smith Vilbert Todd Burger Todd Atkins Phil Yeboah-Kodit Terry Killens Courtney Brown Brad Scioli	1999 Outback 2022 Outback 1986 Orange 2023 Rose 2024 Fiesta 2024 Fiesta 2022 Outback 1989 Holiday 1995 Rose 21995 Rose 1996 Outback 1999 Outback
10. SAC 1.	17 17 14 14 14 14 2.KS 3.0 2.0 2.0 2.0 2.0 2.0 2.0 2.0 2.0 2.0 2	Brad Scioli Smith Vilbert Shane Conlan Curtis Jacobs Amin Vanover Smith Vilbert Todd Burger Todd Atkins Phil Yeboah-Kodiu Terry Killens Courtney Brown Brad Scioli Justin Kurpeikis	1999 Outback 2022 Outback 1986 Orange 2023 Rose 2024 Fiesta 2024 Fiesta 2029 Outback 1989 Holiday 1995 Rose 9995 Rose 1995 Outback 1999 Outback 1999 Outback 1999 Outback
10. SAC 1.	17 17 14 14 14 14 2.KS 2.0 2.0 2.0 2.0 2.0 2.0 2.0 2.0 2.0 2.0	Brad Scioli Smith Vilbert Shane Conlan Curtis Jacobs Amin Vanover Smith Vilbert Todd Burger Todd Atkins Phil Yeboah-Kodii Terry Killens Courtney Brown Brad Scioli Justin Kurpeikis Kevin Givens	1999 Outback 2022 Outback 1986 Orange 2023 Rose 2024 Fiesta 2022 Outback 1989 Holiday 1995 Rose 1995 Rose 1995 Outback 1999 Outback 1999 Outback 1999 Outback 1999 Alamo 2019 Citrus
10. SAC 1.	17 17 14 14 14 14 2.0 2.0 2.0 2.0 2.0 2.0 2.0 2.0 2.0 2.0	Brad Scioli Smith Vilbert Shane Conlan Curtis Jacobs Amin Vanover Smith Vilbert Todd Burger Todd Atkins Phil Yeboah-Kodio Terry Killens Courtney Brown Brad Scioli Justin Kurpeikis Kevin Givens Micah Parsons	1999 Outback 2022 Outback 1986 Orange 2023 Rose 2024 Fiesta 2024 Fiesta 2022 Outback 1989 Holiday 1995 Rose 1995 Rose 1996 Outback 1999 Outback 1999 Outback 1999 Outback 1999 Alamo 2019 Citrus 2019 Cotton
10. SAC 1.	17 17 14 14 14 14 2.KS 2.0 2.0 2.0 2.0 2.0 2.0 2.0 2.0 2.0 2.0	Brad Scioli Smith Vilbert Shane Conlan Curtis Jacobs Amin Vanover Smith Vilbert Todd Burger Todd Atkins Phil Yeboah-Kodii Terry Killens Courtney Brown Brad Scioli Justin Kurpeikis Kevin Givens	1999 Outback 2022 Outback 1986 Orange 2023 Rose 2024 Fiesta 2022 Outback 1989 Holiday 1995 Rose 1995 Rose 1995 Outback 1999 Outback 1999 Outback 1999 Outback 1999 Alamo 2019 Citrus
10. 5AC 1. 2.	17 17 14 14 14 14 2.0 2.0 2.0 2.0 2.0 2.0 2.0 2.0 2.0 2.0	Brad Scioli Smith Vilbert Shane Conlan Curtis Jacobs Amin Vanover Smith Vilbert Todd Burger Todd Atkins Phil Yeboah-Kodia Terry Killens Courtney Brown Brad Scioli Justin Kurpeikis Kevin Givens Micah Parsons Curtis Jacobs	1999 Outback 2022 Outback 1986 Orange 2023 Rose 2024 Fiesta 2024 Fiesta 2022 Outback 1989 Holiday 1995 Rose 1995 Rose 1996 Outback 1999 Outback 1999 Outback 1999 Outback 1999 Alamo 2019 Citrus 2019 Cotton
10. 5AC 2.	17 17 14 14 14 14 14 2.0 2.0 2.0 2.0 2.0 2.0 2.0 2.0 2.0 2.0	Brad Scioli Smith Vilbert Shane Conlan Curtis Jacobs Amin Vanover Smith Vilbert Todd Burger Todd Atkins Phil Yeboah-Kodiu Terry Killens Courtney Brown Brad Scioli Justin Kurpeikis Kevin Givens Micah Parsons Curtis Jacobs IRDAGE	1999 Outback 2022 Outback 1986 Orange 2023 Rose 2024 Fiesta 2024 Fiesta 2022 Outback 1989 Holiday 1995 Rose e 1995 Rose 1996 Outback 1999 Outback 1999 Outback 1999 Outback 1999 Outback 1999 Outback 1999 Outback
10. 5AC 2. 5AC	17 17 14 14 14 14 2.0 2.0 2.0 2.0 2.0 2.0 2.0 2.0 2.0 2.0	Brad Scioli Smith Vilbert Shane Conlan Curtis Jacobs Amin Vanover Smith Vilbert Todd Burger Todd Atkins Phil Yeboah-Kodiu Terry Killens Courtney Brown Brad Scioli Justin Kurpeikis Kevin Givens Micah Parsons Curtis Jacobs RDAGE Terry Killens	1999 Outback 2022 Outback 1986 Orange 2023 Rose 2024 Fiesta 2024 Fiesta 2029 Outback 1989 Holiday 1995 Rose 2019 Sose 2019 Sose 2019 Cottback 1999 Outback 1999 Outback 1999 Outback 1999 Alamo 2019 Citrus 2019 Cotton 2023 Rose 1996 Outback
10. 5AC 2.	17 17 14 14 14 14 2.0 2.0 2.0 2.0 2.0 2.0 2.0 2.0 2.0 2.0	Brad Scioli Smith Vilbert Shane Conlan Curtis Jacobs Amin Vanover Smith Vilbert Todd Burger Todd Atkins Phil Yeboah-Kodii Terry Killens Courtney Brown Brad Scioli Justin Kurpeikis Kevin Givens Micah Parsons Curtis Jacobs IRDAGE Terry Killens Justin Kurpeikis	1999 Outback 2022 Outback 1986 Orange 2023 Rose 2024 Fiesta 2022 Outback 1989 Holiday 1995 Rose 1995 Rose 1996 Outback 1999 Outback 1999 Outback 1999 Alamo 2019 Citrus 2019 Cotton 2023 Rose 1996 Outback
10. 5AC 2. 5AC 1. 2.	17 17 14 14 14 14 14 2KS 3.0 2.0 2.0 2.0 2.0 2.0 2.0 2.0 2.0 2.0 2	Brad Scioli Smith Vilbert Shane Conlan Curtis Jacobs Amin Vanover Smith Vilbert Todd Burger Todd Atkins Phil Yeboah-Kodit Terry Killens Courtney Brown Brad Scioli Justin Kurpeikis Kevin Givens Micah Parsons Curtis Jacobs RDAGE Terry Killens Justin Kurpeikis Abdul Carter 20	1999 Outback 2022 Outback 1986 Orange 2023 Rose 2024 Fiesta 2022 Outback 1989 Holiday 1995 Rose 1995 Rose 1996 Outback 1999 Outback 1999 Outback 1999 Alamo 2019 Citrus 2019 Cotton 2023 Rose 1996 Outback 1999 Alamo 24 CFP 1st Rd
10. 5AC 2. 5AC	17 17 14 14 14 14 2.0 2.0 2.0 2.0 2.0 2.0 2.0 2.0 2.0 2.0	Brad Scioli Smith Vilbert Shane Conlan Curtis Jacobs Amin Vanover Smith Vilbert Todd Burger Todd Atkins Phil Yeboah-Kodid Terry Killens Courtney Brown Brad Scioli Justin Kurpeikis Kevin Givens Micah Parsons Curtis Jacobs RDAGE Terry Killens Justin Kurpeikis Abdul Carter 20 Todd Atkins	1999 Outback 2022 Outback 1986 Orange 2023 Rose 2024 Fiesta 2024 Fiesta 2022 Outback 1999 Holiday 1995 Rose 1996 Outback 1999 Outback 1999 Outback 1999 Outback 1999 Outback 1999 Alamo 2019 Cotton 2023 Rose 1996 Outback 1999 Alamo 24 CFP 1st Rd 1995 Rose
10. 5AC 2. 5AC 1. 2.	17 17 14 14 14 14 14 2.0 2.0 2.0 2.0 2.0 2.0 2.0 2.0 2.0 2.0	Brad Scioli Smith Vilbert Shane Conlan Curtis Jacobs Amin Vanover Smith Vilbert Todd Burger Todd Atkins Phil Yeboah-Kodiu Terry Killens Courtney Brown Brad Scioli Justin Kurpeikis Kevin Givens Micah Parsons Curtis Jacobs RDAGE Terry Killens Justin Kurpeikis Abdul Carter 20 Todd Atkins Phil Yeboah-Kodiu	1999 Outback 2022 Outback 1986 Orange 2023 Rose 2024 Fiesta 2024 Fiesta 2022 Outback 1989 Holiday 1995 Rose 2019 Cottback 1999 Outback 1999 Outback 1999 Outback 1999 Outback 1999 Alamo 2019 Citrus 2019 Cotton 2023 Rose 1996 Outback 1999 Alamo 2019 Cotton 2023 Rose 1995 Rose 2019 SRose 2019 SRose
10. 5AC 2. 5AC 1. 2.	17 17 14 14 14 14 14 14 20 2.0 2.0 2.0 2.0 2.0 2.0 2.0 2.0 2.0	Brad Scioli Smith Vilbert Shane Conlan Curtis Jacobs Amin Vanover Smith Vilbert Todd Burger Todd Atkins Phil Yeboah-Kodiu Terry Killens Courtney Brown Brad Scioli Justin Kurpeikis Kevin Givens Micah Parsons Curtis Jacobs IRDAGE Terry Killens Justin Kurpeikis Abdul Carter 20 Todd Atkins Phil Yeboah-Kodiu Brad Scioli	1999 Outback 2022 Outback 1986 Orange 2023 Rose 2024 Fiesta 2024 Fiesta 2022 Outback 1999 Holiday 1995 Rose 2096 Outback 1999 Outback 1999 Outback 1999 Alamo 2019 Citrus 2019 Cotton 2023 Rose 1996 Outback 1999 Alamo 2019 Cotton 2023 Rose 999 Alamo 2019 Sose 999 Sose 1995 Rose
10. 5AC 2. 5AC 1. 2.	17 17 14 14 14 14 2.0 2.0 2.0 2.0 2.0 2.0 2.0 2.0 2.0 2.0	Brad Scioli Smith Vilbert Shane Conlan Curtis Jacobs Amin Vanover Smith Vilbert Todd Burger Todd Atkins Phil Yeboah-Kodit Terry Killens Courtney Brown Brad Scioli Justin Kurpeikis Kevin Givens Micah Parsons Curtis Jacobs RDAGE Terry Killens Justin Kurpeikis Abdul Carter 20 Todd Atkins Phil Yeboah-Kodit Brad Scioli Micah Parsons	1999 Outback 2022 Outback 1986 Orange 2023 Rose 2024 Fiesta 2022 Outback 1989 Holiday 1995 Rose 1996 Outback 1999 Outback 1999 Outback 1999 Outback 1999 Alamo 2019 Citrus 2019 Cotton 2023 Rose 1996 Outback 1999 Alamo 24 CFP 1st Rd 1995 Rose 1995 Rose 1995 Rose 1995 Rose 1995 Rose
10. 5AC 1. 2. 5AC 1. 2. 4.	17 17 14 14 14 14 14 2.0 2.0 2.0 2.0 2.0 2.0 2.0 2.0 2.0 2.0	Brad Scioli Smith Vilbert Shane Conlan Curtis Jacobs Amin Vanover Smith Vilbert Todd Burger Todd Atkins Phil Yeboah-Kodia Terry Killens Courtney Brown Brad Scioli Justin Kurpeikis Kevin Givens Micah Parsons Curtis Jacobs RDJAGE Terry Killens Justin Kurpeikis Abdul Carter 20 Todd Atkins Phil Yeboah-Kodia Brad Scioli Brad Scioli Brad Scioli Brad Scioli Brad Scioli Brad Scioli Brad Scioli Micah Parsons Smith Vilbert	1999 Outback 2022 Outback 1986 Orange 2023 Rose 2024 Fiesta 2024 Fiesta 2022 Outback 1989 Holiday 1995 Rose e 1995 Rose 1996 Outback 1999 Outback 1999 Outback 1999 Alamo 2019 Cotton 2023 Rose 1996 Outback 1999 Alamo 24 CFP 1st Rd 1995 Rose e 1995 Rose 1995 Rose 21995 Outback 2019 Cotton 2022 Outback
10. 5AC 2. 5AC 1. 2.	17 17 14 14 14 14 2.0 2.0 2.0 2.0 2.0 2.0 2.0 2.0 2.0 2.0	Brad Scioli Smith Vilbert Shane Conlan Curtis Jacobs Amin Vanover Smith Vilbert Todd Burger Todd Atkins Phil Yeboah-Kodid Terry Killens Courtney Brown Brad Scioli Justin Kurpeikis Kevin Givens Micah Parsons Curtis Jacobs RDAGE Terry Killens Justin Kurpeikis Abdul Carter 20 Todd Atkins Phil Yeboah-Kodid Brad Scioli Micah Parsons Smith Vilbert Courtney Brown	1999 Outback 2022 Outback 1986 Orange 2023 Rose 2024 Fiesta 2022 Outback 1989 Holiday 1995 Rose 1996 Outback 1999 Outback 1999 Outback 1999 Outback 1999 Alamo 2019 Cotton 2023 Rose 1996 Outback 1999 Alamo 2019 Cotton 2023 Rose 1995 Rose 1905 Rose 1905 Rose 1905 Rose 1905 Ro
10. 5AC 1. 2. 5AC 1. 2. 4.	17 17 14 14 14 14 14 2.0 2.0 2.0 2.0 2.0 2.0 2.0 2.0 2.0 2.0	Brad Scioli Smith Vilbert Shane Conlan Curtis Jacobs Amin Vanover Smith Vilbert Todd Burger Todd Atkins Phil Yeboah-Kodia Terry Killens Courtney Brown Brad Scioli Justin Kurpeikis Kevin Givens Micah Parsons Curtis Jacobs RDJAGE Terry Killens Justin Kurpeikis Abdul Carter 20 Todd Atkins Phil Yeboah-Kodia Brad Scioli Brad Scioli Brad Scioli Brad Scioli Brad Scioli Brad Scioli Brad Scioli Micah Parsons Smith Vilbert	1999 Outback 2022 Outback 1986 Orange 2023 Rose 2024 Fiesta 2024 Fiesta 2022 Outback 1989 Holiday 1995 Rose e 1995 Rose 1996 Outback 1999 Outback 1999 Outback 1999 Alamo 2019 Cotton 2023 Rose 1996 Outback 1999 Alamo 24 CFP 1st Rd 1995 Rose e 1995 Rose 1995 Rose 21995 Outback 2019 Cotton 2022 Outback
10. 5AC 1. 2. 5AC 1. 2. 4.	17 17 14 14 14 14 2.0 2.0 2.0 2.0 2.0 2.0 2.0 2.0 2.0 2.0	Brad Scioli Smith Vilbert Shane Conlan Curtis Jacobs Amin Vanover Smith Vilbert Todd Burger Todd Atkins Phil Yeboah-Kodid Terry Killens Courtney Brown Brad Scioli Justin Kurpeikis Kevin Givens Micah Parsons Curtis Jacobs RDAGE Terry Killens Justin Kurpeikis Abdul Carter 20 Todd Atkins Phil Yeboah-Kodid Brad Scioli Micah Parsons Smith Vilbert Courtney Brown	1999 Outback 2022 Outback 1986 Orange 2023 Rose 2024 Fiesta 2022 Outback 1989 Holiday 1995 Rose 1996 Outback 1999 Outback 1999 Outback 1999 Outback 1999 Alamo 2019 Cotton 2023 Rose 1996 Outback 1999 Alamo 2019 Cotton 2023 Rose 1995 Rose 1905 Rose 1905 Rose 1905 Rose 1905 Ro
10. 5AC 1. 2. 5AC 1. 2. 4.	17 17 14 14 14 14 2.0 2.0 2.0 2.0 2.0 2.0 2.0 2.0 2.0 2.0	Brad Scioli Smith Vilbert Shane Conlan Curtis Jacobs Amin Vanover Smith Vilbert Todd Burger Todd Atkins Phil Yeboah-Kodid Terry Killens Courtney Brown Brad Scioli Justin Kurpeikis Kevin Givens Micah Parsons Curtis Jacobs RDAGE Terry Killens Justin Kurpeikis Abdul Carter 20 Todd Atkins Phil Yeboah-Kodid Brad Scioli Micah Parsons Smith Vilbert Courtney Brown	1999 Outback 2022 Outback 1986 Orange 2023 Rose 2024 Fiesta 2022 Outback 1989 Holiday 1995 Rose 1996 Outback 1999 Outback 1999 Outback 1999 Outback 1999 Alamo 2019 Cotton 2023 Rose 1996 Outback 1999 Alamo 2019 Cotton 2023 Rose 1995 Rose 1905 Rose 1905 Rose 1905 Rose 1905 Ro
10. 5AC 1. 2. 5AC 1. 2. 4.	17 17 14 14 14 14 2.0 2.0 2.0 2.0 2.0 2.0 2.0 2.0 2.0 2.0	Brad Scioli Smith Vilbert Shane Conlan Curtis Jacobs Amin Vanover Smith Vilbert Todd Burger Todd Atkins Phil Yeboah-Kodid Terry Killens Courtney Brown Brad Scioli Justin Kurpeikis Kevin Givens Micah Parsons Curtis Jacobs RDAGE Terry Killens Justin Kurpeikis Abdul Carter 20 Todd Atkins Phil Yeboah-Kodid Brad Scioli Micah Parsons Smith Vilbert Courtney Brown	1999 Outback 2022 Outback 1986 Orange 2023 Rose 2024 Fiesta 2022 Outback 1989 Holiday 1995 Rose 1996 Outback 1999 Outback 1999 Outback 1999 Outback 1999 Alamo 2019 Cotton 2023 Rose 1996 Outback 1999 Alamo 2019 Cotton 2023 Rose 1995 Rose 1905 Rose 1905 Rose 1905 Rose 1905 Ro
10. 5AC 1. 2. 5AC 1. 2. 4.	17 17 14 14 14 14 2.0 2.0 2.0 2.0 2.0 2.0 2.0 2.0 2.0 2.0	Brad Scioli Smith Vilbert Shane Conlan Curtis Jacobs Amin Vanover Smith Vilbert Todd Burger Todd Atkins Phil Yeboah-Kodid Terry Killens Courtney Brown Brad Scioli Justin Kurpeikis Kevin Givens Micah Parsons Curtis Jacobs RDAGE Terry Killens Justin Kurpeikis Abdul Carter 20 Todd Atkins Phil Yeboah-Kodid Brad Scioli Micah Parsons Smith Vilbert Courtney Brown	1999 Outback 2022 Outback 1986 Orange 2023 Rose 2024 Fiesta 2022 Outback 1989 Holiday 1995 Rose 1996 Outback 1999 Outback 1999 Outback 1999 Outback 1999 Alamo 2019 Cotton 2023 Rose 1996 Outback 1999 Alamo 2019 Cotton 2023 Rose 1995 Rose 1905 Rose 1905 Rose 1905 Rose 1905 Ro
10. 5AC 1. 2. 5AC 1. 2. 4.	17 17 14 14 14 14 2.0 2.0 2.0 2.0 2.0 2.0 2.0 2.0 2.0 2.0	Brad Scioli Smith Vilbert Shane Conlan Curtis Jacobs Amin Vanover Smith Vilbert Todd Burger Todd Atkins Phil Yeboah-Kodid Terry Killens Courtney Brown Brad Scioli Justin Kurpeikis Kevin Givens Micah Parsons Curtis Jacobs RDAGE Terry Killens Justin Kurpeikis Abdul Carter 20 Todd Atkins Phil Yeboah-Kodid Brad Scioli Micah Parsons Smith Vilbert Courtney Brown	1999 Outback 2022 Outback 1986 Orange 2023 Rose 2024 Fiesta 2022 Outback 1989 Holiday 1995 Rose 1996 Outback 1999 Outback 1999 Outback 1999 Outback 1999 Alamo 2019 Cotton 2023 Rose 1996 Outback 1999 Alamo 2019 Cotton 2023 Rose 1995 Rose 1905 Rose 1905 Rose 1905 Rose 1905 Ro
10. 5AC 1. 2. 5AC 1. 2. 4.	17 17 14 14 14 14 2.0 2.0 2.0 2.0 2.0 2.0 2.0 2.0 2.0 2.0	Brad Scioli Smith Vilbert Shane Conlan Curtis Jacobs Amin Vanover Smith Vilbert Todd Burger Todd Atkins Phil Yeboah-Kodid Terry Killens Courtney Brown Brad Scioli Justin Kurpeikis Kevin Givens Micah Parsons Curtis Jacobs RDAGE Terry Killens Justin Kurpeikis Abdul Carter 20 Todd Atkins Phil Yeboah-Kodid Brad Scioli Micah Parsons Smith Vilbert Courtney Brown	1999 Outback 2022 Outback 1986 Orange 2023 Rose 2024 Fiesta 2022 Outback 1989 Holiday 1995 Rose 1996 Outback 1999 Outback 1999 Outback 1999 Outback 1999 Alamo 2019 Cotton 2023 Rose 1996 Outback 1999 Alamo 2019 Cotton 2023 Rose 1995 Rose 1905 Rose 1905 Rose 1905 Rose 1905 Ro

Points:	53	2019 Cotton vs. Memphi
Fewest Points Allowed:	0	
		1999 Alamo vs. Texas A&N
Most Combined Points:	101	
Fewest Combined Points:	7	
Most First Quarter Points:	14	
Most Second Quarter Points:	28	
Most Third Quarter Points:	28	
Most Fourth Quarter Points:	24	
Most First Half Points:	35	
Most Second Half Points:		
First Downs:	26	
Most Combined First Downs:	61	
Rushing Yards:	396	2019 Cotton vs. Memphi
Rushing Yards Combined:	486	1996 Outback vs. Aubur
Rushing Yardage Average:	7.5	1996 Fiesta vs. Texa
	7.5	2019 Cotton vs. Memphi
Rushing Attempts:	75	
Passing Yards:	371	
Passing Yards Combined:	791	
Pass Completions:	34	
Pass Attempts:	50	

Touchaowin r assest		
		1996 Outback vs. Auburn
Interceptions Thrown:		2011 Outback vs. Florida
Total Offense:		
Total Offense Combined:	1,115	
Total Plays:		
Fumbles Lost:		
Turnovers:		
Penalties:		
Penalty Yardage:		
Punts:		
		1970 Orange vs. Missouri
Fewest Punts:		
Largest Comeback Win:	14	
		(Trailed 14-0; won 24-17)
		(Trailed 21-7; won 31-30 in OT)
Attendance:	106.013	
	,	

RUSHING YARDAGE DEFENSE

BOWL/CFP HIGHS & LOWS

		RUSHING	YARDAG	E	
1. 2. 3. 4. 5. 6. 7. 8.	396 351 330 278 270 268 266	High 2019 Cotton 1980 Fiesta 1997 Fiesta 1959 Liberty 2007 Alamo 1977 Fiesta 1996 Outback	1. 2. 3. 4. 5.	19 28 41 47 49	Low 1979 Sugar 1974 Orange 2010 Capital One 1998 Citrus 1972 Sugar
		PASSING	YARDAGI	Ξ	
1. 2. 3. 4. 5. 6. 7. 8. 9. 10.	371 343 342 281 279 278 273 254 253 246	High 2014 Pinstripe 2023 Peach 2017 Fiesta 2016 TaxSlayer 2023 Rose 1990 Blockbuster 2009 Rose 2017 Rose 2006 Orange 2019 Citrus	1. 2. 3. 4. 5.	6 41 50 53 58	Low 1923 Rose 1959 Liberty 1962 Gator 1987 Fiesta 1962 Gator
		TOTAL C	DFFENSE		
1. 2. 3. 4. 5. 6. 7. 8. 9. 10.	545 529 510 491 487 468 465 464 453 448	High 2017 Fiesta 2019 Cotton 2023 Peach 1975 Cotton 1996 Outback 1980 Fiesta 2017 Rose 1989 Holiday 2014 Pinstripe 2023 Rose	1. 2. 3. 4. 5.	104 139 147 162 182	Low 1923 Rose 1998 Citrus 1962 Gator 1987 Fiesta 1979 Sugar
		FIRST I	DOWNS		
1. 2. 3. 7. 8.	27 26 25 25 25 25 24 23 23 23	High 1999 Alamo 1989 Holiday 1960 Liberty 2014 Pinstripe 2017 Fiesta 2019 Cotton 1999 Outback 2006 Orange 2007 Alamo 2017 Rose	1. 2. 4.	5 8 8 9 9 9	Low 1923 Rose 1962 Gator 1987 Fiesta 1974 Orange 1998 Citrus 2010 Capital One

Low High 1. -8 1979 Liberty 1. 353 2022 Outback 2. 26 22060 Grange 2. 289 2014 Pinstripe 3. 41 2010 Capital One 3. 285 1988 Citrus 4. 45 1995 Rose 4. 278 1923 Rose 5. 55 1967 Gator 5. 254 1923 Rose 6. 58 2024 CFP First Round 254 1936 Orange 7. 600 1980 Firsta 7. 228 1986 Orange 8. 61 2009 Rose 8. 220 1996 Outback 9. 63 2012 TicketCity 10. 208 1979 Sugar 10. 68 2012 TicketCity 1. 576 1989 Holiday 2. 39 1923 Rose 2. 532 2012 TicketCity 2. 7 1959 Liberty 1. 576 2019 Rose 5. 83 1972 Cotton			TIOSIIINO IAID			
Low High 1. 27 1959 Liberty 1. 576 1989 Holiday 2. 39 1923 Rose 2. 532 2012 TicketCity 3. 69 1974 Orange 3. 479 2019 Cotton 4. 78 2003 Capital One 4. 456 1995 Rose 5. 83 1972 Cotton 5. 453 2017 Rose 6. 413 2003 Pase 7. 394 2023 Peach 8. 363 1967 Gator 9. 336 1977 Fiesta 336 1979 Liberty 1. 651 1989 Holiday 2. 202 1979 Liberty 2. 600 2012 TicketCity 2. 202 1979 Liberty 2. 600 2012 TicketCity 2. 202 1999 Alamo 3. 575 2017 Rose 4. 206 1948 Cotton 4. 542 2019 Cotton 5. 241 1960 Orange <t< td=""><td>2. 3. 4. 5. 6. 7. 8. 9.</td><td>26 41 45 55 58 2 60 61 63</td><td>1979 Liberty 2006 Orange 2010 Capital One 1995 Rose 1967 Gator 2024 CFP First Round 1980 Fiesta 2009 Rose 2019 Cotton</td><td>2. 3. 4. 5. 7. 8. 9.</td><td>289 285 278 254 254 228 220 211</td><td>2022 Outback 2014 Pinstripe 1988 Citrus 1972 Sugar 1923 Rose 1998 Citrus 1986 Orange 1996 Outback 1961 Gator</td></t<>	2. 3. 4. 5. 6. 7. 8. 9.	26 41 45 55 58 2 60 61 63	1979 Liberty 2006 Orange 2010 Capital One 1995 Rose 1967 Gator 2024 CFP First Round 1980 Fiesta 2009 Rose 2019 Cotton	2. 3. 4. 5. 7. 8. 9.	289 285 278 254 254 228 220 211	2022 Outback 2014 Pinstripe 1988 Citrus 1972 Sugar 1923 Rose 1998 Citrus 1986 Orange 1996 Outback 1961 Gator
Low High 1. 27 1959 Liberty 1. 576 1989 Holiday 2. 39 1923 Rose 2. 532 2012 TicketCity 3. 69 1974 Orange 3. 479 2019 Cotton 4. 78 2003 Capital One 4. 456 1995 Rose 5. 83 1972 Cotton 5. 453 2017 Rose 6. 413 2003 Pase 7. 394 2023 Peach 8. 363 1967 Gator 9. 336 1977 Fiesta 336 1979 Liberty 1. 651 1989 Holiday 2. 202 1979 Liberty 2. 600 2012 TicketCity 2. 202 1979 Liberty 2. 600 2012 TicketCity 2. 202 1999 Alamo 3. 575 2017 Rose 4. 206 1948 Cotton 4. 542 2019 Cotton 5. 241 1960 Orange <t< td=""><td></td><td></td><td>PASSING VARI</td><td></td><td>FNSF</td><td></td></t<>			PASSING VARI		FNSF	
Low High 1. 131 1959 Liberty 1. 651 1989 Holiday 2. 202 1979 Liberty 2. 600 2012 TicketCity 202 1979 Liberty 2. 600 2012 TicketCity 202 1999 Alamo 3. 575 2017 Rose 4. 206 1948 Cotton 4. 542 2019 Cotton 5. 241 1969 Orange 5. 540 2023 Peach 6. 242 1972 Cotton 6. 501 1995 Rose 7. 499 1988 Citrus 8. 474 2009 Rose 9. 453 1972 Sugar 10. 451 2022 Outback FIRST DOWN DEFENSE Low High 1. 8 1959 Liberty 1. 35 1989 Holiday 2. 9 2010 Capital One 2. 33 2017 Rose 3. 10 1979 Liberty 3. 29 <	2. 3. 4.	39 69 78	Low 1959 Liberty 1923 Rose 1974 Orange 2003 Capital One 1972 Cotton	1. 2. 3. 4. 5. 6. 7. 8. 9.	576 532 479 456 453 413 394 363 336	1989 Holiday 2012 TicketCity 2019 Cotton 1995 Rose 2007 Rose 2003 Peach 1967 Gator 1977 Fiesta
1. 131 1959 Liberty 1. 651 1989 Holiday 2. 202 1979 Liberty 2. 600 2012 TicketCity 202 1999 Alamo 3. 575 2017 Rose 4. 206 1948 Cotton 4. 542 2019 Cotton 5. 241 1969 Orange 5. 540 2023 Peach 6. 242 1972 Cotton 6. 501 1995 Rose 7. 499 1988 Citrus 8. 474 2009 Rose 9. 453 1972 Sugar 10. 451 2022 Outback FIRST DOWN DEFENSE Low High 1. 8 1959 Liberty 1. 35 1989 Holiday 2. 9 2010 Capital One 2. 33 2017 Rose 3. 10 1979 Liberty 3. 29 1977 Fiesta 4. 12 1948 Cotton 4. 27 1995 Rose			TUTAL I	JEFENSE		
Low High 1. 8 1959 Liberty 1. 35 1989 Holiday 2. 9 2010 Capital One 2. 33 2017 Rose 3. 10 1979 Liberty 3. 29 1977 Fiesta 4. 12 1948 Cotton 4. 27 1995 Rose 12 1979 Sugar 27 2009 Rose 12 1986 Orange 27 2019 Cotton 12 2006 Orange 7. 25 1988 Citrus	2. 4. 5.	202 202 206 241	1959 Liberty 1979 Liberty 1999 Alamo 1948 Cotton 1969 Orange	2. 3. 4. 5. 6. 7. 8. 9.	600 575 542 540 501 499 474 453	1989 Holiday 2012 TicketCity 2017 Rose 2019 Cotton 2023 Peach 1995 Rose 1988 Citrus 2009 Rose 1972 Sugar
1. 8 1959 Liberty 1. 35 1989 Holiday 2. 9 2010 Capital One 2. 33 2017 Rose 3. 10 1979 Liberty 3. 29 1977 Fiesta 4. 12 1948 Cotton 4. 27 1995 Rose 12 1979 Sugar 27 2009 Rose 2019 Rose 12 1986 Orange 7. 25 1988 Citrus 12 2006 Orange 7. 25 1988 Citrus			FIRST DOW	'N DEFEN	SE	
13 1961 Gator 25 2012 TicketCity 13 1970 Orange 25 2022 Outback	2. 3.	9 10 12 12 12 12 12 13 13	1959 Liberty 2010 Capital One 1979 Liberty 1948 Cotton 1979 Sugar 1986 Orange 2006 Orange 1923 Rose 1961 Gator	2. 3. 4.	33 29 27 27 27 25 25 25 25	1989 Holiday 2017 Rose 1977 Fiesta 1995 Rose 2009 Rose 2019 Cotton 1988 Citrus 1992 Fiesta 2012 TicketCity

OPPONENT INDIVIDUAL BOWL/CFP RECORDS

RUSHING			
Yardage:	234	Fred Taylor, Florida	1998 Citrus
Attempts:	43	Fred Taylor, Florida	1998 Citrus
Average Per Attempt:	9.9	Stephen Davis, Auburn	1996 Outback
(Minimum 10 Attempts)			
Touchdowns:	3	Tracy Johnson, Clemson	1988 Citrus
Longest Run:	69	Myles Gaskin, Washington	2017 Fiesta
PASSING			
Yardage:	576	Ty Detmer, BYU	1989 Holiday
Completions:	45	Case Keenum, Houston	2012 TicketCity
Attempts:	69	Case Keenum, Houston	2012 TicketCity
Completion Percentage:	83.3	Richard Todd, Alabama	1975 Sugar
(Minimum 10 Attempts)			
Touchdown Passes:	5	Sam Darnold, USC	2017 Rose
Interceptions Thrown:	5	Terry McMillan, Missouri	1970 Orange
		Vinny Testaverde, Miami (Fla.)	1987 Fiesta
RECEIVING			
Yardage:	228	Patrick Edwards, Houston	2012 TicketCity
Receptions:	14	Ron Sellers, Florida State	1967 Gator
Average Per Reception:	26.4	Tinker Owens, Oklahoma	1972 Sugar
(Minimum 5 Receptions)			
Touchdowns:	3	Deontay Brunett, USC	2017 Rose
Longest Reception:	75	Patrick Edwards, Houston	2012 TicketCity
TOTAL OFFENSE			
Total Yardage:	594	Ty Detmer, BYU	1989 Holiday
TDs Responsible:	5	Mark Sanchez, USC	2009 Rose
-		Sam Darnold, USC	2017 Rose
Offensive Plays:	76	Case Keenum, Houston	2012 TicketCity

PUNT RETURNS			
Returns:	7	Willia Doid Florida State	2006 012222
Yardage:	7 180	Willie Reid, Florida State Willie Reid, Florida State	2006 Orange 2006 Orange
Longest Return:	87	Willie Reid, Florida State	2006 Orange 2006 Orange
Longest Return:	87	Wille Reid, Florida State	2006 Orange
KICKOFF RETURNS			
Returns:	7	Dale Carter, Tennessee	1992 Fiesta
Yardage:	132	Dale Carter, Tennessee	1992 Fiesta
Longest Return:	67	Craig Yeast, Kentucky	1999 Outback
PUNTING			
Punts:	10	Woody Umphrey, Alabama	1979 Sugar
Average Per Punt:	55.0 (6 punts)	Justin Brantly, Texas A&M	2007 Alamo
(Minimum 3 Punts)			
Longest Punt:	67	Justin Brantly, Texas A&M	2007 Alamo
	67	Max Duffy, Kentucky	2019 Citrus
SCORING			
Points:	21	Riley Patterson, Memphis	2019 Cotton
Touchdowns:	3	Tracy Johnson, Clemson	1988 Citrus
		Deontay Burnett, USC	2017 Rose
Kicking Points:	21	Riley Patterson, Memphis	2019 Cotton
Extra Points:	5	David Treadwell, Clemson	1988 Citrus
		David Buehler, USC	2009 Rose
		Matt Boermeester, USC	2017 Rose
Field Goals:	6	Riley Patterson, Memphis	2019 Cotton
Longest Field Goal:	52	Caden Davis, Ole Miss	2023 Peach
INTERCEPTIONS			
Interceptions:	2	Sonny Brown, Oklahoma	1986 Orange
•		Ahmad Black, Florida	2011 Outback
		Nick Saenz, Houston	2012 TicketCity
Return Yardage:	129	Ahmad Black, Florida	2011 Outback
Longest Return:	80	Ahmad Black, Florida	2011 Outback
2		•	

OPPONENT TR	EAM E	BOWL/CFP RECORDS					
Points:	52	USC	2017 Rose	Total Offense:	651	BYU	1989 Holiday
First Downs:	35	BYU	1989 Holiday	Total Plays:	93	Miami (Fla.)	1987 Fiesta
Rushing Yardage:	353	Arkansas	2022 Outback	Fumbles Lost:	5	Oklahoma	1972 Sugar
Rushing Attempts:	76	Oklahoma	1972 Sugar	Turnovers:	9	Missouri	1970 Orange
Rushing Average:	6.3	Boston College	2014 Pinstripe				
Passing Yardage:	576	BYU	1989 Holiday				
Pass Completions:	45	Houston	2012 TicketCity				
Pass Attempts:	69	Houston	2012 TicketCity				
Pass Completion Percentag	e: 83.3	Alabama	1975 Sugar				
Interceptions Thrown:	7	Missouri	1970 Orange				



CAREER BOWL/CFP LEADERS							
RUSH	IING YARDAGE	Bowls/CFP	Att.	Yards	Avg.	TD	
1.	Curt Warner	4	76	474	6.2	5	
2.	Saquon Barkley	3	60	400	6.7	4	
3.	Nicholas Singleton	4	41	347	8.5	4	
4.	Kaytron Allen	4	49	292	6.0	3	
5.	Matt Suhey	4	51	276	5.4	2	
6.	Evan Royster	4	52	262	5.0	1	
7. 8.	Charlie Pittman Ki-Jana Carter	3	54 40	250 249	4.6 6.2	1 5	
o. 9.	Journey Brown	2	40	249	12.1	2	
9. 10.	Steve Geise	3	46	193	4.2	1	
11.	Blair Thomas	2	40 36	183	4.2 5.1	1	
12.	Trace McSorley	4	44	100	4.1	2	
13.	D.J. Dozier	3	47	178	3.7	2	
14.	Bob Torrey	3	23	177	7.7	0	
15.	Leroy Thompson	3	34	169	5.0	2	
PASS	ING YARDAGE	Bowls/CFP	Cmp.	Att.	Yards	TD	
1.	Trace McSorley	. 4	81	130	984	10	
2.	Sean Clifford	4	41	75	904 607	4	
3.	Drew Allar	4	45	87	593	5	
4.	Tony Sacca	3	33	73	550	7	
5.	Todd Blackledge	3	32	69	520	2	
6.	Christian Hackenber		42	64	510	4	
7.	Kerry Collins	3	46	84	507	2	
8.	Daryll Clark	3	39	71	489	3	
9.	Tom Shuman	2	16	37	383	2	
10.	Chuck Fusina	3	38	86	363	3	
11.	Chuck Burkhart	2	23	49	341	1	
12.	Anthony Morelli	2	29	56	340	2	
13.	Wally Richardson	3	25	44	312	5	
14.	John Hufnagel	2	19	43	284	1	
15.	Michael Robinson	2	23	42	284	1	
RECE	IVING YARDAGE	Bowls/CFP	No.	Yards	Avg.	TD	
1.	Chris Godwin	3	22	460	20.9	3	
2.	Bobby Engram	4	16	272	17.0	3	
3.	Deon Butler	4	12	242	20.2	1	
4.	Tyler Warren	5	17	238	14.0	2	
5.	DaeSean Hamilton	4	17	232	13.6	4	
6.	O.J. McDuffie	3	12	225	18.8	1	
7.	Jimmy Cefalo	4	13	219	16.8	1	
8.	David Daniels	2	9	218	24.2	2	
RECE	PTIONS	Bowls/CFP	No.	Yards	Avg.	TD	
1.	Chris Godwin	3	22	460	20.9	3	
2.	DaeSean Hamilton	4	17	232	13.6	4	
	Saquon Barkley	3	17	106	6.2	1	
_	Tyler Warren	5	17	238	14.0	2	
5.	Bobby Engram	4	16	272	17.0	3	
6.	Jimmy Cefalo	4	13	219	16.8	1	
	Jordan Norwood	4	13	177	13.6	1	
9.	Harrison Wallace III Deon Butler	4	13 12	202 242	15.5	1 1	
9.	O.J. McDuffie	4	12	242	20.2 18.8	1	
	Andrew Quarless	5 4	12	225 117	9.8	1	
	Derrick Williams	4	12	100	9.8 8.3	1	
13.	Dean DiMidio	3	12	85	8.5	0	
10.	Geno Lewis	2	10	135	13.5	2	
TOTTO	HDOWN RECEPTI	DNS No.			Bowls		
			2014 0:	- 2010 T C			
1.	DaeSean Hamilton	4		e, 2016 TaxSla			
2.	Bobby Engram	3		4 Citrus (1), 14 Dinstring			
Λ	Chris Godwin	3	20	14 Pinstripe			
4.	Roger Kochman Gregg Garrity	2			iberty, 1961 iesta, 1983		
	David Daniels	2	10	1982 F 89 Holiday, 1		-	
	Terry Smith	2		89 Holiday, 89 Holiday,			
	Derek Moye	2)10 Capital C			
	Geno Lewis	2		2014 Pinstrip			
	KeAndre-Lambert-S		-		tback, 2023	-	
	Tyler Warren	2				Fiesta	

TOP BO)WL/CF	P PERFORMANCES	
		RUSHING YARDAGE	
1.	202	Journey Brown	2019 Cottor
2.	194	Saguon Barkley	2017 Rose
3.	186	Blair Thomas	1989 Holiday
4.	158	Tony Hunt	2007 Outback
5.	156	Ki-Jana Carter	1995 Rose
6.	155	Curt Warner	1980 Fiesta
7.	146	Lydell Mitchell	1972 Cottor
8.	145	Curt Warner	1982 Fiesta
9.	143	Rodney Kinlaw	2007 Alamo
10.	137	Saguon Barkley	2017 Fiesta
11.	134	Kaytron Allen	2024 Fiesta
12.	124	Charlie Pittman	1967 Gato
13.	120	Nicholas Singleton	2023 Rose
14.	118	Stephen Pitts	1996 Outbac
15.	117	Curt Warner	1983 Suga
16.	116	Tom Donchez	1975 Cottor
17.	112	Matt Suhey	1979 Libert
18.	111	Steve Geise	1977 Fiest
19.	110	Austin Scott	2006 Orang
20.	107	Bob Torrey	1977 Fiesta
21.	105	Eric McCoo	1999 Outbac
22.	102	D.J. Dozier	1987 Fiesta
23.	101	Bob Campbell	1969 Orange
		PASSING YARDAGE	
1.	371	Christian Hackenberg	2014 Pinstrip
2.	342	Trace McSorley	2017 Fiesta
3.	279	Sean Clifford	2023 Rose
4.	295	Drew Allar	2023 Peacl
5.	273	Daryll Clark	2009 Ros
6.	254	Trace McSorley	2017 Ros
7.	253	Michael Robinson	2006 Orang
8.	246	Trace McSorley	2019 Citru
9.	228	Todd Blackledge	1983 Suga
10.	226	Tom Shuman	1975 Cotto
11.	217	Wally Richardson	1996 Outbac
12.	216	Daryll Clark	2010 Capital On
13.	211	Matt McGloin	2011 Outbac
14.	206	Tony Sacca	1989 Holida
15.	200	Kerry Collins	1995 Ros
		RECEIVING YARDAGE	
1.	187	Chris Godwin	2017 Ros
2.	154	David Daniels	1990 Blockbuste
3.	140	Chris Godwin	2014 Pinstrip
4.	133	Chris Godwin	2016 TaxSlaye
5.	127	Tyler Warren	2023 Peac
6.	124	KeAndre Lambert-Smith	2023 Ros
7.	116	Gregg Garrity	1983 Suga
8.	113	Bobby Engram	1996 Outbac
9.	111	O.J. McDuffie	1993 Blockbuste
10.	110	Jordan Norwood	2006 Orang
	110	DaeSean Hamilton	2017 Fiest
12.	107	Bobby Engram	1994 Citru
			1075 0 11
13. 14.	102 100	Jimmy Cefalo Terry Smith	1975 Cotto 1990 Blockbuste



INDIVIDUAL CFP RECORDS RUSHING YARDAGE 1. 134 Kaytron Allen 2024 vs. Boise State Nicholas Singleton 2024 vs. SMU 2 90 3 Nicholas Singleton 2024 vs. Boise State 87 2024 vs. SMU 4. 70 Kaytron Allen 10 Drew Allar 2024 vs. SMU 5 ATTEMPTS 17 Kaytron Allen 2024 vs. Boise State 1. 2. Nicholas Singleton 2024 vs. SMU 14 3. 12 Nicholas Singleton 2024 vs. Boise State Kaytron Allen 2024 vs. SMU 4. 11 Drew Allar 2024 vs. SMU 5. 7 AVERAGE (Minimum 10 Attempts) 1. 7.9 Kaytron Allen 2024 vs. Boise State 7.2 Nicholas Singleton 2024 vs. Boise State 2. 6.4 Nicholas Singleton 2024 vs. SMU 3 6.4 Kaytron Allen 2024 vs. SMU RUSHING TOUCHDOWNS 2Kaytron Allen2024 vs. SMU1Nicholas Singleton2024 vs. SMU 1. 2. 1 Nicholas Singleton 2024 vs. Boise State LONGEST RUN 1 58 Nicholas Singleton 2024 vs. Boise State 2. 25 Kaytron Allen 2024 vs. SMU 3. 23 Kaytron Allen 2024 vs. Boise State 23 Kaytron Allen 2024 vs. Boise State 5. 18 Nicholas Singleton 2024 vs. SMU 18 Nicholas Singleton 2024 vs. SMU LONGEST TOUCHDOWN RUN 1 58 Nicholas Singleton 2024 vs. Boise State 25 Kaytron Allen 2024 vs. SMU 2 2024 vs. SMU 3 4 Kaytron Allen 1 Nicholas Singleton 2024 vs. SMU 4. PASSING YARDAGE 1 171 Drew Allar 2024 vs. Boise State 127 Drew Allar 2024 vs. SMU 2. 9 Ethan Grunkemever 2024 vs. SMU 3 COMPLETIONS 13Drew Allar2024 vs. SMU13Drew Allar2024 vs. Boise State 2024 vs. SMU 1. 2 1 Ethan Grunkemeyer 2024 vs. SMU ATTEMPTS

1.	25	Drew Allar	2024 vs. Boise State
2.	22	Drew Allar	2024 vs. SMU
3.	2	Ethan Grunkemey	/er 2024 vs. SMU
4.	1	Tyler Warren	2024 vs. SMU
PAS	SING	TOUCHDOW	NS
1.	3	Drew Allar	2024 vs. Boise State

		TION PERCE	ENTAGE
(Mir	nimum	10 Attempts)	
1.	59.1	Drew Allar	2024 vs. SMU
2.	52.0	Drew Allar	2024 vs. Boise State

LONGEST COMPLETION

- 38 Allar to Evans 2024 vs. Boise State 1.
- 25 Allar to Wallace III 2024 vs. SMU 2.
- 20 Allar to Wallace III 2024 vs. Boise State 3. 17 Allar to Evans 2024 vs. Boise State 4.
- 17 Allar to Warren 2024 vs. Boise State

5		
		RECEIVING
YAI	RDAG	E
1.	63	Tyler Warren 2024 vs. Boise State
2.	55	Omari Evans 2024 vs. Boise State
3. 4.	48 37	Harrison Wallace III 2024 vs. SMU Harrison Wallace III 2024 vs. Boise State
5.	33	Tyler Warren 2024 vs. SMU
REC	CEPTI	ONS
1.	6	Tyler Warren 2024 vs. Boise State
2.	4 4	Harrison Wallace III 2024 vs. SMU Tyler Warren 2024 vs. SMU
4.	4	Tyler Warren 2024 vs. SMU Harrison Wallace III 2024 vs. Boise State
5.	2	Kaytron Allen 2024 vs. SMU
	2 2	Nicholas Singleton 2024 vs. SMU Omari Evans 2024 vs. Boise State
REC	CEIVII	NG TOUCHDOWNS
1. 2.	2 1	Tyler Warren 2024 vs. Boise State Omari Evans 2024 vs. Boise State
Z.		Offidit Evalus 2024 vs. Doise state
LON	IGEST	I RECEPTION
1.	38	Evans from Allar 2024 vs. Boise State
2. 3.	25 20	Wallace III from Allar 2024 vs. SMU Wallace III from Allar 2024 vs. Boise State
4.	17	Evans from Allar 2024 vs. Boise State
	17	Warren from Allar 2024 vs. Boise State
		ZER RECEPTION
(<i>MIII</i>) 1.	12.3	3 Receptions) Harrison Wallace III 2024 vs. Boise State
2.	12.0	Harrison Wallace III 2024 vs. SMU
3. 4.	10.5 8.3	Tyler Warren 2024 vs. Boise State Tyler Warren 2024 vs. SMU
4.	0.5	Tyter Waltern 2024 vs. 5110
	тп	TAL OFFENSE
TOT		ARDAGE
1.	167	Drew Allar 2024 vs. Boise State
2.	137	Drew Allar 2024 vs. SMU
3.	134	Kaytron Allen 2024 vs. Boise State
4. 5.	90 87	Nicholas Singleton 2024 vs. SMU Nicholas Singleton 2024 vs. Boise State
יחיד	ากมา	OWNS RESPONSIBLE
1.	<u>зсн</u> л	Drew Allar 2024 vs. Boise State
1. 2.	3 2	Kaytron Allen 2024 vs. SMU
3.	1	Nicholas Singleton 2024 vs. SMU
	1	Nicholas Singleton 2024 vs. Boise State
		VE PLAYS
1. 2.	36 29	Drew Allar 2024 vs. Boise State Drew Allar 2024 vs. SMU
۷.	23	2024 VS. 3MU
		SCORING
יחק	NTS	30011110
		Voutron Allon 2024 vo CMU
1.	12 12	Kaytron Allen 2024 vs. SMU Tyler Warren 2024 vs. Boise State
3.	8	Ryan Barker 2024 vs. SMU
4.	7	Ryan Barker 2024 vs. Boise State
5.	6 6	Dominic DeLuca 2024 vs. SMU Tony Rojas 2024 vs. SMU
	6	Nicholas Singleton 2024 vs. SMU
	6	Omari Evans 2024 vs. Boise State
	6	Nicholas Singleton 2024 vs. Boise State
	JCHD	OWNS
1.	2	Kaytron Allen 2024 vs. SMU
2.	2 1	Tyler Warren 2024 vs. Boise State Dominic DeLuca 2024 vs. SMU
۷.	1	Tony Rojas 2024 vs. SMU
	1	Nicholas Singleton 2024 vs. SMU
	1 1	Omari Evans 2024 vs. Boise State Nicholas Singleton 2024 vs. Boise State

KICKING POINTS

- 1 Rvan Barker 2024 vs. SMU 8
- Ryan Barker 2024 vs. Boise State 2. 7

1. 2.	RA P	OINTS
	5 4	Ryan Barker2024 vs. SMURyan Barker2024 vs. Boise State
FIEL	D GO	ALS
1.	1 1	Ryan Barker 2024 vs. SMU Ryan Barker 2024 vs. Boise State
FIEL	D GO	AL ATTEMPTS
1.	1 1	Ryan Barker 2024 vs. SMU Ryan Barker 2024 vs. Boise State
LON	GEST	FIELD GOAL
1.	40 40	Ryan Barker 2024 vs. SMU Ryan Barker 2024 vs. Boise State
DEF	ENSI	VE SCORE
1. 2.	59 23	Tony Rojas 2024 vs. SMU Dominic DeLuca 2024 vs. SMU
	PÜ	INT RETURNS
RET	URN	
1.	1	Zion Tracy 2024 vs. SMU
YAR	DAG	E
1.	12	Zion Tracy 2024 vs. SMU
LON	GESI	RETURN
1.	12	Zion Tracy 2024 vs. SMU
K	ICI	KOFF RETURNS
	URN	
1.	1 1	Kaytron Allen2024 vs. SMUNicholas Singleton2024 vs. SMU
YAR	DAG	E
1. 2.	25 4	Nicholas Singleton 2024 vs. SMU Kaytron Allen 2024 vs. SMU
LON	GEST	RETURN
1. 2.	25 4	Nicholas Singleton 2024 vs. SMU Kaytron Allen 2024 vs. SMU
		PUNTING
PUN		Dilay Thompson 2024 va Daiga Stata
1. 2.	6 3	Riley Thompson 2024 vs. Boise State Riley Thompson 2024 vs. SMU
	RAGI	E 3 Punts)
Ì1.	47.2 36.0	Riley Thompson 2024 vs. Boise State Riley Thompson 2024 vs. SMU
τον	GEST	PUNT
TOTA	63 54	Riley Thompson 2024 vs. Boise State Riley Thompson 2024 vs. Boise State
1. 2.	54	Riley Thompson 2024 vs. Boise State
1.	44	Riley Thompson 2024 vs. SMU
1. 2. 4.	44	TERCEPTIONS
1. 2. 4.	44	

RETURN YARDAGE

2024

	01111	1111.01101	
1.	59	Tony Rojas	2024 vs. SMU
2.	37	Dominic DeLuc	a 2024 vs. SMU
	28	Zakee Wheatley	2024 vs. Boise State

1 Zakee Wheatley 2024 vs. Boise State

LONGEST RETURN

1.	59	Tony Rojas	2024 vs. SMU
2.	28	Zakee Wheatley 2	2024 vs. Boise State
3.	23	Dominic DeLuca	2024 vs. SMU
4.	14	Dominic DeLuca	2024 vs. SMU
JON	GEST	' RETURN FOR	TD
1.	59	Tony Rojas	2024 vs. SMU
2.	23	Dominic DeLuca	2024 vs. SMU

TACKLES

		monulo
TAC	CKLES	6
1.	8 8	Kobe King 2024 vs. SMU Kobe King 2024 vs. Boise State
	8	Jaylen Reed 2024 vs. Boise State
4.	7	Zakee Wheatley 2024 vs. SMU
	7	Tony Rojas 2024 vs. Boise State
TAC	CKLES	G FOR LOSS
1.	2.5	
2.	2.0	Abdul Carter 2024 vs. SMU
	2.0	Cam Miller 2024 vs. SMU
	2.0	Amin Vanover 2024 vs. Boise State
4.	1.5	Dani Dennis-Sutton 2024 vs. SMU
	1.5	Coziah Izzard 2024 vs. SMU
TAC	KLES	5 FOR LOSS YARDAGE
1.	19	
2.	14	Amin Vanover 2024 vs. Boise State
3.	13	Dani Dennis-Sutton 2024 vs. SMU
4.	11	Jaylen Reed 2024 vs. Boise State
5.	9	Cam Miller 2024 vs. SMU
SAC	CKS	
1.	1.5	
2.	1.0	Abdul Carter 2024 vs. SMU
	1.0	Dani Dennis-Sutton 2024 vs. Boise State
	1.0	Jaylen Reed 2024 vs. Boise State
	1.0	Amin Vanover 2024 vs. Boise State
SAC	CK YA	RDAGE
1.	18	Abdul Carter 2024 vs. SMU
2.	13	Dani Dennis-Sutton 2024 vs. SMU
3.	11	Jaylen Reed 2024 vs. Boise State
Δ	10	Amin Vanover 2024 vs Boise State

Amin Vanover 2024 vs. Boise State
 Amin Vanover 2024 vs. Boise State
 Dani Dennis-Sutton 2024 vs. Boise State

I GAIVI CFP RECORD	Э	
Points:		
Fewest Points Allowed:	10	
Most Combined Points:	48	
Fewest Combined Points:	45	
Most First Quarter Points:	14	
Most Second Quarter Points: .	21	
Most Third Quarter Points:	7	
Most Fourth Quarter Points:	7	
	7	
Most First Half Points:	28	
Most Second Half Points:	14	
First Downs:	21	
Fewest First Downs Allowed:	21	
Most Combined First Downs: .	45	
Rushing Yards:	216	
Rushing Yards Combined:	324	
Rushing Yardage Average:	5.3	
Fewest Rushing Allowed:	58	
Rushing Attempts:	41	
-		
Passing Yards Combined:	475	
Fewest Passing Yards Allowed	I: 195	

Pass Completions:	14	
Pass Attempts:		
Touchdown Passes:		
Interceptions Thrown:	0	
Total Offense:		
Total Offense Combined:		
Total Plays:	66	
Fewest Total Offense Allow	wed:253	
Takeaways:		
Turnovers:	1	
Penalties:		
Penalty Yardage:		
Punts:	6	
Attendance:	106,013	

OPPONENT INDIVIDUAL CFP RECORDS

TEAM CEP BECOBDS

RUSHING			
Yardage:	104	Ashton Jeanty, Boise State	2024
Attempts:	30	Ashton Jeanty, Boise State	2024
Average Per Attempt:	3.5	Ashton Jeanty, Boise State	2024
(Minimum 10 Attempts)			
Rushing Touchdowns:	1	Tyler Crowe, Boise State	2024
Longest Run:	26	Ashton Jeanty, Boise State	2024
PASSING			
Yardage:	304	Maddux Madsen, Boise State	2024
Completions:	23	Maddux Madsen, Boise State	2024
Attempts:	36	Kevin Jennings, SMU	2024
Completion Percentage:	65.7	Maddux Madsen, Boise State	2024
(Minimum 10 Attempts)			
Touchdown Passes:	1	Maddux Madsen, Boise State	
Interceptions Thrown:	3	Kevin Jennings, SMU	2024
	3	Maddux Madsen, Boise State	2024
RECEIVING			
Yardage:	96	Matt Lauter, Boise State	2024
Receptions:	4	Roderick Daniels Jr., SMU	2024
	4	Latrell Caples, Boise State	2024
	4	Matt Lauter, Boise State	2024
	4	Prince Strachan, Boise State	2024
Average Per Reception:	24.0	Matt Lauter, Boise State	2024
(Minimum 4 Receptions)			
Touchdowns:	1	Roderick Daniels Jr., SMU	2024
	1	Matt Lauter, Boise State	2024
Longest Reception:	53	Matt Lauter, Boise State	2024
TOTAL OFFENSE			
Total Yardage:	301	Maddux Madsen, Boise State	2024
TDs Responsible For:	1	Maddux Madsen, Boise State	2024
•	1	Tyler Crowe, Boise State	2024
Offensive Plays:	44	Kevin Jennings, SMU	2024
-			

PUNT RETURNS			
Returns:	1	Roderick Daniels Jr., SMU	2024
	1	Cooper Jones, Boise State	2024
Yardage:	19	Cooper Jones, Boise State	2024
Longest Return:	19	Cooper Jones, Boise State	2024
KICKOFF RETURNS			
Returns:	3	Brashard Smith, SMU	2024
Yardage:	77	Brashard Smith, SMU	2024
Longest Return:	41	Brashard Smith, SMU	2024
Longest Return.	41	Diashard Smith, Shio	2024
PUNTING			
Punts:	5	Isaac Pearson, SMU	2024
Average Per Punt:	40.8	James Ferguson-Reynolds, Boise State	2024
(Minimum 4 Punts)			
Longest Punt:	43	Isaac Pearson, SMU	2024
	43	James Ferguson-Reynolds, Boise State	2024
SCORING			
Points:	6	Roderick Daniels Jr., SMU	2024
	6	Tyler Crowe, Boise State	2024
	6	Matt Lauter, Boise State	2024
Touchdowns:	1	Roderick Daniels Jr., SMU	2024
	1	Tyler Crowe, Boise State	2024
	1	Matt Lauter, Boise State	2024
Kicking Points:	4	Collin Rogers, SMU	2024
Extra Points:	3	Collin Rogers, SMU	2024
Field Goals:	1	Collin Rogers, SMU	2024
Longest Field Goal:	28	Collin Rogers, SMU	2024
INTERCEPTIONS			

Interceptions:

N/A





DREW **ALLAR**

Quarterback | 6-5 | 235 Junior Medina, Ohio/Medina Major: Recreation, Park and Tourism Management

15

► CAREER NOTES & RECORDS

Career: *National Records Set:* Opened his collegiate career with 311 passing attempts without an interception, an FBS record, bettering Baylor's Robert Griffin III's 209 attempts in 2008. *Rankings:* Currently ranks first all-time at Penn State in completion percentage (63.2) and interception percentage (1.10), second in passing efficiency (145.5), third in touchdown passes (53), fifth in completions (518), tied for fifth in 200-yard passing games (16), sixth in passing yardage (6,167), seventh in touchdown pass percentage (6.46), eighth in passing attempts (820) and tied for ninth in yards per attempt (7.5)... Among Penn State quarterbacks, ranks tied for sixth in school history in rushing touchdowns (11) and 10th in rushing yards (543)...Stands fourth all-time at PSU in touchdown passes, 10 games with three or more and two games with four or more...Has three career 300-yard passing games and 16 200-yard passing games...In 10 career games, has had both a passing and rushing touchdown.

Season: National: 2023: Joined Tennessee's Hendon Hooker (2022) as the only FBS quarterbacks ever to throw 25+ touchdown passes and 2 or less interceptions in a season...Began the season with 251 pass attempts without an interception, the sixth-most to start a season since 2000, trailing only Louisiana Tech's Colby Cameron (428; 2012), Oregon's Marcus Mariota (285; 2013), Western Kentucky's Tyrrell Pigrome (278; 2020), NC State's Ryan Finley (274; 2017) and West Virginia's Geno Smith (273; 2012). Big Ten: 2023: Became the only Big Ten quarterback, since 2000, to start a season with 175+ pass attempts and no interceptions. **Records Set: 2023:** Posted the lowest interception percentage (0.51) in a single season in Penn State history...Became the first quarterback in school history to throw for 10 or more touchdowns before throwing an interception in a season. Rankings: 2024: Currently ranks first in a single-season at Penn State in completion percentage (67.4), second in passing efficiency (157.2), fourth in passing yardage (3,192), tied for fourth in touchdown passes (24), fifth in completions (250) and 200-yard games (9), seventh in yards per attempt (8.6), tied for seventh in 300-yard games (2), eighth in interception percentage (1.89) and 11th in passing attempts(371)...Among quarterbacks, is tied for seventh in school history in rushing touchdowns (6)...Is third in total yards (3,477), tied for fourth in touchdowns responsible for (30) and sixth in a single total offense yards per play (7.54). 2023: Finished third in a single season at Penn State in touchdown passes (25), fifth in touchdowns responsible for (29), sixth in completions (233), seventh in attempts (389), ninth in completion percentage (59.9) and tied for ninth in 200+ yard passing games (7).

Game: 2023: In the season-opening win over West Virginia (9/2), became the first Penn State quarterback to throw for at least 300 yards in his first career start since Michael Robinson threw for 379 yards vs. Wisconsin in 2003...Was the first Penn State quarterback to throw for at least 300 yards in a season opener since Christian Hackenberg's 454 passing yards against UCF in 2014.



➤ 2024 ➤ JUNIOR SEASON

Awards: Postseason: Tabbed All-Big Ten honorable mention by the coaches and media. Midseason: Named a Davey O'Brien Award semifinalist...Earned a spot on the Johnny Unitas Golden Arm Award Top 10 list. Weekly: Earned a spot on the Davey O'Brien Award Great 8 list and was named a Manning Award Star of the Week (8/31 - West Virginia). Preseason: Tabbed to the Davey O'Brien Award, Johnny Unitas Golden Arm Award, Manning Award and Maxwell Award watch lists.

Season: Has started 14 games, going 237-for-346 for 3,021 yards with 21 touchdowns and seven interceptions...Has rushed for 289 yards on 79 carries with six scores...Owns nine 200-yard passing games, two 300-yard passing games and seven multi-touchdown passing games...Has 45 completions of 20-plus yards...Named the coaching staff's Offensive Player of the Game four times (West Virginia - 8/31; Kent State - 9/7; USC - 10/12; Purdue - 11/16)...Voted a team captain.

Rankings: Ranks third in the Big Ten in yards per completion (12.75), fourth in passing efficiency (157.8; 12th nationally), yards per attempt (8.73; 13th), passing yards (3,021; 22nd), touchdowns (21) and points responsible for (162), and fifth in completion percentage (68.5; 11th).

at West Virginia (8/31): Completed 11-of-17 passes for 216 yards and three touchdowns...Added six rushes for 44 yards, averaging 7.3 yards per rush...Threw a 50-yard touchdown pass to Harrison Wallace III early in the second quarter...Connected with Kaytron Allen on a 20-yard touchdown in the second quarter...Tossed an 18-yard touchdown to Wallace late in the second quarter...Completed six passes of 20+ yards. Bowling Green (9/7): Threw for 204 yards on 13-for-20 passing for two touchdowns and one interception...Also recorded a 5-yard rushing touchdown in the first quarter...Connected with Omari Evans on a 29-yard touchdown in the second quarter and tossed a 14-yard touchdown pass to Nicholas Singleton in the third guarter. Kent State (9/21): Completed 17-of-21 passes for 309 yards and three touchdowns, while adding a rushing score...Posted five completions of 20+ yards...Connected with Tyler Warren on a 16-yard touchdown pass in the first quarter, threw a 14-yard touchdown pass to Liam Clifford in the second quarter and added a 59-yard touchdown pass to Evans in the third quarter...Also scored on a 5-yard rush in the second quarter. Illinois (9/28): Was 15-of-21 for 135 yards...Had a long completion of 20 yards to Wallace in the first guarter. UCLA (10/5): Completed 17-of-24 passes for 237 yards and a touchdown...Connected on a 5-yard touchdown pass to Warren in the second guarter...Scored on a 1-yard run in the second quarter...Had four 20+ yard completions. at USC (10/12): Threw for a careerhigh 391 yards, completing 30-of-43 passes and adding two passing touchdowns...Connected on a 32yard touchdown pass to Warren in the third quarter and a 14-yard touchdown pass to Singleton in the fourth quarter...Had six completions of 20+ yards. at Wisconsin (10/26): Completed 14-of-18 passes for 148 yards and a touchdown, all in the first half...Connected on a 6-yard touchdown pass to Singleton. Ohio State (11/2): Completed 12-of-20 passes for 146 yards, while adding 31 rushing yards on 10 carries...Posted three completions of 20+ yards. Washington (11/9): Completed 20-of-28 passes for 220 yards, including an 8-yard touchdown pass to Julian Fleming...Had four completions of 20+ yards... Rushed for 12 yards on three carries. at Purdue (11/16): Connected on 17-of-19 passes for 247 yards and three touchdowns...Had a 2-yard touchdown pass to Allen on Penn State's opening drive...Added a 15-yard touchdown toss to Warren in the first quarter...Threw a 46-yard touchdown pass to Wallace in the third quarter...Posted four completions of 20+ yards. at Minnesota (11/23): Completed 21-of-28 passes for 244 yards and a touchdown...Connected on a 45-yard touchdown pass to Evans in the second quarter...Added a 4-yard touchdown run in the second quarter. Maryland (11/30): Went 17-of-26 for 171 yards and a touchdown through the air...Rushed seven times for 23 yards and a 1-yard touchdown... Recorded both a rushing and a passing touchdown in a game for the ninth time in his career. vs. Oregon (12/7): Completed 20-of-39 passes for 226 yards and three touchdowns...Connected on a 22-yard touchdown pass to Singleton in the first quarter and a 22-yard touchdown pass to Evans in the second quarter...Tossed a 14-yard touchdown pass to Wallaced in the fourth quarter...Scored on a 7-yard run in the second quarter. SMU (12/21): Was 13-for-22 passing for 127 yards...Gained ten rushing yards. vs. Boise State (12/31): Completed 13-of-25 passes for 171 yards and three touchdowns...Connected with Warren on an 11-yard touchdown pass on PSU's opening drive...Tossed a 38-yard touchdown pass to Evans in the first quarter...Added a 13-yard touchdown pass to Warren in the third quarter...Posted two completions of 20+ vards.

ALLAR'S CAREER PASSING STATISTICS

	C-A	Yds.	%	TD-INT	YPG	LG
2022	35-60	344	58.3	4-0	34.4	32
2023	233-389	2,631	59.9	25-2	202.4	75
2024	250-371	3,192	67.4	24-7	212.8	59
Career	518-820	6,167	63.2	53-9	162.3	75

ALLAR'S CAREER OFFENSIVE STATISTICS

	AttYds.	Avg.	TD	LG	RecYds.	Avg.	TD	LG
2022	18-52	2.9	1	19	-	-	-	-
2023	74-206	2.8	4	24	2-14	7.0	-	10
2024	90-285	3.2	6	22	-	-	-	-
Career	182-543	3.0	11	24	2-14	7.0	-	10

> ALLAR'S CAREER HIGHS

Pass Completions	
Pass Attempts	
Passing Yards	
Passing Touchdowns	
Long Pass	
Rushing Attempts	
Rushing Yards	
Rushing Touchdowns	1; 11 Times: Last vs. Oregon, 12/7/24
Longest Rush	

KAYTRON ALLEN 13

Running Back | 5-11 | 220 Junior Norfolk, Va./IMG Academy (Fla.) Major: African American Studies

► CAREER NOTES & RECORDS

Career: *Rankings:* Ranks 13th all-time at Penn State is rushing yardage (2,795) and tied for 15th in rushing touchdowns (24). *Notable:* Owns eight career 100-yard rushing games and four career games with multiple rushing touchdowns.

Season: Records Set: In 2022, Allen (867) and Nicholas Singleton (1,061) became the first true freshman teammates in Big Ten history each with 700 or more rushing yards in a single season. 2024: Reached 1,000 rushing yards in a season for the first time in his career, becoming the 18th Nittany Lion (28th occasion) to reach 1,000 rushing yards in a season...Allen and Nicholas Singleton became the first Nittany Lion duo to both rush for 1,000 yards in a season. 2022: Finished with 10 rushing touchdowns, good for second, to Singleton (12), for most rushing touchdowns by a freshman in program history... The 867 rushing yards were the fourth-most by a Penn State freshman in a single season...Allen and Singleton became the only Penn State duo to each rush for 850+ yards in a season and one of three 800+ rushing yard duos: 2022 (Singleton, 1,061; Allen, 867), 2013 (Zach Zwinak, 989; Bill Belton, 803), 2005 (Tony Hunt, 1,047; Michael Robinson, 806).

Game: 2022: In the win at Indiana (11/5), became the first Penn State freshman with three rushing touchdowns in a game since Austin Scott against Kent State in 2003...His three rushing scores against the Hoosiers were the most by a Nittany Lion since Journey Brown's three scores against Rutgers in 2019... Allen and Nicholas Singleton each scored two touchdowns against Auburn (9/16), becoming the only Penn State freshmen to both score two rushing touchdowns in a game since at least 2000.

> 2024 > JUNIOR SEASON

Awards: Postseason: Earned All-Big Ten honorable mention by the media. Preseason: Named to the Doak Walker Award watch list.

Season: Has appeared in 15 games, making five starts...Has rushed for 1,026 yards on 201 carries with eight touchdowns...Has added 17 receptions for 147 yards and two touchdowns...Named the coaching staff's Offensive Player of the Game four times (Illinois - 9/28; Washington - 11/9; SMU - 12/22; Boise State - 12/31).

at West Virginia (8/31): Hauled in a 20-yard touchdown reception in the second guarter. Bowling Green (9/7): Finished with 101 yards rushing on 14 carries...Had a 26-yard run on Penn State's opening drive and added a 26-yard run in the third quarter. Kent State (9/21): Ran for 66 yards on 11 carries. Illinois (9/28): Toted the ball for 102 yards on 18 carries...Surpassed the 2,000 career rushing yards mark...Tallied a 5-yard rushing score in the fourth quarter. UCLA (10/5): Finished the game with 78 yards on 21 attempts and one touchdown...Score came on a 1-yard run in the third guarter. at USC (10/12): Rushed for a team-high 56 yards and a touchdown...Scored on a 1-yard run in the third quarter. at Wisconsin (10/26): Rushed for a team-best 86 vards on 11 carries, averaging 7.8 per rush...Scored on a 24-yard run in the fourth guarter...Tallied three rushes of 14 or more yards...Added four catches for 22 yards. Ohio State (11/2): Rushed for 27 yards. Washington (11/9): Ran for 98 yards on 20 carries... Scored on a 1-yard run...Added an 8-yard catch. at Purdue (11/16): Gained 20 yards on six carries and 44 yards on four receptions, while adding a receiving touchdown...Hauled in a 2-yard touchdown reception on Penn State's opening drive. It was his fourth career receiving touchdown...Also added a 20yard catch in the third quarter. at Minnesota (11/23): Rushed for 10 yards on seven carries. Maryland (11/30): Rushed 13 times for 34 yards. vs. Oregon (12/7): Toted the ball 14 times for 124 yards and a touchdown...Scored on a 1-yard run in the fourth quarter...Had a 24-yard run in the second quarter and added runs of 32 and 26 yards in the third quarter. SMU (12/21): Recorded 70 rushing yards and a pair of touchdowns on 14 carries...Added two catches for 28 yards. vs. Boise State (12/31): Rushed for 134 yards on 17 carries, averaging 7.9 yards per rush...Posted a 23-yard rush on PSU's opening drive and another 23-yard run in the third guarter.

2024 PENN STATE FOOTBALL 53 ALLEN'S CAREER STATISTICS

	AttYds.	Avg.	TD	LG	RecYds.	Avg.	TD	LG
2022	167-867	5.2	10	59	20-188	9.4	1	45
2023	172-902	5.2	6	50	14-81	5.8	1	15
2024	201-1,026	5.1	8	32	17-147	8.6	2	20
Career	540-2,795	5.2	24	59	51-416	8.2	4	45

> ALLEN'S CAREER HIGHS

Rushing Attempts	21; Four Times: Last UCLA, 10/5/24
Rushing Yards	
Rushing Touchdowns	
Longest Rush	59; at Rutgers, 11/19/22
Receptions	
Receiving Yards	
Receiving Touchdowns	1; Four Times: Last at Purdue, 1/16/24
Longest Reception	45; at Indiana, 11/5/22



KALEB **ARTIS** 58

Defensive Tackle | 6-4 | 325 Redshirt Sophomore Westbury, N.Y./St. Francis Prep Major: Media Studies

> 2024 > REDSHIRT SOPHOMORE SEASON

Season: Has appeared in 11 games, primarily on special teams...Named the coaching staff's Developmental Squad Defensive Player of the Week twice (Bowling Green - 9/7; Illinois - 9/28).

Kent State (9/21): Made a pair of tackles. at Purdue (9/16): Recorded a solo tackle for loss in the fourth quarter.

ARTIS' CAREER STATISTICS

	UT-AT	Π	FF	FR	Ι	PBU	SACK	TFL
2023	0-3	3	-	-	-	-	-	0.5-1
2024	2-2	4	-	-	-	-	-	1.0-2
Career	2-5	7	-	-	-	-	-	1.5-3

► ARTIS' CAREER HIGHS

Tackles	2; Twice: Last Kent State, 9/21/24
Tackles for Loss	1; at Purdue, 11/16/24





RYAN **BARKER**

94

Kicker | 6-2 | 195 Redshirt Freshman Landenberg, Pa./Kennett Major: Division of Undergraduate Studies

➤ 2024 ➤ REDSHIRT FRESHMAN SEASON

Awards: *Postseason*: Named All-Big Ten honorable mention by the coaches and media...Earned Academic All-Big Ten honors. *Weekly*: Earned Big Ten Freshman of the Week honors (USC - 10/12)...Was named a Lou Groza Award Star of the Week (USC - 10/12).

Season: Has appeared in 13 games, including 10 as Penn State's starting field goal kicker...Is 13-for-16 on field goals, with a long of 49, and 41-for-42 on extra points...Named the coaching staff's Special Teams Player of the Game twice (UCLA - 10/5; USC - 10/12).

Kent State (9/21): Had a 61-yard kickoff and converted an extra-point attempt. Illinois (9/28): Converted on an extra-point. UCLA (10/5): Was 2-for-2 on field goals and 3-for-3 on extra points...Hit his first career 40-plus yard field goal, a 40-yarder in the fourth guarter, to go along with a 25-yard field goal in the third quarter. at USC (10/12): Made a game-winning 36-yard field goal in overtime...Also converted a 34-yard field goal on Penn State's opening drive, a 33-yard field goal in the second quarter and a 20-yard field goal in the fourth quarter...Went 3-for 3 on extra-point attempts. at Wisconsin (10/26): Converted all four extra-point attempts. Ohio State (10/2): Hit a 29-yard field goal on Penn State's opening drive and followed that up with a 44-yard field goal in the third guarter...Converted on his lone extra-point attempt. Washington (11/9): Converted five extra-point attempts. at Purdue (11/16): Made all seven of his extra-point attempts. at Minnesota (11/23): Converted two field goals with makes of 45 and 32 yards...Added two extra points. Maryland (11/30): Connected on a careerlong 49-yard field goal...Went a perfect 5-for-5 on extra point attempts. vs. Oregon (12/7): Converted a 33-yard field goal on Penn State's opening drive...Made all four extra-points. SMU (12/22): Made all five of his extra point attempts and added a 40-yard field goal. vs. Boise State (12/31): Converted all five of his attempts, connecting on four extra points and a field goal...Made a 40-yard field goal to end the first half.

BARKER'S CAREER KICKING STATISTICS

	FGM-A	%	0-19	20-29	30-39	40-49	50+	LG	XP	PTS
2024	13-16	82.4	-	3-3	5-5	6-8	0-1	49	41-42	87
Career	14-17	82.4	-	3-3	5-5	6-8	0-1	49	45-46	87

BARKER'S CAREER KICKOFF STATISTICS

	КО	Yds.	Avg.	TB	OB
2024	1	61	61.0	-	-
Career	1	61	61.0	-	-

► BARKER'S CAREER HIGHS

Field Goals Made	4; at USC; 10/12/24
Field Goals Attempted	4; at USC; 10/12/24
PATs Made	7; at Purdue, 11/16/24
PATs Attempted	7; at Purdue, 11/16/24
Longest Field Goal	49; Maryland, 11/30/24
Kickoffs	1; Kent State, 9/21/24
Kickoff Yards	
Kickoff Average	



ANTOINE BELGRAVE-SHORTER 23

Cornerback | 6-0 | 194 Freshman Jacksonville, Fla./Mandarin Major: Division of Undergraduate Studies

> 2024 > TRUE FRESHMAN SEASON

Season: Has appeared in six games, making six tackles (3 solo).

BELGRAVE-SHORTER'S CAREER STATISTICS

	UT-AT	TT	FF	FR	Ι	PBU	SACK	TFL
2024	3-3	6	-	-	-	-	-	-
Career	3-3	6	-	-	-	-	-	-

> BELGRAVE-SHORTER'S CAREER HIGHS

.3; at Purdue, 11/16/24



Tackles.

ALEX BIRCHMEIER 63

Offensive Line | 6-5 | 300 Redshirt Freshman Ashburn, Va./Broad Run Major: Division of Undergraduate Studies

➤ 2024 ➤ REDSHIRT FRESHMAN SEASON

Awards: Earned Academic All-Big Ten honors.

Season: Has appeared in 15 games, primarily on special teams.



ETHAN BLACK 82

Wide Receiver | 5-9 | 177 Redshirt Freshman Davidsville, Pa./Conemaugh Township Major: Division of Undergraduate Studies

➤ 2024 ➤ REDSHIRT FRESHMAN SEASON

Season: Has appeared in two games.

Maryland (11/30): Made a special teams tackle.



TY BLANDING 39

Defensive Tackle | 6-1 | 292 Redshirt Freshman Bronx, N.Y./Christ the King Major: Division of Undergraduate Studies

➤ 2024 ➤ REDSHIRT FRESHMAN SEASON

Season: Has appeared in five games, tallying three tackles.

Kent State (9/21): Recorded a tackle for loss. Maryland (11/30): Posted two tackles.

BLANDING'S CAREER STATISTICS

	UT-AT	TT	FF	FR	I	PBU	SACK	TFL
2023	-	-	-	-	-	-	-	-
2024	2-1	3	-	-	-	-	-	1-1
Career	2-1	3	-	-	-	-	-	1-1

► BLANDING'S CAREER HIGHS

Tackles	2; Maryland, 11/30/24
Tackles for Loss	1; Kent State, 9/21/24





EAGAN BOYER 64

Offensive Line | 6-8 | 273 Freshman Cornelius, N.C./Hough Major: Division of Undergraduate Studies

➤ 2024 ➤ TRUE FRESHMAN SEASON

Season: Has appeared in four games.



ABDUL CARTER

Defensive End | 6-3 | 252 Junior Philadelphia, Pa./La Salle College High School Major: Communication Arts and Sciences

CAREER NOTES & RECORDS

Career: Ranks tied for sixth all-time at Penn State in sacks (22.0) and is 11th in tackles for loss (37.5).

Season: 2024: Became the first Nittany Lion to reach the 10-sack plateau in a season since Carl Nassib posted 15.5 sacks in 2015...Currently ranks tied for sixth in a single season at Penn State in tackles for loss (21.5) and is tied for 10th on the single-season sacks list (11.0). 2022: Joined Deion Barnes (10 TFL, 6 sacks; 2012) as the only Penn State freshmen to record 10-plus tackles for loss and 6-plus sacks in a season...Was one of eight linebackers (10 instances) to put up 10-plus tackles for loss and 6-plus sacks in a season at Penn State...Became the first PSU linebacker since Dan Connor (15 TFL, 6.5 sacks; 2007) to reach the milestone.

Game: 2024: Posted four tackles for loss against Illinois (9/28), the first Penn State player to do so in a game since Yetur Gross-Matos against Iowa in 2018...Also posted four tackles for loss against Washington (11/9).

➤ 2024 ➤ JUNIOR SEASON

Awards: Postseason: Became Penn State's 15th Unanimous Consensus All-American, first since Saquon Barkley in 2017, and 45th Consensus All-American...Selected the Nagurski-Woodson Big Ten Defensive Player of the Year and the Smith-Brown Big Ten Defensive Lineman of the Year...Named a first-team All-America by the Walter Camp Football Foundation, AFCA, Associated Press, FWAA and The Sporting News...Voted All-Big Ten first team by the coaches and media. Midseason: Tabbed a Bednarik Award and Lombardi Award finalist...Named a semifinalist for the Walter Camp Player of the Year and the Lott IMPACT Trophy. Weekly: Earned Bednarik Award Player of the Week and Walter Camp Defensive Player of the Week honors (Washington - 11/9)...Named the Bednarik Award and Nagurski Trophy Defensive Player of the Week (Illinois - 9/28)...Earned Big Ten Defensive Player of the Week honors (Illinois - 9/28). Preseason: Named to the Bednarik Award, Butkus Award, Lombardi Award, Lott IMPACT Trophy, Nagurski Trophy, Reese's Senior Bowl, Ted Hendricks Award and Walter Camp Player of the Year Award watch lists.

Season: Has started 15 games...Owns 63 tackles (40 solo), 21.5 tackles for loss, 11.0 sacks, two forced fumbles and three pass breakups...Named the coaching staff's Defensive Player of the Game four times (Kent State - 9/21; Illinois - 9/28; Washington - 11/9; Maryland - 11/30).

at West Virginia (8/31): Made a solo tackle. Bowling Green (9/7): Posted seven tackles (5 solo) with one tackle for loss and a pass breakup...The pass breakup came on a batted down pass on fourth down in the second quarter. Kent State (9/21): Notched a solo sack in the second quarter...Added a half-tackle for loss later in the quarter. Illinois (9/28): Finished the game with a career-high four tackles for loss... Added two sacks and a forced a fumble on a sack late in the fourth quarter, which was recovered by Smith Vilbert...Also had a pass breakup. UCLA (10/5): Made three stops, including 1.5 tackles for loss. at USC (10/12): Recorded a solo sack and added a half-tackle for loss in the third quarter...Finished with five tackles, a quarterback hurry and a pass breakup. at Wisconsin (10/26): Collected three tackles, including two solo. Ohio State (10/2): Recorded two sacks, with solo sacks in both the second and third quarters...Finished with four tackles (2 solo). Washington (11/9): Notched six tackles, including five solo...Tallied four tackles for loss, two sacks and a forced fumble...He had two tackles for loss, including a strip-sack, in the first guarter. at Purdue (11/16): Made a team-high five tackles (all solo) to go with two tackles for loss...Both tackles for loss came in the second quarter. at Minnesota (11/23): Notched three tackles, including one solo. Maryland (11/30): Posted a team-high six tackles (3 solo), including two sacks. vs. Oregon (12/7): Made six tackles (4 solo). SMU (12/22): Tallied three solo tackles, including two tackles for loss and a sack...Also picked up a quarterback hurry.

2024 PENN STATE FOOTBALL 55

CARTER'S CAREER STATISTICS

	UT-AT	TT	FF	FR	Ι	PBU	SACK	TFL
2022	36-20	56	2	-	-	4	6.5-59	10.5-64
2023	25-23	48	1	-	1	5	4.5-43	5.5-46
2024	40-23	63	2	-	-	3	11.0-81	21.5-115
Career	101-66	167	5	-	1	12	22.0-183	37.5-225

> CARTER'S CAREER HIGHS

Tackles	9; at Ohio State, 10/21/23
Tackles for Loss	
Sacks	
Forced Fumbles	1; Five Times: Last Washington, 11/9/24
Interceptions	1; at Illinois, 9/16/23
Long Interception Return	
Pass Breakups	1; 12 Times: Last at USC, 10/12/24



BEN **CHIZMAR** 4g

Linebacker | 6-0 | 224 **Redshirt Junior** Gibsonia, Pa./Mars Area Major: Security and Risk Analysis

➤ 2024 ➤ REDSHIRT JUNIOR SEASON

Awards: Earned Academic All-Big Ten honors.

Season: Has appeared in one game.

Tackles

Kent State (9/21): Assisted on a tackle.

CHIZMAR'S CAREER STATISTICS

	UT-AT	TT	FF	FR	I	PBU	SACK	TFL
2024	0-1	1	-	-	-	-	-	-
Career	0-1	1	-	-	-	-	-	-

> CHIZMAR'S CAREER HIGHS

....1; Kent State, 9/21/24



➤ 2024 ➤ JUNIOR SEASON

Awards: Earned Academic All-Big Ten honors.

Season: Has appeared in 15 games, making 11 starts...Owns 18 receptions for 286 yards and a touchdown...Named the coaching staff's Offensive Player of the Week (UCLA - 10/5).

Kent State (9/21): Caught a 14-yard touchdown pass in the second quarter, his first career touchdown grab...Posted 64 yards on three receptions...Made a 38-yard reception in the second guarter. Illinois (9/28): Recorded nine yards on a pair of receptions. UCLA (10/5): Posted a career-high 107 receiving yards on three receptions for his first career 100-yard receiving game...Tallied a career-long 57-yard reception in the fourth quarter. at USC (10/12): Made three receptions for 26 yards, including a long catch of 16 yards. at Wisconsin (10/26): Had three catches for 40 yards, including a 23-yard reception. Washington (11/9): Had a 20-yard catch in the fourth guarter. at Minnesota (11/23): Made an 8-yard grab...Had a 6-yard punt return. Maryland (11/30): Caught one pass for five yards. SMU (12/22): Caught one pass for seven yards.



CLIFFORD'S CAREER STATISTICS

	AttYds.	Avg.	TD	LG	RecYds.	Avg.	TD	LG
2022	-	-	-	-	8-89	11.1	-	20
2023	-	-	-	-	13-130	10.0	-	33
2024	1-12	12	-	12	18-286	15.9	1	57
Career	1-12	12	-	12	39-505	12.9	1	57

CLIFFORD'S CAREER RETURN STATISTICS

	KR-Yds.	Avg.	TD	LG	PR-Yds.	Avg.	TD	LG
2024	-	-	-	-	1-6	6.0	-	6
Career	-	-	-	-	1-6	6.0	-	6

> CLIFFORD'S CAREER HIGHS

Receptions	
Receiving Yards	
Touchdowns	1; Kent State, 9/21/24
Longest Reception	
Punt Returns	1; at Minnesota, 11/23/24
Punt Return Yards	
Long Punt Return	

AUDAVION COLLINS 29

Cornerback | 5-11 | 180 Redshirt Sophomore Covington, Ga./Newton/Mississippi State Major: Telecommunications

➤ 2024 ➤ REDSHIRT SOPHOMORE SEASON

Season: Has appeared in 15 games...Owns 25 tackles (19 solo), one sack, one pass breakup and one interception.

at West Virginia (8/31): Made a solo tackle. Bowling Green (9/7): Assisted on a tackle. Kent State (9/21): Posted a solo tackle. UCLA (10/5): Made two tackles. at Wisconsin (10/26): Had a solo stop. Washington (11/9): Recorded his first career sack in the fourth quarter...Added a career-high five tackles. at Purdue (11/16): Posted four tackles (3 solo). Maryland (11/30): Recorded the first interception of his collegiate career. vs. Oregon (12/7): Posted three solo stops and a pass breakup. SMU (12/22): Tallied a pair of solo tackles, including a tackle for loss. vs. Boise State (12/31): Tied his career high with five total tackles.

COLLINS' CAREER STATISTICS

	UT-AT	TT	FF	FR	I	PBU	SACK	TFL
2023	3-0	3	-	-	-	-	-	1.0-1
2024	19-6	25	-	-	1	1	1.0-11	2.0-13
Career	22-6	28	-	-	1	1	1.0-11	3.0-14

> COLLINS'S CAREER HIGHS				
Tackles	5; Twice; Last vs. Boise State, 12/31/24			
Tackles for Loss	1.0; Twice; Last: SMU, 12/21/24			
Sacks				
Interceptions	1; Maryland, 11/30/24			
Pass Breakups				



COOPER COUSINS 50

Offensive Line | 6-6 | 316 Freshman Erie, Pa./McDowell Major: Division of Undergraduate Studies

➤ 2024 ➤ TRUE FRESHMAN SEASON

Awards: Named a true freshman preseason All-American by 247Sports, ESPN and On3...Earned a spot on the Maxwell Football Club's Shaun Alexander Freshman of the Year watch list.

Season: Has appeared in 15 games...Named the coaching staff's special teams player of the game (Wisconsin - 10/26).

Kent State (9/21): Saw significant action on the offensive line...Penn State had a school record 718 yards of offense...The Nittany Lions had a school record 40 first downs...Penn State's 409 passing yards are the fifth highest total in school history. Illinois (9/28): Saw time with the offense...Helped pave way for the offense to gain 239 yards on the ground with three rushing touchdowns...Kaytron Allen rushed for 102 yards and a touchdown, while Nicholas Singleton added 94 yards and a score. **at Purdue** (11/16): Penn State had eight plays of 20+ yards (6 passing, 2 rushing)...The Nittany Lions tallied 539 total yards, threw for 305 yards and gained 234 yards on the ground, without allowing a sack. Maryland (11/30): Helped the Nittany Lions to gain 412 total yards, incluidng 213 on the ground...PSU scored six touchdowns in the red zone and did not allow a sack.



AMIEL **DAVIS**

Running Back | 6-0 | 214 Redshirt Junior 30

Voorhees, N.J./Eastern Regional/Marist College Major: Biobehavioral Health

➤ 2024 ➤ REDSHIRT JUNIOR SEASON

Awards: Earned Academic All-Big Ten honors.

Season: Has appeared in one game...Earned the coaching staff's Developmental Squad Offensive Player of the Week (Wisconsin - 10/26)...Named the coaching staff's Developmental Squad Special Teams Player of the Week (Purdue - 11/16).



NICK DAWKINS 53

Offensive Line | 6-4 | 298 Redshirt Senior Allentown, Pa./Parkland Major: Organization Development and Change Essentials

➤ 2024 ➤ REDSHIRT SENIOR SEASON

Awards: Postseason: Won the Allstate Wuerffel Trophy...In winning the Allstate Wuerffel Trophy, was also named captain of the Allstate Good Works Team...Garnered All-Big Ten honorable mention honors by the media...Earned Academic All-Big Ten honors. *Midseason:* Named Allstate Wuerffel Trophy Finalist...Selected for the Allstate Good Works Team.

Season: Has started 15 games at center...Voted a team captain.

at West Virginia (8/31): Made first career start...Penn State gained 457 yards on 60 plays (7.6 yards per play)...The Nittany Lions threw for 235 yards and rushed for 222 yards, while not allowing a sack... PSU tallied eight runs of 10+ yards. Bowling Green (9/7): Penn State had nine plays of 20+ yards (five passes, four rushes)...PSU collected 438 total yards, throwing for 204 yards and rushing for 234 yards... The Nittany Lions had two 100-yard rushers (Nicholas Singleton - 119; Kaytron Allen - 101). Kent State (9/21): Penn State had a school record 718 yards of offense...The Nittany Lions had a school record 718 yards of offense...The Nittany Lions had a school record 70 high yards of offense...The Nittany Lions had a school record 40 first downs...Penn State's 409 passing yards are the fifth highest total in school history. Illinois (9/28): Helped pave way for the offense to gain 239 yards on the ground with three rushing touchdowns... Kaytron Allen rushed for 102 yards and a touchdown, while Nicholas Singleton added 94 yards and a score. UCLA (10/5): Penn State totaled four plays of 20+ yards on offense...The Nittany Lions scored on a 16-play, 82-yard drive, covering 8:36 in the second quarter, PSU's longest drive by time since a 9:04 drive against Indiana in 2019. at USC (10/12): Tight end Tyler Warren set a Penn State and Big Ten tight end record with 224 receiving yards (on 17 catches)...Warren's 17 receptions are a Penn State record and tied an FBS tight end record...Penn State had six pass plays of 20+ yards...The Nittany Lions



Д

tallied 518 total yards and threw for 400 yards. at Wisconsin (10/26): Penn State tallied 419 total yards, while Drew Allar and Beau Pribula each threw a touchdown pass. Ohio State (11/2): The Nittany Lions recorded four plays of 20+ yards, including three passing and one rushing. Washington (11/9): Penn State gained 486 total yards, including 266 rushing and four touchdowns on the ground...Corey Smith had a 78-yard rush in the fourth quarter, PSU's longest offensive play this season...PSU did not allow a tackle for loss in the game. at Purdue (11/16): Penn State had eight plays of 20+ yards (6 passing, 2 rushing)...The Nittany Lions tallied 539 total yards, threw for 305 yards and gained 234 yards on the ground, without allowing a sack. at Minnesota (11/23): The Nittany Lions threw for 244 yards and helped Allar and Singleton to score on rushing touchdowns. Maryland (11/30): Helped the Nittany Lions to gain 412 total yards, incluidng 213 on the ground...PSU scored six touchdowns in the red zone and did not allow a sack. vs. Oregon (12/7): Penn State tallied eight plays of 20+ yards, including three passing and five rushing...The Nittany Lions gained 518 total yards, while Oregon entered the game allowing 283.8 total yards per game, good for seventh in the FBS...The Nittany Lions rushed for 292 yards, averaging 8.3 yards per carry, while Oregon entered the game allowing 112.3 rushing yards per game, which was 22nd in FBS...Allen (124) and Singleton (105) both rushed for over 100 yards in the same game for the second time in their career. SMU (12/22): Penn State rushed for 189 yards and three touchdowns in a controlling win over SMU, with Singleton (90, 1 TD) and Allen (70, 2TD) accounting for 160 yards and all three rushing scores against the fourth-ranked run defense in the FBS entering the game (93.4 YPG)...Controlled the line of scrimmage as the Nittany Lions recorded a pair of 20-plus yard plays, including a 25-yard rushing touchdown by Allen...Penn State went a perfect two-for-two in red zone scoring opportunities. vs. Boise State (12/31): Penn State tallied five plays of 20+ yards...The Nittany Lions rushed for 216 rushing yards.



DOMINIC **DELUCA**

Linebacker | 6-1 | 230 Redshirt Junior West Pittston, Pa./Wyoming Area Major: Agribusiness Management

➤ 2024 ➤ REDSHIRT JUNIOR SEASON

Season: Has appeared in 14 games, making five starts...Has made 38 tackles (20 solo), 4.0 tackles for loss, three interceptions (one returned for a touchdown), one pass breakup and 0.5 sacks...Voted a team captain...Named the coaching staff's Defensive Player of the Game (SMU - 12/22).

Rankings: Is tied for sixth in the Big Ten in interceptions.

at West Virginia (8/31): Posted five total tackles (2 solo). Bowling Green (9/7): Assisted on a tackle. UCLA (10/5): Assisted on a tackle for loss...Added a quarterback hurry. at Wisconsin (10/26): Recorded five tackles (4 solo), including four in the first half. Ohio State (11/2): Tied a career high with 1.5 tackles for loss...Made a solo tackle for loss in the third quarter and a half-tackle for loss in the second quarter...Finished with four total tackles. Washington (11/9): Made one solo tackle. at Purdue (11/16): Recorded a solo stop. at Minnesota (11/23): Picked off a pass in the second quarter and returned it 32 yards to go with three tackles and a half-tackle for loss. Maryland (11/30): Totaled three tackles (2 solo). Maryland (11/30): Made three tackles (2 solo). vs. Oregon (12/7): Posted four tackles (2 solo) and a pass breakup. SMU (12/22): Had a career day, securing two interceptions in the first half of Penn State's win against SMU, including the second pick-six of his career...Racked up five total tackles (2 solo), including a half-sack. vs. Boise State (12/31): Posted five total tackles (3 solo), including a tackle for loss.

DELUCA'S CAREER STATISTICS

	UT-AT	Π	FF	FR	Ι	PBU	SACK	TFL
2022	18-11	29	-	-	-	1	1.0-3	2.0-6
2023	17-12	29	2	-	2	3	1.0-5	4.5-14
2024	20-18	38	-	-	3	1	0.5-4	3.0-6
Career	55-41	96	2	-	5	5	2.5-12	10.5-27

► DELUCA'S CAREER HIGHS

6; at Illinois, 9/16/23
1.5; Twice: Last Ohio State, 11/2/24
2; SMU, 12/21/24
1; Five Times: Last vs. Oregon, 12/7/24



TYSEER **DENMARK**

Wide Receiver | 5-10 | 177 Freshman Philadelphia, Pa./Imhotep Charter Major: Division of Undergraduate Studies

> 2024 > TRUE FRESHMAN SEASON

Season: Has appeared in three games.

Kent State (9/21): Made a 13-yard grab. at Purdue (11/16): Had a 16-yard punt return. Maryland (11/30): Hauled in a 15-yard touchdown, his first as a Nittany Lion.

DENMARK'S CAREER STATISTICS

	AttYds.	Avg.	TD	LG	RecYds.	Avg.	TD	LG
2024	1-(-4)	-4.0	-	-	2-28	14.0	1	15
Career	1-(-4)	-4.0	-	-	2-28	14.0	1	15

> DENMARK'S CAREER HIGHS

Receptions	1; Twice; Last: Maryland, 11/30/24
Receiving Yards	
Receiving Touchdowns	1; Maryland, 11/30/24
Longest Reception	15 yards; Maryland, 11/30/24
Rushing Attempts	1; at Purdue, 11/16/24



Ο

DANI **DENNIS-SUTTON** 33

Defensive End | 6-5 | 266 Junior Millsboro, Del./McDonogh School (Md.) Major: Telecommunications

► 2024 ► JUNIOR SEASON

Awards: Postseason: Tabbed All-Big Ten honorable mention by the media...Earned Academic All-Big Ten honors. Preseason: Named to the Lott IMPACT Trophy watch list.

Season: Has appeared in 15 games, making 13 starts at defensive end...Owns 36 tackles (20 solo) to go along with 11 tackles for loss, 6.5 sacks, one forced fumble, one fumble recovery, three pass breakups and nine quarterback hurries...Named the coaching staff's Defensive Player of the Game (SMU - 12/22).

at West Virginia (8/31): Recovered a fumble in the fourth quarter...Added a pass breakup and solo tackle. Bowling Green (9/7): Posted a pair of tackles. Kent State (9/21): Recorded a strip-sack in the first quarter...Finished with two tackles. Illinois (9/28): Notched a solo sack on an intentional grounding call. UCLA (10/5): Had a career-best two pass breakups and added two quarterback hurries. at USC (10/12): Matched a career high with six tackles to go along with two tackles for loss and a quarterback hurry...Recorded a solo tackle for loss in the first quarter and added another tackle for loss in overtime. at Wisconsin (10/26): Tallied two tackles, including one solo. at Purdue (11/16): Recorded a solo sack on Purdue's opening drive...Also added a solo tackle for loss in the second quarter. at Minnesota (11/23): Assisted on two tackles. Maryland (11/30): Posted three solo tackles, including his fourth sack of the season...Added three quarterback hurries. vs. Oregon (12/7): Assisted on two tackles, including 1.5 sacks...Added a quarterback hurry. vs. Boise State (12/31): Tied his career high with six total tackles, including a single-game career high 2.5 tackles for loss and one sack.

DENNIS-SUTTON'S CAREER STATISTICS

UT-AT	TT	FF	FR	I	PBU	SACK	TFL
11-6	17	-	-	1	1	3.0-21	3.5-22
17-9	26	2	1	-	1	3.5-29	6.0-33
20-16	36	1	1	-	3	6.5-42	11-50
45-28	73	3	2	1	5	12.0-92	20.5-105
	11-6 17-9 20-16	11-6 17 17-9 26 20-16 36	11-6 17 - 17-9 26 2 20-16 36 1	11-6 17 - - 17-9 26 2 1 20-16 36 1 1	11-6 17 - 1 17-9 26 2 1 - 20-16 36 1 1 -	11-6 17 - - 1 1 17-9 26 2 1 - 1 20-16 36 1 1 - 3	11-6 17 - - 1 1 3.0-21 17-9 26 2 1 - 1 3.5-29 20-16 36 1 1 - 3 6.5-42

> DENNIS-SUTTON'S CAREER HIGHS

Tackles	
Tackles for Loss	2.5; vs. Boise State , 12/31/24
Sacks	
Forced Fumbles	1; Three Times: Last Kent State, 9/21/24
Fumble Recoveries	1; Twice: Last at West Virginia, 8/31/24
Interceptions	
Long Interception Return	20; at Indiana, 11/5/22
Pass Breakups	2; UCLA, 10/5/24

KHALIL DINKINS	16
Tight End 6-4 252 Redshirt Junior Wexford, Pa./North Allegheny Major: Telecommunications	

➤ 2024 ➤ REDSHIRT JUNIOR SEASON

Season: Has appeared in 14 games, making six starts...Owns 12 receptions for 101 yards and two touchdowns.

Bowling Green (9/7): Recorded a 7-yard reception. Kent State (9/21): Caught a 13-yard touchdown pass in the third quarter. UCLA (10/5): Made a 6-yard grab. at Wisconsin (10/26): Hauled in a 1-yard touchdown in the fourth quarter...Added a 17-yard catch. at Purdue (11/6): Posted five receiving yards. Maryland (11/30): Caught three passes for a career-best 36 yards, including a 23-yard reception. vs. Oregon (12/7): Made a 3-yard reception. SMU (12/21): Hauled in a 13-yard pass.

DINKINS' CAREER STATISTICS

	AttYds.	Avg.	TD	LG	RecYds.	Avg.	TD	LG
2022	-	-	-	-	4-53	13.3	1	28
2023	-	-	-	-	5-57	11.4	2	16
2024	-	-	-	-	12-101	8.4	2	23
Career	-	-	-	-	20-198	9.9	5	28

► DINKINS' CAREER HIGHS

Receptions	3; Maryland, 11/30/24
Receiving Yards	
Receiving Touchdowns	
Longest Reception	



➤ 2024 ➤ REDSHIRT SOPHOMORE SEASON

Season: Has appeared in 15 games, primarily on special teams...Has made seven tackles (6 solo).

Ohio State (11/2): Recorded a tackle on a kickoff return. at Purdue (11/16): Made a solo stop. Maryland (11/30): Posted two tackles (1 solo). vs. Oregon (12/7): Posted a solo stop. SMU (12/21): Tallied a tackle on a kick return. vs. Boise State (12/31): Tallied a tackle on a kick return.

DINKINS' CAREER STATISTICS

	UT-AT	TT	FF	FR	I	PBU	SACK	TFL
2023	1-0	1	-	-	-	-	-	-
2024	6-1	7	-	-	-	-	-	-
Career	7-1	8	-	-	-	-	-	-

DINKINS' CAREER HIGHS



Tackles

ANTHONY **DONKOH** 68

.2; Maryland, 11/30/24

Offensive Line | 6-5 | 330 Redshirt Freshman Aldie, Va./Lightridge Major: Division of Undergraduate Studies

> 2024 > REDSHIRT FRESHMAN SEASON

Awards: *Postseason*: Named All-Big Ten honorable mention by the coaches and media. *Midseason*: Named a semifinalist for the Shaun Alexander Freshman of the Year Award.

Season: Has played in 11 games and started 10 at right tackle.

at West Virginia (8/31): Made first career start...Penn State gained 457 yards on 60 plays (7.6 yards per play)...The Nittany Lions threw for 235 yards and rushed for 222 yards, while not allowing a sack... PSU tallied eight runs of 10+ yards. Bowling Green (9/7): Penn State had nine plays of 20+ yards (five passes, four rushes)...PSU collected 438 total yards, throwing for 204 yards and rushing for 234 yards... The Nittany Lions had two 100-yard rushers (Nicholas Singleton - 119; Kaytron Allen - 101). Kent State (9/21): Penn State had a school record 718 yards of offense...The Nittany Lions had a school record 40 first downs...Penn State's 409 passing yards are the fifth highest total in school history. Illinois (9/28): Helped pave way for the offense to gain 239 yards on the ground with three rushing touchdowns... Kaytron Allen rushed for 102 yards and a touchdown, while Nicholas Singleton added 94 yards and a score. UCLA (10/5): Penn State totaled four plays of 20+ yards on offense...The Nittany Lions scored on a 16-play, 82-yard drive, covering 8:36 in the second guarter, PSU's longest drive by time since a 9:04 drive against Indiana in 2019. at USC (10/12): Tight end Tyler Warren set a Penn State and Big Ten tight end record with 224 receiving yards (on 17 catches)...Warren's 17 receptions are a Penn State record and tied an FBS tight end record...Penn State had six pass plays of 20+ yards...The Nittany Lions tallied 518 total yards and threw for 400 yards. at Wisconsin (10/26): Penn State tallied 419 total yards, while Drew Allar and Beau Pribula each threw a touchdown pass. Ohio State (11/2): The Nittany Lions recorded four plays of 20+ yards, including three passing and one rushing. Washington (11/9): Penn State gained 486 total yards, including 266 rushing and four touchdowns on the ground...Corey Smith had a 78-yard rush in the fourth quarter, PSU's longest offensive play this season...PSU did not allow a tackle for loss in the game. at Purdue (11/16): Penn State had eight plays of 20+ yards (6 passing, 2 rushing)...The Nittany Lions tallied 539 total yards, threw for 305 yards and gained 234 yards on the ground, without allowing a sack.

ZANE **DURANT 28**

Defensive Tackle | 6-1 | 288

Lake Nona, Fla./Lake Nona Major: Human Development and Family Studies

\succ 2024 \succ JUNIOR SEASON

Awards: Postseason: Voted All-Big Ten honorable mention by the coaches and media.

lunior

Season: Has started 15 games at defensive tackle...Owns 39 tackles, 10 tackles for loss, three sacks and a pass breakup...Named the coaching staff's Defensive Player of the Game three times (Bowling Green - 9/7; Illinois - 9/28; Minnesota - 11/23).

at West Virginia (8/31): Tallied four tackles (2 solo)...Recorded a solo sack in the third quarter and finished the game with 1.5 tackles for loss. Bowling Green (9/7): Assisted on a tackle. Kent State (9/21): Posted a tackle for loss...Added a quarterback hurry and pass breakup. Illinois (9/28): Recorded four solo stops, two tackles for loss and a sack...Solo sack came in the fourth quarter. UCLA (10/5): Assisted on two tackles and a tackle for loss. at USC (10/12): Made three tackles and assisted on a tackle for loss. at Wisconsin (10/26): Collected three tackles, two solo, and a half-tackle for loss. Ohio State (11/2): Posted a career-high five tackles, including three solo. Washington (11/9): Assisted on two tackles. at Purdue (11/16): Assisted on a tackle. at Minnesota (11/23): Matched his career high with



five tackles...Notched 2.5 tackles for loss, including 1.5 tackles for loss in the second quarter. Maryland (11/30): Tallied four tackles, including a half-sack. SMU (12/22): Posted three tackles (2 solo), including a tackle for loss...Added a quarterback hurry. vs. Boise State (12/31): Recorded a solo tackle.

DURANT'S CAREER STATISTICS

	UT-AT	TT	FF	FR	I	PBU	SACK	TFL
2022	1-4	5	-	-	-	-	1.0-8	1.0-8
2023	12-5	17	-	1	-	-	2.0-17	5.5-28
2024	20-19	39	-	-	-	1	3.0-27	10.0-46
Career	33-28	61	-	1	-	1	6.0-52	16.5-82

► DURANT'S CAREER HIGHS

Tackles	
Tackles for Loss	
Sacks	1; Five Times: Last Illinois, 9/28/24
Fumble Recoveries	1; at Maryland, 11/4/23

Long Snapper | 6-4 | 216 **Redshirt Junior**

Glen Ellyn, III./St. Francis Prep

TYLER DUZANSKY

Major: Supply Chain and Information Systems

48

-	
1	201
	A R
1	
	K

> 2024 >	REDSHIRT JUNIOR	SEASON

Awards: Postseason: Named All-Big Ten third team by the media and honorable mention by the coaches...Earned Academic All-Big Ten honors.

Season: Has appeared in 15 games as Penn State's starting long snapper.

at West Virginia (8/31): Riley Thompson averaged 44.0 yards per punt on four punts. Bowling Green (9/7): Sander Sahaydak drilled a career-long 43-yard field goal in the second quarter and a 28 yarder late in the second quarter...Thompson blasted a 56-yard punt in the first quarter and finished the day averaging 47.0 yards on four punts. Kent State (9/21): Kicker Sander Sahaydak was 7-7 on extra-point attempts. Illinois (9/28): Thompson landed a punt inside the 10 in the second quarter. UCLA (10/5): Kicker Rvan Barker made both of his field goal attempts, including a 40-varder, and three extra-point attempts. at USC (10/12): Barker made a game-winning 36-yard field goal in overtime, while converting on all four of his field goal attempts...Both of Thompson's punts landed inside the 20-yard line. at Wisconsin (10/26): Thompson landed two punts inside the 20 and blasted a 51-yard punt...Barker hit all four extra-point attempts. Ohio State (11/2): Barker converted field goals of 29 and 44 yards...Thompson averaged 42.8 yards per punt, including a 50-yard punt and one inside the 20. Washington (11/9): Helped Barker to convert all five extra-point attempts...PSU did not attempt a punt. Purdue (11/16): Thompson landed a pair of punts inside the 15...Barker made all seven of his extra-point attempts. at Minnesota (11/23): Helped Barker to convert field goals of 45 and 32 yards... The 45-yarder is a career-long...Aided Thompson to land one punt inside the 20. Maryland (11/30): Snapped for Barker, who connected on a career-long 49-yard field goal and five extra point conversions... Helped Thompson land a punt inside the 20-yard line. vs. Oregon (12/7): Helped Thompson average 47 yards per punt on a pair of kicks...Snapped for Barker who connected on a 33-yard field goal and four extra points. SMU (12/22): Assisted Barker as he turned in a perfect kicking day, converting all five extra point attempts plus a 40-yard field goal. vs. Boise State (12/31): Helped Thompson to blast three punts of 50+ yards and land one inside the 10...Aided Barker to hit a 40-yard field goal and four extra point attempts.

DUZANSKY'S CAREER STATISTICS

	UT-AT	TT	FF	FR	I	PBU	SACK	TFL
2022	-	-	-	-	-	-	-	-
2023	5-1	6	-	-	-	-	-	-
2024	1-0	1	-	-	-	-	-	-
Career	6-1	7	-	-	-	-	-	-

► DUZANSKY'S CAREER HIGHS

Tackles . 2; Twice: Last vs. Ole Miss, 12/30/23



TYLER **ELSDON** Linebacker | 6-2 | 230 Senior

Frackville, Pa./North Schuylkill Major: Health Policy and Administration

➤ 2024 ➤ SENIOR SEASON

Awards: Earned Academic All-Big Ten honors.

Season: Has appeared in 15 games, making 22 tackles and breaking up two passes.

at West Virginia (8/31): Assisted on four tackles. Bowling Green (9/7): Made three tackles and broke up a pass. Kent State (9/21): Broke up a pass. Illinois (9/28): Made two solo stops. UCLA (10/5): Collected five tackles. at USC (10/12): Assisted on a tackle. at Wisconsin (10/26): Made two solo tackles. at Minnesota (11/23): Recorded one tackle. SMU (12/22): Made two solo stops. vs. Boise State (12/31): Assisted on two tackles.

ELSDON'S CAREER STATISTICS

	UT-AT	TT	FF	FR	Ι	PBU	SACK	TFL
2020	1-0	1	-	-	-	-	-	-
2021	9-2	11	-	-	-	-	-	-
2022	25-19	44	-	1	-	1	1.0-2	3.0-6
2023	16-5	21	-	1	-	2	-	1.0-3
2024	9-13	22	-	-	-	2	-	-
Career	60-39	99	-	2	-	5	1.0-2	4.0-9

► ELSDON'S CAREER HIGHS

Tackles	6; Three Times: Last vs. Utah, 1/2/23
Tackles for Loss	1.0; Three Times: Last at Maryland, 11/4/23
Sacks	
Fumble Recoveries	1; Twice: Last at Ohio State, 10/21/23
Pass Breakups	1; Five Times: Last Kent State, 9/21/24



Wide Receiver | 6-0 | 188 Killeen, Texas/Shoemaker

Major: Telecommunications

> 2024 > JUNIOR SEASON

Awards: Preseason: Named to the Earl Campbell Tyler Rose Award watch list.

Season: Has appeared in 15 games, making six starts...Owns 21 receptions for 415 yards and five touchdowns.

at West Virginia (8/31): Posted two receptions, including a 55-yard catch late in the second quarter to set up a touchdown on the next play. Bowling Green (9/7): Made two grabs for 34 yards and a touchdown...Score came on a 29-yard catch in the second guarter. Kent State (9/21): Had a career-best 116 receiving yards on a career-high four receptions, marking his first career 100-yard receiving game... Had a 59-yard touchdown grab in the third guarter...Added a 38-yard reception in the second guarter. Illinois (9/28): Made a 12-yard catch. UCLA (10/5): Had a 3-yard catch. at USC (10/12): Hauled in a 16-yard reception. at Purdue (11/16): Made a 2-yard grab. at Minnesota (11/23): Caught two passes for 51 yards...Hauled in a 45-yard touchdown in the second quarter. Maryland (11/30): Totaled 49 receiving yards on four catches. vs. Oregon (12/7): Hauled in a 22-yard touchdown in the second quarter. vs. Boise State (12/31): Made two grabs for 55 yards...Hauled in a 38-yard touchdown in the first quarter.



EVANS' CAREER STATISTICS

	AttYds.	Avg.	TD	LG	RecYds.	Avg.	TD	LG
2022	1-7	7.0	-	7	5-55	11.0	1	32
2023	-	-	-	-	4-94	23.5	1	60
2024	1-1	1.0	-	-	21-415	19.8	5	59
Career	2-8	4.0	-	7	30-564	18.8	7	60

► EVANS' CAREER HIGHS

Receptions	
Receiving Yards	
Receiving Touchdowns	1; Seven Times: Last vs. Boise State, 12/31/24
Longest Reception	
Rushing Attempts	
Rushing Yards	
Longest Rush	

	JULIAN
and the second	Wide Receiver 6 Senior
	Catawissa, Pa./S

JULIAN FLEMING 3

Wide Receiver 6-2 208 Senior Catawissa, Pa./Southern Columbia/Ohio State Major: Communication Arts and Sciences

➤ 2024 ➤ SENIOR SEASON

Season: Has appeared in 15 games, making two starts...Owns14 catches for 176 yards and a touchdown.

Bowling Green (9/7): Made a 3-yard reception. Kent State (9/21): Posted a 21-yard reception in the first quarter and a 39-yard reception in the second quarter. Illinois (9/28): Made two grabs for 9 yards. UCLA (10/5): Hauled in two catches for 27 yards. at USC (10/12): Made two catches for 33 yards...Both catches were fourth down conversions in the fourth quarter, a 17-yarder and a 16-yarder. at Wisconsin (10/26): Had a 16-yard grab. Ohio State (11/2): Made a 4-yard catch. Washington (11/9): Hauled in an 8-yard touchdown reception, among two catches for 19 yards. Maryland (11/30): Recorded a 5-yard reception.

FLEMING'S CAREER STATISTICS

	AttYds.	Avg.	TD	LG	RecYds.	Avg.	TD	LG
2020*	-	-	-	-	7-74	10.6	-	23
2021*	-	-	-	-	12-86	7.2	1	17
2022*	-	-	-	-	34-533	15.7	6	79
2023*	-	-	-	-	26-270	10.4	-	37
2024	-	-	-	-	14-176	12.6	1	39
Career	-	-	-	-	93-1,139	12.2	8	79

FLEMING'S CAREER RETURN STATISTICS

	KR-Yds.	Avg.	TD	LG	PR-Yds.	Avg.	TD	LG
	KN-TUS.	Avy.	IV.	La	rn-ius.	Avy.	10	LG
2020*	-	-	-	-	-	-	-	-
2021*	3-22	7.3	-	11	-	-	-	-
2022*	-	-	-	-	-	-	-	-
2023*	-	-	-	-	1-3	3.0	-	3
2024	-	-	-	-	-	-	-	-
Career	3-22	7.3	-	11	1-3	3.0	-	3

► FLEMING'S CAREER HIGHS

Receptions	6; at Indiana, 9/2/23*
Receiving Yards	
Receiving Touchdowns	2; Toledo, 9/17/22*
Longest Reception	
· · · · · ·	, , , , ,

Kick Returns	
Kick Return Yards	
Long Kick Return	11; Twice: Last Michigan State, 11/20/21*

Punt Returns	1; Penn State, 10/21/23*
Punt Return Yards	
Long Punt Return	3; Penn State, 10/21/23*

* at Ohio State (2020-23)



MEHKI FLOWERS 80

Wide Receiver | 6-0 | 194 Redshirt Sophomore Harrisburg, Pa./Central Dauphin East Major: Recreation, Park an Tourism Management

➤ 2024 ➤ REDSHIRT FRESHMAN SEASON

Season: Has appeared in eight games on special teams.

	ALONZO FORD JR.	50
	Defensive Tackle 6-2 319 Redshirt Senior Richmond, Va./Varina/Old Dominion	
12/5	Major: Criminology	

➤ 2024 ➤ REDSHIRT SENIOR SEASON

Season: Has appeared in 11 games...Owns 16 tackles (7 solo) and 3.5 tackles for loss.

Bowling Green (9/7): Made a solo tackle. Kent State (9/21): Assisted on a tackle. UCLA (10/5): Tied a career high with seven tackles. at Wisconsin (10/26): Collected two tackles for loss on the same drive in the third quarter...Tallied first multi-tackle for loss game at Penn State. Ohio State (11/2): Assisted on one tackle. Washington (11/9): Tallied two stops...Recorded a tackle for loss in the fourth quarter. at Purdue (9/16): Posted two tackles and assisted on a tackle for loss.

FORD'S CAREER STATISTICS

	UT-AT	TT	FF	FR	I	PBU	SACK	TFL
2021*	11-27	38	1	1	-	-	0.5-3	2.5-5
2022*	14-18	32	-	-	-	-	3.5-25	5.0-28
2023	-	-	-	-	-	-	-	-
2024	7-9	16	-	-	-	-	-	3.5-4
Career	32-54	86	1	1	-	-	4.0-28	11.0-37

► FORD'S CAREER HIGHS

Tackles	7; Twice: Last UCLA, 10/5/24
Tackles for Loss	
Sacks	
Forced Fumbles	
Fumble Recoveries	1; Buffalo, 9/25/21*

* at Old Dominion (2021-22).*



FINN FURMANEK 89

Tight End | 6-3 | 242 Redshirt Freshman State College, Pa./State College Area Major: Division of Undergraduate Studies

> 2024 > TRUE FRESHMAN SEASON

Awards: Earned Academic All-Big Ten honors.

Season: Has appeared in one game on special teams.



4



XAVIER GILLIAM 54

Defensive Tackle | 6-2 | 306 Freshman Montgomery Village, Md./Quince Orchard Major: Division of Undergraduate Studies

➤ 2024 ➤ TRUE FRESHMAN SEASON

Season: Has appeared in three games...Posted his first career tackle against Maryland.

GILLIAM'S CAREER STATISTICS

	UT-AT	Π	FF	FR	I	PBU	SACK	TFL
2024	1-0	1	-	-	-	-	-	-
Career	1-0	1	-	-	-	-	-	-

► GILLIAM'S CAREER HIGHS

Tackles.....



MAX GRANVILLE

Defensive End | 6-3 | 229 Freshman Sugar Land, Texas/Fort Bend Christian Academy Major: Division of Undergraduate Studies

> 2024 > TRUE FRESHMAN SEASON

Season: Has appeared in five games.

Kent State (9/21): Broke up a pass on a quarterback hit.

GRANVILLE'S CAREER STATISTICS

	UT-AT	TT	FF	FR	I	PBU	SACK	TFL
2024	1-0	1	-	-	-	1	-	-
Career	1-0	1	-	-	-	1	-	-

> GRANVILLE'S CAREER HIGHS

 Tackles
 1; Maryland, 11/30/24

 Pass Breakups
 1; Kent State, 9/21/24

ETHAN GRUNKEMEYER 17

Quarterback | 6-2 | 203 Freshman Lewis Center, Ohio Major: Business

➤ 2024 ➤ TRUE FRESHMAN SEASON

Season: Made his first career appearance in the CFP First Round against SMU.

SMU (12/21): Completed one of two passes for nine yards in his first collegiate appearance.

GRUNKEMEYER'S CAREER PASSING STATISTICS

	C-A	Yds.	%	TD-INT	YPG	LG
2024	1-2	9	50.0	0-1	9.0	9
Career	1-2	9	50.0	0-1	9.0	9

> GRUNKEMEYER'S CAREER HIGHS

Pass Attempts	24
	24
Passing Yards9; SMU, 12/21/	24



..1; Maryland, 11/30/24

18

A.J. HARRIS

Cornerback | 6-1 | 193 Sophomore Phenix City, Ala./Central/Georgia Major: Division of Undergraduate Studies

> 2024 > SOPHOMORE SEASON

Awards: Postseason: Voted All-Big Ten third team by the coaches and media.

Season: Has played in 15 games at cornerback, making 14 starts...Owns 45 tackles (26 solo), four tackles for loss, one interception and four pass breakups.

at West Virginia (8/31): Assisted on three tackles...Added a pass breakup. Bowling Green (9/7): Made four tackles. Illinois (9/28): Grabbed his first career interception in the fourth quarter and returned it 20 yards...Also recorded four tackles (2 solo) and broke up a pass. UCLA (10/5): Tallied a career-high five tackles (4 solo). at USC (10/12): Made three solo stops, including a tackle for loss. at Wisconsin (10/26): Registered a solo tackle and a pass breakup. Ohio State (11/2): Posted three tackles (2 solo). Washington (11/9): Tallied three tackles, including two solo...Registered a solo tackle in the second quarter...Added a pass breakup. at Minnesota (11/23): Posted five tackles, tying a career high...Added a solo tackle for loss. Maryland (11/30): Made a solo stop. vs. Oregon (12/7): Posted a career-high seven tackles (5 solo), including a tackle for loss. SMU (12/22): Assisted on a pair of tackles. vs. Boise State (12/31): Collected four tackles, including one solo.

HARRIS' CAREER STATISTICS

	UT-AT	TT	FF	FR	I	PBU	SACK	TFL
2023*	3-5	8	-	-	-	-	-	-
2024	26-19	45	-	-	1	4	-	4.0-8
Career	29-24	53	-	-	1	4	-	4.0-8

≻ HARRIS' CAREER HIGHS

Tackles	
•	
* at Georaia (2023)	,



JAYLEN HARVEY 44

Defensive End | 6-2 | 263 Freshman Gaithersburg, Md./Quince Orchard Major: Division of Undergraduate Studies

> 2024 > TRUE FRESHMAN SEASON

Season: Has appeared in three games.

at Purdue (11/16): Made a tackle for loss. Maryland (11/30): Posted a solo tackle.



HARVEY'S CAREER STATISTICS

	UT-AT	TT	FF	FR	I	PBU	SACK	TFL
2024	2-0	2	-	-	-	-	-	1.0-1
Career	2-0	2	-	-	-	-	-	1.0-1

► HARVEY'S CAREER HIGHS

..... 1; Twice; Last: Maryland, 11/30/24 Tackles for Loss1; at Purdue, 11/16/24



Tackles

TYLER HOLZWORTH 34

Running Back | 6-0 | 221 **Redshirt Junior** Milford, N.J./Delaware Valley Regional/Delaware Valley Major: Agribusiness Management

> 2024 > REDSHIRT JUNIOR SEASON

Awards: Earned Academic All-Big Ten honors.

Season: Has appeared in 11 games.

Washington (11/9): Recorded a tackle on a kickoff return.

HOLZWORTH'S CAREER STATISTICS

	AttYds.	Avg.	TD	LG	RecYds.	Avg.	TD	LG
2022	6-19	3.2	-	7	2-16	8.0	-	9
2023	3-4	1.3	-	-	-	-	-	-
Career	9-23	2.6	-	7	2-16	8.0	-	9

HOLZWORTH'S CAREER HIGHS

Rushing Attempts	
Rushing Yards	
Longest Rush	7 yards; Maryland, 11/12/22
Receptions	
Receiving Yards	9; at Indiana, 11/5/22
Longest Reception	9; at Indiana, 11/5/22
Tackles	

OLAIVAVEGA IOANE 71

Offensive Line | 6-4 | 348 **Redshirt Sophomore** Graham, Wash./Graham-Kapowsin Maior: Telecommunications

➤ 2024 ➤ REDSHIRT SOPHOMORE SEASON

Awards: Postseason: Selected All-Big Ten second team by the coaches and media...Earned Academic All-Big Ten honors. Preseason: Named to the Polynesian Football Player of the Year Award watch list.

Season: Has started 14 games at left guard.

at West Virginia (8/31): Penn State gained 457 yards on 60 plays (7.6 yards per play)...The Nittany Lions threw for 235 yards and rushed for 222 yards, while not allowing a sack...PSU tallied eight runs of 10+ yards. Bowling Green (9/7): Penn State had nine plays of 20+ yards (five passes, four rushes)... PSU collected 438 total yards, throwing for 204 yards and rushing for 234 yards... The Nittany Lions had two 100-yard rushers (Nicholas Singleton - 119; Kaytron Allen - 101). Kent State (9/21): Penn State had a school record 718 yards of offense...The Nittany Lions had a school record 40 first downs...Penn State's 409 passing vards are the fifth highest total in school history. Illinois (9/28): Helped pave way for the offense to gain 239 yards on the ground with three rushing touchdowns...Kaytron Allen rushed for 102 yards and a touchdown, while Nicholas Singleton added 94 yards and a score. UCLA (10/5): Penn State totaled four plays of 20+ yards on offense...The Nittany Lions scored on a 16-play, 82-yard drive, covering 8:36 in the second guarter, PSU's longest drive by time since a 9:04 drive against Indiana in 2019. at USC (10/12): Tight end Tyler Warren set a Penn State and Big Ten tight end record with 224 receiving yards (on 17 catches)...Warren's 17 receptions are a Penn State record and tied an FBS tight

end record...Penn State had six pass plays of 20+ yards...The Nittany Lions tallied 518 total yards and threw for 400 yards. at Wisconsin (10/26): Penn State tallied 419 total yards, while Drew Allar and Beau Pribula each threw a touchdown pass. Ohio State (11/2): The Nittany Lions recorded four plays of 20+ yards, including three passing and one rushing. Washington (11/9): Penn State gained 486 total yards, including 266 rushing and four touchdowns on the ground...Corey Smith had a 78-yard rush in the fourth quarter, PSU's longest offensive play this season...PSU did not allow a tackle for loss in the game. at Purdue (11/16): Penn State had eight plays of 20+ yards (6 passing, 2 rushing)...The Nittany Lions tallied 539 total yards, threw for 305 yards and gained 234 yards on the ground, without allowing a sack. at Minnesota (11/23): The Nittany Lions threw for 244 yards and helped Allar and Singleton to score on rushing touchdowns. Maryland (11/30): Helped the Nittany Lions to gain 412 total yards, incluidng 213 on the ground...PSU scored six touchdowns in the red zone and did not allow a sack. vs. Oregon (12/7): Penn State tallied eight plays of 20+ yards, including three passing and five rushing... The Nittany Lions gained 518 total yards, while Oregon entered the game allowing 283.8 total yards per game, good for seventh in the FBS...The Nittany Lions rushed for 292 yards, averaging 8.3 yards per carry, while Oregon entered the game allowing 112.3 rushing yards per game, which was 22nd in FBS... Allen (124) and Singleton (105) both rushed for over 100 yards in the same game for the second time in their career. SMU (12/22): Penn State rushed for 189 yards and three touchdowns in a controlling win over SMU, with Singleton (90, 1 TD) and Allen (70, 2TD) accounting for 160 yards and all three rushing scores against the fourth-ranked run defense in the FBS entering the game (93.4 YPG)...Controlled the line of scrimmage as the Nittany Lions recorded a pair of 20-plus yard plays, including a 25-yard rushing touchdown by Allen...Penn State went a perfect two-for-two in red zone scoring opportunities. vs. Boise State (12/31): Penn State tallied five plays of 20+ yards...The Nittany Lions rushed for 216 rushing vards.



ANTHONY IVEY 12

Wide Receiver | 5-11 | 187 Redshirt Sophomore Lancaster, Pa./Manheim Township Major: Telecommunications

> 2024 > REDSHIRT SOPHOMORE SEASON

Season: Has appeared in 11 games.

Kent State (9/21): Made a 15-yard reception, the first catch of his career.

IVEY'S CAREER STATISTICS

	AttYds.	Avg.	TD	LG	RecYds.	Avg.	TD	LG
2024	-	-	-	-	1-15	15.0	-	15
Career	-	-	-	-	1-15	15.0	-	15

> IVEY'S CAREER HIGHS

Receptions	1; Kent State, 9/21/24
Receiving Yards	15; Kent State, 9/21/24
Longest Reception	15 yards; Kent State, 9/21/24



(

COZIAH IZZARD

99

Defensive Tackle | 6-3 | 305 Senior Columbia, Md./DeMatha Catholic Major: Telecommunications

➤ 2024 ➤ SENIOR SEASON

Season: Has appeared in 14 games...Owns 25 tackles (12 solo) to go along with six tackles for loss and one sack.

at West Virginia (8/31): Assisted on a tackle. Bowling Green (9/7): Posted a tackle for loss. UCLA (10/5): Had one tackle. at Wisconsin (10/26): Recorded three tackles, including two solo. Ohio State (11/2): Registered one solo tackle. at Purdue (11/16): Recorded a sack and finished with two solo tackles. at Minnesota (11/23): Collected two tackles, including a half-tackle for loss. Maryland (11/30): Assisted on one tackle. vs. Oregon (12/7): Registered a solo tackle for loss in the second quarter. SMU (12/22): Tied his career high with five total tackles (3 solo), including 1.5 tackles for loss. vs. Boise State (12/31): Notched three tackles, including a half-tackle for loss.



IZZARD'S CAREER STATISTICS

	UT-AT	TT	FF	FR	I	PBU	SACK	TFL
2021	11-10	21	1	-	-	-	2.0-14	3.0-15
2022	7-3	10	-	-	-	-	2.0-12	4.0-21
2023	7-9	16	1	-	-	-	3.0-11	3.5-12
2024	12-13	25	-	-	-	-	1.0-3	6.0-10
Career	36-33	69	2	-	-	-	8.0-40	16.5-58

➤ IZZARD'S CAREER HIGHS

Tackles	5; Twice; Last: SMU, 12/21/24
Tackles for Loss	
Sacks	2.0; at Illinois, 9/16/23
Forced Fumbles	1; Rutgers, 11/20/21

	DVON J-THOMAS	91
8	Defensive Tackle 6-1 305 Redshirt Senior +	
	Burtonsville, Md./McDonogh School	
	Maior: Journalism	

> 2024 > REDSHIRT SENIOR (+) SEASON

Awards: *Postseason:* Voted All-Big Ten honorable mention by the media. *Preseason:* Named to the Polynesian Football Player of the Year Award watch list.

Season: Has started 15 games...Owns 34 tackles (14 solo), four tackles for loss and an assist on a sack.

at West Virginia (8/31): Posted two tackles. Bowling Green (9/7): Made four tackles (2 solo), including a tackle loss. Kent State (9/21): Assisted on a tackle. Illinois (9/28): Posted a solo tackle. UCLA (10/5): Assisted on a tackle for loss. at Wisconsin (10/26): Tallied two tackles, including a half-tackle for loss. Ohio State (11/2): Posted two tackles, including one solo. Washington (11/9): Assisted on a tackle. at Minnesota (11/23): Tallied four tackles, including two solo...Helped on a tackle for loss. Maryland (11/30): Posted four tackles (1 solo). vs. Oregon (12/7): Matched his career high in tackles with five. SMU (12/22): Made three tackles (2 solo). vs. Boise State (12/31): Recorded four stops, including two solo, and a tackle for loss.

J-THOMAS' CAREER STATISTICS

	UT-AT	TT	FF	FR	Ι	PBU	SACK	TFL
2020	3-0	3	-	-	-	-	1.0-10	1.0-10
2021	7-8	15	-	1	-	-	-	1.5-1
2022	6-9	15	1	-	-	1	1.0-9	2.0-12
2023	14-12	26	-	-	-	-	-	5.0-14
2024	14-20	34	-	-	-	-	0.5-1	4.0-9
Career	44-49	93	1	1	-	1	2.5-20	13.5-46

> J-THOMAS' CAREER HIGHS

5; Twice: Last vs. Oregon, 12/7/24
2.5; UMass, 10/14/23
1.0; Twice: Last at Indiana, 11/5/22
1; Illinois, 10/23/21



➤ 2024 ➤ REDSHIRT SOPHOMORE SEASON

Season: Has appeared in 10 games.



JALEN **KIMBER**

Cornerback | 6-0 | 184 Redshirt Senior Merrillville, Ind./Mansfield Timberview/Georgia/Florida Major: Sociology

➤ 2024 ➤ REDSHIRT SENIOR SEASON

Awards: Postseason: Garnered All-Big Ten honorable mention honors by the media.

Season: Has appeared in 15 games, making 14 starts...Owns 35 tackles (24 solo), one tackle for loss and three pass breakups.

at West Virginia (8/31): Posted three tackles and broke up a pass. Bowling Green (9/7): Made two tackles. Kent State (9/21): Tallied two tackles. Illinois (9/28): Made a solo stop. UCLA (10/5): Had one tackle. at USC (10/12): Made three solo tackles. Ohio State (11/2): Posted three tackles, including two solo. Washington (11/9): Recorded a solo tackle and a pass breakup. at Minnesota (11/23): Registered one tackle. Maryland (11/30): Tallied two tackles (1 solo). vs. Oregon (12/7): Made a career-high six tackles. SMU (12/22): Registered four tackles (3 solo). vs. Boise State (12/31): Tied a career high with six tackles (four solo)...Notched first career tackle for loss.

KIMBER'S CAREER STATISTICS

	UT-AT	TT	FF	FR	I	PBU	SACK	TFL
2020*	1-0	1	-	-	-	-	-	-
2021*	1-0	1	-	-	-	-	-	-
2022**	8-5	13	-	-	1	1	-	-
2023**	18-5	23	-	1	-	5	-	-
2024	24-11	35	-	-	-	3	-	1.0-2
Career	52-21	73	-	1	1	9	-	1.0-2

> KIMBER'S CAREER HIGHS

Tackles	
Tackles for Loss	1; vs. Boise State, 12/31/24
Fumble Recoveries	
Interceptions	
Pass Breakups	

* at Georgia (2020-21)

** at Florida (2022-23)

KOBE KING 41 Linebacker | 6-1 | 248 Redshirt Junior Detroit, Mich./Cass Tech Major: Recreation, Park and Tourism Management

➤ 2024 ➤ REDSHIRT JUNIOR SEASON

Awards: Postseason: Selected All-Big Ten second team by the coaches and media. Preseason: Named to the Butkus Award watch list.

Season: Has started 15 games...Owns 88 tackles (49 solo) with 8.5 tackles for loss, three sacks, a forced fumble and a pass breakup...Voted a team captain...Named coaching staff's Defensive Player of the Week (Minnesota - 11/23).

at West Virginia (8/31): Posted three tackles. Bowling Green (9/7): Made seven tackles (4 solo). Kent State (9/21): Made a solo tackle. Illinois (9/28): Recorded a solo sack in the second quarter and added a half-tackle for loss later in the quarter...Finished with seven tackles (4 solo). UCLA (10/5): Tallied five tackles, including a half-tackle for loss. at USC (10/12): Made seven tackles (5 solo) to go along with a tackle for loss. at Wisconsin (10/26): Posted four tackles and a half-tackle for loss. Ohio State (11/2): Recorded seven tackles, including five solo...Notched a solo sack in the third quarter. Washington (11/9): Tallied seven tackles, including four solo...Had a solo tackle on Washington's opening drive. at Purdue (11/16): Posted two tackles and assisted on a sack...Added a pass breakup. at Minnesota (11/23): Made nine tackles, including five solo...Collected 1.5 tackles for loss, registering a solo tackle for loss in the second quarter and assisted on a tackle for loss in the fourth quarter. Maryland (11/30): Assisted on three tackles.



vs. Oregon (12/7): Registered five tackles in the first half and finished the game with 10, matching his career high...Notched a solo tackle for loss in the second quarter. SMU (12/22): Led the team with eight total tackles (6 solo). vs. Boise State (12/31): Tallied eight tackles (four solo)...Forced a fumble in the first quarter.

KING'S CAREER STATISTICS

	UT-AT	Π	FF	FR	I	PBU	SACK	TFL
2021	1-2	3	-	-	-	-	-	-
2022	20-21	41	-	1	-	3	-	4.0-10
2023	39-20	59	-	1	-	-	1.5-5	6.0-18
2024	49-39	88	1	-	-	1	3.0-12	8.5-22
Career	109-82	191	1	2	-	4	4.5-17	18.5-50

► KING'S CAREER HIGHS

	10; Twice: Last vs. Oregon, 12/7/24
Tackles for Loss	2.5; at Indiana, 11/5/22
Sacks	1.0; Four Times: Last Washington, 11/9/24
Forced Fumbles	1; vs. Boise State, 12/31/24
Fumble Recoveries	1; Twice: Last at Illinois, 9/16/23
Long Fumble Return	
Pass Breakups	1; Four Times: Last at Purdue, 11/16/24



DEJUAN LANE 10

Safety | 6-2 | 211 Freshman Jessup, Md./Gilman School Major: Division of Undergraduate Studies

> 2024 > TRUE FRESHMAN SEASON

Season: Has appeared in 15 games...Has 14 tackles (8 solo), an interception, and three pass breakups.

Kent State (9/21): Assisted on two tackles. UCLA (10/5): Made four tackles (2 solo). at Wisconsin (10/26): Broke up a pass. at Purdue (11/16): Made two solo stops to go along with a pass breakup. at Minnesota (11/23): Assisted on one tackle. Maryland (11/30): Posted his first career interception, returning it 54 yards...Also tallied four tackles (3 solo). SMU (12/22): Broke up a pass. vs. Boise State (12/31): Collected two solo tackles.

LANE'S CAREER STATISTICS

	UT-AT	TT	FF	FR	Ι	PBU	SACK	TFL
2024	8-6	14	-	-	1	3	-	-
Career	8-6	14	-	-	1	3	-	-

► LANE'S CAREER HIGHS

Tackles	
Pass Breakups	
Interceptions	
Long Interception Return	

QUINTON MARTIN JR. 25

Running Back | 6-1 | 202 Freshman Belle Vernon, Pa./Belle Vernon Major: Division of Undergraduate Studies

> 2024 > TRUE FRESHMAN SEASON

Season: Has appeared in six games...Owns 32 rushing yards on 13 carries in his freshman season.

Kent State (9/21): Had seven rushes for 24 yards, including a long run of 10 yards. UCLA (10/5): Recorded one carry for one yard and three receptions for 18 yards. SMU (12/22): Registered three carries for seven yards.

MARTIN'S CAREER STATISTICS

	AttYds.	Avg.	TD	LG	RecYds.	Avg.	TD	LG
2024	13-32	2.5	-	10	3-18	6.0	-	7
Career	13-32	2.5	-	10	3-18	6.0	-	7

MARTIN'S CAREER RETURN STATISTICS

	KR-Yds.	Avg.	TD	LG	PR-Yds.	Avg.	TD	LG
2024	1-27	27.0	-	-	-	-	-	-
Career	1-27	27.0	-	-	-	-	-	-

► MARTIN'S CAREER HIGHS

Rushing Attempts	
Rushing Yards	
Longest Rush	
Receptions	
Receiving Yards	
Longest Reception	7; UCLA, 10/25/24
Kick Returns	1; UCLA, 10/5/24
Kick Return Yards	
Long Kick Return	27; UCLA, 10/5/24
All-Purpose Yards	



JORDAN MAYER 95

Defensive End | 6-4 | 242 Redshirt Freshman Jefferson Hills, Pa./Thomas Jefferson/Wisconsin Major: Division of Undergraduate Studies

➤ 2024 ➤ REDSHIRT FRESHMAN SEASON

Season: Has appeared in 14 games, primarily on special teams. Owns 1.5 sacks on the year.

Washington (11/9): Assisted on a sack in the fourth quarter. Maryland (11/30): Posted a solo sack.

MAYER'S CAREER STATISTICS

	UT-AT	TT	FF	FR	Ι	PBU	SACK	TFL
2024	1-1	2	-	-	-	-	1.5-8	1.5-8
Career	1-1	2	-	-	-	-	1.5-8	1.5-8

> MAYER'S CAREER HIGHS

Tackles	
Tackles for Loss	
Sacks	



CAM MILLER 5

Cornerback | 6-0 | 184

Junior Fernandina Beach, Fla./Trinity Christian Academy

Major: Telecommunications

► CAREER NOTES & RECORDS

Game: 2023: Recorded two sacks against UMass (10/14), becoming Penn State's first defensive back to record multiple sacks in a game since Derek Bochna had two for the Nittany Lions at West Virginia in 1992.

> 2024 > JUNIOR SEASON

Awards: Earned Academic All-Big Ten honors.

Season: Has appeared in 15 games, making four starts...Owns 26 tackles (16 solo), four tackles for loss, one sack and four pass breakups.



at West Virginia (8/31): Made three solo tackles. Bowling Green (9/7): Matched his career high in tackles with five (4 solo). Kent State (9/21): Assisted on a tackle and had a quarterback hurry. Illinois (9/28): Recorded a sack to go along with two tackles. UCLA (10/5): Recorded one tackle. at Wisconsin (10/26): Made a solo tackle. Ohio State (11/2): Notched three tackles, one solo, and added a pass breakup. at Purdue (11/16): Broke up a pass. at Minnesota (11/23): Recorded two tackles, including a solo tackle for loss. vs. Oregon (12/7): Made three tackles. SMU (12/22): Tied his single-game career high with two tackles for loss. vs. Boise State (12/31): Secured two tackles and a pass breakup.

MILLER'S CAREER STATISTICS

	UT-AT	Π	FF	FR	Ι	PBU	SACK	TFL
2022	3-2	5	-	-	-	-	-	-
2023	19-5	24	-	-	1	3	3.0-22	4.0-23
2024	16-10	26	-	-	-	4	1.0-7	4.0-17
Career	38-17	55	-	-	1	7	4.0-29	8.0-40

MILLER'S CAREER HIGHS

Tackles	
Interceptions	1; at Illinois, 9/16/23



TYRECE MILLS

Safety 6-1 203 **Redshirt Senior** Philadelphia, Pa./Northeast/Lackawanna College Maior: Telecommunications

➤ 2024 ➤ REDSHIRT SENIOR SEASON

Season: Has appeared in 13 games...Owns 15 tackles (8 solo) and an interception.

Kent State (9/21): Assisted on a tackle. Ohio State (11/2): Tallied two tackles, including one solo. Washington (11/9): Recorded a solo tackle. at Purdue (11/16): Recorded two solo tackles. at Minnesota (11/23): Collected a career-high five tackles, including two solo. Maryland (11/30): Posted three tackles (1 solo). vs. Boise State (12/31): Recorded first career interception in the fourth quarter.

MILLS' CAREER STATISTICS

	UT-AT	TT	FF	FR	I	PBU	SACK	TFL
2023	0-2	2	-	-	-	-	-	-
2024	8-7	15	-	-	1	-	-	-
Career	8-9	17	-	-	1	-	-	-

► MILLS' CAREER HIGHS

Tackles
Interceptions

. 5; at Minnesota, 11/23/24 ..1; vs. Boise State, 12/31/24



12

14

Cornerback | 5-11 | 191 Freshman Jacksonville, Fla./Mandarin Major: Division of Undergraduate Studies

≻ TRUE FRESHMAN SEASON

Season: Has appeared in six games...Named the coaching staff's Special Teams Player of the Game (SMU - 12/22)

JON MITCHELL

Kent State (9/21): Made two tackles. at Purdue (11/16): Assisted on a tackle. Maryland (11/30): Assisted on two tackles.

2024 PENN STATE FOOTBALL 65

MITCHELL'S CAREER STATISTICS

	UT-AT	TT	FF	FR	I	PBU	SACK	TFL
2024	0-5	5	-	-	-	-	-	-
Career	0-5	5	-	-	-	-	-	-

► MITCHELL'S CAREER HIGHS

2; Twice; Last: Maryland, 11/30/24



Tackles.

JOSEPH **MUPOYI** 56

Defensive End | 6-5 | 260 **Redshirt Freshman** Kinshasa, DR of the Congo/St. Thomas More (Conn.) Major: Division of Undergraduate Studies

➤ 2024 ➤ REDSHIRT FRESHMAN SEASON

Season: Has appeared in two games.

Kent State (9/21): Made one tackle.

MUPOYI'S CAREER STATISTICS

	UT-AT	Π	FF	FR	I	PBU	SACK	TFL
2024	0-1	1	-	-	-	-	-	-
Career	0-1	1	-	-	-	-	-	-

► MUPOYI'S CAREER HIGHS

.....1: Kent State, 9/7/24

R



Tackles.

Linebacker | 6-3 | 222 Redshirt Freshman

DAKAARI **NELSON**

Livingston, Ala./Selma Major: Division of Undergraduate Studies

> 2024 > REDSHIRT FRESHMAN SEASON

Season: Has appeared in 14 games, making one start...Owns five tackles (4 solo).

Illinois (9/28): Made his first career start... Assisted on a tackle. at USC (10/12): Made a solo tackle. at Purdue (11/16): Had two solo tackles. vs. Boise State (12/31): Recorded a solo tackle.

NELSON'S CAREER STATISTICS

	UT-AT	TT	FF	FR	Ι	PBU	SACK	TFL
2023	-	-	-	-	-	-	-	-
2024	4-1	5	-	-	-	-	-	-
Career	4-1	5	-	-	-	-	-	-

➤ NELSON'S CAREER HIGHS

.....2; at Purdue, 11/16/24





JB **NELSON**

Offensive Line | 6-5 | 327 Redshirt Senior Pittsburgh, Pa./Mount Lebanon/Lackawanna College

Major: Recreation, Park and Tourism Management

56

> 2024 > REDSHIRT SENIOR SEASON

Season: Has appeared in 15 games.

at West Virginia (8/31): Penn State gained 457 yards on 60 plays (7.6 yards per play)...The Nittany Lions threw for 235 yards and rushed for 222 yards, while not allowing a sack...PSU tallied eight runs of 10+ yards. Bowling Green (9/7): Penn State had nine plays of 20+ yards (five passes, four rushes)... PSU collected 438 total yards, throwing for 204 yards and rushing for 234 yards... The Nittany Lions had two 100-yard rushers (Nicholas Singleton - 119; Kaytron Allen - 101). Kent State (9/21): Penn State had a school record 718 yards of offense...The Nittany Lions had a school record 40 first downs...Penn State's 409 passing yards are the fifth highest total in school history. Illinois (9/28): Helped pave way for the offense to gain 239 yards on the ground with three rushing touchdowns...Kaytron Allen rushed for 102 yards and a touchdown, while Nicholas Singleton added 94 yards and a score. UCLA (10/5): Penn State totaled four plays of 20+ yards on offense...The Nittany Lions scored on a 16-play, 82-yard drive, covering 8:36 in the second quarter, PSU's longest drive by time since a 9:04 drive against Indiana in 2019. at USC (10/12): Tight end Tyler Warren set a Penn State and Big Ten tight end record with 224 receiving yards (on 17 catches)...Warren's 17 receptions are a Penn State record and tied an FBS tight end record...Penn State had six pass plays of 20+ yards...The Nittany Lions tallied 518 total yards and threw for 400 yards. at Wisconsin (10/26): Penn State tallied 419 total yards, while Drew Allar and Beau Pribula each threw a touchdown pass. Ohio State (11/2): The Nittany Lions recorded four plays of 20+ yards, including three passing and one rushing. Washington (11/9): Penn State gained 486 total yards, including 266 rushing and four touchdowns on the ground...Corey Smith had a 78-yard rush in the fourth quarter, PSU's longest offensive play this season...PSU did not allow a tackle for loss in the game.at Purdue (11/16): Penn State had eight plays of 20+ yards (6 passing, 2 rushing)... The Nittany Lions tallied 539 total yards, threw for 305 yards and gained 234 yards on the ground, without allowing a sack. at Minnesota (11/23): The Nittany Lions threw for 244 yards and helped Allar and Singleton to score on rushing touchdowns. Maryland (11/30): Helped the Nittany Lions to gain 412 total yards, incluidng 213 on the ground...PSU scored six touchdowns in the red zone and did not allow a sack. SMU (12/22): Penn State rushed for 189 yards and three touchdowns in a controlling win over SMU, with Singleton (90, 1 TD) and Allen (70, 2TD) accounting for 160 yards and all three rushing scores against the fourth-ranked run defense in the FBS entering the game (93.4 YPG)...Controlled the line of scrimmage as the Nittany Lions recorded a pair of 20-plus yard plays, including a 25-yard rushing touchdown by Allen...Penn State went a perfect two-for-two in red zone scoring opportunities.



GABRIEL NWOSU 99

Punter | 6-6 | 285 Redshirt Junior Derwood, Md./The Bullis School Major: Supply Chain and Information Systems

➤ 2024 ➤ REDSHIRT JUNIOR SEASON

Awards: Earned Academic All-Big Ten honors.

Season: Has appeared in 15 games as Penn State's kickoff specialist.

at West Virginia (8/31): Averaged 62.5 yards on six kickoffs. Bowling Green (9/7): Had four touchbacks on seven kickoffs...Averaged 63.7 yards per kickoff. Kent State (9/21): Averaged 64.5 yards on eight kickoffs, including five touchbacks. Illinois (9/28): Hit all four of his kickoffs for touchbacks. UCLA (10/5): Landed touchbacks on four kickoffs and averaged 64.5 yards per kickoff. at USC (10/12): Averaged 63.9 yards on seven kickoffs with five touchbacks. at Wisconsin (10/26): Landed three touchbacks and averaged 63.6 yards per kickoff on five kicks. Ohio State (11/2): Averaged 66.2 yards on four kickoffs and landed three touchbacks. Washington (11/9): Landed four kickoffs for touchbacks and averaged 65.0 yards per kick. at Purdue (11/16): Had five touchbacks on eight kickoffs, averaging 62.2 yards per kick. At Maryland (11/30): Had four kickoffs for touchbacks on sik kickoffs, averaging 62.3 yards per kick. Maryland (11/30): Had two touchbacks. SMU (12/22): Recorded three touchbacks on seven kickoffs, with six out of seven landing for touchbacks. SMU (12/22): Recorded three touchbacks on seven kickoffs for touchbacks.

NWOSU'S CAREER KICKOFF STATISTICS

	КО	Yds.	Avg.	ТВ	OB
2022	18	1,138	63.2	7	1
2023	76	4,840	63.7	50	2
2024	93	5,898	63.4	57	3
Career	187	11,557	63.5	114	6

NWOSU'S CAREER PUNTING STATISTICS

	Punts	Yards	Avg.	I-20	FC	50+	LG	BLK
2022	2	68	34.0	-	-	-	36	-
2023	-	-	-	-	-	-	-	-
Career	2	68	34.0	-	-	-	36	-

► NWOSU'S CAREER HIGHS

Kickoff Yards	
Kickoff Average	
Touchbacks	8; at Maryland. 11/4/23
Punts	2; at Indiana, 11/5/22
Punt Yards	68; at Indiana, 11/5/22
Punt Average	
Longest Punt	



CHIMDY **ONOH**

Offensive Line | 6-5 | 323 Redshirt Freshman Baltimore, Md./Dundalk Major: Division of Undergraduate Studies

> 2024 > REDSHIRT FRESHMAN SEASON

Season: Has appeared in five games.

LAMONT **PAYNE JR.** 27

Safety | 6-0 | 196 Redshirt Freshman Carnegie, Pa./Chartiers Valley Major: Division of Undergraduate Studies

> 2024 > REDSHIRT FRESHMAN SEASON

Season: Has appeared in one game.

JACKSON **PRYTS**

Linebacker | 6-3 | 206 Redshirt Sophomore Hermitage, Pa./Hickory Major: Economics

> 2024 > REDSHIRT SOPHOMORE SEASON

Season: Has appeared in one game.





andrew **rappleyea 87**

Tight End | 6-4 | 250 Redshirt Freshman Millbrook, N.Y./Milton Academy (Mass.) Major: Division of Undergraduate Studies

> 2024 > REDSHIRT FRESHMAN SEASON

Season: Has started one game.

at West Virginia (8/31): Made his first career start.



JAYLEN **REED**

Safety | 6-0 | 212 Senior

Detroit, Mich./Martin Luther King Jr. Major: Recreation, Park and Tourism Management

> 2024 > SENIOR SEASON

Awards: Postseason: Voted All-Big Ten second team by the coaches and media.

Season: Has made 15 starts at safety...Owns 92 tackles (47 solo), six tackles for loss, 2.5 sacks, a forced fumble, a fumble recovery, three interceptions (one touchdown return) and three pass breakups... Named the coaching staff's defensive player of the game three times (West Virginia, 8/31; USC, 10/12; Wisconsin, 10/26).

at West Virginia (8/31): Tallied nine tackles (3 solo), including a tackle for loss...Broke up a careerhigh two passes...Recovered a fumble in the first quarter. Bowling Green (9/7): Posted a career-high 10 tackles (4 solo). Kent State (9/21): Posted three tackles and assisted on a tackle for loss. Illinois (9/28): Led the team with eight tackles (5 solo) to go along with an assisted sack. UCLA (10/5): Tallied three tackles, including a strip-sack in the third quarter...Recorded first career forced fumble. at USC (10/12): Intercepted a pass late in the fourth quarter and returned it 22 yards to halt a potential USC scoring drive...Finished the game with six tackles (5 solo). at Wisconsin (10/26): Picked off a pass in the third quarter and returned it 19 yards for a touchdown, his first career pick-six...Added five tackles (4 solo). Ohio State (11/2): Notched six tackles, four solo, and a half-tackle for loss. Washington (11/9): Tied for the team high with seven tackles...Recorded an interception in the second quarter. at Purdue (11/16): Made three tackles (2 solo). at Minnesota (11/23): Tallied a team-high 10 tackles, including four solo...Assisted on a tackle for loss. Maryland (11/30): Made five tackles (4 solo). vs. Oregon (12/7): Assisted on four tackles and broke up a pass. SMU (12/22): Assisted on five tackles, including a tackle for loss. vs. Boise State (12/31): Tied for team lead with eight tackles (4 solo)... Recorded a solo sack.

REED'S CAREER STATISTICS

	UT-AT	Π	FF	FR	Т	PBU	SACK	TFL
2021	4-2	6	-	-	-	-	-	-
2022	23-8	31	-	-	-	3	-	2.0-6
2023	32-14	46	-	-	2	1	1.0-7	4.0-14
2024	47-45	92	1	1	3	3	2.5-29	6.0-44
Career	106-69	175	1	1	5	7	3.5-36	12.0-64

► REED'S CAREER HIGH	IS
Tackles	
Tackles for Loss	1.0; Eight Times: Last vs. Boise State, 12/31/24
Sacks	1.0; Three times: Last vs. Boise State, 12/31/24
Interceptions	1; Five Times: Last Washington, 11/9/24
Pass Breakups	2; at West Virginia, 8/31/24
Forced Fumbles	1; UCLA, 10/5/24
Fumble Recoveries	1; at West Virginia, 8/31/24

LUKE REYNOLDS

Tight End | 6-4 | 248 Freshman Westford, Mass./Cheshire Academy (Conn.) Major: Division of Undergraduate Studies

> 2024 > FRESHMAN SEASON

Season: Has appeared in 15 games, making three starts...Named the coaching staff's special teams player of the game (Wisconsin, 10/26).

Bowling Green (9/7): Made first career start. Kent State (9/21): Made two catches for 27 yards. Illinois (9/28): Made an 8-yard reception. at Purdue (11/16): Hauled three receptions for 53 yards, including a 24-yard touchdown catch...Added a 21-yard grab. at Minnesota (11/23): Had a 32-yard rush to convert a fourth-and-1 on a fake punt in the fourth quarter. vs. Boise State (12/31): Made two catches for 16 yards.

REYNOLDS' CAREER STATISTICS

	AttYds.	Avg.	TD	LG	RecYds.	Avg.	TD	LG
2024	1-32	32.0	-	32	8-104	13.0	1	24
Career	1-32	32.0	-	32	8-104	13.0	1	24

> REYNOLDS' CAREER HIGHS

3; at Purdue, 11/16/24
53; at Purdue, 11/16/24
1; at Purdue, 11/16/24
24 yards; at Purdue, 11/16/24
1; at Minnesota, 11/23/24



TA'MERE **ROBINSON 24**

Linebacker | 6-3 | 223 Redshirt Freshman Pittsburgh, Pa./Brashear Major: Division of Undergraduate Studies

> 2024 > REDSHIRT SOPHOMORE SEASON

Season: Has appeared in 13 games...Owns 11 tackles, 1.5 tackles for loss and a half-sack.

at West Virginia (8/31): Totaled two solo stops on kickoff coverage. Kent State (9/21): Made three tackles (2 solo) and added a tackle for loss. Illinois (9/28): Made a solo stop. UCLA (10/5): Notched three solo tackles. Washington (11/9): Assisted on a sack in the fourth quarter. at Purdue (11/16): Recorded one tackle.

ROBINSON'S CAREER STATISTICS

	UT-AT	TT	FF	FR	Ι	PBU	SACK	TFL
2023	2-0	2	-	-	-	-	-	-
2024	9-2	11	-	-	-	-	0.5-3	1.5-4
Career	11-2	13	-	-	-	-	0.5-3	1.5-4

► ROBINSON'S CAREER HIGHS

Tackles	
Tackles for Loss	
Sacks	0.5; Washington, 11/9/24



2024



TONY ROJAS

Linebacker | 6-2 | 236 Sophomore Fairfax, Va./Fairfax Major: Division of Undergraduate Studies

> 2024 > SOPHOMORE SEASON

Awards: Postseason: Tabbed All-Big Ten honorable mention by the coaches.

Season: Has made 15 starts at linebacker...Owns 56 tackles (34 solo), six tackles for loss, one sack, three interceptions (one returned for a touchdown), and four pass breakups...Named the coaching staff's Defensive Player of the Game against SMU (12/22).

at West Virginia (8/31): Made his first career start at linebacker, collecting five tackles (two solo) and a career high-tying 1.5 tackles for loss. Bowling Green (9/7): Made a key interception in the fourth quarter to help the Nittany Lions secure the win...Finished with five tackles (2 solo), a pass breakup and a quarterback hurry. Kent State (9/21): Made two solo stops. Illinois (9/28): Made three solo tackles to go along with a tackle for loss. UCLA (10/5): Led team with a career-high eight tackles, including six in the first half...Had a solo tackle for loss in the first guarter. at USC (10/12): Posted four tackles (2 solo). at Wisconsin (10/26): Made three solo stops and broke up a pass. Ohio State (11/2): Recorded four tackles (2 solo) and assisted on a tackle for loss. at Purdue (11/16): Had two quarterback hurries. at Minnesota (11/23): Tallied six tackles, including four solo...Recorded first career sack in the first quarter. Maryland (11/30): Posted three tackles (1 solo) and an interception, his second of the season. vs. Oregon (12/7): Made three tackles. SMU (12/22): Recorded a 59-yard interception return touchdown in the first half...Added three tackles (2 solo), including a sack...Also tallied a pair of quarterback hits and a pass breakup. vs. Boise State (12/31): Tallied seven tackles (5 solo) and a pass breakup.

ROJAS' CAREER STATISTICS

	UT-AT	TT	FF	FR	1	PBU	SACK	TFL
2023	8-14	22	1	-	1	-	-	3.5-6
2024	34-22	56	-	-	3	4	1.0-4	6.0-13
Career	42-36	78	1	-	4	4	1.0-4	9.5-19

► ROJAS' CAREER HIGHS

Tackles for Loss	
Sacks	
Interceptions	1; Four Times: Last vs. SMU, 12/22/24
Pass Breakups	1; Four times: Last vs. Boise State, 12/31/24
Forced Fumbles	1; at Maryland, 11/4/23

NOLAN RUCCI

13

Offensive Line | 6-8 | 308 Redshirt Junior Lititz, Pa./Warwick/Wisconsin Major: Geography

> 2024 > REDSHIRT JUNIOR SEASON

Awards: Earned Academic All-Big Ten honors.

Season: Has appeared in 15 games on the offensive line and special teams, making five starts.

at West Virginia (8/31): Penn State gained 457 yards on 60 plays (7.6 yards per play)...The Nittany Lions threw for 235 yards and rushed for 222 yards, while not allowing a sack...PSU tallied eight runs of 10+ yards. Bowling Green (9/7): Penn State had nine plays of 20+ yards (five passes, four rushes)... PSU collected 438 total yards, throwing for 204 yards and rushing for 234 yards... The Nittany Lions had two 100-yard rushers (Nicholas Singleton - 119; Kaytron Allen - 101). Kent State (9/21): Penn State had a school record 718 yards of offense...The Nittany Lions had a school record 40 first downs...Penn State's 409 passing yards are the fifth highest total in school history. UCLA (10/5): Penn State totaled four plays of 20+ yards on offense...The Nittany Lions scored on a 16-play, 82-yard drive, covering 8:36 in the second quarter, PSU's longest drive by time since a 9:04 drive against Indiana in 2019. at Wisconsin (10/26): Penn State tallied 419 total yards, while Drew Allar and Beau Pribula each threw a touchdown pass. Ohio State (11/2): The Nittany Lions recorded four plays of 20+ yards, including three passing and one rushing. Washington (11/9): Penn State gained 486 total yards, including 266 rushing and four touchdowns on the ground...Corey Smith had a 78-yard rush in the fourth quarter, PSU's longest offensive play this season...PSU did not allow a tackle for loss in the game. at Purdue (11/16): Penn State had eight plays of 20+ yards (6 passing, 2 rushing)... The Nittany Lions tallied 539 total yards, threw for 305 yards and gained 234 yards on the ground, without allowing a sack. at Minnesota (11/23): The Nittany Lions threw for 244 yards and helped Allar and Singleton to score on rushing touchdowns. Maryland (11/30): Helped the Nittany Lions to gain 412 total yards, incluidng 213 on the ground...PSU scored six touchdowns in the red zone and did not allow a sack. vs. Oregon (12/7): Penn State tallied eight plays of 20+ yards, including three passing and five rushing...The Nittany Lions gained 518 total yards, while Oregon entered the game allowing 283.8 total yards per game, good for seventh in the FBS...The Nittany Lions rushed for 292 yards, averaging 8.3 yards per carry, while Oregon entered the game allowing 112.3 rushing yards per game, which was 22nd in FBS... Allen (124) and Singleton (105) both rushed for over 100 yards in the same game for the second time in their career. SMU (12/22): Penn State rushed for 189 yards and three touchdowns in a controlling win over SMU, with Singleton (90, 1 TD) and Allen (70, 2TD) accounting for 160 yards and all three rushing scores against the fourth-ranked run defense in the FBS entering the game (93.4 YPG)...Controlled the line of scrimmage as the Nittany Lions recorded a pair of 20-plus yard plays, including a 25-yard rushing touchdown by Allen...Penn State went a perfect two-for-two in red zone scoring opportunities. vs. Boise State (12/31): Penn State tallied five plays of 20+ yards...The Nittany Lions rushed for 216 rushing yards.



> 2024 > REDSHIRT SOPHOMORE SEASON

Awards: Earned Academic All-Big Ten honors.

2024

Season: Has appeared in 14 games, primarily on special teams...Named the coaching staff's special teams player of the game twice (Wisconsin - 10/26; Minnesota - 11/23).



18-111

6.2

37



SANDER SAHAYDAK 93

Kicker | 6-0 | 185 Redshirt Junior Bethlehem, Pa./Liberty Major: Telecommunications

➤ 2024 ➤ REDSHIRT JUNIOR SEASON

Season: Was Penn State's primary kicker in four games...ls 2-of-5 field goals and 17-of-17 on extra points...Named the coaching staff's special teams player of the game (Bowling Green, 9/7).

at West Virginia (8/31): Connected on all four of his PAT attempts. Bowling Green (9/7): Drilled a career-long 43-yard field goal in the second quarter, marking his first career field goal of 40-plus yards... Added a 28-yard field goal later in the quarter and was 4-4 on extra point attempts. Kent State (9/21): Converted all seven extra-point attempts. Illinois (9/28): Made a pair of extra points.

SAHAYDAK'S CAREER KICKING STATISTICS

	FGM-A	%	0-19	20-29	30-39	40-49	50+	LG	ХР	PTS
2022	1-2	50.0	-	1-1	-	-	0-1	20	1-1	4
2023	0-2	0.0	-	-	0-2	-	-	-	7-7	7
2024	2-5	40.0	-	1-1	-	1-4	-	43	17-17	23
Career	3-9	33.3	-	2-2	0-2	1-4	0-1	43	25-25	34

SAHAYDAK'S CAREER KICKOFF STATISTICS

	KO	Yds.	Avg.	TB	OB
2022	15	934	62.3	4	1
2023	2	66	33.0	-	-
2024	-	-	-	-	-
Career	17	1,000	58.8	4	1

≻ SAHAYDAK'S CAREER HIGHS

Points Scored	
PATs Made	7; Kent State, 9/21/24
PATs Attempted	7; Kent State, 9/21/24
Field Goals Made	2; Bowling Green, 9/7/24
Field Goals Attempted	2; Three Times: Last Illinois, 9/28/24
Longest Field Goal	43 yards; Bowling Green, 9/7/24
Kickoffs	4; Ohio, 9/10/22
Kickoff Yards	240; Ohio, 9/10/22
Kickoff Average	



KADEN SAUNDERS **7**

Wide Receiver | 5-10 | 182 Redshirt Sophomore Columbus, Ohio/Westerville South Major: Journalism

➤ 2024 ➤ REDSHIRT SOPHOMORE SEASON

Awards: Earned Academic All-Big Ten honors.

Season: Has appeared in four games as a punt returner.

Kent State (9/21): Had a 23-yard punt return in the fourth quarter.

SAUNDERS' CAREER STATISTICS

	AttYds.	Avg.	TD	LG	RecYds.	Avg.	TD	LG
2022	-	-	-	-	2-21	10.5	-	13
2023	-	-	-	-	6-56	9.3	1	17
2024	-	-	-	-	-	-	-	-
Career	-	-	-	-	8-77	9.6	1	17

KR-Yds. Avg. TD LG PR-Yds. Avg. TD LG 2023 14-86 6.1 37 2024 4-25 6.3 23

SAUNDERS' CAREER RETURN STATISTICS

> SAUNDERS' CAREER HIGHS

Receptions	
	25; at Ohio State, 10/21/23
Receiving Touchdowns	1; at Ohio State, 10/21/23
Long Reception	17; at Ohio State, 10/21/23
Punt Returns	
Punt Return Yards	
Long Punt Return	



Career

JOEY SCHLAFFER 18

Tight End | 6-5 | 240 Redshirt Freshman Reading, Pa./Exeter Township Major: Division of Undergraduate Studies

➤ 2024 ➤ REDSHIRT FRESHMAN SEASON

Season: Has appeared in three games.



► 2024 ► JUNIOR SEASON

Awards: Postseason: Selected All-Big Ten honorable mention by the coaches and media...Earned Academic All-Big Ten honors.

Season: Has started 15 games at left tackle.

at West Virginia (8/31): Penn State gained 457 yards on 60 plays (7.6 yards per play)...The Nittany Lions threw for 235 yards and rushed for 222 yards, while not allowing a sack...PSU tallied eight runs of 10+ yards. Bowling Green (9/7): Penn State had nine plays of 20+ yards (five passes, four rushes)... PSU collected 438 total yards, throwing for 204 yards and rushing for 234 yards... The Nittany Lions had two 100-yard rushers (Nicholas Singleton - 119; Kaytron Allen - 101). Kent State (9/21): Penn State had a school record 718 yards of offense...The Nittany Lions had a school record 40 first downs...Penn State's 409 passing yards are the fifth highest total in school history. Illinois (9/28): Helped pave way for the offense to gain 239 yards on the ground with three rushing touchdowns...Kaytron Allen rushed for 102 yards and a touchdown, while Nicholas Singleton added 94 yards and a score. UCLA (10/5): Penn State totaled four plays of 20+ yards on offense...The Nittany Lions scored on a 16-play, 82-yard drive, covering 8:36 in the second quarter, PSU's longest drive by time since a 9:04 drive against Indiana in 2019. at USC (10/12): Tight end Tyler Warren set a Penn State and Big Ten tight end record with 224 receiving yards (on 17 catches)...Warren's 17 receptions are a Penn State record and tied an FBS tight end record...Penn State had six pass plays of 20+ yards...The Nittany Lions tallied 518 total yards and threw for 400 yards. at Wisconsin (10/26): Penn State tallied 419 total yards, while Drew Allar and Beau Pribula each threw a touchdown pass. Ohio State (11/2): The Nittany Lions recorded four plays of 20+ yards, including three passing and one rushing. Washington (11/9): Penn State gained 486 total yards, including 266 rushing and four touchdowns on the ground...Corey Smith had a 78-yard rush in the fourth quarter, PSU's longest offensive play this season...PSU did not allow a tackle for loss in the game. at Purdue (11/16): Penn State had eight plays of 20+ yards (6 passing, 2 rushing)... The Nittany Lions tallied 539 total yards, threw for 305 yards and gained 234 yards on the ground, without allowing a sack. at Minnesota (11/23): The Nittany Lions threw for 244 yards and helped Allar and Singleton to score on rushing touchdowns. Maryland (11/30): Helped the Nittany Lions to gain 412 total yards, incluidng 213 on the ground...PSU scored six touchdowns in the red zone and did not allow a sack. vs. Oregon (12/7): Penn State tallied eight plays of 20+ yards, including three passing and five rushing...The Nittany Lions gained 518 total yards, while Oregon entered the game allowing 283.8 total yards per game, good for seventh in the FBS...The Nittany Lions rushed for 292 yards, averaging 8.3 yards per carry, while Oregon entered the game allowing 112.3 rushing yards per game, which was



22nd in FBS...Allen (124) and Singleton (105) both rushed for over 100 yards in the same game for the second time in their career. **SMU (12/22):** Penn State rushed for 189 yards and three touchdowns in a controlling win over SMU, with Singleton (90, 1 TD) and Allen (70, 2 TD) accounting for 160 yards and all three rushing scores against the fourth-ranked run defense in the FBS entering the game (93.4 YPG)... Controlled the line of scrimmage as the Nittany Lions recorded a pair of 20-plus yard plays, including a 25-yard rushing touchdown by Allen...Penn State went a perfect two-for-two in red zone scoring opportunities. **vs. Boise State (12/31):** Penn State tallied five plays of 20+ yards...The Nittany Lions rushed for 216 rushing yards.

NICHOLAS SINGLETON 10



Running Back | 6-0 | 226 Junior Shillington, Pa./Governor Mifflin

Major: Recreation, Park and Tourism Management

CAREER NOTES & RECORDS

Career: *Rankings:* Has 2,828 career rushing yards, ranking 11th in Penn State history, 29 rushing touchdowns, good for seventh, 4,535 all-purpose yards, ranking fourth, and 38 total touchdowns, good for third. *Notable:* Owns eight career 100-yard rushing games...Has six career games with multiple rushing touchdowns...Has 22 career 20+ yard runs, 14 30+ yards, 12 40+ yards, five 50+ yards, two 60+ yards, two 70+ yards and one 80+ yards.

Season: Records Set: Posted a Penn State freshman record 12 rushing touchdowns...Singleton (1,061) and Kaytron Allen (867) became the first true freshman teammates in Big Ten history each with 700 or more rushing yards in a single season. **2024**: Reached 1,000 rushing yards in a season for the second time in his career, joining John Cappelletti (1972, 1973), Blair Thomas (1987, 1989), Curtis Enis (1996, 1997), Evan Royster (2008, 2009) and Saquon Barkley (2015, 2016, 2017) as Nittany Lions with multiple 1,000-yard rushing seasons...Singleton and Kaytron Allen became the first Nittany Lion duo to both rush for 1,000 yards in a season. **2022**: Became the 14th all-time Nittany Lion to rush for 1,000 yards in a season...Joined Saquon Barkley (1,076; 2015) and D.J. Dozier (1,002; 1983) as the only PSU freshmen to reach 1,000 rushing yards in a season....With five multi-touchdown run games, became one of seven Penn State running backs to have at least five in a single season, (5; 1902). Michiel (8; 1971), Barkley (7; 2017), Curtis Enis (6; 1997), Ki-Jana Carter (6; 1994), Larry Johnson (5; 2002) and Richie Anderson (5; 1922)...Singleton and Allen became the only Penn State duo to each rush for 850-plus yards in a season and one of three 800-plus rushing yard duos: 2022 (Singleton, 1,061; Allen, 867), 2013 (Zach Zwinak, 989; Bill Belton, 803), 2005 (Tony Hunt, 1,047; Michael Robinson, 806).

Game: *Records Set:* Posted 179 rushing yards against Ohio (9/10), a Penn State record for a Beaver Stadium debut. *2022:* Tallied 70- and 44-yard touchdown runs and an additional 48-yard rush against Ohio, becoming the first Nittany Lion with multiple 40-plus yard touchdown runs in a game and three 40-plus yard runs in a game since Larry Johnson at Indiana on Nov. 16, 2002.

Bowl: 2022: Scored on an 87-yard run in the third quarter against Utah (1/2), the third-longest run in Rose Bowl Game history and the longest in the Rose Bowl Game since 2012...The run marked Penn State's second-longest rush in a bowl game, only trailing Saquon Barkley's 92-yard touchdown run in the 2017 Fiesta Bowl...Tallied two rushing touchdowns in the Rose Bowl Game, tied for second in a PSU bowl game, while his 120 rushing yards were 10th.

► 2024 ► JUNIOR SEASON

Awards: Postseason: Voted All-Big Ten honorable mention by the coaches and media as a running back and a return specialist. *Midseason:* Tabbed Midseason All-American by the Reese's Senior Bowl. Preseason: Named to the Doak Walker Award, Maxwell Award, Paul Hornung Award and Walter Camp Player of the Year Award watch lists.

Season: Has appeared in 14 games, making 10 starts at running back...Has recorded 157 carries for 1,015 yards and nine touchdowns on the ground, adding 39 catches for 342 yards and five touchdowns... Ranks third in the FBS averaging 6.9 yards per carry on first down...Named the coaching staff's Offensive Player of the Game (vs. SMU - 12/22; vs. Boise State - 12/31).

at West Virginia (8/31): Toted the ball 13 times for 114 yards and a touchdown...Added one catch for 13 yards...He posted two 40-yard runs against the Mountaineers, with one resulting in a touchdown... Also returned three kicks for 56 yards, including a 20-yard long return, for a total of 183 all-purpose yards. **Bowling Green (9/7):** Posted 119 yards rushing on 13 carries with one touchdown, while also adding a receiving touchdown...Rushing touchdown came on a 41-yard rush late in the fourth quarter... Had two rushes of 20+ yards...Hauled in a 14-yard touchdown catch in the third quarter. **Kent State** (9/21): Rushed for 81 yards on 11 carries, averaging 7.4 yards, while adding two receptions for 22 yards and a 17-yard score. **Illinois (9/28):** Rushed for 94 yards on 16 carries, averaging 5.9 yards per rush... Added two receptions for 25 yards, including 23 yards after the catch...Posted a 20-yard kick return to total 139 all-purpose yards...Scored on a 4-yard run on the third quarter. **at USC (10/12):** Rushed for 26 yards, while adding four receptions for 39 yards and a touchdown...Scored on a 14-yard reception in the fourth quarter...Added a 22-yard kick return in the second quarter...Atded a 22-yard swith 49 rushing, 37 receiving and 33 on kick returns...Rushed for 49 yards on 12 carries...Added three catches for 37 yards, including a 6-yard touchdown grab in the second quarter... Had a 27-yard catch in the first quarter. **Ohio State (11/2):** Tied a career high with six receptions... Totaled 135 all-purpose yards, including 15 rushing, 54 receiving and 66 on kick returns. **Washington (11/9):** Gained 45 yards on seven carries, while adding three catches for 14 yards and a 22-yard kick return. **at Purdue (11/16):** Rushed for 40 yards on seven carries, including a 10-yard touchdown rush...Added two catches for 20 yards. **at Minnesota (11/23):** Rushed for 63 yards on 13 carries... Had a 12-yard touchdown run in the third quarter...Added six receptions for 37 yards. **Maryland (11/30):** Totaled 87 yards and a pair of touchdowns on 13 carries...Added three receptions for 17 yards... Kickstarted Penn State's unanswered point stretch with a 66-yard kick return on the Nittany Lions' first scoring drive. **Oregon (12/7):** Recorded 105 rushing yards on 10 carries, including a 22-yard scamper in the first quarter...Added 39 receiving yards and a touchdown on four catches, including a 22-yard scamper in the first quarter...Adde 90 rushing yards and a touchdown on 14 carries...Caught two passes for seven yards. **vs. Boise State (12/31):** Rushed for 87 yards and a touchdown on 12 carries, averaging 7.2 yards per rush...Scored on a 58-yard run in the fourth quarter.

SINGLETON'S CAREER STATISTICS

	AttYds.	Avg.	TD	LG	RecYds.	Avg.	TD	LG
2022	156-1,061	6.8	12	87	11-85	7.7	1	22
2023	171-752	4.4	8	24	26-308	11.8	2	53
2024	157-1015	6.5	9	58	39-342	8.8	5	27
Career	484-2,828	5.8	29	87	76-735	9.7	8	53

SINGLETON'S CAREER RETURN STATISTICS

	KR-Yds.	Avg.	TD	LG	PR-Yds.	Avg.	TD	LG
2022	14-349	24.9	1	100	-	-	-	-
2023	13-313	24.1	-	51	-			-
2024	13-310	23.8	-	25	-	-	-	-
Career	40-972	24.3	1	100	-	-	-	-

► SINGLETON'S CAREER HIGHS

Rushing Attempts	
Rushing Yards	
Longest Rush	
Receptions	
Receiving Yards	
Receiving Touchdowns	
Longest Reception	
Kick Return Yards	
Kick Return Touchdowns	1; at Rutgers, 11/19/22
Long Kick Return	
All-Purpose Yards	



COREY SMITH24Running Back | 5-10 | 189FreshmanMilwaukee, Wis./Catholic MemorialMajor: Division Of Undergraduate Studies

➤ 2024 ➤ FRESHMAN SEASON

Season: Has played in four games...Has 22 carries for 152 yards.

Washington (11/9): Made his collegiate debut...Rushed for 95 yards on five carries, including a 78yard rush in the fourth quarter...The 78-yard rush is PSU's longest offensive play this season. at Purdue (11/16): Gained 37 yards on eight carries with a long run of 13 yards. Maryland (11/30): Rushed five times for 14 yards with a long run of 12 yards...Recorded his first career reception. SMU (12/22): Tallied six yards on four carries.

SMITH'S CAREER STATISTICS

	AttYds.	Avg.	TD	LG	RecYds.	Avg.	TD	LG
2024	22-152	6.9	-	78	1-(-2)	(-2.0)	-	(-2)
Career	22-152	6.9	-	78	1-(-2)	(-2.0)	-	(-2)



> SMITH'S CAREER HIGHS						
Rushing Attempts						
Rushing Yards						
Longest Rush						
Receptions	1; Maryland, 11/30/24					



BLAISE SOKACH-MINNICK 35

Long Snapper | 6-3 | 219 Redshirt Sophomore West Pittston, Pa./Wyoming Area Major: Kinesiology

> 2024 > REDSHIRT SOPHOMORE SEASON

Season: Has appeared in one game.



ANTHONY SPECA 40 Linebacker | 6-1 | 230 Freshman Bridgeville, Pa./Pittsburgh Central Catholic Major: Division of Undergraduate Studies

> 2024 > FRESHMAN SEASON

Season: Has appeared in five games...Owns eight tackles (3 solo).

Kent State (9/21): Led the team with five tackles (2 solo) and added a QB hurry. Maryland (11/30): Tallied three tackles (1 solo).

SPECA'S CAREER STATISTICS

	UT-AT	TT	FF	FR	Ι	PBU	SACK	TFL
2024	3-5	8	-	-	-	-	-	-
Career	3-5	8	-	-	-	-	-	-

➤ SPECA'S CAREER HIGHS

Tackles

......5; Kent State, 9/21/24



JAKE SPENCER 83
Wide Receiver | 5-10 | 220

Redshirt Senior Gladwyne, Pa./Haverford School/Colgate Major: Communications Arts and Sciences

> 2024 > REDSHIRT SENIOR SEASON

Season: Has appeared in three games...Has one punt return this season.

SPENCER'S CAREER RETURN STATISTICS

	KR-Yds.	Avg.	TD	LG	PR-Yds.	Avg.	TD	LG
2024	-	-	-	-	- 1-2 2.0		-	2
Career	-	-	-	-	1-2	2.0	-	2

SPENCER'S CAREER HIGHS

Punt Returns	1; Kent State, 9/21/24
Punt Return Yards	2; Kent State, 9/21/24
Long Punt Return	2 yards; Kent State, 9/21/24



RILEY THOMPSON 95

Punter | 6-1 | 224

Junior

Melbourne, Australia/Haileybury/Deakin/Florida Atlantic Major: Labor and Human Resources

► CAREER NOTES & RECORDS

Career: Owns 59 career punts landing inside the 20-yard line and 20 inside the 10-yard line...Has just eight touchbacks in 157 career punts and 36 career kicks of 50+ yards...Currently holds a 44.41 punt average as a Nittany Lion,which ranks second all-time at Penn State.

Season: Finished with a punting average of 48.8 in 2023, good for second all-time in a single season at Penn State.

➤ 2024 ➤ JUNIOR SEASON

Awards: Weekly: Earned the Ray Guy Award Punter of the Week (Bowling Green - 9/7). Preseason: Named to the Ray Guy Award watch list.

Season: Has started 15 games as Penn State's punter...Owns 46 punts, averaging 42.9 yards per punt... Has dropped 15 punts inside the 20-yard line...Named coaching staff's Special Teams Player of the Game (vs. Boise State - 12/31).

at West Virginia (8/31): Punted four times for 176 yards, a 44.0 yards-per-punt average...Recorded a 49-vard long punt as his longest of the afternoon...Landed one punt inside the 20-vard line. **Bowling** Green (9/7): Blasted a 56-yard punt in the first quarter and finished the day averaging 47.0 yards on four punts...Landed a punt at the Bowling Green 19 in the fourth quarter and then dropped another at the Bowling Green 15 later in the fourth. Kent State (9/21): Had two punts for 71 yards. Illinois (9/28): Dropped a 48-yard punt at the Illinois 10. UCLA (10/5): Had three punts for 111 yards. at USC (10/12): Landed two punts inside the 20, a 45-yarder to the USC 11 in the first quarter and a 40-yard punt to the USC 18 in the second quarter. at Wisconsin (10/26): Averaged 43.8 yards on five punts... Landed two punts inside the 20 and blasted a 51-yard punt that was fielded at the Wisconsin 9. Ohio State (11/2): Hit four punts, averaging 42.8 yards per punt...Blasted a 50-yard punt and landed one punt inside the 20. at Purdue (11/16): Averaged 42.5 yards on four punts...Landed two punts inside the 20 and one inside the 10. at Minnesota (11/23): Dropped one punt inside the 20. Maryland (11/30): Punted four times, averaging 42.6 yards-per-boot...Landed one punt inside the 20. vs. Oregon (12/7): Punted twice for 94 yards, averaging 47.0 yards on the two kicks...Had a 49-yard punt to the Oregon 9 in the third quarter. SMU (12/22): Punted three times for 108 yards, including a long punt of 44 yards. vs. Boise State (12/31): Averaged 47.2 yards per punt on six punts...Blasted three punts of 50+ yards, including a 63-yarder...Landed a punt at the Boise State 9.

THOMPSON'S CAREER PUNTING STATISTICS

	Punts	Yards	Avg.	I-20	FC	50+	LG	BLK
2022*	61	2,770	45.4	26	14	15	71	-
2023	50	2,290	45.8	17	22	15	56	-
2024	46	1,973	42.9	16	28	6	63	1
Career	157	7,033	44.8	59	64	36	71	1

> THOMPSON'S CAREER HIGHS

Punt Attempts	
Punt Yards	
Punt Average	
Longest Punt	
* At Elorida Atlantic (2022)	

At Florida Atlantic (2022).



VABOUE **TOURE**

Safety | 6-1 | 212

Freshman Pleasantville, N.J./Irvington Major: Division of Undergraduate Studies

> 2024 > FRESHMAN SEASON

Season: Has appeared in five games...Owns six tackles and one pass breakup. UCLA (10/5): Tallied five tackles (2 solo). Maryland (11/30): Assisted on one tackle.



TOURE'S CAREER STATISTICS

	UT-AT	TT	FF	FR	I	PBU	SACK	TFL
2024	2-4	6	-	-	-	1	-	-
Career	2-4	6	-	-	-	1	-	-

ZION TRACY

> TOURE'S CAREER HIGHS

......5; UCLA, 10/5/241; Kent State, 9/21/24



Tackles

Pass Breakups

7

Cornerback | 5-11 | 181 Sophomore Hempstead, N.Y./St. Thomas More (Conn.) Major: Division of Undergraduate Studies

➤ 2024 ➤ SOPHOMORE SEASON

Season: Has appeared in 15 games, collecting 33 tackles (29 solo), one sack, two tackles for loss, two interceptions (one returned for a touchdown) and a pass breakup...Has 14 punt returns for 87 yards... Named coaching staff's Special Teams Player of the Game twice (Washington - 11/9; Purdue - 11/16).

at West Virginia (8/31): Posted a solo stop. Bowling Green (9/7): Assisted on a tackle. Kent State (9/21): Recorded one tackle. Illinois (9/28): Tallied two tackles (1 solo). UCLA (10/5): Collected two tackles (1 solo). at USC (10/12): Broke up a pass and made a solo tackle. at Wisconsin (10/26): Notched three solo tackles. Ohio State (11/2): Picked off a pass on Ohio State's opening drive and returned it 31 yards for a touchdown...Added two punt returns for 21 yards, including a 14-yard return. Washington (11/9): Recorded five solo tackles...Had an 8-yard punt return. at Purdue (11/16): Tallied four tackles, including three solo...Had three punt returns for 21 yards, including a 13-yard return. at Minnesota (11/23): Collected a solo tackle. Maryland (11/30): Tallied two solo tackles, including the first sack of his career. vs. Oregon (12/7): Recorded three solo stops, including a tackle for loss in the first quarter. SMU (12/22): Made four solo tackles...Tallied a quarterback hurry. vs. Boise State (12/31): Recorded three solo tackles...Intercepted a pass in the fourth quarter.

TRACY'S CAREER STATISTICS

	UT-AT	TT	FF	FR	I	PBU	SACK	TFL
2023	10-3	13	-	-	-	-	-	-
2024	29-4	33	-	-	2	1	1.0-12	2.0-17
Career	39-7	46	-	-	2	1	1.0-12	2.0-17

TRACY'S CAREER RETURN STATISTICS

	KR-Yds.	Avg.	TD	LG	PR-Yds.	Avg.	TD	LG
2024	-	-	-	-	14-87	6.2	-	14
Career	-	-	-	-	14-87	6.2	-	14

► TRACY'S CAREER HIGHS

Tackles for Loss	1.0; Twice: Last vs. Oregon, 12/7/24				
	1.0; Maryland, 11/30/24 1; Twice: Last vs. Boise State, 12/31/24				
Interceptions					
Pass Breakups	1; at USC, 10/12/24				
Punt Returns					
Punt Return Yards					
Long Punt Return					



AMIN VANOVER

Defensive End | 6-4 | 258 Senior Newark, N.J./St. Joseph's

Major: Rehabilitation and Human Services

> 2024 > SENIOR SEASON

Season: Has played in 15 games, making three starts...Has posted 20 tackles (9 solo), 4.5 tackles for loss, 3.5 sacks, one forced fumble and one pass breakup...Named coaching staff's Defensive Player of the Game (vs. Boise State - 12/31).

at West Virginia (8/31): Tallied a pair of tackles in the season opener. Kent State (9/21): Assisted on a tackle. UCLA (10/5): Assisted on a sack in the third quarter. Ohio State (11/2): Posted four tackles, including one solo. at Purdue (11/16): Notched a solo sack in the fourth quarter. Maryland (11/30): Posted two tackles, including a half-sack...Added a quarterback hurry. vs. Oregon (12/7): Assisted on a sack. SMU (12/22): Posted two tackles (1 solo). vs. Boise State (12/31): Finished the game with a career-high six tackles...Had two solo tackles for loss, including a solo sack...Forced a fumble in the second quarter.

VANOVER'S CAREER STATISTICS

	UT-AT	TT	FF	FR	I	PBU	SACK	TFL
2020	3-0	3	-	-	-	-	-	-
2021	2-2	4	-	-	-	-	-	1.0-7
2022	9-7	16	-	-	-	3	1.0-12	4.5-19
2023	3-3	6	1	-	-	-	1.5-10	1.5-10
2024	9-11	20	1	-	-	1	3.5-27	4.5-31
Career	26-23	49	2	-	-	4	6.0-49	9.5-53

> VANOVER'S CAREER HIGHS

Tackles	5; vs. Boise State, 12/31/24
Sacks	
Forced Fumbles	1; Twice: Last vs. Boise State, 12/31/23
Pass Breakups	



SMITH VILBERT

Defensive End | 6-6 | 282 Redshirt Senior + Monsey, N.Y./St. Joseph's (N.J.) Major: Media Studies

CAREER NOTES & RECORDS

Game: Recorded three sacks in the Outback Bowl vs. Arkansas (1/1/22), the most sacks by a Penn State player in a single game since Shaka Toney had three against Purdue in 2019.

Bowl: *Records Set:* Tallied three sacks against Arkansas in the Outback Bowl (1/1/22), setting the Penn State bowl record...The three sacks tied an Outback Bowl record, equaling the mark set by David Pollack (Georgia, 2005), Kalimba Edwards (South Carolina, 2001), Srecko Zizakovic (Ohio State, 1990) and Craig Ogletree (Auburn, 1990). *2021:* Tallied three tackles for loss in the Outback Bowl against Arkansas (1/1/22), tied for the fifth-most in Penn State bowl history...Recorded 17 sack yards in the Outback Bowl, tied for the third-most in a bowl game at Penn State and tied for the sixth-most tackle for loss yards.

> 2024 > REDSHIRT SENIOR [+] SEASON

Season: Has appeared in 15 games with 11 tackles (4 solo), 3.5 tackles for loss, 1.5 sacks, two forced fumbles, a fumble recovery, and a pass breakup.

at West Virginia (8/31): Recorded a strip sack in the fourth quarter, his first career forced fumble. Kent State (9/21): Assisted on one tackle. Illinois (9/28): Assisted on a sack...Made first career fumble recovery in fourth quarter, returning it 9 yards. at USC (10/12): Made two stops. at Wisconsin (10/26): Tallied two tackles, including a solo tackle for loss. Washington (11/9): Assisted on two tackles. vs. Oregon (12/7): Forced a fumble in the fourth quarter and was credited with a tackle for loss on the force. SMU (12/22): Assisted on one tackle and recorded a quarterback hurry.

VILBERT'S CAREER STATISTICS

2024

15

92

F

	UT-AT	TT	FF	FR	I	PBU	SACK	TFL		
2020	0-1	1	-	-	-	-	-	-		
2021	6-1	7	-	-	-	-	3.0-17	4.0-18		
2022	-	-	-	-	-	-	-	-		
2023	-	-	-	-	-	-	-	-		
2024	4-7	11	2	1	-	1	1.5-10	3.5-14		
Career	10-9	19	2	1	-	1	4.5-27	7.5-32		

> VILBERT'S CAREER HIGHS

Tackles	4; vs. Arkansas, 1/1/22
Tackles for Loss	
Sacks	
Pass Breakups	
Forced Fumbles	
Fumbles Recovered	

CAM WALLACE	26
Running Back 5-9 200 Redshirt Freshman	
Mount Vernon, Ga./Montgomery County	
Major: Division Of Undergraduate Studies	

> 2024 > REDSHIRT FRESHMAN SEASON

Season: Has played in three games...Has 18 carries for 63 yards and one touchdown.

at West Virginia (8/31): Gained 24 yards on nine carries with a long rush of 11 yards. Kent State (9/21): Rushed for 39 yards on nine carries, including a 1-yard score...Had a long rush of 13 yards.

WALLACE'S CAREER STATISTICS

	AttYds.	Avg.	TD	LG	RecYds.	Avg.	TD	LG
2024	18-63	3.5	1	13	-	-	-	-
Career	18-63 3.5 1		13 -		-	-	-	

> WALLACE'S CAREER HIGHS

Rushing Attempts	
Rushing Yards	
Rushing Touchdowns	
Longest Rush	, ,

Wide Receiver | 6-1 | 198 **Redshirt Junior**

HARRISON WALLACE III

Montgomery, Ala./Pike Road Major: Criminology

> 2024 > REDSHIRT JUNIOR SEASON

Awards: Postseason: Selected All-Big Ten honorable mention by the media.

Season: Has started 14 games at wide receiver, hauling in 46 receptions for 723 yards and four touchdowns.

at West Virginia (8/31): Caught five passes for a career high 117 yards and a pair of touchdowns, including a 50-yard score early in the second quarter and an 18-yard touchdown at the end of the first half. Kent State (9/21): Made three grabs for 29 yards, including a 16-yard reception. Illinois (9/28): Caught three passes for 38 yards, including a 20-yard grab. UCLA (10/5): Made three catches for 46 yards, including a 25-yard reception. at USC (10/12): Made a 25-yard grab in the third quarter and finished the game with three catches for 53 yards. at Wisconsin (10/26): Had a team-high 67 yards on five catches, making grabs of 17 and 18 yards. Ohio State (11/2): Recorded catches of 21 and 24 yards. Washington (11/9): Posted five catches for 84 yards, including grabs of 20 and 28 yards. at Purdue (11/16): Had two catches for 54 yards...Hauled in a 46-yard touchdown in the third quarter... Went over 1,000 career receiving yards. at Minnesota (11/23): Hauled in four catches for 46 yards. Oregon (12/7): Caught four passes for 59 yards and a touchdown. SMU (12/22): Caught four passes for 48 yards. vs. Boise State (12/31): Hauled in three catches for 37 yards, including a 20-yard grab.

WALLACE'S CAREER STATISTICS

	AttYds.	Avg.	TD	LG	RecYds.	Avg.	TD	LG
2022	-	-	-	-	19-273	14.4	1	48
2023	-	-	-	-	19-228	12.0	1	29
2024	-	-	-	-	46-723	15.7	4	50
Career	-	-	-	-	84-1,224	14.6	6	50

> WALLACE'S CAREER HIGHS

Receptions	
Receiving Yards	
Receiving Touchdowns	3
Longest Reception	





TYLER WARREN 44

Tight End | 6-6 | 261 Senior Mechanicsville, Va./Atlee Major: Telecommunications

► CAREER NOTES & RECORDS

Career: *Records Set:* Sits first among PSU tight ends with 25 total touchdowns (19 receiving, 6 rushing)...Holds PSU tight end records with 147 career receivings, 1,764 career receiving yards and 19 career receiving touchdowns...Ranks first among PSU tight ends with five career 100-yard receiving games. *NCAA Active Rankings:* Ranks third among FBS tight ends in career touchdown receptions (19), fifth in receptions (147), and fourth in receiving yards (1,764). *Rankings:* Sits fifth all-time at Penn State in touchdown receptions (19), ninth with 147 receptions and 16th with 1,764 career receiving yards. *Notable:* Has appeared in 55 career games, making 30 starts...Owns 147 career receptions for 1,764 yards and 19 touchdowns, while adding six rushing touchdowns and one passing touchdown... Owns 23 career receptions of 20-plus yards and has five100-yard games.

Season: 2024: Records Set: Holds PSU tight end season records with 98 receptions and 1,158 receiving yards and a Big Ten tight end season record with the 98 receptions and 1,158 receiving yards...Ranks first in a season at PSU with 98 receptions and third with 1,158 receiving yards. Notable: Since at least 1956, is only Big Ten tight end with 4+ rushing touchdowns in a season. 2023: Posted seven receiving touchdowns, tied for third in a single season among Penn State tight ends.

Game: *Records Set:* Set a Penn State and Big Ten tight end record with 224 receiving yards at USC (10/12/24)...The 17 catches against the Trojans were a Penn State overall record, bettering DaeSean Hamilton's 14 receptions against Ohio State in 2014, and tied an FBS and Big Ten tight end record, set by New Mexico's Emilio Vallev in 1967 and equaled by Northwestern's Joe Harvey in 1982...Posted 146 receiving yards against Bowling Green (9/7/24), setting a Penn State tight end record in a game at the time. *2024:* With the 17-catch, 224-yard performance at USC (10/12), joined Northwestern's Jon Harvey (208 yards vs. Michigan, 1982) as the only Big Ten tight ends to go over 200 receiving yards in a game.... The 17 receptions are tied with Harvey for fourth-most in a game by a Big Ten player (17 vs. Michigan in 1982)....The 224 receiving yards are the second-most by a Penn State player, trailing only Jahan Dotson's 242 yards at Maryland in 2021. *2023:* Had 127 yards against Ole Miss (12/30), Penn State's first tight end with 100+ receiving yards in a game since Pat Freiermuth's 113 yards at Nebraska in 2020.

Bowl: 2023: In the Chick-fil-A Peach Bowl vs. Ole Miss (12/30), posted 127 yards receiving, a Penn State bowl record by a tight end, topping Andrew Quarless' 88 yards vs. LSU in the 2010 Capital One Bowl.

> 2024 > SENIOR SEASON

Awards: Postseason: Earned Fiesta Bowl Offensive Player of the Game honors...Won the John Mackey Award...Finished seventh in the Heisman Trophy voting...Earned first-team All-American honors from the FWAA and The Sporting News...Named a second-team All-American by the Walter Camp Football Foundation, the AFCA and Associated Press...Earned Kwalick-Clark Big Ten Tight End of the Year Award... Voted All-Big Ten first team by the coaches and media. *Midseason:* Named a finalist for the Mackey Award...Tabbed A finalist for the Paul Hornung Award...Named a semifinalist for the Walter Camp Player of the Year...Tabbed Midseason All-American by the Associated Press (1st team), CBS Sports (1st), Pro Football Focus (1st), The Athletic (1st) and the Rese's Senior Bowl...Added to the Biletnikoff Award watch list. Named Big Ten Offensive Player of the Week (Purdue, 11/16)...Earned Associated Press National Player of the Week, Maxruell Football Club Player of the Wack, Hornung Award Player of the Week and Big Ten Co-Offensive Player of the Week (USC, 10/12)...Earned the Mackey Award Tight End of the Week twice (Bowling Green, 9/7; USC, 10/12). *Preseason:* Named to the Mackey Award watch list.

Season: Has started 15 games at tight end, recording 98 receptions for 1,158 yards and eight touchdowns, while adding 197 rushing yards, four rushing touchdowns and a passing touchdown... Currently has a 31-game reception streak and has at least one 14-yard catch in each of his last 21 games...Named the coaching staff's Offensive Player of the Game five times (Bowling Green - 9/7; USC - 10/12; Purdue - 11/16; Minnesota - 11/23; Maryland - 11/30; vs. Boise State - 12/31).

at West Virginia (8/31): Made three catches for 30 yards, including a 19-yard touchdown reception. Bowling Green (9/7): Posted 146 yards on eight receptions...Hauled in catches of 22 and 30 yards in the second quarter...Added receptions of 29 and 23 yards in the third quarter. Kent State (9/21): Caught five passes for 50 yards and a touchdown...Added a 17-yard touchdown pass to Nicholas Singleton and a 16-yard rush...Became PSU's first non-0B with a passing and receiving touchdown in the same game since KeAndre Lambert-Smith against Michigan State in 2022. Illinois (9/28): Made four catches for 34 yards...Had two carries for 13 yards, including a 3-yard touchdown. UCLA (10/5): Hauled in three catches for 29 yards, including a 5-yard touchdown...Added a 5-yard rush...Scored his 17th career total touchdown to set a Penn State tight end record. at USC (10/12): Caught a career-high 17 passes for a career-high 224 yards and one touchdown...Had five receptions of 20+ yards and 136 yards against Bowling Green...The touchdown came on a play early in the third quarter where he snapped the ball and then caught the ball for a 32-yard score. at Wisconsin (10/26): Tallied a team-high seven catches for 46 yards. Ohio State (11/2): Posted 94 all-purpose yards...Caught four passes for 47 yards, including a 31-yard grab...Added three carries for 47 yards, including a career-long 33-yard rush. Washington (11/9): Caught eight passes for 75 yards, including 57 yards after the catch...Made a 21yard grab in the second quarter...Scored on a pair of 2-yard rushes in the second quarter. **at Purdue** (9/16): Tallied eight receptions for 127 yards and a touchdown, while adding three rushes for 63 yards and a score...Hauled in a 15-yard touchdown grab in the first quarter...Scored on a career-long 48-yard run in the third quarter...Gained a first down on all three rushing attempts. **at Minnesota (11/23)**: Caught eight passes for 102 yards...Had a 28-yard grab in the second quarter. **Maryland (11/30)**: Hauled in six receptions for 68 yards, including a 7-yard touchdown...Added a 29-yard rush and a 9-yard completion. **vs. Oregon (12/7)**: Posted seven receptions for 84 yards. **SMU (12/22)**: Caught four passes for 33 yards...Added six yards rushing. **vs. Boise State (12/31)**: Caught six passes for 63 yards...Had touchdown receptions of 11 and 13 yards.

WARREN'S CAREER STATISTICS

	AttYds.	Avg.	TD	LG	RecYds.	Avg.	TD	LG
2021	6-6	1.0	2	3	5-61	12.2	1	29
2022	-	-	-	-	10-123	12.3	3	38
2023	-	-	-	-	34-422	12.4	7	75
2024	24-197	8.2	4	48	98-1,158	11.8	8	38
Career	30-203	6.8	6	48	147-1,764	12.0	19	75

► WARREN'S CAREER HIGHS

Receptions	
Receiving Yards	
Receiving Touchdowns	2; Twice: Last vs. Boise State, 12/31/24
Longest Reception	75 yards; vs. Ole Miss, 12/30/23
Rushing Attempts	
Rushing Yards	
Rushing Touchdowns	
Pass Completions	
Pass Attempts	
Passing Yards	
-	1; Kent State, 9/21/24
Longest Pass	



ELLIOT WASHINGTON II 9

Cornerback | 5-11 | 194 Sophomore Venice, Fla./Venice Major: Division of Undergraduate Studies

➤ 2024 ➤ SOPHOMORE SEASON

Season: Has played in 13 games, making one start...Owns 23 tackles, a half-tackle for loss, one interception and six pass breakups.

at West Virginia (8/31): Hauled in his first career interception...Made a solo tackle. Bowling Green (9/7): Broke up a pass. Kent State (9/21): Made his first career start. Illinois (9/28): Posted two tackles and added a pass breakup. UCLA (10/5): Assisted on one tackle. at USC (10/12): Posted two solo tackles and added a pass breakup. at Wisconsin (10/26): Made a career-high five stops, all solo, and broke up a pass. Ohio State (11/2): Recorded three tackles (one solo) and a half-tackle for loss... Added a pass breakup. Washington (11/9): Tallied five tackles, including three solo stops. Oregon (12/7): Made a solo stop. SMU (12/22): Made a solo tackle. vs. Boise State (12/31): Secured two tackles and a pass breakup.



WASHINGTON'S CAREER STATISTICS

	UT-AT	TT	FF	FR	I	PBU	SACK	TFL
2023	6-3	9	-	-	-	-	-	1.0-1
2024	16-7	23	-	-	1	6	-	0.5-1
Career	22-10	32	-	-	1	6	-	1.5-2

> WASHINGTON'S CAREER HIGHS

Tackles	
Tackles for Loss	
Interceptions	1; at West Virginia, 8/31/24
Pass Breakups	1; Six Times: Last vs. Boise State, 12/31/24



ZAKEE WHEATLEY

6

Safety | 6-2 | 200 Redshirt Junior Crofton, Md./Archbishop Spalding Major: Telecommunications

➤ 2024 ➤ REDSHIRT JUNIOR SEASON

Awards: Postseason: Selected Fiesta Bowl Defensive Player of the Game...Voted All-Big Ten honorable mention by the media.

Season: Has made 15 starts at safety...Owns 80 tackles (49 solo), 1.5 tackles for loss, two interceptions, a forced fumble, two fumble recoveries, and four pass breakups...Named coaching staff's Defensive Player of the Game (vs. Boise State - 12/31).

at West Virginia (8/31): Made four tackles (3 solo)...Added a tackle for loss. Bowling Green (9/7): Picked off a pass in the fourth quarter...Recorded five tackles in the first half and finished the game with six stops...Added a pass breakup. Kent State (9/21): Notched one tackle and a pass breakup. Illinois (9/28): Made five stops (3 solo). UCLA (10/5): Recorded seven tackles, including five in the first half...Notched a solo tackle for loss in the first quarter. at USC (10/12): Made four tackles (3 solo). at Wisconsin (10/26): Posted a career-high 10 tackles, including eight solo...Had five stops in each half. Ohio State (11/2): Recorded nine tackles, including eight solo...Forced a fumble at the 2-yard line to prevent a touchdown in the second quarter. Washington (11/9): Made six tackles, including five solo. at Purdue (11/16): Registered two solo tackles. at Minnesota (11/23): Collected four tackles... Recovered a fumble in the fourth quarter, his first career recovery. Maryland (11/30): Assisted on two tackles. Oregon (12/7): Amassed nine total tackles (4 solo). SMU (12/22): Posted seven tackles (3 solo)...Broke up a pass. vs. Boise State (12/31): Tallied three tackles...Recovered a fumble in the first quarter...Intercepted a pass and returned it 28 yards in the fourth quarter.

WHEATLEY'S CAREER STATISTICS

	UT-AT	TT	FF	FR	1	PBU	SACK	TFL
2021	1-1	2			•			
2021	1-1	Z	-	-	-	-	-	-
2022	21-6	27	1	-	2	1	-	-
2023	14-10	24	-	-	-	-	-	0.5-1
2024	49-31	80	1	2	2	4	-	1.5-2
Career	85-48	133	2	2	4	5	-	2.0-3

► WHEATLEY'S CAREER HIGHS

Tackles	
Tackles for Loss	1; UCLA, 10/5/24
Forced Fumbles	1; Twice: Last Ohio State, 11/2/24
Fumble Recoveries	1; Twice: Last vs. Boise State, 12/31/24
Interceptions	1; Four Times: Last vs. Boise State, 12/31/24
Pass Breakups	1; Five Times: Last SMU, 12/22/24



J'VEN WILLIAMS

Offensive Line | 6-5 | 310 Redshirt Freshman Reading, Pa./Wyomissing Major: Division of Undergraduate Studies

> 2024 > REDSHIRT FRESHMAN SEASON

Season: Has appeared in 15 games, primarily on special teams.

Kent State (9/21): Saw significant action on the offensive line...Penn State had a school record 718 yards of offense...The Nittany Lions had a school record 40 first downs...Penn State's 409 passing yards are the fifth highest total in school history. **at Purdue (11/16):** Penn State had eight plays of 20+ yards (6 passing, 2 rushing)... The Nittany Lions tallied 539 total yards, threw for 305 yards and gained 234 yards on the ground, without allowing a sack.



KEVIN **WINSTON JR.**

7

Safety | 6-2 | 208 Junior Columbia, Md./DeMatha Catholic Major: Media Studies

> 2024 > JUNIOR SEASON

Awards: Weekly: Tabbed the Chuck Bednarik Award Defensive Player of the Week (West Virginia - 8/31)...Named the Big Ten Defensive Player of the Week (West Virginia - 8/31). Preseason: Named to the Chuck Bednarik Award watch list.

Season: Has started two games at safety, making 13 tackles (8 solo) to go along with a forced fumble... Voted a team captain.

at West Virginia (8/31): Tied his career high with 12 tackles (7 solo) to go along with a forced fumble. Bowling Green (9/7): Posted a solo tackle.

WINSTON'S CAREER STATISTICS

	UT-AT	TT	FF	FR	I	PBU	SACK	TFL
2022	11-5	16	-	-	-	-	-	1.0-3
2023	34-27	61	-	2	1	5	-	2.5-5
2024	8-5	13	1	-	-	-	-	-
Career	53-37	90	1	2	1	5	-	3.5-8

> WINSTON'S CAREER HIGHS

Tackles	
Forced Fumbles	1; at West Virginia, 8/31/24
Fumble Recoveries	
Interceptions	1; Rutgers, 11/18/23
Pass Breakups	





SAL **WORMLEY**

77

Offensive Line | 6-3 | 327 Redshirt Senior + Newark, N.J./Smyrna (Del.) Major: African American Studies

> 2024 > REDSHIRT SENIOR (+) SEASON

Awards: Postseason: Voted All-Big Ten third team by the media and honorable mention by the coaches. Preseason: Named to the Outland Trophy watch list.

Season: Has started 15 games at right guard.

at West Virginia (8/31): Penn State gained 457 yards on 60 plays (7.6 yards per play)...The Nittany Lions threw for 235 yards and rushed for 222 yards, while not allowing a sack...PSU tallied eight runs of 10+ yards. Bowling Green (9/7): Penn State had nine plays of 20+ yards (five passes, four rushes)... PSU collected 438 total yards, throwing for 204 yards and rushing for 234 yards... The Nittany Lions had two 100-yard rushers (Nicholas Singleton - 119; Kaytron Allen - 101). Kent State (9/21): Penn State had a school record 718 yards of offense...The Nittany Lions had a school record 40 first downs...Penn State's 409 passing yards are the fifth highest total in school history. Illinois (9/28): Helped pave way for the offense to gain 239 yards on the ground with three rushing touchdowns...Kaytron Allen rushed for 102 yards and a touchdown, while Nicholas Singleton added 94 yards and a score. UCLA (10/5): Penn State totaled four plays of 20+ yards on offense...The Nittany Lions scored on a 16-play, 82-yard drive, covering 8:36 in the second guarter, PSU's longest drive by time since a 9:04 drive against Indiana in 2019. at USC (10/12): Tight end Tyler Warren set a Penn State and Big Ten tight end record with 224 receiving yards (on 17 catches)...Warren's 17 receptions are a Penn State record and tied an FBS tight end record...Penn State had six pass plays of 20+ yards...The Nittany Lions tallied 518 total yards and threw for 400 yards. at Wisconsin (10/26): Penn State tallied 419 total yards, while Drew Allar and Beau Pribula each threw a touchdown pass. Ohio State (11/2): The Nittany Lions recorded four plays of 20+ yards, including three passing and one rushing. Washington (11/9): Penn State gained 486 total yards, including 266 rushing and four touchdowns on the ground...Corey Smith had a 78-yard rush in the fourth guarter, PSU's longest offensive play this season...PSU did not allow a tackle for loss in the game. at Purdue (11/16): Penn State had eight plays of 20+ yards (6 passing, 2 rushing)... The Nittany Lions tallied 539 total yards, threw for 305 yards and gained 234 yards on the ground, without allowing a sack. at Minnesota (11/23): The Nittany Lions threw for 244 yards and helped Allar and Singleton to score on rushing touchdowns. Maryland (11/30): Helped the Nittany Lions to gain 412 total yards, incluidng 213 on the ground...PSU scored six touchdowns in the red zone and did not allow a sack. vs. Oregon (12/7): Penn State tallied eight plays of 20+ yards, including three passing and five rushing...The Nittany Lions gained 518 total yards, while Oregon entered the game allowing 283.8 total yards per game, good for seventh in the FBS...The Nittany Lions rushed for 292 yards, averaging 8.3 yards per carry, while Oregon entered the game allowing 112.3 rushing yards per game, which was 22nd in FBS...Allen (124) and Singleton (105) both rushed for over 100 yards in the same game for the second time in their career. SMU (12/22): Penn State rushed for 189 yards and three touchdowns in a controlling win over SMU, with Singleton (90, 1TD) and Allen (70, 2TD) accounting for 160 yards and all three rushing scores against the fourth-ranked run defense in the FBS entering the game (93.4 YPG)... Controlled the line of scrimmage as the Nittany Lions recorded a pair of 20-plus yard plays, including a 25-yard rushing touchdown by Allen...Penn State went a perfect two-for-two in red zone scoring opportunities. vs. Boise State (12/31): Penn State tallied five plays of 20+ yards...The Nittany Lions rushed for 216 rushing yards.



KENNY **WOSELEY JR.**

Cornerback | 5-10 | 167 Freshman Philadelphia, Pa./Imhotep Charter Major: Division of Undergraduate Studies

> 2024 > TRUE FRESHMAN SEASON

Season: Has appeared in four games.

at Purdue (11/16): Made first career tackle...Finished game with three solo stops. Maryland (11/30): Assisted on two tackles.

WOSELEY'S CAREER STATISTICS

	UT-AT	TT	FF	FR	- I	PBU	SACK	TFL
2024	3-2	5	-	-	-	-	-	-
Career	3-2	5	-	-	-	-	-	-

WINSTON YATES

> WOSELEY'S CAREER HIGHS

...3; at Purdue, 11/16/24

22



Tackles

2024

Linebacker | 6-2 | 223 Redshirt Freshman Moorestown, N.J./Paul VI Major: Division of Undergraduate Studies

> 2024 > REDSHIRT FRESHMAN SEASON

Season: Has appeared in one game.

2024 RESULTS & STATISTICS

Team Results

	Date	Opponent		Score	Att.
	08/31/2024	at West Virginia	w	34-12	62084
	09/07/2024	Bowling Green	w	34-27	103861
	09/21/2024	Kent St.	w	56-0	109526
*	09/28/2024	Illinois	w	21-7	109911
*	10/05/2024	UCLA	w	27-11	110047
*	10/12/2024	at Southern California	Wot1	33-30	75250
*	10/26/2024	at Wisconsin	w	28-13	76403
*	11/02/2024	Ohio St.	L	13-20	111030
*	11/09/2024	Washington	w	35-6	110233
*	11/16/2024	at Purdue	w	49-10	58346
*	11/23/2024	at Minnesota	w	26-25	44266
*	11/30/2024	Maryland	w	44-7	104044
	12/07/2024	vs Oregon	L	37-45	67469
	12/21/2024	SMU	w	38-10	106013
	12/31/2024	vs Boise St.	w	31-14	63854

Rushing

Player	gp	att	gain	loss	net	avg	td	lg	avg/g
Kaytron Allen	15	201	1061	35	1026	5.1	8	32	68.4
Nicholas Singleton	14	157	1029	14	1015	6.5	9	58	72.5
Drew Allar	15	90	421	136	285	3.2	6	22	19.0
Beau Pribula	13	38	260	18	242	6.4	4	49	18.6
Tyler Warren	15	24	197	0	197	8.2	4	48	13.1
Corey Smith	4	22	163	11	152	6.9	0	78	38.0
Cam Wallace	3	18	66	3	63	3.5	1	13	21.0
Quinton Martin	6	13	36	4	32	2.5	0	10	5.3
Luke Reynolds	15	1	32	0	32	32.0	0	32	2.1
Liam Clifford	15	1	12	0	12	12.0	0	12	0.8
Omari Evans	15	1	1	0	1	1.0	0	1	0.1
Tyseer Denmark	3	1	0	4	-4	-4.0	0	0	-1.3
Team	15	6	0	20	-20	-3.3	0	0	-1.3
Total	15	573	3278	245	3033	5.3	32	78	202.2
Opponents	15	492	1975	462	1513	3.1	8	75	100.9

Passing

Player	gp	effic	comp-att-int	pct	yds	td	lg	avg/g
Drew Allar	15	157.2	250-371-7	67.4	3192	24	59	212.8
Beau Pribula	13	181.7	26-35-1	74.3	275	5	24	21.2
Tyler Warren	15	154.0	3-6-0	50.0	35	1	17	2.3
Ethan Grunkemeyer	1	-12.2	1-2-1	50.0	9	0	9	9.0
Total	15	158.4	280-414-9	67.6	3511	30	59	234.1
Opponents	15	117.3	264-444-18	59.5	2819	17	53	187.9

Receiving

Player	an	no.	vds	avg	td	lg	2)/0/0
Player	gp	no.	yus	avy	ιu	ig	avg/g
Tyler Warren	15	98	1158	11.8	8	38	77.2
Harrison Wallace III	14	46	723	15.7	4	50	51.6
Nicholas Singleton	14	39	342	8.8	5	27	24.4
Omari Evans	15	21	415	19.8	5	59	27.7
Liam Clifford	15	18	286	15.9	1	57	19.1
Kaytron Allen	15	17	147	8.6	2	20	9.8
Julian Fleming	15	14	176	12.6	1	39	11.7
Khalil Dinkins	14	12	101	8.4	2	23	7.2
Luke Reynolds	15	8	104	13.0	1	24	6.9
Quinton Martin	6	3	18	6.0	0	7	3.0
Tyseer Denmark	3	2	28	14.0	1	15	9.3
Anthony Ivey	11	1	15	15.0	0	15	1.4
Corey Smith	4	1	-2	-2.0	0	0	-0.5
Total	15	280	3511	12.5	30	59	234.1
Opponents	15	264	2819	10.7	17	53	187.9

2024 PENN STATE FOOTBALL 77

Game Records

	Game Records				
•	Record	Overall	Home	Away	Neutral
	ALL GAMES	13-2	7-1	5-0	1-1
	CONFERENCE	8-1	4-1	4-0	0-0
	NON-CONFERENCE	5-1	3-0	1-0	1-1

Team Statistics

	PSU	OPP
First Downs	347	259
Rushing	157	105
Passing	170	130
Penalty	20	24
Rushing Yardage	3033	1513
Rushing attempts	573	492
Average per rush	5.3	3.1
Average per game	202.2	100.9
TDs Rushing	32	8
Passing Yardage	3511	2819
Comp-Att-Int	280-414-9	264-444-18
Average per pass	8.5	6.3
Average per catch	12.5	10.7
Average per game	234.1	187.9
TDs Passing	30	17
Total offense	6544	4332
Average per play	6.6	4.6
Average per game	436.3	288.8
Kick returns: #-Yards	17-361	26-496
Punt returns: #-Yards	22-136	9-70
Int returns: #-Yards	18-310	9-117
Fumbles-Lost	12-5	15-6
Penalties-Yards	80-760	66-512
Punts-Avg	48-41.7	69-43.6
Time of possession / game	30:24	29:36
3rd-down conversion	86/183	70/201
4th-down conversion	16/23	15/27
PAT-attempts	(62-63) 98%	(23-23) 100%
2-point conversion-attempts	(0-2) 0%	(1-2) 50%

Interceptions

Player	no.	yds	avg	td	lg
Jaylen Reed	3	50	16.7	1	22
Dominic DeLuca	3	66	22.0	1	29
Tony Rojas	3	59	19.7	1	59
Zakee Wheatley	2	28	14.0	0	28
Zion Tracy	2	31	15.5	1	31
Tyrece Mills	1	2	2.0	0	2
Audavion Collins	1	0	0.0	0	0
AJ Harris	1	20	20.0	0	20
Elliot Washington II	1	0	0.0	0	0
Dejuan Lane	1	54	54.0	0	54
Total	18	310	17.2	4	59
Opponents	9	117	13.0	0	42

2024 RESULTS & STATISTICS

Field Goals									
Player	fg	pct.	01-19	20-29	30-39	40-49	50-99	lg	blk
Ryan Barker	14-17	82.4	0-0	3-3	5-5	6-8	0-1	49	1
Sander Sahaydak	2-5	40.0	0-0	1-1	0-0	1-4	0-0	43	0
Opponents	20-27	74.1	0-0	5-5	8-9	6-12	1-1	50	0

				PAT					
Player	td	fg	kick	rush	rcv	pass	dxp	saf	pts
Ryan Barker	-	14-17	45-46	-	-	-	-	-	87
Nicholas Singleton	14	-	-	-	-	-	-	-	84
Tyler Warren	12	-	-	-	-	-	-	-	72
Kaytron Allen	10	-	-	-	-	-	-	-	60
Drew Allar	6	-	-	-	-	-	-	-	36
Omari Evans	5	-	-	-	-	-	-	-	30
Harrison Wallace III	4	-	-	-	-	-	-	-	24
Beau Pribula	4	-	-	-	-	-	-	-	24
Sander Sahaydak	-	2-5	17-17	-	-	-	-	-	23
Khalil Dinkins	2	-	-	-	-	-	-	-	12
Julian Fleming	1	-	-	-	-	-	-	-	6
Jaylen Reed	1	-	-	-	-	-	-	-	6
Dominic DeLuca	1	-	-	-	-	-	-	-	6
Liam Clifford	1	-	-	-	-	-	-	-	6
Zion Tracy	1	-	-	-	-	-	-	-	6
Tony Rojas	1	-	-	-	-	-	-	-	6
Cam Wallace	1	-	-	-	-	-	-	-	6
Tyseer Denmark	1	-	-	-	-	-	-	-	6
Luke Reynolds	1	-	-	-	-	-	-	-	6
Total	66	16-22	62-63	0	0	0	0	0	506
Opponents	25	20-27	23-23	0	1	1	1	0	237

Score by Periods

Team	1st	2nd	3rd	4th	ОТ	тот
Penn St.	89	188	107	119	3	506
Opponents	62	89	32	54	0	237

FG Sequence

Team Name	Penn St.	Opponents
West Virginia	47	(38),(39)
Bowling Green	(43),(28)	(33),(42)
Illinois	40,40	45
UCLA	(25),(40)	(25)
Southern California	(34),(33),(20),(36)	(45),(47),(39),45
Ohio St.	(29),(44)	(46),(39)
Washington	44	45,(24),(35)
Minnesota	(45),(32)	(48),(42),(26)
Maryland	(49),53	
Oregon	(33),40	(32)
SMU	(40)	(28),42
Boise St.	(40)	45,38
Wisconsin		(50),(32)
Purdue		(22),49

Kickoffs

Player	no.	yds	avg	tb	ob	retn	net	ydln
Gabe Nwosu	93	5898	63.4	57	3			
Ryan Barker	1	61	61.0	0	0			
Total	94	5959	63.4	57	3	26	40.2	24
Opponents	57	3583	62.9	38	1	18	39.5	25

In Ha	Punting						1				:20	_	0+	L.II.
blk	Player	no.	yds	i	av	g	lg		-	fc	i20	-	0+	blk
1	Riley Thompson Tyler Warren	46	1973 16		42.9 16.0		63 16	3	26 0		16 0	6 0		0 0
0	Team	1	10		16.0		0	0	0		0	0		1
U	Total	48	2003		41.7		63	3	26		16	6		1
	Opponents	69	3009		43.6		63	1	29		26	12	2	0
	opponente												-	
pts	Punt Returns			,										
87	Player			-	no.		yds		a١	/g		td		lg
84	Zion Tracy			14		87			6.2		0		14	
72	Kaden Saunders			4		25			6.3		0		23	
60	Tyseer Denmark			2		16			8.0		0		16	
36	Liam Clifford Jake Spencer			1		6			6.0 2.0		0		6 2	
30 24	Total			22		13	<i>c</i>		2.0 6.2		0		223	
24	Opponents			9		70		1	0.2 7.8		0		19	
23	opponents			5		1.0								
12	Kick Returns													
6	Player				no.		yds		a	vg		td		lg
6	Nicholas Singleton			13	3	31	0		23.8			0	66	
6	Kaytron Allen			1		4			4.0			0	4	
6	Omari Evans			1		15			15.0			0	15	
6	Andrew Rappleyea			1		5		-	5.0			0	5	
6	Quinton Martin			1	-	27			27.0			0	27	
6	Total			1		36			21.2			0	66	
6	Opponents			2	U	49	0		19.1			0	41	
6 506	All Purpose													
237	Player	g	rus	h	rcv		pr	k	r	ir	to	tal	a١	/g/g
237	Nicholas Singleton	14	1015		342	()	310	0		166	7	119	.1
	Tyler Warren	15	197		1158	()	0	0		135	5	90.3	3
тот	Kaytron Allen	15	1026		147	(4	0		117	7	78.5	
506	Harrison Wallace III	14	0		723	(0	0		723		51.6	
237	Omari Evans	15	1		415	(15	0		431		28.7	
	Liam Clifford	15	12		286	e		0	0		304		20.3	
	Drew Allar Beau Pribula	15 13	285 242		0 0	(0 0	0		285 242		19.0 18.6	
	Julian Fleming	15	0		0 176	(0	0		176		10.0	
	Corey Smith	4	152		-2	(0	0		150		37.5	
	Luke Reynolds	15	32		104	(0	0		136		9.1	,
	Zion Tracy	15	0		0		37	0	31		118		7.9	
	Khalil Dinkins	14	0		101	()	0	0		101		7.2	
	Quinton Martin	6	32		18	()	27	0		77		12.8	3
	Dominic DeLuca	14	0		0	(0	66	j	66		4.7	
	Cam Wallace	3	63		0	(0	0		63		21.0)
	Tony Rojas	15	0		0	(0	59		59		3.9	
	Dejuan Lane	15	0		0	(0	54		54		3.6	
	Jaylen Reed	15	0		0	(0	50)	50		3.3	
	Tyseer Denmark Zakee Wheatley	3 15	-4		28 0		16)	0 0	0 28	2	40 28		13.3 1.9	,
	Kaden Saunders	4	0		0		25	0	0	,	20 25		6.3	
	Al Harris	15	0		0)	0	20)	20		1.3	
	Anthony Ivey	11	0		15)	0	0		15		1.4	
	Andrew Rappleyea	1	0		0	(5	0		5		5.0	
	Tyrece Mills	13	0		0	()	0	2		2		0.2	
	Jake Spencer	3	0		0	2		0	0		2		0.7	
	Total	15	3033		3511		136	361			735		490	
	Opponents	15	1513	3	2819	7	70	496	5 11	17	501	5	334	.3
	Total Offense													
	Player		g	p	lays	r	ush		pass		total		av	g/g
	Drew Allar		15	461	-	285			92	_	.77		231.8	
	Kaytron Allen		15	201	1	102	6	0		10	26	e	58.4	
	Nicholas Singleton		14	157	7	101	.5	0		10	15	7	2.5	
	Beau Pribula		13	73		242		27		51			89.8	
	Tyler Warren	n e tin	15	30		197		35		23		-	15.5	
	Corey Smith		4	22		152		0		15			38.0	
	Cam Wallace		3	18		63		0		63			21.0	
	Quinton Martin		6	13		32		0		32			5.3	
	Luke Reynolds		15	1		32		0		32			2.1	
	Liam Clifford Ethan Grunkemeyer		15 1	1 2		12 0		0 9		12 9).8).0	
	Omari Evans		15	1		1		0		9).1	
	Tyseer Denmark		3	1		-4		0		-4			1.3	
	Total		15	98	7	303	33		511		44		136.3	3
		oponents		100										

2024 RESULTS & STATISTICS

2024 PENN STATE FOOTBALL 79

Team Defense

				Ta	ackles		Sacks	Pass	defense		Fumbl	es	blko	d
##	Player	gp	ua	а	tot	tfl/yds	no-yds	int-yds	brup	qbh	fr-yds	ff	kick	saf
1	Jaylen Reed	15	47	45	92	6-44	2.5-29	3-50	3	1	1-0	1		
41	Kobe King	15	49	39	88	8.5-22	3-11		1	1		1		
6	Zakee Wheatley	15	49	31	80	1.5-2		2-28	4		2-0	1		
11	Abdul Carter	15	40	23	63	21.5-115	11-81		3	8		2		
13	Tony Rojas	15	34	22	56	6-13	1-4	3-59	4	5	•			
4	AJ Harris	15	26	19	45	4-8		1-20	4					
28	Zane Durant	15	20	19	39	10-46	3-27		1	3				
0	Dominic DeLuca	14	20	18	38	4-7	0.5-4	3-66	1	1				
33	Dani Dennis-Sutton	15	20	16	36	11-50	6.5-42		3	9	1-1	1	•	
3	Jalen Kimber	15	24	11	35	1-2			3					
91	Dvon J-Thomas	15	14	20	34	4-9	0.5-1			1				
7	Zion Tracy	15	29	4	33	2-17	1-12	2-31	1	1				
5	Cam Miller	15	16	10	26	4-17	1-7	•	4	2	•		•	
99	Coziah Izzard	14	12	13	25	6-10	1-3							
29	Audavion Collins	15	19	6	25	2-13	1-11	1-0	1					
9	Elliot Washington II	13	16	7	23	0.5-0		1-0	6					
43	Tyler Elsdon	15	9	13	22				2				•	
15	Amin Vanover	15	9	11	20	4.5-31	3.5-27		1	3		1		
50	Alonzo Ford Jr.	11	7	9	16	3.5-4								
14	Tyrece Mills	13	8	7	15			1-2						
10	Dejuan Lane	15	8	6	14			1-54	3				•	
2	Kevin Winston	3	8	5	13			•				1		
92	Smith Vilbert	15	4	7	11	3.5-14	1.5-10		1	1	1-9	2		
24	Ta'Mere Robinson	13	9	2	11	1.5-4	0.5-3							
40	Anthony Speca	5	3	5	8					1			•	
31	Kolin Dinkins	14	6	1	7			•			•			
23	Antoine Belgrave-Shorter	6	3	3	6			•			•		•	
21	Vaboue Toure	5	2	4	6			•	1		•		•	
8	DaKaari Nelson	14	4	1	5								•	
12	Jon Mitchell	6		5	5									
17	Kenny Woseley	4	3	2	5			•			•		· .	
58	Kaleb Artis	11	2	2	4	1-2		•			•		•	
51	Hakeem Beamon	8	1	2	3	1.5-5		•			•		•	
2	Liam Clifford	15	3	•	3			•			•		•	
39	Ty Blanding	5	2	1	3	1-1		•			•		· .	
95	Jordan Mayer	14	1	1	2	1.5-8	1.5-8	•			•		•	
44	Jaylen Harvey	3	2	•	2	1-1	· ·	•			•		<u> </u>	
48	Tyler Duzansky	15	1	•	1			•					•	
6	Harrison Wallace III	14	1	•	1			•			•		<u> </u>	
99	Gabe Nwosu	15	1	•	1						•			
34	Tyler Holzworth	11	•	1	1			•	•				<u> </u>	
49	Ben Chizmar	1	•	1	1			•					•	
13	Kaytron Allen	15	1	•	1			•					· ·	
71	Olaivavega loane	15	1		1			•					•	
56	Joseph Mupoyi	2	•	1	1									
82	Ethan Black	2	•	1	1			•					•	
18	Max Granville	5	1	•	1			•	1	1			<u> </u>	
54	Xavier Gilliam	3	1	•	1			•						
94	Ryan Barker	13		•	•			•					<u> </u>	
	Totals	15	536	394	930	111-445	39-280	18-310	48	38	6-10	10	0	0
	Opponents	15	550	482	1032	59-217	19-134	9-117	25	19	5-0	3	3	0

SCORING SUMMARY

Plays Yds	Time	Result	Qtr.	Scoring Play	Play	rs Yds	Time	Result	Qtr.	Scoring Play
WEST VIRG		пезин	ųu.	Storing Play		SHINGT		nesun	QUI.	Sconing Pray
4 84	1:42	TD	2	Wallace III 50-yd pass from Allar (Pass failed)	9	72	4:00	TD	1	Pribula 8-yd run (Barker kick)
10 71	3:45	TD	2 2 2	Allen 20-yd pass from Allar (Sahaydak kick)	14	80	6:28	TD	2	Warren 2-yd run (Barker kick)
3 73	0:26	TD	2	Wallace III 18-yd pass from Allar (Sahaydak kick)	8	58	4:08	TD	2	Warren 2-yd run (Barker kick)
9 78	4:39	TD	3	Singleton 40-yd run (Sahaydak kick)	9	68	1:30	TD	1 2 2 2 4	Fleming 8-yd pass from Allar (Barker kick)
6 70	3:46	TD	4	Warren 19-yd pass from Pribula (Sahaydak kick)	16	70	8:39	TD	4	Allen 1-yd run (Barker kick)
BOWLING G	REEN (6				PUR	DUE (7)			
6 75	2:25	TD	1	Allar 6-yd run (Sahaydak kick)	9	75 93 65	4:52	TD	1	Allen 2-yd pass from Allar (Barker kick)
3 75	1:00	TD	2	Evans 29-yd pass from Allar (Sahaydak kick)	10	93	5:34	TD	1	Warren 15-yd pass from Allar (Barker kick)
6 19 10 64	3:01 3:22	FG FG	2 2 2 3	43 yd field goal Sahaydak 28 yd field goal Sahaydak	0	65 57	2:43 1:24	TD TD	2	Singleton 10-yd run (Barker kick) Warren 48-yd run (Barker kick)
8 85	4:07	TD	3	Singleton 14 yd pass from Allar (Sahaydak kick)	6	77	2:42	TD	3	Wallace III 46-yd pass from Allar (Barker kick)
1 41	0:07	TD	4	Singleton 41-yd run (Sahaydak kick)	6 3 6 5 7	59 52	2:26	TD	1 2 3 3 3 4	Pribula 49-yd run (Barker kick)
	(0)				7	52	3:00	TD	4	Reynolds 24-yd pass from Pribula (Barker kick)
KENT STATE 9 89	4:41	TD	1	Warren 16-yd pass from Allar (Sahaydak kick)	MIN	NESOT	A (5)			
7 90	2:36	TD	2	Singleton 17-yd pass from Warren (Sahaydak kick)		75	2:08	TD	2	Evans 45-yd pass from Allar (Barker kick)
6 79	1:32	TD	2	Clifford 14-yd pass from Allar (Sahaydak kick)	5 4 6 5 7	75 -5 75	1:20	FG	2 2 2 3 4	45-yd field goal Barker
7 75	0:44	TD	2 2	Allar 5-yd run (Sahaydak kick)	6	75	0:44	TD	2	Allar 4-yd run
4 75	1:47	TD	3	Evans 59-yd pass from Allar (Sahaydak kick)	5	57	1:58	TD	3	Singleton 12-yd run (Barker kick)
9 91 8 67	4:50 3:55	TD TD	3 4	Dinkins 13-yd pass from Pribula (Sahaydak kick) Wallace 1-yd run (Sahaydak kick)	/	26	3:02	FG	4	32-yd field goal Barker
13 83	6:11	TD	4	Pribula 1-yd run (Barker kick)	МАБ	RYLAND) (6)			
15 05			•		4	0	1:50	FG	1	49-yd field goal Barker
ILLINOIS (3)					13	60	5:32	TD	2	Singleton 2-yd run (Barker kick)
8 75	4:02	TD	1	Warren 3-yd run (Sahaydak kick)	3	30	0:35	TD	2	Allar 1-ýd run (Barker kick)
12 74 8 41	6:16 3:55	TD TD	3 4	Singleton 4-yd run (Sahaydak kick) Allen 5-yd run (Barker kick)	3 5 6	60 46	2:13 2:27	TD TD	2	Pribula 1-yd run (Barker kick) Warren 7-yd pass from Allar (Barker kick)
0 41	5.55	ID	4	Alleli 3-yu tuli (balkel kick)	4	13	1:04	TD	2 2 2 2 4	Denmark 15-yd pass from Pribula
UCLA (5)										
16 82	8:36	TD	2	Allar 1-yd run (Barker kick)		GON (6		TD	1	
8 75 7 39	2:31 4:02	TD FG	2 3	Warren 5-yd pass from Allar (Barker kick) 25-yd field goal Barker	8	59 75	3:10 1:57	TD TD	1 1	33-yd field goal Barker 22-yd pass Singleton from Allar (Barker kick)
5 58	2:26	TD	3	Allen 1-yd run (Barker kick)	8 7 8	75	3:16	TD	2	22-yd pass Singleton nom Allar (Barker kick) 22-yd pass Evans from Allar (Barker kick)
7 65	3:00	FG	4	40-yd field goal Barker	10	64	4:03	TD	2 2 3	7-yd run Allar (Barker kick)
				, ,	6	97	2:23	TD	3	1-yd run Allen (kick failed)
USC (7)	7.57	50	1	24 ud fald and Darling	13	75	3:41	TD	4	14-yd pass Wallace III from Allar (Barker kick)
14 72 10 64	7:57 3:12	FG FG	1 2 3 3 4 4	34-yd field goal Barker 33-yd field goal Barker	SML	I (6)				
5 75	2:08	TD	3	Warren 32-yd pass from Allar (Barker kick)		23	-	TD	1	23-yd INT return DeLuca (Barker kick)
8 90	4:34	TD	3	Allen 1-yd run (Barker kick)	-		-	TD	2	59-yd INT return Rojas (Barker kick)
9 72	4:38	FG	4	20-yd field goal Barker	9	75	3:06	TD	2	25-yd run Allen (Barker kick)
12 75 4 6	3:03	TD FG	4 0T	Singleton 14-yd pass from Allar (Barker kick)	/	38	2:14	TD FG	2	1-yd run Singleton (Barker kick)
4 0		FG	01	36-yd field goal Barker	- 9 7 7 9	59 75 38 25 75	2:43 5:26	TD	1 2 2 3 4	40-yd field goal Barker 4-yd run Allen (Barker kick)
WISCONSIN										
9 90	3:01	TD	2	Singleton 6-yd pass from Allar (Barker kick)		SE STAT		тр	1	11 and many Warman forms Allow (Delta and L)
 13 81	- 7:35	TD TD	3 4	Reed 19-yd interception return (Barker kick) Dinkins 1-yd pass from Pribula (Barker kick)	9 4	72 53	4:01 1:21	TD TD	1 1	11-yd pass Warren from Allar (Barker kick) 38-yd pass Evans from Allar (Barker kick)
9 76	5:15	TD	4	Allen 24-yd run (Barker kick)	9	41	1:01	FG	2	40-yd field goal Barker
		10			11	75	4:16	TD	2 3 4	13-yd pass Warren from Allar (Barker kick)
OHIO STATE					7	79	4:26	TD	4	58-yd run Singleton (Barker kick)
14 61	8:00	FG TD	1 1	29-yd field goal Barker						
- 31 9 49	- 5:32	FG	3	Tracy 31-yd interception return (Barker kick) 44-yd field goal Barker						
у ту	5.52	i u	5	HH-yu liciu goal Dalkel						

RED ZONE RECAP

		PENN STATE				OPPONENT	
Opponent	Scores/Chances		Pct.	Opponent	Scores/Chances	Result	Pct.
at West Virginia	3/3	3 TD	100%	at West Virginia	3/4	1 TD, 2 FG, 1 TO on Downs	75%
Bowling Green	3/4	2 TD, 1 FG, 1 INT	75%	Bowling Green	3/3	2 TD, 1 FG	100%
Kent State	7/7	7 TD	100%	Kent State	0/0	-	-
Illinois	3/4	3 TD, 1 FG MISS	75%	Illinois	1/2	1 TD, 1 FG MISS	50%
UCLA	4/4	3 TD, 1 FG	100%	UCLA	2/3	1 TD, 1 FG, 1 TO on DOWNS	66.7%
at USC	5/5	2 TD, 3 FG	100%	at USC	2/2	2 TD	100%
at Wisconsin	2/2	2 TD	100%	at Wisconsin	2/3	1 TD, 1 FG, 1 TO on DOWNS	66.7%
Ohio State	1/3	1 FG, 1 INT, 1 TO on DOWNS	33%	Ohio State	0/1	1 FUM	0%
Washington	5/6	5 TD, 1 HALF	83%	Washington	2/3	2 FG, 1 TO on DOWNS	66.7%
at Purdue	3/3	3 TD	100%	at Purdue	2/2	1 TD, 1 FG	100%
at Minnesota	4/5	2 TD, 2 FG, 1 HALF	80%	at Minnesota	2/2	1 TD, 1 FG	`100%
Maryland	6/7	6 TD, 1 TO on DOWNS	86%	Maryland	0/0	-	-
vs. Oregon	4/4	3 TD, 1 FG	100%	vs. Oregon	5/5	4 TD, 1 FG	100&
vs. SMU	2/2	2 TD	100%	vs. SMU	1/4	1 FG, 1 FG MISS, 1 TO on DOWNS, 1 INT	25%
vs. Boise State	2/2	2 TD	100%	vs. Boise State	1/3	1 TD, 1 TO on DOWNS, 1 INT	33%
TOTAL	54/61	45 TD, 9 FG, 1 FG MISS, 2 INT, 2 TO on DOWNS, 2 HALF	89 %	TOTAL	26/36	15 TD, 11 FG, 2 FG MISS, 6 TO on DOWNS, 1 FUM, 2 INT	72%



PENN STATE GAME-BY-GAME

			Rushi	ng		Receiving				Pas	sing			Kic	k Re	tur	ns	Pu	nt Re	tur	ns	tot
Date	Opponent	no.	yds	td	lg	no.			cmp-att-int	yds	td	lg	no.	yds	td	lg	no.	yds	td	lg	off	
08/31/2024	at West Virginia	42	222	1	40	12	235	4	55	12-18-0	235	4	55	4	61	0	20	0	0	0	0	457
09/07/2024	Bowling Green	37	234	2	41	13	204	2	30	13-20-1	204	2	30	0	0	0	0	1	-7	0	0	438
09/21/2024	Kent St.	50	309	3	18	24	409	5	59	24-31-1	409	5	59	0	0	0	0	4	34	0	23	718
09/28/2024	Illinois	44	239	3	14	15	15 135 0 20		15-21-0	135	0	20	1	20	0	20	0	0	0	0	374	
10/05/2024	UCLA	30	85	2	11	17	237	1	57	17-24-0	237	1	57	1	27	0	27	3	11	0	9	322
10/12/2024	at Southern California	31	118	1	19	31	400	2	34	31-44-3	400	2	34	1	22	0	22	1	1	0	1	518
10/26/2024	at Wisconsin	35	173	1	24	25	246	2	27	25-31-0	246	2	27	2	33	0	18	2	2	0	2	419
11/02/2024	Ohio St.	32	120	0	33	13	150	0	31	13-21-1	150	0	31	3	66	0	25	2	21	0	14	270
11/09/2024	Washington	40	266	4	78	20	220	1	28	20-30-0	220	1	28	2	37	0	22	1	8	0	8	486
11/16/2024	at Purdue	34	234	3	49	22	305	4	46	22-27-0	305	4	46	0	0	0	0	4	37	0	16	539
11/23/2024	at Minnesota	33	117	2	32	21	244	1	45	21-28-0	244	1	45	0	0	0	0	1	6	0	6	361
11/30/2024	Maryland	49	219	4	29	20	193	2	24	20-30-0	193	2	24	1	66	0	66	2	11	0	11	412
12/07/2024	vs Oregon	35	292	2	41	20	226	3	28	20-39-2	226	3	28	0	0	0	0	0	0	0	0	518
12/21/2024	SMU	40	189	3	25	14	136	0	25	14-25-1	136	0	25	2	29	0	25	1	12	0	12	325
12/31/2024	vs Boise St.	41	216	1	58	13			13-25-0	171	3	38	0	0	0	0	0	0	0	0	387	
Penn St.		573	3033	32	78	280	3511	30	59	280-414-9	3511	30	59	17	361	0	66	22	136	0	23	6544
Opponents		492	1513	8	75	264	2819	17	53	264-444-18	2819	17	53	26	496	0	41	9	70	0	19	4332

Penn St. Averages

Games	Avg/ rush	Avg/ catch	Pass effic	KR avg	PR avg	All purpose avg/game	Total offense avg/game
15	5.3	12.5	158.4	21.2	6.2	490.1	436.3

		Tackles			Sacks	Fu	mble	Pass D	Defen	se	blkd	PAT a	ttemp	ts		off		
Date	Opponent	ua	a	total	tfl-yds	no-yds	ff	fr-yds	int-yds	qbh k	orup	kick	kick	rush	rcv	saf	t/o	pts
08/31/2024	at West Virginia	35	34	69	6.0-33	2-15	2	2-1	1-0	0	5	0	4-4	0	0	0	0	34
09/07/2024	Bowling Green	31	32	63	3.0-7	0-0	0	0-0	2-0	3	5	0	4-4	0	0	0	7	34
09/21/2024	Kent St.	19	24	43	6.0-9	2-4	1	0-0	0-0	4	5	0	8-8	0	0	0	0	56
09/28/2024	Illinois	37	18	55	13.0-63	7-43	1	1-9	1-20	3	3	0	3-3	0	0	0	7	21
10/05/2024	UCLA	30	40	70	7.0-44	2-30	1	0-0	0-0	4	3	0	3-3	0	0	0	0	27
10/12/2024	at Southern California	36	16	52	6.0-14	1-4	0	0-0	1-22	3	4	0	3-3	0	0	0	0	33
10/26/2024	at Wisconsin	43	14	57	5.0-7	0-0	0	0-0	1-19	0	4	0	4-4	0	0	0	7	28
11/02/2024	Ohio St.	37	26	63	6.0-19	3-15	1	1-0	1-31	0	3	0	1-1	0	0	0	7	13
11/09/2024	Washington	38	20	58	9.0-51	5-39	1	0-0	1-9	2	2	0	5-5	0	0	0	7	35
11/16/2024	at Purdue	39	8	47	9.0-22	3-14	0	0-0	0-0	3	3	0	7-7	0	0	0	0	49
11/23/2024	at Minnesota	30	34	64	9.0-19	1-4	0	1-0	1-29	4	0	0	2-3	0	0	0	6	26
11/30/2024	Maryland	30	36	66	6.0-49	6-49	0	0-0	3-54	5	1	0	5-5	0	0	0	13	44
12/07/2024	vs Oregon	42	32	74	6.0-14	1-2	1	0-0	0-0	0	4	0	4-4	0	0	0	0	37
12/21/2024	SMU	41	28	69	11.0-56	3-35	0	0-0	3-96	7	3	0	5-5	0	0	0	21	38
12/31/2024	vs Boise St.	48	32	80	9.0-38	3-26	2	1-0	3-30	0	3	0	4-4	0	0	0	0	31
Penn St.		536	394	930	111.0-445	39-280	10	6-10	18-310	38	48	0	62-63	0	0	0	75	506
Opponents		550	482	1032	59.0-217	19-134	3	5-0	9-117	19	25	3	23-23	0	1	0	30	237

		Punting								Field	l Goa	ls		Kic	koffs			
Date	Opponent	no.	yds	avg	long	blkd	tb	fc	50+	i20	md-att	long	blkd	no.	yds	avg	tb	ob
08/31/2024	at West Virginia	4	176	44.0	49	0	1	3	0	1	0-1	0	0	6	375	62.5	2	0
09/07/2024	Bowling Green	4	188	47.0	56	0	0	3	1	2	2-2	43	0	7	446	63.7	4	1
09/21/2024	Kent St.	2	71	35.5	38	0	0	1	0	0	0-0	0	0	9	576	64.0	5	1
09/28/2024	Illinois	1	48	48.0	48	0	0	1	0	1	0-2	0	0	4	260	65.0	4	0
10/05/2024	UCLA	3	111	37.0	38	0	0	2	0	0	2-2	40	0	6	387	64.5	4	0
10/12/2024	at Southern California	2	85	42.5	45	0	0	2	0	2	4-4	36	0	7	447	63.9	5	0
10/26/2024	at Wisconsin	5	219	43.8	51	0	0	3	1	2	0-0	0	0	5	318	63.6	3	0
11/02/2024	Ohio St.	4	171	42.8	50	0	1	1	1	1	2-2	44	0	4	265	66.3	3	0
11/09/2024	Washington	0	0	0.0	0	0	0	0	0	0	0-1	0	0	6	390	65.0	4	0
11/16/2024	at Purdue	4	170	42.5	49	0	0	2	0	2	0-0	0	0	8	498	62.3	5	0
11/23/2024	at Minnesota	4	109	27.3	43	1	0	2	0	1	2-2	45	0	6	374	62.3	4	0
11/30/2024	Maryland	4	170	42.5	46	0	0	2	0	1	1-2	49	1	7	419	59.9	2	0
12/07/2024	vs Oregon	2	94	47.0	49	0	0	1	0	1	1-2	33	0	7	454	64.9	6	0
12/21/2024	SMU	3	108	36.0	44	0	0	0	0	0	1-1	40	0	7	431	61.6	3	1
12/31/2024	vs Boise St.	6	283	47.2	63	0	1	3	3	2	1-1	40	0	5	319	63.8	3	0
Penn St.		48	2003	41.7	63	1	3	26	6	16	16-22	49	1	94	5959	63.4	57	3
Opponents		69	3009	43.6	63	0	1	29	12	26	20-27	50	0	57	3583	62.9	38	1



OPPONENT GAME-BY-GAME

			Rushi	ng			Receiv	ing		Pas	sing			Kic	k Re	tur	ns	Pu	nt Re	tu	rns	tot
Date	Opponent	no.	yds	td	lg	no.	yds	td	lg	cmp-att-int	yds	td	lg	no.	yds	td	lg	no.	yds	td	lg	off
08/31/2024	at West Virginia	37	85	1	12	15	161	0	25	15-29-1	161	0	25	2	35	0	20	0	0	0	0	246
09/07/2024	Bowling Green	26	121	1	41	25	254	2	32	25-40-2	254	2	32	1	15	0	15	1	0	0	0	375
09/21/2024	Kent St.	30	48	0	9	2	18	0	13	2-13-0	18	0	13	1	35	0	35	0	0	0	0	66
09/28/2024	Illinois	32	34	0	34	16	185	1	30	16-25-1	185	1	30	0	0	0	0	0	0	0	0	219
10/05/2024	UCLA	29	93	0	22	22	167	1	53	22-30-0	167	1	53	2	43	0	24	0	0	0	0	260
10/12/2024	at Southern California	24	189	1	75	20	220	2	33	20-34-1	220	2	33	2	29	0	16	0	0	0	0	409
10/26/2024	at Wisconsin	27	81	1	15	22	217	0	33	22-42-1	217	0	33	2	35	0	20	2	26	0	15	298
11/02/2024	Ohio St.	40	176	0	22	16	182	2	25	16-24-1	182	2	25	1	16	0	16	0	0	0	0	358
11/09/2024	Washington	33	74	0	43	16	119	0	25	16-23-1	119	0	25	2	59	0	30	0	0	0	0	193
11/16/2024	at Purdue	28	85	0	18	15	217	1	30	15-31-0	217	1	30	1	17	0	17	1	2	0	2	302
11/23/2024	at Minnesota	36	106	1	20	15	175	1	23	15-23-1	175	1	23	2	35	0	23	1	0	0	0	281
11/30/2024	Maryland	31	72	0	25	15	122	1	25	15-26-3	122	1	25	4	55	0	20	1	9	0	9	194
12/07/2024	vs Oregon	43	183	2	26	22	283	4	48	22-32-0	283	4	48	1	15	0	15	1	0	0	0	466
12/21/2024	SMU	36	58	0	16	20	195	1	28	20-37-3	195	1	28	3	77	0	41	1	14	0	14	253
12/31/2024	vs Boise St.	40	108	1	26	23	304	1	53	23-35-3	304	1	53	2	30	0	19	1	19	0	19	412
Opponents	1	492	1513	8	75	264	2819	17	53	264-444-18	2819	17	53	26	496	0	41	9	70	0	19	4332
Penn St.		573	3033	32	78	280	3511	30	59	280-414-9	3511	30	59	17	361	0	66	22	136	0	23	6544

Opponents Averages

Games	Avg/ rush	Avg/ catch	Pass effic	KR avg	PR avg	All purpose avg/game	Total offense avg/game
15	3.1	10.7	117.3	19.1	7.8	334.3	288.8

				Tackle	S	Sacks	Fu	nble	Pass D	Defen	se	blkd	PAT a	ttemp	ots		off	
Date	Opponent	ua	a	total	tfl-yds	no-yds	ff	fr-yds	int-yds	qbh l	orup	kick	kick	rush	rcv	saf	t/o	pts
08/31/2024	at West Virginia	32	40	72	2.0-4	0-0	0	1-0	0-0	0	2	0	0-0	0	0	0	0	12
09/07/2024	Bowling Green	31	24	55	4.0-31	2-27	1	0-0	1-3	2	2	0	3-3	0	0	0	0	27
09/21/2024	Kent St.	46	34	80	3.0-7	1-2	0	0-0	1-13	1	2	0	0-0	0	0	0	0	0
09/28/2024	Illinois	40	32	72	3.0-6	2-5	0	0-0	0-0	3	0	0	1-1	0	0	0	0	7
10/05/2024	UCLA	28	36	64	4.0-14	1-9	0	0-0	0-0	1	2	0	0-0	0	1	0	0	11
10/12/2024	at Southern California	45	32	77	1.0-1	0-0	0	0-0	3-77	1	5	0	3-3	0	0	0	6	30
10/26/2024	at Wisconsin	41	26	67	3.0-6	1-3	0	1-0	0-0	0	0	0	1-1	0	0	0	0	13
11/02/2024	Ohio St.	28	32	60	3.0-14	2-13	0	0-0	1-0	0	3	0	2-2	0	0	0	0	20
11/09/2024	Washington	30	52	82	0.0-0	0-0	1	1-0	0-0	1	0	0	0-0	0	0	0	3	6
11/16/2024	at Purdue	46	14	60	7.0-21	0-0	0	0-0	0-0	0	0	0	1-1	0	0	0	0	10
11/23/2024	at Minnesota	28	48	76	7.0-30	2-21	0	0-0	0-0	1	1	2	2-2	0	0	0	0	25
11/30/2024	Maryland	43	40	83	8.0-17	0-0	1	1-0	0-0	0	1	1	1-1	0	0	0	7	7
12/07/2024	vs Oregon	38	18	56	2.0-7	1-6	0	0-0	2-24	4	4	0	6-6	0	0	0	7	45
12/21/2024	SMU	39	28	67	5.0-24	3-20	0	0-0	1-0	3	1	0	1-1	0	0	0	7	10
12/31/2024	vs Boise St.	35	26	61	7.0-35	4-28	0	1-0	0-0	2	2	0	2-2	0	0	0	0	14
Opponents		550	482	1032	59.0-217	19-134	3	5-0	9-117	19	25	3	23-23	0	1	0	30	237
Penn St.		536	394	930	111.0-445	39-280	10	6-10	18-310	38	48	0	62-63	0	0	0	75	506

					Punt	ing					Field	Goa	ls		Kic	koffs		
Date	Opponent	no.	yds	avg	long	blkd	tb	fc	50+	i20	md-att	long	blkd	no.	yds	avg	tb	ob
08/31/2024	at West Virginia	4	176	44.0	46	0	0	4	0	2	2-2	39	0	4	221	55.3	0	0
09/07/2024	Bowling Green	3	122	40.7	48	0	0	1	0	1	2-2	42	0	5	325	65.0	5	0
09/21/2024	Kent St.	10	423	42.3	55	0	0	4	1	5	0-0	0	0	1	65	65.0	1	0
09/28/2024	Illinois	4	174	43.5	49	0	0	2	0	2	0-1	0	0	2	124	62.0	1	0
10/05/2024	UCLA	4	180	45.0	49	0	0	1	0	1	1-1	25	0	2	130	65.0	1	0
10/12/2024	at Southern California	4	195	48.8	56	0	0	1	2	3	3-4	47	0	7	454	64.9	6	0
10/26/2024	at Wisconsin	5	257	51.4	63	0	1	0	2	2	2-2	50	0	4	256	64.0	2	0
11/02/2024	Ohio St.	2	94	47.0	53	0	0	0	1	0	2-2	46	0	5	320	64.0	2	0
11/09/2024	Washington	2	87	43.5	52	0	0	1	1	0	2-3	35	0	3	155	51.7	0	0
11/16/2024	at Purdue	8	368	46.0	58	0	0	3	3	2	1-2	22	0	3	179	59.7	2	1
11/23/2024	at Minnesota	3	121	40.3	48	0	0	0	0	1	3-3	48	0	6	390	65.0	6	0
11/30/2024	Maryland	7	294	42.0	53	0	0	2	1	2	0-0	0	0	2	128	64.0	1	0
12/07/2024	vs Oregon	4	173	43.3	55	0	0	3	1	2	1-1	32	0	8	520	65.0	8	0
12/21/2024	SMU	5	182	36.4	43	0	0	3	0	2	1-2	28	0	2	121	60.5	0	0
12/31/2024	vs Boise St.	4	163	40.8	43	0	0	4	0	1	0-2	0	0	3	195	65.0	3	0
Opponents		69	3009	43.6	63	0	1	29	12	26	20-27	50	0	57	3583	62.9	38	1
Penn St.		48	2003	41.7	63	1	3	26	6	16	16-22	49	1	94	5959	63.4	57	3



RUSHING & RECEIVING

Player	No-Yds/TD	WVU	BGSU	KentSt	Illini	UCLA	USC	Wisc	OSU	UW	Purdue	MINN	MD	Oregon	SMU	Boise
Kaytron Allen	201-1026/8	10-20/0	14-101/0	11-66/0	18-102/1	21-78/1	16-56/1	11-86/1	12-27/0	20-98/1	6-20/0	7-10/0	13-34/0	14-124/1	11-70/2	17-134/0
Nicholas Singleton	157-1015/9	13-114/1	13-119/1	11-81/0	16-94/1	DNP	10-26/0	12-49/0	6-15/0	7-45/0	7-40/1	13-63/1	13-87/2	10-105/0	14-90/1	12-87/1
Drew Allar	90-285/6	6-44/0	7-7/1	5-26/1	4-15/0	43/1	4-32/0	4-8/0	10-31/0	3-12/0	4-22/0	9-8/1	7-23/1	5-54/1	7-10/0	114/0
Beau Pribula	38-242/4	3-25/0	2-12/0	5-45/1	3-17/0	2-6/0	-	6-28/0	1-0/0	1-8/1	5-56/1	1-4/0	6-29/1	3-12/0	DNP	DNP
Tyler Warren	24-197/4	-	-	1-16/0	2-13/1	1-5/0	1-4/0	2-2/0	3-47/0	3-7/2	3-63/1	2-0/0	3-32/0	2-2/0	1-6/0	-
Corey Smith	22-152/0	DNP	DNP	DNP	DNP	DNP	DNP	DNP	DNP	5-95/0	8-37/0	DNP	5-14/0	DNP	4-6/0	DNP
Cam Wallace	18-63/1	9-24/0	-	9-39/1	DNP	DNP	DNP	DNP	DNP	DNP	DNP	DNP	DNP	DNP	DNP	DNP
Quinton Martin	13-32/0	DNP	DNP	7-24/0	DNP	1-1/0	-	DNP	DNP	DNP	DNP	DNP	2-0/0	-	3-7/0	DNP
Luke Reynolds	1-32/0	-	-	-	-	-	-	-	-	-	-	1-32/0	-	-	-	-
Liam Clifford	1-12/0	-	-	1-12/0	-	-	-	-	-	-	-	-	-	-	-	-
Omari Evans	1-1/0	-	-	-	-	-	-	-	-	1-1/0	-	-	-	-	-	-
Tyseer Denmark	14/0	DNP	DNP	-	DNP	DNP	DNP	DNP	DNP	DNP	14/0	DNP	-	DNP	DNP	DNP

Receiving

Player	No-Yds/TD	WVU	BGSU	KentSt	Illini	UCLA	USC	Wisc	OSU	UW	Purdue	MINN	MD	Oregon	SMU	Boise
Tyler Warren	98-1158/8	3-30/1	8-146/0	5-50/1	4-34/0	3-29/1	17-224/1	7-46/0	4-47/0	8-75/0	8-127/1	8-102/0	6-68/1	7-84/0	4-33/0	6-63/2
Harrison Wallace III	46-723/4	5-117/2	-	3-29/0	3-38/0	3-46/0	3-53/0	5-67/0	2-45/0	5-84/0	2-54/1	4-46/0	DNP	4-59/1	4-48/0	3-37/0
Nicholas Singleton	39-342/5	1-13/0	1-14/1	2-22/1	2-25/0	DNP	4-39/1	3-37/1	6-54/0	3-14/0	2-20/0	6-37/0	3-17/0	4-43/1	2-7/0	-
Omari Evans	21-415/5	2-55/0	2-34/1	4-116/1	1-12/0	1-3/0	1-16/0	-	-	-	1-2/0	2-51/1	4-49/0	1-22/1	-	2-55/1
Liam Clifford	18-286/1	-	-	3-64/1	2-9/0	3-107/0	3-26/0	3-40/0	-	1-20/0	-	1-8/0	1-5/0	-	1-7/0	-
Kaytron Allen	17-147/2	1-20/1	-	-	-	1-1/0	1-9/0	4-22/0	-	1-8/0	4-44/1	-	-	3-15/0	2-28/0	-
Julian Fleming	14-176/1	-	1-3/0	2-60/0	2-9/0	2-27/0	2-33/0	1-16/0	1-4/0	2-19/1	-	-	1-5/0	-	-	-
Khalil Dinkins	12-101/2	DNP	1-7/0	1-13/1	-	1-6/0	-	2-18/1	-	-	2-5/0	-	3-36/0	1-3/0	1-13/0	-
Luke Reynolds	8-104/1	-	-	2-27/0	1-8/0	-	-	-	-	-	3-53/1	-	-	-	-	2-16/0
Quinton Martin	3-18/0	DNP	DNP	-	DNP	3-18/0	-	DNP	DNP	DNP	DNP	DNP	-	-	-	DNP
Tyseer Denmark	2-28/1	DNP	DNP	1-13/0	DNP	DNP	DNP	DNP	DNP	DNP	-	DNP	1-15/1	DNP	DNP	DNP
Anthony Ivey	1-15/0	-	DNP	1-15/0	DNP	-	-	-	-	-	-	-	-	DNP	-	DNP
Corey Smith	12/0	DNP	DNP	DNP	DNP	DNP	DNP	DNP	DNP	-	-	DNP	12/0	DNP	-	DNP

KICKING & PUNTING

KICKOFFS		Total			Kick		Rtn.	Yds./
Season	KO	Yards	ТВ	OB	Avg.	Returns	Yds.	Rtn.
Nwosu, Gabriel	93	5,898	57	3	63.4	26	496	19.1
Barker, Ryan	1	61	0	0	61.0	0	0	-
Gabriel Nwosu					1 /2 1			VI /
		Total			Kick		Rtn.	Yds./
Game	KO	Yards	TB	OB	Avg.	Returns	Yds.	Rtn.
at WVU	6	375	2	0	62.5	2	35	17.5
BGSU	7	446	4	1	63.7	1	15	15.0
Kent State	8	515	5	1	64.4	1	35	35.0
llinois	4	260	4	0	65.0	0	0	0.0
JCLA	6	387	4	0	64.5	2	43	21.5
at USC	7	447	5	0	63.9	2	29	14.5
at Wisconsin	5	303	3	0	60.6	2	35	17.5
Ohio State	4	250	3	0	62.5	1	16	16.0
Washington	6	390	4	0	65.0	2	59	24.5
at Purdue	8	498	5	0	62.3	1	17	17.0
at Minnesota	6	374	4	0	62.3	2	35	17.5
Maryland	7	419	2	0	59.9	4	55	13.8
vs. Oregon	7	454	6	0	64.9	1	15	15.0
vs. SMU	7	431	3	1	61.6	3	77	25.7
vs. Boise State	5	319	3	0	63.8	2	30	15.0
Duan Daukan								
Ryan Barker		Total			Kick		Rtn.	Yds./
Game	ко	Yards	ТВ	OB	Avg.	Returns	Yds.	Rtn.
Kent State	1	61	0	0	61.0	0	0	-
nem state		01	v	v	01.0	v	v	

PUNTING									
Season	No.	Total Yds	Avg.	Long	120	50+	ТВ	FC	Blk
Thompson, Riley	46	1,973	42.9	63	16	6	3	26	1
Warren, Tyler	1	16	16.0	16	0	0	0	0	0
TEAM	1	14	14.0	14	0	0	0	0	0

Riley Thompson

Kiley mompsu	,,,,,,,,,,,,,,,,,,,,,,,,,,,,,,,,,,,,,,,								
		Total							
Game	No.	Yds	Avg.	Long	120	50+	TB	FC	Blk
at WVU	4	176	44.0	49	1	0	1	3	0
BGSU	4	188	47.0	56	2	1	0	3	0
Kent State	2	71	35.5	38	0	0	0	1	0
Illinois	1	48	48.0	48	1	0	0	1	0
UCLA	3	111	37.0	38	0	0	0	2	0
at USC	2	85	42.5	45	2	0	0	2	0
at Wisconsin	5	219	43.8	51	2	1	0	3	0
Ohio State	4	171	42.8	50	1	1	1	1	0
Washington	-	-	-	-	-	-	-	-	-
at Purdue	4	170	42.5	49	2	0	0	2	0
at Minnesota	2	79	39.5	43	1	0	0	2	1
Maryland	4	170	42.5	46	1	0	0	2	0
vs. Oregon	2	94	47.0	49	1	0	0	1	0
vs. SMU	3	108	36.0	44	0	0	0	0	0
vs. Boise State	6	283	47.2	63	2	3	1	3	0

Tyler Warren

.,		Total							
Game	No.	Yds	Avg.	Long	120	50+	TB	FC	Blk
at Minnesota	1	16	16.0	16	0	0	0	0	0
TEAM									
		Total							
Game	No.	Yds	Avg.	Long	120	50+	TB	FC	Blk
at Minnesota	1	14	14.0	14	0	0	0	0	0



PASSING

#9 Beau Pribula	Comp	Att	Int	Pct	Yards	TD	Long	Sacked	Effic.
West Virginia	1	1	0	100.0	19	1	19	0-0	589.6
Kent St.	6	9	1	66.7	83	1	19	0-0	158.6
Wisconsin	11	13	0	84.6	98	1	23	0-0	173.3
Ohio St.	1	1	0	100.0	4	0	4	0-0	133.6
Purdue	5	8	0	62.5	58	1	24	0-0	164.7
Maryland	2	3	0	66.7	13	1	15	0-0	213.1
Totals	26	35	1	74.3	275	5	24	1-6	181.7
#15 Drew Allar	Comp	Att	Int	Pct	Yards	TD	Long	Sacked	Effic.
West Virginia	11	17	0	64.7	216	3	55	0-0	229.7
Bowling Green	13	20	1	65.0	204	2	30	2-27	173.7
Kent St.	17	21	. = .	81.0	309	3	59	1-2	251.7
Illinois	15	21		71.4	135	0	20	2-5	125.4
UCLA	17	24	0	70.8	237	1	57	1-9	167.5
Southern California	30	43	3	69.8	391	2	34	0-0	147.5
Wisconsin	14	18	0	77.8	148	1	27	1-3	165.2
Ohio St.	12	20	1	60.0	146	0	31	2-13	111.3
Washington	20	28	0	71.4	220	1	28	0-0	149.2
Purdue	17	19	0	89.5	247	3	46	0-0	250.8
Minnesota	21	28	0	75.0	244	1	45	2-21	160.0
Maryland	17	26	0	65.4	171	1	24	0-0	133.3
Oregon	20	39	2	51.3	226	3	28	0-0	115.1
SMU	13	22	0	59.1	127	0	25	3-20	107.6
Boise St.	13	25	0	52.0	171	3	38	4-28	149.1
Totals	250	371	7	67.4	3192	24	59	18-128	157.2
#17 Ethan Grunkemeye	r			Co	omp Att l	nt Pc	t Yards	TD Long Sa	cked Effic.
SMU	-					1 50.0		0 9	0-0 -12.2
Totals						1 50.0		0 9	0-0 -12.2
#44 Tuler Wernen	Com	o Att	Int	Pct	Yards	TD	Long	Sacked	Effic.
#44 Tyler Warren Kent St.	Com		0	100.0	tards 17	1	Long 17	Sacked 0-0	572.8
Southern California	1		0	100.0	17	0	17	0-0	572.8
)		0	0.0	9	0	9	0-0	1/5.6
Washington Maryland	1		0	100.0	9	0	9	0-0	175.6
SMU		-	0	0.0	9	0	9	0-0	0.0
Totals	3		0		35	1	17		
Totals	3	6	U	50.0	35	L	17	0-0	154.0

TACKLE BREAKDOWN

RUSHING TACKLES	
King, Kobe	62
Reed, Jaylen	61
Carter, Abdul	53
Wheatley, Zakee	42
Rojas, Tony	37
Durant, Zane	36
J-Thomas, Dvon	34
Dennis-Sutton, Dani	31
DeLuca, Dominic	29
Izzard, Coziah	24
Kimber, Jalen	16
Vanover, Amin	16
Elsdon, Tyler	15
Ford Jr., Álonzo	15
Harris, A.J.	13
Tracy, Zion	11
Washington II, Elliot	11
Mills, Tyrece	10
Vilbert, Smith	10
Winston Jr., Kevin	10
Collins, Audavion	8
Lane, Dejuan	7
Miller, Cam	7
Robinson, Ta'Mere	7
Speca, Anthony	6
Mitchell, Jon	5
Artis, Kaleb	5
Toure, Vaboue	4
Woseley, Kenny	4
Beamon, Hakeem	3
Belgrave-Shorter, Antoine	3
Blanding, Ty	3
Nelson, DaKaari	
Harvey, Jaylen	3
Mayer, Jordan	2
Chizmar, Ben	1
Dinkins, Kolin	1
Granville, Max	1
Mupoyi, Joseph	1
TOTAL	611

PASSING TACKLES	
Wheatley, Zakee	34
Harris, A.J.	28
Reed, Jaylen	26
King, Kobe	22
Rojas, Tony	22
Kimber, Jalen	18
Miller, Cam	18
Collins, Audavion	15
Tracy, Zion	13
Washington II, Elliot	1
DeLuca, Dominic	8
Carter, Abdul	7
Lane, Dejuan	(
Elsdon, Tyler	
Durant, Zane	-
Mills, Tyrece	3
Dennis-Sutton, Dani	
Dinkins, Kolin	2
Robinson, Ta'Mere	2
Toure, Vaboue	2
Winston Jr., Kevin	2
Ford Jr., Alonzo	
Gilliam, Xavier	
J-Thomas, Dvon	
Speca, Anthony	·
Vanover, Amin	2
Woseley, Kenny	
TOTAL	258

SPECIAL TEAMS TACKLES	Total	KO	Punt
Belgrave-Shorter, Antoine	3	3	0
Black, Ethan	1	1	0
Clifford, Liam	1	0	1
Collins, Audavion	2	2	0
DeLuca, Dominic	2	2	0
Dinkins, Kolin	4	4	0
Duzansky, Tyler	1	0	1
Elsdon, Tyler	3	1	2
Fleming, Julian	1	0	1
Holzworth, Tyler	1	1	0
Lane, Dejuan	1	1	0
Miller, Cam	1	1	0
Mills, Tyrece	2	2	0
Nelson, DaKaari	2	1	1
Robinson, Ta'Mere	2	2	0
Speca, Anthony	1	1	0
Tracy, Zion	6	5	1
TOTALS	34	27	7

ALL-PURPOSE

Player	g	rush	rcv	pr	kr	ir	total	avg/g
Nicholas Singleton	14	1015	342	0	310	0	1667	119.1
Tyler Warren	15	197	1158	0	0	0	1355	90.3
Kaytron Allen	15	1026	147	0	4	0	1177	78.5
Harrison Wallace III	14	0	723	0	0	0	723	51.6
Omari Evans	15	1	415	0	15	0	431	28.7
Liam Clifford	15	12	286	6	0	0	304	20.3
Drew Allar	15	285	0	0	0	0	285	19.0
Beau Pribula	13	242	0	0	0	0	242	18.6
Julian Fleming	15	0	176	0	0	0	176	11.7
Corey Smith	4	152	-2	0	0	0	150	37.5
Luke Reynolds	15	32	104	0	0	0	136	9.1
Zion Tracy	15	0	0	87	0	31	118	7.9
Khalil Dinkins	14	0	101	0	0	0	101	7.2
Quinton Martin	6	32	18	0	27	0	77	12.8
Dominic DeLuca	14	0	0	0	0	66	66	4.7
Cam Wallace	3	63	0	0	0	0	63	21.0
Tony Rojas	15	0	0	0	0	59	59	3.9
Dejuan Lane	15	0	0	0	0	54	54	3.6
Jaylen Reed	15	0	0	0	0	50	50	3.3
Tyseer Denmark	3	-4	28	16	0	0	40	13.3
Zakee Wheatley	15	0	0	0	0	28	28	1.9
Kaden Saunders	4	0	0	25	0	0	25	6.3
AJ Harris	15	0	0	0	0	20	20	1.3
Anthony Ivey	11	0	15	0	0	0	15	1.4
Andrew Rappleyea	1	0	0	0	5	0	5	5.0
Tyrece Mills	13	0	0	0	0	2	2	0.2
Jake Spencer	3	0	0	2	0	0	2	0.7
Team	15	-20	0	0	0	0	-20	-1.3
Total	15	3033	3511	136	361	310	7351	490.1
Opponents	15	1513	2819	70	496	117	5015	334.3

GAME LEADERS

Opponent	Rushing Attempts	Rushing Yards	Receptions	Receiving Yards	All-Purpose Yards	Tackles
at West Virginia	Singleton - 13	Singleton - 114	Wallace III - 5	Wallace III - 117	Singleton - 183	Winston Jr 12
Bowling Green	Allen - 14	Singleton - 119	Warren - 8	Warren - 146	Warren - 146	Reed - 10
Kent State	Allen/Singleton - 11	Singleton - 81	Warren - 5	Evans - 116	Evans - 116	Speca - 5
Illinois	Allen - 18	Allen - 102	Warren - 5	Wallace III - 38	Singleton - 139	Reed - 8
UCLA	Allen - 21	Allen - 78	Four Players Tied - 3	Clifford - 107	Clifford - 107	Rojas - 8
at USC	Allen - 16	Allen - 56	Warren - 17	Warren - 224	Warren - 228	King - 7
at Wisconsin	Singleton - 12	Allen - 86	Warren - 7	Wallace III - 67	Singleton - 119	Wheatley - 10
Ohio State	Allen - 12	Warren - 47	Singleton - 6	Singleton - 54	Singleton - 135	Wheatley - 10
Washington	Allen - 20	Allen - 98	Warren - 8	Warren - 75	Allen - 106	Reed, King - 7
at Purdue	Smith - 8	Warren - 63	Warren - 8	Warren - 127	Warren - 190	Carter - 5
at Minnesota	Singleton - 13	Singleton - 63	Warren - 8	Warren - 102	Warren - 102	Reed - 10
Maryland	Singleton, Allen - 13	Singleton - 87	Warren - 6	Warren - 68	Singleton - 170	Carter - 6
vs. Oregon	Allen - 14	Allen - 124	Warren - 7	Warren - 84	Singleton - 148	King - 10
vs. SMU	Singleton - 14	Singleton - 90	Warren, Wallace III - 4	Wallace III - 48	Singleton - 122	King - 8
vs. Boise State	Allen - 17	Allen - 134	Warren - 6	Warren - 63	Allen - 134	Reed, King - 8



INDIVIDUAL GAME-BY-GAME

TACKLES

Player	S-A	Total	WVU	BGSU	KentSt	Illini	UCLA	USC	Wisc	OSU	UW	Purdue	MINN	MD	Oregon	SMU	Boise
Jaylen Reed	47-45	92	3-6	4-6	1-2	6-2	1-2	5-1	4-1	4-2	5-2	2-1	4-6	4-1	0-4	0-5	4-4
Kobe King	49-39	88	1-2	4-3	1-0	4-3	2-3	5-2	1-3	5-2	4-3	1-1	5-4	0-3	6-4	6-2	4-4
Zakee Wheatley	49-31	80	3-1	2-4	1-0	3-2	3-4	3-1	8-2	9-1	5-1	2-0	1-3	0-2	4-5	3-4	2-1
Abdul Carter	40-23	63	1-0	5-2	2-2	4-3	2-1	1-4	2-1	2-2	5-1	5-0	1-2	3-3	4-2	3-0	-
Tony Rojas	34-22	56	2-3	2-3	2-0	3-0	5-3	2-2	3-0	2-2	-	-	4-2	1-2	1-2	2-1	5-2
AJ Harris	26-19	45	0-3	1-3	-	2-2	4-1	3-0	1-0	2-1	2-1	-	4-1	1-0	5-2	0-2	1-3
Zane Durant	20-19	39	2-2	0-1	1-0	4-0	0-2	2-1	2-1	3-2	0-2	0-1	3-2	0-4	-	2-1	1-0
Dominic DeLuca	20-18	38	2-3	0-1	-	DNP	0-1		4-1	1-3	1-0	1-0	2-1	2-1	2-2	2-3	3-2
Dani Dennis-Sutton	20-16	36	1-0	1-1	1-1	1-0	1-1	4-2	1-1	-	-	3-0	0-2	3-0	0-2	1-3	3-3
Jalen Kimber	24-11	35	3-0	1-1	1-1	1-0	0-1	2-1		2-1	1-0	-	0-1	1-1	5-1	3-1	4-2
Dvon J-Thomas	14-20	34	1-1	2-2	0-1	1-0	0-1		0-2	1-1	0-1	-	2-2	1-3	2-3	2-1	2-2
Zion Tracy	29-4	33	1-0	0-1	1-0	1-1	1-1	1-0	3-0		5-0	3-1	1-0	2-0	3-0	4-0	3-0
Cam Miller	16-10	26	3-0	4-1	0-1	1-1	0-1	1-0	1-0	1-2	-	-	1-1	-	1-2	2-0	1-1
Audavion Collins	19-6	25	1-0	0-1	1-0	-	1-1	-	1-0	-	4-1	3-1	-	_	3-0	2-0	3-2
Coziah Izzard	12-13	25	0-1	1-0	-	1-1	0-1	-	2-1	1-0	DNP	2-0	0-2	0-1	1-2	2 0 3-2	1-2
Elliot Washington II	16-7	23	1-0		_	1-1	0-1	2-0	5-0	1-0	3-2	-	DNP	DNP	1-2	1-0	1-2
Tyler Elsdon	9-13	22	0-4	- 1-2	-	2-0	2-3	0-1	2-0	-	J-2	-	0-1	-	-	2-0	0-2
Amin Vanover	9-13	22	0-4	-	- 0-1	-	0-1	0	-	- 1-3	-	- 1-0		- 1-1	- 0-1	1-1	5-1
	9-11 7-9	16	- 0-2	- 1-0	0-1		1-6	-	- 2-0	0-1	- 2-0	1-0	-	DNP	DNP	DNP	DNP
Alonzo Ford Jr.		15			0-1	-		- 1-0						1-2		DNP	
Tyrece Mills	8-7	15	-	-	0-1	-	DNP 2-2	-1-0	-	1-1	1-0	2-0 2-0	2-3	1-2 2-1	-	DNP -	-
Dejuan Lane	8-6		-	-	DNP	- DNP	Z-Z DNP	- DNP		- DNP	- DNP	DNP	0-1	DNP	- DNP	- DNP	2-0 DNP
Kevin Winston	8-5 9-2	13 11	7-5 2-0	1-0 DNP	2-1		3-0	DNP	-		0-1	DNP 1-0	DNP -		DNP -	DNP -	DNP
Ta'Mere Robinson						1-0	3-0										-
Smith Vilbert	4-7	11	1-0	-	0-1	0-1	-	1-1	1-1	-	0-2	-	-	-	1-0	0-1	-
Anthony Speca	3-5	8	DNP	DNP	2-3	DNP	DNP	DNP	DNP	DNP	-	-	DNP	1-2	-	DNP	DNP
Kolin Dinkins	6-1	7	-	-	-	-	-	-	-	1-0	-	1-0	DNP	1-1	1-0	1-0	1-0
Antoine Belgrave-Shorter	3-3	6	DNP	DNP	-	DNP	DNP	DNP	DNP	DNP	DNP	2-1	-	0-1	DNP	0-1	1-0
Vaboue Toure	2-4	6	DNP	DNP	-	DNP	2-3	DNP	DNP	DNP	DNP	DNP	DNP	0-1	-	-	DNP
DaKaari Nelson	4-1	5	-		-	0-1		1-0			-	2-0	-	-	DNP	-	1-0
Kenny Woseley	3-2	5	DNP	DNP	-	DNP	DNP	DNP	DNP	DNP	-	3-0	DNP	0-2	DNP	DNP	DNP
Jon Mitchell	0-5	5	DNP	DNP	0-2	DNP	DNP	DNP	DNP	DNP	DNP	0-1	DNP	0-2	-	-	-
Kaleb Artis	2-2	4	-	-	1-1	-	-	-	-	-	0-1	1-0	-	DNP	DNP	DNP	DNP
Liam Clifford	3-0	3	-	1-0	-	-	-	1-0	-	-	-	-	-	-	1-0	-	-
Ty Blanding	2-1	3	-	DNP	1-0	DNP	DNP	DNP	DNP	DNP	-	-	DNP	1-1	DNP	DNP	DNP
Hakeem Beamon	1-2	3	0-1	-	0-1	1-0	-	-	-	-	DNP	DNP	DNP	DNP	DNP	DNP	DNP
Jaylen Harvey	2-0	2	DNP	DNP	-	DNP	DNP	DNP	DNP	DNP	DNP	1-0	DNP	1-0	DNP	DNP	DNP
Jordan Mayer	1-1	2	-	-	-	-	-	DNP	-	-	0-1	-	-	1-0	-	-	-
Harrison Wallace III	1-0	1	-	-	-	-	-	-	-	-	-	-	-	DNP	1-0	-	-
Kaytron Allen	1-0	1	-	-	1-0	-	-	-	-	-	-	-	-	-	-	-	-
Max Granville	1-0	1	DNP	DNP	-	DNP	DNP	DNP		DNP	DNP	DNP	DNP	1-0	-	-	-
Tyler Duzansky	1-0	1	-	-	-	-	-	-	-	-	-	-	-	1-0	-	-	-
Xavier Gilliam	1-0	1	DNP	DNP	-	DNP	DNP	DNP	DNP	DNP	DNP	-	DNP	1-0	DNP	DNP	DNP
Olaivavega Ioane	1-0	1	-	-	-	-	-	1-0	-	-	-	-	-	-	-	-	-
Gabe Nwosu	1-0	1	-	-	-	-	-	-	-	-	-	-	-	-	-	1-0	-
Tyler Holzworth	0-1	1	DNP	DNP	-	DNP	-	DNP	-	-	0-1	-	-	-	-	-	-
Ben Chizmar	0-1	1	DNP	DNP	0-1	DNP	DNP	DNP		DNP	DNP	DNP	DNP	DNP	DNP	DNP	DNP
Joseph Mupoyi	0-1	1	DNP	DNP	0-1	DNP	DNP	DNP		DNP	-	DNP	DNP	DNP	DNP	DNP	DNP
Ethan Black	0-1	1	DNP	DNP	DNP	DNP	DNP	DNP	DNP	DNP	-	DNP	DNP	0-1	DNP	DNP	DNP

2024

TACKLES	FOR	ידחפפ
INCUTTO	TOT	

Player	UA-A	Total	WVU	BGSU	KentSt	Illini	UCLA	USC	Wisc	OSU	UW	Purdue	MINN	MD	Oregon	SMU	Boise
Abdul Carter	19-5	21.5	-	1.0-1	1.5-3	4.0-22	1.5-8	1.5-4	-	2.0-12	4.0-25	2.0-3	-	2.0-18	-	2.0-19	-
Dani Dennis-Sutton	10-2	11.0	-	-	1.0-2	1.0-8	-	2.0-4	-	-	-	2.0-6	-	1.0-9	-	1.5-13	2.5-8
Zane Durant	7-6	10.0	1.5-12	-	1.0-1	2.0-9	0.5-8	0.5-1	0.5-1	-	-	-	2.5-6	0.5-3	-	1.0-5	-
Kobe King	6-5	8.5	-	-	-	1.5-3	0.5-1	1.0-2	0.5-0	1.0-3	1.0-5	0.5-1	1.5-6	-	1.0-1	-	-
Tony Rojas	5-2	6.0	1.5-1	-	-	1.0-2	1.0-3	-	-	0.5-1	-	-	1.0-4	-	-	1.0-2	-
Coziah Izzard	4-4	6.0	-	1.0-1	-	0.5-1	-	-	-	-	DNP	1.0-3	0.5-0	-	1.0-3	1.5-1	0.5-1
Jaylen Reed	3-6	6.0	1.0-11	-	0.5-1	0.5-4	1.0-14	-	0.5-0	0.5-1	-	-	0.5-1	-	-	0.5-1	1.0-11
Amin Vanover	3-3	4.5	-	-	-	-	0.5-8	-	-	-	-	1.0-6	-	0.5-2	0.5-1	-	2.0-14
AJ Harris	4-0	4.0	-	-	-	-	-	1.0-3	-	-	1.0-2	-	1.0-1	-	1.0-2	-	-
Cam Miller	4-0	4.0	-	-	-	1.0-7	-	-	-	-	-	-	1.0-1	-	-	2.0-9	-
Dominic DeLuca	2-4	4.0	-	-	-	DNP	0.5-0	-	-	1.5-2	-	-	0.5-0	-	-	0.5-4	1.0-1
Dvon J-Thomas	2-4	4.0	-	1.0-5	-	-	0.5-1	-	0.5-1	-	-	-	0.5-0	-	0.5-1	-	1.0-1
Alonzo Ford Jr.	3-1	3.5	-	-	-	-	-	-	2.0-2	-	1.0-2	0.5-0	-	DNP	DNP	DNP	DNP
Smith Vilbert	3-1	3.5	1.0-6	-	-	0.5-4	-	-	1.0-3	-	-	-	-	-	1.0-1	-	-
Zion Tracy	2-0	2.0	-	-	-	-	-	-	-	-	-	-	-	1.0-12	1.0-5	-	-
Audavion Collins	2-0	2.0	-	-	-	-	-	-	-	-	1.0-11	-	-	-	-	1.0-2	-
Zakee Wheatley	1-1	1.5	0.5-1	-	-	-	1.0-1	-	-	-	-	-	-	-	-	-	-
Ta'Mere Robinson	1-1	1.5	-	DNP	1.0-1	-	-	DNP	-	-	0.5-3	-	-	-	-	-	-
Hakeem Beamon	1-1	1.5	0.5-2	-	-	1.0-3	-	-	-	-	DNP	DNP	DNP	DNP	DNP	DNP	DNP
Jordan Mayer	1-1	1.5	-	-	-	-	-	DNP	-	-	0.5-3	-	-	1.0-5	-	-	-
Jalen Kimber	1-0	1.0	-	-	-	-	-	-	-	-	-	-	-	-	-	-	1.0-2
Ty Blanding	1-0	1.0	-	DNP	1.0-1	DNP	DNP	DNP	DNP	DNP	-	-	DNP	-	DNP	DNP	DNP
Jaylen Harvey	1-0	1.0	DNP	DNP	-	DNP	DNP	DNP	DNP	DNP	DNP	1.0-1	DNP	-	DNP	DNP	DNP
Kaleb Artis	1-0	1.0	-	-	-	-	-	-	-	-	-	1.0-2	-	DNP	DNP	DNP	DNP
Elliot Washington II	0-1	0.5	-	-	-	-	-	-	-	0.5-0	-	-	DNP	DNP	-	-	-

SACKS

Player	UA-A	Total	WVU	BGSU	KentSt	Illini	UCLA	USC	Wisc	OSU	UW	Purdue	MINN	MD	Oregon	SMU	Boise
Abdul Carter	11-0	11	-	-	1-2	2-10	-	1-4	-	2-12	2-17	-	-	2-18	-	1-18	-
Dani Dennis-Sutton	6-1	6.5	-	-	1-2	1-8	-	-	-	-	-	1-5	-	1-9	-	1.5-13	1-5
Amin Vanover	2-3	3.5	-	-	-	-	0.5-8	-	-	-	-	1-6	-	0.5-2	0.5-1	-	1-10
Kobe King	3-0	3	-	-	-	1-3	-	-	-	1-3	1-5	-	-	-	-	-	-
Zane Durant	2-2	3	1-9	-	-	1-7	0.5-8	-	-	-	-	-	-	0.5-3	-	-	-
Jaylen Reed	2-1	2.5	-	-	-	0.5-4	1-14	-	-	-	-	-	-	-	-	-	1-11
Smith Vilbert	1-1	1.5	1-6	-	-	0.5-4	-	-	-	-	-	-	-	-	-	-	-
Jordan Mayer	1-1	1.5	-	-	-	-	-	DNP	-	-	0.5-3	-	-	1-5	-	-	-
Cam Miller	1-0	1	-	-	-	1-7	-	-	-	-	-	-	-	-	-	-	-
Zion Tracy	1-0	1	-	-	-	-	-	-	-	-	-	-	-	1-12	-	-	-
Tony Rojas	1-0	1	-	-	-	-	-	-	-	-	-	-	1-4	-	-	-	-
Audavion Collins	1-0	1	-	-	-	-	-	-	-	-	1-11	-	-	-	-	-	-
Coziah Izzard	1-0	1	-	-	-	-	-	-	-	-	DNP	1-3	-	-	-	-	-
Dominic DeLuca	0-1	0.5	-	-	-	DNP	-	-	-	-	-	-	-	-	-	0.5-4	-
Ta'Mere Robinson	0-1	0.5	-	DNP	-	-	-	DNP	-	-	0.5-3	-	-	-	-	-	-
Dvon J-Thomas	0-1	0.5	-	-	-	-	-	-	-	-	-	-	-	-	0.5-1	-	-

TURNOVERS BY GAME

PENN STAT	E: 24	GAINED				OPPONENT	: 14 (GAINED			
			PLAYS/	1st					PLAYS/	1st	
ТҮРЕ	QTR	PLAYER	YDS	DOWNS	RESULT	ТҮРЕ	QTR	PLAYER	YDS	DOWNS	RESULT
WEST VIRGINIA (3			- / .			WEST VIRGINIA (1)					
FUM	1	Jaylen Reed (no force)	3/4	0	PUNT	FUM	1	TJ Jackson (no force)	1/-19	0	FUM
FUM	4	Dani Dennis-Sutton (forced by Smith Vilber		1	MISSED FG						
INT	4	Elliot Washington II	4/22	1	HALF						
BOWLING GREEN	(2)					BOWLING GREEN (
INT	4	Tony Rojas	3/4	0	PUNT	INT	3	Jacorey Benjamin	6/16	1	PUNT
INT	4	Zakee Wheatley	1/41	0	TD						
KENT STATE (0)						KENT STATE (1)					
-	-	-	-	-	-	INT	1	Kameron Olds	4/13	1	PUNT
ILLINOIS (2)						ILLINOIS (0)					
INT	4	AJ Harris	8/41	3	TD	-	-	-	-	-	-
FUM	4	Smith Vilbert (forced by Abdul Carter)	1/-2	0	HALF						
UCLA (0)						UCLA (0)					
-	-	-	-	-	-	-	-	-	-	-	-
USC (1)						USC (3)					
INT	4	Jaylen Reed	2/6	0	INT	INT	2	Desman Stephens II	4/-2	0	FG
		Jujienneeu	2/0	0		INT	3	Easton Mascarenas-Arnold	4/2	0	FG
						INT	4	Duce Robinson	-	-	HALF
								buce hobilison			
WISCONSIN (1)						WISCONSIN (0)					
INT*	3	Jaylen Reed	-/19	0	RETTD	FUM	1	Nyzier Fourqurean	6/10	1	Punt
OHIO STATE (2)						OHIO STATE (1)					
INT*	1	Zion Tracy	-/31	0	RET TD	INT	2	Davison Igbinosun	1/-2	0	HALF
FUM	2	TEAM (forced by Zakee Wheatley)	6/30	2	PUNT						
WASHINGTON (1)						WASHINGTON (1)					
INT	2	Jaylen Reed	8/58	2	TD	FUM	3	Jordan Shaw (forced by Carson Bruener)	8/28	1	FG
PURDUE (0)	-	-	-	-		PURDUE (0)	-	-		-	
MINNESOTA (2)						MINNESOTA (0)					
INT	2	Dominic DeLuca	4/-5	0	FG		-	-	-	-	-
FUM	4	Zakee Wheatley (no force)	7/26	2	FG						
MARYLAND (3)						MARYLAND (1)					
INT	2	Audavion Collins	6/46	2	TD	FUM	1	Tommy Akingbesote (forced by Akingbesote) 1/25	0	TD
INT	2	Tony Rojas	10/55	4	FGA						
INT	4	Dejuan Lane	4/13	0	TD						
OREGON (0)						OREGON (2)					
-	-	-	-	-	-	INT	2	Dontae Manning	1/1	0	TD
						INT	4	Nikko Reed	5/13	1	HALF
SMU (3)						SMU (1)					
INT*	1	Dominic DeLuca	-/23	-	TD	INT	4	Brandon Crossley	5/42	2	TD
INT*	2	Tony Rojas	-/59	-	TD						
INT	2	Dominic DeLuca	9/75	2	TD						
BOISE STATE (4)						BOISE STATE (4)					
FUM	1	Zakee Wheatley (forced by Kobe King)	2/16	1	FUM	FUM	1	Seyi Oladipo (no force)	4/13	1	PUNT
INT	4	Zakee Wheatley	3/9	0	PUNT						
INT	4	Zion Tracy	3/0	0	PUNT						
INT	4	Tyrece Mills	1/-1	0	HALF						



TURNOVERS BY PLAYER

FUMBLES

Player	No-Lost	WVU	BGSU	KentSt	Illini	UCLA	USC	Wisc	osu	UW	Purdue	MINN	MD	Oregon	SMU	Boise
Beau Pribula	3-0	-	-	-	-	-	-	1-0	-	-	-	-	2-0	-	DNP	DNP
Drew Allar	3-3	-	-	-	-	-	-	1-1	-	1-1	-	-	-	-	-	1-1
Kaden Saunders	1-0	-	1-0	-	-	DNP	DNP	DNP	DNP	DNP	DNP	DNP	DNP	DNP	DNP	DNP
Nicholas Singleton	1-1	-	-	-	-	DNP	-	-	-	-	-	-	1-1	-	-	-
Kaytron Allen	1-0	-	-	-	-	-	-	-	-	-	-	-	1-0	-	-	-
Tyler Warren	1-0	-	-	-	-	-	-	-	-	-	-	-	-	1-0	-	-
Jake Spencer	1-0	-	DNP	1-0	DNP	-	DNP	DNP	DNP	DNP	DNP	DNP	DNP	DNP	DNP	DNP

FORCED FUMBLES

Player	Number	WVU	BGSU	KentSt	Illini	UCLA	USC	Wisc	osu	UW	Purdue	MINN	MD	Oregon	SMU	Boise
Abdul Carter	2	-	-	-	1	-	-	-	-	1	-	-	-	-	-	-
Smith Vilbert	2	1	-	-	-	-	-	-	-	-	-	-	-	1	-	-
Jaylen Reed	1	-	-	-	-	1	-	-	-	-	-	-	-	-	-	-
Kevin Winston	1	1	-	DNP	DNP	DNP	DNP	-	DNP	DNP	DNP	DNP	DNP	DNP	DNP	DNP
Zakee Wheatley	1	-	-	-	-	-	-	-	1	-	-	-	-	-	-	-
Amin Vanover	1	-	-	-	-	-	-	-	-	-	-	-	-	-	-	1
Dani Dennis-Sutton	1	-	-	1	-	-	-	-	-	-	-	-	-	-	-	-
Kobe King	1	-	-	-	-	-	-	-	-	-	-	-	-	-	-	1

FUMBLES RECOVERED

Player	Number	WVU	BGSU	KentSt	Illini	UCLA	USC	Wisc	osu	UW	Purdue	MINN	MD	Oregon	SMU	Boise
Zakee Wheatley	2	-	-	-	-	-	-	-	-	-	-	1	-	-	-	1
Jaylen Reed	1	1	-	-	-	-	-	-	-	-	-	-	-	-	-	-
Dani Dennis-Sutton	1	1	-	-	-	-	-	-	-	-	-	-	-	-	-	-
Smith Vilbert	1	-	-	-	1	-	-	-	-	-	-	-	-	-	-	-

INTERCEPTIONS

Player	Total	at WVU	BG	KSU	ILL	UCLA	at USC	at WIS	OSU	WASH	at PUR	at MINN	UMD	UO	vs. SMU	BSU	ND
Audavion Collins	1	-	-	-	-	-	-	-	-	-	-	-	1	-	-	-	-
Dominic DeLuca	3	-	-	-	-	-	-	-	-	-	-	1	-	-	2	-	-
AJ Harris	1	-	-	-	1	-	-	-	-	-	-	-	-	-	-	-	-
Dejuan Lane	1	-	-	-	-	-	-	-	-	-	-	-	1	-	-	-	-
Tyrece Mills	1	-	-	-	-	-	-	-	-	-	-	-	-	-	-	1	-
Jaylen Reed	1	-	-	-	-	-	1	1	-	1	-	-	-	-	-	-	-
Tony Rojas	3	-	1	-	-	-	-	-	-	-	-	-	1	-	1	-	-
Zion Tracy	2	-	-	-	-	-	-	-	1	-	-	-	-	-	-	1	-
Elliot Washington	1	1	-	-	-	-	-	-	-	-	-	-	-	-	-	-	-
Zakee Wheatley	2	-	1	-	-	-	-	-	-	-	-	-	-	-	-	1	-

INTE	INTERCEPTIONS THROWN																	
Player	Total	at WVU	BG	KSU	ILL	UCLA	at USC	at WIS	OSU	WASH	at PUR	at MINN	UMD	UO	vs. SMU	BSU	ND	
Drew Allar	7	-	1	-	-	-	3	-	1	-	-	-	-	2	-	-	-	
Ethan Grunkem	neyer 1	-	-	-	-	-	-	-	-	-	-	-	-	-	1	-	-	
Beau Pribula	1	-	-	1	-	-	-	-	-	-	-	-	-	-	-	-	-	

SCORING BREAKDOWN

PEN	IN ST	ATE DRIVES	OPPO	NENT	DRIVES	
Totals: 77	scoring driv	es (61 TD, 16 FG)	Totals: 45	scoring driv	es (25 TD, 20 FG)	
Special T	eams/Defer	nsive Touchdowns:	Special Te	ams/Defer	sive Touchdowns:	
19-yard IN	IT return by J	aylen Reed				
31-yard IN	IT return by Z	ion Tracy				
23-yard IN	IT return by D	Dominic DeLuca				
59-yard IN	IT return by T	ony Rojas				
LONGEST	DRIVES BY:		LONGEST	DRIVES BY:		
Plays:	16	2x, Last: vs. Washington (11/9)	Plays:	16	UCLA (10/5)	
	14	3x, Last: vs. Washington (11/9)		15	Washington (11/9)	
Yards:	97	vs. Oregon (12/7)	Yards:	89	at USC (10/12)	
	93	at Purdue (11/16)		84	vs. Oregon (12/7)	
Time:	8:39	Washington (11/9)	Time:	7:56	UCLA (10/5)	
	8:36	UCLA (10/5)		7:23	Washington (11/9)	



LONG PLAY BREAKDOWN

BY YARDAGE

OFFENSE (70)

Yards	Туре	Player(s)	Opponent
78	Run	Smith, Corey	Washington
59*	Pass	Evans, Omari from Allar, Drew	Kent State
58*	Run	Singleton, Nicholas	vs. Boise State
57 55	Pass Pass	Clifford, Liam from Allar, Drew Evans, Omari from Allar, Drew	UCLA at West Virginia
55 50*	Pass Pass	Wallace III, Harrison from Allar, Drew	at West Virginia
30 49*	Run	Pribula, Beau	at west virginia at Purdue
48*	Run	Warren, Tyler	at Purdue
46*	Pass	Wallace III, Harrison from Allar, Drew	at Purdue
45*	Pass	Evans, Omari from Allar, Drew	at Minnesota
42	Pass	Clifford, Liam from Allar, Drew	Kent State
41	Run	Singleton, Nicholas	vs. Oregon
41*	Run	Singleton, Nicholas	Bowling Green
40*	Run	Singleton, Nicholas	at West Virginia
40	Run	Singleton, Nicholas	at West Virginia
39	Pass	Fleming, Julian from Allar, Drew	Kent State
38*	Pass	Evans, Omari from Allar, Drew	vs. Boise State
38	Pass	Warren, Tyler from Allar, Drew	at Purdue
38	Pass	Evans, Omari from Allar, Drew	Kent State
34 33	Pass Run	Warren, Tyler from Allar, Drew	at USC Ohio State
32	Run	Warren, Tyler Allen, Kaytron	vs. Oregon
32*	Pass	Warren, Tyler from Allar, Drew	at USC
32 31	Pass	Warren, Tyler from Allar, Drew	Ohio State
30	Pass	Warren, Tyler from Allar, Drew	Bowling Green
29	Run	Warren, Tyler	Maryland
29	Pass	Warren, Tyler from Allar, Drew	Bowling Green
29*	Pass	Evans, Omari from Allar, Drew	Bowling Green
28	Pass	Warren, Tyler from Allar, Drew	at Minnesota
28	Pass	Wallace III, Harrison from Allar, Drew	Washington
27	Pass	Warren, Tyler from Allar, Drew	at Purdue
27	Pass	Singleton, Nicholas from Allar, Drew	at Wisconsin
26	Run	Allen, Kaytron	vs. Oregon
26	Pass	Clifford, Liam from Allar, Drew	UCLA
26	Run	Allen, Kaytron	Bowling Green
26	Run	Allen, Kaytron	Bowling Green
25*	Run	Allen, Kaytron	vs. SMU
25	Pass	Wallace III, Harrison from Allar, Drew	vs. SMU
25	Pass	Wallace III, Harrison from Allar, Drew	at USC
25	Pass	Wallace III, Harrison from Allar, Drew	UCLA
24 24	Run Pass	Allen, Kaytron	vs. Oregon
24 24*	Pass Pass	Evans, Omari from Allar, Drew Reynolds, Luke from Pribula, Beau	Maryland at Purdue
24 24	Pass	Wallace III, Harrison from Allar, Drew	Ohio State
24* 24*	Run	Allen, Kaytron	at Wisconsin
24	Pass	Clifford, Liam from Allar, Drew	UCLA
24	Run	Singleton, Nicholas	Bowling Green
23	Run	Allen, Kaytron	vs. Boise State
23	Run	Allen, Kaytron	vs. Boise State
23	Pass	Dinkins, Khalil from Allar, Drew	Maryland
23	Pass	Clifford, Liam from Pribula, Beau	at Wisconsin
23	Pass	Warren, Tyler from Allar, Drew	Bowling Green
22	Run	Allar, Drew	vs. Oregon
22*	Pass	Evans, Omari from Allar, Drew	vs. Oregon
22*	Pass	Singleton, Nicholas from Allar, Drew	vs. Oregon
22	Pass	Warren, Tyler from Allar, Drew	Bowling Green
21	Pass	Reynolds, Luke from Pribula, Beau	at Purdue
21	Pass	Warren, Tyler from Allar, Drew	Washington
21	Pass	Wallace III, Harrison from Allar, Drew	Ohio State
21	Pass	Warren, Tyler from Allar, Drew	at USC
21	Pass	Warren, Tyler from Allar, Drew	at USC
21	Pass	Fleming, Julian from Allar, Drew	Kent State
20	Pass	Wallace III, Harrison from Allar, Drew	vs. Boise State
20	Pass	Warren, Tyler from Allar, Drew	Maryland
20 20	Pass Pass	Allen, Kaytron from Allar, Drew	at Purdue Washington
20 20	Pass Pass	Clifford, Liam from Allar, Drew Wallace III, Harrison from Allar, Drew	Washington Washington
20 20	Pass Pass	Wallace III, Harrison from Allar, Drew Warren, Tyler from Allar, Drew	at USC
20 20	Pass Pass	Wallace III, Harrison from Allar, Drew	Illinois
	Pass	Allen, Kaytron from Allar, Drew	at West Virginia
20*	Pace		

DEFENSE (8)

Yards	Туре	Player(s)	Opponent
59*	INT	Rojas, Tony	vs. SMU
54	INT	Lane, Dejuan	Maryland
31*	INT	Tracy, Zion	Ohio State
29	INT	DeLuca, Dominic	at Minnesota
28	INT	Wheatley, Zakee	vs. Boise State
23*	INT	DeLuca, Dominic	vs. SMU
22*	INT	Reed, Jaylen	at USC
20	INT	Harris, A.J.	Illinois

SPECIAL TEAMS (10)

Yards	Туре	Player(s)	Opponent
66	KR	Singleton, Nicholas	Maryland
32	Run	Reynolds, Luke (on fake punt)	at Minnesota
27	KR	Martin Jr., Quinton	UCLA
25	KR	Singleton, Nicholas	vs. SMU
25	KR	Singleton, Nicholas	Ohio State
23	KR	Singleton, Nicholas	Ohio State
23	PR	Saunders, Kaden	Kent State
22	KR	Singleton, Nicholas	at USC
20	KR	Singleton, Nicholas	Illinois
20	KR	Singleton, Nicholas	at West Virginia

* - touchdown scored on play



LONG PLAY BREAKDOWN

LONG PLAYS BY THE NUMBERS

BY YARDAG	iΕ		BY TYPE		
Yards	No.	TD	Туре	No.	TD
100+	0	0	Rushing	22	7
90-99	0	0	Passing	49	11
80-89	0	0	Punt returns	1	0
70-79	1	0	Kick returns	8	0
60-69	1	0	Interception Returns	8	3
50-59	7	4	Fumble returns	0	0
40-49	9	6	Other	0	0
30-39	12	3	TOTAL	88	21
20-29	58	8			

PENN STATE (88 PLAYS)								
Play	#	Long	Play	Opponent				
Passing	49	59*	Evans, Omari from Allar, Drew	Kent State				
Rushing	22	78	Smith, Corey	Washington				
Kick Return	8	66	Singleton, Nicholas	Maryland				
Punt Return	1	23	Saunders, Kaden	Kent State				
Int. Return	8	59*	Rojas, Tony	SMU				

OPPO	NEN	ITS	65 PLAYS)	
Play	#	Long	Play	Opponent
Passing	44	53*	Lauter, Matt from Madsen, Maddux	2x; Last, vs. Boise State
Rushing	12	75*	Joyner, Quinten	at USC
Kick Return	10	41	Smith, Brashard	SMU
Int. Return	2	32	Stephens II, Desman	at USC

20+ YARD PLAYS BY PLAYER

Player	No.	TD	R	Р	KR	PR	IR	FR
Allar, Drew	1	-	1	-	-	-	-	-
Allen, Kaytron	11	3	9	2	-	-	-	-
Clifford, Liam	6	-	-	6	-	-	-	-
DeLuca, Dominic	2	1	-	-	-	-	2	-
Dinkins, Khalil	1	-	-	1	-	-	-	-
Evans, Omari	8	5	-	8	-	-	-	-
Fleming, Julian	2	-	-	2	-	-	-	-
Harris, A.J.	1	-	-	-	-	-	1	-
Lane, Dejuan	1	-	-	-	-	-	1	-
Martin Jr., Quinton	1	-	-	-	1	-	-	-
Pribula, Beau	1	1	1	-	-	-	-	-
Reed, Jaylen	1	-	-	-	-	-	1	-
Reynolds, Luke	3	1	1	2	-	-	-	-
Rojas, Tony	1	1	-	-	-	-	1	-
Saunders, Kaden	1	-	-	-	-	1	-	-
Singleton, Nicholas	15	4	6	2	7	-	-	-
Smith, Corey	1	-	1	-	-	-	-	-
Tracy, Zion	1	1	-	-	-	-	1	-
Wallace III, Harrison	11	2	-	11	-	-	-	-
Warren, Tyler	18	2	3	15	-	-	-	-
Wheatley, Zakee	1	-	-	-	-	-	1	-
TOTAL	88	21	22	49	8	1	8	-

LONGEST PLAYS OF THE YEAR

Rushing 78	Smith, Corey	Washington (11/9)
Rushing Touchdov 58*	vn Singleton, Nicholas	vs. Boise State (12/31)
Passing 59*	Evans, Omari from Allar, Drew	Kent State (9/21)
Passing Touchdov 59*	vn Evans, Omari from Allar, Drew	Kent State (9/21)
Kick Return 66	Singleton, Nicholas	Maryland (11/30)
Punt Return 23	Saunders, Kaden	Kent State (9/21)
Interception Retu 59*	I rn Rojas, Tony	vs. SMU (12/21)
Fumble Return 9	Vilbert, Smith (forced by Carter, Abdul)	Illinois (9/28)
Punt 63	Thompson, Riley	vs. Boise State (12/31)
Field Goal 49	Barker, Ryan	Maryland (11/30)

* - touchdown scored on play

* - touchdown scored on play

OPPONENT	LT	LG	C	RG	RT	TE	QB	RB	WR	WR	WR/TE/R
at West Virginia	Shelton	loane	Dawkins	Wormley	Donkoh	Warren	Allar	Singleton	Wallace III	Clifford	Rappleyea (
Bowling Green	Shelton	loane	Dawkins	Wormley	Donkoh	Warren	Allar	Singleton	Wallace III	Evans	Reynolds (1
Kent State	Shelton	loane	Dawkins	Wormley	Donkoh	Warren	Allar	Allen	Wallace III	Clifford	Fleming (W
Illinois	Shelton	loane	Dawkins	Wormley	Donkoh	Warren	Allar	Singleton	Wallace III	Clifford	Reynolds (1
UCLA	Shelton	loane	Dawkins	Wormley	Donkoh	Warren	Allar	Allen	Wallace III	Evans	Dinkins (T
at USC	Shelton	loane	Dawkins	Wormley	Donkoh	Warren	Allar	Singleton	Wallace III	Clifford	Dinkins (T
at Wisconsin	Shelton	loane	Dawkins	Wormley	Donkoh	Warren	Allar	Allen	Wallace III	Clifford	Reynolds (1
Ohio State	Shelton	loane	Dawkins	Wormley	Rucci	Warren	Allar	Singleton	Wallace III	Clifford	Dinkins (T
Washington	Shelton	loane	Dawkins	Wormley	Donkoh	Warren	Allar	Singleton	Wallace III	Clifford	Allen (RB
at Purdue	Shelton	loane	Dawkins	Wormley	Donkoh	Warren	Allar	Allen	Wallace III	Evans	Dinkins (T
at Minnesota	Shelton	loane	Dawkins	Wormley	Donkoh	Warren	Allar	Singleton	Wallace III	Clifford	Evans (WF
Maryland	Shelton	loane	Dawkins	Wormley	Rucci	Warren	Allar	Singleton	Evans	Fleming	Dinkins (T
vs. Oregon	Shelton	loane	Dawkins	Wormley	Rucci	Warren	Allar	Singleton	Wallace III	Evans	Clifford (W
vs. SMU	Shelton	loane	Dawkins	Wormley	Rucci	Warren	Allar	Singleton	Wallace III	Clifford	Dinkins (T
vs. Boise State	Shelton	loane	Dawkins	Wormley	Rucci	Warren	Allar	Singleton	Wallace III	Clifford	Fleming (W

DEFENSIVE STARTERS

LB King	LB/DB/DL Wheatley (S)	СВ	S	s	CB
5	Wheatley (S)			-	CD CD
14		Harris	Winston Jr.	Reed	Kimber
King	Wheatley (S)	Harris	Winston Jr.	Reed	Miller
King	Miller (CB)	Washington II	Wheatley	Reed	Kimber
King	Nelson (LB)	Harris	Wheatley	Reed	Kimber
King	DeLuca (LB)	Harris	Wheatley	Reed	Kimber
King	Miller (CB)	Harris	Wheatley	Reed	Kimber
King	Miller (CB)	Harris	Wheatley	Reed	Kimber
King	DeLuca (LB)	Harris	Wheatley	Reed	Kimber
King	DeLuca (LB)	Harris	Wheatley	Reed	Kimber
King	Tracy (DB)	Harris	Wheatley	Reed	Kimber
King	DeLuca (LB)	Harris	Wheatley	Reed	Kimber
King	Tracy (DB)	Harris	Wheatley	Reed	Kimber
King	DeLuca (LB)	Harris	Wheatley	Reed	Kimber
King	Tracy (DB)	Harris	Wheatley	Reed	Kimber
King	Vanover (DE)	Harris	Wheatley	Reed	Kimber
	King King King King King King King King	King Miller (CB) King Nelson (LB) King DeLuca (LB) King Miller (CB) King DeLuca (LB) King DeLuca (LB) King DeLuca (LB) King DeLuca (LB) King Tracy (DB) King Tracy (DB) King DeLuca (LB) King Tracy (DB) King DeLuca (LB) King DeLuca (LB) King Tracy (DB) King Tracy (DB) King Tracy (DB)	King Miller (CB) Washington II King Nelson (LB) Harris King DeLuca (LB) Harris King Miller (CB) Harris King Miller (CB) Harris King DeLuca (LB) Harris King Tracy (DB) Harris King DeLuca (LB) Harris King DeLuca (LB) Harris	King Miller (CB) Washington II Wheatley King Nelson (LB) Harris Wheatley King DeLuca (LB) Harris Wheatley King Miller (CB) Harris Wheatley King Miller (CB) Harris Wheatley King DeLuca (LB) Harris Wheatley King Tracy (DB) Harris Wheatley King Tracy (DB) Harris Wheatley King DeLuca (LB) Harris Wheatley King Tracy (DB) Harris Wheatley King DeLuca (LB) Harris Wheatley King Tracy (DB) Harris Wheatley	King Miller (CB) Washington II Wheatley Reed King Nelson (LB) Harris Wheatley Reed King DeLuca (LB) Harris Wheatley Reed King DeLuca (LB) Harris Wheatley Reed King Miller (CB) Harris Wheatley Reed King DeLuca (LB) Harris Wheatley Reed King Tracy (DB) Harris Wheatley Reed King DeLuca (LB) Harris Wheatley Reed King Tracy (DB) Harris Wheatley Reed King DeLuca (LB) Harris Wheatley Reed King DeLuca (LB) Harris Wheatley Reed King DeLuca (LB) Harris Wheatley Reed King Tracy (DB)

CAREER STARTS

Player	′20	'21	'22	'23	'24	Total
Wormley, Sal (OL)	-	-	12	12	15	39
Carter, Abdul (LB/DE)	-	-	6	12	15	33
Warren, Tyler (TE)	-	-	3	11	15	29
Allar, Drew (QB)	-	-	-	12	15	27
Reed, Jaylen (S)	-	-	-	12	15	27
Durant, Zane (DT)	-	-	-	11	15	26
Ford Jr., Alonzo (DT)	-	13*	12*	-	-	25
Kimber, Jalen (CB)	-	-	-	11 %	14	25
King, Kobe (LB)	-	-	-	10	15	25
Fleming, Julian (WR)	-	1^	9^	11^	3	24
Singleton, Nicholas (RB)	-	-	7	6	11	24
J-Thomas, Dvon (DT)	-	1	-	7	15	23
loane, Vega (OL)	-	-	-	4	15	19
Shelton, Drew (OL)	-	-	4	-	15	19
Wallace III, Harrison (WR)	-	-	-	5	14	19
Dawkins, Nick (OL)	-	-	-	-	15	15
Dennis-Sutton, Dani (DE)	-	-	-	2	13	15
Rojas, Tony (LB)	-	-	-	-	15	15
Wheatley, Zakee (S)	-	-	-	-	15	15
Allen, Kaytron	-	-	3	6	5	14
Winston Jr., Kevin (S)	-	-	-	12	2	14

Player	′20	'21	'22	'23	'24	Tota	
Harris, A.J. (CB)	-	-	-	-	14	14	
Clifford, Liam (WR)	-	-	-	1	11	12	
Elsdon, Tyler (LB)	-	-	12	-	-	12	
Donkoh, Anthony (OL)	-	-	-	-	10	10	
Nelson, JB (OL)	-	-	-	8	-	8	
Izzard, Coziah (DT)	-	7	-	-	-	7	
Dinkins, Khalil (TE)	-	-	-	-	6	6	
Evans, Omari (WR)	-	-	-	-	6	6	
DeLuca, Dominic (LB)	-	-	-	-	5	5	
Rucci, Nolan (OL)	-	-	-	-	5	5	
Miller, Cam (CB)	-	-	-	-	4	4	
Carlan, Mason (OL)	-	-	-	3 #	-	3	
Reynolds, Luke (TE)	-	-	-	-	3	3	
Tracy, Zion (CB)	-	-	-	-	3		
Vanover, Amin (DE)	-	-	-	-	3	3	
Nelson, DaKaari (LB)	-	-	-	-	1	1	
Rappleyea, Andrew (TE)	-	-	-	-	1	1	
Vilbert,Smith (DE)	-	1	-	-	-	1	
Washington II, Elliot (CB)	-	-	-	-	1	1	
* Old Dominion	^ Ohio State		% Florida		# Air Force		



		CHAR		VCII			at 1150	at Wic	0511	WACH	at DUD	at MINN	шил	110	CALL	peu
	GP/GS 14/5	at WVU XXX	BG XXX	XXX	-	UCLA START	at USC XXX	at WIS XXX	OSU Start	WASH START	at PUR XXX	at MINN START	XXX	UO START	SMU XXX	BSU XXX
	15/15	START	START	START	START	START	START	START	START	START	START	START	START	START	START	START
	15/11	START	XXX	START	START	XXX	START	START	START	START	XXX	START	XXX	START	START	START
Winston Jr., Kevin	2/2	START	START	-	-	-	-	-	-	-	-	-	-	-	-	-
Fleming, Julian	15/3	XXX	XXX	START	XXX	XXX	XXX	XXX	XXX	XXX	XXX	XXX	START	XXX	XXX	START
Kimber, Jalen	15/14	START	XXX	START	XXX	START	START	START	START	START	START	START	START	START	START	START
Harris, A.J.	15/14	START	START	XXX	XXX	START	START	START	START	START	START	START	START	START	START	START
Denmark, Tyseer	3/0	-	-	XXX	-	-	-	-	-	-	XXX	-	XXX	-	-	-
Miller, Cam	15/4	XXX	START	START	XXX	XXX	START	START	XXX	XXX	XXX	XXX	XXX	XXX	XXX	XXX
	15/6	XXX	START	XXX	XXX	START	XXX	XXX	XXX	XXX	START	START	START	START	XXX	XXX
	15/15	START	START	START	START	START	START	START	START	START	START	START	START	START	START	START
Wallace III, Harrison	15/14	START	START	START	START	START	START	START	START	START	START	START	XXX	START	START	START
Saunders, Kaden	4/0	XXX	XXX	XXX	XXX	-	-	-	-	-	-	-	-	-	-	-
Tracy, Zion	15/3	XXX	XXX	XXX	XXX	XXX	XXX	XXX	XXX	XXX	START	XXX	START	XXX	START	XXX
	14/1	XXX	XXX	XXX	START	XXX	XXX	XXX	XXX	XXX	XXX	XXX	XXX	-	XXX	XXX
	13/0	XXX	XXX	XXX	XXX	XXX	XXX	XXX	XXX	XXX	XXX	XXX	XXX	XXX	-	-
	13/1	XXX	XXX	START	XXX	XXX	XXX	XXX	XXX	XXX	XXX	-	-	XXX	XXX	XXX
	14/11	START	START	XXX	START	-	START	XXX	START	START	XXX	START	START	START	START	START
	15/0	XXX	XXX	XXX	XXX	XXX	XXX	XXX	XXX	XXX	XXX	XXX	XXX	XXX	XXX	XXX
	15/15	START	START	START	START	START	START	START	START	START	START	START	START	START	START	START
	10/0	XXX	XXX	XXX	-	XXX	-	XXX	-	XXX	XXX	XXX	XXX	-	XXX	-
	11/0	XXX	-	XXX	-	XXX	XXX	XXX	XXX	XXX	XXX	XXX	XXX	-	XXX	-
2 Mitchell, Jon	6/0	-	-	XXX	-	-	-	-	-	-	XXX	-	XXX	XXX	XXX	XXX
	15/5	XXX	XXX	START	START	START	XXX	START	XXX	START	START	XXX	XXX	XXX	XXX	XXX
	15/15	START	START	START	START	START	START	START	START	START	START	START	START	START	START	START
	13/0	XXX	XXX	XXX	XXX	-	XXX	XXX	XXX	XXX	XXX	XXX	XXX	XXX	-	XXX
	15/3	XXX	XXX	XXX	XXX	XXX	XXX	XXX	START	START	XXX	XXX	XXX	XXX	XXX	START
	15/15	START	START	START	START	START	START	START	START	START	START	START	START	START	START	START
	14/6	-	XXX	XXX	XXX	START	START	XXX	START	XXX	START	XXX	START	XXX	START	XXX
7 Ethan Grunkemeyer	1/0	-	-	-	-	-	-	-	-	-	-	-	-	-	XXX	-
7 Woseley, Kenny	4/0	-	-	XXX	-	-	-	-	-	XXX	XXX	-	XXX	-	-	-
8 Schlaffer, Joey	3/0	XXX	-	XXX	-	-	-	-	-	-	-	-	-	-	XXX	-
8 Granville, Max 1 Toure, Vaboue	5/0	-	-	XXX XXX	-	XXX	-	-	-	-	-	-	XXX XXX	XXX XXX	XXX XXX	XXX
	5/0	-	-	XXX	-	-	-	-	-	-	XXX	XXX	XXX	-	XXX	XXX
	6/0	XXX		XXX	XXX	XXX		XXX	XXX	XXX	XXX	XXX	XXX	XXX	XXX	XXX
4 Robinson, Ta'Mere	13/0	-	-	-	-	-	-	-	-	XXX	XXX	-	XXX	-	XXX	-
4 Smith, Corey 5 Martin, Quinton	4/0 6/0	-	-	XXX	-	XXX	XXX	-	-	-	-	-	XXX	XXX	XXX	-
6 Wallace, Cam	3/0	XXX	XXX	XXX	-	-	-	-	-	-	-	-	-	-	-	-
7 Payne, Lamont	1/0	-	-	XXX	-	-	-	-	-	-	-	-	-	-	-	-
	15/15	START	START	START	START	START	START	START	START	START	START	START	START	START	START	START
	15/0	XXX	XXX	XXX	XXX	XXX	XXX	XXX	XXX	XXX	XXX	XXX	XXX	XXX	XXX	XXX
0 Davis, Amiel	1/0	-	-	XXX	-	-	-	-	-	-	-	-	-	-	-	-
	14/0	XXX	XXX	XXX	XXX	XXX	XXX	XXX	XXX	XXX	XXX	-	XXX	XXX	XXX	XXX
	15/13	START	START	START	START	START	START	START	XXX	XXX	START	START	START	START	START	START
4 Holzworth, Tyler	11/0	-	-	XXX	-	XXX	-	XXX	XXX	XXX	XXX	XXX	XXX	XXX	XXX	XXX
5 Sokach-Minnick, Blaise		-	-	XXX	-	-	-	-	-	-	-	-	-	-	-	-
8 Yates, Winston	1/0	-	-	XXX	-	-	-	-	-	-	-	-	-	-	-	-
9 Blanding, Ty	5/0	XXX	-	XXX	-	-	-	-	-	XXX	XXX	-	XXX	-	-	-
0 Speca, Anthony	5/0	-	-	XXX	-	-	-	-	-	XXX	XXX	-	XXX	XXX	-	-
	15/15	START	START	START	START	START	START	START	START	START	START	START	START	START	START	START
	15/0	XXX	XXX	XXX	XXX	XXX	XXX	XXX	XXX	XXX	XXX	XXX	XXX	XXX	XXX	XXX
	15/15	START	START	START	START	START	START	START	START	START	START	START	START	START	START	START
4 Harvey, Jaylen	3/0	-	-	XXX	-	-	-	-	-	-	XXX	-	XXX	-	-	-
5 Pryts, Jackson	1/0	-	-	XXX	-	-	-	-	-		-	-	-	-	-	-
8 Duzansky, Tyler	15/0	XXX	XXX	XXX	XXX	XXX	XXX	XXX	XXX	XXX	XXX	XXX	XXX	XXX	XXX	XXX
9 Chizmar, Ben	1/0	-	-	XXX	-	-	-	-	-	-	-	-	-	-	-	-
	11/0	XXX	XXX	XXX	XXX	XXX	XXX	XXX	XXX	XXX	XXX	XXX	-	-	-	-
	15/0	XXX	XXX	XXX	XXX	XXX	XXX	XXX	XXX	XXX	XXX	XXX	XXX	XXX	XXX	XXX
1 Beamon, Hakeem	8/0 15/0	XXX XXX	XXX XXX	XXX XXX	XXX XXX	XXX XXX	XXX XXX	XXX XXX	XXX XXX	XXX	XXX	XXX	XXX	XXX	XXX	XXX
	15/0	START	START	START	START	START	START	START	START	START	START	START	START	START	START	START
4 Gilliam, Xavier	3/0	-	-	XXX	SIAKI -	-	-	-	- STAKI	SIAKI -	XXX	- START	XXX	-	-	SIAKI
5 Onoh, Chimdy	5/0		-	XXX	-	-	-	-	-	-	-	-	XXX	XXX	XXX	XXX
	15/0	XXX	XXX	XXX	XXX	XXX	XXX	XXX	XXX	XXX	XXX	XXX	XXX	XXX	XXX	XXX
6 Mupoyi, Joseph	2/0	-	-	XXX	-	-	-	-	-	XXX	-	-	-	-	-	-
	11/0	XXX	XXX	XXX	XXX	XXX	XXX	XXX	XXX	XXX	XXX	XXX	-	-	-	-
	15/0	XXX	XXX	XXX	XXX	XXX	XXX	XXX	XXX	XXX	XXX	XXX	XXX	XXX	XXX	XXX
4 Boyer, Eagan	4/0	-	-	XXX	-	-	-	-	-	-	XXX	-	XXX	-	XXX	-
	15/15	START	START	START	START	START	START	START	START	START	START	START	START	START	START	START
	11/10	START	START	START	START	START	START	START	XXX	START	START	START	-	-	-	-
	15/15	START	START	START	START	START	START	START	START	START	START	START	START	START	START	START
	15/5	XXX	XXX	XXX	XXX	XXX	XXX	XXX	START	XXX	XXX	XXX	START	START	START	START
	15/0	XXX	XXX	XXX	XXX	XXX	XXX	XXX	XXX	XXX	XXX	XXX	XXX	XXX	XXX	XXX
	15/15	START	START	START	START	START	START	START	START	START	START	START	START	START	START	START
0 Flowers, Mehki	8/0	XXX	XXX	-	XXX	XXX	XXX	-	XXX	XXX	-	-	-	-	-	XXX
2 Black, Ethan	2/0	-	-	-	-	-	-	-	-	XXX	-	-	XXX	-	-	-
3 Spencer, Jake	3/0	XXX	-	XXX	-	XXX	-	-	-	-	-	-	-	-	-	-
	15/3	XXX	START	XXX	START	XXX	XXX	START	XXX	XXX	XXX	XXX	XXX	XXX	XXX	XXX
7 Rappleyea, Andrew	1/1	START	-	-	-	-	-	-	-	-	-	-	-	-	-	-
8 Cross, Jerry	2/0	-	-	XXX	-	-	-	-	-	-	-	-	XXX	-	-	-
9 Furmanek, Finn	1/0	-	-	-	-	-	-	-	-	-	XXX	-	-	-	-	-
	15/15	START	START	START	START	START	START	START	START	START	START	START	START	START	START	START
	15/0	XXX	XXX	XXX	XXX	XXX	XXX	XXX	XXX	XXX	XXX	XXX	XXX	XXX	XXX	XXX
3 Sahaydak, Sander	4/0	XXX	XXX	XXX	XXX	-	-	-	-	-	-	-	-	-	-	-
	13/0	-	-	XXX	XXX	XXX	XXX	XXX	XXX	XXX	XXX	XXX	XXX	XXX	XXX	XXX
	1/0	-	-	-	-	-	-	-	-	-	-	-	XXX	-	-	-
4 Cook, De'Andre						MM	MAN	XXX	XXX	XXX	WWW	VVV	XXX	VVV	VVV	XXX
4 Cook, De'Andre 5 Thompson, Riley	15/0	XXX	XXX	XXX	XXX	XXX	XXX				XXX	XXX		XXX	XXX	
4 Cook, De'Andre 5 Thompson, Riley		XXX XXX XXX	XXX XXX XXX	XXX XXX XXX	XXX XXX XXX	XXX XXX XXX	- - XXX	XXX XXX	XXX XXX	XXX	XXX XXX XXX	XXX XXX XXX	XXX XXX	XXX	XXX XXX XXX	XXX XXX



THE LAST TIME...

PENN STATE

100+ Yards Rushing: 150+ Yards Rushing: 200+ Yards Rushing: 300+ Yards Rushing: 30-34 Rushing Attempts: 35+ Rushing Attempts: Three Touchdowns Rushing: Four Touchdowns Rushing: Five Touchdowns Rushing: 50+ Yard Run: 60+ Yard Run: 70+ Yard Run: 80+ Yard Run: 90+ Yard Run: Two Players Rush For 100 Yards: QB/RB Rush For 100 Yards: Four Rushing TD in One Quarter: 300+ Yards Passing: 350+ Yards Passing: 400+ Yards Passing: 20-24 Pass Completions: 25-29 Pass Completions: 30-34 Pass Completions: 35+ Pass Completions: 30-39 Pass Attempts: 40-49 Pass Attempts: 50+ Pass Attempts: Four Touchdown Passes: Five Touchdown Passes: Four Interceptions Thrown: 300+ Yards Total Offense: 350+ Yards Total Offense: 400+ Yards Total Offense: 450+ Yards Total Offense: 100+ Yards Receiving: 150+ Yards Receiving: 200+ Yards Receiving: Two Players w/ 100 Yards Receiving: Two Players w/ 150 Yards Receiving: Back-to-Back 100 Yard Receiving Games: Three Straight 100-Yard Receiving Games: 10+ Receptions: 50+ Yard Reception: 60+ Yard Reception: 70+ Yard Reception: 80+ Yard Reception: Three Touchdowns Receiving: Four Touchdowns Receiving: 150+ All-Purpose Yards: 200+ All-Purpose Yards: 250+ All-Purpose Yards: 300+ All-Purpose Yards: Five Touchdowns Scored: Kickoff Return For Touchdown: Rushing, Receiving & Kickoff Return TD in a game: 100-Yard Kickoff Return: Punt Return For Touchdown: 80-Yard Punt Return: Zero Punts in a Game: Multiple Interceptions: 90-Yard Interception Return: Interception Return For Touchdown: Five Interceptions in a Game (Team): Multiple Forced Fumbles: Multiple Fumble Recoveries: Fumble Return For Touchdown (Defense): Fumble Return For Touchdown (Special Teams): Blocked Field Goal: Blocked Field Goal For Touchdown: Blocked Extra Point: Blocked Punt: Two Blocked Punts: Blocked Punt For Touchdown: Safety: **Two-Point Conversion Attempt:** Two-Point Conversion: 50-Yard Field Goal: Four Field Goals: Five Field Goals:

134, Kaytron Allen vs. Boise State, 2024 @ 202, Journey Brown vs. Memphis, 2019 \sim 202, Journey Brown vs. Memphis, 2019 ~ 327, Larry Johnson at Indiana, 2002 33, Saguon Barkley at Indiana, 2016 35, Zach Zwinak vs. Nebraska, 2013 Nicholas Singleton vs. Delaware, 2023 Saquon Barkley at Pittsburgh, 2016 Ki-Jana Carter vs. Michigan State, 1994 58, Nicholas Singleton vs. Boise State, 2024 @ 78, Corey Smith vs. Washington, 2024 78, Corey Smith vs. Washington, 2024 87, Nicholas Singleton vs. Utah, 2022^ 92, Saquon Barkley vs. Washington, 2017 @ Kaytron Allen (124) & Nicholas Singleton (105) vs. Oregon, 2024 Will Levis (108) & Journey Brown (103) vs. Rutgers, 2019 vs. UMass, (2nd; Belton [2], Zwinak [2]) 2014 391. Drew Allar at USC. 2024 391. Drew Allar at USC. 2024 401, Sean Clifford vs. Villanova, 2021 20, Drew Allar vs. Oregon, 2024 25, Drew Allar at Maryland, 2023 30. Drew Allar at USC. 2024 37, Sean Clifford at Purdue, 2022 39, Drew Allar vs. Oregon, 2024 43, Drew Allar at USC, 2024 52, Sean Clifford at Ohio State, 2021 Drew Allar at Maryland, 2023 Rashard Casey vs. Louisiana Tech, 2000 Zack Mills at Boston College, 2004 423 (391 P, 32 R), Drew Allar at USC, 2024 423 (391 P, 32 R), Drew Allar at USC, 2024 423 (391 P, 32 R), Drew Allar at USC, 2024 452 (398 P, 54 R), Sean Clifford at Maryland, 2019 102, Tyler Warren at Minnesota, 2024 224, Tyler Warren at USC, 2024 224. Tyler Warren at USC 2024 Jahan Dotson (127) & Parker Washington (108) at Ohio State, 2021 Geno Lewis (173) & DaeSean Hamilton (165) vs. UCF, 2014 # Tyler Warren, (127 at Purdue; 102 at Minnesota), 2024 Jahan Dotson, (108 vs. MSU; 189 at Illinois; 102 at Wisconsin), 2020-21 17, Tyler Warren at USC, 2024 57, Liam Clifford vs. UCLA, 2024 75, Tyler Warren vs. Ole Miss, 2023 & 75, Tyler Warren vs. Ole Miss, 2023 & 88, KeAndre Lambert-Smith vs. Utah, 2022 ^ Jahan Dotson at Maryland, 2021 Bobby Engram vs. Minnesota, 1993 170 (87 Rush, 17 Rec, 66 Kick Return), Nicholas Singleton vs. Maryland, 2024 228 (224 Rec, 4 Rush), Tyler Warren at USC, 2024 254 (242 Rec, 12 PR), Jahan Dotson at Maryland, 2021 358 (211 Rush, 94 Rec, 53 KR), Saquon Barkley at Iowa, 2017 (SR) 5 (4 rushing, 1 receiving), Saquon Barkley at Pittsburgh, 2016 100, Nicholas Singleton at Rutgers, 2022 Derrick Williams vs. Illinois, 2008 100, Nicholas Singleton at Rutgers, 2022 2x (56, 68), Daequan Hardy vs. UMass, 2023 81, Jahan Dotson vs. Michigan State, 2020 Washington, 2024 2, Dominic DeLuca vs. SMU, 2024 % 99, Michael Mauti at Illinois, 2012 2; Dominic DeLuca, 23 yds, Tony Rojas, 59 yds; vs. SMU, 2024 % at Rutgers, 2014 3, Lamont Wade, at Ohio State, 2019 2, Curtis Jacobs vs. Iowa, 2023 2; 14 yards, Kobe King; 70 yards, Ji'Ayir Brown; at Rutgers, 2022 14 yards, Nick Scott (forced by Irvin Charles) vs. Indiana, 2017 Arnold Ebiketie vs. Indiana, 2021 60 yards, Grant Haley (Marcus Allen block) vs. Ohio State, 2016 Parker Cothren at Northwestern, 2015 Dominic DeLuca vs. UMass, 2023 Jonathan Sutherland vs. Idaho, 2019 0 yards, Michael Yancich (Mike Hull block) vs. Ohio State, 2012 Team (Forced fumble rolled through end zone), vs. Indiana, 2023 Tyler Warren (run failed) vs. Oregon, 2024 Beau Pribula (pass completed to Nicholas Singleton) vs. Ole Miss, 2023 & 50, Alex Felkins vs. Indiana, 2023 Rvan Barker at USC. 2024

OPPONENT

104, Ashton Jeanty, Boise State, 2024 @

30, Ashton Jeanty, Boise State, 2024 @ 44, Mike Hart, Michigan, 2007 (OR)

Trevor Siemian, Northwestern, 2014

304, Maddux Madsen, Boise State, 2024 @

400, Brian Lewerke, Michigan State, 2017

532, Case Keenum, Houston, 2011 (OR) *

25, Connor Bazelak, Bowling Green, 2024

30, Aidan O'Connell, at Purdue, 2022

40. Jaxson Dart, Ole Miss, 2023 &

4, Dillon Gabriel, Oregon, 2024

181, Tez Johnson, Oregon, 2024 181, Tez Johnson, Oregon, 2024

11, Tez Johnson, Oregon, 2024

Deonta Burnett, USC, 2016 A

228, Patrick Edwards, Houston, 2011 *

53, Matt Lauter, Boise State, 2024 @

Sam Darnold, USC, 2016 ^

Luke Altmyer, Illinois, 2023

Gary Nova, Rutgers, 2014

45, Case Keenum, Houston, 2011 (OR) * 35, Maddux Madsen, Boise State, 2024 @

57, Taulia Tagovailoa, at Maryland, 2021

60, Aidan O'Connell, at Purdue, 2022

Montee Ball, Wisconsin, 2011

75, Quinten Joyner, USC, 2024

75. Ouinten Jovner, USC, 2024

75, Quinten Joyner, USC, 2024

223, Chase Brown, Illinois, 2021

(177) Donovan Edwards/(172) Blake Corum, Michigan, 2022

(177) Donovan Edwards/(172) Blake Corum, Michigan, 2022

301 (304 P, -3 RUSH), Maddux Madsen, Boise State, 2024 @

408 (379 P, 14 RUSH, 15 REC), Jaxson Dart, Ole Miss, 2023 &

542 (532 P, 10 R), Case Keenum, Houston, 2011 (OR) *

90, DeQuece Carter from Brendan Sorsby, Indiana, 2023

90, DeQuece Carter from Brendan Sorsby, Indiana, 2023

90, DeQuece Carter from Brendan Sorsby, Indiana, 2023

100, Darrynton Evans, Appalachian State, 2018

100, Darrynton Evans, Appalachian State, 2018

100, Darrynton Evans, Appalachian State, 2018

58, Lynn Bowden Jr., Kentucky, 2018 +

75. Venric Mark, Northwestern, 2012

87, Willie Reid, Florida State, 2005!

2, J.T. Tuimoloau, Ohio State, 2022

14, J.T. Tuimoloau, Ohio State, 2022

27, Lerentee McCray, Florida, 2011 \$

Jack Henderson at Minnesota, 2024

Ethan Robinson at Minnesota, 2024

50, Nathaniel Vakos, Wisconsin, 2024

Justyn Martin (pass completed to Keegan Jones), UCLA, 2024

Justyn Martin (pass completed to Keegan Jones), UCLA, 2024

Noah Ruggles, Ohio State, 2021

57, Jerron Cage, Ohio State, 2021

Dominique Dafney, Iowa, 2018

Jaylen Huskey, Maryland, 2024

100+ Yards Rushing:

150+ Yards Rushing: 200+ Yards Rushing: 30-34 Rushing Attempts: 35+ Rushing Attempts: Three Touchdowns Rushing: Four Touchdowns Rushing: 50+ Yard Run: 60+ Yard Run: 70+ Yard Run Two Players Rush For 100 Yards: 300+ Yards Passing: 400+ Yards Passing: 500+ Yards Passing: 25-29 Pass Completions: 30-44 Pass Completions: 45+ Pass Completions: 30-39 Pass Attempts: 40-49 Pass Attempts: 50+ Pass Attempts: 60+ Pass Attempts: Four Touchdown Passes: Five Touchdown Passes: Four Interceptions Thrown: Five Interceptions Thrown: 300+ Yards Total Offense: 400+ Yards Total Offense: 500+ Yards Total Offense: 100+ Yards Receiving: 150+ Yards Receiving: 200+ Yards Receiving: 10+ Receptions: 50+ Yard Reception: 70+ Yard Reception: 80+ Yard Reception: 90+ Yard Reception: Three Touchdown Receptions: Kickoff Return For Touchdown: 90-Yard Kickoff Return: 100-Yard Kickoff Return: Punt Return For Touchdown: 70-Yard Punt Return 80-Yard Punt Return: Multiple Interceptions: Interception Return For Touchdown: Fumble Return For Touchdown: Blocked Punt Blocked Punt For Touchdown: Blocked Field Goal: Blocked Extra Point: Safety: 2, Team (blocked punt, snap out of the end zone on punt), lowa, 2018 Two Safeties: Team (blocked punt, snap out of the end zone on punt), lowa, 2018 Defensive Extra Point: 50-Yard Field Goal: Four Field Goals: Two-Point Conversion Attempt: Two-Point Conversion:

- Croke Park Classic (Dublin, Ireland) | ! - Orange Bowl | \$ - Outback Bowl | ^ - Rose Bowl | * - TicketCity Bowl @ - Fiesta Bowl | + - Citrus Bowl | ~ - Goodyear Cotton Bowl | & - Chick Fil A Peach Bowl % - CFP First Round, Beaver Stadium

(SR) - School Record | (OR) - Opponent Record

(2); 14 yards, Kobe King (forced by Marquis Wilson); 70 yards, Ji'Ayir Brown (forced by Curtis Jacobs) at Rutgers, 2022



Collin Wagner vs. Temple, 2010