

# NOTRE DAME

#### FIGHTING IRISH MEDIA

Associate Athletics

nyuska@nd.edu

970-685-8111 (cell)

#### **GAMES 25-27 AT NC STATE**

		TOURNAMENT I	NFORMATION	
种	Notre Dame (11-13, 1-2 ACC)	No. 11 - ACC Preseason Poll	Twitter:  @NDSoftball	Instagram: @NotreDameSoftball
	NC State (16-10, 0-3 ACC)	Friday, March 14 6:00 PM ET	ACCN	Dail Softball Stadium Raleigh, North Carolina
		Saturday, March 15 5:00 PM ET	ACCNE	Live Stats: Fightingirish.com/mediastats
		Sunday, March 16 1:00 PM ET	ACCNE	Trigitungiisii.com/mediastats

2	2025 SEASON NOTES & NUMBERS
0	<b>0</b> hits allowed by Shannon Becker against Maine on Feb. 22. It was her first career no hitter and the 40th solo no-no in program history
1	<b>1st</b> season at the helm for Head Coach Kris Ganeff after 23 years as an assistant for the Irish
5	Notre Dame has <b>2</b> ranked wins this season (#15 Missouri, #23 San Diego State)
5	The Irish have won <b>5</b> in a row against the Wolfpack
6	<b>6</b> incoming freshmen this season for Notre Dame - Kaia Cortes, Caitlyn Early, Rebecca Eckart, Avery Houlihan, Caroline O'Brien and Brianne Weiss - have all played and impacted the team on the field
6	<b>6</b> wins in the circle for Micaela Kastor, a team-high and tied for 8th most in the conference. Two of those wins have come against ranked opponents
7	Addison Amaral hit <b>7</b> home runs during conference play last year, tied for the 3rd most among returners in the ACC
7	Kaia Cortes has got hit by a pitch <b>7</b> times this season, tied for the most in the ACC
10	10 of Notre Dame wins have come when the Irish score first
13	<b>13</b> career saves by Shannon Becker. It's the most by a Notre Dame player since 2016
15	15 different Irish batters have recorded a hit this year
26	<b>26</b> stolen bases by the Irish this season
100	Notre Dame is one of four schools to return <b>100</b> % of its innings from a season ago - 333.0 IP between Alexis Laudenslager, Shannon Becker, Micaela Kastor and Kami Kamzik
153	<b>153</b> strikeouts by Notre Dame pitching this season, 4th most in the ACC
200	Both Micaela Kastor and Shannon Becker achieved their 200th career strikeout in the series at Louisville

THE COACHES													
	Head Coach	At School (Years)	Overall (Years)										
Notre Dame	Kris Ganeff	11-13 (1st Year as HC)	Same										
NC State	Lindsay Leftwich	46-33 (2)	Same										

ALL-TIME SERIES														
	All-Time	Away	Last											
NC State	ND Leads 17-11	ND Trails 6-8	W, 2-0 March 24, 2024   South Bend, Indiana											

LAST WEEK												
Date	Opponent	Site	Results									
March 7	Louisville	Louisville, KY	L, 2-9									
March 8	Louisville	Louisville, KY	W, 3-2									
March 9	Louisville	Louisville, KY	L, 3-4 (14 inn.)									
March 11	Ohio State	Columbus, Ohio	L, 2-3									



**Dail Softball Stadium** 




# 2025 Notre Dame Softball Notes



#### Kamzik, Weiss Show out in Kentucky

- The pitching duo of Kami Kamzik and Brianne Weiss has impressive wekends at Louisville
- Kamzik got the win on Saturday, throwing a complete game against the Cardinals. She allowed only two earned runs and struck out a career-high
- Weiss tossed 12.1 innings over two games against Louisville, posting a 3.41 ERA and striking out 14. During the Sunday game that went 14 innings, Weiss threw 8.1 innings and struckout 9, both career highs for the freshman



## **Notre Dame Against NC State**

- Notre Dame is 17-11 all-time against NC State, but only 6-8 on the road
- The Irish have won the past five matchups
- Last year, Notre Dame swept the Wolfpack in a three-game series in South Bend
- Alexis Laudenslager was fantastic in the series last year, starting two games, throwing 13.2 IP and striking out 16. She only allowed 2 ER over that time and threw a complete game shutout
- Emily Tran is a career .364 hitter against NC State while Rachel Allen had a home run against the Wolfpack back in 2013

## **Last Week Recap**

- Notre Dame managed to get a road win on Saturday at Louisville, taking the victory 3-2
- Kami Kamzik pitched a complete game, striking out nine Cardinals in the
- Notre Dame dropped a heartbreaker in the rubber match Sunday in 14 innings. It was the 2nd-longest game in program history and longest
- The Irish played at Ohio State last Tuesday in their first midweek game of the season, falling to the Buckeyes 3-2.



## **Using the Long Ball**


- Notre Dame has homered in 6-straight games, dating back to the Judi **Garman Classic**
- During that stretch, Rachel Allen has homered twice (San Diego State, finale at Louisville)
- The Irish have four games with multiple home runs
- Eight players have left the yard this season, five of them doing it on more then one occasion
- Addison Amaral, Kaia Cortes and Allen all lead the team with three each







# **2025 Notre Dame Softball Notes**



## Racking up K's in the Circle

- Through the first 24 games of the season, Notre Dame ranks fourth in the ACC with 153 strikeouts
- Micaela Kastor leads the team with 54, good for T7th in the conference
- Kami Kamzik's 43 strikeouts are in the top-15 this year in the ACC
- With 33 strikeouts, Brianne Weiss is ranked 25th in the conference.
- Notre Dame has three pitchers in the top-25 most strikeouts in the ACC, which is tied for the most in the conference

#### **Playing Into Bigger Roles**

- The trio of Olivia Levitt, Paige Cowley and Sydny Poeck have all played into bigger roles during breakout 2025 seasons
- Levitt is hitting .324 this season. She has emerged into a consistent player at third, breaking out during the Mardi Gras Classic in Mobile when she was named to the NFCA Top Performances list and hit her first career home run at Ohio State
- Cowley has clubbed her first two career homers this season, one against Kent State and the other against #12/10 Arizona. She's hitting over .300 and has been excellent pinch hitting
- Poeck has made her way around the diamond, mostly seeing time in the outfield but also filling in at first. The left handed hitter hit her first career homer at Cal State Fullerton, and is hitting .309 in 20 starts.




#### Shannon Becker Tosses No-No

- Shannon Becker tossed her first career no-hitter in the win over Maine
- The senior's stat line was: 6 IP, 0 H, 0 ER, 1 BB, 6 SO
- It was the 40th solo no-hitter in program history, and 60th overall. It was the first Irish no-hitter since 2022 (Alexis Holloway, April 15, 2022 against Clemson)

#### **Ganeff gets Win Number 1**

- After 23 years as an assistant, Kris Ganeff is in her first season at the helm for Notre Dame Softball.
- Ganeff, a Notre Dame grad of 1999 and former softball player, got her first career win against #15 Missouri, becoming the first Irish softball coach to get her first win against a ranked opponent.







## SCHEDULE/RESULTS

Date	Opponent (NFCA/ESPN) ND Rank (NFCA/ESPN)	Site	Broadcast	Time/Result
NFCA Leadoff Classic	opponent (in excess in)	Jite	Dioducase	Time/ nesure
Feb. 7	Morgan State	Clearwater, FL	Gamechanger	L, 4-5
100.7	RV/RV Kentucky	Clearwater, FL	Gamechanger	L, 4-12 (5)
Feb. 8	#6/5 Tennessee	Clearwater, FL	Gamechanger	L, 2-10 (5)
i eu. o	#15/15 Missouri	Clearwater, FL	Gamechanger	L, 2-10 (3) W, 4-3
F.I. 0		•	•	·
Feb. 9	RV/RV Penn State	Clearwater, FL	Gamechanger	W, 4-2
	Bethune Cookman	Clearwater, FL	Gamechanger	W, 1-0
Battle at the Beach		11 11 0 1 66		
Feb. 14	Marist	Myrtle Beach, SC		L, 0-6
	at Coastal Carolina	Myrtle Beach, SC	ESPN+	L, 7-8 (8)
Feb. 15	Towson	Myrtle Beach, SC		W, 9-0 (5)
- 1 - 4	Kent State	Myrtle Beach, SC		W, 5-0
Feb. 16	Towson	Myrtle Beach, SC		Canceled
Mardi Gras Classic	TAMULE	AA 1.11 AI		W 0.2
Feb. 21	TAMU Corpus Christi	Mobile, AL	FCDN .	W, 8-3
F.I. 22	at South Alabama	Mobile, AL	ESPN+	L, 4-5
Feb. 22	Maine	Mobile, AL	FCDN .	W, 8-0 (6)
F 1 22	at South Alabama	Mobile, AL	ESPN+	L, 1-9 (6)
Feb. 23	Lipscomb	Mobile, AL		W, 15-4
Judi Garman Classic	WAZA LICEA	Full attack CA		1.27
Feb. 27	#4/4 UCLA	Fullerton, CA	FCDN .	L, 2-7
F. I. 20	at Cal State Fullerton	Fullerton, CA	ESPN+	W, 5-2
Feb. 28	#5/6 LSU	Fullerton, CA		L, 0-10 (5)
	#23/23 San Diego State	Fullerton, CA		W, 5-4
March 1	#12/10 Arizona	Fullerton, CA	ACC Notes and Fortun	<u>L,1-7</u>
March 7	at Louisville*	Louisville, KY	ACC Network Extra	L, 2-9
March 8	at Louisville *	Lousiville, KY	ACC Network Extra	W, 3-2
March 9	at Louisville*	Louisville, KY	ACC Network Extra	L, 3-4 (14)
March 11	at RV/RV Ohio State	Columbus, OH	Big Ten Plus	L, 2-3
March 14	at NC State *	Raleigh, NC	ACC Network	6:00 p.m. ET
March 15	at NC State*	Raleigh, NC	ACC Network Extra	5:00 p.m. ET
March 16	at NC State*  INDIANA	Raleigh, NC	ACC Network Extra  ACC Network	1:00 p.m. ET
March 18		South Bend, IN		6:00 p.m. ET
March 19 March 21	WESTERN MICHIGAN STANFORD*	South Bend, IN South Bend, IN	ACC Network Extra ACC Network Extra	5:00 p.m. ET 5:00 p.m. ET
March 22	STANFORD*	South Bend, IN	ACC Network	4:30 p.m. ET
March 23	STANFORD*	South Bend, IN	ACC Network	6:00 p.m. ET
March 25	UIC	South Bend, IN	ACC Network Extra	5:30 p.m. ET
March 28	VIRGINIA*	South Bend, IN	ACC Network Extra	5:00 p.m. ET
March 29	VIRGINIA*	South Bend, IN	ACC Network Extra	1:00 p.m. ET
March 30	VIRGINIA*	South Bend, IN	ACC Network Extra	12:00 p.m. ET
April 1	at Northwestern	Evanston, IL	Big Ten Plus	4:00 p.m. CT
April 4	PITTSBURGH*	South Bend, IN	ACC Network Extra	5:00 p.m. ET
April 5	PITTSBURGH*	South Bend, IN	ACC Network Extra	1:00 p.m. ET
April 6	PITTSBURGH*	South Bend, IN	ACC Network Extra	12:00 p.m. ET
April 8	DEPAUL	South Bend, IN	ACC Network Extra	5:00 p.m. ET
April 9	BOWLING GREEN	South Bend, IN	ACC Networtk	8:00 p.m. ET
April 11	Virginia Tech*	Blacksburg, VA	ACC Network Extra	6:00 p.m. ET
April 12	Virginia Tech*	Blacksburg, VA	ACC Network Extra	2:00 p.m. ET
April 13	Virginia Tech*	Blacksburg, VA	ACC Network	6:00 p.m. ET
April 15	at Michigan State	East Lansing, MI	Big Ten Plus	6:00 p.m. ET
April 17	Duke*	Durham, NC	ACC Network Extra	6:00 p.m. ET
April 18	Duke*	Durham, NC	ACC Network Extra	6:00 p.m. ET
April 19	Duke*	Durham, NC	ACC Network Extra	1:00 p.m. ET
April 22	CENTRAL MICHIGAN	South Bend, IN	ACC Network Extra	5:00 p.m. ET
April 23	VALPARAISO	South Bend, IN	ACC Network Extra	5:00 p.m. ET
April 25	NORTH CAROLINA*	South Bend, IN	ACC Network Extra	5:00 p.m. ET
April 26	NORTH CAROLINA*	South Bend, IN	ACC Network Extra	1:00 p.m. ET
•	NORTH CAROLINA*	South Bend, IN	ACC Network Extra	12:00 p.m. ET
April 27				

May 7-9 ACC Softball Championship Tournament Harrington Athletics Village, MA

May 15-17 NCAA Regionals

May 22-24 NCAA Super Regionals

May 29-June 6 NCAA Women's College World Series

**HOME** | \*Atlantic Coast Conference game









#### **BROADCAST ROSTER**



#1 | Brianne Weiss Fr · LHP · Placentia, Calif.



#2 | Rebecca Eckart Fr · C · La Mirada, Calif.



#3 | Sydny Poeck So · UT · Zionsville, Ind.



#4 | Addison Amaral So · INF · Salinas, Calif.



#5 | Emily Tran Sr · OF · Spring, Texas



#7 | Micaela Kastor Jr · P/UT · Simi Valley, Calif.



#9 | Mickey Winchell Jr • OF • Livermore, Calif.



#10 | Rachel Allen Sr · C · Palos Verdes, Calif.



#11 | Jane Kronenberger Sr · UT · Cincinnati, Ohio



#12 | Alexis Laudenslager Gr · RHP · San Diego, Calif.



#15 | Paige Cowley Jr • P/UT • Upland, Calif.



#16 | Olivia Leavitt So · INF · San Mateo, Calif.



#17 | Caitlyn Early Fr · INF · Santa Barbara, Calif.



#20 | Kaia Cortes Fr · INF · Tampa, Fla.



#22 | Avery Houlihan Fr · INF · Joliet, Ill.



#23 | Kami Kamzik So · P/1B · Johnstown, Penn.



#24 | Anna Holloway Sr · INF · Crown Point, Ind.



#26 | Tenley Sweet So · OF · Newhall, Calif.



#27 | Caroline O'Brien Fr · INF · Chicago, Ill.



#31 | Shannon Becker Sr • P • Mahopac, N.Y.



#99 | Christina Willemssen So · OF · Fairfax Station, Va.



**Kris Ganeff Head Coach** 



Boo de Oliveira **Assistant Coach** 



Mike Perniciaro **Assistant Coach** 



Mo Wimpee **Assistant Coach** 



Jamie Spitale Director of Player Personnel and Operations



Jen Vining Smith **Sport Administrator** 



**Emily Day Athletic Trainer** 



**Tony Rolinski** Strength and Conditioning



Nick Yuska **Athletic Communications** 

No. Name Pos. B/T Ht. Class Hometown/High School													
No.	Name	Pos.	B/T	Ht.	Class	Hometown/High School							
1	Brianne Weiss	Р	L/L	5-8	Freshman	Placentia, Calif/Orange Lutheran							
2	Rebecca Eckart	C	R/R	5-7	Freshman	La Mirada, Calif./La Mirada							
3	Sydny Poeck	UTL	L/R	5-11	Sophomore	Zionsville, Ind./Zionsville							
4	Addison Amaral	INF	R/R	5-9	Sophomore	Salinas, Calif./Notre Dame High of Salinas							
5	Emily Tran	OF	L/R	5-3	Senior	Spring, Texas/Klein Cain							
7	Micaela Kastor	P/UTL	R/R	5-6	Junior	Simi Valley, Calif./Oaks Christian							
9	Mickey Winchell	OF	R/R	5-8	Junior	Livermore, Calif./Granada High							
10	Rachel Allen	C	R/R	5-6	Senior	Palos Verdes, Calif./Palos Verdes							
11	Jane Kronenberger	INF	R/R	5-9	Senior	Cincinnati, Ohio/Ursuline Academy							
12	Alexis Laudenslager	Р	R/R	5-10	Grad	San Diego, Calif./Scripps Ranch							
15	Paige Cowley	P/UTL	R/R	5-9	Junior	Upland, Calif./Upland							
16	Olivia Levitt	INF	R/R	5-5	Sophomore	San Mateo, Calif/St. Igantius College Prep							
17	Caitlyn Early	INF	R/R	5-6	Freshman	Santa Barbara, Calif./San Marcos							
20	Kaia Cortes	INF	L/L	5-7	Freshman	Tampa, Fla./Berkeley Prep							
22	Avery Houlihan	INF	R/R	5-6	Freshman	Joliet, III./Joilet West							
23	Kami Kamzik	P/1B	R/R	6-0	Sophomore	Johnstown, Pa./Central Cambria							
24	Anna Holloway	INF	R/R	5-6	Senior	Crown Point, Ind./Crown Point							
26	Tenley Sweet	OF	L/R	5-6	Sophomore	Newhall, Calif./Hart							
27	Caroline O'Brien	UT	R/R	5-1	Freshman	Chicago, III./Marist							
31	Shannon Becker	Р	R/R	5-11	Senior	Mahopac, N.Y./Mahopac							
99	Christina Willemssen	OF	L/R	5-7	Sophomore	Fairfax Station, Va./Robinson							

**Head Coach:** Kris Ganeff – 1st Season as Head Coach, 24th Season at Notre Dame (Notre Dame '99)

**Assistant Coach:** Boo De Oliveira – 1st Season (Wisconsin '06)

Assistant Coach: Mike Perniciaro – 1st Season (Missouri-St. Louis '93, Western Illinois '95)

**Assistant Coach:** Mo Wimpee – 1st Season (Purdue '23)

**Director of Player Personnel and Operations:** Jamie Spitale – 10th Season (Hillsdale College '97)

Athletic Trainer: Emily Day – 2nd Season with softball, 4th season at Notre Dame (Franklin College '17,

Campbell University '19)

Associate Coach, Strength and Conditioning: Tony Rolinski – 2nd Season with softball, 26 years at Notre Dame (Penn State '91, Pittsburgh '96)

#### **Pronunciation Guide**

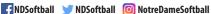
3 – Sydny Poeck – PECK 4 – Addison Amaral – AMMER-all 11 - Jane Kronenberger - KROW-nen-burger

12 – Alexis Laudenslager – LOUD-en-SLAY-ger

Kris Ganeff – GAN-ef Mike Perniciaro — PERN-uh-CHAIR-oh Jamie Spitale – spil-TALL-ee

7 - Micaela Kastor - CAST-er







## **2025 Notre Dame Softball** Overall Statistics for Notre Dame (as of Mar 12, 2025) (All games Sorted by Batting avg)

Record: 11-13 Home: 0-0 Away: 2-6 Neutral: 9-7 ACC: 1-2

Player	avg	gp-gs	ab	r	h	2b	3b	hr	rbi	tb	slg%	bb	hp	so g	gdp	ob%	sf	sh	sb-att	ро	а	е	fld%
9 Mickey Winchell	.408	17-15	49	11	20	1	0	0	6	21	.429	5	0	6	0	.463	0	1	7-10	26	0	0	1.000
4 Addison Amaral	.388	24-24	67	9	26	3	0	3	20	38	.567	12	3	3	0	.488	2	1	4-6	13	39	3	.945
16 Olivia Levitt	.324	19-10	34	4	11	1	0	1	8	15	.441	5	0	4	0	.400	1	0	1-1	9	16	3	.893
10 Rachel Allen	.311	22-20	61	7	19	3	0	3	11	31	.508	5	1	15	0	.368	1	0	0-0	110	11	2	.984
3 Sydny Poeck	.309	22-17	55	10	17	2	0	1	6	22	.400	6	0	12	0	.377	0	2	1-1	50	1	1	.981
15 Paige Cowley	.306	20-11	36	2	11	0	0	2	5	17	.472	2	2	8	1	.366	1	1	1-1	0	0	0	.000
5 Emily Tran	.292	24-23	72	13	21	3	1	0	3	26	.361	4	0	5	0	.329	0	3	4-4	20	3	0	1.000
24 Anna Holloway	.289	22-21	45	2	13	1	0	1	2	17	.378	4	0	12	0	.347	0	6	1-2	30	31	5	.924
20 Kaia Cortes	.241	19-19	54	6	13	2	0	3	8	24	.444	4	7	8	0	.369	0	0	1-1	116	3	1	.992
11 Jane Kronenberger	.222	24-24	63	13	14	4	1	2	7	26	.413	6	4	6	0	.329	0	0	1-1	26	0	0	1.000
27 Caroline O'Brien	.150	22-14	40	6	6	0	0	0	6	6	.150	2	1	2	0	.209	0	1	1-2	8	31	1	.975
17 Caitlyn Early	.294	15-1	17	5	5	0	0	0	2	5	.294	0	0	4	0	.294	0	0	3-3	0	1	0	1.000
22 Avery Houlihan	.273	17-5	11	8	3	0	0	0	1	3	.273	3	1	3	0	.467	0	1	1-2	7	4	0	1.000
2 Rebecca Eckart	.176	10-9	17	0	3	0	0	0	0	3	.176	2	0	3	0	.263	0	0	0-0	47	0	0	1.000
99 Christina Willemssen	.133	16-3	15	2	2	0	0	0	3	2	.133	5	0	4	0	.333	1	0	0-0	4	0	1	.800
7 Micaela Kastor	.000	6-3	2	1	0	0	0	0	0	0	.000	0	0	1	0	.000	0	0	0-0	0	6	0	1.000
Totals	.288	24	638	99	184	20	2	16	88	256	.401	65	19	96	1	.368	6	16	26-34	467	162	18	.972
Opponents	.276	24	617	115	170	19	5	20	105	259	.420	87	21	153	1	.380	7	16	42-45	476	196	26	.963

LOB - Team (170), Opp (168). DPs turned - Team (3), Opp (3). CI - Team (1), Allen 1. IBB - Team (0), Opp (3).

#### (All games Sorted by Earned run avg)


Player	era	w-l	app gs	cg	sho	sv	ip	h	r	er	bb	so	2b	3b	hr	b/avg	wp	hp	bk s	fa s	sha_
1 Brianne Weiss	4.00	0-2	10 0	0	0/1	0	28.0	34	18	16	13	33	3	2	3	.296	2	8	0	1	2
7 Micaela Kastor	4.06	6-2	13 11	2	0/2	0	51.2	45	31	30	33	54	6	1	6	.236	5	2	0	4	5
31 Shannon Becker	4.20	2-1	12 3	1	1/2	2	26.2	30	17	16	9	18	1	1	3	.283	1	5	0	2	3
23 Kami Kamzik	4.57	3-4	13 7	2	0/1	0	41.1	44	31	27	23	43	8	1	5	.265	12	4	0	0	4
12 Alexis Laudenslager	14.88	0-4	6 3	0	0/1	0	8.0	17	18	17	9	5	1	0	3	.436	0	2	0	0	2
Totals	4.77	11-13	24 24	5	4/3	2	155.2	170	115	106	87	153	19	5	20	.276	20	21	0	7	16
Opponents	3.44	13-11	24 24	6	2/0	1	158.2	184	99	78	65	96	20	2	16	.288	6	19	0	6	16

PB - Team (1), Eckart 1, Opp (5). Pickoffs - Team (1), Allen 1. SBA/ATT - Allen (35-38), Kastor (15-18), Kamzik (10-10), Weiss (7-7), Eckart (7-7), Becker (5-5), Laudenslager (5-5).

## 2025 NOTRE DAME SOFTBALL

## **2025 TEAM HITTING GAME-BY-GAME**

Date	Opponent	ab	r	h	rbi	2b	3b	hr	tb	bb	ibb	sb	cs	hbp	sac	sf	gdp	k	ро	а	е	lob	avg
Feb 07	vs Morgan State	26	4	6	3	1	0	0	7	3	0	1	0	3	1	1	0	0	18	10	1	9	.231
Feb 07	vs Kentucky	18	4	2	4	0	0	0	2	3	0	0	0	1	0	0	0	0	12	1	1	3	.182
Feb 08	vs Tennessee	19	2	2	2	0	0	0	2	0	0	0	0	2	0	1	0	3	12	4	0	5	.159
Feb 08	vs Missouri	28	4	11	4	1	0	1	15	2	0	1	1	0	2	0	0	3	21	8	2	9	.231
Feb 09	vs Penn State	23	4	8	4	1	0	0	9	4	0	0	0	0	1	1	1	0	21	13	1	7	.254
Feb 09	vs Bethune Cookman	23	1	9	1	1	0	0	10	1	0	0	1	0	2	1	0	1	21	6	1	8	.277
Feb 14	vs Marist	26	0	4	0	2	0	0	6	0	0	0	0	0	0	0	0	2	18	11	0	5	.258
Feb 14	at Coastal Carolina	32	7	8	7	1	1	2	17	2	0	0	0	2	0	0	0	13	23	5	1	6	.256
Feb 15	vs Towson	20	9	7	8	1	0	0	8	3	0	1	1	2	0	0	0	1	15	2	0	4	.265
Feb 15	vs Kent State	25	5	9	4	0	0	2	15	3	0	3	0	1	1	0	0	1	21	8	0	7	.275
Feb 21	vs Texas A&M-CC	24	8	8	8	4	0	0	12	6	0	3	1	0	1	1	0	0	21	8	1	6	.280
Feb 21	at South Alabama	27	4	6	3	1	0	0	7	2	0	0	0	1	0	0	0	5	18	9	0	5	.275
Feb 22	vs Maine	26	8	12	7	1	0	0	13	6	0	3	0	1	1	0	0	1	18	4	0	10	.290
Feb 22	at South Alabama	24	1	7	1	0	0	0	7	2	0	3	0	1	1	0	0	2	17	4	3	9	.290
Feb 23	vs Lipscomb	40	15	19	10	1	0	1	23	5	0	6	0	0	0	1	0	2	21	8	0	10	.310
Feb 27	vs UCLA	27	2	6	2	0	0	1	9	3	0	3	0	0	0	0	0	6	18	6	1	7	.304
Feb 27	at Cal State Fullerton	25	5	8	4	1	0	2	15	4	0	0	2	0	0	0	0	9	21	10	0	3	.305
Feb 28	vs LSU	17	0	2	0	0	0	0	2	0	0	0	0	2	0	0	0	7	15	2	0	4	.298
Feb 28	vs San Diego State	25	5	9	5	3	0	1	15	2	0	0	1	0	1	0	0	5	21	9	2	5	.301
Mar 1	vs Arizona	25	1	5	1	0	0	1	8	2	0	0	0	1	1	0	0	9	18	2	2	7	.296
*Mar 07	at Louisville	29	2	10	2	1	0	1	14	4	0	0	1	0	1	0	0	7	18	6	1	11	.299
*Mar 08	at Louisville	29	3	8	3	0	0	1	11	2	0	0	0	1	1	0	0	4	21	7	0	9	.297
*Mar 09	at Louisville	54	3	11	3	0	1	2	19	3	0	2	0	1	0	0	0	13	40	15	0	13	.289
Mar 11	at Ohio State	26	2	7	2	0	0	1	10	3	0	0	0	0	2	0	0	2	18	4	1	8	.288
Totals		638	99	184	88	20	2	16	256	65	0	26	8	19	16	6	1	96	467	162	18	170	.288



## 2025 NOTRE DAME SOFTBALL

# 2025 TEAM PITCHING GAME-BY-GAME

Date	Opponent	ip	h	r	er	bb	so	2b	3b	hr	wp	bk	hbp	dp	ibb	score	w-l	sv	era
Feb 07	vs Morgan State	6.0	9	5	4	4	7	1	0	0	3	0	1	0	0	4-5	0-1	0	4.67
Feb 07	vs Kentucky	4.0	15	12	11	7	0	2	0	0	0	0	2	0	0	4-12	0-2	0	10.50
Feb 08	vs Tennessee	4.0	10	10	10	7	2	1	0	1	2	0	3	0	0	2-10	0-3	0	12.50
Feb 08	vs Missouri	7.0	3	3	3	3	7	0	0	1	0	0	0	0	0	4-3	1-3	0	9.33
Feb 09	vs Penn State	7.0	4	2	2	1	6	2	0	0	0	0	1	1	0	4-2	2-3	0	7.50
Feb 09	vs Bethune Cookman	7.0	2	0	0	3	7	0	0	0	0	0	3	0	0	1-0	3-3	1	6.00
Feb 14	vs Marist	6.0	6	6	6	3	4	0	0	3	0	0	1	0	0	0-6	3-4	1	6.15
Feb 14	at Coastal Carolina	7.2	11	8	6	5	11	1	0	2	1	0	0	0	1	7-8	3-5	1	6.04
Feb 15	vs Towson	5.0	2	0	0	3	11	0	0	0	0	0	0	0	0	9-0	4-5	1	5.48
Feb 15	vs Kent State	7.0	4	0	0	0	10	0	0	0	0	0	0	0	0	5-0	5-5	1	4.85
Feb 21	vs Texas A&M-CC	7.0	8	3	2	3	8	1	0	0	1	0	0	1	0	8-3	6-5	1	4.55
Feb 21	at South Alabama	6.0	4	5	5	6	5	1	0	1	1	0	3	0	1	4-5	6-6	1	4.66
Feb 22	vs Maine	6.0	0	0	0	1	6	0	0	0	0	0	0	0	0	8-0	7-6	1	4.31
Feb 22	at South Alabama	5.2	6	9	8	6	2	1	2	2	3	0	1	0	1	1-9	7-7	1	4.68
Feb 23	vs Lipscomb	7.0	5	4	4	4	6	0	0	1	4	0	0	0	0	15-4	8-7	1	4.62
Feb 27	vs UCLA	6.0	9	7	7	3	4	0	1	3	1	0	2	1	0	2-7	8-8	1	4.84
Feb 27	at Cal State Fullerton	7.0	7	2	2	3	7	1	0	0	1	0	0	0	0	5-2	9-8	1	4.65
Feb 28	vs LSU	5.0	9	10	10	7	6	1	0	2	1	0	1	0	0	0-10	9-9	1	5.08
Feb 28	vs San Diego State	7.0	7	4	4	4	7	0	0	1	1	0	0	0	0	5-4	10-9	2	5.01
Mar 1	vs Arizona	6.0	14	7	6	0	4	1	0	1	1	0	1	0	0	1-7	10-10	2	5.11
*Mar 07	at Louisville	6.0	10	9	7	2	6	1	1	1	0	0	1	0	0	2-9	10-11	2	5.25
*Mar 08	at Louisville	7.0	7	2	2	3	9	2	0	0	0	0	0	0	0	3-2	11-11	2	5.08
*Mar 09	at Louisville	13.1	11	4	4	5	13	2	1	0	0	0	0	0	0	3-4	11-12	2	4.82
Mar 11	at Ohio State	6.0	7	3	3	4	5	1	0	1	0	0	1	0	0	2-3	11-13	2	4.77
Totals		155.2	170	115	106	87	153	19	5	20	20	0	21	3	3	99-115	11-13	2	4.77



Score by innings Notre Dame Opponents			<b>3 4</b> 23 15 .0 15	13	17	<b>7 8</b> 8 2 8 3	<b>9</b> 0 0	<b>EX</b> 0 1	<b>Total</b> 99 115
Conf Non-Conf Home Away Neuti Day Night vs Left	Overall erence erence games games ral site games games starter	10 9	1-13 1-2 )-11 0-0 2-6 9-7 )-11 2-2 2-1			After  After	tr 5 le tr tr tr	eading railing tied eading railing eading railing tied	1-11 1-1 8-1 1-7 1-2 7-1 1-7
vs Right : 1-Run 2-Run 5+Run Extra i Sh	games games games	5	9-12 4-5 1-0 5-8 0-2 4-2			2+ h nent 0 h	homenome	ne run e runs e runs	4-4 2-2 8-3
Scoring 0- 3- 6- 10	5 runs 9 runs		1-8 6-4 3-1 1-0			Mad	2- le 0 ( 1	+ HRs errors error	0-5 6-5 3-6
Opponent 0- 3- 6- 10	5 runs 9 runs		7-0 4-4 0-6 0-3		0	pp. mad	le 0 (	error	4-5 3-5
Scored in 1st Opp. scored Score Opp. score	in 1st es first		5-2 1-8 10-3 1-10		Οι	Out-hit ıt-hit by Hi	opp		0-8
	2	3 L-1	4 2-3	5 3-0	6 0-0	7 0-1	2-		9 10+ 1-0 1-0
	2	<b>es:</b> 3 2-1	4 2-1	5 0-2	6 0-1	7 0-2	8 -0		9 10+ 0-2 0-3
	3	4 9-1	5 8-1	6 7-1					
	3	4 -11	5 1-7	6 1-7					
	3	4 -1	5 1-2	6 1-1					
Current losing streak: 2 Longest winning streak: Longest losing streak: 3	3								

Home attendance : 0 ( 0 dates avg = 0 ) Away attendance : 4913 ( 24 dates avg = 204 ) Total attendance: 4913 ( 24 dates avg = 204 )





Date	Opponent		Score	Inns	Overall	ACC	Pitcher of record	Attend	Time
Feb 07, 2025	vs Morgan State	L	4-5	7	0-1-0	0-0-0	Laudenslager (L 0-1)	104	2:15
Feb 07, 2025	vs Kentucky	L	4-12	5	0-2-0	0-0-0	Kastor (L 0-1)	250	2:04
Feb 08, 2025	vs #6 Tennessee	L	2-10	5	0-3-0	0-0-0	Laudenslager (L 0-2)	332	1:48
Feb 08, 2025	vs #15 Missouri	W	4-3	7	1-3-0	0-0-0	Kastor (W 1-1)	215	2:08
Feb 09, 2025	vs Penn State	W	4-2	7	2-3-0	0-0-0	Kamzik (W 1-0)	150	2:00
Feb 09, 2025	vs Bethune Cookman	W	1-0	7	3-3-0	0-0-0	Kastor (W 2-0)	125	1:57
Feb 14, 2025	vs Marist	L	0-6	7	3-4-0	0-0-0	Laudenslager (L 0-3)	325	1:45
Feb 14, 2025	at Coastal Carolina	L	7-8	(8)	3-5-0	0-0-0	Kamzik (L 1-1)	366	2:32
Feb 15, 2025	vs Towson	W	9-0	5	4-5-0	0-0-0	Kamzik (W 2-1)	263	1:44
Feb 15, 2025	vs Kent State	W	5-0	7	5-5-0	0-0-0	Kastor (W 3-1)	313	1:45
3 Feb 21, 2025	vs Texas A&M-CC	W	8-3	7	6-5-0	0-0-0	Becker (W 1-0)	0	2:10
3 Feb 21, 2025	at South Alabama	L	4-5	7	6-6-0	0-0-0	Weiss (L 0-1)	406	1:52
3 Feb 22, 2025	vs Maine	W	8-0	6	7-6-0	0-0-0	Becker (W 2-0)	0	1:43
3 Feb 22, 2025	at South Alabama	L	1-9	6	7-7-0	0-0-0	Kamzik (L 2-2)	0	1:54
3 Feb 23, 2025	vs Lipscomb	W	15-4	7	8-7-0	0-0-0	Kastor (W 4-1)	0	2:33
Feb 27, 2025	vs #4 UCLA	L	2-7	7	8-8-0	0-0-0	Kamzik (L 2-3)	0	2:15
Feb 27, 2025	at Cal State Fullerton	W	5-2	7	9-8-0	0-0-0	Kastor (W 5-1)	757	2:08
Feb 28, 2025	vs #5 LSU	L	0-10	5	9-9-0	0-0-0	Laudenslager (L 0-4)	279	1:16
Feb 28, 2025	vs #23 San Diego State	W	5-4	7	10-9-0	0-0-0	Kastor (W 6-1)	0	2:11
Mar 1, 2025	vs #10 Arizona	L	1-7	7	10-10-0	0-0-0	Becker (L 2-1)	0	1:54
* Mar 07, 2025	at Louisville	L	2-9	7	10-11-0	0-1-0	Kastor (L 6-2)	201	2:35
* Mar 08, 2025	at Louisville	W	3-2	7	11-11-0	1-1-0	Kamzik (W 3-3)	228	2:20
* Mar 09, 2025	at Louisville	L	3-4	(14)	11-12-0	1-2-0	Weiss (L 0-2)	220	4:09
Mar 11, 2025	at Ohio State	L	2-3	7	11-13-0	1-2-0	Kamzik (L 3-4)	379	2:03

<sup>\* =</sup> Conference game

RE	CORD BY J	ERSEY CO	ILOR											
GREEN WHITE BLUE PINSTRIPES														
5-5	4-1	1-6	1-1											



<sup>()</sup> extra inning game



	KRIS	GANEFF													
1st season as Notre Dan	ne head coac	h // 24th s	season ove	rall at Notr	e Dame										
Alma Mater: Notre Dame (1999)															
School															
Notre Dame (assistant)	23	892	392	2	.695										
Notre Dame	1	11	13	-	.458										
TOTALS	24	903	405	2	.690										

	HONORS AND ACCOLADES
Year	Award
2002, 2004, 2014, 2016, 2017	NFCA Regional Coaching Staff of the Year
2002, 2004, 2011, 2013	BIG EAST Conference Coaching Staff of the Year
2002-2023	21 NCAA Regional Appearances

	KRIS GA	NEFF'S SEASON	I-BY-SEASC	N RE	CORD									
Yr.	School Conference Season Record Pct.													
1.	Notre Dame	ACC	2025	11	13	-	.458							

#### **KRIS GANEFF AT NOTRE DAME**

- Named the fourth head coach in Notre Dame softball history on June 19, 2024 after 23 seasons as an assistant.
- 21 all-time NCAA Regional appearances
- 12-time NCAA Regional finalist
- 13 seasons with 40 or more wins
- 11-time conference champion
- 25 NFCA All-Americans
- 105 NFCA All-Region selections (49 first team)
- 4 USA Softball National Player of the Year finalists
- 3 NFCA National Freshman of the Year finalists
- 131 all-conference selections (68 first team)
- 8 conference players of the year
- 4 conference pitchers of the year
- 2011 Notre Dame Honorary Monogram

#### KRIS GANEFF PLAYING CAREER AT NOTRE DAME

- 1999 All-BIG EAST and All-NFCA Mideast Region honoree
- Ranks fifth in Notre Dame history with 1,040 career putouts
- Drafted by the Virginia Roadsters in the Women's Professional Softball League in 1999 (pursued coaching instead)







#1	<b>Brianne Weiss</b>							Fre	eshma	n   P	lacer	ntia, C	alif.	,		L/	L		P	
Game-by-	-Game																			
Date Feb 07	Opponent vs Kentucky	GS	I <b>P</b> 0.2	H	R	ER	BB	SO	2B	3B	HR	WP	BK	HBP	IBB	Score 4-12	<b>W-L</b> 0-0	Sv	ERA 21.00	NP 32
Feb 07	vs Tennessee		0.2	1	1	1	2	0	Ö	0	0	1	0	- 1	0	2-10	0-0	0	31.50	17
Feb 15	vs Towson		1.0	Ó	Ó	Ó	2	3	Ö	Ŏ	Ŏ	Ó	Ö	Ó	Ŏ	9-0	0-0	Ŏ	12.60	28
Feb 21	vs Texas A&M-CC		1.0	0	0	0	0	2	0	0	0	0	0	0	0	8-3	0-0	0	7.88	12
Feb 21 Feb 28	at South Alabama vs LSU		0.1 5.0	4	2	2	0	6	0	0	1	1	0	ა 1	0	4-5 0-10	0-1 0-1	0	11.67 6.12	12 88
Mar 1	vs Arizona		4.2	8	2	2	Ō	4	1	Ŏ	1	Ó	Ö	Ó	Ŏ	1-7	0-1	Ŏ	4.97	80
Mar 07	at Louisville		4.0	7	6	4	1	5	1	1	Ó	Ŏ	Ŏ	1	Ŏ	2-9	0-1	Ō	5.46	78
Mar 09	at Louisville		8.1	7	2	2	1	9	1	1	Ō	0	0	0	0	3-4	0-2	0	4.20	124
<u>Mar 11</u>	at Ohio State		3.0	4_	1_	1_	2	3	0	0	1_	0	0	1_	0	2-3	0-2	0	4.00	60
Totals		0	28.0	34	18	16	13	33	3	2	3	2	0	8	0	35-63	0-2	0	4.00	-
Career Su	ımmaries & Highs																			

Year 2b 3b hr rbi tb slg% bb hbp so gdp ob% sf sh sb-att fld% avg gp-gs ab po 2025 .000 0-0 0 0 0 0 0 0 0 0 .000 0 0 0 0 0 0-0 1 2 0 1.000 TOTAL .000 0-0 0 .000 0 .000 0 1.000 0 0 0-0 0 <u>sha</u> 2b 3b Year bb bf wp hbp sfa era w-l app gs cg sho so 2025 4.00 0-2 10 0 0 0/1 0 28.0 34 18 16 13 33 3 2 3 139 .296 2 8 0 1 2 2 TOTAL 2 3 139 .296 2 8 0 4.00 0-2 10 0 0 0/1 0 28.0 34 18 16 13 33 3

SINGLE-GAME HIGHS [all-time ranking]: Innings pitched: 8.1, at Louisville, Mar 09, 2025 Walks allowed: 4, vs LSU, Feb 28, 2025

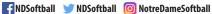
Strikeouts: 9, at Louisville, Mar 09, 2025 Batters faced: 32, at Louisville, Mar 09, 2025

Field chances: 1, vs Kentucky, Feb 07, 2025; at Louisville, Mar 07, 2025; at Louisville, Mar 09, 2025

Putouts: 1, vs Kentucky, Feb 07, 2025

Assists: 1, at Louisville, Mar 07, 2025; at Louisville, Mar 09, 2025







#2	Rebecca Eckart						F	resh	ıman	La	Mira	ıda, (	Calif.				R/R			C	
Game-by	-Game																				
Date	Opponent	Pos	AB	R	Н	RBI	2B	3B	HR	BB	SB	CS	нвр :	SAC	SF	GDP	K	PO	Α	Е	Avq
Feb 07	vs Kentucky	*c	2	0	0	0	0	0	0	0	0	0	0	0	0	0	0	0	0	0	.00Ŏ
Feb 08	vs Tennessee	*c	2	0	1	0	0	0	0	0	0	0	0	0	0	0	1	2	0	0	.250
Feb 09	vs Penn State	*c	2	0	1	0	0	0	0	1	0	0	0	0	0	0	0	7	0	0	.333
Feb 14	vs Marist	*c	1	0	0	0	0	0	0	0	0	0	0	0	0	0	0	1	0	0	.286
Feb 15	vs Towson	*c	2	0	1	0	0	0	0	0	0	0	0	0	0	0	0	11	0	0	.333
Feb 21	at South Alabama	*c/dh	2	0	0	0	0	0	0	0	0	0	0	0	0	0	0	5	0	0	.273
Feb 23	vs Lipscomb	С	1	0	0	0	0	0	0	1	0	0	0	0	0	0	0	4	0	0	.250
Feb 27	vs UCLA	*C	0	0	0	0	0	0	0	0	0	0	0	0	0	0	0	1	0	0	.250
Mar 08	at Louisville	*c	2	0	0	0	0	0	0	0	0	0	0	0	0	0	2	9	0	0	.214
Mar 11	at Ohio State	*c	3	0	0	0	0	0	0	0	0	0	0	0	0	0	0	7	0	0	.176
Totals		9gs	17	0	3	0	0	0	0	2	0	0	0	0	0	0	3	47	0	0	.176

On base pct. .263 • Slugging pct. .176

#### **Career Summaries & Highs**

Year	avg	gp-gs	ab	r	h	2b	3b	hr	rbi	tb	slg%	bb	hbp	so	gdp	ob%	sf	sh	sb-att	ро	а	е	fld%
2025	.176	10-9	17	0	3	0	0	0	0	3	.176	2	0	3	0	.263	0	0	0-0	47	0	0	1.000
TOTAL	.176	10-9	17	0	3	0	0	0	0	3	.176	2	0	3	0	.263	0	0	0-0	47	0	0	1.000

SINGLE-GAME HIGHS [all-time ranking]:

Hits: 1, vs Tennessee, Feb 08, 2025; vs Penn State, Feb 09, 2025; vs Towson, Feb 15, 2025

Total bases: 1, vs Tennessee, Feb 08, 2025; vs Penn State, Feb 09, 2025; vs Towson, Feb 15, 2025

Walks: 1, vs Penn State, Feb 09, 2025; vs Lipscomb, Feb 23, 2025

Struck out: 2, at Louisville, Mar 08, 2025 At bats: 3, at Ohio State, Mar 11, 2025 Field chances: 11, vs Towson, Feb 15, 2025 Putouts: 11, vs Towson, Feb 15, 2025







#3	Sydny Poeck						S	oph	omoi	re   Z	ions\	/ille, l	Ind.				L/R			UT	
Game-by	-Game																				
Date Feb 07 Feb 07 Feb 08 Feb 08 Feb 09 Feb 14 Feb 14	Opponent vs Morgan State vs Kentucky vs Tennessee vs Missouri vs Penn State vs Bethune Cookman vs Marist at Coastal Carolina	Pos *dh *of *dh *of ph *of/of *of	AB 4 3 2 4 1 2	R 0 1 0 1 0 0 0 0 0 0	H 2 0 0 1 0 2 0 1	RBI 1 0 0 0 0 0 0 0 0 1	2B 0 0 0 1 0 1 0	3B 0 0 0 0 0	HR 0 0 0 0 0 0 0 0 0 0 0 0 0 0 0 0 0 0 0	BB 0 0 0 0 0 0	SB 0 0 0 0 0 0 0 0 0 0 0 0 0 0 0 0 0 0 0	CS H 0 0 0 0 0 0 0 0 0	1BP 3	SAC 0 0 0 0 0 1	SF 0 0 0 0 0	GDP 0 0 0 0 0	<b>K</b> 0 0 0 0 2 0 0 0 1	PO 0 4 0 3 0 1 3 0 0	A 0 0 0 0 0 0	E 0 0 0 0 0	Avg .500 .286 .222 .231 .214 .312 .294
Feb 15 Feb 15 Feb 21 Feb 21 Feb 22 Feb 22 Feb 23 Feb 27 Feb 27 Feb 28 Mar 1 Mar 08 Mar 09 Mar 11 Totals	vs Towson vs Kent State vs Texas A&M-CC at South Alabama vs Maine at South Alabama vs Lipscomb vs UCLA at Cal State Fullerton vs LSU vs Arizona at Louisville at Ohio State	*of *of *1b *1b *1b *1b ph *dh 1b ph/of of *of 17gs	1 2 3 3 4 3 5 1 1 1 6 2 55	2 1 0 1 1 0 1 0 0 0 0 0 0	1 0 1 0 0 3 0 1 0 0 2 2	1 0 0 0 0 2 0 1 0 0 0 0	0 0 0 0 0 0 0 0 0 0 0 0 0 0 0 0 0 0 0 0	000000000000000000000000000000000000000	000000000000000000000000000000000000000	1 1 0 0 0 0 0 0 1 1 0	0 0 0 0 0 0 1 0 0 0 0 0	0 0 0 0 0 0 0 0	0 0 0 0 0 0 0 0 0 0 0 0 0 0 0 0 0 0 0 0	0 0 0 0 0 0 0 0 0 0	000000000000000000000000000000000000000	000000000000000000000000000000000000000	0 1 0 1 1 0 0 1 1 1 1 1 0	0 0 6 6 4 9 0 3 1 1 3 2	0 1 0 0 0 0 0 0 0 0	0 0 0 0 1 0 0 0 0 0	.350 .364 .320 .321 .281 .257 .300 .293 .295 .289 .289 .283 .277 .283 .309

On base pct. .377 • Slugging pct. .400

#### **Career Summaries & Highs**

Year	avg	gp-gs	ab	r	h	2b	3b	hr	rbi	tb	slg%	bb	hbp	so	gdp	ob%	sf	sh	sb-att	ро	а	е	fld%
2024	.000	5-1	1	1	0	0	0	0	0	0	.000	1	0	0	0	.500	0	0	0-0	0	0	0	.000
2025	.309	22-17	55	10	17	2	0	1	6	22	.400	6	0	12	0	.377	0	2	1-1	50	1	1	.981
TOTAL	.304	27-18	56	11	17	2	0	1	6	22	.393	7	0	12	0	.381	0	2	1-1	50	1	1	.981

SINGLE-GAME HIGHS [all-time ranking]:

Hits: 3, vs Lipscomb, Feb 23, 2025

Doubles: 1, vs Missouri, Feb 08, 2025; vs Bethune Cookman, Feb 09, 2025

Home runs: 1, at Cal State Fullerton, Feb 27, 2025 Total bases: 4, at Cal State Fullerton, Feb 27, 2025

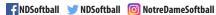
RBI: 2, vs Lipscomb, Feb 23, 2025 Runs scored: 2, vs Towson, Feb 15, 2025

Walks: 1, 7 times

Struck out: 2, vs Missouri, Feb 08, 2025

Sac bunts: 1 [t-10th], vs Bethune Cookman, Feb 09, 2025; at Ohio State, Mar 11, 2025

At bats: 6 [t-4th], at Louisville, Mar 09, 2025 Stolen bases: 1, vs Lipscomb, Feb 23, 2025 Field chances: 9, vs Lipscomb, Feb 23, 2025 Putouts: 9, vs Lipscomb, Feb 23, 2025 Assists: 1, vs Texas A&M-CC, Feb 21, 2025





#4	Addison Amaral								Sal	linas	, Cali	if.				F	R/R			INF	
Game-by-	-Game																				
Date Feb 07	Opponent vs Morgan State	Pos *2b	<b>AB</b> 3	<b>R</b> 1	H 1	RBI 1	2B 1	<b>3B</b> 0	HR 0	<b>BB</b> 0	<b>SB</b> 0	cs 0	HBP 1	SAC	<b>SF</b> 0	GDP 0	<b>K</b> 0	<b>PO</b> 0	<b>A</b> 2	<b>E</b> 0	Avg .333
Feb 07	vs Kentucky	*SS	3	Ó	1	2	Ö	0		Ŏ	ŏ	Ŏ	Ó	ŏ	ŏ		ŏ	ŏ	1	ŏ	.333
Feb 08	vs Tennessee	*ss	1	0	0	1	0	0	0	0	0	0	1	0	1	0	0	0	1	0	.286
Feb 08	vs Missouri	*ss	4	1	2	0	0	0	0	0	0	0	0	0	0	0	0	1	2	0	.364
Feb 09	vs Penn State	*ss	3	0	1	1	0	0	0	0	0	Q	0	0	Q	0	0	1	4	1	.357
Feb 09	vs Bethune Cookman	*ss	2	0	1	1	0	Õ	0	0	0	1	0	0	1	0	0	- 1	2	0	.375
Feb 14	vs Marist	*ss	3	Ų	0	Ŏ	Ų	Ŏ	0	Õ	Õ	Ŏ	Ŏ	Õ	Ŏ	0	Ų	1	1	Õ	.316
Feb 14	at Coastal Carolina	*2b	4	1	2	3	1	Ŭ	0	0	0	0	Ŭ	0	0	0	1	Ŭ	3	Ŭ	.348
Feb 15	vs Towson	*SS	3	1	0		0	0	0	0	0	0	Ü	0		0	Ü	0	1	0	.308
Feb 15 Feb 21	vs Kent State vs Texas A&M-CC	*ss *ss	2	\ 	1	3	0	V	Ó	ı	0	Ŭ	V	0	0	0	V	2	2	0	.321 .333
Feb 21	at South Alabama	*SS	3	1	Ó	Ó	Ó	Ö	Ö	2	Ö	0	1	0	0	0	Ö	Ó	1	Ö	.303
Feb 22	vs Maine	*SS	3	- 1	ñ	Ö	ő	ň	Ö	1	1	0	ή.	0	0	Ö	0	0	7	0	.333
Feb 22	at South Alabama	*SS	4	ó	1	Ŏ		ñ	Ŏ	ó	Ó	ñ	ñ	Ŏ	Ö	ŏ	ñ	1	1	Ŏ	.325
Feb 23	vs Lipscomb	*SS	ž	ŏ	2	ŏ	0	ŏ	ŏ	ŏ	ĭ	Õ	ŏ	ŏ	ŏ	ŏ	0	Ó	Ó	ŏ	.357
Feb 27	vs UCLA	*SS	3	Ĭ.	1	ž	Ŏ	Ŏ	ĭ	Ĭ.	i	Ŏ	Ŏ	Ŏ	Ŏ	Ŏ	Ŏ	Ŏ	ž	Ŏ	.356
Feb 27	at Cal State Fullerton	*ss	Ĭ	1	1	3	Ŏ	Ŏ	1	Ż	Ò	Ĭ	Ŏ	Ŏ	0	Ŏ	Ŏ	Ž	2	Ŏ	.370
Feb 28	vs LSU	*ss	2	0	0	0	0	0	0	0	0	0	0	0	0	0	1	1	0	0	.354
Feb 28	vs San Diego State	*ss	3	0	1	1	0	0		0	Ó	0	0	0			1	0	1	0	.353
Mar 1	vs Arizona	*ss	3	0	2	0	0	0	0	0	0	0	0	0	0	0	0	2	0	1	.370
Mar 07	at Louisville	*ss	3	Ò	2	Q	0	0	0	1	0	0	0	0	0	0	0	0	1	1	.386
Mar 08	at Louisville	*ss	3	1	1	1	0	0	0	1	0	Ŏ	0	0	0	0	Õ	Q	2	Ŏ	.383
Mar 09	at Louisville	*ss	6	Ũ	2	Ŭ	0	Ŏ	Ŏ	1	Ŭ	Õ	Õ	0	0	Ŏ	Ŏ.	1	4	Ũ	.379
<u>Mar 11</u>	at Ohio State	*SS	<u> </u>	<u> 0</u>	1	20	<u>0</u>	0	<u> 0</u>	<u> 2</u>	0	<u>0</u>	0	1	0	0	<u> 0</u>	42	20	<u> </u>	.388 .388
Totals		24gs	67	9	26	20	3	0	3	12	4	2	3	1	2	U	3	13	39	3	.388

On base pct. .488 • Slugging pct. .567

#### **Career Summaries & Highs**

Year	avg	gp-gs	ab	r	h	2b	3b	hr	rbi	tb	slg%	bb	hbp	so	gdp	ob%	sf	sh	sb-att	ро	а	е	fld%
2024	.340	50-50	159	31	54	15	0	10	53	99	.623	10	1	19	1	.374	4	4	1-1	73	69	10	.934
2025	.388	24-24	67	9	26	3	0	3	20	38	.567	12	3	3	0	.488	2	1	4-6	13	39	3	.945
TOTAL	.354	74-74	226	40	80	18	0	13	73	137	.606	22	4	22	1	.411	6	5	5-7	86	108	13	.937

SINGLE-GAME HIGHS [all-time ranking]:

Hits: 3, Virginia, Apr 06, 2024; vs North Carolina, May 08, 2024

Doubles: 2 [t-1st], vs Ball State, Mar 10, 2024 Home runs: 2 [t-3rd], Boston College, Apr 27, 2024 Total bases: 8, Boston College, Apr 27, 2024 RBI: 5 [t-5th], vs Ball State, Mar 10, 2024

Runs scored: 3 [t-10th], Boston College, Apr 27, 2024

Walks: 2, vs Texas A&M-CC, Feb 21, 2025; at Cal State Fullerton, Feb 27, 2025; at Ohio State, Mar 11, 2025

Hit by pitch: 1, 4 times Struck out: 2, 5 times Sac flies: 1 [t-2nd], 6 times Sac bunts: 1 [t-10th], 5 times

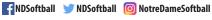
At bats: 6 [t-4th], at Louisville, Mar 09, 2025

Stolen bases: 1, 5 times

Caught stealing: 1 [t-2nd], vs Bethune Cookman, Feb 09, 2025; at Cal State Fullerton, Feb 27, 2025

Field chances: 8, at North Carolina, Mar 29, 2024 Putouts: 5, at North Carolina, Mar 29, 2024

Assists: 4, 5 times



#5	Emily Tran							Se	enior	Spi	ring,	Texas			L	./R			OF	
Game-by-	-Game																			
Date Feb 07	Opponent vs Morgan State	Pos *of	<b>AB</b> 2	<b>R</b> 0	Н 1	RBI 0	<b>2B</b> 0	<b>3B</b> 0	<b>HR</b> 0	BB 1	<b>SB</b> 0	<b>CS HBP</b> 0 0	SAC 1	SF ()	GDP ()	<b>K</b> 0	<b>PO</b>	<b>A</b> 0	<b>E</b> 0	<b>Avg</b> .500
Feb 07	vs Kentucky	*of	2	Ĭ	Ó	Ŏ	Ŏ	Ŏ	Ŏ	Ó	0	Ŏ Ŏ	Ò	Ŏ	Ŏ	Ŏ	Ĭ	0	0	.200
Feb 08	vs Tennessee	*of/of	3	1	0	0	0	0	0	0	0	0 0	0	0	0	1	0	0	0	.125
Feb 08	vs Missouri	pr *of	3	0	0	Ŏ	0	0	0	0	0	0 0	0	Ŏ	0	0	Ŏ	0	0	.125
Feb 09 Feb 09	vs Penn State vs Bethune Cookman	*of	2	ı	1	0	0	0	0	ı I	0	0 0	0	0	0	0	1	ı	0	.182 .231
Feb 14	vs Marist	*of	3	Õ	Ó	Õ	Õ	Õ	Õ	Õ	Õ	ŏŏ	Õ	ñ	Ô	Õ	2	1	Ŏ	.188
Feb 14	at Coastal Carolina	*of	4	2	2	ŏ	ŏ	Ĭ	ŏ	ŏ	ŏ	ŏŏ	Ŏ	ŏ	Ŏ	ĭ	Ō	Ó	Ŏ	.250
Feb 15	vs Towson	*of	3	2	1	1	0	0	0	0	0	0 0	0	0	0	0	0	0	0	.261
Feb 15	vs Kent State	*of	4	1	3	0	0	0	0	0	1	0 0	0	0	0	0	0	0	0	.333
Feb 21	vs Texas A&M-CC	*of		0	0	0	0	Q	Ŏ	1	0	0 0	Ŏ	Ŏ	Ŏ	0	2	0	Ŏ	.310
Feb 21 Feb 22	at South Alabama vs Maine	*of *of	3	Ų	Ų	Ų	Ų	0	0	0	0	0 0	0	0	0	Ų	0	0	0	.312 .286
Feb 22	at South Alabama	*of	3	Ô	2	1	Ö	Ö	Õ	Ö	1	0 0	Ô	ñ	Ô	Ŏ	3	Ö	Ö	.316
Feb 23	vs Lipscomb	*of	3	ĭ	1	Ó	ŏ	ŏ	ŏ	ŏ	1	ŏŏ	ŏ	ŏ	ŏ	ŏ	ŏ	ŏ	ŏ	.317
Feb 27	vs UČLA	*of	4	0	1	0	0	0	0	0	0	0 0	0	0	0	0	0	0	0	.311
Feb 27	at Cal State Fullerton	*of	3	2	3	0	1	0	0	1	0	0 0	0	0	0	0	1	0	0	.354
Feb 28	vs LSU	*of	2	0	0	0	0	0	0	0	0	0 0	0	Ü	0	0	2	0	0	.340
Feb 28 Mar 1	vs San Diego State vs Arizona	*of *of	4	- N	0	0	0	0	0	0	0	0 0	0	0	0	1	1	0	0	.333 .321
Mar 07	at Louisville	*of	2	0	0	0	0	ŏ	Õ	0	0	0 0	1	Ő	0	Ó	1	Ö	0	.310
Mar 08	at Louisville	*of/of	3	ŏ	ĭ	Ŏ	Ŏ	ŏ	ŏ	Ŏ	ŏ	ŏŏ	1	ŏ	Ŏ	ŏ	1	ŏ	Ŏ	.311
Mar 09	at Louisville	*of	7	Ŏ	1	Ŏ	Ŏ	Ó	Ŏ	Ŏ	Ĭ	Ŏ Ŏ	Ò	Ŏ	Ŏ	Ŏ	4	1	Ŏ	.294
<u>Mar 11</u>	at Ohio State	*of	4	0	_1_	0	0	0	0	0	0	0 0	0	0	0	_1_	11	0	0	.2 <u>92</u> .292
Totals		23gs	72	13	21	3	3	1	0	4	4	0 0	3	0	0	5	20	3	0	.292

On base pct. .329 • Slugging pct. .361

#### **Career Summaries & Highs**

Year	avg	gp-gs	ab	r	h	2b	3b	hr	rbi	tb	slg%	bb	hbp	so	gdp	ob%	sf	sh	sb-att	ро	а	е	fld%
2022	.000	38-0	1	17	0	0	0	0	0	0	.000	0	0	1	0	.000	0	0	7-8	0	0	0	.000
2023	.000	38-5	5	20	0	0	0	0	0	0	.000	2	0	0	0	.286	0	0	4-5	8	0	0	1.000
2024	.307	49-48	137	24	42	1	1	0	10	45	.328	7	1	7	0	.342	1	4	9-10	84	1	4	.955
2025	.292	24-23	72	13	21	3	1	0	3	26	.361	4	0	5	0	.329	0	3	4-4	20	3	0	1.000
TOTAL	.293	149-76	215	74	63	4	2	0	13	71	.330	13	1	13	0	.335	1	7	24-27	112	4	4	.967

SINGLE-GAME HIGHS [all-time ranking]:

Hits: 3, 4 times Doubles: 1, 4 times

Triples: 1 [t-2nd], at Coastal Carolina, Feb 14, 2025; vs Indiana State, Mar 09, 2024 Total bases: 4, at Coastal Carolina, Feb 14, 2025; at Cal State Fullerton, Feb 27, 2025

RBI: 2, Virginia, Apr 06, 2024; at Marshall, Mar 08, 2024 Runs scored: 3 [t-10th], vs Ball State, Mar 10, 2024

Walks: 2, vs Memphis, Feb 12, 2023; Bowling Green, Mar 12, 2024

Hit by pitch: 1, vs Baylor, Feb 22, 2024 Struck out: 2, at Georgia Tech, Mar 16, 2024 Sac flies: 1 [t-2nd], Virginia, Apr 05, 2024

Sac bunts: 1 [t-10th], 7 times

At bats: 7 [t-1st], at Louisville, Mar 09, 2025 Stolen bases: 2 [t-10th], vs Liberty, Feb 11, 2024

Caught stealing: 1 [t-2nd], at Georgia Tech, Mar 15, 2024; Louisville, May 07, 2022; Georgia Tech, May 10, 2023

Field chances: 7, Virginia, Apr 06, 2024 Putouts: 7, Virginia, Apr 06, 2024

Assists: 1, 4 times





#7	Micaela Kastor							Jun	ior	Simi	Valle	ey, Cali	if.			R/R			P/U1	ſ
Game-by	-Game																			
Date Feb 07	Opponent vs Kentucky	Pos *p	<b>AB</b> 1	<b>R</b> 0	H 0	RBI 0	<b>2B</b> 0	<b>3B</b> 0	HR 0	<b>BB</b> 0	<b>SB</b> 0	cs H	BP SAC	<b>SF</b> 0	GDP 0	<b>K</b>	<b>PO</b> 0	<b>A</b> 0	<b>E</b> 0	<b>Avg</b> .000
Feb 09 Feb 09	vs Penn State vs Bethune Cookman	pr *p	0	0	0	0	0	0	0	0	0	0	0 0	0	0	0	0	0	0	.000
Feb 15 Feb 15	vs Towson vs Kent State	ph *n	1	0	0	0	0	0	0	0	0	0	0 0	0	0	1	0	0	0	.000
Feb 21 Feb 21	vs Texas A&M-CC at South Alabama	pr *p	Ŏ	1	Õ	Ŏ	Ŏ	Ŏ	Ŏ	Ŏ	Ŏ	Ŏ	0 0	Ŏ	Ŏ	Ŏ	Ŏ	0	Ŏ	.000
Feb 28 Mar 07	vs San Diego State	*p *p	Ŏ	0	0	0	0	0	0	0	0	0	0 0	0	0	0	0	1	0	.000
Mar 09	at Louisville at Louisville	*p/pr <u>*</u> p/pr	0	0	0	0	0	0	0	0	0	0	0 0	0	0	0	0	1	0	.000
Totals		7gs	2	1	0	0	0	0	0	0	0	0	0 0	0	0	1	0	6	0	.000

On base pct. .000 • Slugging pct. .000

#### #7 Micaela Kastor - 13 appearances (All games)

Date	Opponent	GŞ	IP	H	Ŗ	EŖ	ВВ	SO	2B	3B	HŖ	WP	ΒĶ	HBP	IBB	Score	W-L	Sy	ERA	NP
Feb 07	vs Kentucky	*	0.0	4	6	5	2	0	2	0	0	0	0	0	0	4-12	0-1	0 9	999.00	38
Feb 08	vs Missouri	*	7.0	3	3	3	3	7	0	0	1	0	0	0	0	4-3	1-1	0	8.00	115
Feb 09	vs Bethune Cookman	*	4.0	1	0	0	2	5	0	0	0	0	0	2	0	1-0	2-1	0	5.09	77
Feb 14	at Coastal Carolina	*	4.0	5	3	3	4	7	1	0	1	0	0	0	0	7-8	2-1	0	5.13	80
Feb 15	vs Kent State	*	5.0	3	0	0	0	7	0	0	0	0	0	0	0	5-0	3-1	0	3.85	85
Feb 21	at South Alabama	*	5.0	3	3	3	5	4	1	0	1	1	0	0	1	4-5	3-1	0	3.92	86
Feb 22	at South Alabama		1.2	2	5	5	4	0	0	1	1	0	0	0	1	1-9	3-1	0	4.99	53
Feb 23	vs Lipscomb	*	5.0	3	0	0	1	5	0	0	0	2	0	0	0	15-4	4-1	0	4.20	84
Feb 27	at Cal State Fullerton	*	7.0	7	2	2	3	7	1	0	0	1	0	0	0	5-2	5-1	0	3.80	117
Feb 28	vs San Diego State	*	6.2	7	4	4	4	7	0	0	1	1	0	0	0	5-4	6-1	0	3.86	134
Mar 07	at Louisville	*	2.0	3	3	3	1	1	0	0	1	0	0	0	0	2-9	6-2	0	4.14	52
Mar 09	at Louisville	*	3.1	4	2	2	3	2	1	0	0	0	0	0	0	3-4	6-2	0	4.14	60
Mar 11	at Ohio State		1.0	0	0	0	1	2	0	0	0	0	0	0	0	2-3	6-2	0	4.06	19
Totals		11	51.2	45	31	30	33	54	6	1	6	5	0	2	2	58-63	6-2	0	4.06	-

Career Summaries	& Highs																							
Year	avg	gp-gs	ab	r	h	2b	3b	hr	rbi	tb	slg%	bb	hbp	so	gdp	ob%	sf	sh	sb-att		ро	а	е	fld%
2023	.000	3-1	3	0	0	0	0	0	0	0	.000	0	0	0	0	.000	0	0	0-0		1	21	0	1.000
2024	.000	3-2	3	1	0	0	0	0	0	0	.000	2	0	1	0	.400	0	0	0-0		5	13	1	.947
2025	.000	6-3	2	1	0	0	0	0	0	0	.000	0	0	1	0	.000	0	0	0-0		0	6	0	1.000
TOTAL	.000	12-6	8	2	0	0	0	0	0	0	.000	2	0	2	0	.200	0	0	0-0		6	40	1	.979
Year	era	w-l	арр	gs	cg	sho	sv	ip	h	r	er	bb	so	2b	3b	hr		bf	bavg	wp	hbp	bk	sfa	sha
2023	2.67	7-5	29	12	3	1/2	3	86.2	74	44	33	27	78	10	1	6	36	66	.224	2	3	0	3	3
2024	5.11	10-9	31	13	2	1/1	2	101.1	136	82	74	48	72	27	4	19	48	35	.321	6	4	0	6	3
2025	4.06	6-2	13	11	2	0/2	0	51.2	45	31	30	33	54	6	1	6	23	36	.236	5	2	0	4	5
TOTAL	4.00	23-16	73	36	7	2/5	5	239.2	255	157	137	108	204	43	6	31	108	37	.270	13	9	0	13	11

SINGLE-GAME HIGHS [all-time ranking]:

Runs scored: 1, vs Texas A&M-CC, Feb 21, 2025; at Marshall, Mar 08, 2024

Walks: 2, at Marshall, Mar 08, 2024

Struck out: 1, vs South Alabama, Feb 09, 2024; vs Towson, Feb 15, 2025

At bats: 2, vs Oregon, May 19, 2023 Innings pitched: 7.0 [t-5th], 6 times

Walks allowed: 5, at South Alabama, Feb 21, 2025; at Virginia Tech, Mar 02, 2024; at Georgia Tech, Mar 15, 2024

Strikeouts: 10 [t-5th], UIC, Apr 24, 2024

Batters faced: 33 [t-7th], vs San Diego State, Feb 28, 2025

Field chances: 2, 13 times Putouts: 2, at Marshall, Mar 08, 2024

Assists: 2, 10 times

Runners CS: 2 [t-1st], vs Missouri, Feb 08, 2025; at Georgia Tech, Mar 15, 2024

#9	Mickey Winchell							Jun	ior	Liver	more	e, Ca	lif.			ı	L/R			OF	
Game-by-	-Game																				
Date Feb 07 Feb 08 Feb 09 Feb 09 Feb 21 Feb 21 Feb 22 Feb 22 Feb 23 Feb 27 Feb 27 Feb 28	Opponent vs Morgan State vs Tennessee vs Missouri vs Penn State vs Bethune Cookman vs Texas A&M-CC at South Alabama vs Maine at South Alabama vs Lipscomb vs UCLA at Cal State Fullerton vs LSU	Pos *of *of ph/of *of of/of *of *of *of *of *of *of *of *of *of *	AB 4 2 1 3 1 4 4 4 1 5 3 3 2 2	R 1 1 0 0 0 3 1 1 1 1 1 0 0 1	H 1 0 1 1 1 2 0 2 0 3 2 0 2 4	RBI 0 0 0 1 1 0 0 0 0 0 0 0 0 0 0 0 0 0 0	2B 0 0 0 0 0 0 0 0 0	3B 0 0 0 0 0 0 0 0	HR 0 0 0 0 0 0 0 0 0 0 0 0 0 0 0 0 0 0 0	BB 0 0 0 0 0 0 0 0 1 1	SB 1 0 0 0 0 2 0 1 1 1 1 0 0 0 0 0 0 0 0 0	CS 0 0 0 0 0 0 0 0 0 0 0 0 0 0 0 0 0 0 0	HBP 0 0 0 0 0 0 0 0 0 0	SAC 0 0 0 0 0 0 0 0 0 0 0 0 0 0 0 0 0 0 0	SF 0 0 0 0 0 0 0 0 0 0 0 0 0 0 0 0 0 0 0	GDP 0 0 0 0 0 0 0 0	K 0 0 0 0 0 0 1 0 0 0 0 0	PO 1 1 0 0 0 1 0 4 2 3 4 1 2 2 2	A 0 0 0 0 0 0 0 0 0	E 0 0 0 0 0 0 0 0	Avg 250 .167 .286 .300 .364 .400 .316 .348 .333 .379 .406 .371 .405
Feb 28 Mar 1 Mar 07 Mar 08 Totals	vs San Diego State vs Arizona at Louisville at Louisville	*of *of *of *of 15gs	4 3 3 49	0 0 0	1 1 2 20	0 1 0	0 0 0	0 0 0	0 0 0	0 1 0 5	0 0 0 0 7	0 1 0 3	0 0 0	0 0 0 0	0 0 0	0 0 0	0 0 0	3 0 2 26	0 0 0 0	0 0 0	.410 .395 .391 .408

On base pct. .463 • Slugging pct. .429

# **Career Summaries & Highs**

Year	avg	gp-gs	ab	r	h	2b	3b	hr	rbi	tb	slg%	bb	hbp	so	gdp	ob%	sf	sh	sb-att	ро	а	е	fld%
2023	.327	45-40	110	20	36	2	1	0	16	40	.364	9	0	7	0	.375	1	0	6-7	55	2	2	.966
2024	.264	49-49	148	22	39	3	1	0	13	44	.297	12	0	16	1	.319	0	1	5-7	58	1	0	1.000
2025	.408	17-15	49	11	20	1	0	0	6	21	.429	5	0	6	0	.463	0	1	7-10	26	0	0	1.000
TOTAL	.309	111-104	307	53	95	6	2	0	35	105	.342	26	0	29	1	.362	1	2	18-24	139	3	2	.986

SINGLE-GAME HIGHS [all-time ranking]: Hits: 4 [t-4th], vs Dartmouth, Feb 26, 2023

Doubles: 1, 5 times

Triples: 1 [t-2nd], Pittsburgh, Apr 02, 2023; vs Mississippi State, Feb 22, 2024 Total bases: 5, Pittsburgh, Apr 02, 2023; vs Mississippi State, Feb 22, 2024

RBI: 2, 7 times

Runs scored: 3 [t-10th], Virginia Tech, Apr 15, 2023; vs Texas A&M-CC, Feb 21, 2025; vs Oregon State, Feb 24, 2024

Walks: 2, vs Ohio State, Feb 18, 2023; vs Oregon State, Feb 24, 2024

Struck out: 2, at Cal State Fullerton, Feb 27, 2025; vs Arizona, Mar 1, 2025; Arkansas, May 20, 2023

Sac flies: 1 [t-2nd], Florida State, Apr 28, 2023

Sac bunts: 1 [t-10th], at South Alabama, Feb 22, 2025; Bowling Green, Mar 12, 2024

At bats: 5 [t-10th], vs Baylor, Feb 22, 2024; vs Lipscomb, Feb 23, 2025

Stolen bases: 2 [t-10th], vs Texas A&M-CC, Feb 21, 2025

Caught stealing: 1 [t-2nd], 6 times Field chances: 5, Pittsburgh, Apr 02, 2023 Putouts: 5, Pittsburgh, Apr 02, 2023

Assists: 1, Pittsburgh, Apr 02, 2023; vs UT Martin, Feb 24, 2023; Michigan State, Mar 19, 2024





#10	Rachel Allen							Seni	or   P	alos	Verd	es, Calif.	,		F	R/R			C	
Game-by	-Game																			
Date Feb 07 Feb 08 Feb 09	Opponent vs Morgan State vs Missouri vs Penn State	Pos *c *c ph *c	<b>AB</b> 3 0	<b>R</b> 0 0	H 0 2	<b>RBI</b> 1 0 0	2B 0 0	3B 0 0	HR 0 0	8B 0 0	<b>SB</b> 0 0	CS HBP 0 0 0 0 0 0	<b>SAC</b> 0 0	0 0	<b>GDP</b> 0 0	<b>K</b> 0 0	<b>PO</b> 8 7 0	A 1 3 0	0 1 0	Avg .000 .333 .333
Feb 09 Feb 14 Feb 14	vs Bethune Cookman vs Marist at Coastal Carolina	C *C	3 2 4	0 0 1	1 2 2	0 0 2	0 1 0	0	0 0 1	0	0	0 0	0	0	0 0 0	0	8 3 11	0 1 0	0	.333 .455 .467
Feb 15 Feb 15 Feb 21	vs Towson vs Kent State vs Texas A&M-CC	*dh *c *c	2 3 4	0	0 1 1	0	0	0	0	0	0	0 0	0	0	0	0	0 10 6	0	0	.412 .400 .375
Feb 21 Feb 22 Feb 22	at South Alabama vs Maine at South Alabama	*dh/c *c *c	3	0 1	0 2	0	0	0	0	0 1 0	0 0 0	0 0	0	0 0	0 0 0	1 0	1 7	0 0 0	0	.346 .379 .355
Feb 23 Feb 27	vs Lipscomb vs UCLA	*c *dh/c	2 3	0	1	0 2 0	0	0	0	1	0	0 0	0	0	0	3	2 2 3	0	0	.364 .333
Feb 27 Feb 28 Feb 28	at Cal State Fullerton vs LSU vs Şan Diego State	*c *c *c	2 3	0	0 2	0 2	0 0 1	0	0	0	0	0 0	0	0	0	2	6 7	3 0 0	0	.316 .300 .326
Mar 1 Mar 07 Mar 08	vs Arizona at Louisville at Louisville	*c *c *dh	2 2 4	0	0 1 2	0 0 1	0	0	0	0 2 0	0	0 0 0 0 0 0	0 0 0	0	0 0 0	2 0 0	4 8 0	0 1 0	0	.311 .319 .333
Mar 09 Mar 11 Totals	at Louisville at Ohio State	*c *dh 20gs	7 3 61	1 0 7	2 0 19	1 0 11	0 0 3	0 0 0	1 0 3	0 0 5	0 0 0	0 0 0 0 0 1	0 0 0	0 0 1	0 0 0	3 0 15	13 0 110	1 0 11	0 0 2	.328 .311 .311

On base pct. .368 • Slugging pct. .508

#### **Career Summaries & Highs**

·····																							
'ear	avg	gp-gs	ab	r	h	2b	3b	hr	rbi	tb	slg%	bb	hbp	so	gdp	ob%	sf	sh	sb-att	ро	а	е	fld%
2022	.500	7-0	6	1	3	2	0	1	3	8	1.333	0	1	1	0	.571	0	0	0-0	0	0	0	.000
023	.213	23-12	47	3	10	0	0	3	9	19	.404	3	1	6	0	.275	0	0	0-0	1	0	0	1.000
2024	.254	45-39	118	7	30	5	0	4	25	47	.398	5	0	22	1	.285	0	2	0-0	2	0	0	1.000
2025	.311	22-20	61	7	19	3	0	3	11	31	.508	5	1	15	0	.368	1	0	0-0	110	11	2	.984
OTAL	.267	97-71	232	18	62	10	0	11	48	105	.453	13	3	44	1	.313	1	2	0-0	113	11	2	.984
֡	ear	ear         avg           0022         .500           023         .213           024         .254           025         .311	ear         avg         gp-gs           0022         .500         7-0           0023         .213         23-12           0024         .254         45-39           0025         .311         22-20	ear         avg         gp-gs         ab           0022         .500         7-0         6           0023         .213         23-12         47           0024         .254         45-39         118           0025         .311         22-20         61	ear         avg         gp-gs         ab         r           0022         .500         7-0         6         1           0023         .213         23-12         47         3           0024         .254         45-39         118         7           0025         .311         22-20         61         7	ear         avg         gp-gs         ab         r         h           0022         .500         7-0         6         1         3           0023         .213         23-12         47         3         10           0024         .254         45-39         118         7         30           0025         .311         22-20         61         7         19	ear         avg         gp-gs         ab         r         h         2b           022         .500         7-0         6         1         3         2           023         .213         23-12         47         3         10         0           024         .254         45-39         118         7         30         5           025         .311         22-20         61         7         19         3	ear         avg         gp-gs         ab         r         h         2b         3b           0022         .500         7-0         6         1         3         2         0           023         .213         23-12         47         3         10         0         0           024         .254         45-39         118         7         30         5         0           025         .311         22-20         61         7         19         3         0	ear         avg         gp-gs         ab         r         h         2b         3b         hr           0022         .500         7-0         6         1         3         2         0         1           0023         .213         23-12         47         3         10         0         0         3           0024         .254         45-39         118         7         30         5         0         4           0025         .311         22-20         61         7         19         3         0         3	ear         avg         gp-gs         ab         r         h         2b         3b         hr         rbi           0022         .500         7-0         6         1         3         2         0         1         3           023         .213         23-12         47         3         10         0         0         3         9           024         .254         45-39         118         7         30         5         0         4         25           025         .311         22-20         61         7         19         3         0         3         11	ear         avg         gp-gs         ab         r         h         2b         3b         hr         rbi         tb           0022         .500         7-0         6         1         3         2         0         1         3         8           023         .213         23-12         47         3         10         0         0         3         9         19           024         .254         45-39         118         7         30         5         0         4         25         47           025         .311         22-20         61         7         19         3         0         3         11         31	ear         avg         gp-gs         ab         r         h         2b         3b         hr         rbi         tb         slg%           022         .500         7-0         6         1         3         2         0         1         3         8         1.333           023         .213         23-12         47         3         10         0         0         3         9         19         .404           024         .254         45-39         118         7         30         5         0         4         25         47         .398           025         .311         22-20         61         7         19         3         0         3         11         31         .508	ear         avg         gp-gs         ab         r         h         2b         3b         hr         rbi         tb         slg%         bb           0022         .500         7-0         6         1         3         2         0         1         3         8         1.333         0           023         .213         23-12         47         3         10         0         0         3         9         19         .404         3           024         .254         45-39         118         7         30         5         0         4         25         47         .398         5           025         .311         22-20         61         7         19         3         0         3         11         31         .508         5	ear         avg         gp-gs         ab         r         h         2b         3b         hr         rbi         tb         slg%         bb         hbp           022         .500         7-0         6         1         3         2         0         1         3         8         1.333         0         1           023         .213         23-12         47         3         10         0         0         3         9         19         .404         3         1           024         .254         45-39         118         7         30         5         0         4         25         47         .398         5         0           025         .311         22-20         61         7         19         3         0         3         11         31         .508         5         1	ear         avg         gp-gs         ab         r         h         2b         3b         hr         rbi         tb         slg%         bb         hbp         so           022         .500         7-0         6         1         3         2         0         1         3         8         1.333         0         1         1           023         .213         23-12         47         3         10         0         0         3         9         19         .404         3         1         6           024         .254         45-39         118         7         30         5         0         4         25         47         .398         5         0         22           025         .311         22-20         61         7         19         3         0         3         11         31         .508         5         1         15	ear         avg         gp-gs         ab         r         h         2b         3b         hr         rbi         tb         slg%         bb         hbp         so         gdp           022         .500         7-0         6         1         3         2         0         1         3         8         1.333         0         1         1         0           023         .213         23-12         47         3         10         0         0         3         9         19         .404         3         1         6         0           024         .254         45-39         118         7         30         5         0         4         25         47         .398         5         0         22         1           025         .311         22-20         61         7         19         3         0         3         11         31         .508         5         1         15         0	ear         avg         gp-gs         ab         r         h         2b         3b         hr         rbi         tb         slg%         bb         hbp         so         gdp         obb           0022         .500         7-0         6         1         3         2         0         1         3         8         1.333         0         1         1         0         .571           023         .213         23-12         47         3         10         0         0         3         9         19         .404         3         1         6         0         .275           024         .254         45-39         118         7         30         5         0         4         25         47         .398         5         0         22         1         .285           025         .311         22-20         61         7         19         3         0         3         11         31         .508         5         1         15         0         .368	ear         avg         gp-gs         ab         r         h         2b         3b         hr         rbi         tb         slg%         bb         hbp         so         gdp         ob%         sf           022         .500         7-0         6         1         3         2         0         1         3         8         1.333         0         1         1         0         .571         0           023         .213         23-12         47         3         10         0         0         3         9         19         .404         3         1         6         0         .275         0           024         .254         45-39         118         7         30         5         0         4         25         47         .398         5         0         22         1         .285         0           025         .311         22-20         61         7         19         3         0         3         11         31         .508         5         1         15         0         .368         1	ear         avg         gp-gs         ab         r         h         2b         3b         hr         rbi         tb         slg%         bb         hbp         so         gdp         ob%         sf         sh           0022         .500         7-0         6         1         3         2         0         1         3         8         1.333         0         1         1         0         .571         0         0           023         .213         23-12         47         3         10         0         0         3         9         19         .404         3         1         6         0         .275         0         0           024         .254         45-39         118         7         30         5         0         4         25         47         .398         5         0         22         1         .285         0         2           025         .311         22-20         61         7         19         3         0         3         11         31         .508         5         1         15         0         .368         1         0	ear         avg         gp-gs         ab         r         h         2b         3b         hr         rbi         tb         slg%         bb         hbp         so         gdp         ob%         sf         sh         sb-att           022         .500         7-0         6         1         3         2         0         1         3         8         1.333         0         1         1         0         .571         0         0         0-0           023         .213         23-12         47         3         10         0         0         3         9         19         .404         3         1         6         0         .275         0         0         0-0           024         .254         45-39         118         7         30         5         0         4         25         47         .398         5         0         22         1         .285         0         2         0-0           025         .311         22-20         61         7         19         3         0         3         11         31         .508         5         1         15         0         .368	ear         avg         gp-gs         ab         r         h         2b         3b         hr         rbi         tb         slg%         bb         hbp         so         gdp         ob%         sf         sh         sb-att         po           0022         .500         7-0         6         1         3         2         0         1         3         8         1.333         0         1         1         0         .571         0         0         0-0         0           023         .213         23-12         47         3         10         0         0         3         9         19         .404         3         1         6         0         .275         0         0         0-0         1           024         .254         45-39         118         7         30         5         0         4         25         47         .398         5         0         22         1         .285         0         2         0-0         2           025         .311         22-20         61         7         19         3         0         3         11         31         .508         5	ear         avg         gp-gs         ab         r         h         2b         3b         hr         rbi         tb         slg%         bb         hbp         so         gdp         ob%         sf         sh         sb-att         po         a           022         .500         7-0         6         1         3         2         0         1         3         8         1.333         0         1         1         0         .571         0         0         0-0         0         0           023         .213         23-12         47         3         10         0         0         3         9         19         .404         3         1         6         0         .275         0         0         0-0         1         0           024         .254         45-39         118         7         30         5         0         4         25         47         .398         5         0         22         1         .285         0         2         0-0         2         0           025         .311         22-20         61         7         19         3         0         3	ear         avg         gp-gs         ab         r         h         2b         3b         hr         rbi         tb         slg%         bb         hbp         so         gdp         ob%         sf         sh         sb-att         po         a         e           022         .500         7-0         6         1         3         2         0         1         3         8         1.333         0         1         1         0         .571         0         0         0-0         0         0           023         .213         23-12         47         3         10         0         0         3         9         19         .404         3         1         6         0         .275         0         0         0-0         1         0           024         .254         45-39         118         7         30         5         0         4         25         47         .398         5         0         22         1         .285         0         2         0-0         2         0         0           025         .311         22-20         61         7         19         3

SINGLE-GAME HIGHS [all-time ranking]:

Hits: 3, vs Utah, Feb 24, 2024; Bowling Green, Mar 12, 2024

Doubles: 1, 10 times Home runs: 1, 11 times

Total bases: 6, vs San Diego State, Feb 28, 2025; Bowling Green, Mar 12, 2024; at North Carolina, Mar 29, 2024

RBI: 3, 4 times

Runs scored: 2, vs Lipscomb, Feb 23, 2025 Walks: 2, at Louisville, Mar 07, 2025

Hit by pitch: 1, vs Arizona State, Feb 10, 2023; vs Boston University, Feb 12, 2022; at South Alabama, Feb 22, 2025

Struck out: 3 [t-1st], vs UCLA, Feb 27, 2025; at Louisville, Mar 09, 2025

Sac flies: 1 [t-2nd], vs Morgan State, Feb 07, 2025

Sac bunts: 1 [t-10th], Western Michigan, Apr 09, 2024; at Georgia Tech, Mar 16, 2024

At bats: 7 [t-1st], at Louisville, Mar 09, 2025 Field chances: 14 [t-4th], at Louisville, Mar 09, 2025 Putouts: 13 [t-5th], at Louisville, Mar 09, 2025

Assists: 3, vs Missouri, Feb 08, 2025; at Cal State Fullerton, Feb 27, 2025

Runners CS: 2 [t-1st], vs Missouri, Feb 08, 2025







#11	Jane Kronenberger							Sen	ior	Cinci	inna	ti, Ohio			R	R/R			UT	
Game-by	-Game																			
Date Feb 07 Feb 07	Opponent vs Morgan State vs Kentucky	Pos *of *dh	<b>AB</b> 3 2	<b>R</b> 1 0	H 1 0	<b>RBI</b> 0 0	2 <b>B</b> 0 0	3B 0 0	HR 0 0	<b>BB</b> 1	<b>SB</b> 0	0 0 0 0	0	<b>SF</b> 0	<b>GDP</b> 0 0	<b>K</b> 0 0	<b>PO</b> 0	<b>A</b> 0 0	<b>E</b> 0 0	Avg .333 .200
Feb 08 Feb 08 Feb 09	vs Tennessee vs Missouri vs Penn State	*of *of *of	2 4 3	0 1 0	0 2 0	0 3 0	0	0	0 1 0	0	0	0 0	0 0 0	0	0 0 0	0	2 1 0	0	0	.143 .273 .214
Feb 09 Feb 14	vs Bethune Cookman vs Marist at Coastal Carolina	*of *of *of	3	0	0 0 0	Ŏ O	0	0	0 0 0	0	Ŏ 0 0	0 0	0 0 0	0	0 0 0	1 0 2	0	Ŏ 0 0	0	.188 .158 .136
Feb 14 Feb 15 Feb 15	vs Towson vs Kent State	*of *of	1 2	2	1	0	0	0	0	0	0	0 1	0	0	0	0	1	0	0	.174 .160
Feb 21 Feb 21 Feb 22	vs Texas A&M-CC at South Alabama vs Maine	*of *of *of	3 2	1 0 1	0	2 0 1	0 0	0	0	0	0 0 0	0 0 0 0	0 0 0	0 0 0	0	0	2 3 0	0 0 0	0 0 0	.214 .194 .212
Feb 22 Feb 23 Feb 27	at South Alabama vs Lipscomb vs UCLA	*of *of *of	2 4 2	1 2 0	1 1 0	0 1 0	0	0	0 1 0	1 1 1	0 0 1	0 0 0 0 0 0	0 0 0	0	0 0 0	1 0 0	3 0 2	0 0 0	0 0 0	.229 .231 .220
Feb 27 Feb 28 Feb 28	at Cal State Fullerton vs LSU vs San Diego State	*of *of *of	3	0	1 0	0	0	0	0	0	0	0 0 0 0	0	0 0 0	0	0	2 3 0 1	0	0	.227 .227 .234
Mar 1 Mar 07	vs Arizona at Louisville	*of *of *of	3	0	0	0	0 1	0	0	0	0	0 0	0	0	0	0	3	0	0	.220 .226 .218
Mar 08 Mar 09 Mar 11 Totals	at Louisville at Louisville at Ohio State	*of *of 24gs	5 3 63	1 0 13	0 1 1 14	0 0 0 7	0 0 0 4	1 0 1	0 0 0 2	1 0 6	0 0 0	0 0 0 0 0 0 0 4		0 0 0	0 0 0	0 2 0 6	1 1 26	0 0 0	0	.217 .222 .222

On base pct. .329 • Slugging pct. .413

Career Summaries & Hig	ghs																						
Year	avg	gp-gs	ab	r	h	2b	3b	hr	rbi	tb	slg%	bb	hbp	so	gdp	ob%	sf	sh	sb-att	ро	а	е	fld%
2022	.389	40-28	95	16	37	10	0	3	31	56	.589	4	3	13	0	.423	2	2	1-2	23	14	2	.949
2023	.248	42-36	113	15	28	5	0	2	17	39	.345	9	5	14	0	.323	3	0	2-3	29	0	2	.935
2024	.252	50-50	135	24	34	6	0	5	23	55	.407	24	5	25	0	.373	5	3	1-1	59	2	2	.968
2025	.222	24-24	63	13	14	4	1	2	7	26	.413	6	4	6	0	.329	0	0	1-1	26	0	0	1.000
TOTAL	.278	156-138	406	68	113	25	1	12	78	176	.433	43	17	58	0	.363	10	5	5-7	137	16	6	.962

SINGLE-GAME HIGHS [all-time ranking]:

Hits: 3, 7 times

Doubles: 2 [t-1st], vs Utah, Feb 10, 2024; vs Texas A&M-CC, Feb 21, 2025; at Pittsburgh, Mar 19, 2022

Triples: 1 [t-2nd], at Louisville, Mar 09, 2025

Home runs: 1, 12 times

Total bases: 7, North Carolina, Apr 23, 2022 RBI: 4, vs Arizona State, Feb 10, 2023

Runs scored: 2, 12 times

Walks: 2, 5 times

Hit by pitch: 2 [t-7th], vs Memphis, Feb 12, 2023; vs LSU, Feb 28, 2025; Bowling Green, Mar 12, 2024

Struck out: 3 [t-1st], at Indiana, Apr 19, 2022 Sac flies: 2 [1st], at Jacksonville, Feb 16, 2024

Sac bunts: 1 [t-10th], 5 times At bats: 5 [t-10th], 4 times Stolen bases: 1, 5 times

Caught stealing: 1 [t-2nd], at Syracuse, 04/08/22; vs UT Martin, Feb 24, 2023 Field chances: 6, Georgia Tech, Apr 01, 2022; Central Michigan, Mar 30, 2022

Putouts: 6, Georgia Tech, Apr 01, 2022

Assists: 3, Detroit Mercy, Mar 15, 2022; Western Michigan, Mar 16, 2022; Central Michigan, Mar 30, 2022





## THE FIGHTING IRISH

#12	Alexis Laudenslag	er						Grad	Stud	ent	San	Diego	, Ca	lif.		R/	'R		P	
Game-by	-Game																			
Date Feb 07 Feb 08 Feb 09 Feb 14 Feb 21 Feb 28 Totals	Opponent vs Morgan State vs Tennessee vs Bethune Cookman vs Marist at South Alabama vs LSU	<b>GS</b> * * * 3	2.0 2.0 2.0 1.1 0.2 0.0 8.0	H 3 7 1 3 1 2	R 2 8 0 3 0 5	ER 1 8 0 3 0 5	BB 0 4 1 0 1 3	\$0 1 1 2 1 0 0	2B 0 1 0 0 0 0	3B 0 0 0 0 0	HR 0 1 0 2 0 0 3	WP 0 0 0 0 0	8K 0 0 0 0 0 0	HBP 1 1 0 0 0 0 0	IBB 0 0 0 0 0 0	Score 4-5 2-10 1-0 0-6 4-5 0-10 11-36	W-L 0-1 0-2 0-2 0-3 0-3 0-4 0-4	\$v 0 0 0 0 0	ERA 3.50 15.75 10.50 11.45 10.50 14.88 14.88	NP 35 61 29 23 14 23
Career Su	ımmaries & Highs																			

Year	ERA	W-L	APP	GS	CG	SHO	SV	IP	Н	R	ER	BB	SO	2B	3B	HR	BF	BAVG	WP	НВР	BK	SFA	SHA
2020	3.11	2-2	6	3	2	0	1	27.0	27	17	12	11	24	2	0	8	122	.257	1	2	0	1	3
2021	2.86	0-2	2	1	0	0	0	7.1	4	3	3	2	11	0	0	0	29	.160	0	2	0	0	0
2022	2.24	11-8	26	20	7	2	1	112.1	76	45	36	60	138	11	3	1	498	.185	15	16	0	4	7
2023	2.13	17-10	30	28	9	5	0	141.0	104	49	43	58	179	15	3	8	602	.200	17	10	0	2	10
2024	4.04	9-8	34	24	2	2	1	131.2	141	96	76	60	131	20	3	14	602	.266	12	4	0	0	7
2025	14.88	0-4	6	3	0	0	0	8.0	17	18	17	9	5	1	0	3	52	.436	0	2	0	0	2
Total	2.98	39-34	104	79	20	9	3	427.1	369	224	187	200	488	49	9	34	1905	.226	45	36	0	7	29

SINGLE-GAME HIGHS [all-time ranking]: \*With Notre Dame

Innings pitched: 7.0 [t-4th], Bowling Green, Mar 12, 2024; NC State, Mar 24, 2024

Walks allowed: 6 [t-8th], vs Indiana State, Mar 09, 2024 Strikeouts: 10 [t-5th], Bowling Green, Mar 12, 2024 Batters faced: 30, NC State, Mar 24, 2024

Field chances: 5, vs Central Arkansas, Feb 09, 2024

Putouts: 2, NC State, Mar 22, 2024 Assists: 5, vs Central Arkansas, Feb 09, 2024

Runners CS: 1, vs Indiana State, Mar 09, 2024; at North Carolina, Mar 30, 2024

#15	Paige Cowley							Ju	nior	Upl	and,	Calif	f.			F	R/R			P/UT	
Game-by-	-Game																				
Date	Opponent	Pos	AB	R	Н	RBI	2B	3B	HR	BB	SB	cs	HBP	SAC	SF	GDP	K	PO	A	E	Avg
Feb 08	vs Missouri	*dh	4	Ŭ	Ų	0	Ŭ	Ų	0	ı	Ų	Ŭ	Ŭ	Ŭ	Ų	Ų	Ŭ	0	0	Ŭ	.000
Feb 09	vs Penn State	*dh	1	Ŭ	Ų	ļ	Ŭ	Ų	Ų	Ŭ	Ų	Ŭ	Ŭ	Ŭ	ļ	ļ	0	Ŭ	0	Ŭ	.000
Feb 14	vs Marist	ph	ı	Ŏ	ı	Ŏ	Ũ	Ŭ	Ŭ	Ŭ	Ŭ	Ŭ	Ŏ	Ŏ	Ũ	Ŭ	Ų	Ŭ	Ũ	Ŏ	.250
Feb 14	at Coastal Carolina	*ḋḥ	2	Õ	0	0	Ũ	0	0	0	Ŏ	Ŭ	Ŏ	Ŭ	0	Ŭ	1	Õ	0	Ŭ	.167
Feb 15	vs Towson	рḥ	1	Ų	Ų	Ų	Ü	Ū	Ų	Ü	Ü	Ü	Ū	Ū	Ü	Ū	Ū	Ü	Ü	Ū	.143
Feb 15	vs Kent State	рḥ	1	1	1	1	0	0	1	0	0	0	0	0	0	0	0	0	0	0	.250
Feb 21	vs Texas A&M-CC	ph	1	0	1	Q	Ō	Q	0	0	0	0	Ō	0	0	Ō	Ō	0	0	Ō	.333
Feb 21	at South Alabama	ph	1	0	1	1	0	0	0	0	0	0	0	0	0	0	0	0	0	0	.400
Feb 22	vs Maine	*dh	0	0	0	0	0	0	0	1	0	0	1	0	0	0	0	0	0	0	.400
Feb 22	at South Alabama	*dh	3	0	1	0	0	0	0	0	1	0	0	0	0	0	0	0	0	0	.385
Feb 23	vs Lipscomb	*dh	2	0	0	0	0	0	0	0	0	0	0	0	0	0	1	0	0	0	.333
Feb 27	vs UCLA	ph/dh	2	0	1	0	0	0	0	0	0	0	0	0	0	0	0	0	0	0	.353
Feb 27	at Cal State Fullerton		1	Ó	1	Ó	Ó	Ó	Ó	Ó	Ó	0	Ó	0	0	Ó	Ó	0	Ó	0	.389
Feb 28	vs LSU	ph *dh	2	Ŏ	Ò	Ŏ	Ŏ	Ŏ	Ŏ	Ŏ	Ŏ	Ŏ	Ŏ	Ŏ	Õ	Ŏ	Ť	Ŏ	Ŏ	Ŏ	.350
Feb 28	vs San Diego State	*dh	2	Õ	1	Õ	Õ	Ŏ	Õ	Õ	Õ	Õ	Ŏ	- Ĭ	Õ	Õ	Ò	Õ	Õ	Õ	.364
Mar 1	vs Arizona	*dh	2	Ĭ	1	Ĭ	Ŏ	Ŏ	Ĭ	Ŏ	Ŏ	Ŏ	Ĭ	Ò	Ŏ	Ŏ	Ŏ	Ŏ	Ŏ	Ŏ	.375
Mar 07	at Louisville	*dh	4	Ò	i	Ò	ŏ	ŏ	Ò	Ŏ	ŏ	ŏ	Ó	Ŏ	Ŏ	ŏ	š	ŏ	Ŏ	Ŏ	.357
Mar 08	at Louisville		i	Ŏ	Ò	ŏ	ŏ	ŏ	ŏ	Ŏ	Ŏ	ŏ	ŏ	Ŏ	ŏ	ŏ	ŏ	ŏ	ŏ	Ŏ	.345
Mar 09	at Louisville	ph *dh	6	Õ	ŏ	ŏ	ŏ	ŏ	ŏ	Õ	ŏ	Õ	ŏ	Õ	ñ	ŏ	ž	Õ	Õ	ŏ	.286
Mar 11	at Ohio State	ph	1	ñ	1	ĭ	ň	ñ	ñ	ñ	ñ	ň	ň	ň	ň	ň	ń	ň	ñ	ň	.306
Totals	at Offic Otato	11gs	36	<u> </u>	11	5	ň	0	2	<u> </u>	1	ň	<del>- 5</del>	1	1	1	8	0	ň	ň	.306
Totals		1193	00	_		J	U	U	_	_	'	U	_	'	•	'	U	U	U	J	.000

On base pct. .366 • Slugging pct. .472

#### **Career Summaries & Highs**

,																							
avg	gp-gs	ab	r	h	2b	3b	hr	rbi	tb	slg%	bb	hbp	so	gdp	ob%	sf	sh	sb-att		ро	а	е	fld%
.000	2-0	1	0	0	0	0	0	0	0	.000	0	1	1	0	.500	0	0	0-0		0	0	0	.000
.000	6-1	5	0	0	0	0	0	0	0	.000	1	0	1	0	.167	0	0	0-0		0	0	0	.000
.306	20-11	36	2	11	0	0	2	5	17	.472	2	2	8	1	.366	1	1	1-1		0	0	0	.000
.262	28-12	42	2	11	0	0	2	5	17	.405	3	3	10	1	.347	1	1	1-1		0	0	0	.000
era	w-l	арр	gs	cg	sho	sv	ip	)	h	r e	r bl	o so	2t	3b	hr		bf	bavg	wp	hbp	bk	sfa	sha
10.50	0-0	2	0	0	0/0	0	2.0	)	2	3	3 4	1 1	1	0	0		13	.286	1	2	0	0	0
10.50	0-0	2	0	0	0/0	0	2.0	)	2	3	} 4	1 1	1	0	0		13	.286	1	2	0	0	0
	.000 .000 .306 .262 era	avg         gp-gs           .000         2-0           .000         6-1           .306         20-11           .262         28-12           era         w-l           10.50         0-0	avg         gp-gs         ab           .000         2-0         1           .000         6-1         5           .306         20-11         36           .262         28-12         42           era         w-l         app           10.50         0-0         2	avg         gp-gs         ab         r           .000         2-0         1         0           .000         6-1         5         0           .306         20-11         36         2           .262         28-12         42         2           era         w-l         app         gs           10.50         0-0         2         0	avg         gp-gs         ab         r         h           .000         2-0         1         0         0           .000         6-1         5         0         0           .306         20-11         36         2         11           .262         28-12         42         2         11           era         w-l         app         gs         cg           10.50         0-0         2         0         0	avg         gp-gs         ab         r         h         2b           .000         2-0         1         0         0         0           .000         6-1         5         0         0         0           .306         20-11         36         2         11         0           .262         28-12         42         2         11         0           era         w-l         app         gs         cg         sho           10.50         0-0         2         0         0         0/0	avg         gp-gs         ab         r         h         2b         3b           .000         2-0         1         0         0         0         0           .000         6-1         5         0         0         0         0           .306         20-11         36         2         11         0         0           .262         28-12         42         2         11         0         0           era         w-l         app         gs         cg         sho         sv           10.50         0-0         2         0         0         0/0         0	avg         gp-gs         ab         r         h         2b         3b         hr           .000         2-0         1         0         0         0         0         0           .000         6-1         5         0         0         0         0         0           .306         20-11         36         2         11         0         0         2           .262         28-12         42         2         11         0         0         2           era         w-l         app         gs         cg         sho         sv         ig           10.50         0-0         2         0         0         0/0         0         2	avg         gp-gs         ab         r         h         2b         3b         hr         rbi           .000         2-0         1         0         0         0         0         0         0           .000         6-1         5         0         0         0         0         0         0           .306         20-11         36         2         11         0         0         2         5           .262         28-12         42         2         11         0         0         2         5           era         w-l         app         gs         cg         sho         sv         ip           10.50         0-0         2         0         0         0/0         0         2.0	avg         gp-gs         ab         r         h         2b         3b         hr         rbi         tb           .000         2-0         1         0         17         17         17         17         17         18         1         1         0         0         2         5         17         17         1         1         0         0         2         0         0         0         0         0<	avg         gp-gs         ab         r         h         2b         3b         hr         rbi         tb         slg%           .000         2-0         1         0         1         0         0         2         5         17         .472         0         0         0         2         5         17         .405         0         0 <td< td=""><td>avg         gp-gs         ab         r         h         2b         3b         hr         rbi         tb         slg%         bb           .000         2-0         1         0         0         0         0         0         0         0         0.000         0           .000         6-1         5         0         0         0         0         0         0         0.000         1           .306         20-11         36         2         11         0         0         2         5         17         .472         2           .262         28-12         42         2         11         0         0         2         5         17         .405         3           era         w-l         app         gs         cg         sho         sv         ip         h         r         er         bl           10.50         0-0         2         0         0         0/0         0         2.0         2         3         3         4</td><td>avg         gp-gs         ab         r         h         2b         3b         hr         rbi         tb         slg%         bb         hbp           .000         2-0         1         0         0         0         0         0         0         0.000         0         1           .000         6-1         5         0         0         0         0         0         0.000         1         0           .306         20-11         36         2         11         0         0         2         5         17         .472         2         2           .262         28-12         42         2         11         0         0         2         5         17         .405         3         3           era         w-l         app         gs         cg         sho         sv         ip         h         r         er         bb         so           10.50         0-0         2         0         0         0         2.0         2         3         3         4         1</td><td>avg         gp-gs         ab         r         h         2b         3b         hr         rbi         tb         slg%         bb         hbp         so           .000         2-0         1         0         0         0         0         0         0         0.000         0         1         1           .000         6-1         5         0         0         0         0         0         0.000         1         0         1           .306         20-11         36         2         11         0         0         2         5         17         .472         2         2         2         8           .262         28-12         42         2         11         0         0         2         5         17         .405         3         3         10           era         w-l         app         gs         cg         sho         sv         ip         h         r         ebb         so         2b           10.50         0-0         2         0         0         0/0         0         2.0         2         3         3         4         1         1</td><td>avg         gp-gs         ab         r         h         2b         3b         hr         rbi         tb         slg%         bb         hbp         so         gdp           .000         2-0         1         0         0         0         0         0         0         0.000         0         1         1         0           .000         6-1         5         0         0         0         0         0         0.000         1         0         1         0           .306         20-11         36         2         11         0         0         2         5         17         .472         2         2         2         8         1           .262         28-12         42         2         11         0         0         2         5         17         .405         3         3         10         1           era         w-l         app         gs         cg         sho         sv         ip         h         r         eb         bb         so         2b         3b           10.50         0-0         2         0         0         0         0         2</td><td>avg         gp-gs         ab         r         h         2b         3b         hr         rbi         tb         slg%         bb         hbp         so         gdp         ob%           .000         2-0         1         0         0         0         0         0         0         0.000         0         1         1         0         .500           .000         6-1         5         0         0         0         0         0         0.000         1         0         1         0         1.67           .306         20-11         36         2         11         0         0         2         5         17         .472         2         2         2         8         1         .366           .262         28-12         42         2         11         0         0         2         5         17         .405         3         3         10         1         .347           era         w-l         app         gs         cg         sho         sv         ip         h         r         er         bb         so         2b         3b         hr           10.50         0</td><td>avg         gp-gs         ab         r         h         2b         3b         hr         rbi         tb         slg%         bb         hbp         so         gdp         ob%         sf           .000         2-0         1         0         0         0         0         0         0         0.000         0         1         1         0         .500         0           .000         6-1         5         0         0         0         0         0         0.000         1         0         1         0         .167         0           .306         20-11         36         2         11         0         0         2         5         17         .472         2         2         8         1         .366         1           .262         28-12         42         2         11         0         0         2         5         17         .405         3         3         10         1         .347         1           era         w-l         app         gs         cg         sho         sv         ip         h         r         er         bb         so         2b         3b</td></td<> <td>avg         qp-qs         ab         r         h         2b         3b         hr         rbi         tb         slg%         bb         hbp         so         gdp         ob%         sf         sh           .000         2-0         1         0         0         0         0         0         0         0.000         0         1         1         0         .500         0         0           .000         6-1         5         0         0         0         0         0         0.000         1         0         1         0         .167         0         0           .306         20-11         36         2         11         0         0         2         5         17         .472         2         2         8         1         .366         1         1           .262         28-12         42         2         11         0         0         2         5         17         .405         3         3         10         1         .347         1         1           era         w-l         app         gs         cg         sho         sv         ip         h         r</td> <td>avg         gp-gs         ab         r         h         2b         3b         hr         rbi         tb         slg%         bb         hbp         so         gdp         ob%         sf         sh         sb-att           .000         2-0         1         0         0         0         0         0         0.000         0         1         1         0         .500         0         0         0-0           .000         6-1         5         0         0         0         0         0         0.000         1         0         1         0         .167         0         0         0-0           .306         20-11         36         2         11         0         0         2         5         17         .472         2         2         8         1         .366         1         1         1-1           .262         28-12         42         2         11         0         0         2         5         17         .405         3         3         10         1         .347         1         1         1-1           era         w-l         app         gs         cg</td> <td>avg         gp-gs         ab         r         h         2b         3b         hr         rbi         tb         slg%         bb         hbp         so         gdp         ob%         sf         sh         sb-att           .000         2-0         1         0         0         0         0         0         0         0.000         0         1         1         0         .500         0         0         0-0           .000         6-1         5         0         0         0         0         0         0.000         1         0         1         0         .167         0         0         0-0           .306         20-11         36         2         11         0         0         2         5         17         .472         2         2         8         1         .366         1         1         1-1           .262         28-12         42         2         11         0         0         2         5         17         .405         3         3         10         1         .347         1         1         1-1           era         w-l         app         gs         c</td> <td>avg         gp-gs         ab         r         h         2b         3b         hr         rbi         tb         slg%         bb         hbp         so         gdp         ob%         sf         sh         sb-att         po           .000         2-0         1         0</td> <td>avg         gp-gs         ab         r         h         2b         3b         hr         rbi         tb         slg%         bb         hbp         so         gdp         ob%         sf         sh         sb-att         po         a           .000         2-0         1         0         0         0         0         0         0.000         0         1         1         0         .500         0         0-0         0         0           .000         6-1         5         0         0         0         0         0         0.000         1         0         167         0         0         0-0         0         0           .306         20-11         36         2         11         0         0         2         5         17         .472         2         2         8         1         .366         1         1         1-1         0         0           .262         28-12         42         2         11         0         0         2         5         17         .405         3         3         10         1         .347         1         1         1-1         0         0</td> <td>avg         gp-gs         ab         r         h         2b         3b         hr         rbi         tb         slg%         bb         hbp         so         gdp         ob%         sf         sh         sb-att         po         a         e           .000         2-0         1         0</td>	avg         gp-gs         ab         r         h         2b         3b         hr         rbi         tb         slg%         bb           .000         2-0         1         0         0         0         0         0         0         0         0.000         0           .000         6-1         5         0         0         0         0         0         0         0.000         1           .306         20-11         36         2         11         0         0         2         5         17         .472         2           .262         28-12         42         2         11         0         0         2         5         17         .405         3           era         w-l         app         gs         cg         sho         sv         ip         h         r         er         bl           10.50         0-0         2         0         0         0/0         0         2.0         2         3         3         4	avg         gp-gs         ab         r         h         2b         3b         hr         rbi         tb         slg%         bb         hbp           .000         2-0         1         0         0         0         0         0         0         0.000         0         1           .000         6-1         5         0         0         0         0         0         0.000         1         0           .306         20-11         36         2         11         0         0         2         5         17         .472         2         2           .262         28-12         42         2         11         0         0         2         5         17         .405         3         3           era         w-l         app         gs         cg         sho         sv         ip         h         r         er         bb         so           10.50         0-0         2         0         0         0         2.0         2         3         3         4         1	avg         gp-gs         ab         r         h         2b         3b         hr         rbi         tb         slg%         bb         hbp         so           .000         2-0         1         0         0         0         0         0         0         0.000         0         1         1           .000         6-1         5         0         0         0         0         0         0.000         1         0         1           .306         20-11         36         2         11         0         0         2         5         17         .472         2         2         2         8           .262         28-12         42         2         11         0         0         2         5         17         .405         3         3         10           era         w-l         app         gs         cg         sho         sv         ip         h         r         ebb         so         2b           10.50         0-0         2         0         0         0/0         0         2.0         2         3         3         4         1         1	avg         gp-gs         ab         r         h         2b         3b         hr         rbi         tb         slg%         bb         hbp         so         gdp           .000         2-0         1         0         0         0         0         0         0         0.000         0         1         1         0           .000         6-1         5         0         0         0         0         0         0.000         1         0         1         0           .306         20-11         36         2         11         0         0         2         5         17         .472         2         2         2         8         1           .262         28-12         42         2         11         0         0         2         5         17         .405         3         3         10         1           era         w-l         app         gs         cg         sho         sv         ip         h         r         eb         bb         so         2b         3b           10.50         0-0         2         0         0         0         0         2	avg         gp-gs         ab         r         h         2b         3b         hr         rbi         tb         slg%         bb         hbp         so         gdp         ob%           .000         2-0         1         0         0         0         0         0         0         0.000         0         1         1         0         .500           .000         6-1         5         0         0         0         0         0         0.000         1         0         1         0         1.67           .306         20-11         36         2         11         0         0         2         5         17         .472         2         2         2         8         1         .366           .262         28-12         42         2         11         0         0         2         5         17         .405         3         3         10         1         .347           era         w-l         app         gs         cg         sho         sv         ip         h         r         er         bb         so         2b         3b         hr           10.50         0	avg         gp-gs         ab         r         h         2b         3b         hr         rbi         tb         slg%         bb         hbp         so         gdp         ob%         sf           .000         2-0         1         0         0         0         0         0         0         0.000         0         1         1         0         .500         0           .000         6-1         5         0         0         0         0         0         0.000         1         0         1         0         .167         0           .306         20-11         36         2         11         0         0         2         5         17         .472         2         2         8         1         .366         1           .262         28-12         42         2         11         0         0         2         5         17         .405         3         3         10         1         .347         1           era         w-l         app         gs         cg         sho         sv         ip         h         r         er         bb         so         2b         3b	avg         qp-qs         ab         r         h         2b         3b         hr         rbi         tb         slg%         bb         hbp         so         gdp         ob%         sf         sh           .000         2-0         1         0         0         0         0         0         0         0.000         0         1         1         0         .500         0         0           .000         6-1         5         0         0         0         0         0         0.000         1         0         1         0         .167         0         0           .306         20-11         36         2         11         0         0         2         5         17         .472         2         2         8         1         .366         1         1           .262         28-12         42         2         11         0         0         2         5         17         .405         3         3         10         1         .347         1         1           era         w-l         app         gs         cg         sho         sv         ip         h         r	avg         gp-gs         ab         r         h         2b         3b         hr         rbi         tb         slg%         bb         hbp         so         gdp         ob%         sf         sh         sb-att           .000         2-0         1         0         0         0         0         0         0.000         0         1         1         0         .500         0         0         0-0           .000         6-1         5         0         0         0         0         0         0.000         1         0         1         0         .167         0         0         0-0           .306         20-11         36         2         11         0         0         2         5         17         .472         2         2         8         1         .366         1         1         1-1           .262         28-12         42         2         11         0         0         2         5         17         .405         3         3         10         1         .347         1         1         1-1           era         w-l         app         gs         cg	avg         gp-gs         ab         r         h         2b         3b         hr         rbi         tb         slg%         bb         hbp         so         gdp         ob%         sf         sh         sb-att           .000         2-0         1         0         0         0         0         0         0         0.000         0         1         1         0         .500         0         0         0-0           .000         6-1         5         0         0         0         0         0         0.000         1         0         1         0         .167         0         0         0-0           .306         20-11         36         2         11         0         0         2         5         17         .472         2         2         8         1         .366         1         1         1-1           .262         28-12         42         2         11         0         0         2         5         17         .405         3         3         10         1         .347         1         1         1-1           era         w-l         app         gs         c	avg         gp-gs         ab         r         h         2b         3b         hr         rbi         tb         slg%         bb         hbp         so         gdp         ob%         sf         sh         sb-att         po           .000         2-0         1         0	avg         gp-gs         ab         r         h         2b         3b         hr         rbi         tb         slg%         bb         hbp         so         gdp         ob%         sf         sh         sb-att         po         a           .000         2-0         1         0         0         0         0         0         0.000         0         1         1         0         .500         0         0-0         0         0           .000         6-1         5         0         0         0         0         0         0.000         1         0         167         0         0         0-0         0         0           .306         20-11         36         2         11         0         0         2         5         17         .472         2         2         8         1         .366         1         1         1-1         0         0           .262         28-12         42         2         11         0         0         2         5         17         .405         3         3         10         1         .347         1         1         1-1         0         0	avg         gp-gs         ab         r         h         2b         3b         hr         rbi         tb         slg%         bb         hbp         so         gdp         ob%         sf         sh         sb-att         po         a         e           .000         2-0         1         0

SINGLE-GAME HIGHS [all-time ranking]:

Hits: 1, 11 times

Home runs: 1, vs Kent State, Feb 15, 2025; vs Arizona, Mar 1, 2025 Total bases: 4, vs Kent State, Feb 15, 2025; vs Arizona, Mar 1, 2025

RBI: 1, 5 times

Runs scored: 1, vs Kent State, Feb 15, 2025; vs Arizona, Mar 1, 2025

Walks: 1, vs Missouri, Feb 08, 2025; vs Iowa, Feb 10, 2024; vs Maine, Feb 22, 2025 Hit by pitch: 1, vs CSUN, Feb 11, 2023; vs Maine, Feb 22, 2025; vs Arizona, Mar 1, 2025

Struck out: 3 [t-1st], at Louisville, Mar 07, 2025 Sac flies: 1 [t-2nd], vs Penn State, Feb 09, 2025 Sac bunts: 1 [t-10th], vs San Diego State, Feb 28, 2025

At bats: 6 [t-4th], at Louisville, Mar 09, 2025 Stolen bases: 1, at South Alabama, Feb 22, 2025 Innings pitched: 2.0, vs Northwestern, Feb 19, 2023

Walks allowed: 2, vs Northwestern, Feb 19, 2023; at Elon, Mar 14, 2023

Strikeouts: 1, vs Northwestern, Feb 19, 2023 Batters faced: 11, vs Northwestern, Feb 19, 2023





#16	Olivia Levitt						Sc	pho	mor	e   Sa	n Ma	ateo,	Cali	f.			R/R			INF	
Game-by-	-Game																				
Date Feb 07 Feb 08 Feb 09 Feb 14 Feb 15 Feb 21 Feb 21 Feb 22 Feb 22 Feb 23 Feb 28 Feb 28 Mar 1 Mar 07 Mar 08	Opponent vs Morgan State vs Tennessee vs Bethune Cookman at Coastal Carolina vs Towson vs Kent State vs Texas A&M-CC at South Alabama vs Maine at South Alabama vs Lipscomb vs UCLA vs LSU vs San Diego State vs Arizona at Louisville at Louisville	Pos *3b 3b ph ph/3b pr 3b 3b *3b *3b *3b *3b *3b *3b *3b *3b *	AB 2 0 1 1 0 2 3 3 2 3 1 4 2	R 0 0 0 0 0 0 0 1 1 0 0 0 0 0 0 1 1	H 0 0 1 0 0 1 0 0 1 0 1 0 1 0 0 0 1 0 0 1 0 0 0 0 1 0 0 0 0 1 0 0 0 0 1 0 0 0 0 1 0 0 0 0 1 0 0 0 0 1 0	RBI 0 0 0 0 0 0 0 0 0 0 0 0 0 0 0 0 0 0 0	2B 0 0 0 0 0 0 0 0 0 0 0 0 0 0 0 0 0 0 0	3B 0 0 0 0 0 0 0 0 0 0 0 0 0 0 0 0 0 0 0	HR 0 0 0 0 0 0 0 0 0 0 0 0 0 0 0 0 0 0 0	BB 1 0 0 1 1 0 0 0 1 1 1 1 1 0 0 0 0 0 0	SB 0 0 0 0 0 0 0 0 0 0 0 0 0 0 0 0 0 0 0	<b>cs</b> 000000000000000000000000000000000000	HBP 0 0 0 0 0 0 0 0 0 0 0 0 0 0 0 0 0 0 0	SAC 0 0 0 0 0 0 0 0 0 0 0 0 0 0 0 0 0 0 0	SF 0 0 0 0 0 0 0 0 0 0 0 0 0 0 0 0 0 0 0	GDP 0 0 0 0 0 0 0 0 0 0 0 0	<b>K</b> 0 0 0 0 0 0 0 0 0 0 0 0 0 1 1 1 1 1 0	PO 1 0 0 1 0 1 0 0 1 0 0 1	A 1 0 0 0 0 0 0 0 2 2 0 1 2 1 4 0 0	E 1 0 0 0 0 0 0 0 0 0 0 0 0 0 0 0 0 0 0	Avg .000 .000 .333 .250 .250 .400 .400 .571 .700 .538 .533 .444 .400 .391 .375 .357
Mar 09 Mar 11 Totals	at Louisville at Ohio State	ph *3b 10gs	1 3 34	0 1 4	0 1 11	0 1 8	0 0 1	0 0 0	0 1 1	0 0 5	0 0 1	0 0 0	0 0 0	0 0 0	0 0 1	0 0 0	0 0 4	0 1 9	0 2 16	0 1 3	.323 .324 .324

On base pct. .400 • Slugging pct. .441

#### **Career Summaries & Highs**

Year	avg	gp-gs	ab	r	h	2b	3b	hr	rbi	tb	slg%	bb	hbp	so	gdp	ob%	sf	sh	sb-att	ро	а	е	fld%
2025	.324	19-10	34	4	11	1	0	1	8	15	.441	5	0	4	0	.400	1	0	1-1	9	16	3	.893
TOTAL	.324	19-10	34	4	11	1	0	1	8	15	.441	5	0	4	0	.400	1	0	1-1	9	16	3	.893

SINGLE-GAME HIGHS [all-time ranking]:

Hits: 3, vs Maine, Feb 22, 2025 Doubles: 1, vs Maine, Feb 22, 2025 Home runs: 1, at Ohio State, Mar 11, 2025

Total bases: 4, vs Maine, Feb 22, 2025; at Ohio State, Mar 11, 2025

RBI: 3, vs Lipscomb, Feb 23, 2025

Runs scored: 1, 4 times Walks: 1, 5 times Struck out: 1, 4 times

Sac flies: 1 [t-2nd], vs Lipscomb, Feb 23, 2025 At bats: 4, at Louisville, Mar 07, 2025 Stolen bases: 1, vs Maine, Feb 22, 2025

Field chances: 6, vs San Diego State, Feb 28, 2025

Putouts: 1, 9 times

Assists: 4, vs San Diego State, Feb 28, 2025







## THE FIGHTING IRISH

#17	Caitlyn Early						Fre	shm	an   :	Sant	a Baı	rbara, C	alif.			R/R			INF	
Game-by	-Game																			
Date Feb 08 Feb 09 Feb 14 Feb 14 Feb 15 Feb 21 Feb 21 Feb 22 Feb 23 Feb 27 Feb 27 Feb 28 Mar 08 Mar 09 Mar 11	Opponent vs Tennessee vs Bethune Cookman vs Marist at Coastal Carolina vs Kent State vs Texas A&M-CC at South Alabama vs Maine vs Lipscomb vs UCLA at Cal State Fullerton vs San Diego State at Louisville at Louisville at Ohio State	Pos ph/2b *dh ph ph ph pr pr/dh pr/dh ph ph ph ph	AB 1 3 1 1 1 0 0 2 3 1 1 1 0 1	R 0 1 0 0 0 0 0 0 0 0 0 0 0 0 0 0 0 0 0	H 0 1 0 0 0 0 0 0 0 0 0 0 0 0 0 0 0 0 0	RBI 0 0 0 0 0 0 0 0 0 0 0 0 0 0 0 0 0 0 0	2B 0 0 0 0 0 0 0 0 0 0 0	3B 0 0 0 0 0 0 0 0 0 0 0 0 0	HR 0 0 0 0 0 0 0 0 0 0 0 0 0 0 0 0 0 0 0	BB 0 0 0 0 0 0 0 0 0 0 0	SB 0 0 0 0 0 0 0 0 0 0 0 0 0 0 0 0 0 0 0	CS HB 0 0 0 0 0 0 0 0 0 0 0 0 0 0 0 0 0 0 0	P SAC 0 0 0 0 0 0 0 0 0 0 0 0 0 0 0 0 0 0 0	SF 0 0 0 0 0 0 0 0 0 0 0 0 0 0 0 0 0 0 0	GDP 0 0 0 0 0 0 0 0 0 0	K 0 0 0 1 0 0 0 1 1 0 0 0 1	PO 0 0 0 0 0 0 0 0 0 0 0 0 0 0 0 0 0 0 0	A 0 0 0 0 0 0 0 0 0 0 0 0 0 0 0 0	E 0 0 0 0 0 0 0 0 0 0 0 0 0 0 0 0 0 0 0	Avg .000 .250 .250 .167 .143 .143 .143 .333 .417 .385 .357 .357 .357 .357
Totals	at Offic State	1gs	17	5	5	2	0	0	0	0	3	Ö	0 0	0	0	4	0	1	0	. <u>294</u> .294

On base pct. .294 • Slugging pct. .294

#### **Career Summaries & Highs**

Yea	r	avg	gp-gs	ab	r	h	2b	3b	hr	rbi	tb	slg%	bb	hbp	so	gdp	ob%	sf	sh	sb-att	ро	а	е	fld%
202	25	.294	15-1	17	5	5	0	0	0	2	5	.294	0	0	4	0	.294	0	0	3-3	0	1	0	1.000
TO.	TAL	.294	15-1	17	5	5	0	0	0	2	5	.294	0	0	4	0	.294	0	0	3-3	0	1	0	1.000

SINGLE-GAME HIGHS [all-time ranking]:

Hits: 2, vs Maine, Feb 22, 2025; vs Lipscomb, Feb 23, 2025

Total bases: 2, vs Maine, Feb 22, 2025; vs Lipscomb, Feb 23, 2025

RBI: 2, vs Maine, Feb 22, 2025

Runs scored: 3 [t-10th], vs Lipscomb, Feb 23, 2025

Struck out: 1, 4 times

At bats: 3, vs Bethune Cookman, Feb 09, 2025; vs Lipscomb, Feb 23, 2025

Stolen bases: 2 [t-10th], vs Lipscomb, Feb 23, 2025 Field chances: 1, vs Lipscomb, Feb 23, 2025

Assists: 1, vs Lipscomb, Feb 23, 2025







#20	Kaia Cortes							Fre	shm	an	Tamp	oa, Fla	a.				L/L			INF	
Game-by	-Game																				
Date Feb 07 Feb 08 Feb 08 Feb 09 Feb 14 Feb 14 Feb 15 Feb 15 Feb 27 Feb 27 Feb 28 Feb 28 Mar 1	Opponent vs Morgan State vs Kentucky vs Tennessee vs Missouri vs Penn State vs Bethune Cookman vs Marist at Coastal Carolina vs Towson vs Kent State vs UCLA at Cal State Fullerton vs LSU vs San Diego State vs Arizona	Pos *1b	AB 2 2 2 4 3 3 3 2 2 2 3 3 3 1 3 2 4	R 1 1 0 0 0 0 1 1 0 0 0 0 0 0 0 0 0 0 0	H 0 0 0 2 2 1 0 1 2 0 1 1 0 0 0 0 0 0 0 0	RBI 0 0 0 1 1 1 0 0 0 0 0 0 0 0 0 0 0 0 0	2B 0 0 0 0 1 0 0 0 0 0 0 0 0 0 0 0 0 0 0	3B 0 0 0 0 0 0 0 0 0	HR 000000000000000000000000000000000000	BB 0 0 0 0 0 0 0 1 1 1 0 0 0 0 1 1 0 0 0 1 1 0 0 0 0 1 1 0 0 0 0 1 1 0 0 0 0 0 1 1 0 0 0 0 0 0 0 0 0 0 0 1 1 0	SB 0 0 0 0 0 0 0 0 0 0 0 0 0 0 0 0 0 0 0	CS H 0 0 0 0 0 0 0 0 0 0 0 0 0 0 0 0 0 0	HBP 2 1 1 0 0 0 0 0 0 0 0 0 0 0 0 0 0 0 0 0	SAC 0 0 0 0 0 0 0 0 0 0 0 0 0 0 0 0 0 0 0	SF 0 0 0 0 0 0 0 0 0 0 0 0 0 0 0 0 0 0 0	GDP 0 0 0 0 0 0 0 0 0 0	<b>K</b> 00 1 00 00 00 00 1 2 00 00 00 00 00 00 00 00 00 00 00 00 0	PO 8 2 3 6 11 8 8 8 2 7 3 9 1 9 1 0	A 0 0 0 0 0 0 0 0 0 0 0 0 0 0 0 0 0 0 0	E 0 0 0 0 0 0 0 0 0 0 0 0 0 0 0 0 0 0 0	Avg .000 .000 .000 .200 .308 .312 .263 .286 .348 .308 .310 .312 .303 .278 .263
Mar 07 Mar 08 Mar 09 <u>Mar 11</u> Totals	at Louisville at Louisville at Louisville at Ohio State	*1b *1b *1b *1b 19gs	3 6 3 54	0 1 0	2 0 1 0	0 1 0 8	0 0 0 0	0 0 0 0	0 1 0 3	0 0 0 0 4	0 0 0 0	0 0 0	1 1 0 7	0 0 0 0	0 0 0 0	0 0 0 0	0 3 0 8	6 7 12 5 116	0 1 0 3	0 0 0 0	.286 .267 .255 .241

On base pct. .369 • Slugging pct. .444

#### Career Summaries & Highs bb hbp 2b rbi tb slg% ob% sf sh fld% ab 3b hr SO gdp sb-att 2 2025 .241 19-19 54 6 13 0 3 8 24 .444 4 8 .369 0 116 .992 **TOTAL** .992 .241 19-19 54 6 13 2 0 3 8 24 .444 4 8 0 .369 0 0 116 3

SINGLE-GAME HIGHS [all-time ranking]:

Hits: 2, 4 times

Doubles: 1, vs Penn State, Feb 09, 2025; vs Towson, Feb 15, 2025

Home runs: 1, at Coastal Carolina, Feb 14, 2025; at Louisville, Mar 07, 2025; at Louisville, Mar 09, 2025

Total bases: 5, at Louisville, Mar 07, 2025

RBI: 3, vs Towson, Feb 15, 2025

Runs scored: 2, at Coastal Carolina, Feb 14, 2025

Walks: 1, 4 times

Hit by pitch: 2 [t-7th], vs Morgan State, Feb 07, 2025 Struck out: 3 [t-1st], at Louisville, Mar 09, 2025 At bats: 6 [t-4th], at Louisville, Mar 09, 2025 Stolen bases: 1, vs Towson, Feb 15, 2025 Field chances: 13 [t-9th], at Louisville, Mar 09, 2025

Putouts: 12, at Louisville, Mar 09, 2025

Assists: 1, vs UCLA, Feb 27, 2025; at Louisville, Mar 07, 2025; at Louisville, Mar 09, 2025

#22	Avery Houlihan							Fi	reshr	nan	Jolie	et, III.					R/R			INF	
Game-by	-Game																				
Date Feb 07 Feb 08 Feb 09 Feb 09 Feb 14 Feb 15 Feb 15 Feb 21 Feb 21 Feb 23 Feb 28 Mar 07 Mar 09	Opponent vs Kentucky vs Tennessee vs Missouri vs Penn State vs Bethune Cookman vs Marist vs Towson vs Kent State vs Texas A&M-CC at South Alabama vs Lipscomb at Cal State Fullerton vs LSU vs San Diego State at Louisville	Pos *2b pr pr pr/2b pr *2b *dh *dh *2b pr/ss pr 2b pr 2b pr	AB 0 0 0 0 0 0 0 0 2 2 1 3 2 0 0 0	R 0 0 0 1 0 0 2 1 1 0 3 0 0 0 0 0 0 0 0 0 0 0 0 0 0 0 0	H 0 0 0 0 0 0 0 0 0 0 0 0 0 0 0 0 0 0 0	RBI 0 0 0 0 0 0 0 0 0 0 0 0 0 0 0 0 0 0 0	2B 0 0 0 0 0 0 0 0 0 0 0 0	3B 0 0 0 0 0 0 0 0 0 0 0 0 0 0 0 0 0 0 0	HR 0 0 0 0 0 0 0 0 0 0 0 0 0 0 0 0 0 0 0	BB 0 0 0 1 0 0 1 0 0 0 0	<b>SB</b> 0 0 0 0 0 0 0 0 0 0 0 0 1 0	CS F 0 0 0 0 0 0 0 0 0 0 0 0 0 0 0 0 0 0	HBP 0 0 0 0 0 0 0 0 0 0 0 0 0 0 0 0 0 0 0	SAC 0 0 0 0 0 0 0 0 0 0 0 0 0 0 0 0 0 0 0	SF 0 0 0 0 0 0 0 0 0 0 0 0 0 0 0 0 0 0 0	GDP 0 0 0 0 0 0 0 0 0 0	K 0 0 0 0 0 0 0 1 1 0 1 0 0 0 0 0 0 0 0	PO 0 0 0 0 1 0 0 0 0 1 0 0 0 0 1 0 0 0 0 1 0 0 0 0 1 0 0 0 0 1 0 0 0 0 1 0 0 0 0 1 0 0 0 0 1 0 0 0 0 1 0 0 0 0 0 1 0 0 0 0 0 1 0 0 0 0 0 1 0 0 0 0 0 0 0 0 0 0 0 0 0 1 0	A 0 0 0 0 0 0 0 0 0 0 0 0 0 0 0 0 0 0 0	E 0 0 0 0 0 0 0 0 0 0 0 0 0 0 0 0 0 0 0	Avg .000 .000 .000 .000 .000 .500 .250 .200 .250 .300 .273 .273 .273 .273
Mar 07 Mar 09 Mar 11 Totals			0 0 0 11	0 0 0 8	0 0 0 3	0 0 0	0 0 0	0 0 0	0 0 0	0 0 0 3	0 1 0	0 0 0	0 0 0	0 0 0 1	0 0 0	0 0 0	0 0 0 3	1 0 0 7	0 0 0 4	-	.2

On base pct. .467 • Slugging pct. .273

#### **Career Summaries & Highs**

Year	avg	gp-gs	ab	r	h	2b	3b	hr	rbi	tb	slg%	bb	hbp	so	gdp	ob%	sf	sh	sb-att	ро	а	е	fld%
2025	.273	17-5	11	8	3	0	0	0	1	3	.273	3	1	3	0	.467	0	1	1-2	7	4	0	1.000
TOTAL	.273	17-5	11	8	3	0	0	0	1	3	.273	3	1	3	0	.467	0	1	1-2	7	4	0	1.000

SINGLE-GAME HIGHS [all-time ranking]:

Hits: 1, vs Towson, Feb 15, 2025; at South Alabama, Feb 21, 2025; vs Lipscomb, Feb 23, 2025

Total bases: 1, vs Towson, Feb 15, 2025; at South Alabama, Feb 21, 2025; vs Lipscomb, Feb 23, 2025

RBI: 1, vs Towson, Feb 15, 2025

Runs scored: 3 [t-10th], vs Lipscomb, Feb 23, 2025

Walks: 1, vs Bethune Cookman, Feb 09, 2025; vs Texas A&M-CC, Feb 21, 2025; vs Lipscomb, Feb 23, 2025

Hit by pitch: 1, vs Kent State, Feb 15, 2025

Struck out: 1, at South Alabama, Feb 21, 2025; vs Lipscomb, Feb 23, 2025; vs LSU, Feb 28, 2025

Sac bunts: 1 [t-10th], vs Texas A&M-CC, Feb 21, 2025

At bats: 3, at South Alabama, Feb 21, 2025 Stolen bases: 1, at Louisville, Mar 09, 2025

Caught stealing: 1  $\ [\text{t-2nd}], \ \text{at Cal State Fullerton}, \ \text{Feb 27}, \ 2025$ 

Field chances: 5, at South Alabama, Feb 21, 2025 Putouts: 3, at South Alabama, Feb 21, 2025 Assists: 2, at South Alabama, Feb 21, 2025







#23	Kami Kamzik							Sop	homo	re	John	stowr	ı, Pa.		R	/R		P/1B	
Game-by	-Game																		
Date Feb 07 Feb 07 Feb 08 Feb 09 Feb 14 Feb 15 Feb 21 Feb 22 Feb 23 Feb 27 Feb 28 Mar 08 Mar 11	Opponent vs Morgan State vs Kentucky vs Tennessee vs Penn State at Coastal Carolina vs Towson vs Texas A&M-CC at South Alabama vs Lipscomb vs UCLA vs LSU at Louisville at Ohio State	* * * * * * *	1P 4.0 1.1 2.0 7.0 3.2 4.0 2.0 4.0 1.0 3.1 0.0 7.0 2.0	H 2 3 2 4 6 2 3 4 1 4 3 7 3	R 0 2 1 2 5 0 2 4 4 4 3 2 2	ER 0 2 1 2 3 0 1 3 4 4 3 2 2	BB 4 1 1 1 1 1 2 2 3 3 0 3 1 1 1 1 1 1 1 1 1 1 1 1 1 1 1 1	<b>so</b> 6 0 1 6 4 8 5 2 1 1 0 9 0	2B 1 0 0 2 0 0 0 1 0 0 1 2	3B 0 0 0 0 0 0 0 0 0 0	HR 0 0 0 0 1 1 1 1 1 0 0 0	WP 3 0 1 0 1 0 1 3 2 1 0 0 0 0 0 0 0 0 0 0 0 0 0 0 0 0 0 0	BK H 0 0 0 0 0 0 0 0 0 0 0 0 0 0 0 0 0 0 0	BP IBE 0 0 0 1 1 0 1 1 0 0 1 0 0 0 1 0 0 0 0 0 0 0 0 0 0 0	4-5 4-12 2-10 4-2 7-8 9-0 8-3 1-9 15-4 2-7 0-10 3-2 2-3	W-L 0-0 0-0 1-0 1-1 2-1 2-1 2-2 2-3 2-3 3-3 3-4	<b>Sv</b> 0 0 0 0 0 0 0 0 0 0 0 0 0 0 0 0 0 0 0	ERA 0.00 2.62 2.86 2.44 3.11 2.55 2.62 3.00 3.86 4.33 4.98 4.45 4.57	NP 69 27 444 117 68 65 46 70 32 67 10 127 40
Totals  Career Su	ımmaries & Highs	/	41.1	44	31	27	23	43	8	1	5	12	0	4 1	61-75	3-4	0	4.57	-
	<b>g</b>																		

Year	era	w-l	арр	gs	cg	sho	sv	ip	h	r	er	bb	so	2b	3b	hr	bf	bavg	wp	hbp	bk	sfa	sha
2024	5.69	0-0	12	2	0	0/1	2	16.0	25	22	13	10	16	6	0	3	89	.321	0	0	0	0	1
2025	4.57	3-4	13	7	2	0/1	0	41.1	44	31	27	23	43	8	1	5	197	.265	12	4	0	0	4
TOTAL	4.88	3-4	25	9	2	0/2	2	57.1	69	53	40	33	59	14	1	8	286	.283	12	4	0	0	5

SINGLE-GAME HIGHS [all-time ranking]:

Innings pitched: 7.0 [t-5th], vs Penn State, Feb 09, 2025; at Louisville, Mar 08, 2025 Walks allowed: 4, vs Morgan State, Feb 07, 2025; at Virginia Tech, Mar 03, 2024

Strikeouts: 9, at Louisville, Mar 08, 2025 Batters faced: 31, at Louisville, Mar 08, 2025 Field chances: 3, at Louisville, Mar 08, 2025 Assists: 3, at Louisville, Mar 08, 2025







#24	Anna Holloway							Seni	ior   (	Crow	n Poi	int, In	d.			R/R			INF	
Game-by	-Game																			
Date	Opponent	Pos	AB	R	Н	RBI	2B	3B	HR	ВВ	SB	CS H	BP SAC	SF	GDP	K	РО	Α	Е	Avg
Feb 07	vs Morgan State	*ss	2	Ō	0	0	0	0	0	Ō	0	0	0 0	0	0	0	0	1	0	.000
Feb 07	vs <u>K</u> enťucky	2b	Ō	1	0	0	0	0	0	1	0	Q	0 0	0	0	0	2	0	0	.000
Feb 08	vs Tennessee	*2b	1	0	Q	0	0	0	0	0	0	Q	0 0	0	0	0	2	2	Q	.000
Feb 08	vs Missouri	*2b	1	0	1	0	0	0	0	Ò	0	0	0 2	0	0	0	3	2	1	.250
Feb 09	vs Penn State	*2b	Ō	0	0	0	0	0	0	1	0	Q	0 1	0	0	0	1	4	Ò	.250
Feb 09	vs Bethune Cookman	*2b	1	0	Q	0	0	0	0	0	0	Q	0 0	0	0	Q	0	0	1	.200
Feb 14	vs Marist	*2b	3	Ō	1	0	1	0	Q	0	Q	Ō	0 0	Ō	0	1	0	2	Q	.250
Feb 14	at Coastal Carolina	*ss	3	0	Ó	0	0	0	0	0	Ō	0	0 0	0	0	2	2	1	0	.182
Feb 15	vs Kent State	*2b	1	0	1	Q	0	0	0	0	1	Q	0 1	0	0	0	1	2	Q	.250
Feb 21	vs Texas A&M-CC	*2b	2	0	1	1	0	0	0	0	0	1	0 0	0	0	0	1	1	1	.286
Feb 22	vs Maine	*2b	2	0	0	0	0	0	0	0	0	Q	0 1	0	0	0	2	1	0	.250
Feb 22	at South Alabama	*2b	3	Ō	2	0	0	0	0	Q	Q	Ō	0 0	0	0	0	2	3	Q	.316
Feb 23	vs Lipscomb	*2b/dh	4	Ō	2	Ó	0	0	0	1	Q	Ō	0 0	0	0	0	Q	1	Q	.348
Feb 27	vs UCLA	*2b	2	0	Ō	0	0	0	0	0	0	0	0 0	0	0	0	4	1	1	.320
Feb 27	at Cal State Fullerton	*2b	2	Ō	0	0	Ō	0	Q	0	Q	Ō	0 0	Ō	0	2	1	1	Q	.296
Feb 28	vs LSU	*2b	1	0	Q	0	0	0	0	Ō	0	0	0 0	0	0	Q	Ō	0	0	.286
Feb 28	vs San Diego State	*2b		0	1	0	0	0	0	1	0	Q	0 0	0	0	1	1	ž	Q	.300
Mar 1	vs Arizona	*2b	2	0	1	0	0	0	0	0	0	0	0 1	0	0	1	2	Ò	1	.312
Mar 07	at Louisville	*2b/ph	4	Ò	1	Ō	0	0	Ò	0	0	Q	0 0	0	0	2	1	1	0	.306
Mar 08	at Louisville	*2b	2	1	1	1	0	0	1	0	0	0	0 0	0	0	1	0	0	0	.316
Mar 09	at Louisville	*2b	5	0	1	0	0	0	0	0	0	0	0 0	0	0	2	4	4	0	.302
<u>Mar 11</u>	at Ohio State	*2b	2	0	0	0	0	0	0	<u>0</u>	<u>0</u>	0	0 0	0	0	0	1_	_1_	<u>0</u>	.289
Totals		21gs	45	2	13	2	1	0	1	4	1	1	0 6	0	0	12	30	31	5	.289

On base pct. .347 • Slugging pct. .378

## **Career Summaries & Highs**

Year	avg	gp-gs	ab	r	h	2b	3b	hr	rbi	tb	slg%	bb	hbp	so	gdp	ob%	sf	sh	sb-att	ро	а	е	fld%
2022	.143	21-17	42	5	6	1	1	2	7	15	.357	1	0	9	0	.163	0	1	0-0	22	33	4	.932
2023	.360	28-24	50	7	18	0	0	2	8	24	.480	1	0	8	1	.373	0	3	0-1	32	42	7	.914
2024	.226	50-50	124	7	28	4	1	2	8	40	.323	3	1	21	1	.250	0	9	2-2	55	104	10	.941
2025	.289	22-21	45	2	13	1	0	1	2	17	.378	4	0	12	0	.347	0	6	1-2	30	31	5	.924
TOTAL	.249	121-112	261	21	65	6	2	7	25	96	.368	9	1	50	2	.277	0	19	3-5	139	210	26	.931

SINGLE-GAME HIGHS [all-time ranking]:

Hits: 3, Western Michigan, Apr 07, 2021; vs North Carolina, May 08, 2024

Doubles: 1, 19 times

Triples: 1 [t-2nd], Detroit Mercy, Mar 15, 2022; at Indiana, Apr 16, 2024; Detroit Mercy, Mar 15, 2022

Home runs: 1, 15 times

Total bases: 6, Western Michigan, Apr 07, 2021; vs North Carolina, May 08, 2024

RBI: 3, 5 times Runs scored: 2, 5 times







#### THE FIGHTING IRISH

#26	Tenley Sweet								So	opho	omore	e   Ne	ewha	II, C	alif.				L/R		(	)F	
Game-by-Ga	ame - OUT FOR THE S	EASON	(INJURY	)																			
Career Sum	maries & Highs																						
Year	avg	gp-gs	ab	r	h	2b	3b	hr	rbi	tb	slg%	bb	hbp	so	gdp	ob%	sf	sh	sb-att	ро	а	е	fld%
2024	.000	43-1	5	19	0	0	0	0	0	0	.000	0	0	1	0	.000	0	0	3-3	2	0	2	.500
TOTAL	.000	43-1	5	19	0	0	0	0	0	0	.000	0	0	1	0	.000	0	0	3-3	2	0	2	.500

SINGLE-GAME HIGHS [all-time ranking]: Hits: 5 [t-1st], at North Carolina, Mar 13, 2021

Doubles: 2 [t-1st], 7 times Triples: 1 [t-2nd], 10 times

Home runs: 2 [t-3rd], vs Boston University, Feb 11, 2022; at North Carolina, Mar 13, 2021

Total bases: 13 [t-1st], at North Carolina, Mar 13, 2021

RBI: 4, vs Missouri State, Feb 08, 2020; vs Illinois, Feb 15, 2020; at North Carolina, Mar 13, 2021

Runs scored: 4 [t-2nd], at Alabama State, Feb 14, 2021

Walks: 2, 4 times

Hit by pitch: 4 [t-1st], NC State, Mar 27, 2021

Struck out: 2, 5 times Sac flies: 1 [t-2nd], 8 times Sac bunts: 1 [t-10th], 13 times At bats: 5 [t-4th], 5 times

Stolen bases: 3 [t-2nd], Toledo, Apr 26, 2022; at Alabama State, Feb 14, 2021

Caught stealing: 1 [t-2nd], 10 times

Field chances: 6, vs Minnesota, Feb 18, 2018 Putouts: 6, vs Minnesota, Feb 18, 2018

Assists: 1, 5 times

#27	Caroline O'Brien							Fre	shm	an	Chica	go, III.				R/R			UT	
Game-by	-Game																			
Date Feb 07 Feb 08 Feb 08 Feb 09 Feb 09 Feb 14 Feb 14 Feb 15 Feb 21 Feb 21 Feb 21 Feb 22	Opponent vs Morgan State vs Kentucky vs Tennessee vs Missouri vs Penn State vs Bethune Cookman vs Marist at Coastal Carolina vs Towson vs Kent State vs Texas A&M-CC at South Alabama vs Maine	Pos pr *3b *3b *3b *3b *3b *3b *3b *3b *3b *3b	AB 0 2 3 3 4 2 2 3 4 2 2 1 0	R 0 0 0 1 1 0 0 0 0 1 1 0 0	H 0 1 1 0 2 0 0 0 0 0 0 0 0 0 0 0 0 0 0 0	RBI 0 2 1 0 0 0 0 0 0 0 0 0 0 0 0 0 0 0 0 0	2B 0 0 0 0 0 0 0 0 0	3B 0 0 0 0 0 0 0 0 0	HR 0 0 0 0 0 0 0 0 0 0 0 0 0 0 0 0 0 0 0	BB 0 0 0 1 0 0 0 0 0 0	\$B 0 0 0 1 0 0 0 0 0	CS HBP 0 0 0 0 0 0 0 0 0 0 0 0 0 0 0 1 1 1 0 0 0 0 0 0	0 0 0 0 0 0 0 0 0 0 0 0 0 0 0 0 0 0 0 0	SF 0 0 0 0 0 0 0 0 0 0 0 0 0 0 0 0 0 0 0	GDP 0 0 0 0 0 0 0 0	<b>K</b> 0 0 0 0 0 0 0 0 0 0 0 0 0 0 0 0 0 0 0	PO 0 0 0 2 0 1 0 0 0 0 1 0 0 0 0 0 0 0 0 0	A 0 0 0 1 4 2 6 1 1 2 2 0 0	E 0 0 0 0 0 0 0 0 0 0 0 0 0 0 0 0 0 0 0	Avg .000 .500 .400 .250 .333 .286 .235 .190 .174 .160 .148 .143
Feb 22 Feb 23 Feb 27 Feb 28 Mar 1 Mar 07 Mar 08 Mar 09 Mar 11 Totals	at South Alabama vs Lipscomb at Cal State Fullerton vs San Diego State vs Arizona at Louisville at Louisville at Louisville at Ohio State	pr pr/3b *3b 3b *3b 3b *3b *3b 3b 14gs	0 2 3 0 2 0 1 4 0	0 2 0 0 0 0 0 0	0 1 0 0 0 0 0 1 0	0 0 0 0 0 0 1 0	0 0 0 0 0 0 0	0 0 0 0 0 0 0 0 0	0 0 0 0 0 0 0 0 0	0 0 0 0 0 0 0 1 0	0 0 0 0 0 0 0 1	0 0 0 0 0 0 0 0 0 0 0 0 0 0 0 0 0 0	0 0 0 0 0 0 0 0	0 0 0 0 0 0 0 0	0 0 0 0 0 0 0 0 0 0 0 0 0 0 0 0 0 0 0 0	0 0 0 0 0 0 0 2	0 0 1 0 1 0 0 2 0	0 3 3 0 2 1 1 2 0	0 0 0 0 0 0 0 0	.143 .167 .152 .152 .143 .143 .139 .150

On base pct. .209 • Slugging pct. .150

#### **Career Summaries & Highs**

Year	avg	gp-gs	ab	r	h	2b	3b	hr	rbi	tb	slg%	bb	hbp	so	gdp	ob%	sf	sh	sb-att	ро	а	е	fld%
2025	.150	22-14	40	6	6	0	0	0	6	6	.150	2	1	2	0	.209	0	1	1-2	8	31	1	.975
TOTAL	.150	22-14	40	6	6	0	0	0	6	6	.150	2	1	2	0	.209	0	1	1-2	8	31	1	.975

SINGLE-GAME HIGHS [all-time ranking]: Hits: 2, vs Penn State, Feb 09, 2025 Total bases: 2, vs Penn State, Feb 09, 2025

RBI: 2, vs Kentucky, Feb 07, 2025; vs Towson, Feb 15, 2025

Runs scored: 2, vs Lipscomb, Feb 23, 2025

Walks: 1, vs Missouri, Feb 08, 2025; at Louisville, Mar 09, 2025

Hit by pitch: 1, vs Towson, Feb 15, 2025

Struck out: 1, at Coastal Carolina, Feb 14, 2025; vs Marist, Feb 14, 2025

Sac bunts: 1 [t-10th], vs Bethune Cookman, Feb 09, 2025

At bats: 4, vs Penn State, Feb 09, 2025; at Coastal Carolina, Feb 14, 2025; at Louisville, Mar 09, 2025

Stolen bases: 1, vs Missouri, Feb 08, 2025 Caught stealing: 1 [t-2nd], vs Towson, Feb 15, 2025

Field chances: 6, vs Marist, Feb 14, 2025

Putouts: 2, vs Tennessee, Feb 08, 2025; at Louisville, Mar 09, 2025

Assists: 6 [t-4th], vs Marist, Feb 14, 2025





**Shannon Becker** 

#31

**Game-by-Game** 

#### THE FIGHTING IRISH

R/R

Feb 07 Feb 07 Feb 09 Feb 14 Feb 15 Feb 21 Feb 22 Feb 23 Feb 23 Feb 27 Feb 28 Mar 1 Mar 09 Totals	Opponent vs Morgan State vs Kentucky vs Bethune Cookmar vs Marist vs Kent State vs Texas A&M-CC vs Maine vs Lipscomb vs UCLA vs San Diego State vs Arizona at Louisville		*	0.0 2.0 1.0 4.2 2.0 4.0 6.0 1.0 2.2 0.1 1.1 1.2 26.2	H 4 5 0 3 1 5 0 1 5 0 6 0 30	R 3 2 0 3 0 1 0 0 3 0 5 0	2 0 3 0 1 0 0 3 0 4 0	3 0 3 0 1 1 0 0 0 0	\$0 0 0 0 3 3 1 6 0 0 2 18	2B 0 0 0 0 1 0 0 0 0 0 0	3B 0 0 0 0 0 0 0 1 0 0 0	HR 0 0 0 0 0 0 0 0 0 0 0 0 0 0 0 0 0 0 0	WF () () () () () () () () () () () () ()			P IE 0 1 1 1 0 0 0 0 1 0 1 0 5	0 4 0 4 0 0 5 0 0 8 0 0 8 0 1 0 0 5 0 0 8	1-5 1-0 1-6 1-6 1-3 1-3 1-7 1-7 1-4	W-L 0-0 0-0 0-0 0-0 1-0 2-0 2-0 2-1 2-1	Sv 0 0 1 1 1 1 1 1 1 1 2 2 2 2 2 2	999. 17. 11. 7. 5. 4. 3. 3. 3. 4.	50	NP 14 49 13 83 26 74 85 12 57 4 47 28
Year	avq	gp-gs	ab	r	h	2b	3b	hr	rbi	tb	slg%	bb	hbp	so o	dp	ob%	sf s	sh sb-at	tt	ро		e	fld%
	· <b>u</b>																						
2022	.000	1-0	1	0	0	0	0	0	0	0	.000	0	0	1	0	.000	0	0 0-0		4	14	0	
2022 2023	.000 .000	1-0 0-0	1	0	0	0	0	0	0				0	1 0						<u> </u>		0 2	1.000
			1 0 0		-	-	-		-		.000	0	0 0 0	1		.000	0	0 0-0		4	14	-	1.000
2023	.000	0-0	-	0	0	0	0	0	0		.000	0	0	1	0	.000	0	0 0-0 0 0-0		4 2	14 13	2	1.000
2023 2024	.000 .000	0-0 0-0	0	0	0	0	0	0	0	0 0 0	.000 .000 .000	0 0 0	0	1 0 0	0 0 0	.000 .000 .000	0 0 0	0 0-0 0 0-0 0 0-0		4 2 4	14 13 10	2	1.000 .882 1.000
2023 2024 2025	.000 .000 .000	0-0 0-0 0-0	0	0 0	0 0 0	0 0	0 0 0	0 0 0	0 0 0 0	0 0 0 0	.000 .000 .000	0 0 0	0 0 0	1 0 0	0 0 0 0	.000 .000 .000	0 0 0	0 0-0 0 0-0 0 0-0 0 0-0 0 0-0		4 2 4 0	14 13 10 2	2 0 0	1.000 .882 1.000 1.000 .961
2023 2024 2025 TOTAL	.000 .000 .000	0-0 0-0 0-0 1-0	0 0 1	0 0 0 0	0 0 0 0	0 0 0 0	0 0 0 0	0 0 0 0	0 0 0 0 0	0 0 0 0	.000 .000 .000 .000 .000	0 0 0 0	0 0 0 0	1 0 0 0 1	0 0 0 0	.000 .000 .000 .000	0 0 0 0	0 0-0 0 0-0 0 0-0 0 0-0 0 0-0		4 2 4 0 10	14 13 10 2 39	2 0 0 2	1.000 .882 1.000 1.000 .961
2023 2024 2025 TOTAL	.000 .000 .000 .000	0-0 0-0 0-0 1-0 <b>w-l</b>	0 0 1 app	0 0 0 0	0 0 0 0	0 0 0 0	0 0 0 0	0 0 0 0	0 0 0 0 0	0 0 0 0 0	.000 .000 .000 .000 .000 .000	0 0 0 0 0	0 0 0 0	1 0 0 0 1	0 0 0 0 0	.000 .000 .000 .000 .000	0 0 0 0	0 0-0 0 0-0 0 0-0 0 0-0 0 0-0 <b>bavg</b>	wp	4 2 4 0 10	14 13 10 2 39 <b>bk</b>	2 0 0 2 sfa	1.000 .882 1.000 1.000 .961 sha
2023 2024 2025 TOTAL Year 2022	.000 .000 .000 .000 .000	0-0 0-0 0-0 1-0 <b>w-I</b>	0 0 1 app	0 0 0 0 0 <b>gs</b>	0 0 0 0 0	0 0 0 0 0 sho	0 0 0 0 0 <b>sv</b>	0 0 0 0 0 ip	0 0 0 0 0 <b>h</b>	0 0 0 0 0	.000 .000 .000 .000 .000 .000 <b>er</b> 22 48	0 0 0 0 0 0 <b>bb</b>	0 0 0 0 0 0 <b>so</b>	1 0 0 0 1	0 0 0 0 0 0	.000 .000 .000 .000 .000	0 0 0 0 0 0	0 0-0 0 0-0 0 0-0 0 0-0 0 0-0 <b>bavg</b>	wp	4 2 4 0 10 <b>hbp</b>	14 13 10 2 39 <b>bk</b>	2 0 0 2 sfa	1.000 .882 1.000 1.000 .961 sha 7
2023 2024 2025 TOTAL <u>Year</u> 2022 2023	.000 .000 .000 .000 .000 <u>era</u> 1.71 4.06	0-0 0-0 0-0 1-0 <b>w-I</b> 10-4 8-3	0 0 1 <b>app</b> 27 29	0 0 0 0 0 <b>gs</b> 12 12	0 0 0 0 0 <b>cg</b>	0 0 0 0 0 sho	0 0 0 0 0 <b>sv</b>	0 0 0 0 0 ip 90.0 82.2	0 0 0 0 0 0 <b>h</b>	0 0 0 0 0 0	.000 .000 .000 .000 .000 .000 er 22 48	0 0 0 0 0 0 <b>bb</b>	0 0 0 0 0 0 <b>so</b> 73 64	1 0 0 0 1 2b	0 0 0 0 0 0 3 <b>b</b>	.000 .000 .000 .000 .000 <b>hr</b>	0 0 0 0 0 0 5 392 385	0 0-0 0 0-0 0 0-0 0 0-0 0 0-0 • <b>bavg</b> 262 .268 .301	<b>wp</b> 4 1	4 2 4 0 10 <b>hbp</b> 10	14 13 10 2 39 <b>bk</b> 0	2 0 0 2 sfa 2	1.000 .882 1.000 1.000 .961 .961 .56

Senior | Mahopac, N.Y.

SINGLE-GAME HIGHS [all-time ranking]: Struck out: 1, vs Texas, Feb 20, 2022 At bats: 1, vs Texas, Feb 20, 2022

Innings pitched: 7.0 [t-5th], 4 times Walks allowed: 5, vs Ohio State, Feb 18, 2023

Strikeouts: 9, vs Princeton, Feb 26, 2022

Batters faced: 32, at Virginia, Mar 13, 2022; at North Carolina, Mar 29, 2024

Field chances: 4, at Clemson, Apr 16, 2022

Putouts: 1, 10 times

Assists: 4, at Clemson, Apr 16, 2022

Runners CS: 1, 10 times





#99	Christina Willemsse	en .					Sop	hon	iore	Faiı	fax S	Statio	on, V	la.			L/R			OF	
Game-by-	-Game																				
Date Feb 07	Opponent vs Morgan State	Pos ph	<b>AB</b> 1	<b>R</b> 0	<b>H</b> 0	RBI 0	<b>2B</b> 0	3B 0	<b>HR</b> 0	<b>BB</b> 0	<b>SB</b> 0	<b>cs</b> 0	<b>НВР</b> 0	SAC 0	<b>SF</b> 0	GDP 0	<b>K</b> 0	<b>PO</b> 0	<b>A</b> 0	<b>E</b> 0	<b>Avg</b> .000
Feb 07 Feb 08	vs Kentucky vs Tennessee	ph *of of	0	1	0	0	0	0	0	2	0	0	0	0	0	0	0	2	0	1	.000
Feb 08	vs Missouri	*of	2	Õ	Ŏ	Õ	Õ	0	0	Õ	0	Õ	Õ	Õ	Ŏ	Ö	1	Ŏ	Õ	Õ	.000
Feb 09 Feb 14	vs Bethune Cookman vs Marist	of *dh	1 2	0	0	0	0	0	0	0	0	0	0	0	0	0	0	1	0	0	.000
Feb 14 Feb 15	at Coastal Carolina vs Towson	ph/of ph/of	2	Ŏ	0	0	Ŏ	0	0	0	0	0	Ô	Ö	0	0	1	0	0	0	.000
Feb 15	vs Kent State	ph/of	1	0	Ŏ	Ŏ	0	0	0	Ó	0	0	Ŏ	0	Ŏ	0	0	0	0	Ŏ	.000
Feb 21 Feb 21	vs Texas A&M-CC at South Alabama	ph/of ph	0	0	0	0	0	0	0	1	0	0	0	0	0	0	0	0	0	0	.000
Feb 22 Feb 23	vs Maine vs Lipscomb	ph ph/of	0	1	0	0	0	0	0	1	0	0	0	0	0	0	0	0	0	0	.000
Feb 28	vs LSU	of	1	Ŏ	Ó	0	Ŏ	Ŏ	Ŏ	Ŏ	Ŏ	Ŏ	Ŏ	Ŏ	Ŏ	Ŏ	1	Ó	Ŏ	Ŏ	.077
Mar 1 Mar 08	vs Arizona at Louisville	ph of	1	0	1	0	0	0	0	0	0	0	0	0	0	0	0	0	0	0	.071 .133
Totals		3gs	15	2	2	3	0	0	0	5	0	0	0	0	1	0	4	4	0	1	.133

On base pct. .333 • Slugging pct. .133

#### **Career Summaries & Highs**

Year	avg	gp-gs	ab	r	h	2b	3b	hr	rbi	tb	slg%	bb	hbp	SO	gdp	ob%	sf	sh	sb-att	ро	а	е	fld%
2024	.000	4-1	4	0	0	0	0	0	0	0	.000	0	0	1	0	.000	0	0	0-0	1	1	0	1.000
2025	.133	16-3	15	2	2	0	0	0	3	2	.133	5	0	4	0	.333	1	0	0-0	4	0	1	.800
TOTAL	.105	20-4	19	2	2	0	0	0	3	2	.105	5	0	5	0	.280	1	0	0-0	5	1	1	.857

SINGLE-GAME HIGHS [all-time ranking]:

Hits: 1, vs Lipscomb, Feb 23, 2025; at Louisville, Mar 08, 2025 Total bases: 1, vs Lipscomb, Feb 23, 2025; at Louisville, Mar 08, 2025

RBI: 2, vs Lipscomb, Feb 23, 2025

Runs scored: 1, vs Kentucky, Feb 07, 2025; vs Maine, Feb 22, 2025

Walks: 2, vs Kentucky, Feb 07, 2025

Struck out: 1, 5 times

Sac flies: 1 [t-2nd], vs Texas A&M-CC, Feb 21, 2025

At bats: 3, vs Lipscomb, Feb 23, 2025 Field chances: 3, vs Kentucky, Feb 07, 2025 Putouts: 2, vs Kentucky, Feb 07, 2025 Assists: 1, vs Utah, Feb 10, 2024







2025 NOTRE DAME SOFTBALL	THE LAST TIME
BATTING	
Player hit a grand slam:	Lexi Orozco at Boston College (April 21, 2023)
Player led off a game with a HR:	Abby Sweet vs. Boston Univ. (Feb. 11, 2021 at Green and Gold Classic)
Player had a first inning HR (not lead off):	Addison Amaral vs. Kent State (Feb. 15, 2025)
Player led off an inning with a HR:	Olivia Levitt at Ohio State - 2nd inning (March 11, 2025)
Player had six at-bats:	Emily Tran (7), Rachel Allen (7), Kaia Cortes, Addison Amaral,
Player scored four runs in a game:	
Player had four hits in a game:	
Player had five hits in a game:	
Player had five RBI in a game:	
Player had six+ RBI in a game:	
Player had two doubles in a game:	
Player had three doubles in a game:	
Player hit two triples in a game:	
Player hit two home runs in a game:	
Player hit three home runs in a game:	
Player recorded 11 total bases:	
Player walked three times in a game:	
Player walked four times in a game:	
Player was hit by pitch two times or more:	
Player had two sac hits in a game:	
Player had two sac flies in a game:	Jane Kronenberger at Jacksonville (Feb. 16, 2024) Caitlyn Early vs. Lipscomb (Feb. 23, 2025)
Player stole two bases in a game:	
Player stole four bases in a game: Player had a hit streak of 10 or more games	=
Player had a hit streak of 20 or more games	
Player had an on-base streak of 10 or more games:	
Player had an on-base streak of 20 or more games:	
Player had an on-base streak of 30 or more games:	
Player had an on-base streak of 40 or more games:	
Notre Dame stole four or more bases in a game:	Four at North Carolina (March 29, 2024)
Notre Dame stole five or more bases in a game:	Five vs. Samford (Feb. 16, 2024)
Notre Dame stole six or more bases in a game:	
Notre Dame stole seven or more bases in a game:	
Notre Dame was walked eight or more times in a game:	
Notre Dame did not have a batter strikeout in a game:	
Notre Dame struck out 10+ times:	12 vs. South Alabama (Feb. 9, 2024)
Notre Dame was hit by three or more pitches in a game:	Three vs. Morgan State (Feb. 7, 2024)
Notre Dame was hit by four or more pitches in a game:	Four vs. Memphis (Feb. 12, 2023)
Notre Dame was hit by five or more pitches in a game:	Six vs. NC State (March 27, 2021 - DH2)
Notre Dame was hit by six or more pitches in a game:	Six vs. NC State (March 27, 2021 - DH2)
Notre Dame hit three or more home runs in one inning:	Four in fourth inning at Pittsburgh (April 3, 2015)
Notre Dame hit three home runs in a game:	Leea Hanks, Joley Mitchell and Brooke Marquez vs. Oakland (May 21, 2022 - NCAA Regional)
Notre Dame hit four home runs in a game:	Karina Gaskins (3) & Lexi Orozco (2) vs. Pittsburgh (April 2, 2023 - DH2
Notre Dame hit five home runs in a game:	Karina Gaskins (3) & Lexi Orozco (2) vs. Pittsburgh (April 2, 2023 - DH2
Notre Dame hit back-to-back home runs in a game:	
Notre Dame won on a walk-off hit (not HR):	Karina Gaskins (single - 7th inning) vs. #21/20 Clemson (April 21, 2024)
Notre Dame won on a walk-off HR:	· · · · · · · · · · · · · · · · · · ·
Notre Dame had all nine starters in the batting order record a hit:	
An opponent hit two HR in a game:	
An opposing team hit four HR in a game:	
An opposing team hit five HR in a game:	· · · · · · · · · · · · · · · · · · ·
An opponent hit a walk-off HR:	Alex Cooper - Indiana (April 16, 2024)
PITCHING	<b>4</b> 1 <b>4</b> 2
Pitcher threw a no-hitter:	
Pitcher threw a perfect game:	· · · · · · · · · · · · · · · · · · ·
Pitcher threw a one-hitter:	. Alexis Laudenslager (7.0 IP) vs. Bowling Green (March 12, 2023 - DH1)

Pitcher threw a two-hitter: Pitcher threw a three-hitter: Pitcher threw a complete game (more than five innings):..... Pitcher threw a complete five-inning game: ..... Pitcher threw a complete eight or more inning game:..... Pitcher threw a complete home game (more than five innings): ...... Pitcher threw a complete home five-inning game:.....

Micaela Kastor (7.0 IP) vs. UIC (April 24, 2024) Payton Tidd (6.0 IP) vs. Indiana (April 12, 2023) Kami Kamzik (7.0 IP) at Louisville (March 8, 2025) Payton Tidd (5.0 IP) vs. #14/17 Virginia Tech (April 15, 2023 - DH2) Alexis Holloway (9.0 IP) at Virginia Tech (March 31, 2021) Micaela Kastor (7.0 IP) vs. UIC (April 24, 2024) Payton Tidd vs. #14/17 Virginia Tech (April 15, 2023 - DH2)



# 2025 NOTRE DAME SOFTBALL

## THE LAST TIME

LOLD NOTAL DAML SOLIDALL	THE PAST TIME
Pitcher threw a complete away game:	Kami Kamzik (7.0 IP) at Louisville (March 8, 2025)
Pitcher threw a complete neutral game:	
Pitcher threw eight+ innings:	
Pitcher threw a complete game shutout:	
Pitcher threw a complete game ACC shutout:	Alexis Laudenslager (7.0 IP) vs. NC State (March 24, 2024)
Pitcher threw a complete game home shutout:	Micaela Kastor (7.0 IP) vs. UIC (April 24, 2024)
Pitcher threw a complete game away shutout:	
Pitcher threw back-to-back complete games:	
An opposing pitcher no-hit Notre Dame:	
An opposing pitcher threw a complete game:	Sydney Berzon (5.0 IP) vs. #6 LSU (Feb. 28, 2025)
Pitcher allowed 10 hits in a game:	Shannon Becker vs. Virginia (March 11, 2024)
Pitcher allowed 11 hits in a game:	<del>-</del>
Pitcher allowed 12 hits in a game:	
<del>_</del>	, , ,
Pitcher allowed 8 runs in a game:	
Pitcher allowed 9 runs in a game:	
Pitcher allowed 10+ runs in a game:	Katie Beriont (10) (Game two) vs. Virginia (April 22, 2017)
Pitcher allowed eight ER in a game:	Alexis Laudenslager (8) vs. #5 Tennessee (Feb. 8, 2025)
Pitcher walked eight+ in a game:	Cait Brooks (Eight) vs. Arkansas (April 29, 2017)
Pitcher struck out 12 in a game:	
Pitcher struck out 13 in a game:	
Pitcher struck out 14 in a game:	
Pitcher struck out 15 in a game:	
An opposing pitcher struck out nine in a game:	Georgina Corric vs. South Florida (Feb. 19, 2022 at SPCE)
An opposing pitcher struck out 10+ in a game:	Olivia Lackie (12) from #16/13 Utah (Feb. 10, 2024)
Pitcher allowed three HR in a game:	
Pitcher allowed four HR in a game:	
	•
Pitcher allowed five HR in a game:	
Pitcher recorded 10 wins in a season:	· ·
Pitcher recorded 15 wins in a season:	Payton Tidd (15) in 2023
Pitcher recorded 20 wins in a season:	Payton Tidd (25) in 2019
Notre Dame pitchers combined for a no-hitter:	Alexis Holloway, Morgan Ryan & Payton Tidd vs. Valparaiso (March 24, 2021)
Notre Dame shut out an opponent:	
Notre Dame was shut out:	
Notre Dame was shut out in consecutive games:	
Notre Dame did not walk a batter:	vs. Kent State (Feb. 15, 2025)
FIFE DING	
FIELDING	
Player had 15 or more putouts in a game:	
Player committed three errors in a game:	Brooke Marquez vs. McNeese (May 21, 2022)
Notre Dame had 25 or more putouts in a game:	40 at Louisville (March 9, 2025)
Notre Dame turned two double plays in a game:	vs. Iowa (Feb. 10, 2024)
Notre Dame had no errors in a series:	
Notre Dame committed four errors in a game:	
Notre Dame committed five+ errors in a game:	Six vs. #8 Alabama (Feb. 13, 2021 at Stinger Classic)
CCODING	
SCORING	- · · · · · · · · · · · · · · · · · · ·
Notre Dame had 40+ at bats:	
Notre Dame scored 15+ runs:	the state of the s
Notre Dame recorded 17+ hits:	19 vs. Lipscomb (Feb. 23, 2025)
Notre Dame recorded 18+ hits:	19 vs. Lipscomb (Feb. 23, 2025)
Notre Dame recorded 19+ hits:	
Notre Dame recorded 20+ hits:	The state of the s
Notre Dame recorded 15+ RBI:	
Notre Dame had 25+ total bases:	29 vs. Pittsburgh (April 2, 2023 - DH 2)
Notre Dame had 30+ total bases:	31 vs. Detroit Mercy (March 15, 2023)
Notre Dame scored 8 runs in an inning:	1st inning (9 runs) vs. IUPUI (March 28, 2023)
Notre Dame allowed 10+ runs in a game:	
Notre Dame allowed 10+ ER in a game:	
Notre Dame allowed 10+ hits in a game:	
Notre Dame beat a ranked team:	<b>3</b>
Notre Dame beat a ranked team: Notre Dame beat a ranked team away from home (road or netural):	
Notre Dame beat a ranked team away from home (road or netural):	5-4 vs. #24 San Diego State (Feb. 28, 2025)
Notre Dame beat a ranked team away from home (road or netural): Notre Dame beat a top-10 ranked team:	5-4 vs. #24 San Diego State (Feb. 28, 2025) 3-2 vs. #6 Northwestern (April 5, 2022)
Notre Dame beat a ranked team away from home (road or netural):  Notre Dame beat a top-10 ranked team:	5-4 vs. #24 San Diego State (Feb. 28, 2025) 3-2 vs. #6 Northwestern (April 5, 2022) 6-1, 7-8, 11-3 (6) vs. #14/17 Virginia Tech (April 14-15 2023)
Notre Dame beat a ranked team away from home (road or netural):  Notre Dame beat a top-10 ranked team:	5-4 vs. #24 San Diego State (Feb. 28, 2025) 3-2 vs. #6 Northwestern (April 5, 2022) 6-1, 7-8, 11-3 (6) vs. #14/17 Virginia Tech (April 14-15 2023) 2-1, 6-5, 4-3 (9), 3-1 at #15/13 Virginia Tech (April 23-25, 2021)
Notre Dame beat a ranked team away from home (road or netural):  Notre Dame beat a top-10 ranked team:	5-4 vs. #24 San Diego State (Feb. 28, 2025) 3-2 vs. #6 Northwestern (April 5, 2022) 6-1, 7-8, 11-3 (6) vs. #14/17 Virginia Tech (April 14-15 2023) 2-1, 6-5, 4-3 (9), 3-1 at #15/13 Virginia Tech (April 23-25, 2021)

